MINISTRY OF AGRICULTURE, FOOD AND RURAL AFFAIRS

Hon. Noble A. Villeneuve

DETAILS OF EXPENDITURE

Voted

Salaries and Wages (\$41,800,393)

Temporary Help Services (\$491,422): Accounts under \$50,000—491,422.

Note: Recoveries from Other Ministries and Activities (\$240,000): AGRICORP, 240,000.

Employee Benefits (\$15,064,661)

Payments for: Canada Pension Plan, 907,132; Dental Plan, 538,450; Employer Health Tax, 869,668; Employment Insurance, 1,285,499; Group Life Insurance, 87,704; Long Term Income Protection, 611,240; Ontario Public Service Employees' Union Pension Plan/Public Service Pension Plan, 2,814,066; Supplementary Health and Hospital Plan, 638,391; Unfunded Liability - Ontario Public Service Employees' Union Pension Plan/Public Service Pension Plan, 3,132,563.

Other Benefits: Attendance Gratuities, 205,861; Maternity/Parental/Adoption Leave Allowances, 490,340; Severance Pay, 2,699,729; Miscellaneous Benefits, 358,429; Accounts under \$50,000—65,216.

Workplace Safety and Insurance Board, 360,373.

Note: Recoveries from Other Ministries and Activities, 358,809.

Travelling Expenses (\$2,422,395)

Hon. Noble A. Villeneuve, 9,722; Frank Ingratta, 11,588; K. Knox, 9,634; W. Allen, 20,809; D. K. Alles, 11,196; P. M. Angus, 23,582; M. E. Appleby, 10,811; S. Banks, 10,957; J. R. Bird, 15,637; D. J. Clarke, 10,636; J. C. Clarke, 14,672; J. L. Cushing, 20,704; J. R. Dalrymple, 17,607; C. R. Duelow, 15,494; R. J. Dunlop, 11,611; R. E. Forrest, 17,367; I. G. Giddings, 12,552; P. W. Glenney, 12,396; H. Harricharan, 12,543; P. L. Johnson, 10,457; L. F. Lang, 14,843; A. F. MacNeil, 11,666; P. M. Malcolmson, 12,323; H. Martin, 10,162; C. A. Maxwell, 18,276; J. C. Newman, 13,066; C. Peloquin, 20,899; K. W. Pinder, 14,158; R. G. Quinton, 26,945; C. Ramer, 12,651; R. Seguin, 15,011; A. P. Tenwesteneind, 21,318; D. T. Thompson, 16,236; A. Tin, 23,938; R. C. Valaitis, 10,247; H. M. Vasarais, 26,332; E. E. Wheeler, 10,443; J. H. Wheeler, 11,837; S. H. Yiu, 21,690; A. W. Zantinge, 10,271; Accounts under \$10,000—1,820,108.

Other Payments (\$378,232,154)

Materials, Supplies, etc. (\$42,334,564):

AGRICORP, 133,118; AT & T Canada, 59,811; ATS Specialized Inc., 72,237; BML Leasing Limited, 414,719; Babbco Office Services Ltd., 336,220; Bell Canada, 596,353; Boehringer Mannheim Canada Ltd., 50,000; Bowdens Media Monitoring Ltd., 94,744; Bright Light Communications, 90,018; Brodie Computes Inc., 133,036; Brunette & Cadieux Construction Inc., 52,394; CM Inc., 358,955; Cablecom International, 71,738; Canada Post Corporation, 295,266; Ceridian Canada Limited, 268,523; D J Beckley Consulting Ltd., 218,200; Dairy Farmers Of Ontario, 213,346; Design F/X Ltd., 430,825; Di Associates Inc., 50,025; Fernand Pregent & Son Inc., 88,203; Frey Bros. Ltd., 732,516; GEAC Canada Limited, 140,131; Gary Taugher Design Co. Ltd., 50,996; Genkoh Enterprises Ltd., 159,714; The Gingko Group Ltd., 767,428; Gourmet Trading Concepts, 100,603; Grand & Toy Limited, 200,466; O. G. Green, 75,385; Guelph Cartage Limited, 75,602; Guelph Food Technology Centre, 68,094; HTS Engineering Ltd., 72,360; Hart & Assoc. Management Consultants Ltd., 67,050; Heritage Builders Ltd., 72,343; Holiday Inn, 67,510; Hypertec Systems Inc.,

MINISTRY OF AGRICULTURE, FOOD AND RURAL AFFAIRS — Continued

97,944; Intrepid General Limited, 52,436; J. Bruce Steckley Inc., 53,409; Jacqueline P. Monders, 56,187; KPMG Management Consulting, 119,237; Keane Canada, Inc., 100,325; Lakeside Process Controls Ltd., 55,053; Lederman & Associates Ltd., 160,787; MFP Technology Services Ltd., 537,107; Mailing Innovations, 67,656; Mayhew & Associates Inc., 190,241; McWilliams Moving & Storage, 79,217; Media Buying Services Limited, 1,997,335; Ministries: Attorney General, 867,709; Economic Development, Trade and Tourism, 80,425, Management Board Secretariat, 1,658,209; Mobility Canada, 264,488; Mosler Canada Inc., 106,011; Norr Partnership Limited, 122,130; Novell Canada Ltd., 233,562; O'Brien, Delbert, 58,632; Ontario Realty Corporation, 6,657,954; Pitney Bowes of Canada Ltd., 70,266; Porter Marketing Group Inc., 137,950; Postage by Phone, 272,806; Professional Computer Consulting Group Ltd., 214,828; Progestic International Inc., 82,429; Purolator Courier Ltd., 163,610; R.B. Farm & Dairy Equipment Ltd., 63,016; RGB Audio Visual, 112,494; Receiver General for Canada, 430,589; Rental Tools & Equipment Co. International Inc., 1,065,911; Romain Lalonde, 91,037; Royal LePage Facility Management Services, 843,071; Sage Information Consultants Inc., 200,623; Sales & Merchandising Group, 588,408; Silog, 102,350; Smart Solutions Canada Inc., 193,068; Softech, 65,945; Software Spectrum, 76,207; Swiss Printing & Graphics Limited, 63,416; T.R. Hinan Contractors Inc., 184,495; TST Load Brokerage Services, 104,230; Toromont, 334,425; Transworld Paper Limited, 63,441; Tri-Graphic Printing (Ottawa) Limited, 120,008; University of Guelph, 637,647; Westminister Alarm & Signal Ltd., 126,361; Wiltel Communications (Canada) Inc., 50,790; Wintersteiger, 90,101; Work Wear Corporation of Canada Ltd., 63,352; Working World Training Centre, 184,407; Xerox Canada Ltd., 759,506; Accounts under \$50,000—14,483,796.

Note: Recoveries from Other Ministries and Activities (\$3,315,289):
AGRICORP, 1,040,365; University of Guelph, 57,852; Accounts under \$50,0000—2,217,072.

Grants, Subsidies, etc. (\$335,897,590):

Operating Grants re: Agricultural Services and Rural Affairs (\$17,228,057): Agricultural and Horticulture Societies, 1,075,583.

Apiary Assistance Program (\$115,000): Accounts under \$120,000—-115,000.

Economic Diversification -Tobacco Growing Regions, 600,000.

Farm Safety Association (\$100,000): Accounts under \$120,000—100,000.

Farmers' Market Ontario Program (\$90,000): Accounts under \$120,000—90,000.

Feeder Cattle Assistance (\$38,641): Accounts under \$120,000—38,641.

Foundation for Rural Living (\$85,000): Accounts under \$120,000—85,000.

Livestock Genetic Improvement Program (\$4,182,196):

Beef Improvement of Ontario, 1,432,196; Ontario Dairy Herd Improvement Association, 1,700,000; Ontario Swine Improvement Inc., 1,050,000.

Municipal Outlet Drainage (\$6,317,020):

Townships: Cosby, Mason and Martland, 289,205; Accounts under \$120,000—6,027,815.

Ontario Agri-Food Education Inc., 533,180.

MINISTRY OF AGRICULTURE, FOOD AND RURAL AFFAIRS — Continued

Ontario 4 - H Council (\$80,000): Accounts under \$120,000—80,000.

Ontario Soil and Crop Improvement Association, 132,500.

Other Assistance to Agricultural and Rural Affairs (\$575,724): Accounts under \$120,000—575,724.

Rural Job Strategies (\$2,014,906): Accounts under \$120,000—2,014,906.

Tile Drainage Debentures and Loans-Interest Subsidy to Borrowers under the Tile Drainage Act, 1,269,007.

Tile Drainage Loans Northern Ontario (\$19,300): Accounts under \$120,000—19,300.

Operating Grants re: Food Industry Development (\$167,973):
Ontario Stock Yards (\$142,180):
Ministry of Municipal Affairs and Housing, 142,180.

Other Food Industry Support Payments (\$25,793): Accounts under \$120,000—25,793.

Operating Grants re: Education Research and Laboratory Services Program (\$56,334,725):

Competitive Research (\$2,000,000):

ARIO - Special Research Fund, 800,000; Enhanced Food Quality and Safety Research, 400,000; Food systems 2002 Research Trust Fund, 800,000.

Municipalities in Lieu of Taxes (\$45,150): Accounts under \$120,000—45,150.

Other Support for Education and Research Program (\$240,325): Accounts under \$120,000—240,325.

Royal Agricultural Winter Fair, 170,000.

Strategic Partnership (\$300,000):

Ontario Agri-Food Technologies, 200,000; Accounts under \$120,000—100,000.

University of Guelph re: Research Project, Agricultural Services, Diploma Courses and Other Training Programs, 53,579,250.

Operating Grants re: Policy and Farm Finance Program (\$262,166,835): AGRICORP, 5,561,200.

Eastern Ontario Disaster Relief (\$9,188,844): Accounts under \$120,000—9,188,844.

Farm Start Program (\$18,900): Accounts under \$120,000—18,900.

MINISTRY OF AGRICULTURE, FOOD AND RURAL AFFAIRS — Continued

Farm Tax Rebate Program (\$164,817,731):

Cold Springs Farm Limited, 227,263; Cuddy International Corporation, 120,175; Accounts under \$120,000—164,470,293.

Grants and Subsidies re: Livestock (\$107,436):

Accounts under \$120,000-107,436.

Grow Ontario Investment Program (\$2,553,927):

Kenex Ltd., 120,382; Ontario Federation of Agriculture, 135,800; Ontario Wheat Producers' Marketing Board, 135,799; South Western Ontario Rutabagas Growers Association, 134,359; Wine Council of Ontario, 140,833; Accounts under \$120,000—1,886,754.

Municipal Taxes on A.R.D.A. Owned Property (\$10,313):

Accounts under \$120,000—10,313.

Other Support (\$272,577):

Accounts under \$120,000-272,577.

Rabies Indemnities Program (\$13,882):

Accounts under \$120,000-13,882.

Safety Net Support for Crop Insurance, Net Income Stabilization Program, and Market Revenue Programs (\$78,900,000):

Crop Insurance Fund, 18,751,782; Gross Revenue Insurance Plan, 21,443,422; Receiver General for Canada, 38,704,796.

Wolf, Coyote, Damage Compensation Payments (\$722,025):

Accounts under \$120,000—722,025.

Statutory (\$9,077,507)

Minister's Salary (\$32,997)

Parliamentary Assistants' Salaries (\$22,310)

 Marcel Beaubien
 April 1, 1997 to March 31, 1998
 11,155


 Harry Danford
 April 1, 1997 to March 31, 1998
 11,155

Payments under The Tile Drainage Act (\$9,022,200)

MINISTRY OF AGRICULTURE, FOOD AND RURAL AFFAIRS — Concluded

Summary of Expenditure

• •		
Voted		
Salaries and Wages	41,800,393	
Employee Benefits	15,064,661	
Travelling Expenses	2,422,395	
Other Payments	378,232,154	
Recoveries	(3,914,098)	
		433,605,505
Statutory	· · · · · · · · · · · · · · · · · · ·	9,077,507
Total Expenditure, Ministry of Agriculture, Food, and Rural Affairs		\$442,683,012



OFFICE OF THE ASSEMBLY

DETAILS OF EXPENDITURE

Voted

Salaries and Wages (\$16,916,685)

Temporary Help Services (\$237,036): PD Bureau (England), 94,805; Accounts under \$50,000—142,231.

Payments to Other Ministries, Activities and Agencies (\$1,379): Accounts under \$50,000—1,379.

Employee Benefits (\$4,617,835)

Payments for: Canada Pension Plan, 339,063; Dental Plan, 232,662; Employer Health Tax, 326,362; Employment Insurance, 485,111; Group Life Insurance, 44,177; Long Term Income Protection, 129,447; Ontario Public Service Employees' Union Pension Plan/Public Service Pension Plan, 1,180,837; Supplementary Health and Hospital Plan, 234,915; Unfunded Liability - Ontario Public Service Employees' Union Pension Plan/Public Service Pension Plan, 594,773.

Other Benefits: Maternity/Parental/Adoption Leave Allowances, 256,879; Severance Pay, 754,680, Accounts under \$50,000—3,456.

Workplace Safety and Insurance Board (\$23,983): Accounts under \$50,000—23,983.

Payments to Other Ministries, Activities and Agencies (\$11,489): Accounts under \$50,000—11,489.

Travelling Expenses (\$172,739)

C. Stockwell, 26,472; C. DesRosiers, 22,775; Accounts under \$10,000—123,492.

Other Payments (\$76,045,160)

Materials, Supplies, etc. (\$13,933,159):

A.J. Diamond, Donald Schmitt and Company, 279,747; Amsdell Inc., 76,350; Applix Inc., 53,049; Avant Imaging and Information Management Inc., 59,221; Bell Canada, 81,944; Blake, Cassels and Graydon, 87,846; Buttcon Ltd., 50,877; Canadian Printco Ltd., 107,922; Canebsco Subscription Services Ltd., 219,857; Carswell, Thomson Professional Publishing, 55,086; Clintar Groundskeeping Services, 171,586; Compugen Systems Ltd., 68,563; Cooksville Interiors Ltd., 51,123; Davenport Office Inc., 50,746; Dictaphone Canada Ltd., 78,319; D J McRae Contracting Ltd., 106,096; Eljay Interiors, 366,212; Gem-Campbell Terrazzo and Tile Inc., 63,061; Genest Murray DesBrisay Lamek, 56,273; H N Construction Ltd., 100,071; I.S.T.S. Ltd., 76,313; Infinity Technologies Inc., 58,235; Infomart Dialog Ltd., 87,071; International Business Machines Canada Ltd., 69,187; Lakeshore Electronics, 77,012; Lane Contracting, 81,163; Marblelife, 51,848; Marriott Corporation of Canada Ltd., 80,975; Ministries: Attorney General, 100,433; Management Board Secretariat, 4,204,663; Solicitor General and Correctional Services, 1,089,799; Philip Environmental Services Ltd., 67,186; R Nicholls Distributors Inc., 64,874; SCI Computer Shack, 128,004; Softchoice Corp., 82,015; STD Systems Inc., 179,168; Telesat Canada, 296,893; TV Ontario, 432,090; Thistle Printing Ltd., 195,947; Thyssen Elevator Ltd., 149,284; Vanbots Construction Corp., 1,244,496; Xerox Canada Inc., 128,474; Accounts under \$50,000—2,804,080.

Note: Recoveries from Other Ministries and Activities (\$170,977): Gift Shop Services, 143,244; Accounts under \$50,000—27,733.

OFFICE OF THE ASSEMBLY — Continued

Grants, Subsidies, etc. (\$166,000):

Canadian Political Science Association, 166,000.

Members' Compensation, Accommodation and Travel (\$14,641,054):

Compensation (\$10,475,217):

126 Members at 78,007; 1 Member at 71,517; 1 Member at 21,387; 3 Members at 44,854; Leader of the Opposition -D. McGuinty, 43,060; Leader of the New Democratic Party - H. Hampton, 27,848; Opposition House Leader - J. Bradley, 14,275; Opposition Deputy House Leader - A. Curling, 7,021; Speaker - C. Stockwell, 24,338; Deputy Speaker and Chair of the Committees of the Whole House - M. Churley, 5,524; B. Johnson, 6,020; Deputy Chairs of the Committees of the Whole House - M. Churley, 4,434; G. Morin, 8,503; B. Johnson, 4,069; Chief Government Whip - D. Turnbull, 7,493; Deputy Government Whip - L. Jordan, 542; E. Doyle, 9,209; Government Whips - E. Doyle, 390; L. Ross, 390; W. Wettlaufer, 390; D. Ford, 6,631; G. Leadston, 6,631; G. Stewart, 6,631; Government Caucus Chair - M. Marland, 5,252; Chief Opposition Whip - J. Gerretsen, 10,921; Opposition Caucus Chair - B. Crozier, 9,751; Opposition Whips - M. Brown, 7,021; F. Miclash, 7,021; Chief New Democratic Party Whip - F. Lankin, 9,829; New Democratic Party Caucus Chair - D. Christopherson, 8,815; New Democratic Party House Leader - C. Wildman, 12,169; New Democratic Party Deputy House Leader - G. Bisson, 6,397; New Democratic Party Whip - T. Martin, 6,475; Chairs and Vice Chairs of Standing and Select Committees - T. Arnott, 617; T. Barrett, 7,810; R. Bartolucci, 4,463; M. Beaubien, 3,688; D. Boushy, 425; A. Castrilli, 7,810; E. Chudleigh, 617; D. Duncan, 4,463; B. Elliott, 10,921; B. Fisher, 350; G. Fox, 3,962; T. Froese, 350; B. Grandmaître, 10,921; G. Guzzo, 3,853; J. Hastings, 350; T. Hudak, 350; R. Johnson, 450; G. Kennedy, 7,810; M. Kwinter, 1,493; F. Laughren, 10,011; G. Martiniuk, 6,644; B. Maves, 617; J. Munro, 4,463; J. O'Toole, 6,932; J. Ouellette, 4,279; J. Parker, 617; R. Patten, 6,241; T. Pettit, 3,962; P. Preston, 2,202; D. Rollins, 3,994; T. Silipo, 6,162; B. Smith, 350; J. Tascona, 6,932; D. Tilson, 6,255; W. Wettlaufer, 5,721; T. Young, 5,734.

Members' Benefits (\$1,671,019):

Payments for: Canada Pension Plan, 132,169; Dental Plan, 186,036; Employer Health Tax, 224,243; Group Life Insurance, 217,768; Long Term Income Protection, 94,025; Retirement Saving Arrangement, 573,315; Supplementary Health and Hospital Plan, 101,554.

Other Benefits: Severance Pay, 141,909.

Accommodation and Travel (\$2,494,818):

Members' Accommodation and Travel Expenses, 2,494,818.

Members' Office Support (\$28,142,776):

Salaries and Wages (\$16,842,899):

Temporary Help Services (\$2,734):

Accounts under \$50,000-2,734.

Payments to Other Ministries, Activities and Agencies (\$42,045): Accounts under \$50,000—42,045.

Employee Benefits (\$3,781,605):

Payments for: Canada Pension Plan, 419,554; Dental Plan, 256,935; Employer Health Tax, 328,083; Employment Insurance, 620,367; Group Life Insurance, 39,990; Long Term Income Protection, 118,317; Ontario Public Service Employees' Union Pension Plan/Public Service Pension Plan, 871,184; Supplementary Health and Hospital Plan, 258,353; Unfunded Liability - Ontario Public Service Employees' Union Pension Plan/Public Service Pension Plan, 588,261.

Other Benefits: Maternity/Parental/Adoption Leave Allowances, 49,110; Severance Pay, 209,045.

Workplace Safety and Insurance Board (\$9,762): Accounts under \$50,000—9,762.

OFFICE OF THE ASSEMBLY - Continued

Payments to Other Ministries, Activities and Agencies (\$12,644): Accounts under \$50,000—12,644.

Travelling Expenses (\$195,541):

Accounts under \$10,000—195,541.

Materials, Supplies, etc. (\$7,322,731):

Amsdell Inc., 70,016; AT and T Canada, 84,931; Avant Imaging and Information Management Inc., 51,584; Basics Office Products Inc., 200,346; Bell Canada, 761,435; Canada Post Corporation, 620,356; Del Charters Litho Inc., 116,353; Harmony Printing Ltd., 171,609; Management Board Secretariat, 107,968; McAllister Enterprises, 87,312; Mobility Canada, 81,319; Purolator Courier Ltd., 69,802; Rogers Cantel Inc., 66,732; STD Systems Inc., 65,973; Thistle Printing Ltd., 209,748; Toshiba 52,268; Xerox Canada Ltd., 127,947; Accounts under \$50,000—4,377,032.

Committees (\$781,034):

Travelling Expenses (Members of Provincial Parliament) (\$149,429):

D. Agostino, 165; J. Baird, 236; T. Barrett, 262; R. Bartolucci, 354; I. Bassett, 2,014; M. Beaubien, 2,649; G. Bisson, 2,458; D. Boushy, 750; M. Boyd, 73; J. Brown, 2,236; G. Carr, 1,990; J. Carroll, 3,153; A. Castrilli, 1,936; D. Christopherson, 3,098; E. Chudleigh, 1,886; J. Cleary, 78; M. Colle, 654; S. Conway, 122; B. Crozier, 351; A. Cullen, 19; H. Danford, 282; C. Defaria, 1,699; E. Doyle, 941; D. Duncan, 593; B. Elliott, 2,910; B. Fisher, 1,468; J. Flaherty, 1,429; D. Ford, 1,686; T. Froese, 1,981; D. Galt, 398; J. Gerretsen, 603; S. Gilchrist, 4,478; B. Grandmaître, 78; M. Gravelle, 1,885; B. Grimmett, 143; G. Guzzo, 816; J. Hastings, 4,060; P. Hoy, 548; T. Hudak, 2,688; H. Johns, 122; B. Johnson, 1,067; R. Johnson, 1,705; L. Jordan, 2,015; F. Klees, 1,757; P. Kormos, 2,241; M. Kwinter, 517; J. Lalonde, 43; F. Laughren, 281; G. Leadston, 2,615; W. Lessard, 1,539; R. Marchese, 3,484; M. Marland, 3,117; T. Martin, 2,163; G. Martiniuk, 4,468; B. Maves, 4,595; L. McLeod, 1,997; J. Munro, 5,893; J. O'Toole, 3,252; J. Ouellette, 2,213; J. Parker, 1,737; R. Patten, 2,841; G. Phillips, 1,465; G. Pouliot, 1,840; P. Preston, 3,023; S. Pupatello, 1,361; D. Ramsay, 2,707; D. Rollins, 5,321; L. Ross, 1,184; M. Sergio, 569; D. Shea, 2,222; F. Sheehan, 655; T. Skarica, 89; B. Smith, 2,385; J. Spina, 3,104; G. Stewart, 3,990; D. Tilson, 3,775; W. Wettlaufer, 4,516; C. Wildman, 3,810; B. Wood, 338; L. Wood, 1,264; T. Young, 2,979.

Travelling Expenses (Non Members) (\$126,001):

D. Bryce, 12,792; Accounts under \$10,000—113,209.

Materials, Supplies, etc. (\$505,604):

Day Advertising Group Inc., 119,155; Government Policy Consultants, 85,345; Outerbridge Miller Sefton Willms and Shier, 162,000; Accounts under \$50,000—139,104.

(Note: Total Expenditures Above of (\$781,034), Restated by Committee:

Standing Committee on Administration of Justice, 113,445; Standing Committee on Estimates, 1,488; Standing Committee on Finance and Economic Affairs, 72,071; Standing Committee on General Government, 115,765; Standing Committee on Government Agencies, 970; Standing Committee on the Legislative Assembly, 8,380; Standing Committee on the Ombudsman, 2,955; Select Committee on Ontario Hydro Nuclear, 300,977; Standing Committee on Public Accounts, 16,509; Standing Committee on Regulations and Private Bills, 1,219; Standing Committee on Resources Development, 79,091; Standing Committee on Social Development, 68,164).

Caucus Support (\$10,137,793):

Salaries and Wages (\$5,369,458):

Temporary Help Services (\$16,015):

Accounts under \$50,000-16,015.

Payments to Other Ministries, Activities and Agencies (\$5,313): Accounts under \$50,000—5,313.

OFFICE OF THE ASSEMBLY - Continued

Employee Benefits (\$1,384,789):

Payments for: Canada Pension Plan, 118,698; Dental Plan, 65,439; Employer Health Tax, 104,061; Employment Insurance, 169,522; Group Life Insurance, 13,665; Long Term Income Protection, 40,360; Ontario Public Service Employees' Union Pension Plan/Public Service Pension Plan, 305,006; Supplementary Health and Hospital Plan, 66,322; Unfunded Liability - Ontario Public Service Employees' Union Pension Plan/Public Service Pension Plan, 202,270.

Other Benefits: Maternity/Parental/Adoption Leave Allowances, 21,431; Severance Pay, 274,745.

Payments to Other Ministries, Activities and Agencies (\$3,270): Accounts under \$50,000—3,270.

Travelling Expenses (\$183,172):

H. Hampton, 5,830; D. McGuinty, 1,399; Accounts under \$10,000—175,943.

Materials, Supplies, etc. (\$3,200,374):

Amsdell Inc., 141,911; Caley and Wray Barristers and Solicitors, 60,000; Canada Post Corp., 58,686; Coast Paper 57,841; Michael G. Cochrane, 105,980; Commcorp Financial Services Inc., 76,593; Daiwa Precision Industrial, 82,037; Marriott Corporation of Canada Ltd., 90,787; Ruby Communications, 56,399; SCI Computer Shack, 54,502; STD Systems Inc., 57,487; Tele-Direct (Publications) Inc., 87,000; Telexis Corp., 54,208; Union Communications, 212,136; Unisource Canada Inc., 70,909; Xerox Canada Ltd., 87,772; Accounts under \$50,000—1,846,126.

Commission on Election Finances (\$1,009,794):

Salaries and Wages (\$440,965).

Employee Benefits (\$80,499):

Payments for: Canada Pension Plan, 7,310; Dental Plan, 4,706; Employer Health Tax, 8,661; Employment Insurance, 11,560; Group Life Insurance, 982; Long Term Income Protection, 2,950; Ontario Public Service Employees' Union Pension Plan/Public Service Pension Plan, 23,961; Supplementary Health and Hospital Plan, 4,736; Unfunded Liability - Ontario Public Service Employees' Union Pension Plan/Public Service Pension Plan, 13,869.

Workplace Safety and Insurance Board (\$819): Accounts under \$50,000—819.

Payments to Other Ministries, Activities and Agencies (\$945): Accounts under \$50,000—945.

Travelling Expenses (\$13,282):

J. Murray, 3,281; Accounts under \$10,000—10,001.

Materials, Supplies, etc. (\$475,048):

B.G. Nayman CA, 90,989; LML-70338, 138,355; Accounts under \$50,000—245,704.

Note: Recoveries from Other Ministries and Activities (\$36,775): Accounts under \$50,000—36,775.

Information and Privacy Commissioner (\$5,349,097):

Salaries and Wages (\$3,607,678):

Temporary Help Services (\$2,784): Accounts under \$50,000—2,784.

OFFICE OF THE ASSEMBLY - Continued

Payments to Other Ministries, Activities and Agencies (\$5,801): Accounts under \$50,000—5,801.

Employee Benefits (\$828,957):

Payments for: Canada Pension Plan, 62,075; Dental Plan, 39,652; Employer Health Tax, 69,727; Employment Insurance, 88,789; Group Life Insurance, 9,745; Long Term Income Protection, 29,008; Ontario Public Service Employees' Union Pension Plan/Public Service Pension Plan, 264,350; Supplementary Health and Hospital Plan, 40,805; Unfunded Liability - Ontario Public Service Employees' Union Pension Plan/Public Service Pension Plan, 128,757.

Other Benefits: Maternity/Parental/Adoption Leave Allowances, 27,097; Severance Pay, 62,488.

Workplace Safety and Insurance Board (\$5,324): Accounts under \$50,000—5,324.

Payments to Other Ministries, Activities and Agencies (\$1,140): Accounts under \$50,000—1,140.

Travelling Expenses (\$15,137):

A. Cavoukian, 8,088; Accounts under \$10,000-7,049.

Materials, Supplies, etc. (\$897,325):

Charon Systems Inc., 149,093; Krugarand Corp., 460,685; Management Board Secretariat, 56,511; Accounts under \$50,000—231,036.

Office of the Integrity Commissioner (\$274,940):

Salaries and Wages, (\$126,993).

Employee Benefits (\$15,790):

Payments for: Canada Pension Plan, 1,624; Dental Plan, 519; Employer Health Tax, 2,281; Employment Insurance, 3,601; Group Life Insurance, 167; Long Term Income Protection, 505; Ontario Public Service Employees' Union Pension Plan/Public Service Pension Plan, 4,092; Supplementary Health and Hospital Plan, 518; Unfunded Liability - Ontario Public Service Employees' Union Pension Plan/Public Service Pension Plan, 2,483.

Travelling Expenses (\$2,057):

R. Rutherford, 170; Accounts under \$10,000—1,887.

Materials, Supplies, etc. (\$130,100):

G.T. Evans, 100,464; Accounts under \$50,000-29,636.

Environmental Commissioner (\$1,609,513):

Salaries and Wages (\$991,767):

Payments to Other Ministries, Activities and Agencies (\$2,092): Accounts under \$50,000—2,092.

Employee Benefits (\$185,930):

Payments for: Canada Pension Plan, 19,282; Dental Plan, 9,382; Employer Health Tax, 19,329; Employment Insurance, 27,635; Group Life Insurance, 2,099; Long Term Income Protection, 6,344; Ontario Public Service Employees' Union Pension Plan/Public Service Pension Plan, 60,520; Supplementary Health and Hospital Plan, 9,451; Unfunded Liability - Ontario Public Service Employees' Union Pension Plan/Public Service Pension Plan, 31,408.

Payments to Other Ministries, Activities and Agencies (\$480): Accounts under \$50,000—480.

OFFICE OF THE ASSEMBLY — Concluded

Travelling Expenses (\$6,371):

E. Ligeti, 2,578; Accounts under \$10,000—3,793.

Materials, Supplies, etc. (\$425,445):

Management Board Secretariat, 117,804; MPH Graphics Inc., 51,480; Phil's Practical Services Inc., 54,268; Accounts under \$50,000—201,893.

Statutory (\$213,631)

Election Expense Subsidies, The Election Finances Act (\$80,328)

The Fewer Politicians Act, 1996 (\$133,303)

Summary of Expenditure

X 7			
- 1/	Ot.	P	а

Salaries and Wages	16,916,685
Employee Benefits	4,617,835
Travelling Expenses	172,739
Other Payments	76,045,160
Recoveries	(207,752)

MINISTRY OF THE ATTORNEY GENERAL

Hon. Charles Harnick, Minister

DETAILS OF EXPENDITURE

Voted

Salaries and Wages (\$314,663,075)

Temporary Help Services (\$6,560,465):

Accountemps, 496,586; Adecco (The Employment People), 69,986; Creative Personnel Inc., 151,334; Drake Office Overload, 191,418; Enfad Associates Inc., 52,710; Go Temp, 89,393; HR Associates, 54,604; Ian Martin Ltd., 61,121; Kelly Temporary Services Ltd., 98,571; Kent Legal, 11,835; Legal Personnel Consultants Inc., 50,098; Manpower Services Ltd., 121,801; PD Bureau England, 878,313; The People Bank, 2,845,432; Pinstripe Personnel Inc., 78,444; Profile Personnel Consultants, 150,413; Toronto Temporaries (Division of Kent Personnel Ltd.), 50,903; The 500 Granary Inc., 55,027; Accounts under \$50,000—1,052,476.

Payments to Other Ministries, Activities and Agencies (\$1,124,463):

Environment and Energy, 58,051; Health, 85,609; Management Board Secretariat, 95,406; Native Affairs, 60,725; Ontario Lottery Corporation, 60,540; Solicitor General and Correctional Services, 486,629; Accounts under \$50,000—277,503.

Employee Benefits (\$77,689,472)

Payments for: Canada Pension Plan, 5,707,801; Dental Plan, 3,134,747; Employer Health Tax, 6,068,602; Employment Insurance, 7,635,033; Group Life Insurance, 1,212,501; Long Term Income Protection, 3,696,112; Ontario Public Service Employees' Union Pension Plan/Public Service Pension Plan, 17,696,924; Provincial Judges' Pension Fund, 8,439,000; Supplementary Health and Hospital Plan, 3,621,818; Unfunded Liability - Ontario Public Service Employees' Union Pension Plan/Public Service Pension Plan, 9,603,722.

Other Benefits: Attendance Gratuities, 237,573; Death Benefits, 60,655; Maternity/Parental/Adoption Leave Allowances, 2,485,546; Severance Pay, 7,322,995; 2% Payment in Lieu of Benefits, 136,366; Accounts under \$50,000—20,643.

Workplace Safety and Insurance Board, 750,353.

Payments from Other Ministries, Activities and Agencies (\$140,919): Accounts under \$50,000—140,919.

Travelling Expenses (\$6,425,356)

Hon. C. Harnick, 13,531; G. Martiniuk, 793; J. Flaherty, 4,284; A. Karakatsanis, 7,903; L. Taman, 2,226; J. Adams, 10,697; J.W. Albert, 22,934; C.B. Allott, 10,753; F.M. Armstrong, 12,162; P.R. Belanger, 11,119; P.T. Bishop, 22,075; B. Boothe, 14,591; G.J. Brophy, 11,998; W.H. Brownell, 17,304; M.D. Brunet, 20,626; R.D. Clarke, 14,240; M. Clement, 48,107; G.E. Cloutier, 31,243; P. Daub, 25,256; Y.N. Dauphin, 10,726; M.V. Denomy, 11,857; L. Dinelle, 18,952; R. Ducharme, 10,060; D.A. Ebbs, 16,012; J.D. Evans, 31,911; T. Fagan, 16,047; T.E. Fitzgerald, 33,723; R.N. Fournier, 27,625; A. Franks, 10,344; D.G. Fraser, 13,964; H.L. Fraser, 11,823; G.W. Fuller, 11,622; B.C. Gagier, 29,254; L.L. Gauthier, 16,695; G.N. Gluade, 20,286; P.D. Griffiths, 13,126; T. Hall, 21,817; D. Hayden, 13,721; W.N. Hepburn, 12,732; R.G.E. Hunter, 17,415; S.F. Jolly, 13,328; G.G. Jones, 12,476; M. Kelly, 11,235; M.G. Kitlar, 12,902; D.M. Lafraniere, 13,016; R. Lajoie, 11,632; M. Lambert, 16,477; B.F. Lee, 36,839; B.W. Lennox, 27,185; R.M. Le Sarge, 12,541; S.B. Linden, 28,964; G.L. Lyon, 16,005; W.G. Mahaffy, 12,927; A. Marin, 24,815; A.A. Mazurski, 23,323; D.E. McGarry, 12,045; G.E. Michel, 14,002; D. Mitchell, 23,283; A.D. Murphy, 12,910; D.J. Nadeau, 15,540; M. Ng, 10,587; F. Noronha, 18,581; C. Pappas, 10,102; M.A. Paslowski, 11,982; D.W. Phillips, 12,012; M.S. Phillips, 12,686; N.J. Prisco, 12,204; R.V. Ranger, 15,504; M. C. Ray, 29,074; M. Reid, 16,208; G.D.D. Reynolds, 11,207; L.D. Rossi, 41,684; E.G. Rothwell, 10,794; R.T. Runciman, 10,845; R.J. St. Clair, 13,688; M.D. Segal, 12,461; B. Sinai, 12,524; D.S. Stafford, 14,658; E. Strachan, 20,920; M.B. Walker,

MINISTRY OF THE ATTORNEY GENERAL - Continued

17,154; R.J. Walneck, 19,864; P.M. Wilkes, 11,813; M. Wilson, 13,698; Accounts under \$10,000—5,042,107.

Other Payments (\$409,267,878)

Materials, Supplies, etc. (\$181,443,981):

ABS Communication Inc., 66,990; ARA Consulting Group Inc., 104,929; G.W. Adams, 85,753; Ainsworth Inc., 246,390; Alderson-Gill and Associates, 53,786; Amendo Fabrics Ltd., 63,493; Appsol Consulting Inc., 91,297; Artistic Stationery Co. Ltd., 78,509; Associates in Psychiatry, 131,303; E.A. Atchison, 54,356; BDB Business Data Services Ltd., 162,890; Babbco Office Services Ltd., 287,998; Phillip Becker, 57,870; Bell Canada, 3,601,439; J.J. Belobradic, 66,114; R.E. Berry, 56,272; Brains II Inc., 96,392; Brigholme Business Furnishings, 54,903; Burke Moving and Installation, 63,103; Butterworths and Co. (Canada) Ltd., 413,775; CDI Corporate Education Services, 133,406; Canada Law Book Inc., 1,403,627; Canada Post Corporation, 1,189,732; Canadian Corps of Commissionaires, 1,655,999; Jack C. Cannon, 59,684; Chapman and Fowler, 105,257; Choice Information Systems Inc., 546,337; Claremont Graphics, 89,945; Compugen Systems Ltd., 164,108; Computer Partners International, 649,180; Contractors Network Corp., 187,608; The Coopers and Lybrand Consulting, 149,531; S.D. Cork, 67,296; Corporate Education Centre, 151,567; The Corporation of the City of Windsor, 71,176; Crain-Drummond Inc., 1,098,280; Craven Construction Ltd., 55,143; DMR Group Inc., 195,428; DSR Harcourts Ltd., 174,191 Dale Intermediaries Ltd., 159,865; Danka Office Imaging Ltd., 292,224; Data Mark Consulting Services, 66,193; Datafile, 183,403; K.F. Dear, 55,086; Dejordon Armoured Transport Inc., 89,452; Tom F. Dietrich, 60,575; Dockstader and Dockstader, 62,547; Donald B. Dodds, 50,615; Dorey and Crossley, 83,558; Dye and Durham Co. Inc., 240,869; ELC Conference Communications Ltd., 52,054; Ernst and Young Inc., 308,844; F. J. Galloway Associates Inc., 65,804; J.M. Ferron, 63,005; Filipovic Brothers Conway, 64,094; Martin Friedman, 53,680; Frontenac Family Referral Service, 194,952; M. Fuerst, 245,215; A.J. Fuller, 64,710; G.E. Capital Canada Leasing Inc., 294,693; GW and TM Consulting Limited, 95,656; H. Garfield, 62,171; Georgian Bay Telephone Systems Ltd., 153,781; Kay Gilead, 55,030; Grand and Toy Ltd., 1,380,801; Marsha Greenfield, 53,845; H and R Property Management Ltd., 77,953; HTI Voice Solutions Inc., 72,420; P. Haggerty, 89,088; Harts Upholstered Products Co., 57,789; Hewlett Packard (CDA) Ltd., 56,115; Hinkson Reporting Services Inc., 93,444; Humber College, 71,627; Hutchinson Smiley Ltd., 85,130; IBM Canada Ltd., 229,209; Influrtec Systems Inc., 225,000; Inmac Canada Inc., 98,539; G.F. Inrig, 60,062; J and A Media Services, 62,957; J and H Marsh and Mclennan Ltd., 457,312; JDP Computer Systems Inc., 87,320; J.S. Systems Inc., 102,455; Jangles Productions, 202,932; Joanne G. Beasley and Associates, 81,918; Joanne Reid Management Consulting, 57,066; John Howard Society of Hamilton, Niagara and Peel, 81,550; Kavassalis and Associates, 84,989; Kawartha Family Court Assessment Service, 50,188; Keshill Consulting Associates Inc., 119,050; Kinko's Copies Canada Ltd., 50,821; Kinwood Audio Visual Inc., 273,141; M.S. Kirsch, 52,298; W.J. Komer, 71,567; Konica Business Machines, 59,010; Landseaair, 76,362; Lanier Canada Inc., 88,342; Law Society of Upper Canada, 1,969,939; Earl J. Levy, 182,152; London Family Court Clinic, 75,554; Lucent Technologies CDA Inc., 586,215; MFP Technology Services Ltd., 2,236,292; Marcel Pess Ltd., 67,469; Michael J. Marra, 105,482; J.D. McCamus, 76,046; McMaster University, 61,158; Media Buying Services Ltd., 128,033; The Mediation Centre of Simcoe County Inc., 154,077; D. Meldazy, 134,490; Memorex Telex Inc., 51,121; Metropolitan Toronto Police, 721,699; Milner Graphics, 190,827; Mindszenth and Roberts Corp., 63,931; Ministries: Finance, 819,438; Management Board Secretariat, 104,692,803; Natural Resources, 187,352; Solicitor General and Correctional Services, 2,395,669; Mobility Canada, 177,080; National Computer, 125,222; Nereosoft Inc., 391,710; Network Court Reporting Ltd., 69,162; Nova Insight Technology Inc., 79,506; Paul King Armoured Courier Express, 54,525; Phoenix Information Systems Ltd., 111,195; Pitney Bowes, 320,392; Postage by Phone, 732,558; The Printing House Ltd., 77,827; Purolator Courier Ltd., 651,013; QL Systems Limited, 88,885; Quadstar Corp., 235,533; R.L. Radley, 64,350; The Regional Municipality of Ottawa-Carleton, 73,314; The Regional Municipality of Peel, 130,578; Relational Solutions, 63,417; H.A. Rice, 53,927; Richlore Construction Ltd., 254,592; Ricoh Savin Canada Inc., 178,929; Rogers Cantel Inc., 80,959; H.F. Sedgwick, 51,139; R. Snell, 53,555; A. Snowdon, 96,712; Swiss Print and Graphics Limited, 86,618; Tab/Datafile, 69,206; Tenet Computer Group Inc., 203,152; Thomson Canada Ltd., 1,667,664; Top Guards Inc., 355,334; Toronto Bail Program, 249,900; Toronto Colony Hotel, 130,743; Tory Tory Deslauriers and Binnington, Barrister and Solicitor, 270,855; Toshiba of Canada Ltd., 315,532; Total Office Systems, 201,092; Transworld Paper Ltd., 357,493; J.A. Treleaven, 57,775; Unisys Canada Inc., 1,360,439; Walsten Air Service Ltd., 447,765; Waterloo Regional Police Force, 53,820; Watson Wyatt and Company, 83,607; Xebec Imaging Services Inc., 246,535; Xerox Canada Ltd., 651,242; J.C. York, 50,286; 24 Hour Toner Service, 112,605; 4 Office Automation Ltd., 548,765; Accounts under \$50,000—32,994,293.

MINISTRY OF THE ATTORNEY GENERAL — Continued

Note: Recoveries from Other Ministries and Activities (\$2,161,685):

Community and Social Services, 153,167; Consumer and Commercial Relations, 58,266; Education and Training, 360,361; Finance, 159,717; Health, 173,837; Labour 127,004; Municipal Affairs and Housing, 285,337; Accounts under \$50,000—843,996.

Royal Commissions (\$3,415,758):

Inquiry into events at Queen's Park (\$9,001):

Honourable W.Z. Estey was appointed to inquire into the events of March 18,1996 at the Ontario Legislature.

Materials, Supplies, etc. (\$9,001): Accounts under \$50,000—9,001.

J.P. Morin Inquiry (\$3,406,757):

Honourable Fred Kaufman was appointed to review the conduct of the investigation and the conduct of the Center of Forensic Sciences.

Salaries and Wages (\$398,875): Accounts under \$50,000—398,875.

Employee Benefits (\$40,719): Accounts under \$50,000—40,719.

Travelling Expenses (\$151):
Accounts under \$50,000—151.

Materials, Supplies, etc. (\$2,967,012):

Association in Defense of the Wrongly Convicted, 61,693; Cooper, Sandler and West, Barristers and Solicitors, 748,858; Danson, Recht and Freedman, Barristers and Solicitors, 160,144; Kaufman, Winter, Barristers and Solicitors, 467,892; Lerner and Associates, Barristers and Solicitors, 503,128; Joanne C. McLean, 206,299; Jana Mills, 65,515; Milner Graphics, 52,089; Pinkofsky Lockyer, Barristers and Solicitors, 157,996; Van Valkenburg Communications, 182,244; Accounts under \$50,000—361,154.

Grants, Subsidies, etc. (\$224,408,139):

Contributions to Legal Aid Fund, Law Society of Upper Canada, 198,879,700.

Compensation to Victims of Crime (\$14,461,359):

Sundry Persons in accordance with the Law Enforcement Act, 14,461,359.

Native Court Worker Programs (\$1,107,790):

Ontario Federation of Indian Friendship, 980,221; Accounts under \$120,000—97,569.

Supervised Access Pilot Projects, 989,211.

Special Projects (\$457,152):

London Family Court Clinic Inc., 140,000; Metropolitan Toronto Special Committee on Child Abuse, 126,000; Accounts under \$120,000—191,152.

Victims of Abuse in Provincial Institutions, 7,019,226.

Bail Verification and Supervision, 1,082,038.

National Judicial Institute, 127,113.

MINISTRY OF THE ATTORNEY GENERAL -- Continued

Accounts under \$120,000-284,550.

Note: Recoveries from Other Ministries and Activities re: Seconded Common Legal Services and Civil Law Office (\$36,720,601):

Agriculture, Food and Rural Affairs, 759,403; Community and Social Services, 2,721,754; Consumer and Commercial Relations, 2,238,029; Culture, Tourism and Recreation, 1,179,226; Economic Development and Trade, 1,130,271; Education and Training, 1,267,532; Environment and Energy, 3,326,127; Finance, 2,701,014; Gaming Controls Commission, 412,444; Health, 3,006,272; Labour, 2,835,918; Management Board Secretariat, 2,337,974; Municipal Affairs and Housing, 4,004,224; Natural Resources, 1,812,472; Northern Development and Mines, 438,772; Ontario Energy Board, 243,208; Ontario Insurance Commission, 1,273,032; Ontario Municipal Board, 3,399; Ontario Native Affairs Secretariat, 574,009; Pension Commission, 730,920; Police Complaints Commission, 367,484; Solicitor General and Correctional Services, 1,429,188; Transportation, 1,927,832, Accounts under \$50,000—97.

Statutory (\$11,793,005)

Minister's Salary (\$32,997)

Parliamentary Assistant's Salary (\$10,208)

G. Martiniuk	November 10, 1997 to March	1 31, 1998
J. Flaherty	April 21, 1997 to October	9, 1997 5,257
D. Tilson	April 1 1997 to April 20	1997 611

The Proceedings Against the Crown Act (\$11,291,752)


Peter S. Dawson and Barbara Dawson, 62,500; Dufferin-Peel Roman Catholic Separate School Board, 50,000; Ernst and Young Inc. and Wilson, Vukelich, 60,000; Malcolm Alexander Gibbs and 468798 Ontario Limited, 1,410,100; Uwe Harders, 69,000; Janice Heskamp, Walter Heskamp and Glenys Heskamp, 234,516; Monic and Emilie Houle, 4,000,000; Brian Johnston, 230,695; Kingbeach Ottawa Inc., 440,304; Kreative Kids Day Care, 122,933; Ray Kowalik and Liz Kowalik, 113,500; Ted Lizak, 1,265,000; Kevin Marshall, 163,881; Thomas M. Platts and Gladys V. Platts, 285,000; Playland Nursery Inc., Urmila Mukherjee and Goral Mukherjee, 128,849; Waheed Rabbani and Alexandra Rabbani, 524,500; Service Employees International Union, Local 204, Carlene Chambers and Kara Valian, 140,000; Colleen Sharp, 88,000; Stan G. Sobkowich and Cassie Sobkowich, 292,500; The Toronto Dominion Bank, 122,048; Sean Lee Yoell, 50,000; 769742 Ontario Ltd. and Cash Flow Investments Inc., 50,000; Accounts under \$50,000—1,388,426.

Payments under the Ministry of Treasury and Economics Act (\$458,048)

MINISTRY OF THE ATTORNEY GENERAL — Concluded

Summary of Expenditure

Total Expenditure, Ministry of the Attorney General		\$780,956,500
Statutory		769,163,495 11,793,005
Recoveries	(38,882,286)	
Other Payments	409,267,878	
Travelling Expenses	6,425,356	
Employee Benefits	77,689,472	
Salaries and Wages	314,663,075	
Voted		•



CABINET OFFICE

DETAILS OF EXPENDITURE

Voted

Salaries and Wages (\$6,522,748)

Temporary Help Services (\$85,307):

Profile Personnel Consultants, 53,156; Accounts under \$50,000—32,151.

Payments to Other Ministries, Activities and Agencies (\$443,668):

Office of the Premier, 255,567; Accounts under \$50,000—188,101.

Payments from Other Ministries, Activities and Agencies (\$439,627):

Community and Social Services, 62,450; Management Board Secretariat, 233,306; Accounts under \$50,000—143,871.

Employee Benefits (\$1,677,880)

Payments for: Canada Pension Plan, 115,460; Dental Plan, 71,764; Employer Health Tax, 127,833; Employment Insurance, 164,310; Long Term Income Protection, 63,960; Ontario Public Service Employees' Union Pension Plan/Public Service Pension Plan, 483,484; Supplementary Health and Hospital Plan, 73,356; Unfunded Liability - Ontario Public Service Employees' Union Pension Plan/Public Service Pension Plan, 211,151; Accounts under \$50,000—16,442.

Other Benefits: Maternity/Parental/Adoption Leave Allowances, 57,518; Severance Pay, 276,082; Accounts under \$50,000—11,563.

Payments to Other Ministries, Activities and Agencies (\$82,127): Accounts under \$50,000—82,127.

Payments from Other Ministries, Activities and Agencies (\$77,170): Accounts under \$50,000—77,170.

Travelling Expenses (\$22,141)

R.Burak, 6,460; D.Lindsay, 3,769; Accounts under \$10,000—11,912.

Other Payments (\$3,349,844)

Materials, Supplies, etc. (\$3,349,844):

Advance Planning and Communications Inc., 68,440; Digital Equipment of Canada Ltd, 120,373; GE Capital Technology Services, 1,156,391; Media Buying Services Limited, 545,750; OEB International, 52,345; Accounts under \$50,000—941,719.

Payments to Other Ministries, Activities and Agencies (\$664,156):

Community and Social Services, 60,000; Management Board Secretariat, 405,708; Ontario Realty Corporation, 148,080; Accounts under \$50,000—50,368.

Payments from Other Ministries, Activities and Agencies (\$199,330): Accounts under \$50,000—199,330.

 Total Other Payments
 3,349,844

CABINET OFFICE — Concluded

Summary of Expenditure

Voted		
Salaries and Wages	6,522,748	
Employee Benefits	1,677,880	
Travelling Expenses	22,141	
Other Payments	3,349,844	
		11,572,613
Total Expenditure, Cabinet Office	· · · · · · · · · · · · · · · · · · ·	\$11,572,613

OFFICE OF THE CHIEF ELECTION OFFICER

Warren R. Bailie, Chief Election Officer

DETAILS OF EXPENDITURE

Voted

Salaries and Wages (\$643,205)

Employee Benefits (\$138,300)

Payments for: Accounts under \$50,000—134,817.

Other Benefits: Accounts under \$50,000-3,483.

Statutory - The Election Act (\$2,849,346)

Temporary Help Services (\$188,882)

Office Overload, 70,549; Accounts under \$50,000—118,333.

Travelling Expenses (\$15,213)

Accounts under \$10,000—15,213.

Other Payments (\$1,715,720)


Materials, Supplies, etc. (\$1,715,720):

Burns International Security Services Ltd., 67,791; Hexagon Computer Systems Inc., 330,783; Ontario Realty Corporation, 782,223; Proctor & Redfern Limited, 61,303; Accounts under \$50,000—473,620.

Electoral District Payments (\$929,531)

Oriole, 306,947; Ottawa West, 298,092; Windsor-Riverside, 322,836, Accounts under \$120,000—1,656.

Summary of Expenditures		
Voted		
Salaries and Wages	643,205	
Employee Benefits	138,300	
		781,505
Statutory		2,849,346
Total Expenditure, Office of the Chief Election Officer		\$3,630,851



MINISTRY OF CITIZENSHIP, CULTURE AND RECREATION

Hon. Isabel Bassett, Minister Hon. Marilyn Mushinski, Minister

DETAILS OF EXPENDITURE

Voted

Salaries and Wages (\$37,569,641)

Temporary Help Services (\$612,705):

Office Overload, 127,573; Olsten Services Limited, 69,675; Tosi Placement Services Inc, 108,886; Accounts under \$50,000—306,571.

Payments to Other Ministries, Activities and Agencies (\$46,138): Accounts under \$50,000—46,138.

Payments from Other Ministries, Activities and Agencies (\$41,700): Accounts under \$50,000—41,700.

Note: Recoveries from Other Ministries and Activities (\$118,336): Women's Issues, 118,336.

Employee Benefits (\$10,455,215)

Payments for: Canada Pension Plan, 695,235; Dental Plan, 399,389; Employer Health Tax, 699,264; Employment Insurance, 981,621; Group Life Insurance, 76,647; Long Term Income Protection, 506,010; Ontario Public Service Employees' Union Pension Plan/Public Service Pension Plan, 2,474,727; Supplementary Health and Hospital Plan, 466,127; Unfunded Liability - Ontario Public Service Employees' Union Pension Plan/Public Service Pension Plan, 1,747,442; Accounts under \$50,000—17,700.

Other Benefits: Early Retirement Incentive, 447,315; Maternity/Parental/Adoption Leave Allowances, 516,018; Severance Pay, 1,165,660; Accounts under \$50,000—4,616.

Workplace Safety and Insurance Board, 83,303; Accounts under \$50,000—8,536.

Payments to Other Ministries, Activities and Agencies (\$173,905): Economic Development, Trade and Tourism, 73,134; Accounts under \$50,000—100,771.

Payments from Other Ministries, Activities and Agencies (\$8,300): Accounts under \$50,000—8,300.

Note: Recoveries from Other Ministries and Activities (\$24,205): Accounts under \$50,000—24,205.

Travelling Expenses (\$1,090,561)

Hon. Isabel Bassett, 2,513; Hon. Marilyn Mushinski, 3,577; Derwyn Shea, 8,158; Naomi Alboim, 6,717; John Carter, 13,838;
Kie Delgaty, 16,835; Neil Edwards, 15,189; K. Fraser-Hominick, 10,353; M. Gagnon, 12,029; Gary M.Gould, 22,228; S. M. Hreljac, 19,247; Mike Hrycko, 10,755; Susan Jostman, 10,957; Arunai Koushik, 10,798; Juliette LeGal, 17,502; Roger Lepage, 11,418; Elaine Lynch, 22,459; Barbara A. Minogue, 15,026; Paul Scott, 23,223; Peter Szego,12,472; Dan Welch, 14,547; R. Zizman 20,882; Accounts under \$10,000—789,838.

MINISTRY OF CITIZENSHIP, CULTURE AND RECREATION — Continued

Note: Recoveries from Other Ministries and Activities (\$8,223): Accounts under \$10,000—8,223.

Other Payments (\$230,309,124)

Materials, Supplies, etc. (\$23,442,089):

Advocacy Resource Centre for the Handicapped, 439,491; Arthur Chrysler Plymouth Ltd., 52,479; Babbco Office Services Ltd., 54,265; Beaver Foods Ltd., 74,263; Bell Canada, 86,768; Bowen Binstock Advertising Ltd., 55,537; Canada Newswire Ltd., 55,649; Canada Post Corporation, 62,637; Chromatic People Ltd., 67,142; Compass Analysis Canada Ltd., 60,000; DocuCom Limited Partnership, 111,801; Fasken Campbell Godfrey Barristers & Solicitors, 220,143; Fraser & Beatty Barristers & Solicitors, 214,718; GE Capital Fleet Services, 84,111; GE Capital Technology Services, 543,343; Gee, Jeffery & Partners, 64,181; George Armstrong & George Armstrong Company Ltd., 180,000; Goodman Communications Inc., 123,456; Grand and Toy, 112,412; HyperTec Systemes Inc., 126,489; KPMG Management Consulting, 83,770; Knowledge Alliance, 170,262; MFP Technology Services Ltd., 594,000; Mapledoran Brokers Ltd., 68,943; Marsh & McLennan, Ltd., 58,557; MediaReach, 95,812; Ministries: Attorney General, 1,213,922; Labour, 115,088; Management Board Secretariat, 1,813,482; Mobility Canada, 52,003; Morris/Rose/Ledgett Barristers & Solicitors, 257,819; Nishnawbe-Aski Nation, 52,976; Ontario Physical & Health Education Association, 175,200; Ontario Realty Corporation, 9,147,561; Pitney Bowes of Canada Ltd., 89,129; Price Waterhouse, 147,927; PS Software, 162,864; Purolator Courier Ltd, 63,340; Randolph Group, The, 93,046; Roeher Institute, The, 84,600; Savin Canada Inc., 66,189; Sightlines Productions Ltd., 84,262; Sones, Carol-Ann, 54,743; Stikeman Elliot, 204,772; Tenet Computer Group Inc., 154,961; Transworld Paper Limited, 56,331; Treck-Hall Ltd., 61,913; Workgroup Design, 119,738; Xerox Canada Ltd., 198,849; York University, 51,833; Accounts under \$50,000—5,059,312.

Note: Recoveries from Other Ministries and Activities (\$120,425): Women's Issues, 120,425.

Grants, Subsidies, etc. (\$203,867,035):

Ajax Library Board, 151,746; Art Gallery of Ontario, 11,622,091; Attawapiskat First Nation, 277,000; Barbra Schlifer Commemorative Clinic, 264,784; Barrie Library Board, 244,256; Big Thunder Sports Park Ltd., 150,000; Brampton Library Board, 347,271; Brantford Library Board, 158,170; Bruce County Public Library Board, 217,032; Burlington Library Board, 235,602; Cambridge Library Board, 160,041; Canoe Ontario, 184,764; Cat Lake First Nation, 194,500; Catholic Cross Cultural Services, 173,527; East York Library Board, 227,012; Elgin County Library Board, 127,108; Essex County Library Board, 271,363; Etobicoke Library Board, 525,814; Field Hockey Ontario, 137,425; Frontenac County Library Board, 173,969; George R. Gardiner Museum of Ceramic Art, The, 350,000; Gloucester Library Board, 274,932; Guelph Library Board, 188,458; Guelph, City of, 271,003; Haliburton County Library Board, 127,817; Hamilton Library Board, 700,463; Hockey Development Centre for Ontario, 456,065; Huron County Library Board, 152,823; Immigrant & Visible Minority Women Against Abuse, 204,853; Kent County Library Board, 158,761; Kingston Library Board, 131,685; Kitchener Library Board, 319,856; Kitchener-Waterloo Multicultural Centre, 136,232; Lambton County Library Board, 296,982; London Cross Cultural Learner Centre, 158,313; London Library Board, 610,114; Magnetawan First Nation, 307,901; Markham Library Board, 250,431; McMichael Canadian Art Collection, 3,183,872; Metropolitan Toronto Reference Library Board, 1,522,700; Metropolitan Toronto & Region Conservation Authority, 200,322; Middlesex County Library Board, 126,633; Ministry of Northern Development & Mines, 132,706; Mississauga Library Board, 681,281; Multilingual Community Interpreter Services (Ontario), 240,495; Nepean Library Board, 189,278; Niagara Falls Library Board, 176,373; Nishnawbe-Aski Nation (Alternate Service Delivery Agent), 1,184,200; North Bay Library Board, 131,704; North York Library Board, 1,034,069; Oakville Library Board, 171,596; Ontario Aboriginal Recreation Circle, 131,473; Ontario Amateur Wrestling Association, 138,600; Ontario Arts Council, 25,425,118; Ontario Basketball Association, 217,709; Ontario Council of Agencies Serving Immigrants, 251,360; Ontario Equestrian Federation, 155,000; Ontario Federation of Indian Friendship Centre, 1,030,000; Ontario Film Development Corporation, 1,736,925; Ontario Five-Pin Bowlers Association, 146,654; Ontario Gymnastic Federation, 286,313; Ontario Heritage Foundation, 2,233,248; Ontario Historical Society, 209,150; Ontario Lacrosse Association, 174,225; Ontario Library Service-North, 2,454,590; Ontario Museum Association, 174,725; Ontario Physical & Health Education Association, 245,000; Ontario Rowing Association, 139,400; Ontario Sailing Association, 269,745; Ontario Science Centre, 12,590,972; Ontario Ski Council, 461,764; Ontario Soccer Association,

MINISTRY OF CITIZENSHIP, CULTURE AND RECREATION - Concluded

214,739; Ontario Speed Skating Association, 128,575; Ontario Sports and Recreation Centre, 2,130,741; Ontario Tennis Association, 162,529; Ontario Track & Field Association, 218,783; Ontario Trillium Foundation, 13,158,275; Ontario Volleyball Association, 231,000; Onyota'a:ka, 164,500; Oshawa Library Board, 216,992; Ottawa Library Board, 671,654; Ottawa-Carleton Immigrant Services Organization, 174,620; Parks and Recreation Ontario, 537,000; Peterborough Library Board, 139,713; Pikangikum First Nation, 194,500; Rainy River First Nations, 307,147; Royal Botanical Gardens, 1,941,648; Royal Ontario Museum, 19,030,851; St Catharines Library Board, 271,324; Sault Ste Marie Library Board, 315,962; Scarborough Library Board, 811,573; Science North, 3,001,199; Škate Ontario, 277,750; Social Planning Council of Peel, The, 124,381; Softball Ontario, 174,013; Southern Ontario Library Service, 3,440,841; Special Olympics World Winter Games, 1997, 1,653,500; Sport for Disabled Ontario, 123,157; Stormont Dundas Glengarry County Library Board, 128,654; Stratford Festival, 300,000; Sudbury Library Board, 223,926; Swim Ontario, 380,305; Theatre Ontario, 156,990; Thunder Bay Library Board, 232,521; Toronto, City of, 179,364; Toronto Library Board, 1,292,188; TV Ontario, 49,574,126; Vaughan Library Board, 134,101; Victoria County Library Board, 144,064; Visual Arts Ontario, 140,119; Waterloo Library Board, 130,856; Welland Library Board, 389,919; York City Library Board, 226,279; Whitefish Lake First Nation, 154,250; Windsor Public Library Board, 389,919; York City Library Board, 285,722; Accounts under \$120,000—21,440,597.

Note: Recoveries from Other Ministries and Activities (\$1,980,522): Economic Development, Trade and Tourism, 400,000; Women's Issues, 1,580,522.

Loans and Investments (\$3,000,000): Art Gallery of Ontario, 3,000,000.

, - , - ,,		
Total Other Payments		230,309,124
Statutory (\$44,152)		
Minister's Salary (\$32,997)		•
Hon. Isabel Bassett		
Parliamentary Assistant's Salary (\$	11,155)	
Derwyn Shea April 1, 1997 to March 31, 1998	8	11,155
Summary of Expenditure		
Voted		
Salaries and Wages	37,569,641	
Employee Benefits	10,455,215	
Travelling Expenses	1,090,561	
Other Payments	230,309,124	
Recoveries	(2,251,711)	
		277,172,830
Statutory		44,152
Total Expenditure, Ministry of Citizenship, Culture and Recreation		\$277,216,982



MINISTRY OF COMMUNITY AND SOCIAL SERVICES

Hon. Janet Ecker, Minister Hon. Margaret Marland, Minister

DETAILS OF EXPENDITURE

Voted

Salaries and Wages (\$357,774,618)

Temporary Help Services (\$5,664,388):

Barbara Personnel Inc., 54,729; Bradson Personnel Services, 214,728; Centre de service à l'emploi de Prescott-Russell Inc., 91,370; Contemporary Personnel Inc., 125,856; Drake Office Overload, 343,988; Executive House, 74,737; Express Personnel Services, 52,711; Human Resources Associates, 1,593,939; Keith Braff Staffing Resources, 124,419; Kelly Temporary Services, 345,349; Manpower Services Ltd., 346,689; Metropolitan Toronto, Municipality of, 84,045; Niagara Family and Children's Services, 62,580; Olsten Staffing Services, 62,391; Ottawa Valley Personnel Inc., 90,542; Personnel By Elsie, 124,867; Pinch-Hitters Temporary Personnel, 78,463; Profile Consultants, 170,535; Solutions, 97,314; Tosi Placement Services Ltd., 235,111; University of Waterloo, 92,205; Valley Project Services, 133,801; Windsor Personnel and Executive Centre, 59,537; Accounts under \$50,000—1,004,482.

Payments to Other Ministries, Activities and Agencies (\$2,797,902):

Cabinet Office, 86,648; Health, 243,705; Management Board Secretariat, 58,256; Solicitor General and Correctional Services, 2,220,098; Accounts under \$50,000—189,195.

Payments from Other Ministries, Activities and Agencies (\$1,798,997):

Agriculture, Food and Rural Affairs, 73,727; Attorney General, 62,240; Citizenship, Culture and Recreation, 77,885; Education, 154,269; Health, 450,731; Management Board Secretariat, 393,999; Office Responsible for Women's Issues, 105,565; Solicitor General and Correctional Services, 417,750; Accounts under \$50,000—62,831.

Employee Benefits (\$102,343,735)

Payments for: Canada Pension Plan, 7,950,094; Dental Plan, 4,908,096; Employer Health Tax, 6,952,993; Employment Insurance, 11,454,742; Group Life Insurance, 674,972; Long Term Income Protection, 5,719,594; Ontario Public Service Employees' Union Pension Plan/Public Service Pension Plan, 24,868,011; Supplementary Health and Hospital Plan, 6,069,965; Unfunded Liability-Ontario Public Service Employees' Union Pension Plan, 13,502,530.

Other Benefits: Attendance Gratuities, 330,353; Death Benefits, 75,144; Maternity/Parental/Adoption Leave Allowances, 4,232,856; Severance Pay, 10,884,789; 2% Payment in Lieu of Benefits, 172,246; Miscellaneous Benefits, 149,741.

Workplace Safety and Insurance Board, 4,397,609.

Payments to Other Ministries, Activities and Agencies (\$448,903): Solicitor General and Correctional Services, 360,757; Accounts under \$50,000—88,146.

Payments from Other Ministries, Activities and Agencies (\$237,849):

Management Board Secretariat, 57,477; Solicitor General and Correctional Services, 83,479; Accounts under \$50,000—96,893.

Travelling Expenses (\$5,722,062)

Hon. J. Ecker, 4,963; Hon. D. M. Marland, 494; Carroll, J. H., 1,246; Klees, F., 4,489; Herbert, S., 4,744; Lang, S. D., 2,184;
Anderson, G., 15,022; Aquin, D. G., 12,278; Batrie, M., 21,903; Bayles, C. A, 18,445; Bellavance, L., 16,831; Bihun, S., 12,122; Briand, G. M., 11,604; Bullard, L., 10,313; Cerniuk, W. R., 18,097; Christensen, P., 10,339; Clarke, S. D., 10,798;
Contini, G., 11,344; Cormier, R., 15,520; Cote, L. J., 11,568; Csabak, D. J., 18,758; Cunningham, S.L., 24,310; Degazio,

L. Y., 15,183; Devost, R., 11,282; Dougan, N., 19,884; Durkot, D. K., 30,274; Dussault, C., 17,194; Elo-Shepherd, B., 16,143; Erickson, G., 16,825; Fitzpatrick, J. J., 12,153; Frank, D. J., 10,484; Gordon, J. A., 10,844; Goss, E., 37,897; Groulx, E. J., 31,845; Guilbeault, A., 21,742; Hayward, C. F., 10,590; Hildebrant, S. E., 13,133; Hutchings, W. L., 15,498; Jackson, G. S., 10,995; Jewitt, K. L., 38,834; Johnson, B. L., 18,848; Kelloway-Tarrant, J. E., 14,273; Koster, A., 31,121; Lacelle, J. J., 10,280; Lafranier, D. J., 49,970; Lalonde, P., 28,029; Lees, C. D., 29,265; Legault, M., 10,087; Loach, F. R., 21,124; Loft, J., 27,290; Low, D. B., 27,889; Lozier, D., 22,664; Lunny, L. H., 16,792; Manarin, J. G., 27,535; Martyn, E., 10,601; Matteo, M., 20,926; McCorkell, S. A., 24,428; McMillan, M. A., 10,611; Meyer, P. T., 10,168; Miller, B. A., 12,514; Morin, L., 10,577; Morrow, A. D., 17,997; Murphy, P., 23,359; Nourry, N. M., 10,448; Nusink, L., 14,550; Poling, J. A., 10,667; Porto, D., 12,025; Poser, W. R., 17,070; Richie, L. A., 12,293; Roebuck, R., 10,905; St. Jean, M. J., 11,801; Sikkema, A., 12,407; Spavor, A., 10,099; Steckenreiter, P. G., 14,357; True, N. A., 15,065; Veenman, M. L., 21,701; White, T. W., 21,352; Williams, E. G., 13,384; Wilson, J., 14,928; Yahn, J., 31,035; Zehr, K., 13,307; Zuccato, D., 20,110; Zurakowski, J., 11,139; Accounts under \$10,000—4,348,899.

Other Payments (\$7,600,487,739)

Materials, Supplies, etc. (\$158,766,186):

- ARA Consulting Group Inc., 203,303; ARI Canada Ltd., 161,712; A. W. Tassie Consulting, 138,673; Abbott Laboratories Ltd., 90,173; Adult Occupational Centre Canteen, 60,440; Andersen Consulting, 15,481,066; Ascom Canada Ltd., 97,040; Ault Foods Ltd., 476,874;
- B.S.C. Technologies, 94,441; Banctec (Canada) Inc., 90,927; Beaver Foods Ltd., 132,248; Beckman Instruments (Canada) Inc., 101,608; Bell Canada, 1,912,623; Brian Rosborough, 67,950; Burgess Wholesale Ltd., 177,629;
- C.G.I. Information Systems and Management Consultants Inc., 3,220,717; Canada Post Corp., 900,569; Canadian Corps of Commissionaires, 454,622; Canadian Tire Associate Store, 60,136; Cantel, 62,865; Centra Gas Ontario Inc., 281,779; Centre for Education and Training Quality and Continuous Improvement Centre, 53,673; Dr. Christopher Paul Cole, 76,779; Dr. Clare Mitchell, 60,753; Clark Construction, 51,510; Commercial and Industrial Moving Services Inc., 97,737; Compugen Systems Ltd., 1,012,331; Computer Associates Canada Ltd., 187,528; Consumers Gas Co., 617,738; Coopers and Lybrand Consulting Group, 63,485; Corporate Health Consultant Working Well, 100,622; Crowe's Footwear Ltd., 50,579;
- Daedalian Systems Group Inc., 64,665; Dale Intermediaries Ltd., 160,920; Datafile, 90,703; Davenport Office Inc., 69,900; Dell Computer Corp., 373,072; Delmasa Systems Group Inc. Outsourcing Division, 1,844,983; Delphi Solutions Inc., 66,731; Derry Foods Ltd., 121,102; DI Associates Inc., 90,387; Digital Equipment of Canada Ltd., 1,653,649; Diversey Wyandotte Inc., 53,233; Doreen Pitkeathly, 51,850; Dorothy Thomas, 75,071; Drug Trading Company Ltd., 122,139; Dye and Durham Co. Inc., 111,144; Dynasoft, 61,650;
- ECNG Inc., 87,792; Ecolab Ltd., 68,313; Ekos Research Associates Inc., 75,783; Engage Energy Canada, L.P., 493,486; Esso Petroleum Canada, 51,021; Etobicoke Hydro, 107,260;

Futuremed, 164,895;

- G.E. Capital Techology Management Services, 407,339; G.F.S. Canada Inc., 281,283; G.H. Wood and Wyant Inc., 85,434; Drs. Geller, Shedletsky and Weiss, 75,398; General Electric Co., 83,249; Dr. Gillian M. Peterson, 55,394; Glen Cross Conference and Training Centre, 921,238; Global Knowledge Network, 60,602; Dr. B. Goldberg, 61,113; Gordon Food Service, 56,153; Government Telecommunications Informatic-Place Du Portage, 286,094; Grand and Toy Ltd., 905,075;
- Halton, Regional Municipality of, 181,753; Health Vision Corp., 53,464; Hickeson-Langs Supply Co., 633,093; Hospital Food Services-Ontario Inc., 873,407; Human Resource Solutions Inc., 51,282; Hypertech Systems Inc., 738,431;
- I Beam Group Inc., 86,353; I Serve Inc., 90,560; Ingram and Bell White Cross, 292,064; Integrated Security Solutions Inc., 302,371; Dr. Ivan Bracaleni, 60,896;

- Dr. J. Blachford, 66,043; J and H Marsh and McLennan Ltd., 500,618; Dr. J. Richard Daniel, 54,661; Joanne Mary Rita Lacroix, 51,731;
- Kawartha Hospital Linen Services, 200,210; Dr. Krystyna Wojakowski, 53,285;
- Lancaster Business Forms Canada, 203,152; Learning Tree International, 76,542; Lilo Products, 51,712; Lipson's Stores Ltd., 50,387; Llewellyn Security, 67,711; London Health Sciences Centre, 199,627; London Hospital Linen Service, 116,620;
- MFP Technology Services Ltd., 15,643,834; M. Joyce Carlyle, 58,542; MacPhee Jesson Advertising and Public Relations, 274,415; Dr. Mariam Bulbulia Vania, 69,095; Media Buying Services Ltd., 138,847; Mediascan Canada Inc., 112,625; Mid Ontario Disposal, 66,727; Milner Graphics, 264,628; Misco Canada Inc., 53,512; Mobility Canada, 205,710; Montcalm Meats Inc., 95,487;
- Dr. N. L. Harris, 51,888; Nationwide Floor Installations, 72,400; Natrel (Ontario) Inc., 100,108; Norfield Business Systems, 75,300; Northern Telephone Ltd., 59,547; Novopharm Ltd., 54,542;
- Oakville Hydro-Electric Commission, 134,715; Ontario Association of Children's Aid Societies, 343,856; Ontario Realty Corp., 19,752,609; Orillia, City of, 163,530; Orillia Water Light and Power Commission, 466,054;
- Patricia A. Kemp, 51,655; Petro Canada Products, 66,611; Pitney Bowes, 426,938; Plumbhouse Plumbing, 71,780; Postage By Phone, 239,613; Printing Corporation Inc., 54,364; Procom Professional Computer Consultants Group Ltd., 405,966; Prostall Systems Installation, 77,700; Public Utilities Commission of London, 121,800; Purolator Courier Corp., 293,525;
- Dr. R. A. Carson, 77,017; Ram Computer Supply Inc., 68,613; Richard Meen, 161,135; Ricoh Canada Inc., 168,853; Rose Technology Group Ltd., 4,808,836;
- SHL Systemhouse Inc., 24,714,967; Sandoz Nutrition, 61,998; Serca Hickeson, 64,390; Serca Marsh, 136,189; Shell Canada Products Ltd., 61,733; Smiths Falls Water Commission, 76,354; Softchoice, 67,198; Strano Foods Ltd., 62,199; Summit Food Distributors Inc., 1,205,672; Swish Maintenance Ltd., 52,063;
- T. Cheetham, 51,282; Tecsult Eduplus Inc., 204,263; Tenet Computer Group Inc., 139,768; Today's Business Products Ltd., 235,037; Toshiba of Canada Ltd., 171,797; Transworld Paper Ltd., 115,467; Trent Drug Wholesale, 91,343;
- Union Gas Ltd., 301,565; United System Solutions Inc., 69,937; University of Western Ontario, 198,725;
- Dr. W. Gregory Demarchi, 82,295; Walker Interactive Systems, 515,966; Weston Bakeries Ltd., 54,830;
- Xerox Canada Inc., 468,226;
- 4 Office Automation Co., 62,402; Accounts under \$50,000—21,651,259.
- Payments to Other Ministries, Activities and Agencies (\$23,192,947):
 - Attorney General, 3,141,819; Health, 6,395,813; Labour, 175,839; Management Board Secretariat, 12,722,224; Solicitor General and Correctional Services, 214,408; Transportation, 354,754; Accounts under \$50,000—188,090.
- Payments from Other Ministries, Activities and Agencies (\$1,730,287):
 - Cabinet Board, 60,000; Environment and Energy, 97,150; Finance, 221,800; Health, 208,163; Management Board Secretariat, 591,048; Office Responsible for Women's Issues, 116,017; Transportation, 200,738; Accounts under \$50,000—235,371.

Grants, Subsidies, etc. (\$7,441,721,553):

Adults' and Children's Services (\$7,441,721,553):

Program Administration (\$288,850):

Policy and Program Development Project (\$288,850):

Accounts under \$120,000-238,850.

Payments to Other Ministries, Activities and Agencies (\$50,000): Accounts under \$120,000—50,000.

Social Assistance and Employment (\$5,327,413,037):

Provincial Allowances and Benefits (\$2,985,654,404):

Canadian Hearing Society, 219,630; Olsten Healthcare, 169,851; Ontario Dental Association, 62,972,916; Ontario Housing Corp., 7,419,499; Toronto, City of, 352,238; Accounts under \$120,000—2,905,362,785.

Payments to Other Ministries, Activities and Agencies (\$9,157,485): Health, 9,157,485.

Municipal Allowances and Benefits (\$1,924,450,563):

Alderville First Nations, 143,094; Algoma, District of, Social and Family Services, 6,557,206; Algonquin Golden Lake First Nation, 237,586; Alice and Fraser, Township of, 125,283; Anishinawbe of Wauzhushk Onigum, 425,286; Arnprior, Town of, 699,404; Asphodel, Township of, 310,591; Attawapiskat First Nation, 2,189,441;

Barrie, City of, 7,311,919; Batchewana Indian Band, 276,931; Bearskin Lake First Nation, 161,674; Beausoleil First Nation, 1,038,312; Belmont and Methuen, Township of, 363,349; Big Grassy First Nation, 193,738; Big Island First Nation, 176,661; Brant County, 3,288,250; Brantford, City of, 8,476,955; Brockville, City of, 5,825,406; Bruce, County of, 4,361,096;

Carnarvon, Township of, 128,691; Cat Lake First Nation, 486,134; Cavan, Township of, 128,616; Chatham, City of, 5,012,595; Chatham-Kent, Municipality of, 3,278,922; Chippewas of: Kettle and Stony Point, 600,029; Nawash First Nations, 467,265; Rama First Nation, 353,511; Sarnia Indian Band, 581,816; Saugeen, 652,220; The Thames First Nation, 561,976; Cobalt, Town of, 174,735; Cochrane District Welfare Administration Board, 3,004,997; Constance Lake First Nation, 574,914; Cornwall, City of, 15,713,396; Curve Lake First Nation, 272,724;

Deer Lake First Nation, 1,281,831; Douro, Township of, 134,169; Dryden, Town of, 457,550; Dufferin, County of, 2,472,786; Dummer, Township of, 167,480; Durham, Regional Municipality of, 50,424,944;

Eabametoong First Nation, 1,522,940; Eagle Lake First Nation, 148,660; Ear Falls, Township of, 176,731; Elgin, County of, 2,466,212; Englehart, Town of, 372,375; Ennismore, Township of, 137,331; Essex, County of, 8,026,733;

Fort Albany First Nation, 1,048,058; Fort Severn First Nation, 300,561;

Gananoque, Separated Town of, 698,055; Geraldton, Town of, 732,267; Ginoogaming First Nation, 131,618; Grassy Narrows First Nation, 834,266; Grey, County of, 8,132,920; Gull Bay Indian Band, 220,799;

Haileybury, Town of, 396,944; Haldimand/Norfolk, Regional Municipality of, 9,101,650; Haliburton, County of, 3,040,610; Halton, Regional Municipality of, 11,909,559; Hamilton-Wentworth, Regional Municipality of, 91,282,316; Harvey, Township of, 285,607; Hastings, County of, 27,929,514; Havelock, Village of, 319,783; Henvey Inlet First Nation, 168,049; Horton, Township of, 125,712; Huron, County of, 2,589,186;

Ignace, Township of, 153,926; Iskatewizaagegan #39 Independent First Nation, 242,147;

- Kasabonika Lake First Nation, 744,143; Kashechewan First Nation, 1,899,176; Keewaywin First Nation, 702,948; Kennebec, Township of, 144,047; Kenora, Town of, 2,298,764; Kenora, Unorganized District of, 3,981,531; Kent, County of, 6,702,820; Kingfisher Lake First Nation, 195,043; Kingston, City of, 21,540,286; Kingston, Township of, 2,753,577; Kirkland Lake, Town of, 1,481,572; Kirkland Lake, Unorganized District of, 461,780;
- Lac La Croix First Nation, 188,262; Lac Seul First Nation, 603,538; Lambton, County of, 16,754,147; Lanark, County of, 8,743,726; Leeds and Grenville, United Counties of, 7,206,652; Lennox and Addington, County of, 4,459,415; Little Current, Town of, 120,605; London, City of, 88,406,329; Longlac #58 Indian Band, 416,103;
- Manitouwadge, Township of, 271,558; Marathon, Township of, 277,883; Marten Falls First Nation #65, 237,081; McGarry, Township of, 228,819; McNab, Township of, 307,424; Metropolitan Toronto, Municipality of, 731,192,706; Middlesex, County of, 5,259,496; Mishkeegogamang First Nation, 537,223; Mississaugas of New Credit First Nation, 130,185; Mohawks of Bay of Quinte, 486,921; Moose Factory First Nation, 1,401,852; Moravian of the Thames Indian Band-Delaware, 289,062; Munsee-Delaware Nation Muncey of the Thames, 177,206; Muskoka, Municipality of, 4,822,987;
- Naicatchewenin First Nation, 132,302; Naotkamegwanning First Nation, 649,060; New Liskeard, Town of, 175,905; Niagara, Regional Municipality of, 53,336,153; Nipigon, Township of, 137,833; Nipissing, District Social Services Board of, 3,789,222; Nipissing First Nation, 539,568; North Bay, City of, 6,392,662; North Bay, Unorganized District of, 1,459,941; North Caribou Lake First Nation, 273,920; North Spirit Lake First Nation, 319,365; Northumberland, County of, 6,440,056; Northwest Angle #33 First Nation, 120,095; Norwood, Village of, 320,197;
- Ojibways of: Couchiching Band, 590,406; Dokis Indian Band, 173,254; Fort William Indian Band, 1,014,562; Garden River Band, 244,112; Mississauga Indian Band, 237,729; Onegaming, 444,720; Pic River First Nation, 255,444; Serpent River Indian Band, 170,771; Shawanaga Indian Band, 157,322; Oneida Nation of the Thames, 1,133,198; Ontario Native Welfare Administrators Association, 398,949; Oso, Township of, 144,283; Otonabee, Township of, 192,853; Ottawa-Carleton, Regional Municipality of, 216,643,238; Oxford, County of, 9,981,509;
- Parry Sound, District of, 6,172,311; Peel, Regional Municipality of, 57,399,945; Pembroke, City of, 1,498,051; Perth, County of, 483,483; Petawawa, Township of, 162,439; Petawawa, Village of, 243,678; Peterborough, City of, 16,475,607; Pic Mobert Indian Band, 337,667; Pikangikum Band, 2,246,473; Pittsburgh, Township of, 364,084; Poplar Hill First Nation, 764,419; Portland, Township of, 271,610; Prescott and Russell, United Counties of, 12,076,025; Prince Edward, County of, 2,311,776;
- Rainy River, District of, 1,368,437; Red Lake, Township of, 438,163; Red Rock Band, 169,323; Renfrew, County of, 1,589,013; Renfrew, Town of, 663,776; Rocky Bay First Nation, 673,867; Ross, Township of, 223,568;
- Sachigo Lake First Nation, 222,537; Sagamok Anishnawbek, 718,145; St. Mary's, Town of, 133,476; St. Thomas, City of, 5,082,950; Sandy Lake First Nation, 2,432,459; Sault Ste. Marie, City of, 18,783,578; Sault Ste. Marie, Unorganized District of, 1,938,622; Schreiber, Township of, 168,122; Seine River First Nation, 137,614; Shoal Lake #40 First Nation, 302,033; Simcoe, County of, 24,043,955; Sioux Lookout, Town of, 317,913; Six Nations Indian Reserve, 2,629,672; Smith, Township of, 373,346; Soldiers' Aid Commission of Ontario, 153,200; Stafford-Pembroke, Township of, 128,517; Stormont, Dundas and Glengarry, United Counties of, 6,878,291; Storrington, Township of, 126,391; Stratford, City of, 1,879,099; Sudbury, District of, 38,178,716; Sudbury, Unorganized District of, 1,350,217;
- Thunder Bay, City of, 13,564,196; Thunder Bay, Unorganized District of, 1,474,355; Timmins, City of, 8,940,123; Timmins, Unorganized District of, 2,651,806;

Victoria, County of, 8,548,439;

Wabaseemoong Independent Nation, 1,095,497; Wahgoshig Indian Band, 287,470; Walpole Island First Nation, 1,640,492; Wapekeka Band, 245,265; Wasauksing First Nation, 411,749; Washagamis Bay First Nation, 121,674; Waterloo, Regional Municipality of, 56,399,879; Wellington, County of, 12,386,144; West Bay Band of Manitoulin Island, 447,024; Whitesand First Nation, 309,070; Wikwemikong Unceded Indian Reserve, 980,654; Windsor, City of, 29,267,690; Wunnumin Lake First Nation, 318,631;

York, Regional Municipality of, 41,293,044; Accounts under \$120,000—6,113,445.

Payments to Other Ministries, Activities and Agencies (\$3,159,840): Health, 3,159,840.

Ontario Drug Benefit Plan (\$335,708,943):

Payments to the Ministry of Health in respect of: Provincial Allowances and Benefits, 255,919,701; Municipal Allowances and Benefits, 79,789,241.

Employment Programs (\$77,130,757):

Algoma, District of, Social and Family Services, 925,817; Barrie, City of, 445,931; Brantford, City of, 1,541,466; Brockville, City of, 272,811; Bruce, County of, 695,623; Chatham-Kent, Municipality of, 221,360; Chiefs of Ontario Inc., 500,000; Children's Services Network of Elgin Homemakers and Nurses, Huron, Middlesex, Oxford and Perth, 301,800; Cochrane District Welfare Administration Board, 209,964; Cornwall, City of, 1,009,910; Dryden, Town of, 249,729; Dufferin, County of, 199,850; Durham, Regional Municipality of, 4,414,050; Essex, County of, 534,726; Grey, County of, 743,500; Haldimand/ Norfolk, Regional Municipality of, 184,787; Haliburton, County of, 128,030; Halton, Regional Municipality of, 762,414; Hamilton-Wentworth, Regional Municipality of, 4,264,354; Hastings, County of, 1,234,186; Huron, County of, 376,969; John Howard Society of Sault Ste. Marie, 229,300; Kenora Chief Advisory, 141,309; Kenora, Town of, 424,627; Kent, County of, 482,749; Kingston, City of, 796,194; Kirkland Lake, Town of, 478,314; Lambton, County of, 607,752; Lanark, County of, 531,045; Leeds and Grenville, United Counties of, 333,333; Lennox and Addington, County of, 235,462; London, City of, 1,933,305; Media Buying Services Ltd., 803,916; Middlesex, County of, 181,846; Metropolitan Toronto, Municipality of, 20,611,149; Muskoka, District Municipality of, 223,969; Niagara, Regional Municipality of, 2,612,187; Nipissing District Social Service Board, 340,855; Nishnawbe-Aski Nation, 267,483; North Bay, City of, 466,820; Northumberland, County of, 679,184; Ontario Federation of Indian Friendship Centres, 708,750; Ontario Native Welfare Administrators Association, 331,068; Ottawa-Carleton, Regional Municipality of, 4,968,295; Oxford, County of, 450,100; Parry Sound, District of, 229,049; Peel, Regional Municipality of, 1,804,139; Peterborough, City of, 769,283; Prescott and Russell, United Counties of, 506,605; Prince Edward, County of, 150,010; Rainy River, District of, 310,681; Red Lake, Township of, 146,265; Renfrew, County of, 195,249; Sault Ste. Marie, City of, 873,608; Simcoe, County of, 1,493,556; Stormont, Dundas and Glengarry, United Counties of, 221,448; Sudbury, District of, 1,818,803; Thunder Bay, City of, 824,814; Timmins, City of, 429,920; Victoria, County of, 213,350; Waterloo, Regional Municipality of, 3,554,702; Wellington, County of, 694,378; Windsor, City of, 1,555,177; York, Regional Municipality of, 1,162,984; Accounts under \$120,000—2,120,447.

Automating Social Assistance Project (\$4,468,370):

Durham, Regional Municipality of, 491,956; London, City of, 151,978; Metropolitan Toronto, Municipality of, 1,381,578; Niagara, Regional Municipality of, 120,710; Ottawa-Carleton, Regional Municipality of, 189,593; Peel, Regional Municipality of, 224,992; Waterloo, Regional Municipality of, 238,582; Accounts under \$120,000—1,668,981.

Adult Social Services (\$134,577,264):

Supports to Community Living (\$16,496,636):

All Saints Church Community Centre, 228,804; Canadian Deaf Blind and Rubella Association, 859,182; Canadian Hearing Society, 1,272,449; Canadian National Institute for the Blind, 748,753; Canrise

Non-Profit Housing Inc., 141,581; Cheshire Homes Foundation of Canada Inc., 550,561; Dawnhouse Womens Shelter (Kingston) Inc., 147,768; Dixon Hall, 176,499; Ecuhome Corp., 926,795; Elizabeth Fry Society of Kingston, 198,379; Grace House Inc., 168,200; Group Home for Deaf-Blind Persons (Brantford) Inc., 710,100; Hostel Services (Durham Region) Inc., 120,713; House of Friendship of Kitchener, 236,378; Incorporated Synod of the Diocese of Ottawa, 647,125; Independent Living Residences for Deaf-Blind, 959,154; Kingston Home Base Non-Profit Housing Inc., 479,292; Metropolitan Toronto, Municipality of, 2,539,566; Ne-Chee Friendship Centre, 209,100; Options Bytown Non-Profit Housing Corp., 229,702; St. Matthew's House, 140,500; Salvation Army Canada East, 404,535; Shepherds of Good Hope, 211,947; Street Haven at the Crossroads, 237,074; Wesley Urban Ministries, 158,100; Woodgreen Community Centre, 242,547; Y.W.C.A. of Canada, 265,208; Yonge Street Mission, 122,296; Youth Habilitation (Quinte) Inc., 520,203,761; Community Development Corp., 656,038; Accounts under \$120,000—2,050,087.

Payments from Other Ministries, Activities and Agencies (\$62,000): Accounts under \$120,000—62,000.

Specialized Employment Services and Supports (\$44,138,025):

Amity Goodwill Industries, 1,639,995; Association for Handicapped Adults, 702,725; B A L A N C E (Blind Adults Learning about Normal Community Environment), 375,328; Bob Rumball Centre for the Deaf, 297,535; COSTI-lias Immigrant Services, 213,204; Cambridge Employment Options Inc., 231,684; Canadian Hearing Society, 2,270,472; Canadian National Institute for the Blind, 3,563,439; Canadian Paraplegic Association, 305,787; Carleton University, 151,094; Causeway, 368,579; Central Marketing Services, 233,459; Community Sheltered Workshops, 287,582; Corbrook/Scarbrook Enterprises, 1,304,478; Frontier Computing, 124,817; Gallaudet Bookstore, 746,614; Goodwill Industries of Toronto, 3,034,380; Goodwill Industries of Windsor Inc., 478,608; Harmony Centre Skills Unlimited Workshop, 182,609; Jewish Vocational Service of Metropolitan Toronto, 1,377,731; John Howard Society of Sault Ste. Marie, 189,600; Line 1000 Placement Services, 122,854; London Goodwill Industries Association, 1,259,571; Metropolitan Toronto Association for Community Living, 497,143; Mission Services of Hamilton Inc., 471,960; Northern Lights, 228,919; Ontario Federation for the Cerebral Palsied, 518,983; Ontario March of Dimes, 5,584,726; Peel Career Assessment Services, 276,803; Ricon Canada Inc., 248,512; Rochester Institute of Technology, 1,204,333; Salvation Army Canada East, 830,925; Sarnia Goodwill Industries Inc., 288,485; Tillsonburg and District Association for Community Living, 135,511; Torchlight Services, 251,016; Accounts under \$120,000—14,121,864.

Payments to Other Ministries, Activities and Agencies (\$16,700): Accounts under \$120,000—16,700.

Violence Against Women (\$62,935,749):

Abrigo (Portuguese Family Resource Centre), 306,695; Alternatives for Women in Prince Edward County, 127,096; Anduhyaun Inc., 447,161; Anselma House, 415,208; Assaulted Women's Helpline, 458,781; Atenlos Native Women's Services, 382,662; Atikokan Crisis Centre, 445,490;

Baldwin House, 380,111; Barbra Schlifer Commemorative Clinic, 171,523; Beendigen Inc., 459,887; Bernadette McCann House for Women Inc., 820,695; Black River, Township of, 285,134; Burlington Counselling and Family Services, 246,692;

Canadian Hearing Society, 127,281; Catholic Cross-Cultural Services, 164,481; Catholic Community Service In Durham, 167,965; Catholic Family Services of Hamilton-Wentworth, 136,400; Catholic Family Services of Peel-Dufferin, 160,403; Catholic Family Services of Toronto, 394,110; Catulpa-Tamarac, 128,451; Centre Hastings Safe Family Environment Project Inc., 147,150; Le centre de ressources familiales de Sturgeon Falls, 289,751; Le centre de santé communautaire Hamilton-Wentworth-Niagara Inc., 171,800; Centre for Spanish Speaking Peoples, 126,176; Chapleau, Hornepayne Algoma District Women In Crisis Inc., 375,986; Chatham-Kent Women's Centre Inc., 665,833; Children's Aid Society (C.A.S.) of: Oxford County, 179,318;

Chinese Family Life Services, 146,248; Collingwood Crisis Centre, 363,423; Community Counselling of Nipissing, 195,877; Community Resource Centre of Goulbourn, Kanata and West Carleton, 275,210; Crisis Centre North Bay, 332,489; Crisis Homes Inc., 694,054;

Design for a New Tomorrow, 256,300;

- Eabametoong First Nation, 208,825; Elliot Lake Family Life Centre, 122,878; Elliot Lake Women's Group Inc., 350,397; Emily Stowe Shelter for Women, 406,798; Ernestine's Women's Shelter, 390,784;
- Family and Credit Counselling Services York, 152,846; Family Counselling Centre of Brant Inc., 139,144; Family Crisis Shelter (Cambridge), 281,550; Family Services Association of Metropolitan Toronto, 515,642; Family Services Centre of Ottawa-Carleton, 236,762; Family Services Centre of Sault Ste. Marie and District, 234,863; Family Services of Hamilton/Wentworth Inc., 267,604; Family Services of Peel, 272,580; Family Transition Place, 582,396; First Step Women's Shelter, 354,105;
- Geraldton, Town of, 290,470; Gloucester Centre for Community Resource, 304,926; Good Shepherd Centre-Hamilton, 406,166; Greek Orthodox Diocese of Toronto (Canada), 184,057; Green Haven Shelter for Women, 410,642; Guelph-Wellington Women In Crisis, 511,947;
- Haldimand-Norfolk Women's Shelter, 536,704; Halton Family Services, 301,885; Halton Women's Place, 473,504; Hamilton-Wentworth Chapter of Native Women Inc., 201,500; Hamilton-Wentworth, Regional Municipality of, 590,982; Hiatus House Windsor, 991,228; Homeward Family Shelter, 447,158; Hoshizaki House and Dryden District Crisis Shelter, 314,876; Huronia Transition Homes Inc., 532,909;
- Immigrant and Visible Minority Women Against Abuse, 242,919; Interim Place, 725,601; Interval House of Hamilton-Wentworth, 393,864; Interval House of Ottawa-Carleton, 459,139; Interval House Toronto, 378,741;
- Jewish Family and Child Service of Metropolitan Toronto, 135,894;
- Kapuskaping, Town of, 296,096; Kenora Family Resource Centre, 472,738; Kingston Community Counselling Centre, 173,854; Kingston Interval House, 420,151;
- Lake Superior-Northshore Family Resource Centre, 261,132; Lanark County Interval House, 472,714; Land O'Lakes Community Services Corp., 135,681; Leeds/Grenville Interval House, 410,682; Lennox and Addington Interval House, 345,746; London Battered Women's Advocacy Centre, 288,684; London, City of, 548,769;
- Maison d'amitié Inc., 400,041; Maggie's Resource Centre for Women, 151,866; Maison Interlude House Inc., 420,046; Manitoulin Haven House Inc., 411,272; Mattawa Women's Resource Centre, 262,515; Mission Services of Hamilton Inc., 287,500; La montée d'elle centre de ressource pour violence familiale Stormont, Dundas et Glengarry Inc., 343,516; Moosonee Development Area Board, 321,486; Metropolitan Toronto, Municipality of, 5,487,690; Muskoka Women's Advocacy Group, 380,493;
- Naomi's Family Resource Centre, 339,083; Nelson House of Ottawa-Carleton, 342,143; New Starts for Women Inc., 343,176; Niagara, Regional Municipality of, 464,343; Niijkiwendidaa Anishnaabe Kwewag Services Circle, 166,400; Nipissing First Nation, 250,320; Nipissing Transition House, 419,336; North York Women's Shelter, 395,470; Nova Vita Women's Shelter Inc., 546,400;
- Ojibways of Mississauga Indian Band, 241,226; Ottawa-Carleton, Regional Municipality of, 1,350,816;
- Parry Sound, District of, 313,012; Pavilion Family Resource Centre, 340,579; People In Transition (Alliston) Inc., 417,284; Perth County Transition Home for Women Inc., 393,135;

Riverdale Immigrant Women's Centre, 163,529;

S.O.S. Femmes, 157,677; Salvation Army Canada East, 278,750; Sedna Women's Shelter and Support Services Inc., 636,513; Le service familial de Sudbury, 292,617; Six Nations Indian Reserve, 368,200; Survival Through Friendship House of Huron County Inc., 389,049;

Three Oaks Foundation, 383,442; Thunder Bay, City of, 270,647; Thunder Bay Family and Credit Counselling Agency, 286,021;

Victim Services of Peel, 224,700; Victoria County Women's Resource Services, 711,779; Violence Against Women Services Elgin County, 449,257;

Wellington, County of, 184,443; Women and Children's Crisis Centre in Barrie, 591,436; Women In Crisis Algoma Inc., 732,712; Women In Crisis Northumberland County, 524,134; Women In Transition, 622,833; Women's Centre (Grey-Bruce) Inc., 501,354; Women's Community House (Semja) Inc., 936,767; Women's Emergency Centre (Woodstock) Inc., 438,057; Women's Habitat, 540,462; Women's Hostels Inc. (Nellie's), 327,517; Women's House of Bruce County, 336,577; Women's Interval Home of Sarnia-Lambton Inc., 618,375; Women's Place (St. Catharines and District) Inc., 413,100; Women's Place-Welland District, 591,700; Women's Rural Resources Centre of Strathroy and Area, 380,909; Women's Shelter of Georgina Inc., 384,794; Woodgreen Red Door Family Shelter, 430,112;

Y.W.C.A. of Canada, 2,643,830; Yellow Brick House, 659,196; York, City of, Child and Family Centre, 620,026; Accounts under \$120,000—4,728,769.

Payments from Other Ministries, Acitivites and Agencies (\$1,297,057): Office Responsible for Women's Issues, 1,297,057.

Aboriginal Healing and Wellness Strategy (\$11,006,854):

Anishnawbe Health Toronto, 226,938; Association of Iroquois and Allied Indians, 1,916,103; Barrie Native Advisory Circle, 628,393; Chippewas of: Nawash First Nations, 314,875; Saugeen Indian Band, 257,049; Tharnes First Nation, 348,000; Fort Frances Tribal Area Health Authority, 354,436; Hamilton Regional Indian Centre, 399,500; Kenora Chiefs Advisory Inc., 866,730; Mamaweswen, The North Shore Tribal Council, 994,664; Manotsaywin Nanotoojig Inc., 310,679; Metis Nation of Ontario, 380,682; Mohawk Council of Akwesasne, 1,350,000; Nishnawbe-Aski Nation, 3,808,357; N'Swakamok Native Friendship Centre, 665,223; Ojibways of Shawanaga Indian Band, 259,357; Ontario Federation of Indian Friendship Centres, 3,866,286; Ontario Metis Aboriginal Association, 319,049; Ontario Native Women's Association, 858,905; Pawidigong First Nations Forum Inc., 342,700; Pwi-Di-Goo-Zing Ne-Yaa-Zhing, 1,399,911; Six Nations Indian Reserve, 961,033; Temagami Indian Band, 299,797; Union of Ontario Indians, 3,702,934; Wabano Centre for Aboriginal Health, 556,117; Wabaseemoong Independent Nation, 127,500; Walpole Island First Nation, 349,940; Wikwemikong Unceded Indian Reserve, 981,850; Accounts under \$120,000—1,216,750.

Payments from Other Ministries, Activities and Agencies (\$17,056,904):

Health, 16,505,908; Office Responsible for Women's Issues, 450,996; Accounts under \$120,000—100,000.

Children's Services (\$1,270,413,856):

Community Support Services (\$16,575,159):

Blue Hills Academy, 198,503; Breakfast for Learning, 1,918,635; C. M. Hincks Treatment Centre, 286,272; Central Toronto Youth Services, 470,666; Children's Aid Society (C.A.S.) of District of Rainy River, 149,373; Children's Mental Health Services (Sudbury), 132,502; Chippewas of: Nawash First Nations, 130,564; Saugeen Indian Band #28-29, 143,212; Dellcrest Children's Centre, 706,825; Équipe psycho-sociale pour enfants et adolescents francophones de Stormont, Dundas et Glengarry, 550,000; Etobicoke Board of Education, 510,000; Family and Child Services of Guelph and Wellington, 510,175; George Hull Centre for Children and Families, 151,350; Harbour Youth Services of Thunder Bay, 260,591; Kerry's Place Corp.,

279,496; Kina Gbezhgomi Child and Family Services, 1,390,419; Kunuwanimano Child and Family Services, 1,108,008; Nog-Da-Win-Da-Min Family and Community Services, 1,781,027; North Kingston Community Health Centre, 700,000; North of Superior Community Mental Health Program, 466,800; Ontario Association of Children's Aid Societies, 351,694; Ontario Social Development Council, 344,000; Queen's University, 1,156,767; Regent Park Community Health Centre, 709,717; Salvation Army Canada East, 362,778; Southeast Ottawa Community Resource Centre, 515,000; Sudbury Better Beginnings Better Futures, 657,900; Tikinagan Child and Family Services, 129,600; Walpole Island First Nation, 469,115; Accounts under \$120,000—2,919,053.

Payments from Other Ministries, Activities and Agencies (\$2,884,883): Education, 800,000; Health, 2,009,433; Accounts under \$120,000—75,450.

Child Welfare Services (\$408,297,746):

Association of Native Child and Family Services Agencies of Ontario, 125,000; Beausoleil First Nation, 175,774; Catholic Children's Aid Societies (C.A.S.) of: Hamilton-Wentworth, 6,965,351; Metropolitan Toronto, 40,057,522; Children's Aid Societies (C.A.S.) of: Algoma, 4,327,770; Belleville, City of, Hasting, County of, Trenton, City of, 5,592,106; Brant, 5,162,715; Brockville, City of, and Leeds and Grenville, United Counties of, 4,570,873; Bruce, County of, 1,927,584; Dufferin, County of, 1,326,643; Durham Region, 11,551,376; Elgin, County of, and St. Thomas, City of, 1,972,194; Essex, County of, 5,772,250; Grey, County of, and Owen Sound, City of, 2,514,848; Guelph, City of, and Wellington, County of, 4,451,532; Haldimand-Norfolk, 2,916,535; Halton, Region of, 7,486,782; Hamilton-Wentworth, 9,150,696; Huron, County of, 1,944,153; Kapuskasing and District, 2,209,719; Kawartha-Haliburton, 6,920,056; Kent, County of, 4,318,819; Kingston, City of, and Frontenac, County of, 4,442,071; Lanark, County of, and Smiths Falls, Town of, 3,510,715; Metropolitan Toronto, 61,791,599; Muskoka, District of, 1,054,831; Nipissing, District of, 3,064,941; Northumberland, 2,409,912; Ottawa-Carleton, 31,967,459; Oxford County, 2,686,316; Parry Sound, District of, 1,649,897; Peel, Region of, 16,127,965; Perth, County of, 1,861,146; Porcupine and District, 2,488,904; Prescott and Russell, 4,101,087; Prince Edward, County of, 958,690; Rainy River, District of, 1,567,722; Sarnia, City of, and Lambton, County of, 5,457,685; Simcoe, County of, 7,545,832; Stormont/Dundas/Glengarry, 5,285,372; Sudbury/Manitoulin, District of, 8,353,955; Temiskaming, District of, 2,023,130; Thunder Bay, District of, 7,340,407; Waterloo, Regional Municipality of, 11,592,185; Children and Family Services for York Region, 6,857,519; Chippewas of: Kettle and Stony Point, 227,623; Rama First Nation, 171,926; Sarnia Indian Band, 187,190; Curve Lake First Nation, 149,732; Dilico Ojibway Child and Family Services, 5,259,118; Family and Children Services of Renfrew County, 3,226,943; Family and Children's Services of London and Middlesex, 14,723,856; Family, Youth and Child Services of Muskoka, 464,539; Jewish Family and Child Service of Metropolitan Toronto, 3,663,627; Kenora-Patricia Child and Family Services, 7,207,447; Lennox and Addington Family and Children's Services, 1,269,121; Mississaugas of New Credit First Nation, 341,000; Mohawk Council of Akwesasne, 1,022,694; Mohawks of Bay of Quinte Indian Band, 349,439; Moravian of Thames Indian Band, 165,834; Munsee-Delaware Nation, 131,385; Niagara Family and Children's Services, 9,874,560; Oneida Nation of the Thames, 162,966; Ontario Association of Children's Aid Societies, 869,700; Ontario Association of Residences for Troubled Youth, 279,600; Payukotayno James and Hudson Bay Family Services, 3,058,721; Roman Catholic C.A.S. of Essex, County of, 5,904,293; Six Nations Indian Reserve, 1,385,100; Tikinagan Child and Family Services, 10,626,658; Toronto Child Abuse Centre, 154,882; Wabaseemoong Family Services Inc., 5,184,846; Walpole Island First Nation, 313,669; Weechi-It-Te-Win Family Services, 5,789,692; Accounts under \$120,000—551,947.

Child and Family Intervention Services (\$188,106,210):

Adventure Place, 1,226,938; Aisling Centre for Children and Families, 2,832,031; Algoma Child and Youth Services, 2,209,721; Anago Non Residential Resources Inc., 651,878; Anglican Houses, 821,511; Arrabon House Inc., 388,243; Association of Agencies for Treatment and Development, 144,514;

Beendigen Inc., 271,002; Big Sisters Association of Ontario, 2,180,557; Blue Hills Academy, 1,948,424; Boreal Centre of Timiskaming, 717,704; The Boys Home, 1,069,912; Bruce-Grey Children's Services, 1,494,318;

- C. M. Hincks Treatment Centre, 938,777; Catholic Family Services of Hamilton-Wentworth, 588,400; Catulpa-Tamarac, 1,233,075; Central Toronto Youth Services, 1,103,418; Centre de santé communautaire Hamilton-Wentworth-Niagara Inc., 149,700; Centre de services familiaux de Prescott et Russell, 890,566; Centre psycho social pour enfants et familles d'Ottawa-Carleton, 1,349,722; Chedoke-McMaster Hospitals, 605,000; Child and Family Counselling Centre of Elgin, 694,100; Child and Youth Wellness Centre of Leeds and Grenville, 2,022,686; Children's Achievement Association, 754,784; Children's Aid Societies (C.A.S.) of: Dufferin, County of, 385,200; Metropolitan Toronto, 1,006,211; Muskoka, District of, 365,540; Nipissing, District of, 355,649; Ottawa-Carleton, 120,320; Prescott and Russell, 220,825; Rainy River, District of, 696,987; Simcoe, County of, 197,683; Stormont/Dundas/Glengarry, 304,936; Sudbury/Manitoulin, District of, 132,881; Waterloo, Regional Municipality of, 238,454; Children's Assessment and Treatment Centre, 989,940; Children's Mental Health Services (Hastings and Prince Edward Counties), 2,301,945; Children's Mental Health Services (Sudbury), 2,733,371; Children's Services Network of Elgin Homemakers and Nurses, Huron, Middlesex, Oxford and Perth, 178,694; Child's Place, 824,615; Chimo Youth Services Inc., 1,634,060; Columbus House (Pembroke) Inc., 268,470; Community Adolescent Network of Hamilton, 806,100; Community Counselling of Nipissing, 120,116; Community Girls Home Association of Sarnia-Lambton, 394,727; Community Mental Health Clinic, 1,191,703; Community Youth Programs, 376,206; Cornwall and Area Substance Abuse Treatment Centre, 257,218; Cornwall General Hospital, 217,922; Cornwall Youth Residence Inc., 135,047; Counselling Services of Belleville and District, 183,590; Craigwood Youth Services, 1,673,253; Creche Child and Family Centre, 1,682,462; Crisis Centre North Bay, 195,399;
- Delisle House Association, 674,072; Dellcrest Children's Centre Children and Youth Services, 3,403,218; Dilico Ojibway Child and Family Services, 2,803,204; Discoveries-Child and Family Centre of Metropolitan Toronto, 918,228;
- Earlscourt Child and Family Centre, 1,744,450; East Metro Youth Services, 2,395,463; Équipe d'hygiène mentale pour francophones de Stormont, Dundas et Glengarry Inc., 483,435; Etobicoke Centre for Children and Families, 360,333; Etobicoke Children's Centre, 708,081;
- Family Services of Haliburton County, 380,554; Family Services of Hamilton/Wentworth Inc., 740,512; Fernie House Inc., 255,503; Frontenac, Lennox and Addington Children's Mental Health Agency, 3,618,023; Frontenac Youth Services, 1,200,778;
- Gateway Children's Mental Health Centre, 1,326,003; Geneva Centre for Autism Communication and Language Disorders, 760,566; George Hull Centre for Children and Families, 1,314,538; Glengarda Child and Family Services, 839,086; Good Shepherd Centre-Hamilton, 143,040;
- Haldimand-Norfolk Resource, Education, and Counselling Help, 652,966; Halton Adolescent Support Services, 1,672,398; Halton Centre for Childhood Sexual Abuse, 139,271; Hamilton-Wentworth, Regional Municipality of, 1,373,600; House of Friendship of Kitchener, 185,896; Humewood House Association, 723,719; Huron Perth Centres for Children and Youth, 844,925;
- Inn of The Good Shepherd (Sarnia) Inc., 222,654; Inn of Windsor, 579,959; Integra Foundation, 1,173,264; Integrated Services for Northern Children, 7,223,262;
- J. D. Griffin Adolescent Centre, 830,064; Jeanne Sauve Centre, 1,294,453; Jessie's Centre for Teenagers Inc., 335,356; Jewish Family and Child Service of Metropolitan Toronto, 582,177; John Howard Society of Durham Region, 357,152;
- Kawartha Family Court Assessment Services, 215,412; Kennedy House Youth Services Inc., 581,994; Kerry's Place Corp., 763,690; Kinark Child and Family Services Corp., 15,496,574;
- Lake of the Woods Child Development Centre, 567,210; Lakehead Regional Family Centre, 4,593,715; Leone Residence for Women, 331,749; Lester B. Pearson Centre for Children and Youth, 1,315,749; London Health

Sciences Centre, 216,001; Lutherwood, 1,693,291; Lynwood Hall Child and Family Centre, 1,730,400;

- Madame Vanier Children's Services, 3,261,608; Markham-Stouffville Family Life Centre, 217,805; Maryvale Adolescent and Family Services, 3,071,944; Massey Centre for Women, 1,056,420; Men's Support Services of York Region, 127,862; Merrymount Children's Centre, 305,894; Muskoka Youth Counselling Centre, 666,644:
- Native Child and Family Services of Toronto, 515,911; Nelson Youth Centres, 160,536; Network North, 536,883; Niagara Institute for Human Development, 959,513; Niagara Institute for Youth Care, 2,043,600; Nipissing Children's Mental Health Centre, 1,456,196; North of Superior Community Mental Health Program Corp., 438,600; Notre Dame of St. Agatha Inc., 2,388,808;
- Oolagen Community Services, 1,239,392; Open Doors for Lanark Children and Youth, 1,180,150; Ottawa-Carleton Regional Residential Treatment (Roberts/Smart) Centre, 3,044,202; Oxford Child and Youth Centre, 578,675;
- Parry Sound Child and Family Centre, 767,114; Patricia Centre for Children and Youth, 911,900; Payukotayno James and Hudson Bay Family Services, 838,749; Peel Children's Centre, 6,129,591; Peterborough Youth Services, 282,727; Pinecrest-Queensway Health and Community Services, 127,930;
- Rapport Youth and Family Counselling of Peel Inc., 365,490; Renfrew County Youth Services, 1,131,849; Resources for Exceptional Children, 265,000; Richmond Youth and Family Centre, 400,188; Robert Thompson Youth and Family Centre, 2,103,346; Rosalie Hall (Misericordia Sisters), 1,081,712;
- St. Joseph's General Hospital (Thunder Bay), 197,921; St. Leonard's Society of Brant, 361,800; St. Mary's Home, 414,546; St. Monica House, 699,873; Salvation Army Canada East, 1,204,111; Sancta Maria House Toronto, 356,243; Sertoma Child and Youth Centre, 1,435,981; South Cochrane Child/Youth Services, 1,401,643; Stothers Centre for Children and Families, 364,594;

Teen Health Centre, 166,235; Turning Point Youth Services, 1,478,870;

Vanier Community Services Centre, 151,979;

- Welland Youth Group Home and Housing Program, 195,100; Western Area Youth Services Inc., 1,757,301; Windsor Regional Hospital, 4,338,039; Woodview Children's Centre, 3,267,445;
- York Centre for Children Youth and Families, 1,132,507; York, City of, Child and Family Centre, 440,984; York County Hospital, 160,149; York Region Abuse Program, 201,275; Youth Housing (Markham) Inc., 338,183; Youth Services Bureau of Ottawa-Carleton, 1,747,737; Youth Services of Lambton County, 662,826; Youthdale Treatment Centres, 6,543,085; Youville Centre, 124,355; Accounts under \$120,000—5,013,696.
- Payments from Other Ministries, Activities and Agencies (\$51,000): Accounts under \$120,000—51,000.

Child Care (\$549,737,672):

A and A Day Care Centre, 219,272; ABC Day Nursery of Windsor, 640,299; ABC Infant and Toddler Centre of Ottawa, 159,806; Adolescents Family Support Services of Niagara, 1,079,313; Adventure Place, 233,817; Affiliated Services for Children And Youth Inc., 654,066; Alderville First Nations, 225,811; Algoma, District of, 139,491; Algonquin Golden Lake First Nation, 211,049; All Nations Children Centre, 165,840; Alliston and District Childcare and Resource Centre, 128,198; Almonte, Town of, 145,879; Anishinawbe of Wauzhushk Onigum, 300,704; Arnprior and District Child Care Services, 718,052; L'association canadienne-française de l'Ontario, 201,983; Association of Parent Participating Schools for London and District, 133,139; Association pour les services préscolaires d'Ottawa-Carleton, 208,320; Atikokan Non-Profit Day Care Corp., 263,052; Attawapiskat First Nation, 200,140;

Barrhaven Child Care Centre, 183,154; Barrie Y.M.C.A., 340,288; Barrie, City of, 619,943; Barrie and District Association for People with Special Needs, 1,040,905; Batchewana Indian Band, 333,734; Bearskin Lake First Nation, 240,584; Beausoleil First Nation, 211,162; Belleville Collegiate Child Care Centre, 131,330; Belleville and District Children's Services Committee, 354,809; Bob Rumball Centre for the Deaf, 234,564; La boîte à soleil co-op. Inc., 120,694; Borden Family Resource Centre Inc., 185,001; Boys and Girls Club of Brantford, 292,743; Bradford Progress Child Care Centre Inc., 181,765; Brampton Caledon Community Living, 306,597; Brantford, City of, 1,650,514; Brantford and District Association for Community Living, 542,940; Bridlegrove Bible Chapel, 123,188; Brockville, City of, 222,915; Brockville Family Y.M./Y.W.C.A., 610,890; Bruce, County of, 1,189,554; Burlington Association for Community Living, 222,093; Burlington Parent Child Centre, 169,622;

CAW Community Child Care and Developmental Services Inc., 530,526; Caledon Parent Child Centre, 169,403; Cambrian College of Applied Arts and Technology, 768,047; Cambridge Association for the Mentally Handicapped, 249,387; Campus Child Care Co-op. of Guelph Inc., 128,101; Canadian Mothercraft Society, 720,952; Canadian Mothercraft Society of Ottawa-Carleton, 480,841; Canadore College of Applied Arts and Technology, 330,230; Caring for Kids Non-Profit Private Home Day Care, 227,819; Carleton Place and District Memorial Hospital, 242,946; Carleton Place, Town of, 254,140; Carleton Roman Catholic Child Care Corp., 299,285; Carmelite Missionary Sisters of St. Theresa, 131,123; Carmelite Sisters of Canada, 246,864; Catulpa-Tamarac, 431,866; Cedarbrae Day Nurseries Ltd., 131,520; Centennial College of Applied Arts and Technology, 208,914; Centennial Infant and Child Centre, 464,317; Centered On Children Child Care Centre Inc., 194,170; Centre de santé communautaire Hamilton-Wentworth-Niagara Inc., 175,586; Le centre de services de garde les lucioles Inc., 124,734; Le centre du jour des petits poucets, 166,113; Centre éducatif soleil des petits, 155,485; Centre pivot du triangle magique, 204,959; Centre pour enfants Temiskaming Child Care, 301,543; Centre psycho social pour enfants et familles d'Ottawa-Carleton, 121,253; Centre Wellington Community Service Group for Families and Seniors, 123,116; Centrepointe Child Care Corp., 303,691; Centro-Clinton Day Care Centre, 128,869; Champlain, Township of, 125,673; Chapleau Child Care Centre Inc., 261,086; Charlotte Birchard Centres of Early Learning, 245,432; Chatham, City of, 598,049; Chatham-Kent, Municipality of, 500,262; Chedoke-McMaster Hospitals, 786,034; Child Care Resources Sudbury/ Manitoulin Districts, 1,075,950; Child Reach Centre, 459,130; Childhood Community Resource Centre of Windsor and Essex County Inc., 1,606,783; Children's Aid Societies (C.A.S.) of: Brant, 338,404; Dufferin, County of, 275,080; Waterloo, Regional Municipality of, 126,814; Children's Assessment and Treatment Centre, 439,597; Children's Corner Day Nursery Inc., 122,192; Children's Hospital/Eastern Ontario, 304,496; Children's Mental Health Services (Sudbury), 228,529; Children's Nursery Centre (Marmora), 134,861; Children's Rehabilitation Centre of Essex County, 336,012; Children's Resources On Wheels Inc., 572,592; Children's Village of Ottawa-Carleton, 475,207; The Child's Place, 1,441,015; Chippewa's of: Georgina Island, 211,162; Kettle and Stony Point, 281,481; Nawash First Nations, 405,797; Rama First Nation, 307,980; Sarnia Indian Band, 145,023; Saugeen Indian Band #28-29, 274,668; the Thames First Nation, 151,720; Christ the King Child Care Centre, 152,661; Church of the Nazarene of Brampton, 173,037; Church of St. Thomas Children's Day Care Centre of St. Catharines, 126,035; City Centre Child Care-North York, 138,656; City View Day Care Centre Inc., 392,952; Cliffcrest Community Centre, 151,549; Clinton Co-op. Childcare Centre Inc., 226,268; Cochrane, Town of, 327,120; Collège Boréal d'arts appliqués et de technologie, 480,203; Collingwood Community Living, 283,982; Colonel By Child Care Centre, 125,170; Communities Together for Children Inc., 370,835; Community Child Care of Ottawa-Carleton, 245,704; Community Living Association for South Simcoe; 233,935; Community Living-Huntsville, 148,352; Community Living-Huronia, 280,971; Community Living-London, 835,776; Community Living-Mississauga, 1,700,218; Community Living-Niagara Falls, 281,700; Community Living-Oakville, 464,870; Community Living-Owen Sound and District, 272,352; Community Living-Stormont County, 122,072; Community Living-Timmins, 163,238; Les compagnons des francs loisirs, 191,987; Conestoga College of Applied Arts and Technology, 432,648; Confederation College of Applied Arts and Technology, 694,107; Congregation of Sisters of St. John the Baptist, 150,962; Constance Lake First Nation, 201,918; Cook's School Day Care Inc., 171,097; Coopérative carrousel pour parents et enfants francophones, 160,181; Cornwall, City of, 793,172; Creche Child and Family Centre, 234,958; Curve Lake First Nation, 541,752;

- Dalhousie Parents Day Care Centre, 125,111; Day Care Connection (Toronto) Inc., 458,104; Delta Chi Beta Early Childhood Centre (Windsor) Inc., 252,121; Delta Child Care Network, 172,913; Division Road Pre-School (Kingsville) Inc., 137,375; Dixie/Bloor Neighbourhood Drop-In Centre, 204,467; Don Valley Bible Chapel, 139,100; Downsview Day Care Centre, 126,148; Dryden, Town of, 541,555; Dufferin Association for Community Living, 429,816; Dufferin, County of, 310,148; Durham College Early Learning Centre Inc., 133,183; Durham Professional Home Day Care Inc., 157,993; Durham, Regional Municipality of, 10,982,469; Dutton Co-op. Child Care Centre Inc., 415,066;
- Ear Falls, Township of, 138,388; Earl Haig Community Day Care Centre, 149,672; East Gwillimbury Family/Caregiver Resource Centre, 203,969; East Scarborough Boys' and Girls' Club, 264,456; East York Family Resources, 184,998; Easter Seal Society (Ontario Society for Crippled Children), 583,626; Eden Daycare Inc., 147,531; Edu Care Board Inc., 130,627; Elliot Lake, City of, 439,154; Emmanuel Church Day Nursery (Waterloo) Ltd., 133,655; Erinoak Serving Young People With Physical Disabilities, 542,593; Essex, County of, 1,612,284; Extend-A-Family (Windsor and Essex County), 293,464;
- Family Day Care Services, 12,308,733; Family Services of Hamilton/Wentworth Inc., 143,581; Family Space Quinte Inc., 524,559; Fanshawe College of Applied Arts and Technology, 2,111,346; Father John Kelly Child Care Centre, 206,421; Fenside Drive Children's Centre Inc., 164,932; First Stage Child Care Centre, 263,588; Five Counties Children's Way Day Care Centre (Corp.), 1,228,831; Forest Avenue Child Care Inc., 447,198; Fort Albany First Nation, 181,456; Fort Frances, Town of, 591,267; Franco sol garderie et centre de ressources, 248,604; Frontenac County Child Care Centre Inc., 200,030;
- Garderie arc-en-ciel des mousses Inc., 140,278; George Brown College of Applied Arts and Technology, 500,793; George Jeffrey Children's Treatment Centre, 329,640; Geraldton, Town of, 572,617; Glebe Parents' Day Care Centre, 265,799; Glengarry Inter-Agency Group Inc., 124,303; Gloucester Family Day Care, 1,104,828; Goderich, Town of, 189,733; Golden, Township of, 256,219; Good Beginnings Day Nursery Woodstock Inc., 1,039,210; Grace Church Day Care Centre, 241,660; Grandview Rehabilitation and Treatment Centre of Durham Region, 320,816; Grassy Narrows First Nation, 357,634; Graydon Hall Nursery Schools Ltd., 158,664; Great Beginnings Child Centered Co-op. Inc., 810,679; Grey, County of, 2,161,448; Growing Concern Co-op. Inc., 200,824; Growing Together Family Resource Centre, 175,771; Growing Tykes Child Care, 165,448; Guelph Wellington Association for Community Living, 679,668;
- Haldimand/ Norfolk, Regional Municipality of, 175,966; Haldimand-Norfolk Resource, Education and Counselling Help, 546,205; Haliburton, County of, Agency for Child Enrichment Inc., 270,880; Haliburton Wee Care Day Nursery Inc., 149,072; Halton Hills Daycare Centre Inc., 151,890; Halton, Regional Municipality of, 7,679,307; Halton Women's Place, 189,426; Hamilton Association for Community Living, 571,200; Hamilton and District Council of Co-op. Pre-Schools, 148,227; Hamilton East Kiwanis Boys' and Girls' Club, 125,980; Hamilton-Wentworth Catholic Child Care Centres Inc., 282,385; Hamilton-Wentworth, Regional Municipality of, 9.830,302; Harbour View Child Care Centre, 185,912; Hastings, County of, 809,340; Hawthorne Meadows Nursery School Inc., 146,840; Hearst, Town of, 371,449; Heritage Children's Centre of Kent County, 2,407,714; Heritage Private Home Day Care Services, 158,708; Hester How Day Care Centre, 139,826; Hildegarde Marsden Co-op. Day Nursery, 129,485; Hucklebug Preschool Inc., 240,289; Hugh MacMillan Medical Centre, 447,129; Humber College of Applied Arts and Technology, 496,405; Hydrokids Day Care, 135,904;
- ldeal Child Care Services Group, 449,552; Immanuel Christian School Society of East Toronto, 180,092; Interim Place, 212,400; Iskatewizaagegan #39 Independent First Nation, 411,954; Italian Canadian Benevolent Corp., 137,884;
- J and F Home Day Care Services Inc., 170,520; Jane-Finch Community and Family Centre, 207,948; Jubilee Heritage Family Resources, 323,650;
- KRT Christian School Kiddies Kollege, 167,519; Kaleidoscope Preschool Resource Centre, 123,305; Kancar

Community Children's Centre Inc., 392,877; Kasabonika Lake First Nation, 150,641; Kathy Powell Day Care Services Inc., 137,392; Kawartha Child Care Services, 1,490,966; Kenora, Town of, 343,291; Kent, County of, 360,069; Kids' Haven Community Child Care, 131,079; Kids' Stuff-The Family Learning Centre on the Thames, 262,384; Kinark Child and Family Services Corp., 827,524; Kinderplace Child Care Centre, 135,546; Kingston, City of, 2,119,411; Kingston Community Counselling Centre, 162,013; Kingston Day Care Inc., 464,848; Kingston and District Association for Community Living, 137,018; Kirkland Lake, Town of, 255,081; Kitchener-Waterloo Habilitation Services, 785,356;

- Lake of Woods Child Development Centre, 506,900; Lakehead Association for Community Living, 391,081; Lakehead University, 211,715; Lakeview Montessori School, 162,868; Lambton College of Applied Arts and Technology, 607,575; Lambton, County of, 1,931,683; Lambton Rural Childcare, 185,092; Lansdowne Children's Centre, 656,000; Larch Street Kids Child Centre Inc., 137,746; Laurentian Child and Family Centre, 318,213; Laurentian Hospital, 307,860; Lawrence Heights Community Day Care Centre, 138,650; Learning Enrichment Foundation, 977,267; Leeds and Grenville Child Care Resources, 364,472; Lennox and Addington Resources for Children, 675,994; Lester B. Pearson Centre for Children and Youth, 200,895; Limestone Advisory Centre for Community Projects, 618,591; Linda Lowe Daycare Centre, 211,349; Lindsay and District Association for Community Living, 207,387; Lindsay Weld Centre for Children, 125,480; Little People's Day Care Centre, 166,055; Little School Daycare Orleans, 129,742; London Adults Learners' Children's Centre Inc., 1,192,888; London Bridge Child Care Services. Inc., 1,783,890; London Children's Connection Inc., 2,766,750; London, City of, 4,670,234; London Gospel Temple-Penecostal Benevolent Corp., 168,361; Longlac, Town of, 204,295; Longlac #58 Indian Band, 223,563; Loyal True Blue and Orange Home, 460,101; Loyalist College of Applied Arts and Technology, 265,827;
- M.B.C. Day Care Centre, 145,464; Mac Aulay Child Development Centre, 834,985; MacKie Sunshine Child Care Centre, 136,504; Mahmowenchike Family Services Inc., 217,825; Mandi Day Care, 132,372; Manitoulin Haven House Inc., 469,474; Marathon Daycare Program, 363,316; Mattawa Child Care Centre, 129,324; McMurrich Sprouts Day Care, 178,360; Merriton Co-op. Nursery School Inc., 593,700; Merrymount Children's Centre,1,586,390; Metropolitan Toronto Association for Community Living, 1,361,428; Metropolitan Toronto, Municipality of, 147,944,081; Middlesex, County of, 203,204; Mid-Scarborough Child Care Inc., 166,232; Milton Community and Information Centre, 287,150; Mini Skool "A Child's Place" Inc., 1,264,285; Mississauga Hospital, 628,201; Mississauga Toy Lending Library and Resource Centre, 205,986; Mississaugas of New Credit First Nation, 423,953; Mohawk College of Applied Arts and Technology, 554,350; Mohawk Council of Akwesasne, 889,010; Mohawks of Bay of Quinte Indian Band, 198,124; Mom's Love Nurseries (1991) Inc., 121,153; Moose Factory First Nation, 477,596; Moravian of the Thames Indian Band, 154,455; More Than Just Babysitting Child Care Centre Inc., 216,350; Mount Hamilton Baptist Daycare Centre, 172,040; Munn's United Church, 167,419; Munsee-Delaware Nation, 319,474; Muskoka, District Municipality of, 199,680; Muskoka Family Focus and Children's Place, 488,900; Myo R. Yoon, 145,056;
- N.Y.A.D. (Community) Inc., 442,995; N'Amerind (London) Friendship Centre, 130,997; Naotkamegwanning First Nation, 397,748; Network Child Care Services of Metropolitan Toronto Inc., 437,108; Newpark Children's Centre, 170,248; Niagara College of Applied Arts and Technology, 525,470; Niagara Family and Children's Services, 1,350,922; Niagara Institute for Human Development, 301,078; Niagara Peninsula Crippled Children's Society, 133,300; Niagara, Regional Municipality of, 6,414,423; North Bay, City of, 1,063,581; North Bay and District Association for Community Living, 693,712; North Frontenac Community Services Corp., 307,148; North Halton Association for the Developmentally Handicapped, 305,786; North Halton Child Care and Family Enrichment Centre, 170,026; North Hastings Children's Services, 432,144; North Lambton Childcare Centre, 134,198; North Yorks Little Prints Daycare, 126,568; Northern College of Applied Arts and Technology, 1,137,639; Northumberland Children's Centre Inc., 456,373; Northumberland, County of, 746,575; Notre Dame of St. Agatha, 620,363;
- Oak Park Pre-School Centre, 178,684; Oakville Parent/Child Centre, 219,307; Ojibways of: Couchiching Band, 279,743; Garden River Band, 487,377; Mississauga Indian Band, 292,087; Onegaming, 316,718; Pic River First Nation, 229,018; Serpent River Indian Band, 214,287; Sucker Creek Indian Band, 238,614; Oneida

Nation of the Thames, 136,400; Ontario Foundation for Visually Impaired Children Inc., 505,492; Orde Day Care Centre, 143,072; Orillia, City of, 746,000; Orillia Soldiers' Memorial Hospital, 359,606; Ottawa Children's Treatment Centre, 401,039; Ottawa Day Nursery Inc., 2,752,126; Ottawa-Carleton, Regional Municipality of, 36,019,524; Ottawa-Carleton School Day Nursery, 328,307; Our Lady of Grace Child Care Centre, 164,824; Owl Child Care Services of Ontario, 350,841; Oxford Community Childcare Inc., 716,763;

PRYDE Learning Centre Inc., 392,344; Parent-Child Support and Resource Centres of Northumberland, 174,339; Parent Pre-School Resource Centre, 133,359; Park Lawn Preschool Inc., 138,708; Parry Sound, District of, 1,331,147; Peel Children's Centre, 439,778; Peel Lunch and After School Program, 1,700,234; Peel, Regional Municipality of, 10,714,166; Penetanguishene General Hospital, 120,603; Perry House Child Care Services, 128,519; Perth County Advisory Group for Family Services, 274,721; Peterborough, City of, 1,667,705; Peterborough Family Enrichment Centre, 243,294; Le petit chaperon rouge garderie francophone, 128,348; Plato Adult Education Centre of Toronto, 205,652; Port Colborne Community Association for Resource Extension, 228,986; Port Colborne Co-op. Child Care Services Inc., 2,091,958; Prescott and Russell, United Counties of, 1,136,173; Prince Edward Association for Community Living, 197,004; Prince Edward Child Care Services Inc., 355,429; Progress Day Care (Scarborough) Inc., 162,052; Pumpkin's Child Care Service Inc., 1,367,262;

Queen's Day Care Inc., 377,422; Queen's Park Child Care Centre, 194,443;

Raggedy Ann Day Care Centre Co-op. Inc., 754,551; Red Lake, Township of, 295,268; Renfrew, Town of, 206,672; Resources for Exceptional Children, 1,370,957; Rideau Childcare Centre Inc., 129,646; River Oak Parent-Child Centre Inc., 229,233; River Parkway Pre-School Centre, 167,804; Rockland, Town of, 485,944; Rolph Road Day Care Ltd., 146,444; Rosalind Blauer Centre for Child Care, 198,735; Rosewood Church of the Nazarene, 123,208; Rural Roots Children's Centre Inc., 130,873; Ryerson Polytechnical University, 286,623;

Sagamok Anishnawbek, 154,624; St. Catharines Association for Community Living, 347,449; St. Clair College of Applied Arts and Technology, 625,545; St. Lawrence College of Applied Arts and Technology, 246,251; St. Lawrence Co-op. Day Care Inc., 307,014; St. Mary's Family Learning Centre of Windsor Inc., 248,068; St. Mary's, Town of, 121,432; St. Matthew's House, 1,644,832; St. Michael and All Angels Day Care Centre, 203,307; St. Stephen's Community House, 275,212; St Thomas/Elgin Association for Community Living, 358,594; Salvation Army Canada East, 1,394,209; Sandy Hill Infant Centre, 143,698; Sarnia and District Children's Treatment Centre, 247,485; Sarnia Y.M.-Y.W.C.A., 268,919; Sault College of Applied Arts and Technology, 277,662; Sault Ste. Marie, City of, 1,274,277; Sault Ste. Marie Daycare Services Co-op. Inc., 1,905,281; School House Playcare Centre of Durham Inc., 629,525; Schoolhouse Playcare Centre of Lake Head Inc., 249,373; Sertoma Child and Youth Centre, 603,415; Seven Towers Non-Profit Family Day Care Inc., 845,809; Shaughnessy Boulevard Children's Centre Inc., 145,428; Shoal Lake #40 First Nation, 292,912; Silver Creek Association for Children with Handicaps, 300,885; Simcoe, County of, 2,202,193; Sioux Lookout, Town of, 457,578; Sisters of Our Lady of Mount Carmel, 130,740; Sisters of the Sacred Heart of the Incarnate Word, 142,310; Six Nations Indian Reserve, 1,229,754; Smiths Falls, Town of, 159,449; South East Grey Community Outreach Inc., 1,039,329; South Muskoka Association for Community Living, 130,428; Squirrel's Nest Child Care Centre, 130,932; Steelkids Daycare Richmond Hill, 124,287; Stonemoor Day Care Centre Inc., 176,121; Story Book Nursery School and Day Nursery, 212,221; Stratford, City of, 517,775; Sudbury, District of, 308,720; Sudbury, Regional Municipality of, 2,581,964; Sundowners Day Care and Resource Centre, 924,826; Sunnybrook Creche, 140,128; Susan McLeod, 129,736;

Tayside Community Residential and Support Options, 474,410; Terry Tan Child Centre Inc., 192,486; Thames Valley Children's Centre, 491,347; Thistleoaks Child Care Centre, 171,074; Thunder Bay, City of, 3,548,932; Tillsonburg and District Association for Community Living, 343,017; Timmins, City of, 592,029; Today's Child-Tomorrow's Future Children Centre Inc., 157,336; Treatment Centre of Waterloo Region, 349,901; Trent Day Care Centre Inc., 317,232; Trenton and District Association for Community Living, 143,776; Tropicana Community Services Organization, 128,872; Tuckersmith, Township of, 207,054;

Umbrella Central Day Care Services Inc., 327,044; Umbrella Family and Child Centre of Hamilton, 404,075; United Way of Barrie-South Simcoe, 201,000; University of Guelph, 521,042; University Settlement Recreation Centre, 148,002; United Counties of Stormont, Dundas and Glengarry, 630,701; Upper Canada Creative Child Care Centre of Ontario, 532,902; Upper Paradise Corner Children's Centre Inc., 146,700; Upper Yonge Village Daycare Centre, 122,056;

Valley Children's Day Care Centre, 141,922; Valley Way Day Care Centre, 126,712; Valley view Child Care Centre of London, 126,658; Vaughan Neighborhood Support Centre, 168,931; Victoria, County of, 163,062; Victoria Day Care and Family Services, 404,801; Village Daycare of Essex/Kent Inc., 339,940; Volunteer Information Group for Community and Social Development in North Wellington, 219,086;

Wabaseemoong Independent Nation, 496,835; Walden Day Care Centre Inc., 227,101; Walden Play Nursery, 133,377; Wallaceburg and Area Parent and Preschool Program, 227,757; Wallaceburg, Town of, 338,124; Walpole Island First Nation, 754,360; Wasauksing First Nation, 273,305; Waterfront Child Development Centre, 256,245; Waterloo, Regional Municipality of, 11,652,337; Wawa Parent/Child Play Centre, 739,645; Weeza's Wee Ones Daycare Inc., 126,832; Welland District Association for Community Living, 245,100; Wellington, County of, 2,015,173; West Bay Band of Manitoulin Island, 529,647; West Nipissing Child Care Corp., 735,468; West Scarborough Neighbourhood Community Centre, 204,732; Western Day Care Centre Inc., 808,024; Westpark Day Care Centre, 132,748; Whitehills Pre-School Association, 901,673; Wikwemikong Unceded Indian Reserve, 577,933; Willow Tree Day Nursery of Landsdowne, 325,317; Windsor, City of, 4,867,037; Windsor Regional Hospital, 172,953; Wingham, Town of, 289,911; Wise Owl Day Care Centre, 640,042; Woodgreen Community Centre, 448,203;

Y.M.C.A. of Canada, 10,899,082; Y.W.C.A. of Canada, 881,013; York Central Hospital Association, 328,203; York County Hospital, 136,003; York Professional Day Care Inc., 460,523; York Region Day Care Hotline Inc., 121,284; York Regional Municipality of, 10,079,671; York Support Services Network, 140,100; York Toy Library and Parent Resource Centre, 448,891; York University Co-Op. Day Care, 227,911; Young Men's and Young Women's Christian Association of Guelph, 631,554; Youville Centre, 151,986;

640637 Ontario Corp., 168,446; Accounts under \$120,000—57,385,917.

Payments to Other Ministries, Activities and Agencies (\$302,000): Citizenship, Culture and Recreation, 302,000.

Child Treatment Services (\$23,463,064):

C. M. Hincks Treatment Centre, 3,327,920; Chedoke-McMaster Hospitals, 2,524,300; George Hull Centre for Children and Families, 3,520,941; Network North, 3,799,164; Ottawa-Carleton Regional Residential Treatment (Roberts/Smart) Centre, 719,800; Royal Ottawa Health Care Group, 6,487,295; Youthdale Treatment Centres, 2,919,874; Accounts under \$120,000—214,770.

Payments from Other Ministries, Activities and Agencies (\$51,000): Accounts under \$120,000—51,000.

Young Offenders Services (\$82,345,205):

Anago Non Residential Resources Inc., 945,558; Associated Youth Services of Peel, 872,603; Boys and Girls Club of Ottawa/Carleton, 136,588; The Boys Home, 1,794,826; Burrows Family Services, 533,182; Casatta Ltd., 3,418,826; Central Toronto Youth Services, 473,619; Cerminara Boys' Residence, 752,540; Children's Aid Societies (C.A.S.) of: Algoma, 1,157,193; Nipissing, District of, 1,577,447; Temiskaming, District of, 1,368,541; Community Corrections of London Association, 261,034; Community Homes Ltd., 1,889,745; Community Resource Services, 1,811,314; Corbyville Children's Homes Inc., 748,320; Cornwall Youth Residence Inc., 700,054; Craigwood Youth Services, 1,683,833; Crisis Centre North Bay, 1,597,932; Dawn Patrol Group Homes Inc., 791,300; Dellcrest Children's Centre Children and Youth, 700,826; Dilico Ojibway Child and Family Services, 201,760; Eastern Ontario Young Offenders Services, 491,817; Eastview Boys and

Girls Club, 183,589; Essex County Diversion Program Inc., 166,749; Family Guidance Group Inc., 206,535; Family Services Centre of Sault Ste. Marie and District, 247,567; Fernie House Inc., 298,402; George R. Force Group Homes Inc., 1,662,223; Hamilton East Community Service Corp., 2,279,600; Hamilton-Wentworth, Regional Municipality of, 133,500; Hillside Children's Residence, 137,214; John Howard Society of Hamilton, 256,400; John Howard Society of Waterloo-Wellington, 699,494; Juvenile Detention (Niagara) Inc., 673,600; Kawartha Family Court Assessment Services, 800,749; Kennedy House Youth Services Inc., 2,877,029; Kenora-Patricia Child and Family Services, 1,216,624; Lakehead Regional Family Centre, 302,257; London Family Court Clinic Inc., 698,695; Lutherwood, 1,163,848; Maryvale Adolescent and Family Services, 1,776,826; Morton Youth Services, 773,956; Murray McKinnon Foundation, 1,605,937; Nee Gi Nan Group Home for Boys, 741,926; The New Ark, 225,544; Norkapp Place, 633,407; Ontario Federation of Indian Friendship Centres, 914,300; Oshawa and District Family Court Clinic Inc., 595,409; Ottawa-Carleton Regional Residential Treatment (Roberts/Smart) Centre, 1,833,583; Payukotayno James and Hudson Bay Family Services, 590,668; Peel Children's Centre, 211,924; Peterborough Youth Services, 199,400; Pine Hill Youth Residence, 854,781; Ray of Hope Inc., 2,275,613; Renaissance Homes (1990) Inc., 1,123,652; Renfrew County Youth Services, 237,050; St. John's School, 9,221,389; St. Lawrence Youth Association, 2,337,619; St. Leonard's Society of Brant, 771,516; Setterland Group Homes Inc., 393,601; South Cochrane Child/Youth Service, 936,457; Sudbury Youth Services Inc., 2,742,672; Turning Point Youth Services, 1,290,820; William W Creighton Centre Ltd., 4,612,981; Yorklea Youth Services Inc., 372,600; Young Star House, 818,238; Youth Services Bureau of Ottawa-Carleton, 917,218; 753287 Ontario Ltd., 538,909; Accounts under \$120,000—4,884,276.

Payments in Lieu of Municipal Taxes (\$13,800): Accounts under \$120,000—13,800.

Note: Recoveries from Other Ministries and Activities (\$1,875,000): Education, 1,875,000.

Developmental Services (\$679,554,811):

Residential Services and Community Resources (\$291,586,467):

Access Community Services Inc., 1,506,500; Ajax-Pickering and Whitby Association for Community Living, 1,270,253; Almaguin Highlands Community Living, 304,261; Almonte Community Development Corp., 489,626; L'Arche-Arnprior, 471,182; L'Arche Daybreak, 1,574,931; L'Arche-Hamilton, 219,298; L'Arche-North Bay, 345,247; L'Arche-Ottawa, 954,112; L'Arche-Stratford, 520,693; L'Arche-Sudbury Inc., 570,060; Association for Community Living Lanark County, 932,634; Association pour l'intégration sociale d'Ottawa-Carleton, 1,278,459; Atikokan and District Association for Mentally Retarded, 249,280;

Barrie and District Association for People With Special Needs, 5,968,074; Beth Tikvah Foundation of Hamilton, 170,030; Bethesda Community Services of Niagara Inc., 3,864,407; Bethesda Home for the Mentally Handicapped Inc., 2,888,990; Bob Rumball Centre for the Deaf, 931,863; Brampton Caledon Community Living, 2,152,628; Brantford and District Association for Community Living, 3,792,530; Brantwood Residence Development Centre, 5,406,220; Brockville and Area Centre for Developmentally Handicapped Persons, 235,871; Burlington Association for Community Living, 2,536,673;

Cambridge Association for the Mentally Handicapped, 2,165,880; Campbellford District Association for Community Living, 874,768; Camphill Village Ontario Inc., 303,956; Canadian Deaf Blind and Rubella Association Inc., 138,490; Catholic Charities of the Archdiocese of Toronto, 747,592; Catholic Family Services of Hamilton-Wentworth, 312,317; Central Seven Association for the Developmentally Handicapped, 1,488,784; Centre for the Developmentally Challenged of Thunder Bay and District, 6,713,613; Chatham and District Association for Community Living, 1,791,978; Children's Aid Societies (C.A.S.) of: Brant, 208,800; Halton, Region of, 233,900; Metropolitan Toronto, 230,965; Thunder Bay, District of, 268,246; Christian Horizons Inc., 20,866,033; Cochrane Association for Community Living, 536,064; Cochrane Temiskaming Resource Centre, 4,330,639; Collingwood Community Living, 1,617,505; Community Living Algoma, 9,073,648; Community Living Alternatives Scarborough, 444,286; Community Living Association for South

Simcoe, 2,144,295; Community Living-Central Huron, 351,296; Community Living-Fort Erie, 1,577,396; Community Living-Huntsville, 996,756; Community Living-Huronia, 2,240,180; Community Living-London, 1,545,442; Community Living-Mississauga, 5,300,579; Community Living-Niagara Falls, 1,416,130; Community Living-Oakville, 1,557,371; Community Living-Renfrew and District, 314,734; Community Living-South Huron, 299,732; Community Living-Stormont County, 1,125,626; Community Living-Timmins, 1,248,591; Crest Centre, 400,091;

- Dryden and District Association for Community Living, 332,310; Dufferin Association for Community Living, 866,282; Dundas County Community Living Inc., 1,303,132;
- Espanola and District Association for Community Living, 798,186; Essex County Association for Community Living, 1,038,324; Extend-A-Family Kitchener/Waterloo Association, 305,814;
- Georgina Association for Community Living, 1,133,203; Glengarry Association for Community Living, 926,296; Grimsby/Lincoln and District Association for Community Living Inc., 2,960,352; Guelph and District Extend-A-Family Association, 224,450;
- Haldimand Association for the Developmentally Challenged, 778,610; Haliburton District Association for the Mentally Retarded, 185,690; Hamilton Association for Community Living, 1,738,688; Hearst and District Association for the Mentally Handicapped, 130,346; Hopewell Children's Homes Inc., 314,294;

Impact Residential Services Inc., 496,196; Iroquois Falls Association for Community Living, 768,639;

- J. D. Griffin Adolescent Centre, 1,112,215;
- Kapuskasing Association for Community Living, 630,210; Kenora-Patricia Child and Family Services, 193,216; Kerry's Place Corp., 3,454,692; Kingston and District Association for Community Living, 2,376,214; Kinsmen Club of Cornwall Inc., 137,357; Kirkland Lake and District Association for the Developmentally Handicapped, 1,913,419; Kitchener-Waterloo Habilitation Services, 1,953,010;
- Lakehead Association for Community Living, 312,147; Lambton County Association for the Mentally Handicapped, 1,362,069; Lennox and Addington Association for Community Living, 167,823; Lindsay and District Association for Community Living, 1,219,333;
- Madawaska Valley Association for Community Living, 212,516; Mains Ouvertes, 1,039,033; Manitoulin and District Association for Community Living, 253,035; Mattawa and District Association for Community Living, 610,092; Meta Centre for the Developmentally Handicapped, 830,349; Metropolitan Toronto Association for Community Living, 19,580,038; Montage Support Services, 3,505,294; Moosonee/Moose Factory Association for Community Living, 189,291; Muki Baum Association for Rehabilitation of Multi-Handicapped Inc., 1,710,991;
- New Leaf Living and Learning Together Inc., 2,503,668; New Visions Homes for Children and Adolescents (Toronto) Inc., 3,623,277; Newmarket and District Association for Community Living, 2,859,996; North Bay and District Association for Community Living, 1,547,753; North Grenville Association for Community Living, 263,457; North Halton Association for the Developmentally Handicapped, 1,344,305; North Wentworth Association for the Mentally Retarded, 1,508,743; Northumberland Family Respite, 170,512;
- Oaklands Regional Centre, 6,179,244; Ongwanada Hospital, 5,058,649; Ontario Federation for the Cerebral Palsied, 2,119,756; Ontario Multifaith Council Spiritual and Religious Care, 309,179; Operation Springboard, 922,355; Orillia Association for the Handicapped, 918,522; Oshawa and District Association for Community Living, 4,271,307; Ottawa Carleton Life Skills Inc., 3,470,671; Ottawa and District Association for the Mentally Retarded, 3,595,391; Ottawa Foyer Partage Inc., 349,529; Ottawa Valley Autistic Homes, 1,666,100; Our Home Project for Community Living of Durham, 642,934;

Participation House Project (Durham Region) Inc., 826,748; Participation House Toronto, 709,426; Pathways to Independence, 4,708,487; Pembroke and District Association for Community Living, 959.534; Peterborough and District Association for Community Living, 1,453,517; Peterborough Hearing Handicapped Group Home Society, 203,040; Plainfield Community Homes, 5,177,964; Port Colborne Association for Community Living, 2,585,500; Prescott and Russell Association for Community Living, 1,221,220; Prince Edward Association for Community Living, 2,838,211;

Reena Foundation, 4,404,183; Rygiel Home, 6,135,999;

- Safehaven Project for Community Living, 1,589,264; St. Catharines Association for Community Living, 4,346,217; St. Catharines Mainstream Non-Profit Housing Project, 630,775; St. Mary's District Association for Community Living, 290,109; St. Stephen's Residence of Ottawa, 206,857; St. Thomas/Elgin Association for Community Living, 580,005; Salvation Army Canada East, 2,836,995; Sarnia and District Association for Community Living, 279,492; Service Coordination for Persons with Special Needs, 176,549; Society of St. Vincent de Paul Toronto Central Council, 530,453; South Muskoka Association for Community Living, 1,717,274; Stormont, Dundas, Glengarry Developmental Services Centre, 207,875; Stratford and District Association for the Mentally Retarded, 562,890; Sudbury and District Association for Community Living, 2,626,025; Sunbeam Residential Development Centre, 5,025,012; Surex Community Services, 2,792,323;
- Tamir Foundation, 614,286; Tayside Community Residential and Support Options, 270,823; Total Communication Environment Inc., 1,933,841; Trenton and District Association for Community Living, 414,444; Tri-Town Association for Community Living, 1,005,624;
- Valley Association for Community Living, 2,529,318; Victorian Order of Nurses for Canada, 497,162; Vita Community Living Services of Toronto Inc., 1,988,333;
- Welland District Association for Community Living, 2,528,821; West Nipissing Association for Community Living, 1,229,071; West Parry Sound Association for Community Living, 808,872; Wikwemikong Unceded Indian Reserve, 145,690; Windsor Community Living Support Services, 4,965,821;
- Y.W.C.A. of Canada, 1,053,030; York South Association for Community Living, 2,670,430; Accounts under \$120,000—1,379,409.
- Payments to Other Ministries, Activities and Agencies (\$41,539): Accounts under \$120,000—41,539.

Supportive Services (\$387,549,317):

- Access Better Living Inc., 183,308; Access Community Services Inc., 259,695; Ajax-Pickering and Whitby Association for Community Living, 1,804,214; Algoma Health Unit, 524,074; Alice Saddy Association, 1,703,349; Almaguin Highlands Community Living, 645,639; Almonte Community Development Corp., 209,336; Alternatives Community Program Services (Peterborough) Inc., 274,839; Amity Goodwill Industries, 766,600; Anago Non Residential Resources Inc., 1,245,985; L'Arche-Arnprior, 124,043; L'Arche Daybreak, 360,700; L'Arche-Ottawa, 405,485; L'Arche-Sudbury Inc., 175,380; Association for Community Living Lanark County, 691,145; Association pour l'intégration sociale d'Ottawa-Carleton, 795,443; Atikokan and District Association for Mentally Retarded, 609,353; Avenue II Community Program Services Thunder Bay Inc., 1,958,427;
- Barrie and District Association for People With Special Needs, 4,540,469; Bethesda Community Services of Niagara Inc., 1,310,320; Bob Rumball Centre for the Deaf, 449,449; Brampton Caledon Community Living, 4,797,300; Brantford and District Association For Community Living, 1,734,020; Brockville and Area Centre for Developmentally Handicapped Persons, 1,832,962; Brockville and Area Community Living Association, 1,952,950; Brockville and District Association for Community Involvement, 545,263; Brockville General Hospital, 396,457; Burlington Association for Community Living, 1,647,339;

Cambridge Association for the Mentally Handicapped, 3,149,466; Campbellford District Association for Community Living, 662,299; Canadian Mental Health Association, 662,693; Career Services, 380,902; Carleton Place and District Memorial Hospital, 1,011,034; Catholic Charities of the Archdiocese of Toronto, 435,128; Catholic Family Services of Hamilton-Wentworth, 209,300; Catulpa-Tamarac, 1,181,459; Central Park Lodge Inc., 135,319; Central Seven Association for the Developmentally Handicapped, 887,599; Centre for the Developmentally Challenged of Thunder Bay and District, 542,836; Centretown Community Health Centre Inc., 457,379; Chatham and District Association for Community Living, 2,973,901; Chedoke-McMaster Hospitals, 3,757,549; Children At Risk, 297,349; Children's Aid Societies (C.A.S.) of: Bruce, County of, 208,344; Dufferin, County of, 325,549; Hamilton-Wentworth, 153,031; Nipissing, 635,479; Ottawa-Carleton, 452,568; Rainy River, District of, 700,031; Children's Hospital of Eastern Ontario, 1,006,711; Children's Rehabilitation Centre of Essex County, 634,254; Christian Horizons Inc., 6,904,884; Circle of Children Inc., 379,157; Cochrane Association for Community Living, 407,805; Cochrane Temiskaming Resource Centre, 3,479,867; Collingwood Community Living, 744,738; Community Access Support Services (Norfolk), 1,889,709; Community Counselling of Nipissing, 275,530; Community Living-Algoma, 4,883,611; Community Living Association for South Simcoe, 1,009,529; Community Living-Central Huron, 2,236,883; Community Living-Fort Erie, 640,836; Community Living-Huntsville, 823,183; Community Living-Huronia, 1,339,066; Community Living-Kincardine and District, 802,832; Community Living-London, 5,788,066; Community Living-Mississauga, 3,664,211; Community Living-Niagara Falls, 1,741,968; Community Living-North Frontenac, 477,741; Community Living-Oakville, 1,367,151; Community Living-Owen Sound and District, 2,401,924; Community Living-Renfrew and District, 1,100,372; Community Living-South Huron, 1,870,543; Community Living-Stormont County, 1,015,052; Community Living-Timmins, 679,331; Community Living-Wiarton and District, 992,475; Community Mental Health Clinic, 133,148; Community Visions and Networking (Quinte) Association, 618,565; Community Occupational Therapists and Associates, 399,145; Cornwall General Hospital, 154,197; Counselling Services of Belleville and District, 1,634,011;

Dryden and District Association for Community Living, 984,847; Dufferin Association for Community Living, 1,665,808; Dundas County Community Living Inc., 695,878; Durham Association for Family Respite Relief Services, 1,995,055; Durham, Regional Municipality of, 666,942;

East York Residental Services, 218,181; Elmira and District Association for Community Living, 2,052,476; Équipe d'hygiène mentale pour francophones de Stormont, Dundas, et Glengarry, Inc., 304,861; Erinoak Serving Young People with Physical Disabilities, 660,214; Espanola and District Association for Community Living, 483,100; Essex County Association for Community Living, 5,076,824; Extend-A-Family Kitchener/Waterloo Association, 930,412; Extend-A-Family Toronto, 326,190; Extend-A-Family (Windsor and Essex County), 884,592;

Family Counselling Centre of Brant Inc., 769,946; Family Counselling and Support Services of Guelph-Wellington, 384,022; Family Services Association of Metropolitan Toronto, 1,780,960; Family Services Centre of Sault Ste. Marie and District, 167,928; Family Services of Kent, 168,828; Family Services of London, 294,985; Family Services of Peel, 243,533; Family Services of Perth-Huron, 749,590; Family Services of Windsor, 520,452; Fort Frances and District Association for Community Living, 1,980,075; Forward House of London, 1,776,233;

Gananoque Association for Community Living, 216,917; Georgina Association for Community Living, 1,462,520; Geraldton and District Association for Community Living, 1,401,552; Geraldton, Town of, 137,072; Glengarry Association for Community Living, 523,352; Grimsby/Lincoln and District Association for Community Living Inc., 1,530,185; Groupe action pour l'enfant, la famille et la communauté, 710,209; Guelph and District Extend-A-Family Association, 230,117; Guelph Community Health Centre, 227,514; Guelph Wellington Association for Community Living, 6,984,512;

H.A.R.C. Inc., 830,723; Haldimand Association for the Developmentally Challenged, 656,325; Haldimand-Norfolk Resource, Education and Counselling Help, 883,576; Haliburton District Association for Mentally Retarded, 275,420; Halton, Regional Municipality of, 207,373; Hamilton Association for Community Living, 3,758,540;

Harcourt Residential Services, 275,004; Harmony Centre Skills Unlimited Workshop, 286,858; Hatts Off Specialized Services, 307,845; Hearst and District Association for Mentally Handicapped, 341,880; Hopewell Children's Homes Inc., 138,791; Hotel Dieu Hospital, 377,200;

- Independent Living Residences for Deaf-Blind, 1,137,026; Infant and Family Program Inc.-Windsor and Essex County, 816,916; Ingersoll Support Services, 1,165,960; Iroquois Falls Association for Community Living, 403,707;
- J. D. Griffin Adolescent Centre, 1,287,537; Jewish Family and Child Service of Metropolitan Toronto, 164,575;
- K.C. MacLure Habilitation Centre, 358,988; Kapuskasing Association for Community Living, 722,837; Kenora Association for Community Living, 3,716,706; Kent County Children's Treatment Centre, 219,910; Kerry's Place Corp., 1,633,214; Kingston and District Association for Community Living, 1,885,960; Kirkland Lake and District Association for the Developmentally Handicapped, 941,737; Kitchener-Waterloo Counselling Services Inc., 214,390; Kitchener-Waterloo Habilitation Services, 4,635,496;
- Lake Ridge Community Support Services, 1,313,195; Lake of the Woods Child Development Centre, 227,542; Lakehead Association for Community Living, 7,960,727; Lakehead Regional Family Centre, 465,522; Lakehead Social Planning Council, 213,286; Lambton County Association for the Mentally Handicapped, 3,745,795; Lanark, County of, 380,699; Lansdowne Children's Centre, 858,590; Laurentian Hospital, 553,219; Leads Employment Services London Inc., 685,785; Lennox and Addington Association for Community Living, 316,088; Lennox and Addington Family and Children's Services, 120,203; Lindsay and District Association for Community Living, 1,218,740; Lions Home for Deaf Children, 479,375; Listowel and District Association for Community Living, 795,304; Lutheran Community Care Centre of Thunder Bay, 538,290;
- Madawaska Valley Association for Community Living, 679,485; Madoc C.O.P.E. Corp., 256,744; Mainstream-An Unsheltered Workshop Inc., 124,560; Mallorytown Residential Support Programs, 424,384; Manitoulin and District Association for Community Living, 424,503; Mattawa and District Association for Community Living, 340,131; Meaford-Beaver Valley Community Support Services, 1,172,471; Meta Centre for the Developmentally Handicapped, 1,365,670; Metropolitan Toronto Association for Community Living, 12,711,364; Mississauga Hospital, 902,293; Montage Support Services, 887,403; Moosonee/Moose Factory Association for Community Living, 223,390; Muki Baum Association for Rehabilitation of Multi-Handicapped Inc., 2,384,301; Muskoka-Parry Sound Community Mental Health Service, 132,208;
- Network North, 970,327; New Frontiers Support Services London-Middlesex, 1,175,593; New Leaf Living and Learning Together Inc., 547,512; Newmarket and District Association for Community Living, 1,272,541; Niagara Family and Children's Services, 209,020; Niagara Peninsula Crippled Children's Society, 270,518; Niagara, Regional Municipality of, 303,300; Niagara Training and Employment Agency Inc., 613,530; Nipigon-Red Rock Association for the Mentally Retarded, 503,682; Norfolk Association for Community Living, 3,700,160; North Bay and District Association for Community Living, 2,863,596; North Grenville Association for Community Living, 1,069,011; North Halton Association for Developmentally Handicapped, 1,453,970; North Hastings Community Integration Association, 513,015; North Wentworth Association for the Mentally Retarded, 431,443; Northern College of Applied Arts and Technology, 861,340; Northumberland Family Respite Inc., 214,075;
- Oakdale Child and Family Service Ltd., 601,049; Oaklands Regional Centre, 714,726; Ongwanada Hospital, 12,021,997; Ontario Federation for Cerebral Palsied, 192,587; Orillia Association for the Handicapped, 2,550,545; Oshawa and District Association for Community Living, 2,817,731; Ottawa Carleton Life Skills Inc., 694,883; Ottawa and District Association for Mentally Retarded, 3,941,531; Ottawa Rotary Home, 448,007; Ottawa Valley Autistic Homes, 189,111;
- Para-Med Health Services, 126,942; Parent Program In Early Language Intervention, 334,758; Parents for Community Living Kitchener-Waterloo Inc., 256,195; Parents Helping Parents Association, 276,092; Parry

Sound Child and Family Centre, 1,040,602; Participation House Project (Durham Region) Inc., 241,379; Participation House Project London, 672,466; Participation Lodge - Grey/Bruce, 491,050; Pathways to Independence, 989,832; Patricia Centre for Children and Youth, 530,496; Peel, Regional Municipality of, 227,524; Pembroke and District Association for Community Living, 1,145,090; Perth and Smiths Falls District Hospital, 728,449; Peterborough, City of, and Peterborough, County of, Health Unit, 204,162; Peterborough and District Association for Community Living, 1,690,959; Peterborough Hearing Handicapped Group Home Society, 693,853; Phoenix 1, 339,242; Pioneer Youth Services Ltd., 686,158; Plainfield Community Homes, 206,694; Port Colborne Association for Community Living, 759,400; Port Hope/Cobourg and District Association for Community Living, 1,018,802; Prescott and Russell Association for Community Living, 1,174,570; Prince Edward Association for Community Living, 846,063;

- Quad County Association for Mentally Retarded, 813,934; Quinte Living Centre, 344,123; Quinte Vocational Support Services, 527,782;
- Reena Foundation, 3,918,604; Religious Hospitallers of St. Joseph of the Hotel Dieu of Kingston, 227,445; Renfrew County and District Health Unit, 891,051; Royal Victoria Hospital of Barrie, 204,048; Rygiel Home, 779,021;
- St. Catharines Association for Community Living, 2,260,409; St. Catharines Mainstream Non-Profit Housing Project, 169,000; St. Francis Advocates Sarnia (Inc.), 687,472; St. Mary's District Association for Community Living, 933,665; St. Thomas/Elgin Association for Community Living, 3,997,910; Salvation Army Canada East, 2,293,623; Sarnia and District Association for Community Living, 2,227,957; Sarnia and District Children's Treatment Centre, 215,130; Service Coordination for Persons with Special Needs, 2,509,869; Services communautaires de Prescott -Russell, 155,159; Simcoe Habilitation Services Inc., 163,571; Sioux Lookout-Hudson Association for Community Living, 1,471,105; Six Nations Special Services for Special People, 365,500; Social Service Bureau Sarnia/Lambton Inc., 263,598; South-East Grey Support Services, 1,451,026; South Muskoka Association for Community Living, 1,839,109; Stewart Homes Inc., 739,443; Stormont/Dundas/Glengarry Developmental Services Centre, 1,140,434; Stratford and District Association for the Mentally Retarded, 2,487,157; Strathroy and Area Association for Community Living, 2,243,729; Sudbury Community Service Centre, 2,745,484; Sudbury and District Association for Community Living, 3,520,868; Sunbeam Residential Development Centre, 2,904,758; Surex Community Services, 846,201; Surrey Place Centre, 8,322,587;
- Tayside Community Residential and Support Options, 352,925; Tillsonburg and District Association for Community Living, 3,017,846; Treatment Centre of Waterloo Region, 248,464; Trenton and District Association for Community Living, 520,656; Trent University, 494,095; Tri-County Adult Protective Service, 1,177,200; Tri-County Mennonite Homes, 743,712; Tri-Town Association for Community Living, 601,645;

University of Western Ontario, 215,251;

- Valley Association for Community Living, 1,054,718; Victorian Order of Nurses for Canada, 2,045,541; Vita Community Living Services of Toronto Inc., 1,828,570;
- Walkerton District Community Support Services, 2,081,902; Wallaceburg and Sydenham District Association for Community Living, 1,722,391; Waterloo, Regional Municipality of, 448,788; Welland District Association for Community Living, 1,097,833; West Nipissing Association for Community Living, 1,100,594; West Parry Sound Association for Community Living, 563,902; Wesway Inc., 1,761,668; Windsor Community Living Support Services, 2,220,256; Wingham and District Association for Community Living, 1,471,403; Woodgreen Community Centre, 156,424; Woodstock and District Developmental Services, 3,828,242; Woodstock General Hospital Trust, 1,181,390;
- Y's Owl Manufacturing Co-op Inc., 460,256; Y.M.C.A. of Canada, 227,569; Y.W.C.A. of Canada, 1,217,480; York Central Hospital Association, 620,727; York Community Services, 168,091; York, Regional Municipality of,

926,973; York South Association for Community Living, 1,807,056; York Support Services Network, 1,292,599; Accounts under \$120,000-28,661,402.

Payments to Other Ministries, Activities and Agencies (\$1,334,501): Health, 1,334,501.

Payments in Lieu of Municipal Taxes (\$419,027):
Montague, Township of, 170,652; Accounts under \$120,000—248,375.

Capital Grants (\$31,348,735):


Barrie and District Association for People With Special Needs, 307,306; Bernadette McCann House for Women Inc., 1,150,000; Brantwood Residence Development Centre, 1,730,000; Cambridge Association for the Mentally Handicapped, 339,479; Central Seven Association for Community Living, 262,200; Chatham and District Association for Community Living, 635,762; Christian Horizons Inc., 1,977,771; Community Living Association for South Simcoe, 225,000; Community Living Oakville, 342,967; Community Living Owen Sound and District, 219,520; Community Resource Services, 1,216,268; Dufferin Association for Community Living, 304,268; Elmira and District Association for Community Living, 407,984; Essex County Association for Community Living, 201,763; Family Transition Place, 788,800; Grassy Narrows First Nation, 140,000; Guelph Wellington Association for Community Living, 297,022; H.A.R.C. Inc., 170,000; Hamilton Regional Indian Centre, 423,500; Interval House of Hamilton -Wentworth, 885,112; Kennedy House Youth Services Inc., 2,536,500; Kitchener-Waterloo Habilitation Services, 895,512; Manitoulin and District Association for Community Living, 129,991; Metropolitan Toronto, Municipality of, 1,671,344; Mission Services of Hamilton Inc., 810,000; Montage Support Services, 250,000; Mushkegowuk Council, 180,000; Newmarket and District Association for Community Living, 322,830; Nishnawbe-Aski Nation, 1,956,000; North Halton Association for the Developmentally Handicapped, 285,675; Oneida Nation of the Thames, 500,000; Ongwanada Hospital, 300,000; Oshawa and District Association for Community Living, 756,210; Ottawa Carleton Life Skills Inc., 385,000; Participation House Project London, 1,314,245; Pathways to Independence, 892,047; People In Transition (Alliston) Inc., 336,875; Plainfield Community Homes, 526,374; Port Colborne Co-op. Child Care Services Inc., 505,800; Prince Edward Association for Community Living, 976,644; Prince Edward Child Care Services Inc., 467,250; Ray of Hope Inc., 850,000; Rygiel Home, 189,000; Sagamok Anishnawbek, 703,346; St. Francis Advocates Residence, 240,000; St. Thomas/Elgin Association for Community Living, 180,000; Sudbury and District Association for Community Living, 182,000; Union of Ontario Indians, 500,000; Valley Children's Day Care Centre, 1,150,000; Wabano Centre for Aboriginal Health, 450,000; Walkerton District Community Support Services, 181,675; Walpole Island First Nation, 360,000; Wikwemikong Unceded Indian Reserve, 273,500; Windsor Community Living Support Services, 470,460; Women's Interval Home of Sarnia-Lambton Inc., 479,296; York South Association for Community Living, 325,318; Accounts under \$120,000—1,551,917.

Payments from Other Ministries, Activities and Agencies (\$4,760,796): Ontario Native Affairs Secretariat, 4;760,796.

Statutory (\$61,590)

Minister's Salary (\$39,891)

Hon. Janet Ecker					
Parliamentary Assistant's Salary (\$21,699)					
Jack Carroll					
Summary of Expenditure					
Voted					
Salaries and Wages	357,774,618				
Employee Benefits	102,343,735				
Travelling Expenses	5,722,062				
Other Payments	7,600,487,739				
Recoveries	(1,875,000)				
		8,064,453,154			
Statutory		61,590			
Total Expenditures, Ministry of Community and Social Services		\$8,064,514,744			



MINISTRY OF CONSUMER AND COMMERCIAL RELATIONS

Hon. David H. Tsubouchi, Minister

DETAILS OF EXPENDITURE

Voted

Salaries and Wages (\$67,317,868)

Temporary Help Services (\$1,031,348):

Office Overload, 99,808; The People Bank, 687,360; Accounts under \$50,000—244,180.

Payments to Other Ministries, Activities and Agencies (\$4,485,870):

Solicitor General and Correctional Services, 4,367,368; Accounts under \$50,000—118,502.

Payments from Other Ministries, Activities and Agencies (\$2,072,891):

Environment and Energy, 59,795; Gaming Control Commission General Fund - Deposits, 822,101; Liquor Control Board of Ontario, 116,942; Management Board Secretariat, 213,821; Ontario Motor Vehicle Industry Council, 115,190; Real Estate Council of Ontario, 503,744; Technical Standards and Safety Authority, 84,746; Accounts under \$50,000—156,552.

Note: Recoveries from Other Ministries and Activities, (\$10,031,278): Gaming Control Commission General Fund, 10,031,278.

Employee Benefits (\$22,518,631)

Payments for: Canada Pension Plan, 1,416,054; Dental Plan, 886,535; Employer Health Tax, 1,232,800; Employment Insurance, 2,022,763; Group Life Insurance, 138,761; Long Term Income Protection, 923,136; Ontario Public Service Employees' Union Pension Plan/Public Service Pension Plan, 4,370,193; Supplementary Health and Hospital Plan, 1,023,241; Unfunded Liability-Ontario Public Service Employees' Union Pension Plan/Public Service Pension Plan, 2,790,217.

Other Benefits: Attendance Gratuities, 159,313; Maternity/Parental/Adoption Leave Allowances, 635,724; Severance Pay, 6,073,419; Miscellaneous Benefits, 148,730; Accounts under \$50,000—44,537.

Workplace Safety and Insurance Board, 244,154.

Payments to Other Ministries, Activities and Agencies (\$781,502): Solicitor General and Correctional Services, 764,468; Accounts under \$50,000—17,034.

Payments from Other Ministries, Activities and Agencies (\$372,448):

Gaming Control Commission General Fund-Deposits, 158,206; Real Estate Council of Ontario, 85,776; Accounts under \$50,000—128,466.

Note: Recoveries from Other Ministries and Activities (\$2,002,283): Gaming Control Commission General Fund, 2,002,283.

Travelling Expenses (\$1,463,601)

Hon. D. H. Tsubouchi, 8,153; L. Ross, 9,148; S. Lal, 6,347; R. Anderson, 11,688; G. Belore, 13,011; L. Bertolini, 22,987; W. Bilyk, 10,229; T. Bolton, 12,362; D. Brickman, 10,125; D. Brown, 13,022; B. Burkholder, 13,768; S. Camp, 23,685; A. Caughey, 25,968; W. Chapman, 14,991; R. Dawson, 21,567; K. Fisscher, 11,219; G. Fotia, 13,045; P. Hawman, 18,437; D. Keere, 10,348; W. Lawrence, 13,280; G. Lebel, 10,017; F. Maindonald, 15,451; T. Miller, 13,844; R. Minler, 15,169; J. Murphy, 10,402; B. O'Brien, 11,864; A. Ogden, 13,033; S. Olver, 20,290; K. Plantt, 30,836; M. Sabourin, 12,948; M. F. Sharland, 14,885; I. Singh, 13,173; K. Smith, 17,123; R. Viola, 15,508; P. Webb, 13,914; J. Wilkinson, 20,520; R. A.

MINISTRY OF CONSUMER AND COMMERCIAL RELATIONS -- Continued

Wilson, 18,654; C. E. Wood, 46,422; E. J. Wren, 15,121; Accounts under \$10,000—1,080,667.

Payments to Other Ministries, Activities and Agencies (\$7,190): Accounts under \$50,000—7,190.

Payments from Other Ministries, Activities and Agencies (\$236,810): Gaming Control Commission General Fund-Deposits, 236,810.

Note: Recoveries from Other Ministries and Activities (\$439,022): Gaming Control Commission General Fund, 439,022.

Other Payments (\$39,463,708)

Materials, Supplies, etc. (\$39,463,708):

Aon Reed Stenhouse Inc., 64,701; Arthur Anderson & Co., 136,250; Azon Canada Inc., 199,124; Babbco Office Services Ltd., 149,061; Bell Canada, 544,960; CGI Information Systerms, 149,808; Callpro, 67,316; Canada Post Corp., 776,813; Canadian Bank Note Company Ltd., 122,155; Canadian Paper & Film Converters, 114,405; Canadian Trotting Association, 69,489; Clare Lewis, 152,701; Coopers & Lybrand Ltd., 300,000; Crain Drummond Inc., 56,762; Dale Intermediaries Ltd., 53,795; Danka Office Imaging Ltd., 67,023; Data Repro Com Ltd., 57,073; Deloitte & Touche, 493,494; Digital Equipment of Canada, 226, 921; Docucom Ltd Partnership, 369,575; GE Capital Vehicle & Equipment Leasing Inc., 318,763; GE Capital Technology Management Services Inc., 600,258; George Kent McClure, 126,632; Grand & Toy Ltd., 249,277; Greyvest Canada Inc., 219,082; Hewlett Packard (Canada) Ltd., 142,429; IBM Canada Ltd., 395,822; Identicam Systems Canada Ltd., 56,160; Innova Envelope, 54,175; ITC Systems, 98,382; Lancaster Datamark, 54,854; Media Buying Services Ltd., 63,105; Mobility Canada, 90,147; Optimum Public Relation Inc., 289,987; Partnering & Procurement Inc., 189,515; Pitney Bowes of Canada Ltd., 132,272; Pollara Inc., 72,000; M. Poudier, 57,354; Purolator Courier Ltd., 170,673; Receiver General Of Canada (Royal Canadian MountedPolice), 127,181; Relational Solutions Inc., 51,750; Ricoh Canada Inc., 51,339; Rogers Cantel Inc., 55, 620; Simplified Communications Inc., 53,000; Stanley Sadinsky, 85,405; Swansea Computer Specialist, 97,652; Tenet Computer Group Inc., 331,637; Thunder Bay Telephone, 69,314; Transworld Paper Ltd., 204,747; Xerox Canada Ltd., 344, 868; 250 Leaseholds Ltd., 266,129; 4 Office Automation Ltd., 87,137; Accounts under \$50,000—4,826,379.

Payments to Other Ministries, Activities and Agencies (\$27,360,639):

Attorney General, 2,779,202; Finance, 238,077; Liquor Control Board of Ontario, 253,131: Management Board Secretariat, 22,789,824; Solicitor General and Correctional Services, 1,224,585; Accounts under \$50,000—75,820.

Payments from Other Ministries, Activities and Agencies (\$2,101,402):

Finance, 92,968; Gaming Control Commission General Fund-Deposits, 1,032,163; Liquor Control Board of Ontario, 136,250; Management Board Secretariat, 165,525; Ontario Motor Vehicle Industry Council, 125,958; Real Estate Council of Ontario, 376,142; Travel Industry Council of Ontario, 138,924; Accounts under \$50,000—33,472.

Note: Recoveries from Other Ministries and Activities (\$8,915,518):


Gaming Control Commission General Fund, 8,459,284; Finance, 97,111; Technical Standards and Safety Authority, 91,859; Teranet Land Information Services Inc., 267,264.

MINISTRY OF CONSUMER AND COMMERCIAL RELATIONS — Concluded

Statutory (\$544,152)

Minister's Salary (\$32,997)

Parliamentary Assistant's Salary (\$11,155)				
	,,			
Lillian Ross				
Payments under The Land Titles Act (\$500,000)				
Land Titles Assurance Fund		500,000		
Summary of Expenditure				
Summary of Expenditure Voted				
·	67,317,868			
Voted Salaries and Wages Employee Benefits	67,317,868 22,518,631			
Voted Salaries and Wages Employee Benefits Travelling Expenses	22,518,631 1,463,601			
Voted Salaries and Wages Employee Benefits	22,518,631			
Voted Salaries and Wages Employee Benefits Travelling Expenses	22,518,631 1,463,601			
Voted Salaries and Wages Employee Benefits Travelling Expenses Other Payments	22,518,631 1,463,601 39,463,708	109,375,707		
Voted Salaries and Wages Employee Benefits Travelling Expenses Other Payments	22,518,631 1,463,601 39,463,708 (21,388,101)	109,375,707 544,152		



MINISTRY OF ECONOMIC DEVELOPMENT, TRADE AND TOURISM

Hon. Al Palladini, Minister Hon. William Saunderson, Minister

DETAILS OF EXPENDITURE

Voted

Salaries and Wages (\$33,534,517)

Temporary Help Services (\$607,348):

Dean Temporaries Ltd., 94,719; Drake International Inc., 192,747; Manpower Temporary Services, 136,024; Tosi Placement Services Inc., 51,317; Accounts under \$50,000—132,541.

Employee Benefits (\$8,801,512)

Payments for: Canada Pension Plan, 611,259; Dental Plan, 382,241; Employer Health Tax, 647,317; Employment Insurance, 907,764; Group Life Insurance, 63,685; Long Term Income Protection, 463,171; Ontario Public Service Employees' Union Pension Plan/Public Service Pension Plan, 2,164,852; Supplementary Health and Hospital Plan, 439,822; Unfunded Liability - Ontario Public Service Employees' Union Pension Plan/Public Service Pension Plan, 1,543,752.

Other Benefits: Maternity/Parental/Adoption Leave Allowances, 293,109; Severance Pay, 1,181,555; Miscellaneous Benefits, 61,194; Accounts under \$50,000—14,843.

Workplace Safety and Insurance Board, Accounts under \$50,000—26,948.

Travelling Expenses (\$1,780,748)

Hon. M. Harris, 4,791; Hon. A. Palladini, 7,607; Hon. W. Saunderson, 30,170; Hon. E. Eves, 4,645; T. Arnott, 128; B. Grimmett, 30; A.W. Jordan, 820; J. Spina, 76; P. Draper, 5,529; D. Lindsay, 4,028; T. Boyd, 10,027; C. Boynton, 12,868; S. Bruce, 25,098; S. Buonocore, 30,511; E. Calisi, 59,977; S. Chan, 25,011; R. Cornish, 10,412; L. Crispino, 30,080; M. Crowley, 11,033; G. Desjardins, 15,424; R. Dias, 27,451; L. D'Souza, 16,131; M. Dube, 10,987; P. Dutton, 23,241; J. Fisher, 24,339; V. Fountain, 22,644; T. Gain, 24,829; G. Hanus, 43,060; G. Hare, 10,602; J. Harris, 13,802; D. Helinski, 25,567; R.C. Howard, 10,983; K. Johnston, 19,065; P. Kanter, 24,854; D. Ko, 11,972; P.G. Leduc, 14,005; F. Maher, 19,193; R. Marrs, 11,015; S. McGrory, 29,262; B. McIntosh, 20,368; J. Mitsopulos, 14,961; M. Northcote, 12,108; M. Palmer, 17,380; B. Patterson, 12,508; M. Pazzuto, 21,515; S. Rafi, 19,517; G. Richards, 17,338; C. Riddle, 12,555; D. Ross, 26,118; S. Sharpe, 10,960; F. Sheehy, 10,191; S. Singh, 17,695; J. Thompson, 44,301; S. Townsend, 14,295; A. Waddell, 11,436; A. Wahba, 12,867; G. Webber, 11,063; C. Wen, 15,250; P. Wong, 41,413; R. Zizman, 19,034; Accounts under \$10,000—726,608.

Other Payments (\$250,445,057)

Materials, Supplies, etc. (\$59,923,760):

A T & T Canada Long Distance, 53,569; Accucom Corp. Communications, 60,691; Allen and Overy, 52,435; Amber Business Consulting Services, 68,927; American Bank of Canada, 66,146; Andre Dimitrijevic (In Trust), 123,954; Angus Reid Group, 59,500; Arthur Andersen Asset Management, 633,607; Axmith McIntyre Wicht Ltd., 12,906,385; Bell Canada, 198,942; Bell Global Solutions, 666,563; Bryant Press Ltd., 89,446; Burns International Security, 61,892; Business Advisory Centre of Hamilton-Wentworth, 65,776; CIB (Public Relations) Ltd., 513,365; CPI Computer Partners International Corporation, 118,803; Canadian Tourism Commission, 79,000; Cantel Canada's Communications Stores, 53,555; Chartwell Inc., 65,735; Cindy Green Graphic and Event Management, 111,909; Clow Darling Ltd., 56,684; Cole and Partners, 148,619; Coopers and Lybrand Consulting, 113,155; Council of Great Lakes Governors Tourism Initiative, 88,024; Creative Stock Photography, 224,584; Delphi Solutions Inc., 55,038; Desktop Data Canada Inc., 164,501; Dyment Distribution Services, 137,854; EFF Communication Marketing Inc., 75,000; Economic Innovation International Inc., 73,979; Electrocomponents PLC, 872,060; Faxon Canada Ltd., 102,874; Financial

MINISTRY OF ECONOMIC DEVELOPMENT, TRADE AND TOURISM — Continued

Management and Systems, 68,363; Fuel Inc., 103,293; Fuji VIP Connections, 73,318; GE Capital Technology Services, 84,920; Galer & MacMillan Communications Inc., 171,251; Globe Graphic Communications Inc., 56,333; The Globespan Group PLC, 100,000; Grand and Toy Ltd., 227,682; Grenville Management and Printing Ltd., 174,090; Le Groupe BCP Ltée, 295,000; Hill and Knowlton, 1,470,109; Hogan and Hartson, 221,143; Imprimeries Transcontinental Inc., 68,665; Infosupport Inc., 140,337; JYL Consulting Services Ltd., 111,956; James Bay Frontier Travel Association, 79,030; Jim MacPherson Consulting Ltd., 111,450; Journal Printing, 107,037; KPMG Consulting, 501,035; Knowledge Alliance, 201, 334; Lakeschke Consulting Canada Ltd., 50,594; MFP Technology Services Ltd., 4,993,953; M. Bourque and Assoc., 72,096; Mangum and Harvey Advertising GMBH, 134,482; Manx, 400,616; Media Buying Services Ltd., 1,829,752; Ministries: Attorney General, 1,151,939; Education and Training, 250,595; Management Board Secretariat, 3,111,862; Natural Resources, 120,366; Transportation, 189,224; Molstar Inc., 53,000; Newsedge Corporation, 82,380; North American Media Engines, 60,000; Northwest Information Systems Inc., 57,672; OEB International, 85,500; ONT Marketing Corp., 341,337; Ontario Hydro, 52,498; Ontario Realty Corp., 4,407,691; Ottawa-Carleton Economic, 57,695; PLM Web Inc., 95,822; Partners Promotional Group Inc., 150,317; Pitney Bowes, 111,214; Pro-Art Graphics Ltd., 55,209; Publicis-SMW (SMW Advertising Ltd.,), 5,628,273; Purolator Courier Ltd., 59,492; Questech Services Inc., 86,454; Receiver General for Canada, 779,564; Resorts Ontario, 70,000; Ricoh Canada Inc., 94,707; Ryerson Polytechnic University, 58,081; SHL Systemhouse, 149,058; SSG. Inc., 166,902; St. Joseph Printing Ltd., 1,728,815; Standard and Poor's DRI, 100,190; Tandem International Inc., 193,361; Thunder Bay Hydro, 60,948; Two Dimensions Inc., 249,528; University of Waterloo, 51,105; Vickers and Benson Advertising, 141,241; Villeneuve Milk Transport Ltd., 60, 176; Viscom Ltd., 307, 921; Watershed Transition Inc., 169, 889; XY Corp. Inc., 122, 070; Xerox Canada Inc., 98,438; Yankee Holidays, 70,785; 865162 Ontario Inc., 67,347; Accounts under \$50,000—8,964,683.

Note: Recoveries from Other Ministries and Activities (\$425,624):

Education and Training, 130,449; Ontario Development Corporation, 287,603; Accounts under \$50,000—7,572.

Grants, Subsidies, etc. (\$103,868,076):

Aerospace Assistance, (\$15,595,161):

de Havilland Holdings Inc., 15,595,161.

Centres of Excellence (\$32,300,000):

Centre for Research in Earth and Space Technology, 1,775,000; Communications and Information Technology Ontario, 2,375,000; Information Technology Research Centre, 4,400,000; Institute for Space and Terrestrial Science, 4,200,000; Manufacturing Research Corporation of Ontario, 3,500,000; Materials and Manufacturing Ontario, 2,875,000; Ontario Centre for Materials Research, 5,300,000; Ontario Laser and Lightwave Research Centre, 2,440,000; Photonics Research Ontario, 1,050,000; Telecommunications Research Institute of Ontario, 3,135,000; Waterloo Centre for Groundwater Research, 1,250,000.

Community Action Program—Capital and Operating (\$1,310,782):

Capital Grants (\$437,044):

Payment for Ministry project: 37,044.

Payments to Other Ministries to Administer their Community Action projects (\$400,000): Citizenship, Culture and Recreation, 400,000.

Operating Grants (\$873,738):

Payments to Other Ministries to Administer their Community Action projects, Northern Development and Mines, 873,738.

International Agreements (\$812,740):

Information Technology Research Centre, 305,993; Manufacturing Research Corporation of Ontario, 222,218; Ontario Centre for Materials Research, 129,461; Accounts under \$120,000—155,068.

Industry Research Program (\$9,913,908):

Allelix Biopharmaceuticals Inc., 1,206,142; COM DEV Ltd., 1,105,827; Formtech Inc., 728,720; General Electric

MINISTRY OF ECONOMIC DEVELOPMENT, TRADE AND TOURISM — Continued

Canada Inc., 1,375,000; I.S.G. Technologies Inc., 163,165; Imax Corporation, 257,527; Research in Motion Ltd., 1,511,614; Rotoflex International Inc., 911,241; Sensor Adaptive Machines Inc., 878,221; Sunnybrook Health Science, 338,306; The Toronto Hospital, 563,882; Zenon Environmental Inc., 823,560; Accounts under \$120,000—50,703.

Grants in Support of Marketing and Trade Development (\$546,644):

Accounts under \$120,000-546,644.

Miscellaneous Grants (\$244,910):

Accounts under \$120,000-244,910.

Ontario Innovation and Productivity Service (\$532,842):

Accounts under \$120,000-532,842.

Ontario Network Infrastructure Program (\$3,591,296):

Health link Clinical Data Network Corp., 1,564,067; LARG*net (London and Regional Global Networks), 199,270; Ontario Teachers' Federation, 673,469; Ottawa-Carlton Research Institute, 817,251; Web Community Resource, 161,601; Accounts under \$120,000—175,638.

Ontario Place Corporation, 7,989,738.

Ortech Corporation, 9,776,000.

St. Clair Parkway Commission, 436,400.

St. Lawrence Parks Commission, 8,275,100.

Sector Partnership Fund (\$3,598,610):

Payments for Ministry projects (\$1,558,930):

Centre for the Study of Commercial Activity, 292,988; Connect Information Technology, 930,962; Knowledge Connection Corporation, 250,000; Accounts under \$120,000—84,980.

Payments to Other Ministries to administer Sector Partnership Fund projects (\$2,039,680):

Environment and Energy, 552,000; Natural Resources, 135,160; Northern Development and Mines, 1,352,520.

Telecommunications Access Partnerships (\$5,334,178):

Fanshawe College, 362,625; Lanark Communications Network, 418,594; Laurentian University, 130,000; Ottawa Heart Institute, 828,952; Sunnybrook Health Science Centre, 385,889; The University of Windsor, 1,441,205; Virtual Library Inc., 1,470,600; Waterloo, Regional Municipality of, 296,313.

Technical Personnel Program (\$1,244,330):

Accounts under \$120,000—1,244,330.

Grant for Tourism Associations (\$1,759,375):

Algoma Kinniwabi Travel Assoc., 165,000; Almaguin-Nipissing Travel Association, 169,500; Cochrane Timiskaming Travel Assoc., 169,500; Metropolitan Toronto Convention and Visitors Assoc., 165,000; Niagara and Midwestern Ontario Travel Assoc., 179,125; North of Superior Travel Assoc. Inc., 169,500; Ontario East Tourism Assoc., 165,000; Ontario's Sunset Country Travel Assoc., 165,000; Rainbow Country Travel Assoc., 169,500; Southwestern Ontario Travel Assoc., 165,000; Accounts under \$120,000—77,250.

University Research Incentive Fund (\$425,961):

Payment to the Ministry Education and Training, 425,961.

MINISTRY OF ECONOMIC DEVELOPMENT, TRADE AND TOURISM — Continued

Ontario Development Corporation (\$180,101): Guarantee Interest Subsidy, 180,101.

Other Transactions (\$12,353,221):

Economic Development Fund-687,700.

Ontario Development Corporation (\$66,332):

Interest Incentive—Agency, Accounts under \$120,000—66,332.

Guarantees Honoured—Strategic Investment Program (\$2,550,497):

Ford Motor Company of Canada Ltd., 1,292,131; SHL Systemhouse Inc., 828,428; Uniroyal Goodrich (Canada) Ltd., 429,938.

Guarantees Honoured—Student Venture Program (\$248,156):

The Royal Bank of Canada, 248,156.

Guarantees Honoured—Tourism Redevelopment Incentive Program (\$933,534):

Payment to Ontario Development Corporation to administer Tourism Redevelopment Incentive Program, Toronto Dominion Bank 176,855; Gowling Strathy and Henderson, 741,233; Accounts under \$120,000—15,446.

Ontario Development Corporation (\$6,185,303):

Guarantees Honoured—New Ventures, 5,117,748; Guarantees Honoured—Youth Ventures, 420,371; Guarantees Honoured Other—Direct, 638,124; Guarantees Honoured Other—Agency, 9,060.

Eastern Ontario Development Corporation (\$1,558,608):

Guarantees Honoured Other—Direct, 634,782; Guarantees Honoured Other—Agency, 923,826.

Northern Ontario Development Corporation (\$123,091):

Guarantees Honoured Other—Direct, 122,491; Guarantees Honoured Other—Agency, 600.

Note: Recoveries from Other Ministries and Activities (\$1,247,974):

Education and Training, 248,156.

Ontario Development Corporation recoveries from Other Ministries and Activities (\$999,818): Economic Development, Trade and Tourism, 933,486; Accounts under \$120,000—66,332.

Loans and Investments (\$74,300,000):*

Bombardier Incorporated, 49,000,000; Palladium Finance Corporation III, 25,300,000.

Statutory (\$13,101,404)

Minister's Salary (\$32,997)


Hon. Al Palladini	October 10, 1997 to March 31, 1998	15,640
Hon. William Saunderson	. April 1, 1997 to October 9, 1997	17.357

MINISTRY OF ECONOMIC DEVELOPMENT, TRADE AND TOURISM — Concluded

Parliamentary Assistants' Salaries (\$22,310)

Ted Arnott April 21, 1997 to March 31, 1998 10,544 Leo Jordan April 21, 1997 to March 31, 1998 10,544 Bill Grimmett April 1, 1997 to April 20, 1997 611 Joe Spina April 1, 1997 to April 20, 1997 611				
Ontario Development Corporation (\$13,046,097)				
Losses on Loans—Agency Losses on Loans—Direct				
Summary of Expenditure				
Voted Salaries and Wages Employees Benefits Travelling Expenses Other Payments Recoveries	33,534,517 8,801,512 1,780,748 250,445,057 (1,673,598)	292,888,236		
Statutory	· · · · · · · · · · · · · · · · · · ·	13,101,404		
Total Expenditure, Ministry of Economic Development, Trade and Touris	m	\$305,989,640		

^{*} To record a \$49.0 million promissory note transferred from Ontario Aerospace Corporation and a \$25.3 million loan receivable transferred from Ontario Development Corporation. These agencies are in the process of either being wound-down or have been wound down.



MINISTRY OF EDUCATION AND TRAINING

Hon. David Johnson, Minister Hon. John Snobelen, Minister

DETAILS OF EXPENDITURE

Voted

Salaries and Wages (\$98,498,397)

Temporary Help Services (\$1,071,918):

Kelly Temporary Services Limited, 75,621; Management Board Secretariat, 169,390; Manpower Services Limited, 91,266; Office Overload, 59,059; Olsen Staffing Services, Incorporated, 70,799; P D Bureau (England), 296,853; People Bank, 60,665; Accounts under \$50,000—248,265.

Payments to Other Ministries, Activities and Agencies (\$435,738):

Community and Social Services, 151,085; Economic Development Trade and Tourism, 66,859; Accounts under \$50,000—217,794.

Employee Benefits (\$26,230,305)

Payments for: Canada Pension Plan, 2,024,749; Dental Plan, 1,245,876; Employer Health Tax, 1,914,951; Employment Insurance, 2,917,708; Group Life Insurance, 208,541; Long Term Income Protection, 1,290,241; Ontario Public Service Employees' Union Pension Plan/Public Service Pension Plan, 5,597,694; Ontario Teachers' Pension Fund, 1,235,116; Supplementary Health and Hospital Plan, 1,496,057; Unfunded Liability - Ontario Public Service Employees' Union Pension Plan/Public Service Pension Plan, 3,522,265.

Other Benefits: Attendance Gratuities, 132,414; Maternity/Parental/Adoption Leave Allowances, 809,235; Severance Pay, 3,349,007; Accounts under \$50,000—49,255.

Workplace Safety and Insurance Board, 437,196.

Travelling Expenses (\$3,584,849)

D.J. Johnson, 1,064; J.C. Snobelen, 7,525; T. Froese, 995; T.H. Young, 469; V. Lacey, 4,691; A.E. Anderson, 14,664; R.J. Arseneault, 50,421; P.C. Bak, 21,244; P.S. Bartu, 11,448; J.E. Beauchemin, 12,949; A. Bertrand, 11,351; W. Black, 14,396; J.M. Blackwell, 14,757; V. Blanchard, 18,169; S.Bouchard, 11,984; J.G. Boulianne, 31,940; B.C. Brydges, 14,291; L.A. Buschmann, 10,837; A.J. Campbell, 10,351; A.M. Caron-Reaume, 11,344; M. Chateauvert, 16,463; J. Cholette, 10,896; M.L. Colven, 10,557; P. Cooper, 12,713; M.R. Darling, 11,931; J.M. Dojack, 16,965; J.T. Douglas, 16,657; R. Emery, 15,394; J.H. Farrell, 18,142; S. Folz, 12,810; R. Frappier, 16,035; M.J. Germain, 13,103; J. Gibson, 13,766; J.M. Green, 12,738; P.G. Healey, 10,596; T. Hesketh, 11,194; S. Hogan, 28,962; G. Hurtubise, 21,076; W.D. Jack, 10,140; L.A. Johnson, 12,115; A. Kathnelson, 11,598; R. Kennedy, 13,227; S. Keogh, 11,162; V.M. Kovacs, 10,135; S. Kulczycki, 20,624; R.P. Lessard, 17,059; C. Lindeman, 38,804; F.R. Long, 10,383; P. Loranger, 12,516; P.A. McCormick, 14,890; P. McDonell, 17,800; N. McDonough, 10,688; S. Meurer, 40,958; C.D. Monaco, 11,576; J. Morris, 10,836; A. Osborne, 10,600; S. Ovellet, 16,126; L.M. Page, 15,995; J. Pauhl, 10,839; B.R. Paul, 10,063; R. Pearce, 17,610; A. Piche, 20,994; C. Pleizier, 13,224; M. Poirier, 47,843; B.J. Provini, 17,956; K.I. Reynolds, 10,609; J.Robertson, 13,287; M. Robineau, 22,147; S. Rocque, 10,766; A.Rothfischer, 10,813; F.N. Roussy, 30,315; A. Seez, 13,606; E. Shelswell, 20,983; S.F. Smith, 13,016; J.A. Smith, 37,255; J. Stone-Sequin, 22,869; B.Swift, 11,064; J.P. Tanguay, 22,493; L. Tregonning, 16,876; E.C. Tully, 25,234; S. Van Nuland, 12,028; M. Van Suchtelen, 12,231; D. Vanderbossche, 22,998; S. Vanduzer, 17,105; N.G. Vinette, 24,528; C. Wales, 11,223; P. Warren-Chaplin, 16,922; P. Wells, 10,767; D.J. Wheeler, 11,863; D. Wilson, 17,046; H. Zisser, 15,209; M. Zoccole, 11,009; Accounts under \$10,000—2,119,938.

MINISTRY OF EDUCATION AND TRAINING — Continued

Other Payments (\$8,967,868,355)

Materials, Supplies, etc. (\$83,020,380):

- ABCO Office Installations, 92,636; AIIM Group of Companies, 293,058; Allan Crawford Associates Ltd., 65,306; American Express Bank of Canada, 86,643; ARC Applied Research Consultants, 230,656; ARD Consulting Services Inc., 66,475; Arqana Technologies Inc., 128,096; AT & T Canada Inc., 231,843;
- B & B Call Centre Management Inc., 64,006; Beaver Foods Ltd., 270,456; Bell Canada, 293,084; Belleville Utilities Commission, 266,797; BGM Imaging Inc., 57,886; Bloorview Macmillan Centre, 154,038; Board of Governors of Exhibition Place, 467,850; Bowden's Media Monitoring Ltd. 70,525; Brant County Board of Education, 90,421; Brantford Hydro, 212,391; Burns International Security Services 65,666;
- Canada Catering Company Ltd., 275,122; Canada Newswire Ltd., 121,228; Canada Post Corporation, 767,357; Canadian National Institute for the Blind, 119,920; Canadian Printing Resources, 154,868; Canadore College of Applied Arts and Technology, 50,250; Canasia Scholastic Consultants Inc., 140,000; Carleton Board of Education, 110,620; Cassels Brock & Blackwell, 201,006; Centennial College of Applied Arts and Technology, 62,139; Centra Gas, 125,682; Central Algoma Board of Education, 98,960; Centre franco-ontarien de ressources pedagogiques, 422,416; Cheneliere/McGraw-Hill, 71,126; Chris Ward & Associates Inc., 295,204; Cinram Ltd., 103,413; Clarion Essex Park Hotel, 73,345; Code Shop Program Consultant Services, 55,342; Cognos Inc., 84,279; Conestoga College of Applied Arts and Technology, 50,000; Conference Board of Canada, 67,995; Conseil de District Catholique du Nouvel-Ontario, 148,888; Conseil Scolaire de District Catholique Centre-Sud, 208,235; Conseil Scolaire de District Catholique du Centre-Est de l'Ontario, 158,810; Conseil Scolaire de District Catholique de l'Est Ontarien, 169,250; Conseil de l'Education de Sudbury, 72,050; Conseil des Ecoles Catholique de la Region d'Ottawa-Carleton, 153,963; Consumers Gas, 56,895; Coopers & Lybrand Consulting, 375,042; Core II Security Inc., 50,466; Corel Computer, 327,272;
- Dale Intermediaries Ltd., 77,084; Data Business Forms, 91,126; DDS Payment Distribution Services, 398,197; Delphi Solutions Inc., 50,033; Delta Chelsea Inn, 51,188; Didier Fiszel Dess Graphiste Inc., 175,831; Dufferin-Peel Roman Catholic Separate School Board, 115,193; Duplicom Business Products Ltd., 68,674; Durham Board of Education, 415,017; Durham Region Roman Catholic Separate School Board, 231,605;
- East York Board of Education, 72,315; Ekos Research Associates Inc., 55,837; Elgin County Board of Education, 80,924; Empire Maintenance Industries, 214,048; Enterprise Canada, 191,115; Ernst & Young Inc., 76,217; Etobicoke Board of Education, 72,482;
- Festival of the Future, 75,000; Filion, Wakely & Thorup, 83,547; Four Points Hotel Sudbury, 130,940;
- Mary Jean Gallagher, 52,255; Gee, Jeffery & Partners Advertising Inc., 57,595; General Electric Capital Canada Inc., 1,707,565; George Brown College of Applied Arts and Technology, 157,868; Gogama Roman Catholic Separate School Board, 88,710; Neil Graham, 77,354; Grand River District School Board, 159,343; Grand & Toy, 98,620; Grant's Mailing Services Inc., 75,838; Greyhound Lines of Canada Ltd., 64,200; Guerin Editeurs Ltee, 110,175;
- Halton Board of Education, 252,599; Hamilton-Wentworth Roman Catholic Separate School Board, 90,482; Hamilton Board of Education, 100,725; Hastings and Prince Edward Board of Education, 72,360; Hastings County Board of Education, 109,743; Hewlett Packard Canada Ltd., 78,035; Huron-Perth County Roman Catholic Separate School Board, 57,585; Hypertec Systems Inc., 100,852;
- IBM Canada Ltd., 2,019,462; Imprimerie Quebecor Inc., 61,174; Imprimeries Transcontinental Inc., 78,265; Infostream Cables & Systems Ltd., 421,875; Interlynx Multimedia Inc., 61,000;
- J & A Building Services Ltd., 107,741; Jane McKinnon Communications, 60,800;

MINISTRY OF EDUCATION AND TRAINING -- Continued

- KPMG Canada, 53,592; Liisa P Kaarid, 57,758; Kawartha Pine Ridge District School Board, 77,867; Kent County Roman Catholic Separate School Board, 177,948; Kirkland Lake/Timiskaming Roman Catholic Separate School Board, 95,721; Kodak Canada Inc., 54,598;
- La Cite Collegiale, 66,698; Jacques Lachapelle, 53,158; Lambton Kent District School Board, 50,040; Maurice G Lamontagne, 62,566; Lancaster Datamark Inc., 66,380; Conseil des Écoles separées Kapuskasing District R.C.S.S. Board, 55,676; Leeds & Grenville Board of Education, 84,834; Remi P. Lessard, 53,826; London Board of Education, 186,111; London District Catholic School Board, 98,266; London Floor Service Ltd., 241,356; London Hydro, 153,689; London & Middlesex County Roman Catholic Separate School Board, 51,693;
- McCaustlin Installation Inc., 96,479; William McInerney, 82,549; McLaren Press Ltd., 117,143; Media Buying Services Ltd., 5,566,546; Media X, 362,372; Peeter Mehisto, 64,501; Metropol Security, 183,684; Metropolitan Separate School Board, 415,773; MFP Technology Services Ltd., 1,225,489; Miller Naylor Associates, 70,768; Milton Hydro-Electric Commission, 372,878; Moore Business Communications Services, 383,203; Moore Business Forms, 118,964; Moore Canada, 729,302; Diane Morgan, 69,740; Betty Moseley-Williams, 57,772; Muskoka Board of Education, 89,153;
- National Computer Systems, 2,527,780; National Security Locksmiths, 88,775; Niagara South Board of Education, 106,473; Nipissing Board of Education, 110,071; Nipissing District Roman Catholic Separate School Board, 160,509; North York Board of Education, 185,167; Novell Canada Ltd., 96,388;
- Ontario College of Teachers, 60,589; Ontario Institute for Studies in Education, 85,667; Ontario Realty Corporation, 13,246,444; Ottawa-Carleton French Language Catholic School Board, 107,440; Ottawa Carleton French Public School Board, 106,893; Ottawa Hydro, 67,463;
- Pearson & Associates Inc., 51,300; Peel Board of Education, 403,414; Pitney Bowes, 134,181; Pollara, 149,000; Postage By Phone, 70,100; Prentice-Hall Canada Inc., 50,999; Prescott and Russell French Language Catholic Separate School Board, 64,274; Prescott & Russell Roman Catholic French Language, 51,244; Prescott & Russell Separate School Board, 397,258; Price Waterhouse, 468,371; Primrose Hotel, 68,692; Printing Corporation Inc., 78,033; Pronto Reproductions, 253,601; Purolator Courier Ltd., 238,302;

Quality Hotel, 51,500;

- R Dunn Consulting, 60,375; Reseau Interaction Network Inc., 76,110; RMRS Systems Ltd., 202,500; Robert J Lee Consulting Inc., 54,221;
- Scarborough Board of Education, 98,477; Serca Hickeson Food Services Inc., 75,926; Simcoe County Board of Education, 230,607; Simcoe County Roman Catholic Separate School Board, 258,926; Softchoice Corporation, 106,519; Southport Data Systems, 172,404; St. Clair College of Applied Arts and Technology, 65,991; St. Joseph Printing Ltd., 51,565; Sudbury District Roman Catholic Separate School Board, 165,720; Summit Food Distributors Inc., 60,600; Swiss Print and Graphics Ltd., 88,116;
- Telecom Computer Products, 51,436; Tenet Computer Group Inc., 971,424; Thames Valley District School Board, 166,708; The Gingko Group Ltd., 701,613; The Scarborough Training Centre International, 55,100; Thomas Crncich & Partners, 661,519; Thompson Dorfman Sweatman, 50,863; Miller Thomson, 250,909; City of Thunder Bay, 80,586; Toronto Board of Education, 199,247; Toronto Colony Hotel, 166,755; Toronto District School Board, 169,672; Toshiba of Canada Ltd., 274,936; Transworld Paper Ltd., 176,187; Tyrell Press Ltd., 411,969;
- Union Gas Ltd., 578,471; Unitel Communications Co., 67,857; University of Ottawa, 124,189; University of Toronto, 418,365;

Visual Systems Development Corporation, 101,757; V&A Properties Ltd., 99,353;

MINISTRY OF EDUCATION AND TRAINING - Continued

Wackenhut of Canada Ltd., 107,792; Waterloo County Board of Education, 154,853; Waterloo County Roman Catholic Separate School Board, 88,875; Webcom Ltd., 61,265; Wentworth County Board of Education, 51,940; Windsor Board of Education, 96,737;

Xerox Canada Ltd., 406,460;

York Region Board of Education, 80,715; York Region District School Board, 104,646; York Region Roman Catholic Separate School Board, 144,937; York University, 279,676;

Ministries: Economic Development Trade & Tourism, 76,615; Management Board Secretariat, 5,353,120; Ministry of Attorney General, 1,859,072; Ministry of Community and Social Services, 192,586; Ministry of Transportation, 67,051; Accounts under \$50,000—17,691,476.

Grants, Subsidies, etc. (\$8,884,847,975):

General Legislative Grants (\$5,412,138,603):

Boards of Education (\$1,934,416,706):

Atikokan, 3,171,137; Bloorview Macmillian, 231,300; Brant County, 35,929,232; Bruce County, 26,047,053; Carleton, 98,877,145; Central Algoma, 8,901,428; Chapleau, 2,455,185; City of London, 74,398,506; Cochrane-Iroquois Falls Black River Matheson, 7,788,347; Dryden, 12,326,045; Dufferin County, 20,477,736; Durham, 125,246,144; East Parry Sound, 13,112,699; Elgin County, 32,411,051; Espanola, 5,599,455; Essex County, 38,717,232; Essex County Children's Rehabilitation, 758,842; Fort Frances-Rainy River Board, 10,231,008; Frontenac County, 35,002.695; Geraldton, 4,385,956; Grey County, 31,420,579; Haldimand, 15,284,095; Haliburton County, 1,481,504; Halton, 25,617,237; Hamilton, 66,853,241; Hastings and Prince Edward, 19,153,400; Hastings County, 41,260,818; Hearst, 1,386,494; Hornepayne, 1,529,138; Huron County, 24,492,215; Kapuskasing, 3,177,820; Kenora, 7,428,218; Kent County, 33,216,238; Kirkland Lake, 6,051,298; Lake Superior, 8,185,683; Lakehead, 32,581,721; Lambton County, 33,747,713; Lanark County, 24,867,467; Leeds & Grenville, 27,773,514; Lennox/Addington County, 19,349,963; Lincoln County, 42,383,523; Manitoulin, 3,715,040; Michipicoten, 3,529,359; Middlesex County, 28,275,835; Muskoka, 3,899,884; Niagara Peninsula Crippled Children, 1,303,631; Niagara South, 44,070,226; Nipigon-Red Rock, 3,044,210; Nipissing, 29,009,296; Norfolk, 24,121,438; North Shore, 14,664,916; Northumberland Clarington, 57,385,619; Ontario Crippled Children's Centre, 1,703,455; Ottawa-Carleton French Language Public, 25,510,401; Ottawa Children's Treatment Centre, 817,323; Oxford County, 28,480,706; Peel, 55,362,142; Perth County, 22,397,389; Peterborough County, 24,820,439; Prescott & Russell County, 18,913,641; Prince Edward County, 9,311,188; Red Lake, 4,885,844; Renfrew County, 32,084,800; Sault Ste. Marie, 28,253,413; Simcoe County, 83,062,068; Simcoe Hall Children's School, 326,540; Stormont Dundas & Glengarry County, 34,054,368; Sudbury, 49,433,424; Timiskaming, 10,787,497; Timmins, 16,155,378; Victoria County, 23,267,239; Waterloo County, 100,393,542; Waterloo North Children's, 792,276; Wellington County, 42,840,257; Wentworth County, 32,173,357; West Parry Sound, 2,886,520; Windsor, 37,903,295; York Region, 11,470,675.

District School Area (D.S.A.) Boards (\$1,016,490,140):

Airy & Sabine, 185,560; Algoma, 18,116,562; Asquith-Garvey, 475,067; Avon Maitland, 18,373,700; Bluewater, 23,534,322; Caramat, 682,440; Collins, 333,594; Connell & Ponsford, 1,085,740; Conseil Scolaire, 3,557,799; District School Board No. 59, 9,957,382; Durham, 51,715,807; Foleyet, 605,017; Gogama, 324,472; Grand Erie, 28,620,600; Greater Essex County, 31,489,700; Halton, 26,550,153; Hamilton-Wentworth, 43,867,300; Keewatin-Patricia, 8,112,736; Lakehead, 12,978,213; Lambton/Kent, 25,947,300; Limestone, 22,677,700; Missarenda, 262,720; Moose Factory Island, 1,981,254; Moosonee, 2,938,063; Murchison & Lyell, 229,600; Nakina, 755,113; Near North, 16,544,200; Niagara, 37,289,300; North East, 13,974,982; Northeastern Catholic,44,821,200; Northern, 1.242,690; Ottawa-Carleton, 60,532,300; Peel, 59,625,500; Rainbow, 18,658,211; Rainy River, 4,236,834; Renfrew County, 11,156,100; Simcoe County, 58,477,437; Slate Falls, 222,031; Sud-Ouest Catholic, 4,503,145; Superior-Greenstone, 4,546,357; Thames Valley, 69,514,900; Toronto, 132,584,600; Upper Grand, 26,939,900; Upper Canada, 36,153,600; Upsala, 577,337; Waterloo, 43,191,100; York Region, 36,014,800; Accounts under \$120,000—325,702.

MINISTRY OF EDUCATION AND TRAINING - Continued

James Bay Lowlands Secondary School, 4,269,506.

Penetanguishene Protestant Separate School Board, 1,292,739.

Separate School-Roman Catholic Separate School Boards (\$2,455,669,512):

Algonquin and Lakeshore Catholic, 13,810,602; Atikokan, 1,816,685; Aurores Boreales, 806,373; Brant, 18,565,239; Brant/Haldimand Norfolk, 3,418,882; Brant/Haldimand Norfolk Catholic, 6,658,500; Bruce-Grey Catholic, 5,474,453; Bruce-Grey County, 16,539,579; Cardiff-Bicroft, 179,082; Carleton, 83,963,914; Centre-Sud, 12,627,023; Chapleau, 1,816,787; Cochrane-Iroquois Falls Black River Matherson, 8,981,764; Conseil des Ecoles Separees Catholique de Langue Française de Prescott-Russell, 6,695,828; Conseil Scolairede District Catholique Franco-Nord, 5,274,824; De L'Est Ontarien, 19,703,800; Dryden District, 2,492,706; Dubreuilville, 1,160,250; Dufferin-Peel, 192,061,970; Dufferin Peel Catholic, 69,087,153; Durham Catholic, 25,243,091; Durham Region, 76,679,541; Eastern Ontario Catholic, 16,136,381; Elgin County, 8,504,194; Essex County, 51;582,195; Est de l'Ontario, 17,522,813; Foleyet, 691,376; Fort Frances-Rainy River, 2,572,519; Frontenac-Lennox & Addington County, 25,162,499; Geraldton District, 2,050,329; Gogama, 693,752; Grand Riviere, 13,990,100; Haldimand-Norfolk, 12,643,042; Halton, 49,957,954; Hamilton-Wentworth, 75,153,288; Hamilton-Wentworth Catholic, 25,756,200; Hastings-Prince Edward County, 19,329,191; Hearst District, 7,182,518; Hornepayne, 915,396; Huron-Perth County, 16,573,351; Huron-Superior Catholic, 2,882,300; Huron Perth Catholic, 5,381,900; Ignace, 641,824; Kapuskasing, 12,349,639; Kenora Catholic, 1,391,800; Kenora District, 4,757,728; Kent County, 28,628,059; Kirkland Lake/Timiskaming, 16,832,171; Lakehead District, 29,361,066; Lambton County, 26,235,974; Lanark Leeds/Grenville, 23,837,657; Lincoln County, 32,154,713; London Catholic, 23,054,790; London & Middlesex County, 50,604,302; Metropolitan Toronto, 176,249,745; Michipicoten, 1,818,660; Moosonee, 1,807,526; Niagara Catholic, 24,075,700; Nipissing-Parry Sound Catholic, 5,448,640; Nipissing District, 34,825,373; North Of Superior District, 3,993,090; North Shore District, 8,533,360; Northeastern Catholic, 5,368,400; Northwest Catholic, 1,514,672; Northwestern Catholic, 5,695,900; Nouvel-Ontario, 12,533,800; Ottawa, 21,342,137; Ottawa-Carleton Catholic, 38,754,490; Ottawa Carleton French Language Catholic, 37,817,947; Oxford County, 11,055,059; Parry Sound, 760,800; Peterborough Victoria Northumberland and Clarington Catholic, 13,862,100; Peterborough Victoria Northumberland Newcastle, 42,287,440; Prescott & Russell County, 5,850,812; Prescott & Russell Roman Catholic French Language, 38,332,738; Red Lake Combined, 1,310,314; Renfrew County, 31,364,453; Sault Ste. Marie, 23,171,515; Simcoe County, 57,271,194; Simcoe Muskoka Catholic, 16,861,000; Stormont Dundas & Glengarry, 45,846,995; St. Clair Catholic, 15,358,500; Sud-Ouest, 7,737,678; Sudbury Catholic, 11,292,900; Sudbury District, 67,462,962; Superior North, 449,917; Superior North Catholic, 819,900; Thunder Bay Catholic, 9,207,800; Timmins District, 20,505,051; Toronto Catholic, 82,263,000; Waterloo Catholic, 22,183,943; Waterloo County, 71,190,138; Welland County, 47,041,447; Wellington Catholic, 7,074,100; Wellington County, 21,756,786; Windsor, 37,878,238; Windsor-Essex Catholic, 26,131,000; York, 18,838,312; York Catholic, 44,721,213; York Region, 98,390,300; Accounts under \$120,000-23,400.

Education Programs-Other (\$48,782,012):

Public and Secondary Schools-Boards of Education/Other (\$42,904,802):

Association of College of Applied Arts and Technology Association, 280,000; Algoma, 152,168; Canada Publishing Corporation, 487,080; Canbook Distribution Services, 270,000; Central Algoma, 176,560; Centre Franco-Ontarien de Ressources Pedagongiques, 640,315; Centre of Leadership In Education, 238,000; Claris Canada Incorporated, 378,000; Cochrane-Iroquois Falls Black River Matheson, 223,727; Conseil Scolairede District Catholic des Grandes Riviere, 1,455,161; Conseil Scolairede District du Nord-Est de L'Ontario, 1,260,644; Conseil Scolairede District du Cetre Sud-Ouest, 511,107; Conseil des ecoles separees du District de la RiveNord, 336,275; Conseil Scolairede District #59, 1,556,564; Conseil Scolairede District Catholique Centre-Sud, 1,050,957; Conseil Scolairede District Catholique del Est Ontarien, 1,985,172; Conseil Scolairede District Catholique des Aurores Boreales, 1,008,024; Conseil Scolairede District Catholique du Centre-Est de L'Ontario, 786,768; Conseil Scolairede District Catholique du Nouvel-Ontario, 785,120; Conseil Scolairede District des Ecoles Catholique du Sud-Ouest, 1,197,495; Contact North, 500,000; Core Curriculum Technologies, 1,242,000; Courseware Solutions Inc, 183,600; Dufferin Peel Catholic School Board, 157,400;

MINISTRY OF EDUCATION AND TRAINING — Continued

Durham, 295,750; East Parry, 127,942; Eastern Ontario Catholic School Board, 268,144; Education Network of Ontario, 380,000; Essex County, 173,274; Etobicoke, 328,849; Hamilton-Wentworth, 458,965; Hastings and Prince Edward, 250,807; Hastings County, 519,932; Hugh MacMillan Centre, 326,900; Huron County, 321,908; Ingenuity Works Inc., 135,000; Lakehead District, 178,830; Lambton County, 330,484; Leeds & Grenville, 349,655; Limestone District School Board, 443,400; London District Catholic School Board, 241,566; Metropolitan Toronto, 1,092,000; Michipicoten, 297,497; Ministry of Community & Social Services, 800,000; Ministry of Transportation, 249,236; Nakina, 173,853; Nectar Foundation, 230,000; Ontario Curriculum, 150,000; Ontario Institute for Studies in Education, 649,665; Ontario Teachers' Federation, 1,200,000; Ottawa-Carleton District, 402,045; Ottawa Carleton French Language Public, 150,613; Peel District, 201,363; Prescott and Russell French Language, 137,077; Quebecor Dil Multimedia Inc, 188,000; Receiver General of Canada, 250,000; Sault Ste. Marie, 705,715; Simcoe County, 173,589; Stormont Dundas & Glengarry County, 203,496; Sudbury, 444,380; Thames Valley District, 408,038; Toronto District, 279,150; TV Ontario, 239,400; University of Toronto, 424,630; Upper Canada District School Board, 896,145; Waterloo Region District, 323,150; Windsor-Essex Catholic District School Board, 210,842; Windsor, 718,466; Workplace Safety and Insurance Board, 340,160; York Catholic District School Board, 134,866; Accounts under \$120,000-9,237,883.

Payments from Other Ministries, Activities and Agencies (\$2,440,668):

Management Board of Cabinet, 192,380; Office Responsible for Women's Issues, 2,248,288.

Separate Schools-Roman Catholic Separate School Boards (\$8,317,878):

Bruce-Grey County, 187,552; Cochrane-Iroquois Falls Black River Matheson, 123,887; Essex County, 417,955; Geraldton District, 159,666; Halton, 174,137; Hamilton-Wentworth,279,142; Huron-Perth County, 489,900; Ignace, 133,074; Kent County, 235,961; London & Middlesex County, 196,441; Metropolitan Toronto, 126,354; Niagara Catholic District, 163,067; Nipissing-Parry Sound, 131,114; Nipissing District, 1,465,612; North of Superior District, 336,036; Ottawa-Carleton, 202,952; Ottawa Carleton French Language Catholic, 611,158; Prescott & Russell Roman Catholic French Language, 224,846; Renfrew County, 377,018; Simcoe County, 299,246; Sudbury District, 474,466; Timmins District, 446,312; Welland County, 401,394; Wellington County, 421,235; York Region, 239,353.

Named Grants (\$1,774,200):

Canadian Education Association, 137,200; Centre franco-ontarien de ressources pedagogiques, 915,600; Council of Ministers of Education Canada, 567,000; Accounts under \$120,000—154,400.

Official Languages Program (\$2,702,839):

College Universitaire de Hearst, 125,000; Society for Educational Visits and Exchanges in Canada, 303,163; TV Ontario, 2,130,430; Accounts under \$120,000—144,246.

Ontario Educational Leadership Centre, 200,000.

Ontario Young Travellers' Program (\$305,441): Accounts under \$120,000—305,441.

Miscellaneous Grants, 162,891.

Grants in Lieu of Municipal Taxation, (\$63,825): Accounts under \$120,000—63,825.

Capital Elementary/Secondary Education (\$202,707,400):

Public and Secondary School Boards of Education/Other (\$105,931,322):

Atikokan, 1,175,351; Bluewater District School Board, 2,017,536; Brant County, 414,258; Bruce County, 1,447,741; Carleton, 942,002; Central Algoma, 570,844; Cochrane-Iroquois Falls Black River Matheson, 129,440; Dryden, 1,069,880; Dufferin County, 1,382,809; Durham, 2,431,672; Durham District School Board,

MINISTRY OF EDUCATION AND TRAINING - Continued

1,098,887; East Parry Sound, 133,123; Elgin County, 347,083; Essex County, 1,557,258; Fort Frances-Rainy River, 2,107,924; Frontenac County, 506,958; Greater Essex County District, 2,513,816; Grey County, 1,777,233; Haldimand, 384,088; Halton, 1,008,938; Hamilton, 1,807,272; Hamilton-Wentworth District School Board, 3,647,582; Hastings County, 520,905; Huron County, 125,876; Kawartha Pine Ridge District School Board, 1,295,633; Keewatin-Patricia District, 2,441,100; Kenora, 518,265; Kent County, 1,466,568; Kirkland Lake, 222, 108; Lake Superior, 940, 930; Lakehead, 868, 311; Lambton County, 465, 413; Lambton Kent District School Board, 789,437; Lanark County, 2,525,407; Leeds & Grenville, 350,640; Lennox/Addington County, 226,911; Lincoln County, 622,283; London, 1,120,340; Metropolitan Toronto, 2,622,533; Middlesex County, 688,517; Muskoka, 154,783; Niagara District School Board, 1,934,749; Niagara South, 868,273; Nipissing, 316,003; Norfolk, 287,913; North Shore, 174,043; North York District School Board, 364,194; Northumberland Clarington, 1,595,173; Ottawa Carleton French Language Public, 4,797,304; Oxford County, 543,183; Peel, 6,496,104; Peel District School Board, 1,453,007; Perth County, 318,841; Peterborough County, 421,456; Peterborough Victoria Northumberland and Clarington, 6,066,741; Prince Edward County, 136,819; Rainy River District, 2,824,578; Renfrew County, 2,303,145; Renfrew County District School Board, 1,060,826; Sault Ste. Marie, 375,265; Simcoe County, 2,660,335; Simcoe County District, 1,794,655; Stormont Dundas & Glengarry County, 388,380; Sudbury, 608,236; Superior-Greenstone District School Board, 1,378,801; Thames Valley District School Board, 1,069,384; Timiskaming, 143,251; Timmins, 149,899; Upper Canada District School Board, 1,673,604; Upper Grand District School Board, 1,049,623; Victoria County, 319,533; Waterloo County, 2,526,013; Waterloo Region District, 746,361; Wellington County, 539,799; Wentworth County, 414,481; Windsor, 564,409; York Region, 2,983,602; York Region District School Board, 418,407; Accounts under \$120,000—7,727,277.

Separate Schools-Roman Catholic Separate School Board/Other (\$96,776,078):

Algonquin and Lakeshore Catholic District School Board, 3,105,038; Brant County, 825,594; Brant Haldimand Norfolk Catholic District School Board, 940,969; Bruce-Grey County, 1,371,951; Carleton, 1,683,732; Catholic District School Board of Eastern Ontario, 723,808; Conseil Scolairede District Catholique des Grandes Riviere, 1,019,155; Conseil Scolairede District Catholique du Centre-Est de l'Ontario, 1,287,172; Dufferin-Peel, 12,697,943; Dufferin-Peel Catholic District School Board, 5,929,297; Durham Catholic District, 679,734; Durham Region, 1,484,128; Elgin County, 644,964; Essex County, 4,285,658; Frontenac-Lennox & Addington County, 781,106; Haldimand-Norfolk, 629,324; Halton, 1,384,169; Hamilton-Wentworth, 1,740,263; Hastings-Prince Edward County, 162,581; Huron-Perth County, 301,416; Kapuskasing District, 983,668; Kenora District, 375,476; Kent County, 202,085; Kirkland Lake/Timiskaming, 164,688; Lakehead District, 451,447; Lambton County, 206,744; Lanark Leeds/Grenville, 727,843; Lincoln County, 238,938; London District Catholic School Board, 718,457; London & Middlesex County, 533,614; Metropolitan Separate, 1,902,198; Niagara Catholic District School Board, 820,073; Nipissing District, 310,454; Northeastern Catholic District, 354,452; Ottawa, 236,987; Ottawa-Carleton District Catholic School Board, 4,256,902; Ottawa Carleton French Language Catholic, 164,010; Oxford County, 588,139; Peterborough Victoria Northumberland and Clarington Catholic District School Board, 9,436,429; Prescott-Russell Roman Catholic French Language, 475,253; Renfrew County, 211,134; Sault Ste. Marie, 1,836,386; Simcoe County, 2,243,900; Simcoe Muskoka Catholic District School Board, 836,461; Stormont Dundas & Glengarry, 345,017; Sudbury District, 531,707; Thunder Bay Catholic District, 1,061,325; Timmins District, 1,630,410; Toronto Catholic District School Board, 2,869,873; Waterloo County, 6,008,471; Waterloo District Catholic School Board, 2,486,802; Welland County, 383,940; Wellington County, 1,499,113; Windsor, 440,364; Windsor-Essex Catholic District School Board, 1,883,277; York Catholic District School Board, 2,425,676; York Region, 5,256,363.

Canada/Ontario Infrastructure Works (\$8,937,267):

Dufferin-Peel Roman Catholic Separate School Board, 1,414,538; Halton Board of Education, 142,198; Hamilton Board of Education, 1,745,193; Kawartha Pine Ridge District School Board, 1,411,369; Lakehead District Roman Catholic Separate School Board, 193,774; London Board of Education, 931,255; Metropolitan Separate School Board, 597,723; Niagara South Board of Education, 201,936; Ottawa-Carleton District School Board, 248,750; Toronto Catholic District School Board, 659,030; Wellington Catholic District School Board, 351,303; York Region Roman Catholic Separate School Board, 539,779; Accounts under \$120,000—500,419.

MINISTRY OF EDUCATION AND TRAINING - Continued

Miscellaneous Grants, (\$20,100): Accounts under \$120,000—20,100.

University Research Incentive Fund (\$425,961):

University of Toronto, 167,525; University of Waterloo, 223,264; Accounts under \$120,000—35,172.

Note: Recoveries from Other Ministries (\$425,961): Economic Development & Trade, 425,961.

·

Grants to Colleges of Applied Arts and Technology and Other Organizations for Operating Costs (\$686,597,687):

Algonquin, 48,531,606; Association of Colleges of Applied Arts and Technology Ontario, 7,000,000; Cambrian, 22,236,442; Canadore, 17,798,951; Centennial, 38,882,170; College Boreal, 12,899,127; College de Grands Lacs, 4,119,111; Conestoga, 21,289,851; Confederation, 21,468,181; Contact North, 2,982,987; Durham, 16,975,347; Fanshawe, 39,522,335; George Brown, 44,493,782; Georgian, 25,489,969; Humber, 51,525,533; La Cite Collegiale, 17,456,853; Lambton, 11,187,005; Loyalist, 14,814,179; Mohawk, 40,019,163; Niagara, 21,030,966; Northern, 12,289,078; Sault, 16,926,727; Seneca, 57,476,639; Sheridan, 44,999,890; Sir Sandford Fleming, 25,956,941; St. Clair, 25,666,761; St. Lawrence, 23,205,298; Workplace Safety and Insurance Board, 123,068; Accounts under \$120,000—229,727.

Grants to Universities and Other Organizations for Operating Costs (\$1,548,836,434):

Algoma, 3,193,980; Brock, 34,044,847; Canadian Institute for Universities, 1,250,000; Carleton, 76,523,574; Contact North, 266,375; Council of Ontario Universities, 392,700; Dominicain, 136,659; The Fields Institute for Research in Mathematical Sciences, 1,000,000; Guelph, 87,898,006; Hearst, 1,520,206; Lakehead, 27,027,048; Laurentian, 37,758,407; McMaster, 97,518,695; Nipissing, 7,871,148; Ontario College of Art, 7,595,828; Ottawa, 134,507,280; Queen's, 106,917,995; Royal Trust Corp of Canada, 4,735,236; Ryerson Polytechnic, 69,184,628; Toronto, 343,765,520; Trent, 19,667,246; Waterloo, 107,928,021; Western Ontario, 138,124,603; Wilfrid Laurier, 29,953,254; Windsor, 56,649,227; York, 152,908,660; Accounts under \$120,000—497,291.

Grants to Compensate for Municipal Taxation (\$26,880,132):

Grants to Colleges of Applied Arts and Technology (\$9,890,907):

Algonquin, 741,450; Cambrian, 294,525; Canadore, 221,550; Centennial, 687,825; Conestoga, 303,825; Confederation, 231,900; Durham, 313,575; Fanshawe, 605,850; George Brown, 594,000; Georgian, 378,825; Humber, 828,750; La Cite Collegiale, 263,400; Lambton, 194,850; Loyalist, 221,550; Mohawk, 569,400; Niagara, 345,225; Sault, 202,575; Seneca, 793,950; Sheridan, 713,400; Sir Sandford Fleming, 385,069; St. Clair, 437,100; St. Lawrence, 352,800; Accounts under \$120,000—209,513.

Grants to Universities (\$16,989,225):

Brock, 557,250; Carleton, 1,030,725; Guelph, 904,950; Lakehead, 417,900; Laurentian, 351,225; McMaster, 1,034,400; Ontario College of Art, 121,500; Ottawa, 1,242,150; Queen's, 992,625; Ryerson Polytechnic, 808,050; Trent, 303,900; University of Toronto, 2,877,975; Waterloo, 1,252,875; Western Ontario, 1,609,200; Wilfrid Laurier, 429,525; Windsor, 768,225; York, 2,132,325; Accounts under \$120,000—154,425.

Student Support (\$635,208,834):

Student Support Program, 524,051,334; Ontario/Quebec Exchange Fellowship, 86,000; Second Language Program, 1,071,500; Ontario Student Opportunity Trust Fund, 110,000,000.

Capital Grants to Postsecondary Education (\$83,779,798):

Capital Grants to Colleges of Applied Arts and Technology (\$52,089,248):

Algonquin, 505,600; Cambrian, 3,614,000; Canadore, 207,400; Centennial, 382,500; College Boreal, 16,235,400;
Conestoga, 279,700; Confederation, 244,800; Durham, 228,000; Fanshawe, 425,200; George Brown, 522,400;
Georgian, 668,249; Humber, 532,031; La Cite Collegiale, 182,800; Lambton, 173,000; Loyalist, 200,200;
Mohawk, 452,700; Niagara, 12,491,700; Northern, 162,000; Sault, 514,168; Seneca, 12,675,900; Sheridan, 420,100; Sir Sandford Fleming, 282,500; St. Clair, 308,800; St. Lawrence, 303,300; Accounts under

MINISTRY OF EDUCATION AND TRAINING — Continued

\$120,000-76,800.

Capital Grants to Universities (\$31,690,550):

Algoma, 234,000; Brock, 367,500; Carleton, 838,800; Guelph, 1,035,300; Lakehead, 1,734,100; Laurentian, 310,700; McMaster, 3,506,000; Ottawa, 1,166,900; Queen's, 9,964,000; Ryerson Polytechnic, 676,800; Toronto, 2,796,600; Trent, 1,815,100; Waterloo, 3,135,150; Western Ontario, 1,440,400; Wilfrid Laurier, 355,200; Windsor, 648,500; York, 1,408,700; Accounts under 120,000—256,800.

Canada/Ontario Infrastructure Works(\$3,963,629):

Grants to Colleges of Applied Arts and Technology for Capital Projects (\$1,378,523):

George Brown, 211,579; Georgian, 722,976; Northern, 146,640; Accounts under \$120,000-297,328.

Grants to Universities for Capital Projects (\$2,585,106):

Carleton, 838,100; Ottawa, 143,994; Queen's, 1,112,226; Toronto, 233,870; Trent, 125,935; Accounts under \$120,000—130,981.

Canada/Ontario Infrastructure Works 2 (\$3,426,800):

Grants to Colleges of Applied Arts and Technology for Capital Projects (\$1,858,938)

Centennial, 624,174; Georgian, 451,008; Sault, 350,480; Sir Sandford Fleming, 369,484; Accounts under \$120,000—63,792.

Grants to Universities for Capital Projects (\$1,567,862):

Brock, 590,610; Nipissing, 125,720; Ryerson Polytechnic, 693,930; Western Ontario, 157,602.

Training Subsidies (\$80,590):

Accounts under \$120,000-80,590.

Summer Jobs Services (\$25,375,653):

Algonquin College of Applied Arts and Technology, 765,072; Cambrian College of Applied Arts and Technology, 216,720; Centre de Service A L'Emploi de Prescott-Russell, 236,880; Centre for Advancement Work and Living Youth Employment, 221,760; College Boreal, 372,960; College de Grands Lacs, 126,000; Conestoga College of Applied Arts and Technology, 136,080; Confederation College of Applied Arts and Technology, 181,440; Costi-Iias Immigrant Services, 493,920; Durham College of Applied Arts and Technology, 423,360; Economic Development Trade & Tourism, 248,156; Elgin/St. Thomas Y.E.C.C., 241,920; Employment Planning & Counselling, 205,632; Employment & Resource Services, 146,160; Employment/Education Resource Centre Cornwall & District, 307,440; Fanshawe College of Applied Arts and Technology, 131,040; George Brown College of Applied Arts and Technology, 367,920; Georgian College of Applied Arts and Technology, 630,000; Humber College of Applied Arts and Technology, 186,480; John Howard Society for Niagara, 735,840; John Howard Society of Durham Region, 231,840; John Howard Society of Ottawa, 302,400; John Howard Society of Peel, 378,000; John Howard Society of Waterloo, 312,480; Kingston Employment & Youth Services, 297,360; La Cite Collegiale, 544,320; Lambton College of Applied Arts and Technology, 272,160; Loyalist College of Applied Arts and Technology, 574,560; Lutherwood Child & Family Foundation, 433,440; Mohawk College of Applied Arts and Technology, 569,520; Niagara College of Applied Arts and Technology, 680,400; Nipissing District Youth Employment Services, 483,840; Northern College of Applied Arts and Technology, 171,360; Northern Development & Mines, 3,253,897; Operation Springboard Inc., 421,344; Owen Sound Family "Y", 282,240; Second Chance Employment Counselling, 317,520; Seneca College of Applied Arts and Technology, 302,400; Sheridan College of Applied Arts and Technology, 478,800; Sir Sandford Fleming College of Applied Arts and Technology, 473,760; Southwest Centre for Community Program, 221,760; St. Clair College of Applied Arts and Technology, 609,840; St. Lawrence College of Applied Arts and Technology, 252,000; St. Stephen's Community House, 357,840; Sudbury Family YMCA, 141,120; Thunder Bay Youth Employment Services Inc., 176,400; Tropicana Community Services Organization, 403,200; Woodgreen Community Centre, 418,320; YMCA of Greater Toronto, 2,178,288; YMCA of Hamilton / Burlington, 352,800; YMCA of Sault Ste. Marie, 312,480; Youth Employment Assistance Headquarters, 136,080; Youth Employment Centre, 430,416; Youth Employment

MINISTRY OF EDUCATION AND TRAINING -- Continued

Service, 352,800; Youth Opportunities Unlimited, 529,200; Youth Services Bureau of Ottawa, 282,240; Accounts under \$120,000—1,064,448.

Workplace Preparation (\$160,223,254):

A La Page Inc., 125,022; Accessible Community Counselling and Employment Services for New Canadians, 444,874; Algonquin College of Applied Arts and Technology, 6,026,263; Alpha Ontario, 1,252,138; Cambrian College of Applied Arts and Technology, 3,644,296; Canadian Hearing Society, 297,774; Canadian National Institute for the Blind, 157,826; Canadore College of Applied Arts and Technology, 903,861; Carleton Roman Catholic Separate School Board, 259,000; Centennial College of Applied Arts and Technology, 975,315; Centre Alpha "J'Aime Apprendre Inc.", 138,838; Centre D'Alphabetisation de Huronie, 154,554; Centre D'Alphabetisation de Prescott, 507,750; Centre de Consultation Pour L'Enbauche des Jeunes, 177,925; Centre de Service A L'Emploi de Prescott-Russell, 752,994; Centre for Advancement In Work/Living Youth Employment Counselling, 501,472; College Boreal, 4,173,981; College de Grands Lacs, 1,317,237; Community Opportunities Development Association, 442,000; Community Outreach Program of Elgin, 192,000; Conestoga College of Applied Arts and Technology, 3,977,550; Confederation College of Applied Arts and Technology, 3,521,390; Conseil D'Alphabetisation Toronto Inc., 198,875; Core Literacy Waterloo Region Inc., 176,490; Costi-Iias Immigrant Services, 3,355,792; District of Parry Sound Youth Employment Services, 320,250; Durham Board of Education, 272,338; Durham College of Applied Arts and Technology, 3,653,538; Durham Deaf Services, 124,577; Durham Region Unemployed Help Centre, 308,000; John Howard Society of Durham Region, 693,023; Elgin/St. Thomas Youth Employment Community Counselling, 185,035; Employment Planning & Counselling, 428,273; Employment & Resource Services, 496,834; Employment/Education Resource Centre of Cornwall & District, 1,642,026; Fanshawe College of Applied Arts and Technology, 3,345,686; Frontenac County Board of Education, 295,200; Frontenac-Lennox & Addington County Roman Catholic Separate School Board, 150,412; Frontier College, 264,985; George Brown College of Applied Arts and Technology, 6,969,391; Georgian College of Applied Arts and Technology, 3,716,888; Gold-Go/Goal Ontario Literacy for Deaf, 240,200; Grand River Employment & Training Inc., 363,000; Greater Toronto YMCA, 6,359,715; Hamilton Board of Education, 244,489; Hamilton Public Library, 137,017; Hamilton / Burlington YMCA, 796,880; Hamilton-Wentworth Roman Catholic Separate School Board, 397,872; Humber College of Applied Arts and Technology, 3,008,496; Industry Canada, 500,000; Iroquois Falls Adult Learning Centre, 125,200; Kettle and Stony Point Council, 367,766; Kingston Employment & Youth Services, 520,408; Kingston Literacy, 245,250; La Cite Collegiale, 2,402,433; La Magie des Lettres Inc., 702,180; Lake of the Woods Employment, 280,010; Lakehead Board of Education, 435,355; Lambton College of Applied Arts and Technology, 961,893; Lanark County Board of Education, 177,400; Leeds & Grenville Board of Education, 252,160; Lincoln County Board of Education, 159,500; Lincoln County Roman Catholic Separate School Board, 162,000; Literacy Link Eastern Ontario, 173,449; Literacy Network of Durham Region, 141,453; London Board of Education, 282,176; London Unemployment Help Centre, 409,000; Lovesick Lake Nation Women's Association, 264,007; Loyalist College of Applied Arts and Technology, 2,306,113; Lutherwood Child & Family Foundation, 449,790; Metro Labour Education Centre, 1,166,503; Metropolitan Separate School Board, 194,714; Metropolitan Toronto Movement for Literacy, 1,568,277; John Howard Society of Metropolitian Toronto, 234,000; Ministry of Community & Social Services, 1,875,000; Mississauga First Nation, 143,603; Mohawk College of Applied Arts and Technology, 3,387,051; Niagara College of Applied Arts and Technology, 2,040,282; Niagara Falls Occupation Help Centre, 307,000; Niagara South Board of Education, 242,000; John Howard Society of Niagara, 1,564,013; Nipissing Board of Education, 169,925; Nipissing District Youth Employment Services, 1,669,540; North Channel Literacy Council, 161,492; North Shore Board of Education, 149,250; Northern College of Applied Arts and Technology, 3,264,378; Northern Community Development Services, 400,957; Ontario Federation of Labour, 990,000; Ontario Literacy Coalition, 289,055; Ontario Native Literacy Coalition, 221,000; Operation Springboard Inc., 2,249,039; John Howard Society of Ottawa, 664,219; Youth Services Bureau of Ottawa, 818,437; Ottawa-Carleton Learning Foundation, 171,850; Owen Sound Family "Y", 1,482,196; Owen Sound & North Grey Union, 174,789; Oxford County Board of Education, 232,714; Parachute Community Employment Centre, 195,000; Peel Adult Learning Network, 785,193; Peel Board of Education, 142,298; Peel Literacy Guild Inc., 466,950; John Howard Society of Peel, 272,666; People Words & Change, 187,625; Prescott & Russell County Board, 134,871; Prince Edward Learning Centre, 256,000; Quinte Literacy Group, 157,866; Red Lake Memorial Hospital, 275,000; Renfrew County Board of Education, 402,667; Renfrew County Career Information Centre, 188,000; Renfrew County Community Upgrading Program, 127,100; Sault College of Applied

MINISTRY OF EDUCATION AND TRAINING - Continued

Arts and Technology, 1,670,962; Sault Community Information Centre, 170,000; Sault Ste. Marie Board of Education, 280,215; Sault Ste. Marie YMCA, 1,014,490; Second Chance Employment Counselling, 406,000; Seneca College of Applied Arts and Technology, 2,121,620; Sheridan College of Applied Arts and Technology, 3,141,698; Simcoe County Board of Education, 281,387; Simcoe County Training Board, 153,079; Sir Sandford Fleming College of Applied Arts and Technology, 3,278,812; South Essex Community Council, 439,732; Southwest Centre for Community Program, 908,610; Southwestern Ontario Adult, 165,048; St. Christopher House, 366,643; St.Clair College of Applied Arts and Technology, 3,440,116; St.Lawrence College of Applied Arts and Technology, 2,241,986; St. Leonard's Society of Brant, 400,027; St. Stephen's Community House, 715,703; Statistics Canada, 275,000; Stevenson Memorial Hospital, 421,667; Stormond Dundas & Glengarry Public School Board, 366,000; St. Catharines Unemployed Help, 361,000; Sudbury District Roman Catholic Separate School Board, 483,763; Sudbury Family YMCA, 1,454,386; Sudbury Vocational Resource Centre, 458,353; Thunder Bay Literacy Group, 120,286; Thunder Bay Youth Employment Services Inc., 784,537; Tillsonburg & District Multi-Services Centre, 311,312; Toronto Adult Literacy for Action Centre, 127,575; Trent Valley Literacy Association, 150,750; Tri-County Literacy Council, 121,500; Tropicana Community Services Organization, 2,000,933; Unemployment Help Centre of Windsor, 576,291; Victoria County Career Services Inc., 245,000; Waterloo County Board of Education, 245,795; Waterloo County Roman Catholic Separate School Board, 220,095; John Howard Society of Waterloo, 309,289; Welland County Roman Catholic Separate School Board, 120,000; Wellington County Board of Education, 325,000; Wellington County Literacy Council, 125,000; Wentworth County Board of Education, 154,000; West Parry Sound Association for Adult Learning, 131,750; Woodgreen Community Centre, 735,749; Worker Education Centre of Hamilton, 159,020; Workplace Safety and Insurance Board, 271,675; The Working Centre, 180,000; York Region Board of Education, 127,839; Youth Employment Assistance Headquarters, 487,221; Youth Employment Centre, 1,770,123; Youth Employment Service, 923,009; Youth Habilitation Quinte Inc., 631,175; Youth Opportunities Unlimited, 517,996; Accounts under \$120,000—14,504,632.

Workplace Support (\$32,254,625):

Algonquin College of Applied Arts and Technology, 958,971; Alliance of Manufacturing and Exporters Canada, 853,600; Cambrian College of Applied Arts and Technology, 510,510; Canadore College of Applied Arts and Technology, 373,379; Centennial College of Applied Arts and Technology, 1,788,830; College Boreal, 201,187; College de Grands Lacs, 146,371; Conestoga College of Applied Arts and Technology, 1,747,698; Confederation College of Applied Arts and Technology, 470,630; Durham College of Applied Arts and Technology, 2,242,144; Fanshawe College of Applied Arts and Technology, 1,857,583; George Brown College of Applied Arts and Technology, 1,765,784; Georgian College of Applied Arts and Technology, 177,401; Humber College of Applied Arts and Technology, 881,672; La Cite Collegiale, 1,226,801; Lambton College of Applied Arts and Technology, 301,357; Loyalist College of Applied Arts and Technology, 330,731; Matsu Training Trust Fund, 150,000; Mohawk College of Applied Arts and Technology, 2,663,374; Niagara College of Applied Arts and Technology, 964,810; Northern College of Applied Arts and Technology, 310,360; Ontario Aerospace Council, 125,000; Ontario Council of Painters, 170,292; Ontario Textiles Training Trust Fund, 125,430; Ontario Tourism Education Corporation Training Trust Fund, 125,000; The Ontario Trucking Industry, 125,000; Operating Engineers Training Institute of Ontario, 402,999; Sault College of Applied Arts and Technology, 308,782; Seneca College of Applied Arts and Technology, 806,519; Sheridan College of Applied Arts and Technology, 1,466,933; Sir Sandford Fleming College of Applied Arts and Technology, 723,733; Skills Canada-Ontario, 134,058; St. Clair College of Applied Arts and Technology, 3,496,649; St. Lawrence College of Applied Arts and Technology, 671,785; Accounts under \$120,000-3,649,252.

MINISTRY OF EDUCATION AND TRAINING — Concluded

Statutory (\$1,133,558,824)

Minister's Salary (\$32,997)

	Minister's Salary (\$32,997)		
	October 10, 1997 to March 31, 1 April 1, 1997 to October 9, 199		
	Parliamentary Assistants' Salaries (\$22,310)	
Bruce Smith	April 21, 1997 to March 31, 1991 April 21, 1997 to March 31, 1991 April 1, 1997 to April 20, 1999	98	
	Summary of Expenditure		
Voted			
Salaries and Wages		98,498,397	
• •		26,230,305	
• •		3,584,849	
•		8,967,868,355	
Recoveries	· · · · · · · · · · · · · · · · · · ·	(1,780,723)	
			9,094,401,183
Statutory		<u> </u>	1,133,558,824

Total Expenditure, Ministry of Education and Training

MINISTRY OF ENVIRONMENT AND ENERGY

Hon. Norman W. Sterling, Minister Hon. Jim Wilson, Minister (Energy, Science and Technology)

DETAILS OF EXPENDITURE

Voted

Salaries and Wages (\$89,485,921)

Temporary Help Services (\$509,461):

Kelly Temporary Services Ltd., 56,403; Office Overload, 129,934; Tosi Placement Services Inc., 123,376; Accounts under \$50,000—199,748.

Payments to Other Ministries, Activities and Agencies (\$60,655): Corpay, 50,000; Accounts under \$50,000—10,655.

Employee Benefits (\$24,214,941)

Payments for: Canada Pension Plan, 1,637,357; Dental Plan, 1,066,013; Employer Health Tax, 1,729,107; Employment Insurance, 2,390,715; Group Life Insurance, 188,620; Long Term Income Protection, 1,290,495; Ontario Public Service Employees' Union Pension Plan/Public Service Pension Plan, 10,520,032; Supplementary Health and Hospital Plan, 1,256,748.

Other Benefits: Attendance Gratuities, 86,660; Maternity/Parental/Adoption Leave Allowances, 668,766; Severance Pay, 3,161,836; Accounts under \$50,000—31,036.

Workplace Safety and Insurance Board, 128,344.

Payments to Other Ministries, Activities and Agencies (\$59,212): Corpay, 50,000; Accounts under \$50,000—9,212.

Travelling Expenses (\$2,036,170)

Hon. Norman W. Sterling, 25,510; Hon. Jim Wilson, 13,102; Dr. Doug Galt, 12,481; Helen Johns, 6,634; Linda Stevens, 3,391; J.E. Fleming, 9,051; J.G. Bagshaw, 15,214; B. Bower, 10,647; R.M. Campeau, 12,336; W.A. Creighton, 14,388; J.A. Deem, 11,489; M. Fesnak, 19,372; K.M. Hansen, 10,008; M.J. Heringer, 12,328; G. Krantzberg, 11,271; C.J. LaFrance, 12,605; T.E. Little, 10,205; C. Lo, 10,065; D. Makela, 12,145; J.D. McConaghy 32,041; W.D. Murray, 13,498; R.I. Raeburn-Gibson, 23,285; S. Remmen, 17,577; A.P. Rockingham, 10,435; R.P. Roy, 12,993; A.E. Verbaas, 24,644; B.R. Ward, 11,857; H.M. Wong, 11,421; Accounts under \$10,000—1,646,177.

Other Payments (\$154,158,665)

Materials, Supplies, etc. (\$57,799,114):

ATS Scientific, 61,251; Abitibi-Consolidated Inc., in trust re: the remediation and containment project, Thunder Bay Harbour, 1,000,000; Alain Brouard, 61,703;

Battaglia Contracting, 52,481; Bell Canada, 639,681; Bluewater Marine Services, 62,718; Brian MacIntyre, 479,119;

C D Nova-Tech Inc., 2,314,694; CH2M Gore and Storrie Ltd., 456,470; Cameron McKenna, 98,000; Canada's Climate Change Volunteer Challenge, 124,166; Canadian Council of Ministers of the Environment, 341,892; Cantox Inc., 50,000; Chartwell Inc., 85,018; Client Server Systems, 81,000; Compugen Systems Ltd., 572,038; Coopers and Lybrand Consulting, 74,467; Crain-Drummond Inc., 64,513;

MINISTRY OF ENVIRONMENT AND ENERGY — Continued

- Dale Intermediaries Ltd., 163,782; Datafile Wright Line, 50,367; Duo Communications of Canada, 90,321; Dyad Systems Inc., 62,184;
- Eca Inc., 1,139,400; Ellis Teichman Communications Ltd., 294,432; Emerald Property Services Inc., 189,336; Enterprise Canada, 164,797; Environmental Sensors Inc., 82,079; Exhibit Choice Canada Inc., 63,165;
- Faxon Canada, 88,533; Fraser & Beatty, 60,069;
- GE Capital Fleet Services, 647,496; GE Capital Technology Services, 64,479; GSI International Consulting Group, 189,427; Geo-Logic Inc., 377,971; Golder Associates Ltd., 239,912; Grand and Toy Limited, 218,933;
- Hamilton-Wentworth, Regional Municipality of, 232,190; Hewlett-Packard Canada Ltd., 651,654; Hypertec Systems Inc., 1,111,735;
- Ikon Document Services, 67,749; Infomart Dialog Ltd., 64,589; Infostream Cables and Systems Ltd., 521,412;
- J & H Marsh and McLennan Limited, 363,725;
- Knowledge Alliance, 82,664;
- Laidlaw Environmental Service (Guelph) Inc., 1,676,551; Lederman and Associates Ltd., 133,347; Linda C. McCaffrey, Q.C., 53,757; Lura Group, 55,611;
- Mandexin Technology Corp., 106,550; Marie Lawrentiw and Associates, 116,170; McCaustlin Installations Inc., 713,147; Mediascan Canada Inc., 105,478; Metropol Security, 176,183; Metropolitan Toronto and Region Conservation Authority, 159,573; Ministries: Attorney General, 3,643,666; Community and Social Services, 82.115; Management Board Secretariat, 2,840,646; Transportation, 651,210; Mitel Corporation, 77,561; Mobility Canada, 218,947; Mohawk College, 75,000;
- Neodyne Consulting Ltd., 99,240; Norstan Canada Inc., 223,995; Novell Canada Ltd., 103,790; Now Weather Consulting Inc., 65,240; Nowparc, 500,000;
- O and Y Properties Inc., 81,843; OE Direct Inc., 91,500; Omni Logic Systems Group, 656,487; Ontario Clean Water Agency, 1,032,419; Ontario Hydro, 61,447; Ontario Realty Corporation, 13,823,709; Oracle Corporation Canada Inc., 172,200; Osler, Hoskin & Harcourt, in trust for Sundor Canada Inc., 800,000;
- Paragon Engineering Limited, 100,470; Pitney Bowes, 76,691; Postage By Phone, 94,351; Praxair Products Inc., 120,566; Purolator Courier, 117,196;
- Quinte Conservation, 65,000;
- RDP Fulfillment Corporation, 125,639; R. Swanson Associates Inc., 85,045; Ral Engineering Ltd., 129,732; Receiver General for Canada, 297,000; Recycling Council of Ontario, 82,322; Ridgetown College University, 72,600; Rotek Environmental Monitoring Instruments, 60,569;
- Silicon Graphics Ltd., 81,727; Simcoe, County of, 205,293; Soft Probe Computing Services, 74,871; Stevens Burgess Architects, Ltd., 71,462; Stream International Canada Ltd., 70,160; Sylogix Consulting, 149,140;
- Tab/Datafile, 79,068; Tenet Computer Group Inc., 220,370; The Delphi Group, 66,622; The Proctor and Redfern Group, 55,795; Toshiba of Canada Limited, 91,525;
- Uniroyal Chemical Ltd., 255,917; Unis Lumin Inc., 73,804; University of Windsor, 60,500;

MINISTRY OF ENVIRONMENT AND ENERGY - Continued

VWR Canlab, 92,816; Varian Canada Inc., 217,936; Victor Pierobon Consultants Ltd., 90,278; Visual Systems Development Group, 212,375;

Wackenhut of Canada Ltd., 112,687; Water Technology International Corp., 133,015; Waterfront Regeneration Trust, 129,065; West Lincoln, Township of, 1,587,808;

Xerox Canada, 398,467;

Accounts under \$50,000-9,559,767.

Payments to Other Ministries (\$11,928): Accounts under \$50,000—11,928.

Payments from Other Ministries and Activities (\$229,457): Labour, 229,388; Accounts under \$50,000—69.

Grants, Subsidies, etc. (\$96,359,551):

Capital (\$87,618,930):

Cities (\$1,955,664):

Barrie, 421,345; Kingston, 330,757; Quinte West, 484,939; Scarborough, 145,675; Stratford, 220,863; Windsor, 352,085.

Corporations (\$30,794,557):

Nation Rubber Company Inc., 562,226; Ontario Clean Water Agency, 30,232,331.

Counties (\$3,279,866):

Prince Edward, 3,279,866.

District Municipalities (\$3,797,363):

Muskoka, 3,797,363.

Local Services Boards (\$481,423):

Foleyet, 289,584; Thorne, 191,839.

Municipalities (\$2,470,067):

Chatham-Kent, 1,022,097; Metro Toronto, 313,125; The Nation, 756,679; Tweed, 378,166.

Public Utilities Commissions (\$4,889,534):

Belleville, 783,965; Cochrane, 534,325; Collingwood, 3,571,244.

Regional Municipalities (\$8,638,300):

Durham, 2,211,931; Hamilton-Wentworth, 645,689; Niagara, 1,314,674; Ottawa-Carleton, 830,296; Peel, 1,233,814; Sudbury, 1,001,811; Waterloo, 648,126; York, 751,959.

Towns (\$11,549,043):

Alexandria, 942,487; Arnprior, 1,021,885; Bradford West Gwillimbury, 1,114,596; Cache Bay, 137,999; Forest, 208,002; Fort Frances, 522,166; Kemptville, 171,176; Meaford, 141,406; Mississippi Mills, 564,587; New Tecumseth, 4,285,278; North Perth, 173,270; Orangeville, 147,346; Port Elgin, 277,074; Wasaga Beach, 1,525,095; Whitchurch-Stouffville, 316,676.

Townships (\$13,591,379):

Aldborough, 363,704; Bicroft, 1,344,913; Black River-Matheson, 282,965; Carnarvon, 1,182,051; Champlain, 800,667; Clearview, 524,523; Dysart et al, 501,721; Golden, 151,200; Gosfield South, 1,614,435; Hagar,

MINISTRY OF ENVIRONMENT AND ENERGY — Continued

721,273; Haldimand, 387,058; Harwich, 569,676; Huron, 248,351; Loyalist, 359,831; MacDonald et al 1,423,523; Middlesex Centre, 741,142; North Stormont, 383,444; Plympton, 156,461; Russell, 455,050; St. Joseph, 215,064; South Dumfries, 213,660; South Stormont, 501,338; Springwater, 207,133; Tehkummah, 242,196.

Villages (\$3,079,295):

Bobcaygeon, 560,370; Cardinal, 497,026; Clifford, 449,542; Erin, 125,496; Havelock, 366,809; L'Orignal, 224,141; Petawawa, 135,028; Westport, 443,928; Winchester, 276,955.

Accounts under \$120,000-3,092,439.

Operating (\$8,740,621):

Conservation Authorities (\$131,299):

Rideau Valley, 131,299.

Corporations (\$1,109,000):

Ceramics Kingston Ceramiq Inc., 153,000; Chessen Group Inc., 190,000; General Motors of Canada Ltd., 214,000; Ontario Centre for Environmental Technologies, 552,000.

Health Units (\$3,279,673):

Bruce Grey Owen Sound, 311,646; Eastern Ontario, 158,821; Haliburton et al, 342,142; Hastings and Prince Edward Counties, 132,267; Kingston et al, 255,182; Leeds, Grenville, Lanark, 151,160; Metro Windsor Essex, 152,877; Peterborough County and City, 342,109; Porcupine, 227,676; Renfrew County, 229,249; Simcoe County District, 270,136; Sudbury and District, 170,326; Thunder Bay, 236,500; Timiskaming, 130,982; Wellington-Dufferin-Guelph, 168,600.

Regional Municipalities (\$1,086,854):

Durham, 489,823; Hamilton-Wentworth, 238,315; Peel, 141,804; York, 216,912;

Accounts under \$120,000—3,133,795.

Note: Recoveries from Other Ministries and Activities (\$552,000):

Economic Development and Trade, 552,000.

Total Other Payments	. 154,158,665

Statutory (\$70,947)

Minister's Salary (\$48,637)

Hon. Norman W. Sterling April 1, 1997 to March 31, 1998	32,997
Hon. Jim Wilson October 10, 1997 to March 31, 1998	15,640

Parliamentary Assistants' Salaries (\$22,310)

Dr. Doug Galt	11,155
Helen Johns April 21, 1997 to March 31, 1998	10,544
Gary Guzzo	611

MINISTRY OF ENVIRONMENT AND ENERGY — Concluded

Summary of Expenditure

Summary of Expenditure		
Voted		
Salaries and Wages	89,485,921	
Employee Benefits	24,214,941	
Travelling Expenses	2,036,170	
Other Payments	154,158,665	
Recoveries	(552,000)	
		269,343,697
Statutory		70,947
Total Expenditure, Ministry of Environment and Energy		\$269,414,644



MINISTRY OF FINANCE

Hon. Ernie Eves, Minister Hon. Rob Sampson, Minister

DETAILS OF EXPENDITURE

Voted

Salaries and Wages (\$243,600,747)

Temporary Help Services (\$1,995,987):

Kelly Temporary Services Inc., 88,718; Manpower Temporary Services, 631,209; Olsten Services Ltd., 373,561; The People Bank, 159,205; Personnel Opportunities Ltd., 309,704; Pinstripe Personnel Inc., 107,593; Accounts under \$50,000—325,997.

Payments to Other Ministries, Activities and Agencies (\$493,764):

Education and Training, 51,797; Labour, 93,564; Management Board Secretariat, 51,328; Office of the Assembly, 72,988; Accounts under \$50,000—224,087.

Payments from Other Ministries, Activities and Agencies (\$1,146,459):

Attorney General, 162,672; Labour, 151,712; Management Board Secretariat, 373,918; Ontario Financing Authority, 145,007; Accounts under \$50,000—313,150.

Note: Recoveries from Other Ministries and Activities, (\$5,592,218):

Motor Vehicle Accident Claims Fund, 909,829; Ontario Securities Commission, 4,682,389.

Employee Benefits (\$58,165,910)

Payments for: Canada Pension Plan, 4,732,382; Dental Plan, 2,886,241; Employer Health Tax. 4,637,760; Employment Insurance, 7,193,437; Group Life Insurance, 455,326; Long Term Income Protection, 3,424,590; Ontario Public Service Employees' Union Pension Plan/Public Service Pension Plan, 14,614,817; Supplementary Health and Hospital Plan, 3,488,956; Unfunded Liability - Ontario Public Service Employees' Union Pension Plan/Public Service Pension Plan, 9,415,981.

Other Benefits: Attendance Gratuities, 369,958; Maternity/Parental/Adoption Leave Allowances, 1,516,307; Severance Pay, 4,813,745; 2% Payment in Lieu of Benefits, 394,394; Accounts under \$50,000—41,299.

Workplace Safety and Insurance Board, 213,595.

Payments to Other Ministries, Activities and Agencies (\$2,917,696): Accounts under \$50,000—2,917,696.

Payments from Other Ministries, Activities and Agencies (\$2,950,574): Accounts under \$50,000—2,950,574.

Note: Recoveries from Other Ministries and Activities (\$1,381,130):

Motor Vehicle Accident Claims Fund, 261,763; Ontario Securities Commission, 1,119,367.

Travelling Expenses (\$5,059,487)

Hon. E. Eves, 19,164; Hon. R. Sampson, 2,228; I. Bassett, 4,933; J. Baird, 2,333; B. Grimmett, 731; M. Gourley, 30,618; D. Palozzi, 13,027; F. Akindolire, 11,311; E. Anderson, 15,808; W. Arblaster, 10,816; S. Armstrong, 18,778; J. Barretto, 15,039; D. Bender, 12,755; G. Berardi, 10,183; K. Bertrand, 21,288; C.A. Bott, 14,394; P. Busby, 14,165; G. Cameron, 15,053; J. Cao, 10,896; J. Carchrae, 39,675; M. Carscallen, 14,892; H. Chan, 17,558; G. Comfort, 10,775; W. Covert,

MINISTRY OF FINANCE - Continued

30,095; M. Crowe, 11,913; N. De Mendonca, 11,476; A. DeQuanne, 11,304; S. Dorey, 17,540; P. Ellison, 11,090; L. Evans, 11,979; J. Geller, 20,024; B. Guerin, 14,454; K. Huisman, 10,679; C. Isenburg, 11,729; G. Jones, 13,509; K. Jones, 11,685; A. Kuteyi, 11,383; C. Lalonde, 16,887; J. Lalonde, 10,717; N. Lauzon, 10,123; M. Lawson, 11,033; J. Lipinski, 16,677; F. Longe, 10,053; S. MacLean, 12,650; A. MacDonald, 13,002; G. MacIsaac, 12,982; T. MacLaren, 19,072; P. Masse, 10,321; J. McClenaghan, 15,856; B. McParland, 15,420; J. Mirabelli, 14,890; D. Morgan, 11,564; M. O'Dowd, 12,064; A. Ogle, 14,124; D. Pagett, 11,243; R. Pavalow, 12,184; R. Persaud, 14,328; A. Sankar, 14,067; K. Schmid, 12,375; D. Stokes, 11,106; L. Stubbs, 13,409; G. Tharmarajah, 12,109; G. Vetro, 13,584; T. Wang, 15,157; I. Watters, 15,301; P. West, 11,582; Accounts under \$10,000—4,150,327.

Other Payments (\$212,020,161)

Materials, Supplies, etc. (\$124,937,060):

AT&T Canada, 70,931; Alicam Associates Inc., 137,002; Andaman Construction Ltd., 76,622; Andrew A Silman CMA 115.895; Angus Reid Group, 60,900; Anixter Canada Inc., 186,744; AON Reed Stenhouse Inc., 134,424; Arthu Anderson & Co., 208,328; Ascom Canada Ltd., 220,672; Asset Computer Personnel Ltd., 688,081; Attachmate Corp. 99,033; Autodesk Canada Inc., 238,361; Automated Imaging Systems Inc., 318,840; Axmith McIntyre Wicht Ltd. 183,461; B Gardner Consulting Inc., 56,258; BASF Canada Inc., 319,557; BDO Dunwoody Chartered Accountant 115,321; BRC Business Enterprises Ltd., 125,960; Baker & McKenzie, 77,800; Banctec (Canada) Inc., 984,069; Be Canada, 1,472,478; Benson, Percival, Brown, 70,073; Blake, Cassels & Graydon, 894, 197; Blaney, McMurtry, Stapell: Friedman, 132,468; Borden & Elliot, 640,627; CCH Canadian Ltd., 188,342; CCL Label, 58,021; CDI Corporat Education Service, 204,130; CIBC Wood Gundy Securities Inc., 150,000; The Caldwell Partners, 69,545; Cambri Consulting, 52,908; Canada Post Corporation, 7,087,307; Canadian Red Book, 110,111; Candle Corp., 208,500 Carswell, 102,864; Central Ontario Appraisals, 128,484; Century 21, 191,038; Client Server Factory, 102,960; The Climans Group Inc., 125.697; Cole Valuation Partners Ltd., 72,663; Compu-Redi/Tenex, 172,110; Compugen System Ltd., 206,014; Computer Associates Canada Ltd., 424,432; Computer Partners International, 579.176; Compuwar Corp., 55,296; Conference Board of Canada, 163,547; Conway, Davis, Gryski, 1,485,557; Coopers & Lybrand, 359,22 Crain-Drummond, 56.092; Custom Systems, 107,462; Dale Intermediaries Ltd., 69,844; Dashca Services Inc., 64.92 Dashtech Inc., 114,447; Datalist, 96,096; David T Purcell, 52,891; Davis, Webb & Schulze, 614,587; Dell Compute Corp., 108,746; Deloitte & Touche Consulting Group, 146,489; Donaldson, Donaldson, Greenaway, 71,874; DR Systems International, 167,123; Duo Communications, 69,128; Dye & Durham Co. Inc., 126,737; ESRI Canada Ltd 114,605; Emex Systems Inc., 111,232; Enterprise Canada, 63,697; Ernst & Young, 218,599; Evans Investigation Security, 135,571; Fasken, Campbell, Godfrey, 294,030; Faxon Canada Ltd., 175,032; Filbitron Marketing Com 186,529; Francis Tan Consultant Co., 113,522; Fulfillment Solutions Co., 54,811; GD Consultants, 155,337; GE Capit Fleet Services, 1,704,068, GEAC Canada Ltd., 195.484; GPC Canada Inc., 1,089,232; GSI International Consulting Group; 351,868; Goodman Communications Inc., 79,654; Grand & Toy, 807,096; Greentree Software Inc., 84,06 Gretchen Timmins, 66,499; Harriet F Reisman, 112,500; Harts Upholstered Products Co. Ltd., 393,566; Heenan Blaik 228,924; Herbert A Watts Ltd., 69,076; Hewitt, Hewitt, Nesbitt, Reid, 50,059; Hugh Cleland Associates Ltd., 89,19 Hutchinson Smiley Ltd., 687,894; IBM Canada Ltd., 3,637,989; IHS Publishing Solutions Ltd., 76,972; Ikon Offic Solutions, 70,068; Infoasset Inc., 99,995; Infomart Dialog, 53,932; Information Technology Resource, 64,890; Inno Envelope, 107,817; Institute for Work & Health, 157,260; Integra I T Partners Inc., 90,948; Interleaf Canada Inc. 122,913; Interware Systems Inc., 807,836; Itecc Computer Consulting, 64,741; J C Consultants Ltd., 102,894; Jackly Industries, 126,787; KPMG Investigation & Security, 285,264; Karl Lee & Assoc. Inc., 65,604; Keith G McRobert 68,811; Kodak Canada Inc., 204,629; Lander-Spiers Insurance Adjusters, 63,985; Lang Michener, 357,856; Las Cartridge Services Inc., 92,661; The Law Society of Upper Canada, 65,475; Lawson, McGrenere, Wesley, Rose, 53,98 Limex Systems Inc., 105,161; Lincoln North & Co. Ltd., 110,000; Lindquist, Avey, McDonald, Basker, 57,494; Linds Morden Claim Services Ltd., 823,270; Lintex Computer Group Inc., 357,405; Lockwood & Assoc., 68,385; Logic POS Systems Inc., 66,300; Lori Frendo-Cumbo, 89,325; M J Heydon & Assoc. Ltd., 76,033; Mailing Innovations Ltd. 262.440; Manifest Communications Inc., 75,650; Marilyn Hood, 92,309; Marka Computer Consultants, 635,934; Mar & Mclennan Ltd., 168,902; McCaustlin Installation Inc., 354,105; Media Buying Services Ltd., 1,342,724; M Telecom Installations Inc., 121,130; Metro Envelope Ltd., 86,357; Micard Information Services, 70,775; Micro Foo Ltd., 65,285; Micromedia Ltd., 104,736; Miller Thomson, 271,801; Mingay & Vereshchak, 59,116; Ministries: Offi of the Assembly, 50,639; Attorney General, 4,714,428; Cabinet Office, 323,996; Community & Social Service 254,775; Consumer & Commercial Relations, 154,957; Management Board Secretariat, 5,991,460; Solicitor Gene

MINISTRY OF FINANCE — Continued

& Correctional Services, 185,353; Transportation, 289,936; Mobility Canada, 78,832; Modular Telephone Interface Ltd., 834,201; Moore Business Forms & Systems, 101,322; Mothersill Printing Inc., 146,696; Natco Leasing, 494,182; Net Effects I T Consultants, 168,419; Newcourt Financial, 845,548; NGN Consulting Group, 59,745; Novell Canada Ltd., 527,357; Ontario Provincial Police, 57,685; Ontario Realty Corp., 24,441,697; Oracle Corp. Canada Inc., 341,902; Osler, Hoskin & Harcourt, 320,672; Pak Lee Consulting Inc., 174,116; Philip D A Symmonds, 100,000; Phoenix Information Systems Ltd., 253,753; PHT Canada Inc., 110,416; Pitney Bowes of Canada, 191,886; Postage by Phone, 185,000; Postal Promotions Ltd., 2,929,954; Price Waterhouse, 498,605; The Printing Corp. Inc., 86,125; Print Three, 51,695; Procom Professional Computer, 335,897; Proterm Toronto Inc., 86,056; Purolator Courier Ltd., 273,320; R F H & Assoc., 173,574; Randmar Software Consulting, 73,320; RBC Dominion Securities, 160,000; Receiver General for Canada, 130,261; Richard Che So & Co., 116,352; Ricoh Canada Inc., 116,271; Robert J Gloudemans, 148,141; Rogers Cantel Inc., 110,186; Rothschild Canada Ltd., 175,000; Royal Bank of Canada, 539,840; S Rayner & Assoc. Ltd., 94,500; Sages Inc., 86,900; Satellite Communications Inc., 145,033; Scan-Optics (Canada) Ltd., 54,935; Scotiamcleod Inc., 110,000; Sentinel Underwriting Review Ltd., 2,194,222; SG Systems, 98,084; SHL Systemhouse, 13,922,447; Softchoice Corp., 83,401; Softcore Systems 1122453 Ontario Inc., 128,575; Source Services Corp., 268,290; Startac Consulting Group, 447,550; Sterling Commerce Inc., 77,508; Sterling Software, 51,888; Stikeman Elliot, 84,176; Storage-Plus Systems Ltd., 53,237; Storagetek Canada Inc., 1,258,578; Stream International Canada Ltd., 67,326; Supergravity Inc., 62,337; Systematix, 232,087; Tab/Datafile, 78,955; Telecompute Integrated Systems, 52,315; Tenet Computer Group Inc., 256,475; TLW Enterprise Inc., 132,953; Today's Business Products Ltd., 149,131; Toronto Real Estate Board, 150,000; Toshiba of Canada Ltd., 61,187; Transportation Association of Canada, 123,509; Transworld Paper, 220,991; TSI International Software, 82,056; Ultramar Canada Inc., 126,481; Unique Envelope, 193,243; Unis Lumin Inc., 1,176,096; Unisource Canada Inc., 63,914; United System Solutions Inc., 177,055; University of Waterloo, 220,632; Vanguard International Ltd., 67,127; Visual Systems Development Corp., 63,826; Ward Assoc., 436,134; Watts, Griffis & McOuat, 117,533; Webcom Ltd., 266,202; William M Mercer Ltd., 151,831; Wiltel Communications (Canada) Inc., 67,248; Winnet Consulting Inc., 329,301; Wiswin Ltd., 63,391; Workgroup Designs, 91,590; Workplace Safety & Insurance Board, 65,606; World Wide Electric Inc., 152,400; WSC Systems Consulting Inc., 111,160; Xerox Canada Ltd., 766,322; YWL Co. Ltd., 94,335; 1147474 Ontario Inc., 116,712; 1154242 Ontario Inc., 110,434; 1208179 Ontario Inc., 68,411; 1220331 Ontario Inc., 129,220; 4 Office Automation Ltd., 74,023; Accounts under \$50,000-9,672,056.

Note: Recoveries from Other Ministries and Activities (\$7,304,986):

Motor Vehicle Accident Claims Fund, 2,868,072; Ontario Securities Commission, 3,839,179; Accounts under \$50,000—597,735.

Grants, Subsidies, etc. (\$87,083,101):

Guaranteed Annual Income System, 82,295,449.

Institute of Municipal Assessors, (\$17,500):

Accounts under \$120,000—17,500.

Regional Economic Development Grants, (\$4,770,152):

City of Brantford, 4,662,152; Accounts under \$120,000—108,000.

Statutory (\$8,222,263,148)

Minister's Salary (\$32,997)

Minister Without Portfolio Salary (\$14,977)

MINISTRY OF FINANCE — Continued

Parliamentary Assistant's Salary (\$20,752)

John BairdNovember 10, 1997 to MarchTerrence YoungNovember 10, 1997 to MarchBill GrimmettApril 21, 1997 to NovemberIsabel BassettApril 1, 1997 to October 9	31, 1998	4,340 6,204
Other Payments (\$30,404	1,037)	
MPP'S Pension Plan		30,404,037
Interest and Other Expenses on Provincial	Debt (\$8,184,155,652)	
Interest on Ontario Securities Public Issues	·······	5,098,235,744
Non Public Issues Ontario Teachers' Pension Plan Canada Pension Plan Investment Fund Public Service Pension Plan Public Service Employees' Union Pension Plan Ontario Housing Corporation Ontario Municipal Employees' Retirement Fund Canada Mortgage and Housing Corporation Colleges of Applied Arts and Technology Pension Plan Other Interest on The Province of Ontario Savings Office Deposits	1,610,379,568 1,227,084,751 436,390,155 205,659,167 102,149,233 65,326,543 23,271,976 8,455,642 1,084,202	3,679,801,237 92,772,804
Other Interest, Exchange, Discount and Commission: Debt Issue Expenses Interest on Special Purpose and Trust Funds General Administration Expenses including bank charges Premiums on Debt Issues	68,162,602 34,943,274 22,119,887 (502,316,251)	(377,090,488)
Less: Interest and Other Investment Income Interest on Temporary Investments	162,031,220 147,532,425	8,493,719,297 309,563,645

8,184,155,652

\$8,726,831,119

MINISTRY OF FINANCE — Concluded

Travelling Expenses (\$86,118)	
Hon. E. Eves, 3,021; M. Gourley, 4,687; T. Salerno, 29,813; Accounts under \$10,000—48,597	86,118
	8,184,241,770
Other Expenses (\$7,548,615)	
Stadium Corporation of Ontario Limited, the Financial Administration Act	7,548,615
Total Operating for Treasury Program	8,191,790,385
Summary of Expenditure	
Voted	
Salaries and Wages 243,600,747	
Employee Benefits	
Travelling Expenses	
Other Payments	
Recoveries	
	504,567,971
Statutory	8,222,263,148

Total Expenditure, Ministry of Finance



OFFICE OF FRANCOPHONE AFFAIRS

Hon. Noble Villeneuve

DETAILS OF EXPENDITURE

Voted

Salaries and Wages (\$892,775)

Temporary Help Services (\$2,757): Accounts under \$50,000—2,757.

Payments to Other Ministries, Activities and Agencies (\$3,659): Accounts under \$50,000—3,659.

Payments from Other Ministries, Activities and Agencies (\$78,958): Accounts under \$50,000—78,958.

Employee Benefits (\$205,240)

Payments for: Ontario Public Service Employees' Union Pension Plan/Public Service Pension Plan, 67,110; Accounts under \$50,000—139,313.

Other Benefits: Accounts under \$50,000—11,576.

Payments to Other Ministries, Activities and Agencies (\$778): Accounts under \$50,000—778.

Payments from Other Ministries, Activities and Agencies (\$13,537): Accounts under \$50,000—13,537.

Travelling Expenses (\$20,488)

Accounts under \$10,000-20,488.

Other Payments (\$1,086,208)

Materials, Supplies, etc. (\$587,827):
Accounts under \$50,000—408,988.

Payments to Other Ministries. Activities and Agencies (\$178,839):

Management Board Secretariat, 54,853; Ontario Realty Corporation, 110,899; Accounts under \$50,000—13,087.

Grants, Subsidies, etc. (498,381):

Other (\$922,005):

Action ontarienne contre la violence faite aux femmes, 229,276; Accounts under \$120,000—692,729.

Payments from Other Ministries, Activities and Agencies (\$423,624): Ontario Women's Directorate, 423,624.

OFFICE OF FRANCOPHONE AFFAIRS - Concluded

Statutory (\$NIL)

Minister's Salary (\$NIL)

Summary of Expenditure		
Voted		
Salaries and Wages	892,775	
Employee Benefits	205,240	
Travelling Expenses	20,488	
Other Payments	1.086,208	

MINISTRY OF HEALTH

Hon. Elizabeth Witmer Hon. Jim Wilson

DETAILS OF EXPENDITURE

Voted

Salaries and Wages (\$480,584,447)

Temporary Help Services (\$6,771,370):

Adecco the Employment People, 131,890; The Administrative Edge Inc., 155,108; Cadillac Career Centre Inc., 357,021; Constant Care Service, 169,473; Delynn Personnel, 268,161; Drake Office Overload, 412,588; Ecco Staffing Services, 234,885; H R Associates, 69,470; Ian Martin Limited, 77,980; Keith Bagg Staffing Resources Inc, 87,256; Kelly Temporary Services Ltd., 301,240; M H Placement Services, 191,376; MS Employment Consultants Ltd., 992,718; Manpower Services Ltd., 527,045; McQueen and Associates, 62,947; Ministry of the Attorney General, 99,586; Multicon, 68,453; Officeteam, 57,684; Olsten Staffing Services Inc., 472,405; The People Bank, 119,110; Pinstripe Personnel Inc., 76,137; Profile Personnel Consultants, 444,589; Quantum E D P Recruiting, 40,569; Quantum Management Services Ltd., 75,897; RHI Consulting, 194,864; Spectrum Health Care Ltd., 296,338; Accounts Under \$50,000—786,580.

Payments to Other Ministries, Activities and Agencies (\$2,540): Accounts under \$50,000—2,540.

Payments from Other Ministries, Activities and Agencies (\$209,458): Accounts under \$50,000—209,458.

Note: Recoveries from Other Ministries and Activities (\$4,184,661):

Community and Social Services, 4,044,234; Ontario Realty Corporation, 126,893; Accounts under \$50,000—13,534.

Employee Benefits (\$136,410,945)

Payments for: Canada Pension Plan, 10,459,091; Dental Plan, 6,119,432; Employer Health Tax, 9,203,625; Employment Insurance, 14,818,685; Group Life Insurance, 810,715; Long Term Income Protection, 7,066,063; Ontario Public Service Employees' Union Pension Plan/Public Service Pension Plan, 27,989,489; Supplementary Health and Hospital Plan, 7,508,993; Unfunded Liability-Ontario Public Service Employees' Union Pension Plan/Public Service Pension Plan, 20,383,780; Accounts under \$50,000—1,866.

Other Benefits: Attendance Gratuities, 367,473; Death Benefits, 78,375; Maternity/Parental/Adoption Leave Allowances, 4,283,924; Severance Pay, 19,350,976; 2% Payment in Lieu of Benefits, 276,842; Miscellaneous Benefits; 153,040; Accounts under \$50,000—2,204.

Workplace Safety and Insurance Board, 7,649,339.

Payments from Other Ministries, Activities and Agencies (\$112,967): Accounts under \$50,000—112,967.

Note: Recoveries from Other Ministries and Activities (\$435,805): Community and Social Services, 410,408; Accounts under \$50,000—25,397.

Travelling Expenses (\$5,366,984)

Hon. Elizabeth Witmer, 688; Hon. Jim Wilson, 10,094; Hon. Cam Jackson, 17,614; Tim P. Hudak, 5,334; Dan Newman, 5,924; Helen Johns, 93; Sandra D. Lang, 4,414; M. Mottershead, 1,721; C. Alexander, 11,058; M. Allow, 10,486; A. Arlette,

10,684; P. Armstrong, 12,210; T. Beadman, 10,249; H. Bishay, 18,024; R. Bonazza, 18,168; L. Bottos, 22,486; A. Bowlby, 11,639; D. Brown, 22,637; P. Brown, 11,479; F. E. Cahoon, 15,369; C. Comeau, 16,905; C. Comeau, 14,738; M. Connolly, 11,093; T. Cooke, 11,603; L. Crichton, 12,374; R. Daly, 33,951; J. Davis, 10,710; S. Davis, 12,069; E. Dion, 12,440; J. Dooley, 12,007; L. Fabricius, 15,327; R. Forsyth, 12,126; R. Giajnorio, 11,136; J. Giddings, 14,896; D. Hammond, 21,442; P. Jackson, 22,732; E. James, 10,931; G. Jensen, 19,172; M. Kennedy, 16,120; W. Kerrigan, 13,303; M. Kovacs, 11,557; R. Landry, 11,629; E. Mahood, 25,106; B. McArthur, 13,007; B. McCauley, 25,452; B. McCloskey, 12,301; F. McLean, 15,165; M. Miller, 12,214; G. Monaghan, 11,266; B. Nurse, 19,749; M. O'Connor, 10,105; K. O'Reilly, 15,768; B. Patchett, 13,286; G. Peplinskie, 13,961; W. Quenneville, 10,823; J. Restall, 15,529; C. J. Robinson, 14,550; L. Rycaj-Guillemette, 18,283; P. St. Pierre, 11,652; A. Sehgal, 17,356; C. Steele, 10,423; M. Tanguay, 12,475; M. Tremblay, 28,968; G. Ure, 15,027; E. Vandewall, 18,963; W. Wells, 11,093; J. Wrigley, 10,351; Accounts under \$10,000—4,435,479.

Other Payments (\$17,722,982,830)

Materials, Supplies, etc. (\$223,633,211):

The AMS Group Ltd., 201,325; The ARA Consulting Group Inc., 182,188; ASC Consultants, 111,618; AT&TCanada Inc., 61,229; Abbott Laboratories Ltd., 1,603,968; Abroyd Communications Ltd., 68,775; I. S. Adolph, 66,447; Advanced Presentation Products, 51,357; Agena Business Systems, 314,089; Aladdin Canada Inc., 165,092; F. Ali, 90,475; Allard's Collision Centres, 61,057; All-Can Medical Inc., 182,329; Allied Medical Instruments Inc., 67,492; F. Allodi, 60,553; Alpine Graphic Productions Ltd., 64,029; Amex Bank of Canada, 57,134; Andyne Computing Ltd., 98,020; Anixter Canada Inc., 58,252; Arbroath Construction, 50,438; Ari Canada Ltd., 487,743; Arjo-North Inc., 77,088; B. Armstrong, 69,001; Asset Computer Personnel Ltd., 325,387; Associates in Psychiatry, Clarke Institute, 365,480; Astral Scientific, 497,810; J. D. Atcheson, 55,197; Ault Foods Ltd., 384,117; Avian Engineering Inc., 53,963;

BDP Business Data Services Ltd., 1,184,293; Babbco Office Services Ltd., 209,303; J. Bacon, 86,062; D. Basson, 57,111; M. Bay, 137,454; Bay Bloor Executive Suites, 51,551; Beard Winter in Trust, 133,069; Beatrice Foods (Ontario) Ltd., 61,245; Beaver Foods Ltd., 137,516; Beckman Instruments (Canada) Inc., 56,475; Becton Dickinson Canada Inc., 343,718; Behring Diagnostics (Canada) Inc., 608,386; Bell Canada, 3,342,123; David Bell P.C., 99,038; Bell Mobility Paging, 193,901; Betz Dearborn Inc., 66,312; Bevertec CST Inc., 51,323; Bio Nuclear Diagnostics Inc., 220,059; Bio Whittaker Inc., 326,143; Biochem Immunosystems, 256,163; Biomira Diagnostics Inc., 92,999; Bio-Rad Laboratories, 60,340; Borsa Wholesale, 56,468; Bowdens Media Monitoring Ltd., 97,868; Bowen and Binstock Advertising Ltd., 344,842; Bowne of Canada Ltd., 72,420; A. Braun, 71,887; Brockville, City of, 69,293; Brockville Medical Association, 230,959; S. Brook, 75,556; Brough Metal, 64,531; Bruce Travel Service, 307,771; Bunzl Canada Inc, 171,294; Burgess Wholesale Ltd., 64,216; B. R. Burke, 73,830; Business Depot, 53,471;

CCS Computer Cable Systems Inc., 63,836; CGI Group-Toronto, 2,342,217; CKN Computer Consultants, 200,375; CM Inc, 191,150; CML Technologies Inc., 405,464; R. Campbell, 69,265; Canada News Wire, 93,730; Canada Post Corporation, 3,318,147; Canadian Corps of Commissionaires, 454,896; Canadian Council on Health Service Accreditation, 93,260; Canadian Helicopters, 8,248,488; Canadian Institute for Health Information, 66,238; Canadian Mental Health Association, 79,801; Canadian Waste Services Inc., 100,050; Canebsco Subscription Services Ltd., 208,884; L. Canella, 51,504; Cantel Inc., 290,728; Cardinal Couriers Ltd, 65,242; Casewise Inc., 165,191; Cassels Brock and Blackwell, 97,494; S. Castles, 95,529; The CBord Group Inc., 128,068; Cecconi Simone Inc., 140,862; Centennial Hospital Linen Services, 212,567; Centra Gas Ontario Inc., 204,451; Central Gas Ontario, 295,307; C. Chamberlain, 171,928; Chartwell IRM Inc., 93,644; Children's Hospital of Eastern Ontario, 93,993; Chiron Inc. 1,377,287; Chiropody/Podiatry Review Committee, 135,631; J. Chmara, 73,168; Christie and Walther Communications Ltd, 134,515; K. Clements, 107,500; Cognos Inc, 66,418; College Meat, 130,862; College of Nurses of Ontario, 169,578; College of Physicians and Surgeons of Ontario, 110,521; Community Resources Service, 113,472; Compugen Systems Ltd., 4,490,945; Computer Action, 91,828; Computer Partners International Corporation, 223,059; Consumers Gas Company, 1,066,397; P. E. Cook, 70,696; J. P. Cooper, 62,542; Corporate Software and Technology, 204,826; Coulter Electronics of Canada Ltd., 65,811; Crain Drummond Inc., 75,677; I. Crawford, 96,629; Crystal Springs Inc., 52,135;

D. C. Computer, 64,020; D and D Tree Service, 67,898; D and R Electronics, 99,339; Dale Intermediaries Ltd., 402,680; Danka, 110,356; Data Business Forms, 1,373,479; Datacom Imaging Systems Inc., 297,861; The Delta Chelsea Inn,

- 54,542; S. Demaio, 50,443; B. Demers, 61,127; R. Denson, 119,083; Depression Information Resource, 180,000; Derry Foods Ltd., 126,171; Diamed Lab Supplies Inc., 168,843; Dictaphone Canada Ltd., 81,344; Digital Equipment of Canada Ltd., 285,900; Diversey Inc., 131,219; E. Dixon, 121,668; B. Dobson, 93,297; Dom Amodeo Produce Inc., 95,548; Donnelly's Ottawa Ford, 75,631; Douwe Egberts Coffee Systems Ltd., 59,820; Dowrich Management Services, 103,393; Drechsel Business Interiors, 192,640; Drug Trading Company Ltd., 394,682; V. Duff, 84,761; Dynamic Systems (1059844 Ontario Inc.), 50,437;
- ECNG Inc., 124,651; ESBE Scientific, 50,800; East York Health Unit, 76,184; Eco-shred, 107,143; R. Eliosoff, 121,610; Elizabethtown, Township of, 62,858; Ericsson Communication Canada, 85,662; Ernst and Young Management Consultants, 106,917; European Quality Meats and Sausages, 57,257; Extra Bytes, 52,245;
- F.A.S.T Limited, 167,000; Fabco Data Inc., 56,700; Farr and Fuss Lincoln-Mercury Sales Ltd., 63,347; J. Fedoroff, 92,774; D. Fenner, 52,716; Ferno Canada, 768,101; R. Finkel, 94,348; Fisher Scientific Ltd., 474,457; Fitting Words Inc., 83,431; Flanagan Sales and Distribution Ltd., 63,174; Ford Motor Company of Canada, 4,357,884; Forest City Communications, 144,051; Fraser and Beatty, 91,032; Futurecom Systems Group Inc., 97,389; Futuremed Health Care Products, 54,832;
- GE Capital Fleet Services, 57,116; GE Capital Technology Services Inc., 1,099,271; G H Wood and Wyant Inc., 295,349; GK Chemical Specialities Company Ltd., 68,179; GPC Communications Inc., 81,175; GSI International Group, 114,539; J. Gallacher, 54,312; General Electric Canada Inc., 73,919; General Hospital of Port Arthur, 68,106; Genest Murray Desbrisay Lamek, 61,378; Gen-probe Incorporated, 101,904; George Courey (Canada) Inc., 51,761; Global Building Maintenance Supply Ltd., 91,912; Global Upholstery Co Ltd., 53,506; Gordon Contract Sales, 52,022; Gordon Food Service, 319,758; Government Pharmacy Account, 7,199,011; Grand and Toy Ltd., 1,033,624; Green Shield Canada, 11,667,068; Greyvest Technology Inc., 590,850; Group 4 CPS Limited, 106,228; Group Communication Services (900) Inc, 112,168;
- D. Hall, 60,382; Hamilton Health Science Corporation, 52,146; Hamilton Hydro Electric System, 387,718; Harp Ceramics and Gifts, 107,470; K. J. Harrison, 108,388; Hay Management Consultants Limited, 125,382; Y. He, 66,549; Healthy Futures Inc., 51,097; J. D. Helson, 54,753; Hewlett-Packard (Canada) Inc., 218,209; Hicks, Morley, Hamilton, Stewart, Storie, 160,423; Hillcrest Systems, 57,907; D. Hiltz, 159,224; Hitachi Credit Canada Inc., 95,467; Hoffmann-La Roche Ltd., 181,948; Holiday Inn Yorkdale, 75,849; G. Hopps, 170,417; Hospital Food Services Ontario Inc., 241,154; Hospital for Sick Children, 178,334; Hotel-Dieu Hospital, 51,295; S. G. Houtman, 90,501; Huronia District Hospital, 297,814; M. Husni, 51,667; The Hydro Electric Commission, 454,719;
- IMS America Ltd., 90,148; IOOF (Independent Order of Odd Fellow), 59,789; Ideal Printing Company Ltd., 73,846; Immucor Canada Inc., 65,844; Imperial Oil, 1,142,614; Informatics Search Group, 95,939; Information Technology Association of Canada, 1,724,938; Ingram and Bell Inc., 202,163; Innova Envelope Inc., 92,257; Integrated Systems Engineering, 135,988; Inter Medico, 115,288; International Rose Reporting Inc., 91,496; Intertec Security and Investigation Ltd., 118,814; V. Iorgulescu, 143,908; W. Isaac, 53,895;
- J A Media Services, 105,495; D. P. Jacobs, 76,010; Joan D'Andrea and Associates, 62,379; Joe Rose Service Ltd., 67,298; Johnson and Johnson, 158,653; Johnstone/Adams Graphics Ltd., 113,025; C. L. Jones, 99,784; A. Jordan, 100,400;
- KPMG Management Consultants, 333,255; KWS Energy Services Ltd, 167,468; K. Karunaratne, 55,072; Kasten Chase Applied Research, 51,715; Keane Canada Inc., 2,415,848; L. J. Kennedy, 95,879; R. Keren, 58,859; M. Kerr, 128,139; A. Kevorkian, 91,667; J. Kilgour, 77,595; Kingston General Hospital, 291,883; G. W. Knight, 54,425; A. Kolodziej, 50,862; D. Kopka, 80,174; D. Krstich, 65,533; E. Kudrym, 75,131; M. Kugelmass, 74,365;
- LMBS, Inc, 137,537; LD Taylor and Associates, 56,205; Lancaster Business Forms Canada Ltd., 142,811; Landis and Staefa Ltd., 151,232; Lasersave, 54,788; Lecours Wolfson Limited, 58,333; S. Ledger, 50,978; N. Lee, 105,023; The Legal Edge, 79,080; Liz Yorke and Associates, 52,214; London Health Sciences Centre, 110,564; London Hospital Linen Service Inc., 435,033; London Transit, 62,987; R. Lough, 117,494; A. H. Lower, 97,515; K. Lubchanski, 86,261; A. S. Luthra, 57,942;

- MDS Laboratories, 257,312; MFP Technology Services Ltd., 328,111; B. Macdonald, 55,911; M. Macintosh, 98,998; J. H. Magder, 113,551; G. Makkar, 83,987; W. A. Maley, 57,224; Mandexin Technology Corporation, 139,940; Manitoulin Transportation, 60,346; J. M. Marcos, 57,389; Marsh and McLennan Group Associates, 993,397; E. A. Marth, 50,693; R. L. Matthews, 58,721; Max Auto Supply, 67,288; McCaustlin Installation Inc., 198,029; McMaster University, 2,574,308; McMillan, Binch, 164,635; Media Buying Services Ltd., 578,724; Medical Mart Supplies Ltd., 75,968; Medis Health and Pharmaceutical Services, 255,369; Mercanti Auto Body (Mercanti 1990) Ltd., 104,065; Metrix Research Inc., 81,452; Metropol Security, 111,533; Michelin, 54,811; Microage Computer Stores, 54,219; Microbix Biosystems Inc., 76,096; Microsoft Services, 65,172; A. Miller, 90,686; Millipore (Canada) Ltd, 175,267; Ministries: Attorney General, 2,903,809; Citizenship, Culture and Recreation, 216,728; Labour, 144,578; Management Board Secretariat, 19,091,542; Natural Resources, 714,397; Transportation, 2,920,617; Misco Canada Inc., 58,195; Modular Telephone Interface Ltd., 174,949; Monitrace Limited, 80,100; M. Monteith, 102,351; L. Monti, 82,407; Morgan Paper and Sanitation, 101,889; Morris and Associates, 68,991; S. Morris, 68,607; Motorola Ltd., 295,605; Mount Sinai Hospital, 120,362;
- NALC Holdings Inc., 297,704; Natrel (Ontario) Inc, 329,509; Nedco, 57,593; New Horizons Consulting Service, 107,573; Niagara Info-Train Systems Ltd., 172,203; Nipissing Area Joint Hospitals Laundry Inc., 269,075; Norman Binding Ltd., 64,115; North Bay General Hospital, 148,331; North Bay Hydro, 188,348; North York Collision Centre Ltd, 72,795; Norwich Packers Ltd., 59,486; N. Nyhus, 73,970;
- J. J. O'Doherty, 74,341; Office Equipment Company of Canada Ltd., 80,267; J. Olsen, 55,756; Olympic Foods, 74,655; Omega Systems Group Inc., 128,660; Ontario Association of Non-Profit Homes and Services for Seniors, 395,082; Ontario College of Pharmacists, 91,764; Ontario Guard Services Inc., 67,379; Ontario Hospital Association, 186,304; Ontario Hydro, 692,501; Ontario Medical Secretaries Association, 328,316; Ontario Pharmacists Association, 73,685; Ontario Realty Corporation, 18,976,729; Oracle Corporation Canada Inc., 155,789; Organon Teknika Inc., 188,447; Orillia-Steer and Stop, 52,624; Oshawa General Hospital, 111,588; University of Ottawa, 186,658; Ottawa-Carleton, Regional Municipality of, 178,048; O-Two Systems International Inc., 887,734; Oxoid Canada Ltd., 280,840;
- PC Docs Group International Inc., 364,435; Paragon Protection Ltd., 66,660; W. D. Parker, 54,153; Partnering and Procurement Inc., 183,493; Paterson MacDougall, 146,608; Paul Demers et Fils Inc., 3,832,665; L. Pedder, 117,087; Penetanguishene Hydro, 288,221; Penetanguishene, Town of, 82,585; C. Pepin, 95,879; Petro-Canada Products Inc., 140,535; L. Pistor, 60,108; Pitney Bowes of Canada Ltd., 209,499; Polaroid Canada Inc., 82,574; Polytarp Products, 58,127; Postage by Phone, 697,121; E. Powell, 64,861; Praxair Canada Inc., 52,030; Procom Professional Computer Consultants, 80,941; Psychiatry On-Call Group, 261,981; Public Utilities Commission of Kingston, 971,179; Purolator Courier Ltd., 583,783;

Quality Life Services Inc., 67,231; Queen's University, 246,131;

- RGS Accounting Services, 127,365; Receiver General for Canada, 520,062; Reed Stenhouse Ltd., 402,902; Reservoir Capital, 68,515; Ricoh Canada Inc., 301,843; Rowland Auto Electric, 313,485; P. C. Ryan, 63,031;
- SPSS Inc., 56,744; S2 Systems Inc., 418,109; St. Joseph's Hospital, 323,636; St. Thomas H I R E, 125,991; St. Vincent de Paul Hospital, 76,051; Sanofi Diagnostics, 70,148; R. D. Schneider, 124,063; Scotia McLeod Inc., 74,000; D. G. Scroggie, 61,707; M. Searle, 61,113; Serca Hickeson, 747,357; L. S. Sewchand, 56,380; B. Shaw, 51,078; Shell Canada Products Limited, 205,655; H. N. Shuster, 75,204; Sidus System Inc., 82,759; Sigme Aldrich Canada, 90,121; Simcoe County Long Distance, 53,125; Smith Grimley Berg Inc., 74,885; O. Snajdr, 83,760; J. Sommerfreund, 81,802; Source Services Corporation, 72,167; Spectrum 2000, 827,958; A. Spudas, 67,196; I. Stastna, 86,868; J. Stastna, 111,860; Storgaard and Associates, 58,803; Strano Food Ltd., 127,526; G. Stratford, 71,332; Stream International Canada Ltd., 383,084; J. M. Sturgess, 96,660; Summit Food Distributors, 1,923,629; Sunnybrook Health Science Centre, 114,221; Susan Izumi Consulting Limited, 129,571; I. G. Swayze, 55,664; Swish Maintenance Ltd., 105,596;
- Tait Mobile Radio Inc., 69,711; A. Tarnopolsky, 84,113; Teknion Furniture Systems, 131,741; Telecom Computer Products, 53,914; Tele-direct (Publications) Inc., 210,576; Tenet Computer Group Inc., 681,398; S. Tewfik, 92,308; Thunder Bay Business Systems, 53,847; Thunder Bay Communications, 56,786; Thunder Bay, Corporation of the City of, 180,088;

Thunder Bay Hydro, 189,076; To the Point Office Consultants Inc., 102,799; Today's Business Products Ltd., 221,421; Tony Deodato and Sons Ltd., 66,189; Toronto Community Services, 123,565; Toronto Hospitals' Postgraduate Payroll Association, 707,427; Toronto Hydro, 791,678; Toronto Transit Commission, 282,400; University of Toronto, 156,755; Transworld Paper Limited, 295,084; Trimension Systems Inc., 58,334;

- The Uniform Group, 67,292; Union Gas of Canada Ltd., 898,529; Unis Lumin Inc., 406,011; Unisource Canada Inc., 257,891; University Hospital, 154,620; University of Western Ontario, 3,347,057; Upper Canada Office Systems, 51,023;
- VWR Scientific of Canada, 209,528; R. Vaidwan, 64,030; Valley Chrysler Dodge Jeep, 95,899; Valley Distributors, 74,640; Veritas Communications Inc., 66,790; Victoria Hospital Corporation, 229,871; Viromed Laboratories Inc., 114,857; Virtual Professionals Inc., 70,623; Vitalaire, 63,255; Voyageur Airways, 3,666,918;
- J. Waldron, 51,641; Wallac Canada Inc., 103,695; Westbridge Association, 70,567; Westburne Supply, 132,575; Weston Bakery Ltd., 180,467; Whitby Hydro Electric Commission, 659,189; Whitby Psychiatric Hospital, 307,535; Wielhouwer and Associates, 63,806; Wil Mac Paving Ltd., 92,388; Wilcox Bodies Ltd., 1,387,879; Williams Communication Services Ltd., 72,509; R. Wilson, 99,992; Windsor, Corporation of the City of, 67,768; Workgroup Designs, 113,042; Workman Theatre Productions, 53,761;

Xerox Canada Ltd., 701,823;

S. Yates, 96,009;

Zoystar Inc., 92,520;

1047654 Ontario Limited, 95,698; 4 Office Automation Ltd, 84,443; Accounts under \$50,000-34,749,748.

Note: Recoveries from Other Ministries and Activities (\$749,096):

Ontario Realty Corporation, 239,348; Ontario Drug Benefits, 236,064; Metro Toronto Forensic Services, 174,108; Accounts Under \$50,000—99,576.

Grants, Subsidies, etc. (\$17,499,349,619):

Clinical, Applied, Operational and Other Health Research (\$14,933,762):

Bloorview McMillan Centre, 1,483,737; Canadian Coordinating Office of Health Technology, 570,776; Cancer Care Ontario, 281,646; College of Midwives of Ontario, 327,969; Hamilton-Wentworth District Health Unit, 431,371; Kingston Frontenac Lennox and Addington, 160,000; Lakehead University, 231,250; Laurentian University of Sudbury, 197,897; McMaster University, 2,345,399; Ministries: Community and Social Services, 869,074; Princess Margaret Hospital, 570,925; Queen's University, 493,966; Sudbury and District Health Unit, 381,557; Thames Valley District Health Council, 337,733; University of Ottawa, 1,044,026; University of Toronto, 3,142,872; University of Western Ontario, 1,019,452; Wellesley Hospital Research Institute, 484,572; York Region Health Unit, 323,195; Accounts under \$120,000—236,345.

Health Resources Development Plan and Professional Relations (\$15,600,403):

Addiction Research Foundation, 2,293,304; Addictions and Mental Health Services Corporation, 233,242; Cancer Care Ontario, 4,694,025; Institute for Clinical Evaluative Sciences in Ontario, 4,587,757; McMaster University, 523,000; Ontario Mental Health Foundation, 2,979,075; St. Joseph's Hospital, 290,000.

Operation of Hospitals (\$6,703,552,621):

Ajax, Ajax and Pickering General Hospital, 26,237,339; Alexandria, Glengarry Memorial Hospital, 4,716,782; Alliston, Stevenson Memorial Hospital, 8,090,056; Almonte, Almonte General Hospital, 4,969,107; Arnprior, Arnprior and District Memorial Hospital, 7,420,633; Atikokan, Atikokan General Hospital, 3,373,167;

Barrie, Royal Victoria Hospital, 50,868,949; Barry's Bay, St. Francis Memorial Hospital, 4,335,014; Belleville,

- Belleville General Hospital, 46,299,933; Blind River, St. Joseph's Health Centre, 5,362,360; Bracebridge, South Muskoka Memorial Hospital, 11,815,331; Brampton, Peel Memorial Hospital, 78,585,615; Brantford, Brantford General Hospital, 41,718,768; St. Joseph's Hospital, 15,113,909; Brockville, Brockville General Hospital, 17,104,288; St. Vincent de Paul Hospital, 8,654,164; Burlington, Joseph Brant Memorial Hospital, 48,973,382;
- Cambridge, Cambridge Memorial Hospital, 40,210,977; Campbellford, Campbellford Memorial Hospital, 7,316,036; Carleton Place, Carleton Place and District Memorial, 4,092,514; Chapleau, Chapleau General Hospital, 3,079,409; Chatham, Public General Hospital, 27,570,460; St. Joseph's Hospital, 17,968,834; Chesley, Chesley and District Memorial Hospital, 1,955,737; Clinton, Clinton Public Hospital, 5,071,339; Cobourg, Northumberland Health Care Centre, 15,826,119; Cochrane, Lady Minto Hospital, 6,698,700; Collingwood, General and Marine Hospital, 11,997,750; Cornwall, Cornwall General Hospital, 19,231,633;
- Deep River, Deep River Hospital, 3,468,440; Downsview, Humber River Regional Hospital, 113,376,328; Dryden, Dryden District General Hospital, 8,041,620; Dunnville, Haldimand War Memorial Hospital, 6,556,691; Durham, Durham Memorial Hospital, 2,891,916;
- Elliot Lake, St. Joseph's General Hospital, 10,375,082; Englehart, Englehart and District Hospital, 3,086,492; Espanola, Espanola General Hospital, 5,005,669; Exeter, South Huron Hospital Association, 3,494,906;
- Fergus, Groves Memorial Community Hospital, 8,141,160; Fort Erie, Douglas Memorial Hospital, 7,610,806; Fort Frances, Riverside Health Care Facilities Inc, 13,661,814;
- Geraldton, Geraldton District Hospital, 5,243,750; Goderich, Alexandra Marine and General Hospital, 10,178,587; Grimsby, West Lincoln Memorial Hospital, 9,999,310; Guelph, Guelph General Hospital, 28,315,684; St. Joseph's Hospital, 23,149,016;
- Hagersville, West Haldimand General Hospital, 6,246,111; Halton Hills, Georgetown and District Memorial, 11,086,382; Hamilton, Hamilton Health Sciences Corp, 332,782,624; St. Joseph's Hospital, 133,382,992; St. Peter's Hospital, 20,362,779; Hanover, Hanover and District Hospital, 8,011,799; Hawkesbury, Hawkesbury and District General Hospital, 9,422,454; Hearst, Notre Dame Hospital, 7,711,078; Hornepayne, Hornepayne Community Hospital, 2,415,562; Huntsville, Huntsville District Memorial Hospital, 12,578,579;
- Ingersoll, Alexandra Hospital, 8,001,689; Iroquois Falls, Anson General Hospital, 4,457,057;
- Kapuskasing, Sensenbrenner Hospital, 8,766,355; Kemptville, Kemptville District Hospital, 4,883,388; Kenora, Lake of the Woods District Hospital, 15,044,581; Kincardine, Kincardine and District General Hospital, 5,801,352; Kingston, Kingston General Hospital, 110,394,656; St. Mary's-of-the-lake Hospital, 28,929,412; Kirkland Lake, Kirkland Lake and District Hospital, 11,827,478; Kitchener, Grand River Hospital Corporation, 104,107,158; St. Mary's General Hospital, 36,106,082;
- Learnington, Learnington District Memorial Hospital, 12,881,980; Lindsay, Ross Memorial Hospital, 24,017,687; Listowel, Listowel Memorial Hospital, 6,635,865; Little Current, Manitoulin Health Centre, 7,591,365; London, London Health Sciences Centre, 286,249,732; Parkwood Hospital, 24,334,876; St. Joseph's Health Centre, 108,327,492; St. Mary's Hospital, 3,412,836;
- Manitouwadge, Manitouwadge General Hospital, 2,360,969; Marathon, Wilson Memorial General Hospital, 2,594,654; Markdale, Centre Grey General Hospital, 3,922,780; Markham, Markham Stouffville Hospital, 39,242,782; Matheson, Bingham Memorial Hospital, 3,140,430; Mattawa, Mattawa General Hospital, 3,170,683; Meaford, Meaford General Hospital, 5,823,135; Midland, Huronia District Hospital, 12,712,487; Milton, Milton District Hospital, 12,150,066; Minden, Haliburton Highlands Health Service Corporation, 2,364,107; Mississauga, Credit Valley Hospital, 78,290,224; Mississauga Hospital, 87,366,935; Moosonee, James Bay General Hospital, 6,577,000; Mount Forest, Louise Marshall Hospital, 4,124,437;

- Napanee, Lennox and Addington County General Hospital, 7,926,355; New Liskeard, Temiskaming Hospital, 11,646,210; Newbury, Four Counties General Hospital, 4,716,181; Newcastle, Bowmanville Memorial Hospital, 15,817,436; Newmarket, York County Hospital, 53,011,010; Niagara Falls, Greater Niagara General Hospital, 37,689,466; Niagara-on-the-Lake, Niagara-on-the-lake General Hospital, 2,847,106; Nipigon, Nipigon District Memorial Hospital, 3,530,039; North Bay, North Bay General Hospital, 46,901,205;
- Oakville, Oakville-Trafalgar Memorial Hospital, 45,757,375; Orangeville, Dufferin-Caledon Health Care Corporation, 17,433,151; Orillia, Orillia Soldiers' Memorial, 32,293,850; Oshawa, Oshawa General Hospital, 99,744,229; Ottawa, Children's Hospital of Eastern Ontario, 51,808,975; Hôpital Montfort, 27,880,649; Ottawa Civic Hospital, 174,536,649; Ottawa General Hospital, 101,728,237; Perley Hospital, 12,702,999; Queensway-Carleton Hospital, 32,962,710; Riverside Hospital, 33,358,277; Royal Ottawa Rehabilitation Unit, 17,365,437; Salvation Army Grace General Hospital, 20,968,447; Sisters Charity of Ottawa Hospital, 52,693,495; Owen Sound, Grey Bruce Regional Health Centre, 44,508,984;
- Palmerston, Palmerston General Hospital, 4,233,246; Paris, Willett Hospital, 6,787,276; Parry Sound, West Parry Sound Health Centre, 14,504,771; Pembroke, Pembroke Civic Hospital, 7,860,166; Pembroke General Hospital, 16,284,071; Penetanguishene, Penetanguishene General Hospital, 7,475,129; Peterborough, Peterborough Civic Hospital, 49,804,142; St. Joseph's General, 24,319,180; Petrolia, Charlotte Eleanor Englehart Hospital, 7,172,727; Picton, Prince Edward County Memorial Hospital, 6,976,734; Port Colborne, Port Colborne General Hospital, 9,278,528;
- Red Lake, Margaret Cochenour Memorial Hospital, 3,788,212; Renfrew, Renfrew Victoria Hospital, 9,997,411; Richmond Hill, York Central Hospital, 43,519,149;
- St. Catharines, Hotel Dieu Hospital, 97,757,698; St. Catharines General Hospital, 43,305,907; Shaver Hospital for Chest Diseases, 9,796,175; St. Mary's, St. Mary's Memorial Hospital, 4,574,702; St. Thomas, St. Thomas Elgin General Hospital, 34,430,112; Sarnia, St. Joseph's Hospital, 36,643,303; Sarnia General Hospital, 33,761,971; Sault Ste. Marie, Sault Ste. Marie General Hospital, 68,809,256; Scugog, Community Memorial Hospital, 5,634,004; Seaforth, Seaforth Community Hospital, 4,181,514; Simcoe, Norfolk General Hospital, 17,777,910; Sioux Lookout, Sioux Lookout General Hospital, 4,408,333; Smiths Falls, Perth and Smiths Falls Dist Hospital, 20,337,567; Smooth Rock Falls, Smooth Rock Falls Hospital, 2,811,570; Southampton, Saugeen Memorial Hospital, 4,084,476; Stratford, Stratford General Hospital, 30,450,539; Strathroy, Strathroy Middlesex General Hospital, 11,888,635; Sturgeon Falls, West Nipissing General Hospital, 9,376,303; Sudbury, Laurentian Hospital, 47,047,714; Sudbury General Hospital, 43,959,899; Sudbury Memorial Hospital, 39,179,067;
- Terrace Bay, McCausland Hospital, 3,048,116; Thunder Bay, Hogarth-Westmount Hospital, 7,033,872; St. Joseph's General Hospital, 21,095,960; Thunder Bay Regional Hospital, 86,359,371; Tillsonburg, Tillsonburg District Memorial Hospital, 13,048,469; Timmins, Timmins and District Hospital, 36,262,842; Toronto, Addictions and Mental Health Sr Corp, 402,490; Baycrest Hospital, 32,596,947; Casey House Hospice, 2,649,350; Centenary Health Centre, 82,241,465; Doctors' Hospital, 32,212,191; Donwood Institute, 4,427,405; Etobicoke General Hospital, 48,709,629; Hillcrest Hospital, 5,491,261; Hospital for Sick Children, 181,030,087; Lyndhurst Hospital, 8,509,417; Mount Sinai Hospital, 101,275,474; North York Branson Hospital, 46,135,189; North York General Hospital, 76,127,819; Orthopaedic and Arthritic Hospital, 14,789,924; Princess Margaret Hospital, 56,696,966; Providence Hospital, 21,204,629; Queen Elizabeth Hospital, 45,222,532; Queensway General Hospital, 39,028,655; Riverdale Hospital, 41,390,727; Runnymede Chronic Care Hospital, 7,384,553; Salvation Army Grace Hospital, 9,882,394; St. Bernard's Convalescent Hospital, 2,160,353; St. John's Rehabilitation Hospital, 11,471,536; St. Joseph's Health Centre, 87,350,428; St. Michael's Hospital, 141,477,079; Scarborough General Hospital, 88,934,876; Scarborough Grace General Hospital, 43,781,979; Sunnybrook Medical Centre, 187,108,549; Thomas Foulds, 12,029,200; Toronto East General Hospital, 86,109,771; Toronto Hospital Corporation, 343,799,878; Wellesley Central Hospital, 110,941,096; West Park Hospital, 33,215,552; Women's College Hospital, 59,435,396; Trenton, Trenton Memorial Hospital, 15,586,221;

Uxbridge, Cottage Hospital, 5,154,586;

Walkerton, County of Bruce General Hospital, 7,445,411; Wallaceburg, Sydenham District Hospital, 8,863,581; Wawa, Lady Dunn General Hospital, 3,464,112; Welland, Welland County General Hospital, 34,672,901; Whitby, Whitby General Hospital, 10,848,041; Wiarton, Bruce Peninsula Health Services, 4,485,110; Willowdale, Bloorview McMillan, 24,223,795; Winchester, Winchester District Memorial, 10,426,575; Windsor, Hotel-Dieu Grace Hospital, 87,110,201; Windsor Regional Hospital, 76,111,410; Wingham, Wingham and District Hospital, 7,618,883; Woodstock, Woodstock General Hospital, 21,844,712; Accounts under \$120,000—(\$4,587,300).

Payments from Other Ministries, Activities and Agencies (\$702,580): Ministry of Women's Issues, 702,580.

Operation of Related Facilities (\$392,871,962):

Accueil Francophone de Thunder Bay, 216,343; Beechwood Private Hospital, 596,021; Bellwood Health Services Incorporated, 1,314,794; Bloorview McMillan Centre, 2,312,606; Canadian Blood Agency, 147,023,166; Canadian Institute for Health Information, 424,527; Canadian Standards Association, 152,436; Cancer Care Ontario, 153,709,571; Children Rehabilitation Centre of Essex, 163,142; Children's Hospital of Eastern Ontario, 285,230; Coopers and Lybrand, 221,634; Dewson Private Hospital, 1,148,928; Don Mills Surgical Unit Limited, 1,040,239; Eastern Ontario District Health Council, 150,820; Ernst and Young, 138,564; Grace Villa, 2,257,288; Hamilton Health Sciences Corporation, 305,268; Hamilton-Wentworth District Health Council, 272,689; Health Care Management Group Inc., 164,986; Health Services Restructuring Commission, 7,495,996; Hospital for Sick Children, 1,583,887; Hotel Dieu Hospital, 151,200; Humber River Regional Hospital, 146,571; Joint Policy and Planning Committee, 1,022,000; Lakefield Private Hospital, 308,645; Laurentian Hospital, 262,774; London Health Sciences Centre, 348,761; Maplehurst Hospital, 945,761; Ministry of Finance of Quebec, 31,000,000; Moose Factory General Hospital, 3,931,756; Multiple Organ Retrieval and Exchange Program, 1,452,600; Niagara Peninsula Rehabilitation, 3,564,720; North Bay General Hospital, 279,451; North York General Hospital, 144,320; Nursing Stations, 1,040,143; Ontario Hospital Association, 1,951,307; Orthopaedic and Arthritic Hospital, 231,460; Pediatric Oncology Group of Ontario, 998,000; Queensway-Carleton Hospital, 231,430; R.I.F.S.S.S.O., 289,142; St. Joseph's Health Centre, 653,591; St. Joseph's Hospital, 140,057; St. Joseph's Infirmary, 1,188,916; Sault Ste. Marie General Hospital, 184,914; Sensenbrenner Hospital, 205,996; Shouldice Hospital, 2,943,751; Sidbrook Private Hospital, 1,291,230; Sioux Lookout Federal Hospital, 3,941,991; Sunnybrook Medical Centre, 1,489,247; Thames Valley Children's Centre, 289,468; Toronto Hospital Corporation, 646,881; Toronto Rehabilitation Centre, 5,167,475; University of Toronto-Eye Bank, 459,700; Welland County General Hospital, 222,357; West Park Hospital, 337,263; Windsor Regional Hospital, 235,580; Wiseman's Private Hospital, 1,003,104; Woodstock Private Hospital, 656,257; Accounts under \$150,000-2,536,008.

Grants to compensate for municipal taxation-public hospitals (\$3,899,325):

Hamilton Health Sciences Corporation, 152,400; London Health Sciences Centre, 122,100; Accounts under \$120,000—3,624,825.

Clinical Education (\$175,876,299):

Cancer Care Ontario, 521,828; Clarke Institute of Psychiatry, 783,233; Children's Hospital of Eastern Ontario, 18,177,396; Hamilton Health Sciences Corporation, 21,953,492; Hospital for Sick Children, 2,169,919; Institute for Clinical Evaluative Sciences in Ont, 149,700; Kingston General Hospital, 11,439,687; London Health Sciences Centre, 22,552,264; McMaster University, 4,413,918; The Michener Institute, 9,306,799; Mount Sinai Hospital, 1,504,474; Ottawa Civic Hospital, 1,817,039; Ottawa General Hospital, 1,744,229; Princess Margaret Hospital, 627,700; Royal Ottawa Rehabilitation Unit, 431,378; Ryerson Polytechnical University, 330,197; St. Joseph's Health Centre, 1,430,044; St. Joseph's Hospital, 894,599; St. Michael's Hospital, 1,776,816; Sisters of Charity of Ottawa Hospital, 919,372; Southwest Middlesex Health Centre, 526,610; Sunnybrook Medical Centre, 2,189,438; Toronto Hospital Corporation, 8,288,996; Toronto Hospital Postgraduate Payroll Association, 51,491,744; University of Ottawa, 3,348,964; University of Toronto, 3,517,309 University of Western Ontario, 1,136,323; The Wellesley Central Hospital, 1,139,272; Women's College Hospital, 854,494; Accounts under \$120,000—439,065;

Restructuring (\$153,758,526):

Ajax, Ajax and Pickering General Hospital, 236,500; Barrie, Royal Victoria Hospital, 463,300; Belleville, Belleville

General Hospital, 1,063,500; Brampton, Peel Memorial Hospital, 2,368,200; Brantford, Brantford General Hospital, 955,600; Brockville, Brockville General Hospital, 144,100; St. Vincent de Paul Hospital, 183,800; Burlington, Joseph Brant Memorial Hospital, 1,218,500; Cambridge, Cambridge Memorial Hospital, 1,242,000; Chatham, Public General Hospital, 701,500; St. Joseph's Hospital, 201,400; Cobourg, Northumberland Health Care Centre, 124,400; Collingwood, General and Marine Hospital, 158,100; Cornwall, Cornwall General Hospital, 387,300; Downsview, Humber River Regional Hospital, 2,608,800; Dryden, Dryden District General Hospital, 122,300; Dunnville, Haldimand War Memorial Hospital, 140,800; Guelph, Guelph General Hospital, 1,180,600; St. Joseph's Hospital, 1,024,100; Halton Hills, Georgetown and District Memorial, 155,300; Hamilton, Hamilton Health Sciences Corp. 12,292,200; St. Joseph's Hospital, 1,842,900; St. Peter's Hospital, 413,800; Hawkesbury, Hawkesbury and District General Hospital, 432,600; Ingersoll, Alexandra Hospital, 418,400; Kapuskasing, Sensenbrenner Hospital, 128,200; Kenora, Lake-of-the-Woods District Hospital, 138,100; Kingston, Kingston General Hospital, 2,234,000; St. Mary's-of-the-Lake Hospital, 354,500; Kirkland Lake, Kirkland Lake and District Hospital, 171, 100; Kitchener, Grand River Hospital Corporation, 2,449,700; St. Mary's General Hospital, 399,800; Lindsay, Ross Memorial Hospital, 480,600; London, London Health Sciences Centre, 7,792,922; Parkwood Hospital, 685,800; St. Joseph's Health Centre, 2,238,300; Midland, Huronia District Hospital, 644,500; Milton, Milton District Hospital, 133,600; Mississauga, Credit Valley Hospital, 727,800; Mississauga Hospital, 2,729,700; Napanee, Lennox and Addington County General Hospital, 166,300; New Liskeard, Temiskaming Hospital, 216,100; Newcastle, Bowmanville Memorial Hospital, 160,300; Newmarket, York County Hospital, 705,500; Niagara Falls, Greater Niagara General Hospital, 1,548,900; North Bay, North Bay General Hospital, 2,281,700; Oakville, Oakville-Trafalgar Memorial Hospital, 758,000; Orillia, Orillia Soldiers' Memorial, 427,300; Oshawa, Oshawa General Hospital, 2,204,100; Ottawa, Children's Hospital of Eastern Ontario, 2,903,600; Ottawa Civic Hospital, 6,812,500; Ottawa General Hospital, 1,161,800; Queensway-Carleton Hospital, 413,500; Riverside Hospital, 576,600; Royal Ottawa Rehabilitation Unit, 744,009; Salvation Army Grace General Hospital, 793,100; Sisters Charity of Ottawa Hospital, 918,200; Owen Sound, Grey Bruce Regional Health Centre, 466,600; Paris, Willett Hospital, 150,100; Parry Sound, West Parry Sound Health Centre, 328,900; Pembroke, Pembroke Civic Hospital, 362,700; Pembroke General Hospital, 458,400; Penetanguishene, Penetanguishene General Hospital, 298,000; Peterborough, Peterborough Civic Hospital, 538,900; St. Joseph's General, 1,073,200; Picton, Prince Edward County Memorial Hospital, 182,500; Port Colborne, Port Colborne General Hospital, 208,200; Richmond Hill, York Central Hospital, 754,000; Sarnia, St. Joseph's Hospital, 1,114,900; Sarnia General Hospital, 901,100; Sault Ste. Marie, Sault Ste. Marie General Hospital, 1,297,600; Scugog, Community Memorial Hospital, 215,400; Simcoe, Norfolk General Hospital, 402,800; Smiths Falls, Perth and Smiths Falls District Hospital, 688,500; St. Catharines, Hotel Dieu Hospital, 2,257,300; St. Catharines General Hospital, 3,565,400; St. Mary's, St. Mary's Memorial Hospital, 279,800; St. Thomas, St. Thomas-Elgin General Hospital, 425,700; Stratford, Stratford General Hospital, 477,600; Sturgeon Falls, West Nipissing General Hospital, 252,400; Sudbury, Laurentian Hospital, 177,400; Sudbury General Hospital, 930,600; Thunder Bay, Hogarth-Westmount Hospital, 329,400; St. Joseph's General Hospital, 654,900; Thunder Bay Regional Hospital, 1,238,600; Tillsonburg, Tillsonburg District Memorial Hospital, 175,500; Timmins, Timmins and District Hospital, 190,700; Toronto, Baycrest Hospital, 130,500; Centenary Health Centre, 1,325,100; Doctors' Hospital, 713,900; Etobicoke General Hospital, 985,800; Health Sector Training and Adjustment Program, 1,778,895; Hospital for Sick Children, 2,482,100; Mount Sinai Hospital, 3,401,900; North York Branson Hospital, 1,729,300; North York General Hospital, 1,929,400; Princess Margaret Hospital, 1,074,300; Providence Hospital, 339,200; Queen Elizabeth Hospital, 1,188,300; Queensway General Hospital, 858,400; Riverdale Hospital, 1,663,800; St. John's Rehabilitation Hospital, 169,700; St. Joseph's Health Centre, 965,400; St. Michael's Hospital, 5,188,300; Salvation Army Grace Hospital, 157,700; Scarborough General Hospital, 1,785,000; Scarborough Grace General Hospital, 374,800; Sunnybrook Medical Centre, 2,125,000; Toronto East General Hospital, 1,264,700; Toronto Hospital Corporation, 4,822,400; Wellesley Central Hospital, 4,787,800; West Park Hospital, 282,600; Women's College Hospital, 1,721,400; Trenton, Trenton Memorial Hospital, 452,300; Welland, Welland County General Hospital, 1,298,300; Willowdale, Bloorview McMillan, 709,300; Windsor, Hotel-Dieu Grace Hospital, 3,821,900; Windsor Regional Hospital, 2,067,900; Woodstock, Woodstock General Hospital, 614,600; Accounts under \$120,000—6,971,300.

Capital Acquisition and Construction of Fixed Assets (\$3,058,985): Accounts under \$120,000—3,058,985.

Grants to Health and Long Term Care Facilities-Capital (\$80,888,015):

Community Health Centres (\$6,282,586):

Centretown Community Health Centre, 500,000; Flemingdon Health Centre, 240,000; Mary Berglund Community Health Centre, 450,000; North Lambton Community Health Centre, 250,000; Parkdale Community Health Centre, 1,361,713; Regent Park Community Health Centre, 1,260,000; South East Ottawa Community.Resource Centre, 360,000; South Riverdale Community Health Centre, 1,635,873; York Community Services 225,000.

Community Mental Health Centres (\$1,192,882):

Canadian Mental Health Association 1,069,436; Accounts under \$120,000—123,446.

Children's Treatment Centres (\$2,800,000):

Cochrane Temiskaming Children's Centre, 1,100,000; Lansdowne Children's Centre 1,700,000.

Public Hospitals (\$51,020,129):

Cancer Care Ontario, 5,152,879; Chapleau General Hospital, 997,727; Collingwood General and Marine, 1,307,267; Dryden District General Hospital 219,400; Dufferin-Caledon Health Care Corporation, 1,364,318; Guelph General Hospital, 17,319,938; Hamilton Health Sciences Corporation, 696,223; Hotel-Dieu Grace Hospital (Windsor), 500,000; London Health Science Centre, 2,988,776; London Health Sciences Centre, 150,000; Peterborough Civic Hospital, 843,158; Red Lake Margaret Cochenour Memorial Hospital, 124,000; Royal Victoria Hospital 4,300,910; St. Joseph's Care Group 1,979,510; St. Joseph's Health Centre, 470,471; St. Thomas Elgin General Hospital, 297,101; Stevenson Memorial Hospital, 1,206,750; Sudbury Regional Hospital Corporation, 290,233; Sunnybrook Health Science Centre, 5,693,973; Windsor Regional Hospital, 4,481,336; Accounts under \$120,000—636,159.

Long Term Care (\$19,592,418):

Baycrest Centre for Geriatric Care, 5,301,500; Cama Woodlands Nursing Home, 1,200,000; Centre d'Acceuil Champlain, 1,300,000; Fairhaven Home for Senior Citizens, 168,707; Georgetown Memorial Hospital, 1,300,000; Greenwood Court, 750,000; Grey Gables, 3,000,000; Huron Lodge Community Service Board Inc., 2,494,336; Mon Sheong Nursing Home, 1,500,000; Mount Nemo Lodge, 900,000; Ukranian Canadian Care Nursing Home, 750,000; West Bay Aboriginal, 350,000; Accounts under \$120,000—577,875.

Payments made for services and care provided by physicians and practitioners under the Health Insurance Plan, 5,279,011,575.

Medical Review Committee, 2,275,061.

Trillium Drug Program, 34,774,805.

Special Drugs Program (\$83,997,811):

Children's Hospital of Eastern Ontario, 1,313,451; Credit Valley Hospital, 1,472,855; Grand River Hospital Corporation, 1,866,929; Hamilton Health Sciences Corporation, 1,342,612; Hospital for Sick Children, 6,549,393; Hotel-Dieu Grace Hospital, 948,087; Hotel-Dieu Hospital, 1,308,900; Kingston General Hospital, 1,678,524; Laurentian Hospital, 1,785,441; London Health Sciences Centre, 7,624,266; North Bay General Hospital, 177,459; Oakville-Trafalgar Memorial Hospital, 177,427; Orillia Soldiers' Memorial Hospital, 642,498; Oshawa General Hospital, 883,701; Ottawa Civic Hospital, 4,240,936; Ottawa General Hospital, 2,108,499; Plummer Memorial Public Hospital, 470,717; Princess Margaret Hospital, 439,127; Renfrew Victoria Hospital, 239,346; Royal Ottawa (Psychiatric) Hospital, 9,524,770; St. Joseph's Health Centre, 1,111,177; St. Joseph's Hospital, 5,408,287; St. Michael's Hospital, 4,192,153; Scarborough General Hospital, 686,526; Sunnybrook Medical Centre, 9,945,690; Thunder Bay Regional Hospital, 444,857; Toronto Hospital Corporation, 12,654,794; Wellesley Central Hospital, 3,413,480; York Central Hospital, 640,458; Accounts under \$120,000—705,451.

Ontario Drug Benefit Plan, 953,382,582.

Laboratory Proficiency Testing-costs and expenses, 2,059,208.

Mental Health, Community Based (\$191,695,267):

- Ajax, Ajax and Pickering General Hospital, 140,000; Alliston, Stevenson Memorial Hospital, 439,306; Atikokan, Atikokan General Hospital, 209,220;
- Barrie, Community Services Program, 746,119; Royal Victoria Hospital, 1,007,158; Belleville, Belleville General Hospital, 1,280,626; Community Mental Health Program Belleville, 227,096; Mental Health Program of Hastings and Prince Edward County, 644,207; Quinte and Region Community Homes, 516,659; Bracebridge, Community Mental Health Service, 1,554,790; Brampton, Friends and Advocates-Peel, 209,185; Peel Activities Rehabilitation, 1,018,452; Peel Memorial Hospital, 1,779,918; Brantford, Alternatives Activity Centre, 464,808; General Hospital, 915,017; Brantford, Multicultural Mental Health Services, 178,045; Quick Bite Catering, 121,886; Brockville, Brockville Friendship Centre Inc., 522,409; Leeds and Grenville Community Mental Health Program, 494,353; Leeds Grenville Phased Housing, 824,744; Burlington, Joseph Brant Memorial Hospital, 942,404; Summit Halfway House Inc., 515,254;
- Caledon East, Peace Ranch, 402,313; Cambridge, Cambridge Active Self Help, 249,003; Cambridge Memorial Hospital, 908,995; Campbellford, Campbellford Memorial Hospital, 364,336; Chapleau, Chapleau General Hospital, 232,218; Chatham, Kent Community Mental Health Association, 1,363,846; Public General Hospital, 850,951; Rebuilding Your Self-Esteem Support Group, 149,849; Cobourg, Northumberland Health Care Centre, 613,705; Cochrane, Minto Counseling Services, 656,278; Collingwood, General and Marine Hospital, 588,719; Concord, Silverts Clothing for Seniors, 161,783; Cornwall, Cornwall General Hospital, 1,876,773; Supportive Housing, 637,031;
- Downsview, Humber River Regional Hospital, 606,764; Youth Clinical Services, 465,814; Dryden, Dryden District General Hospital, 435,049; Dunnville, True Experience Housing, 166,092; True Experience Work Program, 137,090;
- Etobicoke, Etobicoke Mental Health Centre, 859,066; Family Association for Mental Health (F.A.M.E.), 309,302; Friends and Advocates Centre, 257,145;
- Fonthill, Niagara Housing Program, 687,369; Fort Frances, Anishinabeg Community Counselling Services, 168,388; Canadian Mental Health Step Centre Club House, 431,455; Riverside Health Care Facilities Inc., 739,954; Sunset County Psychiatric Survivors, 145,243;
- Geraldton, North of Superior Community Mental Health Program, 449,148; Goderich, Alexandra Marine and General Hospital, 816,202; Grenville, Tricounty Distress Centre, 137,230; Guelph, Community Links Program, 615,613; Community Mental Health Clinic, 3,165,399; Wellington/Dufferin Homes for Psychiatric Rehabilitation, 296,901;
- Hamilton, Community Social, Vocational and Rehabilitation-Schizophrenia Inc., 1,326,068; Emmaus Project, 178,584; Hamilton-Wentworth District Health Council, 394,577; Hamilton-Wentworth Health Unit, 276,807; Health Promotion Program, 949,748; St. Joseph's Hospital, 2,020,142; Wellington Psychiatric Outreach Program, 396,287; Hawkesbury, Hawkesbury and District General Hospital, 799,810;
- Kapuskasing, Hearst/Kapuskasing/Smooth Rock Counseling Service, 1,104,727; Kenora, Kenora Community Support Program, 508,558; Lake-of-the-Woods District Hospital, 862,610; New Directions Counseling Centre, 275,554; Sacred Circle, 390,287; Kingston, Kingston Friendship Homes Inc., 2,006,236; Kingston General Hospital, 283,498; Psychiatric Survivors Kingston, 120,640; Kirkland Lake, Community Contact/Community Mental Health Association, 311,678; Timiskaming Mental Health Program, 829,959; Kitchener, Achievement in Motion, 190,928; Community Support Services, 1,127,103; Grand River Hospital Corporation, 1,601,403; Waterloo Regional Homes for Mental Health Inc., 883,653; Waterloo Regional Self-help, 175,087;

- Lindsay, Lindsay Level One Supportive Housing Program, 343,561; Ross Memorial Hospital, 964,362; Survivors' Psychiatric Advocacy Network, 143,022; London. Community Integration and Support Services, 270,868; Community Treatment Chatham and Windsor, 438,882; Life Skills and Rehabilitation Program, 176,121; London Health Sciences Centre, 2,190,292; Mercare Homes Inc., 548,998; Parkwood Hospital, 364,291; St. Joseph's Health Centre, 490,688; Thames Valley District Health Council, 337,111; Western Ontario Therapeutic Community Mental Health Services, 2,501,969; Lucan, The Crest Centre (Meadowcrest) Inc., 710,075;
- Markham, Markham Stouffville Hospital, 233,872; Midland, Wendat Community Support Program, 366,531; Milton, Oasis, 312,259; Minden, Haliburton Highlands Health Service Corporation, 410,774; Mississauga, Credit Valley Hospital, 253,644; Mississauga Hospital, 2,636,408; Moosonee, James Bay General Hospital, 446,628;
- Napanee, Lennox and Addington Community Mental Health Services, 394,028; Newmarket, Co-ordinating Advisory Committee, 250,202; York County Hospital, 505,687; York Region Mental Health Service, 392,061; York Region New Directions Program, 642,604; York Support Services Network, 2,032,957; Niagara Falls, Greater Niagara General Hospital, 588,255; North Bay, Adult Case Management Program, 304,972; Flex Support Program, 281,004; Nipissing Social Rehabilitation and Housing Program, 1,089,097; North Bay General Hospital, 159,425; North York, Counseling and Special Needs, 213,076; Friends and Advocacy Centre North York, 300,688; Homes for Special Care, 15,170,885;
- Oakville, Halton Region Health Unit, 536,752; Halton Work Program, 588,558; Oakville Re-entry Homes, 303,154; Oakville-Trafalgar Memorial Hospital, 489,161; Orillia, Orillia Soldiers' Memorial, 639,278; Oshawa, COPE Mental Health Program, 228,622; Case Management Victorian Order of Nurses, 487,727; Community Mental Health Association, Durham Branch, 1,596,540; Oshawa General Hospital, 1,255,857; United Survivors, 120,323; Ottawa, Causeway, 378,900; Children's Hospital of Eastern Ontario, 123,389; Hôpital Montfort, 574,754; Northern Ontario Francophone, 623,549; Ontario Psychiatric Survivor's Alliance of Ottawa-Carleton, 189,884; Ottawa General Hospital, 1,725,119; Ottawa Salus Corporation, 1,081,016; Queensway-Carleton Hospital, 123,389; Regional Case Management Program for Ottawa-Carleton, 1,293,121; Royal Ottawa (Psychiatric) Hospital, 308,558; Social Rehabilitation, 247,249; Owen Sound, Grey Bruce Community Mental Health Corporation, 1,465,425; Grey Bruce Regional Health Centre, 293,291; Union Place, 590,892;
- Pembroke, Pembroke General Hospital, 1,201,727; Renfrew County Health Unit, 393,059; Peterborough, Community Mental Health Association/Peterborough-Group Home, 598,933; Peterborough Civic Hospital, 1,393,583;
- Red Lake, Margaret Cochenour Memorial Hospital, 334,332; Renfrew, Renfrew Victoria Hospital, 152,100; Richmond Hill, Lance Krasman Memorial Centre for Community Mental Health, 269,001; Palmer Home, 137,830; York Central Hospital, 751,902;
- St. Catharines, Community Mental Health Association, St. Catharines and District, 260,800; Niagara Region Health Unit, 904,715; St. Catharines General Hospital, 528,571; St. Thomas, Elgin Community Mental Health Support Services, 679,967; Psychiatric Survivors Network of Elgin, 125,619; Sarnia, Lambton Community Mental Health Adult Services, 1,535,347; Sarnia General Hospital, 405,157; Sault Ste. Marie, Algoma Health Unit, 649,584; Plummer Memorial Public Hospital, 1,692,272; Psychosocial Services Club, 84,477,952; Simcoe, Abel Enterprises, 237,637; Adult Mental Services Simcoe, 842,699; Erie's North Shore Housing, 363,065; Sioux Lookout, Sioux Lookout General Hospital, 286,418; Smiths Falls, Perth and Smiths Falls District Hospital, 768,684; Southampton, Bruce Shoreline Family, 339,267; Stratford, Genesis Community Support, 795,964; Strathroy, S.E.A.R.C.H. Community Services, 344,893; Stratford General Hospital, 913,770; Sturgeon Falls, West Nipissing General Hospital, 333,582; Sudbury, Network North (Sudbury Algoma), 1,955,478; Sudbury General Hospital, 1,623,488; 3-Centre (Community Drop-in Centre), 452,127;
- Thornhill, The Chaitikvan Foundation, 330,468; Thunder Bay, P.A.C.E. Thunder Bay Chapter, 146,987; Alpha Court Mental Health Programs, 1,012,898; Community Mental Health Association-New Foundations, 1,008,274; Dilico Counseling Service Team, 136,394; Nishnawbe Aski Nation, 150,000; Thunder Bay Regional Hospital, 394,478; Timmins, Community Mental Health Association Housing Program, 846,653; Timmins and District Hospital,

521,589; Toronto, Across Boundaries, 314,714; Adjustment into Society Inc., 300,703; Alternatives, 452,432; Among Friends, 165,890; Anglican House, 1,101,962; Applause Community Development Corporation, A-way Express, 439,133; Baycrest Hospital, 493,994; Bayview Community Services, 458,783; Boundless Adventures, 247,935; Canadian Hearing Society, 576,952; Canadian Mental Health Association, 266,679; Centenary Health Centre, 751,549; Clarke Institute of Psychiatry, 275,740; Community Housing Support Services, 344,513; Community Occupational Therapy Association, 3,083,541; Community Resources Consultants, 2,285,416; Consumer Survivor Business Council, 289,939; Consumer/Survivor Development Initiative, 539,834; Depressive and Manic Depressive Association of Ontario, 187,105; East North York Case Management Program, 594,572; Eden Community House, 334,862; Etobicoke General Hospital, 420,934; Fresh Start, 224,829; Gerstein Centre, 1,646,809; Getting in Touch, 152,286; Homeward Mental Health Projects, 271,629; Hong Fook Mental Health Service, 681,839; Houselink Community Homes Inc., 1,537,102; Incest Survivor Counseling, 311,283; Job Quest of Metropolitan 210,069; Madison Avenue Residences, 1,099,201; Margaret Fraser House, 486,116; Mental Health Ontario-Community Development, 1,523,624; Mental Health Program Services, 885,929; Metro Toronto District Health Council, 1,268,312; Mississauga Supportive Housing, 920,721; Mount Sinai Hospital, 121,057; New Dimensions in Community Living, 1,921,567; New Outlook, 592,383; North York General Hospital, 1,449,949; Ontario Association of Distress Centre, 197,623; Ontario Friends of Schizophrenics, 214,078; Opportunity for Advancement, 158,282; Parkdale Activity and Recreation, 931,463; Pilot Place Society, 278,466; Progress Place Clubhouse, 1,377,725; Redirection Through Education, 494,582; Regeneration House, 749,223; St. Christopher House, 277,973; St. Joseph's Health Centre, 440,611; St. Jude Community Homes, 173,985; Salvation Army, 645,413; Scarborough General Hospital, 823,035; Scarborough Grace General Hospital, 246,079; Sistering, 640,582; Street Haven (Joubert House), 122,569; Street Health, 397,371; Sunnybrook Medical Centre, 664,035; Supportive Housing Coalition, 288,201; Toronto East General Hospital, 1,434,680; Toronto Hospital Corporation, 1,575,908; Toronto-Sound Times, 238,241; Trinity Square Cafe, 286,424; West Humber Homes, 2,036,556; West Park Hospital, 230,770; Women's College Hospital, 691,284; Women's Counseling Referral, 304,094; Woodgreen Community Centre 124,900; 416 Drop-in Centre, 350,604;

Vanier, Hebergement Renaissance Inc., 377,124;

Wallaceburg, Sydenham District Hospital, 141,119; Welland, County General Hospital, 277,836; Gateway Residence, 260,431; Oak Centre, 292,088; Whitby, Colborne Community Services, 1,125,001; Wiarton, Bruce Peninsula Co-op Residence, 405,515; Windsor, Hotel-Dieu Grace Hospital, 547,573; Programmed Activity for Therapy and Health, 338,382; Rehabilitation, Residential and Support Services, 2,190,961; Windsor Hospital, 753,150; Woodstock, Community Support Services, 387,959; General Hospital, 366,607; Accounts under \$120,000—9,952,729.

Payments from Other Ministries, Activities, and Agencies (\$1,085,545):

Toronto, Ontario Women's Directorate, 943,734; Accounts under \$120,000—141,811.

Ontario Mental Health Foundation, 390,151.

Grants to Compensate for Municipal Taxation, 179,475.

Specialty Psychiatric Hospital Services (\$90,353,088):

Addictions and Mental Health Corporation, 10,822,878; Clarke Institute of Psychiatry, 28,597,976; Homewood Health Centre, 20,966,547; Institute of Psychotherapy, 639,724; Network North (Sudbury Algoma), 6,156,579; Royal Ottawa (Psychiatric) Hospital, 23,169,384.

Health Promotion (\$11,934,883):

Barrie, Best Start Barrie, 450,000; Brantford, Commitment to a Healthier Brant, 278,266; North Bay, North Bay Focus Community Coalition, 129,850; North York, Health Promotion Branch, 358,798; Ottawa, Ottawa-Carleton Regional Health Unit, 123,326; Program Training and Consultation Centre, 400,000; Sault Ste. Marie, Sault Ste. Marie Anti-drug Focus Committee, 146,700; Algoma Best Start, 450,000; Toronto, City of, 193,366; Black Creek Focus Community Coalition, 190,650; Council for a Tobacco Free Ontario, 331,915; Metropolitan Toronto Reference Library, 245,000; Ministries: Community and Social Services, 1,285,845; Ontario Physical and Health Education

Association, 615,125; Ontario Prevention Clearing House, 1,655,687; Ontario Public Health Association, 756,270; Parkdale Focus Community Coalition, 128,200; Participaction, 145,000; Self Help Clearinghouse, 167,499; Smoking and Health Action Foundation, 314,545; University of Toronto, 667,385; Windsor, Windsor-Essex County Health Unit, 120,000; Accounts under \$120,000—2,781,456.

Underserviced Area Plan (\$16,495,965):

Dr. B. Abounassar, 226,706; Dr. G. Bedard, 140,481; Canadian National Institute for the Blind, 147,815; Chapleau General Hospital, 202,820; Extended Campus Program, 129,158; Geraldton District Hospital, 140,833; Lady Dunn General Hospital, 272,130; Lake of the Woods District Hospital, 352,901; Leamington District Memorial Hospital, 128,129; McKellar General Hospital, 134,277; Ministries: Community and Social Services, 170,000; Nipigon District Memorial Hospital, 271,803; Northern Outreach Program, 734,623; Northwestern Health Unit, 230,969; Ontario Medical Association, 1,550,000; Parry Sound District General Hospital, 254,999; M. L. Rogelstad, 191,693; Rutherford and George, Township of, 183,052; St. Joseph's General Hospital, 126,852; Sensenbrenner Hospital, 122,012; Thunder Bay Regional Hospital, 169,546; The Wright Clinic, 122,297; Accounts Under \$120,000—10,532,869.

Payments from Other Ministries, Activities and Agencies (\$40,000): Northern Development and Mines, 40,000.

Northern Travel, 8,583,933.

Independent Health Facilities, 11,382,826.

Community Health Centres (\$83,889,794):

Aboriginal Healing and Wellness, 6,500,000; Access Alliance Multicultural, 1,534,152; Anishnawbe Health Toronto, 1,350,341; Association of Ontario Health Centres, 320,808; The Barbara Black Centre for Youth Resource, 714,300; Barrie Community Health Centre, 1,120,060; Bernard Bethel Centre of Creative Living, 274,226; Better Beginning, Better Futures, 1,400,000; Black Creek Community Health Centre, 1,545,964; Canadian Diabetes Association, 320,000; Carlington Community Resources Centre, 1,555,486; Centre de Santé communautaire de l'Estrie, 1,665,436; Centre de Santé communautaire de Sudbury, 811,163; Centre Medico-Sociale communautaire (Toronto) Inc., 1,492,851; Centretown Community Health Centre Inc., 2,534,045; Centre de Santé communautaire du Niagara, 900,850; Davenport-Perth Neighbourhood Centre, 1,459,000; East End Health Services, 1,562,833; East Parry Sound Health and Services Centre, 516,727; Flemingdon Health Centre, 2,370,781; Guelph Community Health Centre, 1,122,689; The Health Station (Yonge and Eglinton), 731,991; Lakeshore Area Multi-Service Project (LAMP), 1,929,940; Lang's Farm Village Association, 521,197; Lawrence Heights Medical Centre, 1,781,379; London Intercommunity Health Centre, 1,208,072; Longlac Community Health Centre, 405,419; Mary Berglund Family Clinic, 989,162; Merrickville District Community Health, 955,241; Misiway Eniniwuk Health Centre, 656,299; North Hamilton Community Health Centre, 1,914,198; North Kingston Community Health Centre, 1,444,136; North Lambton Community Health Centre, 802,030; North Lanark Community Health Centre, 808,234; F. O'Leary, 1,285,280; Ogden East-End Community Health Centre, 691,523; Parkdale Community Health Centre, 2,165,565; Pinecrest-Queensway Health and Community, 1,518,335; Planned Parenthood of Toronto, 1,020,803; Portland District, 729,418; Regent Park Community Health Centre, 2,154,120; Rexdale Community Health Centre, 692,375; Sandwich Community Health Centre, 1,390,231; Sandy Hill Community Health Centre, 4,380,383; Somerset West Community Health Centre, 2,679,233; South East Ottawa Residential Centre, 1,586,229; South Oshawa Community Development Project, 1,238,556; South Riverdale Community Health Centre, 2,266,057; Southern Ontario Aboriginal Diabetes Initia, 454,000; Stonegate Community Association, 1,071,432; Teen Health Centre, 1,197,460; Temiskaming Community Health Centre, 860,895; Tweed and District Community Health Centre, 927,546; Wesley Urban Ministries, 985,771; West Central Community Health Centres of Toronto, 1,968,380; West Central Youth Program, 886,524; West Elgin Community Health Centre, 434,321; West Hill Community Services, 919,353; Whole Centre for Women's Health of Toronto, 1,736,483; Woolwich Community Health Centre, 1,018,372; York Community Services Centre, 1,770,258; Accounts under \$120,000—641,881.

Midwifery Services (\$8,826,130):

Lawrence Heights Community Health Centre, 883,856; Lebel Midwifery Care Organization of Ontario, 7,838,560; Accounts under \$120,000—103,714.

Northern Diabetes Health Network (\$4,171,330): Northern Canadian Diabetes Association, 4,171,330.

Substance Abuse Programs (\$94,981,832):

Addiction Assessment Services of Brant, 393,512; Addiction Assessment Services of Ottawa-Carleton, 553,778; Addiction Outreach for Muskoka, 361,301; Addiction Research Foundation, 1,203,956; Addiction Services of Eastern Ontario, 1,757,487; Addictions and Mental Health Services Corporation, 379,764; Addictions Training Assessment, 752,870; Alcohol and Drug Services of Thames Valley, 396,555; Alcohol and Drug Treatment Centre Niagara, 348,587; Alcohol Referral Centre of Kingston, 385,853; Alcontrol Homes, 348,435; Algoma Health Unit, 347,721; Alpha House, 293,338; Alternatives for Youth, 604,235; Amethyst Womens Addictions Centre, 509,425; Anglican House, 347,111; Anishnable Naadmaagi Gamig, 297,066; Bold-Park Lodge Inc. Mary Ellis Program, 154,101; Brant Alcove Rehabilitation Services Inc., 191,384; Brentwood Recovery Home, 1,246,562; Breton House, 318,341; The Brock Cottage Inc., 585,363; Buenavista on the Rideau, 432,190; Canadian Foundation on Compulsive Gambling, 291,013; Caritas Project, 329,541; Carleton Place Alwood Recreation, 544,762; Centretown Community Health, 322,837; Clarissa Manor, 174,120; The College of Physicians and Surgeons, 130,404; Community Addictions Outreach Program, 533,967; Community Older Persons Alcohol Program, 287,087; Crossroads Centre Inc., 694,640; Del-Art Manor Inc., 196,459; Destiny Manor Outpatient Services, 331,002; Dilico Counselling Service Team, 352,399; Doctors' Hospital, 1,059,931; Donwood Institute, 1,480,033; Drug and Alcohol Registry Treatment Centre, 2,293,605; Elliot Lake Family Life Centre, 251,284; Empathy House, 333,461; Fourcast Incorporated Substance Abuse, 481,563; G and B House, 282,997; Grand River Hospital Corporation, 703,472; Grey Bruce Community Mental Health Corporation, 742,677; Grey Bruce Regional Health Centre, 1,079,541; Haldimand-Norfolk Health Unit, 475,888; Half-Way House Inc., 554,023; Halton Alcohol and Drug Addiction, 727,044; Halton Recovery House Inc., 302,001; Hamilton Health Sciences Corporation, 787,050; Hamilton-Wentworth Health Unit, 512,891; Harmony House Inc., 368,758; Harvest House, 332,400; Homewood Health Centre, 1,093,545; Hope Place for Women's Treatment Centre, 575,568; Hospital for Sick Children, 264,000; Hotel Dieu Hospital, 1,928,425; House of Friendship of Kitchener, 328,656; House of Sophrosyne, 462,165; House of Welcome Incorporation, 184,731; Humber River Regional Hospital, 488,041; Huron Addiction Assessment Referral, 267,920; James Street Recovery Program, 251,128; Jean Tweed Treatment Centre, 1,308,730; Jubilee Centre, 559,535; K.A.R. - Youth Addictions Healing Centre, 392,227; La Maison Renaissance Inc., 659,221; Lake of the Woods District Hospital, 998,191; Lakehead Regional Family Centre, 171,596; Lennox and Addington Addiction Services, 308,811; Life Skills and Rehabilitation Program, 365,336; Mackay Manor Inc., 284,574; Maison Arc-en-Ciel, 423,601; Maison Fraternite, 1,512,843; Maplewood Counselling (Woodstock) Inc., 195,213; Margaret Cochenour Memorial Hospital, 133,909; Ministries: Community and Social Services, 541,009; Mission Services Men's Residence, 293,623; Network North (Sudbury Algoma), 2,481,274; Newmarket Addiction Services York Region, 707,776; Niagara Alcohol and Drug Assessment Services, 564,461; Norfolk General Hospital, 711,934; North Bay General Hospital, 2,188,828; North Cochrane Addiction Service Centre, 606,724; North of Superior Community Mental Health Program, 274,356; Northern Residential Treatment Program, 690,150; Ontario Federation of Indian Friendship Centre, 563,366; Options for Change, 276,940; Oshawa General Hospital, 1,266,734; Parkdale Community Health Centre, 675,027; Pathways Alcohol and Drug Counselling Service, 242,540; Pedahbun Lodge, 377,850; Peel Addiction Referral Centre Inc., 465,905; Peel Memorial Hospital, 1,267,167; Perth Addiction Centre Inc., 361,158; Plummer Memorial Public Hospital, 937,341; Port Colborne General Hospital, 1,577,502; Public General Hospital, 465,858; Renascent Fellowship, 2,158,767; Renfrew Victoria Hospital, 279,126; Revered Tommy Beardy Memorial, 350,210; Rideauwood Addiction and Family Services, 734,332; Riverside Health Care Facilities Inc., 153,480; Rockhaven, 347,583; Royal Ottawa (Psychiatric) Hospital, 962,144; Royal Victoria Hospital, 787,930; Sacred Circle, 213,397; St. Joseph's General Hospital, 4,045,223; St. Joseph's Health Centre, 1,293,841; St. Joseph's Hospital, 612,990; St. Mary's General Hospital, 637,892; St. Michael's Halfway Houses, 604,903; St. Michael's Hospital, 706,198; St. Vincent de Paul Ozanam, 296,900; The Salvation Army, 4,191,001; Sarnia General Hospital, 497,818; Sault Ste. Marie Alcohol Recovery Home Inc., 351,915; Serenity House Inc., 435,721; Sexual Assault Counselling Program, 372,496; Simcoe

Muskoka Parry Sound Recovery Homes, 386,477; Simcoe Outreach Services, 649,540; Sioux Lookout General Hospital, 457,382; Sisters of Charity of Ottawa Hospital, 882,401; Smooth Rock Falls Hospital, 632,454; Sobriety House, 175,299; South Cochrane Addiction Service, 375,063; Stonehenge Therapeutic Community, 687,951; Street Haven (Joubert House), 258,450; Sudbury Addiction Treatment Program, 262,702; Three C's Reintroduction Centre, 319,236; Thunder Bay Alcohol Addiction Rehabilitation Follow-up, 259,145; Timiskaming Mental Health Program, 188,387; Toronto East General Hospital, 1,009,594; Toronto Hospital Corporation, 814,572; Transition House, 347,651; Tri-County Addictions, 694,158; Turning Point Incorporated, 423,489; The Vitanova Foundation, 327,527; Wayside House of Hamilton, 457,718; Wayside House of St. Catharines, 377,246; Weechi it Win Family Services Inc., 215,000; West Nipissing General Hospital, 143,471; Westover Treatment Centre, 1,090,950; Windsor Regional Hospital, 955,381; YMCA Metropolitan Toronto Youth Substance Abuse, 747,858; Youth Clinical Services, 124,544; Youth Drug and Alcohol Treatment Centre, 478,204; 416 Addiction Case Management Program, 272,337; Accounts Under \$120,000—1,072,504.

Addiction Research Foundation, 30,350,462.

Official Local Health Agencies (\$148,703,296):

Belleville, Hastings and Prince Edward, 2,377,174; Bracebridge, Muskoka-Parry Sound Health Unit, 1,940,330; Brampton, Peel Regional Health Unit, 8,846,715; Brantford, Brant County District Health Unit, 1,978,419; Brockville, Leeds Grenville and Lanark, 2,454,110; Chatham, Kent-Chatham Health Unit, 1,507,827; Clinton, Huron County Health Unit, 951,624; Cornwall, Eastern Ontario Health Unit, 3,091,598; Etobicoke, City of Etobicoke Health Unit, 2,105,819; Fergus, Wellington-Dufferin-Guelph Health Unit, 2,691,328; Hamilton, Hamilton-Wentworth Health Unit, 7,869,612; Kenora, Northwestern Health Unit, 2,707,217; Kingston, Kingston Frontenac Lennox and Addington, 3,077,579; Kirkland Lake, Timiskaming Health Unit, 884,453; Kitchener, Waterloo Region Health Unit, 5,645,969; London, Middlesex-London Health Unit, 5,936,295; Midhurst, Simcoe County District Health Unit, 4,388,842; Ministries: Community and Social Services, 5,100,000; Newmarket, York Region Health Unit, 5,024,983; North Bay, North Bay and District Health Unit, 1,990,223; Oakville, Halton Region Health Unit, 3,489,026; Oshawa, Durham Region Health Unit, 4,603,461; Ottawa, Ottawa-Carleton Region Health Unit, 10,259,376; Owen Sound, Bruce-Grey-Owen Sound Health Unit, 2,224,286; Pembroke, Renfrew County Health Unit, 2,132,289; Peterborough, Peterborough County Health Unit, 1,832,111; Point Edward, Lambton Health Unit, 1,839,412; Port Hope, Haliburton Kawartha Pine Ridge, 2,665,358; St. Catharines, Niagara Region Health Unit, 4,463,110; St. Thomas, Elgin-St. Thomas Health Unit, 1,394,935; Sault Ste. Marie, Algoma Health Unit, 2,508,627; Scarborough, Scarborough, City of, 3,558,766; Simcoe, Haldimand-Norfolk Health Unit, 1,599,549; Stratford, Perth District Health Unit, 1,181,458; Sudbury, Sudbury and District Health Unit, 4,080,417; Thunder Bay, Thunder Bay District Health Unit, 3,175,226; Timmins, Porcupine Health Unit, 2,358,962; Toronto, Borough of East York Health Unit, 2,245,605; City of York Health Department, 1,050,056; Toronto City Health Department, 10,550,375; Willowdale, North York Health Department, 5,370,167; Windsor, Metro Windsor Essex Health Unit, 4,620,396; Woodstock, Oxford County Health Unit, 1,344,150;

Payments from Other Ministries, Activities and Agencies (\$413,939): Accounts under \$120,000—413,939.

Family Planning (\$14,116,373):

Belleville, Hastings and Prince Edward, 323,246; Bracebridge, Muskoka-Parry Sound Health Unit, 184,838; Brampton, Peel Regional Health Unit, 876,362; Brantford, Brant County District Health Unit, 280,965; Brockville, Leeds Grenville and Lanark, 270,219; Chatham, Kent-Chatham Health Unit, 150,370; Cornwall, Eastern Ontario Health Unit, 254,799; Etobicoke, City of Etobicoke Health Unit, 249,058; Fergus, Wellington-Dufferin-Guelph Health Unit, 291,603; Hamilton, Hamilton-Wentworth Health Unit, 530,520; Kenora, Northwestern Health Unit, 239,655; Kingston, Kingston Frontenac Lennox and Addington, 224,984; Kitchener, Waterloo Region Health Unit, 446,891; London, Middlesex-London Health Unit, 394,978; Midhurst, Simcoe County District Health Unit, 469,934; Newmarket, York Region Health Unit, 379,443; North Bay, North Bay and District Health Unit, 270,987; Oakville, Halton Region Health Unit, 227,041; Oshawa, Durham Region Health Unit, 283,518; Ottawa, Ottawa-Carleton Region Health Unit, 666,420; Owen Sound, Bruce-Grey-Owen Sound Health Unit, 193,026; Peterborough, Peterborough County Health Unit, 259,322; Point Edward, Lambton Health Unit, 241,872; Port Hope, Haliburton

Kawartha Pine Ridge, 186,013; St. Catharines, Niagara Region Health Unit, 394,907; Sault Ste. Marie, Algoma Health Unit, 294,330; Scarborough, City of Scarborough, 576,862; Simcoe, Haldimand-Norfolk Health Unit, 157,193; Sudbury, Sudbury and District Health Unit, 391,895; Thunder Bay, Thunder Bay District Health Unit, 394,915; Timmins, Porcupine Health Unit, 287,440; Toronto, Borough of East York Health Unit, 488,781; City of York Health Department, 181,155; Toronto City Health Department, 1,499,302; Willowdale, North York Health Department, 493,790; Windsor, Metro Windsor Essex Health Unit, 408,169; Woodstock, Oxford County Health Unit, 147,072; Accounts Under \$120,000—504,498.

Speech and Audiology (\$8,592,084):

Bracebridge, Muskoka-Parry Sound Health Unit, 315,543; Carleton Place, Carleton Place and District Memorial, 200,000; Kenora, Northwestern Health Unit, 357,641; Kingston, Kingston Frontenac Lennox and Addington, 207,513; Kirkland Lake, Timiskaming Health Unit, 240,439; Mississauga, Erinoak, 2,095,000; North Bay, North Bay and District Health Unit, 170,318; North York, the Aphasia Centre, 495,447; Speech Foundation of Ontario, 581,927; Ottawa, Pinecrest-Queensway Health and Community, 800,000; Owen Sound, Grey Bruce Regional Health Centre, 184,000; St. Catharines, Niagara Peninsula Children's Centre, 175,000; Sault Ste. Marie, Algoma Health Unit, 243,073; Simcoe, Haldimand-Norfolk Health Unit, 148,565; Stouffville, York-Durham Aphasia Centre, 124,765; Thunder Bay, Thunder Bay District Health Unit, 350,947; Timmins, Porcupine Health Unit, 322,607; Toronto, Canadian Hearing Society, 645,826; The Hanen Centre, 259,000; Waterloo, The Rotary Centre, 537,000; Accounts Under \$120,000—137,473.

Outbreaks of Disease-costs and expenses (\$38,901,541):

Government Pharmacy Account, 32,123,279; Hospital for Sick Children, 295,631; London Health Sciences Centre, 180,298; National Food Distribution Centre, 761,730; Specialty Food Shop, 126,601; Accounts Under \$120,000—6,279,187.

Payments from Other Ministries, Activities and Agencies (\$718,033): Connaught Laboratories Ltd., 718,033, Smithkline Beecham Pharma, 147,152.

AIDS Prevention and Control (\$17,361,132):

Brampton, Peel Regional Health Unit, 396,174; Chatham, Kent-Chatham Health Unit, 135,312; Guelph, AIDS Committee of Guelph and Wellington, 169,616; Hamilton, AIDS Network for Dialogue and Support, 318,965; Hamilton-Wentworth Health Unit, 372,854; Kingston, Kingston AIDS Project, 160,957; Kingston Frontenac Lennox and Addington, 194,661; Kitchener, AIDS Committee Cambridge, Kitchener, Waterloo, 168,822; Waterloo Regional Health Unit, 388,739; London, AIDS Committee of London, 464,733; Middlesex-London Health Unit, 223,143; Midhurst, Simcoe County District Health Unit, 185,189; Newmarket, York Regional Health Unit, 244,892; North Bay, AIDS Committee of North Bay, 137,880; Ottawa, AIDS Committee of Ottawa, 429,261; Ottawa-Carleton Regional Health Unit, 392,125; Ottawa General Hospital, 200,000; Somerset West Community Health Centre, 153,025; Peterborough, Peterborough AIDS Resource Network, 171,802; St. Catharines, AIDS Niagara, 180,157; Niagara Region Health Unit, 308,338; Scarborough, City of Scarborough, 128,961; Sudbury, AIDS Committee of Sudbury, 362,681; Sudbury and District Health Unit, 273,388; Thunder Bay, AIDS Committee of Thunder Bay, 342,150; Thunder Bay District Health Unit, 130,126; Toronto, AIDS Committee of Toronto, 502,280; Addiction Research Foundation, 353,453; Anglican House, 193,114; Black Coalition for AIDS Prevention, 148,125; Casey House Hospice Inc., 138,292; Community AIDS Treatment Information Exchange, 206,731; Fife House Foundation Inc., 252,360; Hemophilia Ontario, 313,085; Ontario AIDS Network, 553,127; Sunnybrook Medical Centre, 380,000; The Teresa Group Child and Family Aid, 124,093; Toronto City Health Department, 1,160,881; Toronto People with Aids Foundation, 347,869; University of Toronto, 500,220; Two-Spirited People of the First Nation, 338,941; The Wellesley Central Hospital, 552,322; Willowdale, North York Health Department, 195,206; Windsor, Aids Committee of Windsor, 273,746; Metro Windsor Essex Health Unit, 210,826; Accounts Under \$120,000-3,982,510.

Tuberculosis Prevention-costs and expenses (\$1,540,147):

Government Pharmacy Account, 1,301,442; Accounts under \$120,000—238,705.

Venereal Disease Control (\$231,629):

Government Pharmacy Account 191,207; Accounts under \$120,000-40,422.

Association of Local Public Health Agencies, 198,285.

Ontario Council on Community Health Accreditation (\$67,165): Accounts under \$120,000—67,165.

Ontario Public Health Association (\$65,000): Accounts under \$120,000—65,000.

Payments to Ambulance Services Local Governments (\$31,125,496):

Dubreuilville, Dubreuilville Volunteer Ambulance, 149,927; Longlac, Longlac Volunteer Ambulance Service, 137,246; Noelville, Noelville Ambulance Service, 270,833; St. Edmunds, St. Edmunds Volunteer Ambulance Service, 155,068; Sioux Narrows, Township of Sioux Narrows, 122,362; South River, South River Ambulance Service, 306,157; Temagami, Temagami Ambulance Service, 242,577; Timmins, Timmins, Corporation of, the City of, 264,279; Toronto, Municipality of Metro Toronto Ambulance, 28,532,373; Wasaga Beach, Town of Wasaga Beach, 621,902; White River, White River Ambulance, 203,126; Accounts under \$120,000—119,646.

Payments for Ambulance Operations and Related Emergency Services (\$197,573,264):

Ajax, Ajax and Pickering General Hospital, 2,350,429; Alexandria, Alexandria and District Ambulance, 438,582; Alfred, Alfred and District Ambulance Service, 281,973; Alliston, Stevenson Memorial Hospital, 681,739; Almonte, Almonte General Hospital, 396,478; Amherstburg, Amherstburg Anderson Ambulance Service, 456,054; Ancaster, Town of Ancaster Ambulance Service, 431,873; Apsley, Apsley Volunteer Ambulance Service, 134,978; Atikokan, Atikokan General Hospital, 289,974;

Bancroft, 674109 Ontario Inc., 813,172; Barrie, Royal Victoria Hospital, 3,275,974; Uxbridge/Stouffville Ambulance Service, 1,458,062; Barry's Bay, St. Francis Memorial Hospital, 496,463; Beaverton, Beaverton Ambulance Service, 3,389,259; Belleville, City Ambulance of Quinte Limited, 2,319,011; LaSalle Ambulance Service, 613,985; Blind River, St. Joseph's Health Centre, 428,984; Bobcaygeon, Bobcaygeon Ambulance Service, 532,719; Bolton, Bolton and District Ambulance, 355,729; Bracebridge, Muskoka Ambulance Service, 2,051,133; Bradford, Lewis Ambulance Service, 620,063; Brampton, Peel Memorial Hospital, 189,190; Brantford, Brant County Ambulance, 2,456,993; Brigden, S. B. Brigden and District Ambulance Ltd., 570,943; Brockville, Brockville General Hospital, 823,071; Burlington, Joseph Brant Memorial Hospital, 380,709;

Calgary, Shell Canada Products Ltd., 253,445; Cambridge, Cambridge Memorial Hospital, 1,985,931; Campbellford, Campbellford Memorial Hospital, 928,051; Carleton Place, Carleton Place/Richmond Ambulance Service, 1,091,923; Chapleau, Chapleau General Hospital, 241,674; Chatham, Chatham and District Ambulance, 2,879,197; Cochrane, Lady Minto Hospital, 361,412; Colborne, Rutherford's Ambulance Service, 299,658; Collingwood, Collingwood District Ambulance Service Inc., 1,232,611;

Dashwood, Hoffmans Ambulance Service, 473,983; Deep River, Deep River Hospital, 289,487; Delhi, Murphy Ambulance Service, 331,543; Dryden, Dryden District General Hospital, 436,101; Dunnville, Haldimand War Memorial Hospital, 392,146;

Earlton, Earlton Airways Ltd., 141,454; Elliot Lake, Elliot Lake Ambulance Services, 864,696; Englehart, Englehart and District Hospital, 271,898; Espanola, Espanola General Hospital, 179,323;

Forest, Forest District Ambulance Service, 629,390; Fort Frances, Fort Frances Air, 577,082; Riverside Health Care Facilities Inc., 1,272,077;

Gananoque, Gananoque Provincial Service, 664,596; Garson, 878455 Ontario Ltd. (Airmed Canada), 2,149,674; Georgetown, Georgetown Volunteer Ambulance, 285,620; Geraldton, Geraldton Emergency Services, 359,078;

Glencoe, Lambton Middlesex/Glencoe, 797,303; Goderich, Alexandra Marine and General Hospital, 615,390; Gore Bay, Gore Bay Ambulance Service, 205,449; Gravenhurst, Air Muskoka, 493,051; Grimsby, West Lincoln Ambulance Service, 832,861; Guelph, Royal City Ambulance, 2,202,282;

Hagersville, West Haldimand General Hospital, 644,181; Haileybury, Buffam Ambulance Service, 882,354; Hamilton, 501781 Ontario Ltd., 133,843; Fleetwood Ambulance Service, 3,584,979; Hamilton Health Sciences Corporation, 874,562; Hamilton-Wentworth District Health Council, 131,122; Superior Ambulance Service, 5,125,381; Hanover, Hanover and District Hospital, 530,464; Harrow, Harrow Ambulance Service Ltd., 505,760; Hawkesbury, Noel Ambulance Service, 1,018,853; Hearst, Commercial Aviation, 949,932; Notre Dame Hospital, 427,692; Hornepayne, Hornepayne Community Hospital, 214,955; Huntsville, Huntsville District Memorial Hospital, 1,063,060;

Ignace, Mary Berglund Community Health Centre, 166,944; Iroquois Falls, Anson General Hospital, 397,664;

- Kanata, Arnprior and Kanata Ambulance, 1,603,248; Kapuskasing, Sensenbrenner Hospital, 543,343; Kenora, Lake-of-the-Woods District Hospital, 1,514,422; Walsten Air Service, 606,082; Kingston, Kingston Frontenac Lennox and Addinton Health Unit, 150,606; Kirkland Lake, Kirkland Lake and District Hospital, 698,894; Kitchener, Kitchener-Waterloo Regional Ambulance, 3,186,744; Kleinburg, National Helicopters Inc., 560,692;
- Langton, Verhoeve Ambulance Service, 220,936; Leamington, Sun Parlour Emergency Service Inc., 3,294,033; Sun Parlour Ambulance Service, 133,050; Lindsay, Lakeshore Emergency Service Inc., 1,717,875; Lindsay and District Ambulance, 2,279,763; Listowel, Listowel Memorial Hospital, 390,764; Little Current, Espanola Ambulance Service, 556,448; Manitoulin Ambulance Service, 1,236,705; London, Craig Evans Corporation Flight Exec, 950,168; London Health Sciences Centre, 617,403; Thames Valley Ambulance Service, 5,726,604; Thames Valley Medic-aid Ltd., 133,843; Lucan, Lucan Ambulance Service Limited, 270,629; Lyndhurst (Elgin), North Leeds Ambulance Service, 415,221;
- Mactier, Jordan's Ambulance Service, 265,738; Manitouwadge, Manitouwadge General Hospital, 284,535; Marathon, Wilson Memorial General Hospital, 351,568; Markdale, Centre Grey General Hospital, 354,119; Markham, Markham Stouffville Hospital, 211,190; Matheson, Bingham Memorial Hospital, 200,059; Mattawa, Mattawa General Hospital, 244,310; Meaford, Meaford General Hospital, 475,046; Midland, Midland and District Ambulance, 1,257,530; Millgrove, Danver Ambulance Service, 1,392,592; Mississauga, Samaritan Air Service Ltd., 687,188; Skycharter Ltd., 367,882; Moosonee, James Bay General Hospital, 1,116,540; Mount Forest, Mount Forest Ambulance Service, 890,419;
- Newmarket, York County Hospital, 1,396,845; Niagara Falls, Greater Niagara General Hospital, 431,094; Niagara on the Lake, Niagara-on-the-lake General Hospital, 407,631; Nipigon, Nipigon District Memorial Hospital, 4,495,369; Nobleton, Nobleton Ambulance Association, 894,032; North Bay, North Bay General Hospital, 2,976,455; North York, Imperial Oil, 1,061,400; Northbrook, Northbrook Area Volunteer Ambulance Service, 162,539;
- Oakville, District of Halton and Mississauga, 8,599,043; Orangeville, Dufferin-Caledon Health Care Corporation, 1,389,838; Oshawa, Oshawa General Hospital, 309,646; Ottawa, Ottawa Civic Hospital, 272,373; Ottawa General Hospital, 934,147; Sisters of Charity Ottawa Hospital, 1,947,245; Owen Sound, Grey Bruce District Health Council, 123,298; Grey Bruce Regional Health Centre, 141,372; Owen Sound Emergency, 2,826,766;
- Palmerston, Palmerston General Hospital, 523,983; Parham, Parham Ambulance Service Inc., 453,979; Parkhill, North Middlesex Ambulance Ltd., 303,077; Parry Sound, West Muskoka-Parry Sound District Health Council, 130,934; West Parry Sound Health Centre, 1,437,883; Pembroke, Pembroke General Hospital, 1,364,473; Petawawa, Upper Ottawa Valley Ambulance, 421,417; Peterborough, Peterborough Civic Hospital, 3,240,681; Petrolia, Petrolia and District Ambulance Service, 527,945; Pickle Lake, Pickle Lake Volunteer Ambulance, 122,862; Port Colborne, Port Colborne Ambulance Service, 1,236,520; Port Rowan, Medical Centre Management Board Ambulance Service, 271,612; Prescott, Osgoode and District Ambulance, 438,083;

St. Catharines, Hotel Dieu Hospital, 6,402,388; St. Lawrence and District Ambulance, 5,604,208; Red Lake, Margaret Cochenour Memorial Hospital, 545,010; Rockland, Rockland and Orleans Ambulance Service, 1,715,240; Rodney, Rodney Ambulance Service Limited, 605,062; St. Mary's, St. Mary's Memorial Hospital, 284,696; St. Thomas, St Thomas Elgin General Hospital, 1,143,014; Sarnia, Sarnia General Hospital, 1,407,960; Sault Ste. Marie, Plummer Memorial Public, 2,738,237; Schreiber, North Shore Ambulance Service, 175,603; Seaforth, Seaforth and Clinton Ambulance Service Ltd., 735,129; Simcoe, Green's Ambulance Service, 1,658,299; Sioux Lookout, Sioux Lookout General Hospital, 760,898; Smith Falls, Perth and Smith Falls District Hospital, 730,624; Smithville, Book Ambulance, 365,454; Smooth Rock Falls, Smooth Rock Falls Hospital, 163,630; Stratford, Stratford Ambulance Service, 516,520; Stratford General Hospital, 556,805; Strathroy, Denning Brothers Ambulance Service, 739,532; Streetsville, Lee Ambulance Service Limited, 1,329,138; Sturgeon Falls, West Nipissing General Hospital, 609,807; Sudbury, Sudbury and District Ambulance Service, 4,318,751; Sudbury General Hospital, 341,387; 900378 Ontario Ltd., 151,828;

Terrace Bay, McCausland Hospital, 312,679; Thedford-Gilpin, 696233 Ontario Ltd., 243,236; Thunder Bay, Bearskin Airlines, 385,903; Thunder Airlines Ltd., 417,691; Thunder Bay Regional Hospital, 952,563; Tillsonburg, Tillsonburg District Memorial Hospital, 698,132; Timmins, Huisson Aviation (1989) Limited, 3,823,357; Porcupine Area Ambulance, 1,898,898; Timmins and District Hospital, 419,812; Toronto, Canadian Institute for Health, 233,000; Michener Institute, 430,016; Ontario Council of the Order of St. John, 352,037; Ontario Public Health Association, 200,000; Sunnybrook Medical Centre, 1,847,528; Trenton, Trenton District Ambulance Service, 901,056;

Walkerton, County of Bruce General Hospital, 801,776; Wallaceburg, Sydenham District Hospital, 806,723; Wawa, Lady Dunn General Hospital, 258,641; Whitby, Whitby Ambulance Service, 2,470,494; Wiarton, Bruce Peninsula Health Service, 438,636; Windsor, Hotel-Dieu Grace Hospital, 481,095; Wingham, Wingham and District Hospital, 527,863; Winnipeg, Diners Club Enroute, 225,748; Ministic Air Limited, 301,060; Woodstock, Woodstock Ambulance Service, 1,991,733;

Zurich, Zurich Ambulance Service, 341,957; Accounts under \$120,000—1,836,007.

District Health Councils (\$19,440,489):

Barrie, Simcoe County, 636,040; Belleville, Hastings and Prince Edward Counties, 421,306; Brampton, Peel, 648,752; Brantford, Brant County, 544,576; Chatham, Kent County, 455,614; Cornwall, Eastern Ontario, 617,247; Fonthill, Niagara, 410,948; Guelph, Wellington-Dufferin, 373,500; Hagersville, Haldimand-Norfolk, 414,419; Hamilton, Hamilton-Wentworth, 681,463; Keewatin, Kenora Rainy River, 552,203; Kingston, Kingston Frontenac Lennox and Addington, 827,585; London, Thames Valley, 665,005; Mitchell, Huron Perth, 352,929; Newmarket, York Region, 488,568; North Bay, Nipissing, 570,335; Oakville, Halton, 979,142; Ottawa, Ottawa-Carleton, 1,064,675; Owen Sound, Grey Bruce, 660,200; Parry Sound, West Muskoka-Parry Sound, 594,865; Pembroke, Renfrew County, 558,852; Peterborough, Haliburton-Kawartha Pine Ridge, 991,071; Sarnia, Lambton, 418,322; Sault Ste. Marie, Algoma, 522,138; Smiths Falls, Rideau Valley, 476,247; Sudbury, Manitoulin-Sudbury, 518,002; Thunder Bay, Thunder Bay, 471,914; Timmins, Cochrane, 611,116; Toronto, Metro Toronto, 1,259,944; Waterloo, Waterloo, 695,417; Whitby, Durham Region, 704,521; Windsor, Essex County, 423,484;

Payments from Other Ministries, Activities and Agencies (\$169,911): Accounts under \$120,000—169,911.

Assistive Devices (\$81,185,994):

Ampos Orthopaedics Inc., 221,762; Bay Hearing Centre, 120,031; Bloorview Macmillan Centre, 403,528; Brampton Hearing Aid Services Ltd., 169,500; Calmar Orthopaedics, 249,556; Canada Care Medical Inc., 280,671; Canada Hearing Centre Ltd., 229,279; Canadian Centre for Prosthetics Inc., 141,291; The Canadian Hearing Society, 811,430; The Canadian National Institute for the Blind, 376,640; Care-Plus, 401,773; Chedoke-Mcmaster Hospital/Prosthetics and Orthotics, 1,099,169; Cims Drug Mart, 140,237; Clinical Orthotic Consultants, 311,722; Clinical Orthotic Consultants of Windsor Inc., 145,285; Conval-Aid Inc., 369,019; Cowell Home Health Care and Fitness Supplies Inc., 236,444; Custom Othotic Design Group Ltd., 143,119; Custom Orthotics of London,

342,052; Davidson Hearing Aid Centre Ltd., 216,377; Decibelle Hearing Aid Dispensary, 125,268; Design Prosthetic Appliance Co., 138,982; Durham Medical (1983) Limited, 205,198; Eagle Orthopaedics, 197,720; Frontier Computing, 619,431; Gene Morell, 188,688; G. A. Ingram Company (Canada) Ltd., 502,967; Hamilton Prosthetics and Orthotics of London Inc., 175,712; Handicaps Mobile Supplies and Repair, 633,004; Harold K. Arnold Hearing Aids Ltd., 172,568; Healthco Medical Supplies Ltd., 209,621; Hearing Clinic, 173,113; The Hearing Institute Ltd., 243,797; The Home Health Care Depot, 122,382; Home Lifecare Services Inc., 153,508; The Hospital for Sick Children, 422,766; Hugh Macmillan Rehabilitation Centre, 1,567,988; Hunt's Convalescent Equipment Ltd., 615,460; Intelligent Access Microware, 169,722; Kawartha Orthopaedic Services, 272,867; Kelly's Home Care Centre, 125,310; Kesik Specialized Home Health Care, 217,091; Kingston General Hospital Ventilator Equipment Pool, 363,438; Kintech Orthopaedics Limited, 185,891; Ko2/Medichair, 137,854; Laurentian Hospital, 209,903; Lewis and Krall Pharmacy Ltd., 305,540; London Audiology Consultants, 175,097; London Ear Clinic, 129,461; London Prosthetics Co. Ltd., 319,432; Ludlow Medical Products Inc., 321,168; Mackhall Mobility Products Inc., 327,059; MDS Doncaster Home Health Care, 4,176,871; Medical Mart Supplies Ltd., 133,515; Medical Respiratory Care, 135,188; Medichair Niagara, 136,623; Medigas, 4,212,671; Microcomputer Science Centre Inc., 400,224; Motion Specialties, 1,172,919; Motion Specialties Hamilton, 361,055; Motion Specialties Kingston, 233,685; Motion Specialties London, 352,688; Motion Specialties Ottawa, 362,085; Niagara Prosthetics and Orthotics Corp., 438,719; Nipissing Orthopaedic Laboratory, 144,954; North York General Hospital, 134,764; Northland Prosthetics Inc., 131,390; Ontario Home Health, 149,272; Ontario Medical Supply, 211,188; Ontario Wheelchair, Access and Mobility Equipment Inc., 172,488; Orthopaedic Appliance Research Ltd., 198,869; Orthopaedic Services, 293,405; Orthoproactive Consultants Inc., 219,043; Ottawa-Carleton Hearing Aid Dispensary, 205,944; Professional Mobility and Medical Supplies, 240,052; Professional Respiratory Home Care Services Corp., 606,166; Prosthetic Energy Inc., 130,243; Prosthetics/Orthotics (Barrie), 464,218; Protechnique Orthopaedic Appliance Laboratory, 210,018; Regional Hearing Consultants Inc., 237,450; The Rehabilitation Centre, 459,645; Respircare, 2,050,071; St. Mary's of the Lake Hospital, 140,857; School of Optometry-Centre for Sight Enhancement, 592,578; Shopper's Home Health Care, 1,706,737; Shopper's Home Health Care (a Division of Imasco Retail I), 619,957; Smith Prosthetic Services Ltd., 151,153; Specialty Food Shop, 189,319; Stephen L. Grundy Co., 120,528; Sudata Consulting, 192,358; Sunnybrook Centre for Independent Living, 462,492; Tech-Pro Business Systems, 183,979; Thames Valley Children's Centre, 191,827; Therapist's Choice Medical Supplies Inc., 1,049,444; Therapy Supplies and Rental Limited, 1,339,730; Thunder Bay Orthopaedic Inc., 137,194; Toronto Orthopaedic Appliance Services, 362,333; Truppe Artificial Limb and Brace Ltd, 172,103; Truppe Health Care Products and Service Ltd., 245,721; Union Hearing Aid Centre Ltd., 292,046; Vitalaire, 2,576,925; Webb Ocular Prosthetics, 405,939; West Park Prosthetic Mfg. Ltd., 619,607; Accounts Under \$120,000—34,920,853.

Home Oxygen (\$55,707,134):

Access Therapy Centre, 577,551; Aerocare Home Medical Limited, 175,455; All-U-need Respiratory Services Inc., 158,424; At Home Oxygen Therapy Inc., 222,937; Breathe Easy Respiratory Home Care Inc., 456,582; C.A.I.H.R. (Community Alliance of Integrated Home/Hospitals), 480,476; Carter Medical Supply Inc., 213,994; Cowell Home Health Care and Fitness Supplies Inc., 132,992; Georgian Medical Services Ltd., 382,830; Health Care Pharmacy, 192,401; Healthco Medical Supplies Ltd., 637,671; Home Care Oxygen Service, 371,242; Horizon Pro Health Inc., 727,148; Hotel Dieu Hospital, 199,823; Huronia Home Care (Huronia Respiratory Care), 1,082,886; Kesik Specialized Home Respiratory Service, 215,598; KO2/Medichair, 568,929; Lambton Professional Home Health Care Corporation, 924,048; M-P Respiratory Services Inc., 251,170; MDS Doncaster Home Health Care, 378,023; Med-E-Ox, 196,221; Medigas, 16,744,467; Mobility Medical and Respiratory Services, 241,048; North York General Hospital, 189,266; Ontario Home Health, 462,765; Oshawa General Hospital, 284,272; Oxford Pro Health Inc., 529,355; Oxy-Med (Lindsay) Ltd., 184,599; The Oxygen Specialists, Inc., 573,729; Peel Memorial Hospital, 252,266; Prescribed Oxygen Limited, 178,395; Professional Oxygen Care Inc., 139,785; Professional Respiratory Home Care Services Corp., 2,985,693; Queensway Pro Health Inc, 253,617; R.T. Respiratory Services Inc., 974,493; Respircare, 4,939,111; St. Joseph's Health Centre Home Oxygen Program, 438,003; St. Thomas-Elgin General Hospital Resipratory Home Services, 418,709; Scarborough General Hospital, 358,014; Shoppers Home Health Care, 1,783,945; Sound Respiratory Care, 269,234; Vitalaire, 14,132,485; Accounts under \$120,000—827,482.

Long Term Care (\$2,431,364,514):

ABI Possibilities Inc., 640,000; Access Apartments for Physically, 1,566.506; Access Better Living Inc., 598,261; Acton Social Services and Info Centre, 323,494; Aids Niagara, 230,001; Akwesasne Nursing Home, 299,937; Albright Garden Homes Inc., 3,863,347; Algoma Community Care Access Centre, 5,443,732; Algoma, District of, Board of Management, 6,111,155; Algoma Home Care, 5,332,436; Algonquin Nursing Home, 1,617,942; Al-Mar Nursing Home, 887,011; Almonte Country Haven, 1,755,425; Altamont Nursing Home, 3,594,510; Alzheimers Society, 3,233,425; Anglican Houses, 1,389,349; The Anne Johnston Health Station, 446,214; Anson House Corporation, 765,300; Arbor Living Centers, 1,431,656; Arbor Newmarket, 3,634,850; Arthritis Society-Ontario Division, 3,824,807; Arts with the Handicapped, 682,395; Association for Persons with Physical Disabilities, 2,706,619; Aurora Resthaven, 4,075,778; Avalon Care Centre, 3,124,336;

Babcock Nursing Home, 1,267,425; Ballycliffe Lodge Nursing Home, 2,180,704; Balmoral Lodge Nursing, 947,191; Barrett House, 296,183; Barton Place Nursing Home, 6,322,494; Bay Haven Nursing Home, 1,405,609; Baycrest Centre for Geriatric Care, 12,703,418; Bayfield Manor Nursing Home, 1,398,114; Beacon Hill Lodges Inc., 7,495,226; Beausoleil First Nation, 194,642; Belcrest Nursing Home, 1,311,838; Belle River and District Community Council, 127,439; Belleville General Hospital, 1,794,493; Bellwoods Centre for Community Living Inc., 2,907,610; Belvedere Heights District Parry Sound Municipal Home for the Aged, 2,094,284; Bernard Betel Centre for Creative Living, 286,999; Bestview Health Care Centre, 10,457,464; Bethammi, 2,178,797; Bethamy Lodge, 1,775,546; Birchwood Terrace, 1,011,747; Blackadar Nursing Home, 1,830,209; Blenheim Health Care Centre, 1,580,278; Bluewater Rest Home Inc., 1,214,802; The Bob Rumball Center for the Deaf, 976,568; Bobier Villa, 1,086,906; Bon Air Nursing Home, 1,255,249; Bonnie Brae Health Care Centre, 1,607,962; Bourget Nursing Home, 1,057,592; Bradford Place, 2,001,427; Braemer Retirement Centre, 1,566,991; Brain Injury Community Re-entry, 1,912,982; Brain Injury Services of Hamilton, 1,318,528; Brain Injury Services of Northern Ontario, 1,031,848; Branch 133 Legion Village Inc., 558,864; Brant County, Community Care Access Centre, 12,487,026; Brant County, District Health Council, 121,902; Brantwood Manor Nursing Home, 3,258,881; Broadview Foundation, 2,854,891; Broadview Nursing Home, 1,629,142; Bronson Place, 1,529,137; Brotherhood Foundation, 2,375,215; Brouilette Manor Nursing Home, 1,407,634; Bruce, the Corporation of the County of, 4,890,244; Brucefield Manor, 1,345,717; Brunner Nursing Home, 550,224;

Caboto Terrace Supportive Housing Project, 328,300; Caledon Information and Community Services, 554,934; Call-a-Service Inc., 167,110; Cama Woodlands Nursing Home, 1,253,017; Cambridge, Corporation of the City of, 202,152; Cambridge Country Manor, 1,705,145; Canadian Hearing Society, 837,482; Canadian National Institute for the Blind, 3,255,524; Canadian Paraplegic Association, 1,671,158; Canadian Red Cross Society, 5,680,526; Canadianna Nursing Homes Ltd., 2,993,162; Caressant Care, 15,310,958; Carewell, 150,198; Carleton Place Health Care Centre, 1,400,496; Carleton University, 155,200; Carveth Care Centre, 2,039,912; Casa Verde Health Centre, 6,089,303; Case Manor Nursing Home, 1,786,590; Cat Lake Band 63, 128,997; Catholic Family Services, 158,906; Cedarvale Lodge, 1,258,493; Cedarwood Village Nursing Home, 1,677,595; Central Care Corporation, 12,827,091; Central Neighbourhood House Association, 502,587; Central and Northern Etobicoke Home, 952,603; Central Park Lodge, 4,381,607; Centre d'Accueil Roger Seguin, 2,024,704; Centre for Independent Living, 3,566,966; Centre de Jour Polyvalent, 253,385; Les Centres d'Accueil Heritage, 921,797; Cerebral Palsy Parent Council of Toronto, 1,018,192; Chateau Gardens Nursing Homes, 9,343,815; Chateau Park Nursing Home, 1,443,752; Chatham, Corporation of the City of, 1,901,439; Chatsworth Heatlh Care Centre, 718,838; Chedoke McMaster Hospital, 2,153,865; Chelsey Park Nursing Home, 13,474,320; Cheltenham Nursing Home, 3,699,337; Cheshire Homes of Brampton Inc., 1,443,691; Cheshire Homes of Halton Inc., 432,652; Cheshire Homes of London Inc., 4,465,389; Cheshire Homes-McLeod House, 555,708; Cheshire Homes-Morrison Residence, 642,042; Cheshire Homes of Peel Inc., 348,483; Children's Rehabilitation Centre of Algoma, 247,072; Children's Rehabilitation Centre of Essex County, 1,066,603; Chinese Seniors Support Services Association, 902,147; Chippewas of Kettle and Stony Point, 669,083; Chippewas of Rama First Nation, 187,166; Chippewas of Sarnia Social Services, 347,150; Chippewas of Saugeen Indian Band, 617,085; Christie Gardens, 1,732,688; Clarendon Foundation, 1,906,254; Clarion Nursing Home, 2,140,889; Classis Hamilton Home for the Aged, 2,646,855; Cochrane District, Porcupine Community Care Access Centre, 7,333,665; Cochrane District Homes for the Aged, 5,258,674; Cochrane Temiskaming Association for the Physically Handicapped, 664,776; Coleman Health Care Centre, 2,199,142; Collingwood Nursing Home Ltd., 1,338,645; Comcare Canada Ltd., 162,783; Community Care Belleville Inc., 191,660; Community Care

Concepts of Woolwich, 242,235; Community Care East York Inc., 1,673,947; Community Head Injury Rehabilitation Services of Toronto, 3,210,857; Community Home Assistance to Senior, 1,500,246; Community Nursing Home, 3,864,052; Community Nursing Home Pickering, 6,772,026; Community Occupational Therapists and Associates, 303,007; Community Service to Jewish Elderly, 1,501,676; Conway Opportunity Homes Inc., 402,326; Copernicus Lodge Inc., 1,968,132; Cordi Carleton/Ottawa Residence, 800,969; Cornwall, City of, 2,714,059; Cornwall Home Assistance Services, 194,087; Country Terrace, 2,275,663; Country Village Health Care Centre, 2,247,273; Craigholme Nursing Home, 1,797,750; Craiglee Nursing Home, 2,020,191; Craigwiel Gardens Inc., 149,251; Creedan Valley Nursing Home Ltd., 1,970,703; Crescent Park Lodge, 1,526,719; Crown Ridge Place, 1,921,453; Cumberland Township, 135,336; Curve Lake First Nation, 196,089;

- Dale Head Injury Services Inc., 1,837,447; Daly Support Services Corporation, 758,184; Day Centres and Visiting Services, 931,302; Deer Park Villa, 985,971; Delhi Nursing Home, 1,434,064; Derbeckers Heritage House Nursing Home, 1,501,388; Devonshire Pine Grove Lodge, 2,109,150; Dilico Objibway Child and Family Service, 483,333; Disabled Persons Community Resource, 966,407; Dixon Hall, 169,537; Don Mills Foundation Senior Citizens Inc., 3,788,503; Downsview Services to Seniors, 988,448; Dufferin, County of, 3,369,818; Dundas Manor Ltd., 2,315,352; Durham Access to Care, 25,620,453; Durham Regional Attendant Care Inc., 2,284,196; Durham Regional Community Care Association, 1,825,752; Durham Regional District Health Council, 138,474; Durham Regional Health Unit, 3,963,150; Durham, Regional Municipality of, 16,383,156;
- E. J. Mcquigge Lodge, 1,212,311; East York Access Centre for Community Services, 5,006,226; East York Meals on Wheels Inc., 199,867; Eastern Counties Community Care Access Centre, 25,849,551; Eden House Nursing Home, 1,340,793; Elgin Abbey, 607,355; Elgin, County of, 1,936,103; Elgin County Community Care Access Centre, 6,448,315; Elliott Charitable Home for the Aged, 1,554,268; Elm Grove Living Centre Inc., 3,017,803; Elmwood Place Retirement Community, 1,284,583; Erin Mills Lodge, 2,068,622; Erinoak, 2,713,567; Errinrung Nursing Home, 912,194; Essex, Corporation of the County of, 5,368,908; Essex, County of, 355,740; Essex Health Care Centre, 3,047,311; Estonian Relief Committee in Canada, 548,760; Etobicoke Community Care Access Centre, 14,067,835; Exeter Villa, 964,906; Extendicare Health Services Inc., 85,361,362;
- Fairhaven Home for Senior Citizens, 5,094,568; Fairview Mennonite Home, 1,513,018; Fairview Nursing Home, 2,628,000; Faith Manor Nursing Home, 2,229,525; Family Counselling Services of Peterborough, 148,309; Family Service of Kent, 239,979; Family Services Association Of Metro Toronto, 392,604; Family Services of Perth-Huron, 132,528; Fiddick's Nursing Home Ltd., 1,331,814; Fife House Foundation Inc., 1,137,934; Five Counties Childrens Centre, 2,008,684; Fordwich Village Nursing Home, 906,590; Forum Italia Non Profit Housing, 262,498; Foyer Des Pionniers, 1,363,598; Foyer Richeliew Welland Inc., 1,075,603; Foyer St. Viateur, 1,259,725; Friendly Manor Nursing Home, 1,315,699; The Friends (Community for Those with Physical Disabilities), 1,366,734; Friuli Benevolent Corporation, 205,973; Frontenac, County of, 2,122,694; Frost Manor, 1,265,211; Fulford Home, 555,899;
- Garden Court Nursing Home, 908,371; Garson Manor Nursing Home, 195,191; Garson Nursing Home Limited, 1,737,739; George Brown College of Applied Arts, 1,049,800; George Jeffrey Children's Treatment, 1,361,700; Georgetown and District Memorial Hospital, 245,934; The Glebe Centre Inc., 2,848,483; Glengarry Outreach Services, 177,986; Gloucester Centre for Community Resources, 125,297; Golden Dawn Nursing Home, 1,012,005; Golden Years Nursing Home, 2,034,476; The Good Companions' Seniors Centre, 536,904; The Good Neighbours Club, 222,529; Good Samaritan Nursing Home, 1,260,379; The Good Shepherd Centre (Hamilton), 265,481; Grace Villa (Hamilton), 3,973,945; Grandview Rehabilitation and Treatment Centre, 1,411,070; Greater Windsor Senior Citizens Centres Association, 188,406; Green Gables Manor Inc., 655,773; Green Gables Manor Nursing Home, 201,090; Greenwood Court, 886,170; Grey, the Corporation of the County of, 2,599,721; Grey Sisters of the Immaculate Conception, 6,104,492; Grey-Bruce Community Care Access Centre, 19,815,815; Groupe Action Pour l'Enfant, la Famille et la Communauté, 267,037; The Grove Arnprior and District Nursing Home, 1,186,346; Grove Park Home for Senior Citizens, 1,493,494; Grove Park Lodge, 1,623,948; Guelph Services for the Physically Handicapped, 1,374,796;

Hagi's Independent Living Services of Thunder Bay, 1,929,563; Haldimand-Norfolk Community Care Access Centre,

7,938,500; Haldimand-Norfolk Community Support, 721,088; Haldimand-Norfolk Health Unit, 3,909,750; Haldimand-Norfolk, Regional Municipality of, 6,085,343; Haliburton, Corporation of the County of, 1,458,446; Haliburton County Home Support Services, 280,354; Haliburton Highlands Health Service Corporation, 143,818; Haliburton Kawartha and Pine Ridge District Health Council, 161,173; Haliburton Northumberland Community Care Access Centre, 20,494,092; Hallowell House Nursing Home, 1,876,062; Halton Community Access Care Centre, 23,630,223; Halton Helping Hands, 706,539; Halton, Region of, 8,066,406; Hamilton Convalescent Centre, 1,613,145; Hamilton Integrated Living Project, 453,888; Hamilton Jewish Home for the Aged, 270,156; Hamilton Wentworth Community Care Access Centre, 21,701,400; Hamilton-Wentworth Home Care, 22,249,950; Hamilton-Wentworth, Regional Municipality of, 12,810,299; Hanover Care Centre, 924,428; Harold and Grace Baker Centre, 2,695,298; Hastings, County of, 7,934,638; Hastings and Prince Edward Counties Community Care Access Centre, 4,402,654; Hastings and Prince Edward Home Care, 11,088,398; Hastings Prince Edward Placement Coordination Services, 319,572; Head Injury Association of Durham Region, 121,611; Heidehof Home for the Aged, 2,425,959; Helen Henderson Care Centre, 1,590,094; Helen Zurbrigg Non Profit Homes Inc., 237,258; Hellenic Care for Seniors (Toronto) Inc., 1,814,888; Hellenic Home for the Aged Inc., 168,180; Helping Hands Orillia, 758,315; Heritage Green Nursing Home, 1,964,177; The Heritage Nursing Home, 4,997,154; Hiawatha First Nation, 160,453; Highbourne Lifecare Centre, 6,375,108; Hillside Nursing Home, 1,866,806; Hilltop Manor Nursing Home, 3,393,524; Holland Christian Homes, 289,631; Home and Community Support Services of Grey-Bruce, 822,742; Homes for Special Care, 7,361,261; The Hospice of Windsor Inc., 413,147; Hotel Dieu Hospital, 1,412,946; Huntsville District Memorial Hospital, 8,654,044; Huntsville District Nursing Home, 1,579,380; Huron Adult Day Centre, 279,904; Huron, County of, 2,383,705; Huron County Community Care Access Centre, 7,091,509; Huron Lodge Community Service Board, 1,486,844; Huronlea Home for the Aged, 1,399,795;

IOOF (Independent Order of Odd Fellow), 2,911,026; Idlewyld Manor, 1,505,917; Ina Grafton Gage Home Toronto, 1,628,504; Independent Living Centre of Waterloo Region, 2,671,413; India Rainbow Community Services of Peel, 124,487; Interlink Community Cancer Nurses, 439,998; Iroquois Lodge Nursing Home, 902,859;

Jewish Social Services, 172,638; The John Gordon Home, 315,055; John Noble Home, 7,076,124; Joseph Brant Hospital Day Care, 702,809; Joseph Brant Memorial Hospital, 294,006; Joyce Scott Non-Profit Homes Inc., 289,430;

Kawartha Participation Projects, 1,615,619; Kennedy Lodge Nursing Home, 7,079,553; Kenora and Rainy River Community Care Access Centre, 5,991,879; Kenora Chiefs Advisory Inc., 290,000; Kenora District Home for Aged, 4,099,397; Kensington Village, 2,261,048; Kent Chatham, Community Care Access Centre 12,691,265; Kent County Children's Treatment Centre, 1,344,116; Kent, County of, Thamesview Lodge, 4,939,155; King City Lodge Nursing Home, 833,362; King Nursing Home Ltd., 1,927,723; The King's Daughters Dinner Wagon, 223,337; Kingston Area Senior Citizens Council Inc., 161,358; Kingston, City of, 4,378,807; Kingston Frontenac, Addington Community Care Access Centre, 23,877,301; Kingston Frontenac Lennox and Addington Health Unit, 238,701; Kingsway Lodge St. Marys Ltd., 930,887; Kirkland Lake, Town of, 1,382,506; Kitchener, Corporation of the City of, 250,402; Kitchener Waterloo Rotary Club, 2,201,859; Knollcrest Lodge Limited, 1,460,990; Kristus Darzs Home for the Aged, 1,825,337;

La Salle Manor, 121,804; Lac Seul Band, 180,450; Lady Isabelle Nursing Home, 1,467,138; Lady Minto Hospital at Cochrane, 702,790; Lakeview Nursing Home Ltd., 1,199,112; Lambton, Corporation of the County of, 7,374,602; Lambton Elderly Outreach Inc., 505,398; Lanark Community Care Access Centre, 16,784,408; Lanark, County of, Fairview Manor, 5,258,005; Lansdowne Children's Centre, 893,983; Lapointe Fisher Nursing Home, 4,124,807; The Laughlen Centre, 3,466,625; Laurentian Hospital, 675,494; Learnington Nursing Home, 2,711,732; Learnington United Mennonite Home and Apartments, 1,583,649; Leeds Grenville Home Care, 400,000; Leeds Grenville, United Counties of, 5,779,716; Leisureworld Inc., 20,783,420; Lennox and Addington, County of, 3,457,797; Lincoln Place Nursing Home, 5,898,616; London, Corporation of the City of, 8,295,523; London-Middlesex County, Community Care Access Centre, 36,330,193;

Madonna Nursing Home, 1,818,250; Maitland Manor Nursing Home, 2,075,281; Mamaweswen North Shore Tribal Council, 650,000; Manitoulin Centennial Manor, 132,200; Manitoulin, District of, 1,470,790; Manitoulin Lodge,

1,276,151; Manitoulin-Sudbury Community Care Access Centre, 17,223,900; Maple Manor Nursing Home, 2,252,717; Maple Villa Nursing Home, 2,295,577; The Maples Home for Seniors, 850,289; Maplewood, 5,493,186; Marian Hill Nursing Home, 610,502; Mariann Home, 1,124,669; Markhaven Inc., 1,401,323; Marnwood Lifecare Centre, 1,468,130; Mauno Kaihla Koti Nursing Home, 527,563; Maxville Manor, 3,429,622; Maycourt Convalescent Home, 743,020; Maynard Nursing Home, 1,700,601; Meadow Park Nursing Home, 4,830,523; Meaford Nursing Home, 1,591,316; Meals Here and There, 150,723; Meals on Wheels, Brampton, 162,343; Meals on Wheels, Caledon, 135,679; Meals on Wheels of Kitchener-Waterloo, 191,996; Meals on Wheels, London, 202,453; Meals on Wheels, North York Central, 205,790; Meals on Wheels (Sudbury) Inc., 196,489; Meals on Wheels, Welland/Pelham, 162,538; Memorial Boys and Girls Club, 213,566; Mennonite Brethren Senior Citizens, 1,623,234; The Mennonite Home Association of York County, 1,980,327; Metro Toronto District Health Council, 131,440; Metro Toronto Legion Village, 1,472,633; Metro Toronto, the Municipality of, 65,242,544; Metropolitan Toronto Home Care, 67,957,602; Mid-Toronto Community Services, 884,601; Middlesex County Home for the Aged, 3,362,744; Middlesex Terrace, 1,964,036; Ministries: Community and Social Services, 2,350,363; Transportation, 207,697; Mississauga, City of, 152,756; Mississauga First Nation, 189,056; Mississauga Lifecare Centre, 4,878,559; Mississauga Long Term Care Facility Inc., 1,284,555; Mitchell Nursing Home, 938,946; Mohawks of the Bay of Quinte, 287,561; Momiji Health Care Society Inc., 582,383; Mon Sheong Home for the Aged, 1,215,083; Montgomery Lodge, 1,309,014; Moose Cree First Nation, 202,325; Moravian of the Thames Indian Band, 367,149; Morriston Park Nursing Home, 627,471; Mount Nemo Lodge, 1,246,264; Muskoka, District Municipality of, 2,357,626;

Native Canadian Centre of Toronto, 478,170; Near North Community Care Access Centre, 11,215,849; Neighbours Allied for Better Opportunities in Residential Support, 712,823; Nepean Seniors Home Support, 272,609; New Visions Homes for Children, 350,000; Newcastle Health Care Centre, 2,171,592; Niagara Acquired Brain Injury Rehabilitation Society, 1,387,453; Niagara Community Care Access Centre, 29,102,150; Niagara District Health Council, 155,445; Niagara District Home Committee, 642,432; Niagara Ina Grafton Gage Home, 780,976; Niagara Peninsula Children's Centre, 1,811,192; Niagara Placement Coordination Service, 174,771; Niagara Region Health Unit, 8,291,695; Niagara, Regional Municipality of, 19,829,441; East Nipissing District, 5,311,076; Nipissing First Nation, 165,063; Nipissing Manor Nursing Care Centre, 2,984,633; West Nipissing, Board of Management, 3,604,812; The Nipponia Home, 371,730; Nisbet Lodge, 1,742,834; Norcliffe Lifecare Centre, 1,486,437; Norfolk Hospital Nursing Home, 1,779,242; North Caribou Lake Indian Band, 175,740; North Frontenac Community Service Corporation, 144,856; North Hastings Volunteer Community Services, 176,289; North Park Nursing Home, 1,629,170; North Renfrew Long-Term Care Services Inc., 906,065; North York Community Care Access Centre, 27,550,938; North York Seniors Centre, 691,782; North Yorkers for Disabled Persons Inc., 531,132; Northdale Manor, 186,400; Northern Education Centre for Aging, 203,515; Northumberland, Corporation of the County of, 2,427,748; Northumberland County Community Care Services, 452,239; Northview Nursing Home, 984,055; Northwestern Independent Living Services Inc., 405,001; Norvilla Nursing Home, 905,898; Norwood Nursing Home, 1,441,717; Nucleus Housing Inc., 1,457,889;

Oakville Lifecare Centre, 5,071,086; Oakville Senior Citizens Residence, 578,233; Oakwood Park Lodge, 3,363,112; Ojibways of the Garden River Band, 198,137; Ojibways of Onegaming, 137,152; Ojibways Serpent River First Nation, 430,381; Ojibways of the Whitefish Lake, 159,181; The O'Neill Centre, 4,092,032; Ontario Association of Non-Profit Homes and Services for Seniors, 2,479,835; Ontario Community Support Association, 1,570,903; Ontario Conference of Mennonite Churches, 210,955; Ontario Federation of Indian Friendship Centres, 1,996,000; Ontario March of Dimes, 18,826,772; Onyota'aka Homemakers and Nurses, 293,407; Organization for Multi-Disabled Inc., 186,434; Osgoode, Township of, 1,560,077; Oshawa Senior Citizens Centre Inc., 317,517; Osnabruck, Township of, 120,989;; Ottawa-Carleton Community Care Access Centre, 65,950,914; Ottawa-Carleton District Health Council, 127,265 Ottawa-Carleton, Regional Municipality of, 15,842,863; Ottawa Children's Treatment Centre, 2,566,308; Ottawa Jewish Home for the Aged, 820,020; Ottawa West Senior Citizens Support Services, 363,872; Owen Sound, Corporation of the City of, 3,004,260; Owen Sound Health Care Centre, 927,716; Oxford County Community Care Access Centre, 8,971,917; Oxford County Home for the Aged, 4,055,803; Oxford Regional Nursing Home, 1,714,631;

Paawidigong First Nations Forum Inc., 172,800; Palliative Care Services, 321,048; Para-Med Health Services, 278,327;

Parents of Technologically Dependent Children, 348,628; Parisien Manor Nursing Home, 1,378,728; Park Lane Terrace Nursing Home, 1,113,228; Parkdale Golden Age Foundation, 336,796; Parkview Manor Nursing Home, 770,816; Parkview Nursing Centre, 2,817,434; Parkway House, 439,820; Parkwood Hospital, 450,314; Parkwood Mennonite Home Inc., 1,081,720; Parry Sound, District of, 1,310,899; Participation Apartments-Metropolitan Toronto, 4,122,981; Participation House-Brantford, 1,914,394; Participation House-Hamilton, 230,792; Participation House-London, 1,768,295; Participation House-Peel, 3,704,525; Participation House-Waterloo Region, 1,203,844; Participation Lodge - Grey/Bruce, 1,227,348; Participation Projects, 1,939,894; Patricia Region Senior Services Inc., 578,599; Paul and John Rekai Centre, 2,867,062; Peel Community Care Access Centre, 38,412,188; Peel and Halton Community Access Services Inc., 2,173,716; Peel Non-profit Housing Corporation, 460,908; Peel, Region of, 8,843,667; Peel Senior Link, 930,016; Pentecostal Benevolent Association of Ontario, 3,806,685; People Care Centre, 1,519,739; People Care Tavistock Inc., 2,325,857; Perley Rideau Veterans Health Centre, 15,474,397; Perth County, Community Care Access Centre, 6,691,899; Peterborough Community Care Access Centre, 14,400,090; Peterborough and District Head Injury, 297,947; Peterborough Hospice, 143,243; Physically Handicapped Adult Residence of Nipissing and Parry Sound, 900,276; Pine Meadow Nursing Home, 1,189,607; Pine Villa Nursing Home, 870,156; Pinecrest Nursing Home, 2,727,513; Pinehaven Nursing Home, 1,903,324; Pleasant Manor Care Services, 825,871; Pleasant Meadow Manor, 1,253,705; Pleasant Rest Nursing Home, 1,188,741; Porcupine Home Care, 1,464,839; Prescott-Russell, United Counties of, 2,991,440; Prince Edward, County of, 1,528,469; Prince Edward County Community Care for Seniors Association, 160,921; Providence Centre, 6,449,939; Pwi-Di-Goo-Zing Ne-Yaa-Zhing Advisory Service, 197,200;

Queensway Nursing Home, 930,273;

RAISE Home Support Services for the Elderly, 210,261; Rainy River, District of, 3,854,044; Regency Manor Nursing Home, 1,174,570; Regency Park Place, 1,614,128; Religious Hospitallers of St. Joseph, 5,115,304; Renfrew, County of, 7,981,176; Renfrew County Community Care Access Centre, 15,294,627; Rest Haven Nursing Home, 1,260,085; Richmond Terrace, 2,199,142; Richview Residence, 354,421; Rideau Lakes Home and Community Support Services, 203,206; Ridgetown Village, 1,037,150; Ritz Lutheran Villa, 1,514,905; River Glen Haven Nursing Home, 2,640,746; Riverbend Place, 1,123,414; Riverside Health Care Centre, 1,523,028; Riverview Manor Nursing Home, 2,772,908; Rockcliffe Nursing Home, 4,282,701; Rosebridge Manor, 1,781,674; Rotary Childrens Centre, 499,784; Royal Terrace, 1,401,166;

Sagamok Anishnawbek, 125,248; St. Andrew's Centennial Manor, 1,492,706; St. Anne's Towers Corporation, 143,000; St. Christopher House, 1,226,511; St. Clair College of Applied Arts and Technology, 172,934; St. Clair O'connor Community Inc., 528,861; St. Clair West Services for Seniors, 928,865; St. Demetrius Supportive Care Service, 309,123; St. Elizabeth Visiting Nurses' Association of the Diocese of Hamilton, 404,742; St. Hilary's Community Care Centres Inc., 437,071; St. Hilda's Towers Inc., 445,246; St. Jacques Nursing Home, 1,260,515; St. John's Retirement Homes Inc., 185,875; St. Joseph Nursing Home, 1,788,884; St. Joseph's Health Care System, 9,753,225; St. Joseph's Health Centre of London, 11,353,367; St. Joseph's Heritage, 774,687; St. Luke's Place, Corporation of, 2,297,868; St. Mark's (Don Mills) Support Services for the Physically Handicapped, 573,096; St. Matthew's Bracondale House, 258,942; St. Olga's Nursing Home, 2,071,943; St. Paul's l'Amoreaux Centre, 2,038,057; St. Stephen's Community House, 351,955; St. Thomas, City of, 2,377,067; Salvation Army, 3,901,391; Sandfield Place, 1,177,386; Sandy Lake Band, 160,478; Sara Vista Nursing Centre, 1,356,025; Sarnia and District Children's Treatment Centre, 1,677,344; Sarnia and District Senior Volunteer, 120,004; Sarnia-Lambton Community Care Access Centre, 9,180,744; Sarnia-Lambton Home Care, 255,258; Sarsfield Nursing Home, 1,013,685; Saugeen Villa Nursing Home, 3,652,722; Scarborough Community Care Access Centre, 17,094,974; Scarborough Support Services for the Elderly, 1,274,271; Seaforth Manor, 1,495,883; Second Mile Club of Toronto, 404,950; Senior Activation Maintenance, 285,474; Senior Citizens' Council Peterborough, 328,673; Senior Link, 1,461,403; Senior People's Resources in North Toronto, 1,649,264; Seniors Health Centre Nursing Home, 4,262,549; Service d'Entraide Communautaire, 241,718; Services Communautaires de Prescott-Russell, 276,084; Services de Santé de Chapleau, 371,310; Shalom Village Nursing Home, 1,335,858; Shelburne Residence, 1,414,499; Sherwood Forest (Trinity) Housing Corporation, 141,000; Sherwood Park Manor, 1,510,564; Simcoe, County of, 10,194,107; Simcoe County Association for the Physically Handicapped, 2,459,962; Simcoe County Community Care Access Centre, 26,773,922; Simcoe County District Health Council, 136,461; Simcoe Hospice, 125,572; Sioux Lookout,

Town of, 210,723; Sisters of Charity at Ottawa, 3,857,025; Sisters of Providence of St. Vincent de Paul, 5,404,856; Sisters of St. Joseph, 3,084,834; Six Nations of the Grand River, 495,001; Six Nations Indian Reserve, 432,856; Slovenian Linden Foundation -Dom Lipa, 641,732; Society of the Sacred Heart of Jesus, 1,023,127; Les Soeurs de la Charité d'Ottawa, 164,072; South Essex Community Council, 338,011; Southampton Care Centre Inc., 1,475,602; Southampton Nursing Home, 270,414; Southeast Ottawa Community, 131,875; Spencer House Inc., 2,314,557; Springdale Country Manor, 1,466,350; Spruce Lodge, 2,613,356; Sprucedale Care Centre, 1,321,468; Stayner Nursing Home, 993,963; Stephenson Senior Link Homes, 259,594; Stirling Manor Nursing Home, 1,633,745; Stoney Creek Lifecare Centre, 1,010,514; Storefront Humber Inc., 1,300,108; Strathaven Lifecare Centre, 4,727,921; Sudbury and District Home Care, 2,322,406; Sudbury Finnish Resthome Society Inc., 244,472; Sudbury, Regional Municipality of, 6,727,135; Summit Place, 2,862,394; Sun Haven Nursing Home, 3,348,624; Sunnycrest Nursing Home Ltd., 2,894,023; Sunnyside Senior's Day Program, 171,232; Sweetbriar Lodge Nursing Home, 995,083;

Tayview Nursing Home, 1,974,583; Tecumseh Health Care Centre, 3,223,809; Temiskaming Lodge, 1,647,679; Tendercare Living Centre, 5,706,208; Tendercare Nursing Home, 2,802,956; Terrace Lodge, 1,616,246; Thames Valley Children's Centre, 3,653,905; Thames Valley District Health Council, 160,744; Therapeutic and Educational Living Centre Inc., 477,737; Thessalon First Nation, 142,217; Three Trilliums Community Place Inc., 1,124,730; Thunder Bay, Board of District of, 2,358,587; Thunder Bay, Corporation of the City of, 11,403,334; Thunder Bay District Placement Co-Ordination, 168,383; Thunder Bay Home Care, 3,585,268; Thunder Bay Woodgate Community Care Access Centre, 10,390,501; Tilbury Manor Nursing Home, 1,772,553; Tillsonburg and District Multi-Service Centre, 179,910; Timiskaming Community Care Access Centre, 2,889,770; Timiskaming Home Care, 918,800; Timiskaming Home Support, 634,604; Timmins, City of, 4,060,675; Tobias House of Toronto, 2,961,499; Toronto Aged Men's and Women's Home, 3,380,490; Toronto Community Care Access Centre, 35,386,973; Toronto Finnish Canadian Senior Centre, 621,921; Town and Country Homemakers, 413,815; Townsview Lifecare Centre, 5,457,119; Trent Valley Lodge, 1,561,621; Tri-County Mennonite Home Association, 1,544,790; Trillium Court, 971,422; Trillium Ridge, 1,877,501; Trillium Villa Nursing Home, 3,159,509; Trinity Village Care Centre, 3,273,576; Tufford Nursing Home, 1,227,839; Tullamore Nursing Home, 3,438,922; Twin Oaks of Maryhill Inc., 634,323; Tyndall Nursing Home, 3,110,362;

Ukrainian Canadian Care Centre, 2,258,886; Ukrainian Homes for the Aged, 2,039,694; Union Culturelle des Franco-Ontariennes, 353,900; Unionville Home Society, 2,875,635; United Chiefs and Councils of Manitoulin, 572,500; United Church of Canada in Ontario, 533,191; United Mennonite Home for the Aged, 1,929,178; University of Western Ontario, 258,585; Uxbridge Health Care, 2,395,664;

Valley Manor Nursing Home, 1,495,319; Valley Park Lodge, 982,303; Van Del Manor Nursing Home, 1,360,171; Vera M. Davis Community Care Centre, 1,021,334; Versa-Care Limited, 35,993,569; Victoria County Community Care, 643,898; Victoria Manor Home for the Aged, 3,758,456; Victoria Nursing Home, 1,768,389; Victorian Order of Nurses, 8,990,346; The Villa Care Center, 2,309,210; Villa Colombo Homes for the Aged, 6,193,477; Villa Marguerite Nursing Home, 1,596,708; Village Green Nursing Home, 1,390,415; Vision Nursing Home, 946,170; Visiting Homemakers Association, 1,742,609; Vista Centre, 312,677; Volunteer Centre of Metropolitan Toronto, 222,456;

Wabaseemoong Band, 151,363; Walpole Island First Nation, 495,792; Warden Woods Church and Community Centre, 664,053; Waterloo, City of, 224,620; Waterloo District Health Council, 129,667; Waterloo Region Community Care Access Centre, 25,102,420; Waterloo Regional Health Unit, 8,147,682; Waterloo, Regional Municipality of, Social Services, 6,370,765; Watford Nursing Home, 1,299,161; Welland County General Hospital, 1,721,400; Wellington, County of, 3,815,561; Wellington-Dufferin Community Care Access Centre, 19,164,545; Wellington House Nursing Home, 1,120,230; Wellington Nursing Home, 2,522,221; West Hill Community Services, 306,389; West Park Centre, 2,182,566; West Park Hospital, 1,157,081; West Parry Sound Community Care Access Centre, 3,808,709; West Toronto Support Services, 782,082; Westgate Nursing Home, 1,838,565; White Eagle Nursing Home, 1,459,706; Wikwemikong Nursing Home, 1,197,620; Wikwemikong Unceded Indian Reserve, 528,874; Wildwood Nursing Home, 1,321,414; Williamsburg, Township of, 170,421; Willows Estate Nursing Home, 1,839,972; Windsor, Corporation of the City of, 5,155,529; Windsor Essex Community Care Access Centre,

35,175,465; Windsor-Essex Home Care, 145,740; Windsor Regional Hospital, 14,024,138; Wingham and Area Seniors Day Centre, 270,553; Winston Park Nursing Home, 2,024,942; The Women's Christian Association of London, 2,898,847; Woodgreen Community Centre, 1,538,770; Woodland Villa Nursing Home, 2,205,698;

Yee Hong Centre for Geriatic Care, 2,735,157; York City Community Care Access Centre, 6,310,673; York Region Community Care Access Centre, 33,787,769; York Region District Health Council, 129,I68; York Region Newmarket Health Centre, 378,999; York, Regional Municipality of, 5,802,703; York West Meals on Wheels Inc., 555,691; Yorkview Lifecare Centre, 7,537,032;

Payments from Other Ministries, Activities and Agencies (\$58,000,218):

Eastern Ontario Home Care, 1,299,849; Fisher Scientific, 581,099; Thomas Foulds, 12,029,200; Ministry of Finance, 842,631; Nursing Homes and Related Industries, 178,000; Perley Hospital, 12,058,800; St. Mary's of the Lake Hospital, 5,821,259; York Region Health Unit, 1,805,227; Accounts Under \$120,000—23,384,153.

Total Other Payments		17,722,982,830
	Statutory (\$69,673)	
	Minister's Salary (\$32,997)	
	October 10, 1997 to March 31, 1998	
	Minister Without Portfolio Salary (\$14,977)	
Hon. Cameron Jackson	April 1,1997 to March 31, 1998	14,977
	Parliamentary Assistant's Salary (\$21,699)	
Dan Newman	April 21, 1997 to March 31, 1998 April 21, 1997 to March 31, 1998 April 1, 1997 to April 20, 1997	10,544

Payments under The Financial Administration Act (\$ NIL)

Government Pharmacy Account (\$52,377,859):

Abbott Laboratories Ltd., 754,358; Alcon Canada Inc., 63,335; Allied Medical Instruments Inc., 262,890; Apotex Inc., 560,200; Arjo-nroth Inc, 63,577; Astra Pharma Inc., 290,096; Baxter Corporation, 111,444; Bayer Inc., 118,030; Berlex Canada Inc., 52,989; Bio Nuclear Diagnostics Inc., 159,063; Bristol-Myers Squibb, 458,206; Colgate-Palmolive Canada Inc., 61,878; Connaught Laboratories Ltd., 26,067,239; Druggists' Corporation Ltd., 110,029; Dumex Medical Surgical Products Ltd., 81,324; Eli Lilly Canada Inc., 2,171,321; Futuremed Specialties Inc., 73,747; Glaxo Wellcome Inc., 293,026; Hoechst Marion Roussel Canada Inc., 268,945; Hoffmann-La Roche Ltd., 105,336; ICN Canada Ltd., 133,633; Ingram and Bell Inc., 121,853; Janssen-Ortho Inc., 1,102,339; Laboratoire Atlas Inc., 106,662; Laerdal Medical Canada Ltd., 113,692; Lander Company Canada Limited, 462,710; Lundbeck Canada Inc., 271,595; Marathon Management, 219,193; Maxill Inc., 178,224; McNeil Consumer Products Company, I61,147; Medical Mart Supplies Ltd., 83,057; Merck Frost Canada Inc., 3,503,722; The Morgan/Scott Group, 53,766; Novartis Pharmaceuticals Canada Inc., 107,373; Novopharm Ltd., 300,799; Ontario Ostomy Supply Inc., 54,269; Page Products Limited, 283,879; Parke-Davis Canada Inc., 99,703; Pfizer Canada Inc., 568,053; Pharmacia and Upjohn Inc., 70,858; Pharmascience Inc., 553,732; Procter and Gamble Inc., 110,163; Protector Canada Inc., 58,694; Purdue Frederick Inc., 168,969; Receiver General for Canada, 3,310,800; Respan Products Inc., 171,601; Rhone-Poulenc Rorer Canada Inc., 309,506; Rougier Inc., 66,346; Schering Canada Inc., 58,812; Smith and Nephew Inc., 50,677; Smithkline Beecham Pharma, 4,465,131; Solvay

MINISTRY OF HEALTH — Concluded

Pharma Inc., 84,546; The Stevens Company Ltd., 65,658; Taro Pharmaceuticals Inc., 111,082; Technilab Inc., 133,193; The Ultra Group, 60,935; VWR Canlabs, 239,423; Wood Wyant Inc., 70,902; Wyeth-Ayerst Canada Inc., 616,580; Zeneca Pharma Inc., 55,882; Accounts under \$50,000—1,491,667.

Government Pharmacy Account		52,377,859
Less: Distribution and Cash Sales		55,733,761
Transferred to Revenue: Excess of Distribution and Cash Sales over Purchases		(3,355,905)
· C CP P		
Summary of Expenditure	e	
Voted Salaries and Wages	480,584,447	
Employee Benefits	136,410,945	
Travelling Expenses	5,366,984	
Other Payments	17,722,982,830	
Recoveries	(5,369,562)	
		18,339,975,644
Statutory	· · · · · · · · · · · · · · · · · · ·	69,673
Total Expenditure, Ministry of Health		\$18,340,045,317



MINISTRY OF INTERGOVERNMENTAL AFFAIRS

Hon. Dianne Cunningham, Minister

DETAILS OF EXPENDITURE

Voted

Salaries and Wages (\$2,116,758)

Temporary Help Services (\$50,070): Accounts under \$50,000—50,070.

Payments to Other Ministries, Activities and Agencies (\$144,949):

Economic Development, Trade and Tourism, 88,776; Receiver General for Canada, 51,611; Accounts under \$50,000—4,562.

Employee Benefits (\$575,621)

Payments for: Ontario Public Service Employees' Union Pension Plan/Public Service Pension Plan, 169,804; Unfunded Liability - Ontario Public Service Employees' Union Pension Plan/Public Service Pension Plan, 76,527; Accounts under \$50,000—183,694.

Other Benefits: Severance Pay, 66,369; Accounts under \$50,000—30,335.

Workplace Safety and Insurance Board, Accounts under \$50,000—17,807.

Payments to Other Ministries, Activities and Agencies (\$31,085): Accounts under \$50,000—31,085.

Travelling Expenses (\$118,015)

Hon. M. Harris, 3,831; Hon. D. Cunningham; 9,095; J. Wolfson, 14,723; D. Lindsay, 3,092; R. Burak, 995; B. Forward, 18,207; T. Gigliotti, 15,344; Accounts under \$10,000—52,728.

Other Payments (\$2,725,858)

Materials, Supplies, etc. (\$2,484,458):

Canada Post Corporation, 371,075; Environics Communications, 108,373; Media Buying Services, 294,462; MFP Technology Services Ltd., 78,892; Watts Direct Marketing, 55,751; Yorkville Printing Group Ltd., 303,964; Accounts under \$50,000—669,682.

Payments to Other Ministries, Activities and Agencies (\$611,186):

Economic Development, Trade and Tourism, 148,586; Management Board Secretariat, 137,294; Ontario Realty Corporation, 268,944; Accounts under \$50,000—56,362.

Payments from Other Ministries, Activities and Agencies (\$8,927): Accounts under \$50,000—8,927.

Grants, Subsidies, etc. (\$241,400):

Transfer Payment Program (\$241,400):

Grants to advance Federal-Provincial Relations, 125,000; Accounts under \$120,000—116,400.

MINISTRY OF INTERGOVERNMENTAL AFFAIRS — Concluded

Statutory (\$32,997)

Minister's Salary (\$32,997)

2,116,758	
575,621	
118,015	
2,725,858	
	5,536,252
• • • • • • • • • • • • • •	32,997
	575,621 118,015 2,725,858

MINISTRY OF LABOUR

Hon. James Flaherty, Minister Hon. Elizabeth Witmer, Minister

DETAILS OF EXPENDITURE

Voted

Salaries and Wages (\$67,577,771)

Temporary Help Services (\$1,077,348):

Creative Personnel Inc., 56,031; Kelly Services Ltd., 97,618; Office Overload, 51,647; TOSI Placement Services Inc., 506,486; Accounts under \$50,000—365,566.

Payments to Other Ministries, Activities and Agencies (\$65,998): Accounts under \$50,000—65,998.

Payments from Other Ministries, Activities and Agencies (\$455,771):

Management Board Secretariat, 145,050; Ministry of Finance, 91,053; Ministry of Health, 57,917; Accounts under \$50,000—161,751.

Payments from Parties Outside the Consolidated Revenue Fund (\$26,512): Accounts under \$50,000—26,512.

Note: Recoveries from Other Ministries and Activities (\$211,348):

Solicitor General & Correctional Services, 69,174; Accounts under \$50,000—142,174.

Note: Recoveries from Parties Outside the Consolidated Revenue Fund (\$8,082,173): Workplace Safety and Insurance Board, 8,082,173.

Employee Benefits (\$18,585,456)

Payments for: Canada Pension Plan, 1,291,127; Dental Plan, 848,674; Employer Health Tax, 1,311,262; Employment Insurance, 1,843,190; Group Life Insurance, 143,719; Long Term Income Protection, 1,010,824; Ontario Public Service Employees' Union Pension Plan/Public Service Pension Plan, 4,774,138; Supplementary Health and Hospital Plan, 1,015,938; Unfunded Liability - Ontario Public Service Employees' Union Pension Plan/Public Service Pension Plan, 2,958,221.

Other Benefits: Attendance Gratuities, 58,668; Maternity/Parental/Adoption Leave Allowances, 586,774; Severance Pay, 2,344,544; Accounts under \$50,000—35,560.

Workplace Safety and Insurance Board, 435,973.

Payments to Other Ministries, Activities and Agencies (\$15,087): Accounts under \$50,000—15,087.

Payments from Other Ministries, Activities and Agencies (\$88,243): Accounts under \$50,000—88,243.

Note: Recoveries from Other Ministries and Activities (\$70,103): Accounts under \$50,000—70,103.

Note: Recoveries from Parties Outside the Consolidated Revenue Fund (\$2,080,403): Workplace Safety and Insurance Board, 2,080,403.

MINISTRY OF LABOUR -- Continued

Travelling Expenses (\$3,061,090)

Hon. J. Flaherty, 1,426; Hon. E. Witmer, 519; B. Maves, 2,052; J. Baird, 1,167; D. Guscott, 3,434; T. Millard, 702; B. Arnott, 13,186; N. Aucoin, 11,492; J. Bauch, 19,136; C. Bellanger-Michaud, 22,888; A. Bennett, 12,837; R. Bertrand, 10,290; D. Blackman, 19,518; J. Bowman, 28,781; D. Brown, 12,850; P. Bucik, 16,852; J. Caldwell, 22,348; G. Clark, 19,231; F. Da Silva, 26,217; W.K. Davis, 28,287; B. El-Nasrallah, 12,067; D. Exner, 10,181; S. Finch, 10,534; D. Firth, 11,200; M.B. Furanna, 20,372; D.A. Gordon, 18,814; J. Greenberg, 29,120; R. Gurevitch, 28,745; J. Halonen, 28,324; R. Hamilton, 11,212; C. Hebert, 10,148; A. Heritage, 15,149; D. Howe, 17,149; E. Hudson, 10,455; E. Hunt, 18,129; B. Janisse, 13,933; J. Kastikainen, 11,219; R. Kaushal, 14,096; V. Knap, 18,423; B. Landon, 18,301; M. Lapointe, 25,936; W. Lloyd, 15,048; G.W. Luker, 18,832; D. Lurie, 11,091; B. Martin, 20,268; J. McVeigh, 14,198; A. McWilliam, 10,128; J. Miller, 19,052; M. Nagalingam, 10,556; A. Naples, 16,608; D. Nelson, 17,144; B. O'Brien, 25,766; R. Onyschuk, 11,940; P. Ostrom, 13,498; V. Pakalnis, 30,420; T. Phillips, 21,573; R. Pryor, 20,976; M. Ryan, 22,199; J. Shirlow, 17,801; P. Simon, 14,586; E. Sormin, 17,293; H. Stewart, 26,088; J. Tonellato, 24,631; G.R. Udasco, 39,953; A. Vigar, 34,328; P. Whyte, 12,889; B. Wild, 14,765; Accounts under \$10,000—1,932,739.

Note: Recoveries from Parties Outside the Consolidated Revenue Fund (\$244,235): Workplace Safety and Insurance Board, 244,235.

Other Payments (\$50,835,643)

Materials, Supplies, etc. (\$30,239,547):

Bell Canada, 491,206; Business Depot 85,319; Canada Post Corp., 144,034; Cantel, 54,711; Comdisco Can. Capital Equipment, 384,878; Computer Training Centres 50,089; Digital Equipment of Canada Ltd., 1,289,171; Dispute Services, 76,666; N.V. Dissanayake, 119,804; Drechsel 73,569; GE Capital Fleet Services, 430,979; GE Capital Technology Management Services, 1,597,821; GEAC Computers Can., 701,926; GSI International Consulting Group, 84,426; Grand & Toy Ltd., 203,276; Owen V. Gray, 54,178; Hutchinson Smiley Ltd., 59,849; J. & H. Marsh & McLennan Ltd., 56,548; LGS Group Inc., 50,680; Leasetec International, 69,463; D.J. Leighton, 70,457; M. Lynk, 55,142; Peter Mancini, 56,500; Mobility Canada, 146,857; Oracle Corp., 81,403; Pinkerton, 52,796; Pitney Bowes, 59,719; Pollara, 82,000; Portable Software Corp., 214,537; Postage by Phone, 172,826; Purolator Courier Ltd., 119,211; R.J. Roberts Inc., 59,549; Ricoh 131,892; Softchoice, 58,118; Strider-Resource, 80,798; Tenet Computer Group Inc., 607,025; Thistle Printing Ltd., 67,756; Toshiba of Can. Ltd., 57,388; Total Office Moving & Installation, 72,253; Transworld Paper Ltd., 116,975; Workplace Safety and Insurance Board, 56,414; Xerox Canada, 259,682; Accounts under \$50,000—4,877,884.

Payments to other Ministries, Activities and Agencies (\$16,770,819):

Attorney General, 2,972,956; Environment and Energy, 240,911; Finance 173,162; Management Board Secretariat, 2,043,725; Natural Resources, 438,803; Ontario Realty Corp.,9,743,985; Transportation, 1,140,235; Accounts under \$50,000—17,042.

Payments from Other Ministries, Activities, and Agencies (\$167,047):
Community and Social Services, 52,755; Northern Development & Mines, 54,710; Accounts under \$50,000—59,582.

Note: Recoveries from Other Ministries and Activities (\$616,625):

Citizenship, Culture and Recreation, 54,865; Community and Social Services, 73,432; Health, 94,144; Solicitor General and Correctional Services, 201,818; Accounts under \$50,000—192,366.

Note: Recoveries from Parties Outside the Consolidated Revenue Fund (\$2,672,065): Workplace Safety and Insurance Board, 2,450,940; Accounts under \$50,000—221,125.

Grants, Subsidies, etc. (\$20,596,096):

Grants for Injured Workers Groups (\$411,445):

Ont. Network of Injured Workers, 207,870; Accounts under \$120,000—203,575.

MINISTRY OF LABOUR — Continued

Grants for the Law Society of Upper Canada (\$200,000): Law Society of Upper Canada, 200,000.

Grants for Program for Older Worker Adjustment (\$2,447,816): Desjardins Life Assurance Co. Inc. (Administrator), 2,447,816.

Grants for Research, Improved Health and Safety and Employment Practices, and Other (\$101,537): Accounts under \$120,000—101,537.

Grants for Wage Protection Fund (\$16,535,298): Accounts under \$120,000—16,535,298.

Grants for Workplace Safety and Insurance Board Training Initiatives (\$900,000): Ontario Federation of Labour, 675,000; Provincial Bldg & Construction, 225,000.

Note: Recoveries from Parties Outside the Consolidated Revenue Fund (\$1,337,482): Workplace Safety and Insurance Board, 1,337,482.

Statutory (\$44,152)

Minister's Salary (\$32,997)

Hon. J. Flaherty	October 10, 1997 to March 31, 1998	15,640
Hon. E. Witmer	April 1, 1997 to October 9, 1997	17,357

Parliamentary Assistant's Salary (\$11,155)

B. Maves		
J. Baird	April 1, 1997 to April 20, 1997	

Mine Rescue Training (\$NIL)

Salaries and Wages (\$847,838).

Employee Benefits (\$163,942):

Payments: Accounts under \$50,000—139,605.

Other Benefits: Severance Pay, Accounts under \$50,000—21,171.

Workplace Safety and Insurance Board, Accounts under \$50,000—3,166.

Travelling Expenses (\$71,964):

J. Hagan, 10,894; M. Smith, 13,116; M. Uchtenhagen, 10,687; Accounts under \$10,000—37,267.

Other Payments (\$734,897):

Materials, Supplies, etc. (\$682,248):

Draeger Canada Limited, 209,548; National Mine Service, 57,909; Accounts under \$50,000—414,791

Payments to Other Ministries, Activities and Agencies (\$52,649): Ontario Realty Corp., 52,649.

MINISTRY OF LABOUR -- Concluded

Other Transactions (\$34,323):

Accounts under \$50,000—34,323.

Note: Recoveries from Parties Outside the Consolidated Revenue Fund (\$1,852,964): Workplace Safety and Insurance Board, 1,852,964.

Summary of Expenditure			
Voted			
Salaries and Wages	67,577,771		
Employee Benefits	18,585,456		
Travelling Expenses	3,061,090		
Other Payments	50,835,643		
Recoveries	(15,314,434)		
		124,745,526	
Statutory	·····	44,152	
Total Expenditure, Ministry of Labour	<u> </u>	\$124,789,678	

OFFICE OF THE LIEUTENANT GOVERNOR

Hon. Hilary M. Weston, Lieutenant Governor

DETAILS OF EXPENDITURE

Voted

Salaries and Wages (\$375,780)

Employee Benefits (\$67,325)

Payments for: Accounts under \$50,000-60,511.

Other Benefits: Severance Pay, Accounts under \$50,000—6,814.

Other Payments (\$166,552)

Materials, Supplies, etc. (\$60,752): Accounts under \$50,000—60,752.


Expenses (\$105,800):

Lieutenant Governor's Discretionary Allowance, 105,800.

Summary of Expenditure

Voted

Salaries and Wages	375,780
Employee Benefits	67,325
Other Payments	166,552



MANAGEMENT BOARD SECRETARIAT

Hon. Chris Hodgson, Minister Hon. David Johnson, Minister

DETAILS OF EXPENDITURE

Voted

Salaries and Wages (\$62,670,724)

Temporary Help Services (\$1,204,758):

H.R. Associates, 777,830; Creative Personnel, 90,412; Drake Office Overload, 64,984; The People Bank, 55,379; Tosi Placement Services, 77,233; Accounts under \$50,000—138,920.

Payments to Other Ministries, Activities and Agencies (\$1,260,029):

Attorney General, 97,261; Cabinet Office, 254,142; Consumer and Commercial Relations, 62,777; Economic Development, Trade and Tourism, 78,214; Health, 74,616; Labour, 58,383; Municipal Affairs and Housing, 83,917; Natural Resources, 114,184; Solicitor General and Correctional Services, 55,211; Transportation, 120,859; Ontario Realty Corporation, 53,348; Accounts under \$50,000—207,117.

Payments from Other Ministries, Activities and Agencies (\$697,421):

Attorney General, 89,571; Education and Training, 208,587; Health, 65,538; Ontario Realty Corporation, 109,252; Accounts under \$50,000—224,473.

Employee Benefits (\$82,122,379)

Payments for: Canada Pension Plan, 1,174,019; Dental Plan, 735,767; Deputy Minister's Supplementary Benefits Fund, 104,286; Employer Health Tax, 1,191,008; Employment Insurance, 1,667,585; Group Life Insurance, 133,936; Long Term Income Protection, 819,763; Ontario Public Service Employees' Union Pension Plan/Public Service Pension Plan, 4,622,080; Supplementary Health and Hospital Plan, 854,672; Unfunded Liability - Ontario Public Service Employees' Union Pension Plan/Public Service Pension Plan, 2,522,087.

Other Benefits: Attendance Gratuities, 66,446; Maternity/Parental/Adoption Leave Allowances, 453,080; Severance Pay, 4,301,103; Miscellaneous Benefits, 277,323; Accounts under \$50,000—33,122.

Workplace Safety and Insurance Board, 827,506.

Payments to Other Ministries, Activities and Agencies (\$447,406): Cabinet Office, 146,253; Accounts under \$50,000—301,153.

Payments from Other Ministries, Activities and Agencies (\$337,024): Accounts under \$50,000—337,024.

Supplementary Retirement Benefits, Allowances, etc. (\$56,069,036):

Insurance Premiums for retired employees and/or their dependents and employer's contributions for agencies where recoveries are credited to Revenue, 55,927,080; The Travel Accident Insurance coverage for accidental death or injury to employees who are travelling on Government of Ontario business, 141,956.

Employee Benefits (Government Contributions) (\$6,159,178):

Expenditures (\$901,343,317):

Canada Life Assurance, 27,978,905; Confederation Life Insurance Company, 213,689; Deputy Minister's Supplementary Benefits Fund, 1,460,000; Ministry of Finance, 65,556,383; Great-West Life Assurance Company, 47,536,462; Manulife Financial, 87,642,029; OPSEU Pension Fund, 178,993,706; Provincial Judges' Benefit Fund, 8,439,088; Public Service Pension Fund, 174,492,603; Receiver General for Canada, 309,030,452;

MANAGEMENT BOARD SECRETARIAT — Continued

Payments from Other Ministries, Agencies and Activities (\$169,088,271):

Employee Payroll Deduction, 113,019,235; Retired Employee Benefits, Revenue Items and Travel Accidental Insurance Premiums, 56,069,036.

Payments from Other Ministries, Agencies and Activities (\$726,095,868):

Ministries: Agriculture, Food and Rural Affairs, 10,384,553; Office of the Assembly, 8,770,187; Attorney General, 63,772,535; Cabinet Office, 1,262,926; Office of the Chief Election Officer, 134,086; Citizenship, Culture and Recreation, 8,966,750; Community and Social Services, 78,749,666; Consumer and Commercial Relations, 13,197,173; Economic Development, Trade and Tourism, 6,515,574; Education and Training, 19,500,677; Environment and Energy, 19,197,146; Finance, 51,462,017; Office of Francophone Affairs, 197,821; Health, 99,676,533; Office of Intergovermental Affairs, 363,846; Labour, 14,898,841; Management Board Secretariat, 13,131,559; Municipal Affairs and Housing, 14,511,323; Ontario Native Affairs Secretariat, 558,845; Natural Resources, 39,797,427; Northern Development and Mines, 4,719,089; Office of the Lieutenant Governor, 57,974; Office of the Premier, 285,641; Office of the Provincial Auditor, 912,755; Solicitor General and Correctional Services, 156,935,309; Transportation, 61,560,289; Office Responsible for Women's Issues, 382,503; Go Transit, 1,439,412; Liquor Control Board of Ontario, 7,609,198; Niagara Parks Commission, 704,268; Ontario Arts Council, 105,227; Ontario Clean Water Agency, 7,058,410; Ontario Development Corporation, 812,202; Ontario Housing Corporation, 5,108,193; Ontario Lottery Corporation, 1,353,830; Office of the Ombudsman, 188,865; Ontario Place Corporation, 246,189; Ontario Realty Corporation, 8,799,481; Ontario Science Centre, 2,182,398; Workplace Safety and Insurance, 440,845; Accounts under \$50,000—144,305.

Travelling Expenses (\$564,248)

Hon. C. Hodgson, 233; Hon. D. Johnson, 19; M. Noble, 629; Accounts under \$10,000-563,367.

Other Payments (\$549,650,077)

Materials, Supplies, etc. (\$531,514,035):

- A T & T Canada, 7,346,641; A T & T Capital Canada Inc., 254,491; A-1 Courier Service, 77,515; Adcom Electronics Ltd., 166,724; Amdahl Canada Ltd., 321,300; Angus Reid Group, 402,244; Ansco Systems Inc., 153,010; The Avalon Group Ltd., 75,521;
- B M C Software Inc., 302,845; Babbco Office Services Ltd., 256,181; Barcoding Select 3000, 52,431; Barry McLoughlin Associates, 50,276; Beaver Foods Ltd., 102,536; Bell Advance Communications, 313,632; Bell Canada, 50,647,214; Bell Global Solutions, 76,196; Blue Oaks Solutions Inc., 143,276; Boole & Babbage, 106,386; Brambles Canada Inc., 134,641;
- Canada Health Monitor, 59,500; Canada Post Corporation, 6,309,438; Canada Trust, 198,654; Candle Corporation, 79,861; Cathy Gosselin, 73,219; Centennial College, 80,528; Central Ontario Web Ltd., 109,614; Change Control Ltd., 267,178; Chartwellirm Inc., 98,221; Circle Computer Services Inc., 293,312; Cisco Systems Canada Inc., 4,091,858; Collectcorp (Central) Inc., 1,137,601; Compas, 139,414; Compass Analysis Canada Ltd., 95,000; Compugen Systems Ltd., 870,883; Computer Associates Canada Ltd., 674,227; Computer Partners, 90,038; Compuware, 110,765; Contractors Network Corp., 57,880; Coopers & Lybrand Consulting, 1,383,163; Coremedia Group Inc., 57,510; Crain-Drummond Inc., 167,938; CSE Information Consultant, 94,008; Cybermation Inc., 52,971;
- Daedalian systems Group Inc., 183,347; Dale Intermediaries Ltd., 111,242; Data Business Forms, 416,968; Day Advertising Group Inc., 706,379; DDS, 291,277; Decima Research, 150,317; Dell Computer Corporation, 980,610; Delphax Systems, 602,882; Digital Equipment of Canada, 449,766; Directory Advertising, 143,440; Diversified Communications, 96,123; DMR Group, 156,019;
- The E A Group, 296,040; EMC Corporation, 1,659,402; Environics Research Group Ltd., 115,520; Equifax, CBC, 1,219,144;

MANAGEMENT BOARD SECRETARIAT — Continued

Financial Collection Agencies, 1,309,563; Frisco Bay Industries Canada, 133,176;

- G S A Consulting Group Inc., 62,750; Gartner Group Inc., 85,382; GE Capital Technology Services Inc., 509,289; GEAC Computer Corporation Limited, 588,283; Genicom Canada Inc., 122,611; Goldfarb Consultants, 180,200; Gordon Pullen consulting, 54,554; Grand and Toy Ltd.,345,458; Green Shield Canada, 4,315,879; Greg Kelly Sullivan & Woolstencroft,84,400;
- H.R. Associates, 198,387; Hay Management Consultants Ltd., 94,333; Heather Hawthorn, 72,322; Hitachi Data Systems, 74,641; Honeywell Limited, 125,522; Hotline Express Delivery, 262,548; The Humphrey Group, 87,009; Hypertec Systems Inc., 822,342;
- IBM Canada Ltd., 4,873,576; ISG Contract Inc., 157,468; ISM Information Systems, 1,472,383; Impact Solutions Consulting, 75,000; Infobuild Inc., 176,817; Integral Systems Inc., 105,661; Integrated Cable Systems Inc., 248,522; Intel Corporation, 59,734; International Verifact Inc., 1,038,772;
- J and D Systems Inc., 233,293; Joanne Reid, 54,575;
- KPMG Management Consulting, 62,144; Karis, 68,410; Kenora, Town of, 285,521;
- LGS Group Inc., 109,719; Leonidas Po, 72,600; Libraxus Inc., 55,608; Luner-Warren and Associates, 96,948; Lura Group, 87,365;
- M.F.P. Technology Services Ltd., 402,706; Marathon Developments Inc., 33,331,147; Marsh & McLennan Ltd., 72,034; Media Buying Services Ltd., 80,713; Meta Group Canada, 167,850; Metrix Research Inc., 377,361; Metro Toronto Convention Centre, 917,955; Micro Focus Ltd., 79,955; Microsoft Corporation, 63,900; Miller Naylor Associates, 131,118; Ministries: Attorney General, 2,126,984; Economic Development, Trade & Tourism, 215,895; Modular Telephone Interface, 740,002; Moore Data Management Services, 315,138; Munters Incentive Group Inc., 1,519,892;
- N P S Contractors, 61,290; NCR Canada Ltd., 1,772,988; National Paper Goods Ltd., 93,311; Network Associates Canada Inc., 71,216; Newstar Technologies Inc., 1,500,694; Northern Telephone Ltd., 374,631; Novell Canada, 140,994;
- Wendy Ogilvie, 60,209; Oltronics Inc., 219,576; On Trak Services, 92,149; Onet Networking, 140,359; Ontario Realty Corporation, 356,575,415; Onyx Computers Inc., 162,192; OPSEU Pension Trust, 133,211; Oracle Corporation Canada Inc., 73,353;
- P B S C Computer Training Centres, 50,655; PHH Homequity Inc., 476,533; The PSC Group, 241,745; Partnering and Procurement Inc., 66,322; Paul D. Savic, 69,545; Peoplesoft Canada, 4,430,692; Peregrine Systems Inc., 77,153; Phoenix Information Systems, 70,325; Pickfords Records Management, 273,131; Pierce Leahy Command Company, 80,807; Pitney-Bowes of Canada, 198,211; Platinum technology Inc., 100,008; Pollara Inc., 219,583; Price Waterhouse Limited, 1,570,639; Pronto Reproductions, 61,184; Purolator Courier Ltd., 178,017;

Quartex Corporation, 101,252;

- RSM Systems Ltd., 57,640; Reed Stenhouse Ltd., 63,526; Remark Telecom, 146,492; Richard Dimon, 54,540; Ricoh Canada Inc., 61,351;
- S P S S Inc., 58,596; S://scape Communications, 70,175; SAS Institute Inc., 299,504; SSG Professional & Contract D.P. Recruitment, 60,680; Seaway Telecom Ltd., 53,712; Shaw Mobile Communications Inc., 53,017; Sematic, 483,240; Sterling Software, 88,858; Storehouse and Company, 52,218; The Strategic Counsel Inc., 86,594; Stratos Consultants Inc.,156,000; Stratus Computer Corp., 367,267; Sungard Recovery Services Ltd., 273,043; Syntonic Computing, 178,532;

MANAGEMENT BOARD SECRETARIAT — Continued

Tel Av Inc., 61,317; Tele-Plus Management Inc., 53,554; Tenet Computer Group Inc., 1,456,362; Textron Financial Corporation (Canada), 504,872; Thunder Bay, City of, 738,929; Tri-Graphic Printing Ltd., 107,555;

University of Toronto Press Inc., 235,681;

Vytalbase and Tippet-Richardson, 310,344;

Web Front Communications Inc., 74,908; Webcom Ltd., 81,659; Willamette Industries, 132,112;

Xerox Canada Ltd., 192,640; Accounts under \$50,000 —10,601,995.

Note: Recoveries from Ministries/Agencies and Others (\$274,249,942):

Agricorp, 679,986; Frontenac City Board of Education, 52,750; Hamilton-Wentworth Housing Authority, 59,356; Kingston Central Ambulance, 101,790; Metro Toronto Convention Centre Corporation, 32,490,259; Metro Toronto Housing Authority,267,850; Ministries: Agriculture, Food and Rural Affairs, 2,192,859; Office of the Assembly, 1,315,593; Attorney General, 10,066,583; Cabinet Office, 188,881; Citizenship, Culture and Recreation, 1,748,059; Community and Social Services, 12,286,591; Consumer and Commercial Relations, 4,895,970; Economic Development, Trade and Tourism, 2,794,577; Education and Training, 4,868,418; Environment and Energy, 2,770,383; Finance, 5,633,963; Health, 19,133,137; Intergovernmental Affairs, 63,095; Labour, 2,043,788; Municipal Affairs and Housing, 2,795,025; Natural Resources, 5,850,858; Northern Development and Mines, 1,019,088; Ombudsman Ontario, 71,295; Office of the Premier, 71,962; Office of the Provincial Auditor, 140,883; Solicitor General and Correctional Services, 13,728,404; Transportation, 15,758,314; Office of Francophone Affairs, 61,419; Office Responsible for Women's Issues, 67,004; Ontario Clean Water Agency, 192,120; Ontario Development Corporation, 61,797; Ontario Realty Corporation, 114,801,118; Ontario Teacher's Federation, 92,655; Treasury Programs, 1,185,631; Workerplace Safety and Insurance, 126,203; Accounts under \$50,000—14,572,278.

Grants, Subsidies, etc. (\$18,136,042):

Summer Experience Program (\$8,325,337):

Ministries: Agriculture, Food and Rural Affairs, 400,730; Attorney General, 133,427; Citizenship, Culture and Recreation, 859,141; Community and Social Services, 400,819; Consumer and Commercial Relations, 151,666; Economic Development, Trade and Tourism, 736,403; Education and Training, 405,172; Environment and Energy, 137,232; Finance, 406,521; Health, 285,967; Municipal Affairs and Housing, 202,358; Natural Resources, 3,536,897; Northern Development and Mines, 187,496; Solicitor General and Correctional Services, 268,000; Accounts under \$120,000—213,508.

Employment Transition Support Fund (\$3,561,405):

Ministries: Agriculture, Food and Rural Affairs, 135,232; Attorney General, 336,182; Citizenship, Culture and Recreation, 132,771; Community and Social Services, 254,713; Education and Training, 162,963; Environment and Energy, 214,967; Health, 132,635; Labour, 134,464; Management Board Secretariat, 190,116; Natural Resources, 460,507; Solicitor General and Correctional Services, 171,914; Transportation, 867,898; Accounts under \$120,000—367,043.

Others (\$6,249,300):

Ontario Realty Corporation, 6,148,400; Accounts under \$120,000—100,900.

Statutory (\$48,501,428)


Minister's Salary (\$25,177)

Hon. Chris Hodgson	October 10, 1997 to March 31, 1998	7,820
Hon. David Johnson	. April 1, 1997 to October 9, 1997	

MANAGEMENT BOARD SECRETARIAT — Concluded

Minister Without Portfolio Salary (\$7,099)

Hon. David Turnbull October 10, 1997 to March 31,	1998	7,099
Parliamentary Assistant's Salary	(\$11,155)	
Bill Grimmett	1997	6,204
Payments under The Financial Administration	on Act (\$48,457,997)	
Losses on Loans	· · · · · · · · · · · · · · · · · · ·	· · ·
Summary of Expenditure Voted	.	
Salaries and Wages	62,670,724 82,122,379	
Employee Benefits Travelling Expenses Other Payments Recoveries	564,248 549,650,077 (274,249,942)	
Travelling Expenses Other Payments	549,650,077 (274,249,942)	. 420,757,486 48,501,428



MINISTRY OF MUNICIPAL AFFAIRS AND HOUSING

Hon. Al Leach, Minister

DETAILS OF EXPENDITURE

Voted

Salaries and Wages (\$67,028,912)

Temporary Help Services (\$828,330):

Accountemps, 86,062; Creative Personnel Inc., 128,533; Drake International, 99,465; Keith Bagg Staffing Resources Inc., 65,161; The People Bank, 67,406; Accounts under \$50,000—381,703.

Payments to Other Ministries, Activities and Agencies (\$15,029): Accounts under \$50,000—15,029.

Payments from Other Ministries, Activities and Agencies(\$74,900): Accounts under \$50,000—74,900.

Note: Recoveries from Other Ministries and Activities, (\$271,234): North Pickering Development Corp., 271,234.

Employee Benefits (\$18,273,045)

Payments for: Canada Pension Plan, 1,314,029; Dental Plan, 836,764; Employer Health Tax, 1,309,448; Employment Insurance, 1,870,093; Group Life Insurance, 144,893; Long Term Income Protection, 964,173; Ontario Public Service Employees' Union Pension Plan/Public Service Pension Plan, 4,863,497; Supplementary Health and Hospital Plan, 988,422; Unfunded Liability - Ontario Public Service Employees' Union Pension Plan/Public Service Pension Plan, 2,889,051.

Other Benefits: Maternity/Parental/Adoption Leave Allowances, 673,086; Severance Pay, Accounts under \$50,000—81,719.

Workplace Safety and Insurance Board, Accounts under \$50,000-39,613.

Payments to Other Ministries, Activities and Agencies (\$6,676): Accounts under \$50,000—6,676.

Payments from Other Ministries, Activities and Agencies (\$83,717): Accounts under \$50,000—83,717.

Note: Recoveries from Other Ministries and Activities (\$113,950): North Pickering Development Corp., 113,950.

Travelling Expenses (\$2,532,831)

A. Leach, 11,975; S. Gilchrist, 5,799; E. Hardeman, 5,471; D. Burns, 6,109; R. W. Anderson, 11,977; W. Anderson-Butcher, 20,446; A. Arlani, 11,246; P. Avella, 16,114; J. R. Boxma, 13,018; L. Buckham, 16,012; M. Catahan, 12,711; S. Charlebois, 14,094; D. Collis, 10,438; A. Contini, 10,889; A. Cox, 38,091; A. Delfino, 13,358; C. Doherty, 12,252; B. Donaldson, 26,821; A. J. Durbacz, 34,618; J. Dyl, 10,011; R. J. Emo, 16,730; L. Esarik, 10,578; S. Fish, 36,409; R. Foster, 49,708; J. L Girouard, 12,987; P. R Guenette, 10,243; G. A. Harron, 36,731; S. Humphrey, 17,466; P. M. Jackson, 11,669; N. M. Katary, 32,504; D. Keil, 10,659; W. E. King, 10,096; B. W. Krushelnicki, 17,526; R. A. Lake, 13,345; C. Laundry, 11,999; G. H. Lichty, 16,164; S. Macleod, 11,377; J. G. Maddox, 10,119; C. H. Martin, 14,079; E. Mclaren, 11,705; C. M. Millar, 14,350; J. R. Mills, 20,514; J. L. O'Brien, 30,959; M. Riopelle, 16,004; A. Sandeman, 23,365; I. Smith, 26,168; V. St Pierre, 23,743; S. Taylor, 10,625; S. Upton, 12,181; W. R. F. Watty, 23,625; E. Whist, 16,883; A. Wright, 21,319; T. Yao, 14,931, Accounts under \$50,000—1,614,620.

Other Payments (\$2,208,449,042)

Materials, Supplies, etc. (\$40,576,934):

Accountemps, 104,730; Advocate Placement Ltd., 63,380; Attorney General, 4,312,063; Aurora Microsystems, 166,011; Beaver Foods, 55,476; Boardwalk Personnel, 121,528; Bob Gray, 50,435; Borough of East York, 83,993; Canada News-Wire Ltd., 53,517; Canada Post Corporation, 158,535; Canadian Urban Institute, 62,287; Cantel, 58,312; Cheryl Hamilton, 56,200; Citizenship, Culture & Recreation, 154,456; Cognovation Computers, 263,010; College Park Management office, 193,787; Compugen Systems Ltd., 2,670,262; Computer Assist, 120,025; Computer Corporation of America, 70,636; Contract Management Resources Inc., 98,199; Coopers & Lybrand Consulting, 238,009; Danka Canada Inc., 132,837; Deloitte & Touche Chartered Accountants, 233,000; Doane Raymond Pannell, 77,125; Etobicoke, City of, 63,591; Evelyn Dean, 50,514; G S I International Consulting Group, 85,454; Gartner Lee Ltd., 191,554; GDN Systems, 71,050; GE Capital Canada Inc., 1,649,057; Gerry Lawson & Associates Inc., 119,286; Glen Courtney, 82,895; Gordon A Hardcastle, 73,265; Grand & Toy office Products, 309,612; Hemson Consulting Ltd., 68,254; Howe & Company Inc., 231,105; I B M Canada Ltd, 139,899; Ian L Russell Planning Consultant, 53,102; Info Support Inc., 118,105; Isg Contracts Inc., 52,988; ISM Information Systems, 298,600; J&H Marsh & Mclennan Limited, 64,800; John G. Chipman, 74,279; John Wimbs, 56,293; Kane-Mackay & Associates, 64,710; KPMG Consulting, 188,616; Learn Information Systems Inc., 129,033; Leslie Fluxgold, 74,040; Management Board Secretariat, 2,792,891; Media Buying Services Ltd., 290,701; Metro Treasurer, 159,380; Metropolitan Communications, 99,032; Michael Gee Q.C, 60,305; Miller Thompson, 60,967; Mobility Canada, 330,374; Municipality of Metropolitan Toronto, 105,815; North York, City of, 230,894; Novell Canada Ltd., 72,945; Ontario Realty Corp, 12,158,667; Oracle Corporation Canada Inc., 520,402; Paula Lytwyn And Associates, 50,902; Pierce Leahy Command, 76,238; Pitney-Bows, 106,543; Poi Business Interiors, 50,999; Profile Personnel Consultants, 59,905; Purolator Courier Ltd., 171,416; Randolph I Smith, 82,419; Reamined Systems Inc., 241,186; Rogers Cantel Inc., 106,946; Rosemount Technologies Inc., 63,892; Royal Custom Contracting, 278,824; Save The Rouge Valley, 100,000; Scarborough, City of, 56,825; SMH Computer Consultants, 128,556; SSG, 78,265; The Strategic Counsel, 135,613; Today's Business Products Ltd., 58,175; Transworld Paper Limited, 53,162; University of Toronto, 136,275; Weir & Foulds Barristers & Solicitors, 115,334; Xerox Canada Ltd., 416,286; Accounts under \$50,000—7,218,885.

Grants, Subsidies, etc. (\$2,167,121,991):

Transfer Payment Program A - Social Housing (\$1,217,091,192):

Abbeyfield Houses Society of Toronto, 135,663; Acli Etobicoke Community Homes Inc., 2,442,000; Action Lodgement, 141,918; Adam Oliver Housing Co-op., 634,724; Adjustment Into Society Inc., 422,082; Affordable Housing East Non-Profit Housing Corp., 241,299; Affordable Housing Now for Parry Sound, 276,058; Aghabi Non-Profit Housing Inc., 519,526; Agnes Macphail Women's Co-op. Homes Inc., 875,617; Ahmadiyya Abode of Peace, 2,127,909; Ahneen Co-op. Homes, 602,093; Ajax Municipal Housing Corp., 3,863,463; Akwa Honsta Non-Profit Aboriginal, 806,251; Aldebrain Attendant Care Services of Toronto, 2,900,234; Aldersgate Homes Inc., 291,221; Alexandria Non-Profit Housing Corp., 389,129; All Nations Family Housing Corp., 543,846; All Saints Church Homes for Tomorrow Society, 896,607; Almise Co-op. Homes Inc., 1,230,093; Almonte Community Development Corp., 650,254; Alpha-Court Non-Profit Housing Corp., 728,693; Ambassador Huron Non-Profit Housing Corp., 651,733; Amherstburg Non-Profit Seniors Housing Corp., 343,037; Ancaster Village Non-Profit Homes, 795,830; Anchorage Homes Services & Initiatives Inc., 207,000; Andes Heritage Housing Co-op., 392,219; Anduhyaun Inc., 499,932; Anglican Houses, 2,646,090; Angus Legion Gardens Senior Citizen Complex, 430,723; Anselma House, 199,085; Aots Community Homes Inc., 390,040; Appanea Wynds Non-Profit Housing, 395,528; Arbour Village Co-op. Homes Inc., 752,060; Argyle Manor Corp., 341,233; Arkona Lions Non-Profit Housing Inc., 136,132; Armagh House, 131,685; Artaban Non-Profitt Homes Inc., 269,537; Artisan Co-op. Homes Inc., 504,942; Artscape Non-Profit Homes Inc., 261,264; Ascot Co-op. Homes, 1,323,566; Asher Christian Seniors Inc., 516,673; Ashwood Co-op. Homes Inc., 396,916; Atahualpa Co-op. Homes, 866,480; Athens Villa Non-Profit Housing Corp. of Toronto, 493,009; Atikokan Crisis Centre New Horizons/Second Stage Housing, 183,448; Atikokan Municipal Non-Profit Housing Corp., 154,132; Avenel Non-Profit Housing Corp., 1,587,194; Azilda Senior Citizens, 190,234

B 'Nai Brith Canada Senior Citizen's Residential Program, 2,641,284; B 'Nai Brith of Canada Family Residential Program, 814,981; Balfour Co-op. Homes, 400,950; Banbury Cross Housing Co-op., 314,455; Bancroft Bible Chapel Non-Profit Housing, 302,614; Barbertown Co-op. Homes Inc., 1,977,605; Bard of Avon Housing Co-op,

265,119; Barrhaven Non-Profit Housing Inc., 483,775; Barrie & District Association for People with Special Needs, 224,146; Barrie Municipal Non-Profit Housing, 8,321,525; Barsa Kelly/Carican Co-op. Homes, 1,498,510; Bastard & South Burgess Non-Profit Housing Corp., 188,594; Bayanihan Non-Profit Co-op., 995,941; Bazaar Non-Profit Housing Corp., 878,678; Beechwood Co-op. Homes Inc., 853,408; Beek Lindsay Seniors Residences Cornwall Inc., 459,598; Beendigan Inc., 422,276; Bellamy Housing Co-op. Inc., 760,944; Belle River Co-op. Homes Inc., 260,287; Belleville Emmanuel Residences for Senior Citizens Corp., 401,432; Belleville Non-Profit Housing Corp., 1,431,655; Bello Horizonte Non-Profit Homes Corp., 952,593; Bell woods Centres for Community Living, 179,409; Belmore Non-Profit Housing Corp., 166,544; Bethany Christian Residences of London, 380,235; Bethany Co-op. Homes Inc., 836,159; Bethel Seniors Apt Sarnia Inc., 233,741; Bethlehem Housing Project of Niagara, 365,665; Bethune Housing Co-op. Inc., 269,032; Beth-Zuriel Non-Profit Housing Corp., 719,803; Better Canada Homes Non-Profit Corp., 384,420; Better Living Residential Co-op., 281,522; Birch Glen Co-op. Homes Inc., 1,370,602; Birmingham Homes Co-op. Inc., 768,559; Birtch Place Co-op. Homes Inc., 243,941; Blind River, Town of, Non-Profit, 270,106; Blue Danube Housing Development (Ontario) Inc., 1,318,058; Bogart Creek Co-op., 389,366; Bonar Parkdale Place, 892,972; Bonaventure Place Housing Co-op., 393,209; Border Towne Co-op. Homes Inc., 625,460; Borelia Co-op. Homes Inc., 471,761; Bowmanville Valley Co-op. Homes Inc., 678,892; Bracebridge Municipal Non-Profit Housing Corp., 632,411; Branch 393 Royal Canadian Legion Senior Citizens Complex, 253,522; Branch 414 Legion Village Non-Profit Housing Corp., 326,097; Brant Community Place Corp., 921,658; Brantford Municipal Non-Profit Housing Corp., 416,721; Brantford YM-YWCA Non-Profit Homes, 556,670; Brantwood Non-Profit Homes Inc., 167,927; Briar Rose Co-op. Homes Inc., 367,784; Bridge End Housing Co-op. Inc., 560,843; Brimell Court Co-op., 613,464; Bristol Road Labourers Local, 2,271,887; Britannia Glen Co-op. Homes, 2,686,334; Broadview Housing Co-op. Inc., 557,146; Brock Non-Profit Housing Corp., 193,796; Brockville Municipal Non-Profit Housing Corp., 432,696; Brockville Supportive Non-Profit Housing, 194,734; Brookbanks Non-Profit Homes Inc., 914,777; Brookside Village Co-op. Homes Inc., 689,496; Bruce County Non-Profit Housing Corp., 896,377;

C A W Community Homes (Peel-Halton)Inc., 1,080,018; C R C Self Help Inc., 1,538,721; Calvary House (Markham) Corp., 1,150,493; Calvary Seniors Non-Profit Housing Corp., 405,573; Cambellford Non-Profit Housing Inc., 389,249; Cambridge Kiwanis Village Non-Profit Housing Corp., 2,495,410; Cambridge Non-Profit Housing Corp., 3,827,271; Campbellford Memorial Multicare Lodge, 294,291; Canadian Martyrs Seniors Residence, 647,100; Canadian Mental Health Association, 2,240,108; Canrise Non-Profit Housing Inc., 1,414,241; Capreol Municipal Non-Profit Housing Corp., 185,329; Cara Community Corp., 919,916; Cardinus Housing Co-op., 846,416; Carleton Place Municipal Non-Profit Corp., 203,930; Carpenter Housing Co-op. Inc., 497,847; Carpenters Local 27 Housing Co-op. Inc., 1,115,434; Cartier Square Housing Corp. Inc., 600,642; Casa Abruzzo Benevolent Corp., 1,098,446; Casa Bella Senior Citizen Apartment Inc., 516,935; Castle Arms Non-Profit Apartment Corp., 1,392,226; Cencourse Project Inc., 289,853; Central Gospel Community Homes Inc., 874,808; Central King Seniors Residence, 1,159,973; Centre D'Acceuil J Urgel Forget (Twp of Russell), 159,614; Centre D'Habitation de Chelmsford, 563,854; Centre Green Co-op. Homes, 328,435; Centretown Citizens (Ottawa) Corp., 7,430,029; Centreville '1' Non-Profit Housing Corp., 552,690; Changemakers Co-op. Homes (Kitchener) Inc., 873,587; Charles Darrow Housing Co-op., 1,303,230; Chartwell Baptist Community Homes, 785,438; Chateaulac Housing Inc., 142,470; Chatham Hope Non-Profit Housing Inc., 1,462,179; Chegoggin Co-op. Homes Inc., 1,402,588; Chelsea Oaks, 1,034,678; Chinese Evergreen Non-Profit Homes (Metro Toronto) Corp., 1,043,196; Chord Housing Co-op. Inc., 1,873,580; Christian Horizons, 139,843; Church of Atonement, 144,974; Church of the Master Homes Corp., 623,877; City Park Co-op. Apartments Inc., 3,381,126; Clairvue Housing Co-op. Inc., 418,292; Clarion Co-op. Homes Inc., 771,735; Clayton Seniors Housing Corp., 265,417; Clifford Housing Corp., 176,580; Clintwood Non-Profit Housing, 657,268; Cobblehill Co-op. Homes, 280,279; Cobourg Non-Profit Housing Corp., 737,879; Cochrane Housing Support Services Inc., 261,005; Colborne Community Services, 147,073; Coldwater Seniors Apartment Inc., 259,317; College Green Co-op. Homes Inc., 465,921; Collingwood Community Living, 139,600; Collingwood Municipal Non-Profit Housing, 485,989; Columbus Club of Sault Ste Marie Housing Corp., 994,647; Columbus Estates of Chatham Inc., 1,620,238; Columbus Non-Profit Housing of Strathroy, 207,867; Columbus Place for Seniors of Fort Frances Inc., 307,692; Commission de Logment de Vanier, 383,887; Commonwealth Co-op. Homes, 643,278; Community Living Huronia, 273,479; Community Works Non-Profit Housing, 1,758,411; Congress of Black Women (Mississauga) Non-Profit Housing, 373,399; Conservation Co-op., 720,298; Consideration Co-op. Homes Inc., 1,112,610; Constance Hamilton Housing Co-op., 126,201; Co-op. D'Habitation

Antigonish Inc., 297,164; Co-op. D'Habitation Beauparlant Inc., 772,926; Co-op. D'Habitation Chaumiere Inc., 176,389; Co-op. D'Habitation Cote Est Inc., 820,953; Co-op. D'Habitation Desloges Inc., 1,063,507; Co-op. D'Habitation St. Georges Housing Co-op., 634,863; Co-op. D'Habitation Viosins Inc., 614,108; Co-op. Homes of Prosperty & Equality, 511,183; Copernicus Lodge and CMHC, 149,675; Coral Non-Profit Homes (Barrie) Inc., 1,045,425; Corktown Co-op. Homes Inc., 614,702; Cornwall Municipal Non-Profit Housing Corp., 1,798,275; Country Spirit Co-op. Homes Inc., 599,603; County of Frontenac Non-Profit Residental Corp., 425,352; Courtland Mews Housing Co-op. Inc., 795,213; Credit River Non-Profit Housing Corp., 821,903; Croatian Housing Association of Sault Ste. Marie, 331,354; Crystal Beach Co-op. Homes Inc., 574,263; Cumberland Housing Corp., 351,984; Cypriot Homes of the Kitchener- Waterloo Area, 1,464,415;

Dalhousie Non-Profit Housing Co-op., 263,464; Dan Benedict Housing Co-op., 1,807,590; Davis Drive Non-Profit Homes Corp., 1,128,921; Daystar Community Homes, 733,371; Deep Quong Non-Profit Homes Inc., 802,640; Delaware Lions Non-Profit Apt Corp., 129,146; Delta Place Co-op. Homes of London Inc., 450,897; Dereham Forge Housing Co-op. Inc., 238,403; Deseronto Non-Profit Housing Corp., 313,783; Dixon Neighbourhood Homes Inc., 139,347; Dobbin Housing Co-op. Inc., 399,022; Don Quixote Co-op. Homes Inc., 444,345; Dorothy Klein Seniors Housing, 1,442,499; Dove Co-op. Homes Inc., 244,647; Drouillard Place Non-Profit Housing Inc., 447,233; Drumbo and District Housing Corp., 193,672; Dryden Municipal Non-Profit Housing Corp., 788,508; Dufferin Association for Community Living, 150,915; Dufferin Gardens Co-op. Homes Inc., 180,282; Duffin's Creek Co-op. Homes, 443,289; Duncan Mill Labourers' Local 183 Co-op. Homes Inc., 2,432,866; Dundas Valley Non-Profit Housing Corp., 508,850; Dunnville Non-Profit Housing Corp., 683,833; Durham Christian Homes, 769,942; Durham Region Non-Profit Housing, 10,764,078; Dutton and District Lions Non-Profit Housing, 147,019;

EFBC Non-Profit Housing Corp., 1,172,171; Eagleson Co-op. Homes, 451,018; Ebony Group Community Homes of Hamilton, 603,442; Ecuhome Corp., 2,621,388; Edenwood Seniors Village Inc., 723,459; Edgeview Housing Co-op. Inc., 364,033; Eileen Tallman Co-op. Homes of Ottawa-Carleton Inc., 219,916; Elizabeth Fry Society of Kingston, 406,106; Elizabeth Overend Non-Profit Housing Orillia Inc., 586,424; Elliot Lake Municipal Non-Profit Housing Corp., 222,796; Ellwood House Inc., 230,743; Elmview Estates Housing Co-op. Inc., 570,678; Embro and Area Seniors Housing Corp., 167,773; Emily Murphy Non-Profit Housing Corp., 544,521; Emily Murphy Second Stage Residences, 218,854; Emmanuel Lutheran Manor Victoria Village, 804,719; Erin Court Co-op. Homes Inc., 2,783,915; Ernescliffe Non-Profit Housing Co-op. Inc., 1,104,589; Espanola Non-Profit Housing Corp., 280,663; Estonian Relief Committee Non-Profit Residences, 574,063; Evangel Hall Non-Profit Housing Corp., 666,670; Exandarea Meadows Housing Co-op., 339,435;

Faethorne Place Housing Co-op. Inc., 420,177; Faith Lutheran Social Services, 360,675; Faith Non-Profit Housing Corp., 272,855; Family Action Network Housing Corp., 1,154,368; FCCP Non-Profit Housing Corp., 1,059,260; Fenelon Area Independent Living Association, 203,126; Fengate Real Estate Ltd., 2,470,340; Fengate Real Estate Ltd. LIUNA Hamilton Association, 3,838,893; Festival City Co-op. Homes Inc., 361,635; Fiddleville(Shelburne) Non-Profit Housing Corp., 379,390; Fife Road Co-op. Homes, 931,260; Fifty Plus Housing Co-op., 384,726; First Erdelyi Non-Profit Housing, 1,144,396; First Place Hamilton Housing Corp., 981,030; First Step Non-Profit Homes of Toronto, 134,415; Five Arches Non-Profit Housing Corp., 303,449; Fletchers' Creek Co-op. Homes, 950,135; Forest Quarter Family Residence Inc., 608,861; Forestwood Co-op. Homes Inc., 1,379,774; Formosa Seniors Non-Profit Housing Corp., 197,136; Fort Erie Municipal Non-Profit Housing Corp., 1,000,003; Fort William Legion, 361,815; Forty-Third Housing Co-op., 488,623; Forum Italia Non-Profit Housing Corp., 2,255,483; Foyer des Aines Francophones de Timmins Inc., 378,541; Foyer Richelieu, 184,810; Frank Long Co-op. Homes Inc., 352,278; Fred Victor Mission, 821,773; Freelton Lions Villa, 258,004; Friends (Community for those with Physical Disabilities), 278,465; Friendship Place D'Amitie Residence Rayside Balfour, 491,108; Friuli Benevolent Corp., 1,251,090;

GT Senior Apartment of Arnprior Inc., 209,278; Gananoque Family Housing Inc., 295,344; Gananoque Housing Inc., 193,658; Garafraxa Non-profit Homes Inc., 240,143; Gardenview Co-op. Homes Inc., 1,229,384; Gateway Community Homes (Durham) Inc., 1,352,808; Gateway Co-op. Homes, 1,867,571; Genesis (London) Housing Co-op. Inc., 578,536; Geraldton Municipal Non-Profit, 350,981; German-Canadian Housing of Newmarket Inc.,

1,393,118; Gilzean's Creek Housing Co-op. Inc., 299,643; Glen Gardens Housing Co-op. Inc., 874,205; Glen Haddrell Housing Co-op. Inc., 761,447; Glen Oaks Co-op. Homes Inc., 547,363; Glen Park Co-op. Homes, 716,342; Glencoe District Lions Non-Profit Housing, 167,930; Glengary Non-Profit Housing Corp., 1,747,946; Gloucester Non-Profit Housing Co-op., 2,734,869; Golden Age Manor(Emo) Inc., 155,988; Golden Sunshine Municipal Non-Profit Housing Corp., 150,919; Golden Town Residental Community Inc., 800,659; Good News Community Homes, 469,224; Good Shepherd Non-Profit Homes, 1,951,875; Gore Bay Non-Profit Housing Corp., 298,432; Goulbourn, Township of, Non-Profit Housing Corp., 253,255; Grace Communities Corp., 2,281,753; Grace Hartman Housing Corp., 995,919; Grachanica Non-Profit Housing Corp., 539,506; Gran Columbia Hiscan (Toronto) Non-Profit Housing Corp., 833,018; Grand River Non-Profit Housing Corp., 264,876; Gravenhurst Non-Profit Housing Corp., 598,944; Greek Church (Hellenic Village), 775,354; Greenvale Co-op. Homes Inc., 642,151; Grey Bruce Community Health Corp., 157,490; Guelph Line Seniors Non-Profit Residential Corp., 513,537; Guelph Non-Profit Housing Corp., 5,156,796; Guelph Services for the Physically Disabled, 1,380,668; Guelph Wellington Women In Crisis, 237,356; Guhbawin Co-op. Housing Inc., 536,174;

Habayit Shelanu Senior Residence Corp., 636,286; Habitat Boreal Inc., 488,230; Hagerman Corners Community Homes Inc., 744,295; Halam Park Housing Co-op. Inc., 762,647; Haldiman, Town of, Non-Profit Housing Corp., 248,325; Haldimand Co-op. Housing Corp., 497,137; Half Way House, 151,451; Haliburton Community Housing Corp., 592,966; Halton Adolecent Support Services, 183,202; Halton Development and Non-Profit Housing Accomadation Corp., 6,401,996; Hamilton Baptist Non-Profit Homes Corp., 1,607,442; Hamilton East Kiwanis, 301,438; Hamilton East Kiwanis Non-Profit Homes, 5,127,639; Hamilton Portuguese Community Homes Inc., 1,108,098; Hamilton, City of, Municipal Non-Profit Housing Corp., 6,314,192; Handicapped Action Group Inc., 320,417; Harbour Channel Housing Co-op., 1,172,205; Harmony Co-op. Homes Inc., 1,139,642; Harmony Non-Profit Housing Corp., 844,047; Harmony-King Co-op., Homes Inc., 671,482; Harry Sherman Crowe Housing Co-op., 1,923,355; Hawkesbury Non-Profit Housing Corp. Ltd., 1,074,734; Hazeldean Housing Co-op., 724,029; Hearst Kap and Srf Counselling, 213,877; Hearst, Town of, Non-Profit Housing Corp., 906,194; Heathercross Charitable Foundation, 225,401; Heimathof Retirement Home Inc., 365,860; Hellenic Community of K-W and Suburbs Housing Inc., 157,585; Hellenic Home for the Aged Inc., 1,289,121; Heritage Community Housing Corp., 1,248,119; Hesperus Fellowship Community of Ontario, 265,932; Hiatus House, 275,591; Hickory Tree Road Co-op., 911,244; Highland Homes Co-op. Inc., 526,070; Hilliard Park Non-Profit Homes Inc., 490,607; Holcro Non-Profit Housing Corp., 834,952; Holy Cross Villa, 224,479; Holy Name Community Non-Profit Housing Corp., 476,614; Holy Protection Millennium Home, 303,455; Holy Trinity Non-Profit Residences York, 1,003,312; Homeland Non-Profit Housing Inc., 493,005; Homes First Society, 3,272,667; Homeward Family Shelter, 343,069; Hope Seniors Centre-Danforth, 622,918; Hopevilla Non-Profit Residences of North York, 526,368; Horizon Co-op. Homes Inc., 619,558; Hoshizaki House Non-Profit, 136,420; Hospital Workers Housing Co-op. Inc., 853,042; Hostel Services (Durham Region) Inc., 609,972; Hotinohsioni Inc., 247,663; House Link Community Homes, 2,215,792; House of Compassion, 136,191; House of Friendship of Kitchener, 644,592; Houses Opening Today Toronto Inc., 717,112; Housing Help, 163,560; Housing Help Centre for Hamilton-Wentworth, 199,437; Housing Our People Economically (Hope/Hamilton) Inc., 623,797; Hugh Garner Housing Co-op. Inc., 171,573; Humbervale Christian Outreach Foundation, 1,214,872; Huntsville Legion Seniors Manor, 338,339; Huntsville Municipal Non-Profit Housing Corp., 348,468; Huron Sands Non-Profit Homes Inc., 227,303;

I O O F Senior Citizen Homes Inc., 592,868; I T C A Community Involvement Inc., 435,690; Ibercan Homes Non-Profit Corp., 1,393,753; Immaculate Conception Senior Citizen Residence, 304,566; Independence Plus Housing Corp., 270,578; Indo Canadian Non-Profit Housing Corp. of Peel, 670,431; Ingamo Family Homes (Woodstock) Inc., 261,580; Innstead Co-op. Inc., 225,130; Integrative Housing, 245,615; Inter Faith Homes (Centenary) Corp., 4,201,429; Inter Faith Homes (London) Corp., 329,468; Interchurch Community Development Corp., 416,848; Interface Homes (St Lukes), 485,166; Interim Place, 213,777; International Ladies Garment Workers Union Housing Co-op, 1,845,217; International Relief Agency Inc., 1,006,746; Iroquois Falls Senior Apartment, 210,043; Isles of Innisfree Non-Profit Homes Inc., 710,349; Italian Canadian Benevolent Seniors Apts Corp., 1,843,252; Italian Housing Corp. of Sault Ste Marie, 559,396;

Ja 'Fari Islamic Housing Corp., 1,702,693; Jack Goodlad Senior Citizens Residence Corp., 1,840,957; Jarvis George Housing Co-op. Inc., 1,378,407; Javelin Co-op. Homes Inc., 479,477; Jaycees Brantford Non-Profit Homes Corp.,

262,240; Jenny Green Co-op. Homes Inc., 699,019; Jessie's Housing, 342,908; John Fitzpatrick Steelworkers Housing Co-op. Inc., 2,663,793; John Moynahan Co-op. Homes Inc., 479,875; Jubilee Gardens Non-Profit Housing Corp., 1,743,791;

- K W Habilitation Services, 223,089; Ka Wah Community Housing of Windsor, 396,620; Kairos Non-Profit Housing of Peterborough, 137,710; Kakabeka Legion, 125,363; Kaleidoscope Co-op. Homes Inc., 911,542; Kanata Baptist Church Place Inc., 863,453; Kanata Co-op. Homes Inc., 712,047; Kancro Non-Profit Homes Corp., 1,634,495; Kashadaying Residence Inc., 227,208; Kawartha Participation Projects Tower Hill Village, 1,061,275; Kay Bee Seniors Non-Profit Housing Corp., 341,262; Keewatin Non-Profit Housing Corp., 194,678; Keith Whitney Homes Society, 1,531,979; Kenneth Crescent Non-Profit Homes Inc., 620,986; Kenogamisis Non-Profit Housing Corp., 141,624; Kenora Municipal Non-Profit Housing Corp., 1,726,544; Kent Park Community Homes Simcoe, 702,167; Kerry's Place, 132,611; Kingston Co-op. Homes Inc., 173,428; Kingston Friendship Homes Inc., 329,385; Kingston Homebase Non-Profit Housing, 399,655; Kingston Municipal Housing Non-Profit Organization, 2,162,707; Kingsway Lambton Homes for Seniors Inc., 1,378,424; Kinsmen Court Home for Men & Women, 231,621; Kinsmen Non-Profit Housing Corp., (Richmond Hill), 1,580,521; Kinwell Place Non-Profit Housing Corp., 314,677; Kirkland Lake Non-Profit Housing Corp., 962,881; Kitchener Alliance Community Homes, 1,793,285; Kitchener Waterloo YWCA, 579,243; Kitchener, City of, 6,137,075; Kiwanis Club of Scott's Plains (Peterborough) Housing Inc., 434,452; Kiwanis Non-Profit Homes of Rodney Inc., 177,882; Knights Village Non-Profit Homes Inc., 1,660,575;
- LCSC/WCLSS-1, 1,334,595; LIUNA (Hamilton) Association, 148,328; LIUNA Local 527 Non-Profit Housing Corp., 1,287,049; L I UNA Local 1036 Non-Profit Housing Corp., 393,294; Labourview Co-op. Homes Inc., 385,642; Lakehead Christian Senior Citizen Apartment Inc., 329,931; Lakeshore Gardens Co-op. Homes Inc., 1,794,294; Lakeshore Village Artists' Co-op. Inc., 1,594,735; Lambert Swale Non-Profit Homes Inc., 1,267,255; Lancaster and District Non-Profit Housing Inc., 225,396; Landsberg/Lewis Housing Co-op., 2,272,816; Lao Village Housing Co-op., 676,522; L'Arche Ottawa, 143,081; Las Americas Co-op. Homes, 1,151,661; Las Flores Non-Profit Housing Corp., 1,554,405; Latin-American Non-Profit, 720,998; Lavender Lane Co-op. Homes, 826,284; Learnington Non-Profit Housing Corp., 444,179; Leeds and Grenville Phased Housing Programme, 151,532; Legion Senior Housing Inc., 453,698; Legion Villa Br. 105, 215,702; Legion Village-96 Seniors Residence, 617,438; Leta Brownscombe Co-op. Homes Inc., 725,188; Liberty Housing Co-op., 560,390; Life CentreNon-Profit Housing Corp., 1,365,308; Lift Non-Profit Housing of London, 462,473; Light House Non-Profit Homes, 379,326; Lindsay Non-Profit Housing Corp., 1,482,852; Lions' Club of Sault Ste. Marie Housing Corp., 463,017; Lions Douglas Heights Seniors Residence, 450,285; Little Current Place Non-Profit Housing and Elderly Citizizens Centre Corp., 166,370; Little Falls Co-op. Homes, 262,423; Local 1005 Community Homes Inc., 859,015; Local 550A UFCW Residences Inc., 680,769; Logement A But Non-Lucratif dela Corp. D'Alfred, 437,397; Logement La Nativite, 461,545; Lois Miller Co-op. Housing, 242,384; Lom Nava Housing Co-op. Inc., 687,104; London Non-Profit Multicultural Residences, 579,144; London Polonia Towers Inc., 1,427,486; London Second Stage Housing Committee, 374,359; London Town Co-op. Homes Inc., 542,868; Long Point Area Non-Profit Housing Corp., 436,339; Longueil/L'Original Non-Profit Housing Corp., 125,943; Los Andes of Hamilton Co-op. Inc., 994,463; Loughborough Housing Corp., 368,073; Loyola Arrupe Corp., 3,034,959; Lucan Community Non-Profit Apartment Corp., 213,187; Lusitania Villas of Cambridge Inc., 746,031; Lutheran Homes Niagara, 504,976; Lutheran Independent Living (London), 283,743; Lutheran Social Services (Hanover) Inc., 559,671; Lutheran Social Services (Owen Sound) Inc., 689,338; Luthern Community Housing Corp. (Thunder Bay), 1,071,602;

Machell's Corners Housing Co-op., 755,941; Machin Municipal Non-Profit Housing Corp., 375,375; Mactier and District Community Housing, 222,780; Madison Avenue Housing and Support Services, 128,593; Main Stream, 178,112; Maison Fraternite (Cantin St), 198,440; Maisons Co-op. Des Pins Gris Inc., 355,972; Maisons Co-op. St. Jacques Inc., 652,838; Maisons Co-op. Val Caron Inc., 354,990; Manitoulin Non-Profit Homes Inc., 162,105; Manitouwadge Municipal Non-Profit Housing Corp., 941,677; Maple Glen Housing Co-op. Inc., 222,751; Maple Heights Non-Profit Housing Corp., 209,499; Maple Leaf Drive Seniors Non-Profit Residential Corp., 1,568,129; Marathon Municipal Non-Profit Housing, 939,899; Marconi Non-Profit Housing Corp., 1,280,031; Margaret Laurence Housing Co-op. Inc., 1,355,469; Maria Fernanda Non-Profit Housing of Ontario, 1,352,747; Marigold

Co-op. Homes Inc., 1,325,166; Mariner's Co-op. Homes (Learnington) Inc., 513,962; Mario De Giovanni Co-op., 1,251,842; Mariposa Co-op. Homes Inc., 359,101; Marketview Housing Co-op. Inc., 948,449; Marmora and District Housing Commission, 224,483; Mary Centre of the Archdiocese of Toronto, 220,409; Marycrest at Inglewood (Peterborough) Seniors Residence, 320,470; Masaryktown Non-Profit Residences Inc., 1,536,700; Massey Centre for Women, 476,284; Matawa Non-Profit Housing Corp., 124,466; Matrix Affordable Home for the Disadvantaged, 1,662,114; Matthew Co-op. Housing Inc., 915,829; Maurice Coulter Housing Co-op., 1,096,317; Max Saltsman Co-op. Homes Inc., 1,171,092; Mcgivney Community Homes Inc., 643,141; Mcmaster Community Home Corp., 1,669,721; Meadowdale Community Housing Co-op., 500,246; Meadowgreen Co-op. Homes Inc., 929,294; Mel Swart Co-op. Homes Inc., 268,000; Melbourne Housing Corp., 181,870; Menno Lodge of Aylmer Inc., 750,941; Men's Support Services of Yorkregion, 191,235; Meridian Co-op. Home Inc., 896,566; Metropolitan Toronto Association for Community Living, 1,066,983; Metropolitan Toronto Housing Co. Ltd., 40,071,902; Metta Housing Co-op. Inc., 1,333,836; Micah Homes Non-Profit Housing Corp., 1,514,093; Michipicoten Non-Profit Housing Corp., 426,381; Millbrook Non-Profit Housing Corp., 218,412; Milton Community Homes Inc., 550,902; Mimico Co-op. Homes, 1,487,979; Mission Services of London, 127,275; Mississippi Community Ventures, 130,862; Mocreebec Non-Profit Housing Association, 244,229; Momiji Seniors Residence, 918,138; Monmouth Township Non-Profit Housing Corp., 320,383; Moonstone Co-op. Homes Inc., 903,185; Moosonee Non-Profit Housing Corp., 1,584,028; Morley Municipal Housing Corp., 142,805; Moshav Noam Non-Profit Co-op. Housing Corp., 892,083; Mount forest Non-Profit Housing Corp., 310,927; Mount Lakeview Non-Profit Housing Corp., 1,074,099; Muki Baum Association, 173,493; Muriel Collins Housing Co-op. Inc., 1,718,509; Muslim Non-Profit Housing Corp., 696,176; Mutually Assisting Residential Community, 209,478; Myrmex Non-Profit Homes Inc., 811,789;

Nainstay Non-Profit Buildings Inc., 338,597; Nakiska Co-op. Homes Inc., 1,407,471; National Capital Region Vietnamese- Canadian Non-Profit Housing Corp., 676,718; National Council of Jewish Woman of Canada, 339,919; Needlewood Glen Housing Co-op. Inc., 891,872; Neighbourhood Housing in Lindsay Dunoon Τεπαce, 128,122; Nelson Co-op. Homes Inc., 1,320,986; Nepean Housing Corp., 3,520,363; Neustadt Hillside Manor Co-op., 137,540; New Beginnings Housing Project of Chatham, 591,085; New Generation Co-op. Homes, 326,717; New Hibret Co-op. Homes Inc., 975,344; New Hope Housing Community Centre, 268,772; New Hope Non-Profit Dwellings Inc., 1,295,293; New Leaf Living & Learning Together Farm & Drakewill, 531,519; New Liskeard Non-Profit Housing Corp., 462,245; Niagara Falls Y W C A Non-Profit Housing Corp., 459,619; Niagara Falls, City of, Non-Profit Housing Corp., 1,503,143; Niagara Ina Grafton Gage Home of the United Church, 726,960; Niagara Neighbourhood Housing Co-op .Inc., 698,570; Nipigon Non-Profit Housing Corp., 197,840; Nisbet Lodge-Mcclintock Manor, 471,106; Nishnawbe Homes Inc., 343,446; Niska Non-Profit Homes Inc., 193,257; North Bay Community Housing Initiatives, 671,817; North Bay Municipal Non-Profit Housing Corp., 2,052,398; North Frontenac Non-Profit Housing Corp., 194,892; North Hasting Non-Profit Housing Corp., 601,151; North York Housing Help Costi-Ilas Immigration Service, 140,000; Northminster Residences of Toronto, 1,407,069; Northtown Co-op. Homes Inc., 665,356; Northumberland Supportive Non-Profit Housing Corp., 303,501; Northview Meadow Co-op. Home, 3,416,019; Northwood Park Co-op. Homes Inc., 593,180; Nottawasaga Co-op. Homes Inc., 363,231;

Oaklands Housing Co-op., 683,079; Oakville Re-Entry Homes Inc., 126,880; Oakwil Non-Profit Homes Corp., 253,136; Ociso Non-Profit Housing Corp., 810,386; Odell-Jalna Residences of London, 2,274,818; Odessa Non-Profit Housing Corp., 366,723; Ohr Somayach Residential Centre Inc., 1,374,449; Ohsto:Seri Urban Aboriginal Housing Inc., 387,648; Old York Tower Non-Profit Seniors Housing, 642,851; Older Women's Network Housing Co-op., 682,744; Ongwanada Non-Profit Housing Corp., 429,427; Ontario Housing Corp., 16,372,976; Ontario March of Dimes Non-Profit Housing Corp., 773,391; Open Door Concepts Welland Inc., 690,955; Openogo Non-Profit Community Residential Development Inc., 445,681; Operating Engineers Local 793 Non-Profit Inc., 2,596,342; Operation Springboard, 558,396; Orchard Grove Housing Co-op. Inc., 799,874; Orillia Association for the Handicapped, 150,625; Orillia Christian Fellowship Non-Profit, 1,692,065; Orillia Community Non-Profit Housing Corp., 1,035,223; Orillia, City of, Non-Profit Housing Corp., 807,404; Orion Co-op. Housing Corp., 250,008; Osgoode, Township of, Non-Profit, 392,128; Oshawa Legion Branch 43 Senior Citizens Manor Inc., 400,229; Oshawa YWCA, 573,152; Oshawa-Clarington Association for Community Living, 271,465; Otonabee Municipal Non-Profit Housing Corp., 125,721; Ottawa Vietnamese Non-Profit Residence Corp., 421,114; Ottawa, City of,

Non-Profit Housing Corp., 442,466; Ottawa, City of, Non-Profit Housing Corp., 31,600,792; Ottawaska Housing Corp., 517,322; Otter Creek Co-op. Homes Inc., 790,463; Our Lady of Smolensk Russian Orthadox Retirement Centre, 392,043; Our Lady of Victory Senior Citizens Residence, 1,258,701; Our Saviour Thistle-Town Lutheran Lodge, 783,606; Owen Sound Br 6 Legion Non-Profit Housing Corp., 200,818; Owen Sound Municipal Non-Profit Housing Corp. Bayfield Landing, 1,406,600; Ozanam Non-Profit Housing, 314,048;

P A M Gardens Non-Profit Housing Inc., 1,541,109; Pablo Neruda Non-Profit Housing Corp., 1,376,857; Padere wski Society Home Niagara, 500,645; Palace Place Co-op. Homes Inc., 491,075; Palisades Housing Co-op. Inc., 672,103; Park Street United Church (Chatham) Non-Profit Housing Corp., 306,244; Parkview Village Retirement Community Association of York, 122,597; Parkwood Non-Profit Housing Corp. (Windsor), 419,618; Parry Sound Municipal Non-Profit Housing Corp., 381,208; Participation House (Campbell Court) Durham Region Housing Inc., 367,000; Participation House-Toronto Parent Association, 137,378; Participation Lodge/Grey Bruce, 154,905; Pathway Non-Profit Housing Corp., 3,595,484; Pathways Non-Profit Housing Corp., 168,100; Pawating Co-op. Homes Inc., 491,067; Paz Co-op. Homes Inc., 912,238; Peel Multicultural Council Housing Project Inc., 1,554,130; Peel Non-Profit Housing Corp., 31,488,136; Peggy and Andrew Brewin Housing Co-op., 1,127,474; Pelham, Town of, Non-Profit Housing Corp., 142,611; People's Choice Co-op. Homes, 1,036,481; Percy Heights Co-op., 143,478; Percy Township Non-Profit Housing Corp., 154,794; Peregrine Co-op. Homes Inc., 1,158,078; Performing Arts Lodges of Canada, 2,763,679; Phoenix Rising Non-Profit Housing Inc., 284,680; Phoenix Stage 2 Housing of Huron County, 341,685; Physically Handicapped Adults' Rehabilitation Association, 1,221,884; Picton Seniors Non-Profit Housing, 278,961; Pillette Green Housing Corp., 293,921; Pinafore Station Co-op. Homes Inc., 516,013; Pinecroft Co-op. Homes Inc., 845,680; Pinefield Non-Profit Homes of Ontario, 1,005,344; Pl Bonne Entente-Aines-Chelmsford, 357,703; Place Cartier Habitation A Butnon-Lucratif de Dowling, 180,177; Place Saint-Laurent Re:Les Centres D'Accueil Heritage, 414,896; Plantagenet, Village of, Housing Corp., 128,412; Port Burwell Family Residences, 341,956; Port Burwell Non-Profit Housing Corp., 136,932; Port Colborne Co-op. Homes, 380,238; Port Colborne District Association for Community Living Inc., 275,916; Port Elgin Rotary Non-Profit Accommodations, 339,101; Port Hope Non-Profit Housing Corp., 817,065; Porto Village Non-Profit Housing Inc., 443,889; Priory Square Co-op. Homes, 944,816; Prism Co-op. Homes Inc., 295,875; Prisma Non-Profit Residences Corp., 1,818,662; Project 441 Non-Profit Home, 438,828; Project Esperance/Project Hope Non-Profit Housing, 1,703,633; Prophetic Non-Profit Homes, 1,899,577;

Quaker Hill Co-op. Homes Inc., 465,287; Quinte's Isle Non-Profit Housing Corp., 362,167;

Raiffeisen Co-op. Homes Inc., 776,608; Rakoczi Villa Non-Profit Housing Corp., 1,865,675; Redlake Municipal Non-Profit, 583,244; Reena, 1,186,628; Regatta Place Co-op. Homes Inc., 536,271; Regeneration House Inc., 211,772; Region of York Housing Corp., 7,497,286; Religious Hospitallers of Saint Josephs Housing Corp., 514,158; Residence des Aines Canadiens Français, 624,523; Residence Lajoie de St Albert Inc., 228,773; Residence Richelieu Windsor Inc., 357,330; Residences Mutuelles (Legion), 146,412; Richmond Hill Co-op. Homes Inc., 1,184,907; Richmond Hill Ecumenical Homes Corp., 3,744,828; Richview Baptist Foundation, 1,312,057; Ridelle Co-op. Homes Inc., 222,985; Ridgetown Community Estates (Non-Profit) Inc., 267,170; Ridley Terrace Non-Profit Homes, 587,781; River Park Non-Profit Housing Corp., 1,137,727; Riverdale Housing Action Group, 701,026; Riverdale United Non-Profit Homes, 339,243; Riverway Non-Profit Housing Corp., 433,105; Robert Cooke Co-op. Homes, 1,898,401; Robin Gardner Voce Non-Profit Homes Management office, 1,646,278; Robinson Street Non-Profit Inc., 277,012; Rockcliffe Seniors Complex, 245,330; Rockland Housing Corp., 293,063; Rockview Seniors Co-op. Homes Inc., 376,086; Rosetown Non-Profit Housing Corp., 579,845; Rotary (Don Valley) Cheshire Homes Inc., 516,327; Rougemount Co-op. Homes Inc., 1,273,209; Roxborough, Township of, Non-Profit Housing Corp., 156,828; Royal Canadian Legion Veteran Homes Corp., 202,302; Royal Canadian Legion Villa Kingston, 366,056; Royal City Housing Co-op. Inc., 366,771; Royal Oaks Housing Co-op., 637,887; Russell Meadows Accomodations Inc., 261,860; Ryegate (Tecumseh) Co-op. Homes, 447,740;

St. Andrew's Niagara Housing Development Corp., 241,395; St. Andrew-Thomas Senior Citizens Residence, 407,243; St. Angela Non-Profit Housing Corp., 459,831; St. Basil (Brantford) Community Homes Inc., 450,435; St. Catherine Senior Citizens Residence, 433,489; St. Charles Co-op. Homes Inc., 580,362; St. Clair O'Connor Community Inc., 344,909; St. Demetruis Development Corp., 201,926; St. Hilda's Tower Management office,

724,635; St. Isidore Non-Profit Housing Corp., 208,738; St. James Court Non-Profit Apt Corp., 210,771; St. John's Anglican Non-Profit Housing Corp., 396,954; St. John's Polish National Catholic Cathedral Residential, 1,324,939; St. John's Retirement Homes, 803, 172; St. John's Senior Citizen's Home, 341,380; St. Joseph's Non-Profit Housing, 1,197,475; St. Jude Community Homes, 610,535; St. Leonard Society of Brant Buffalo St. Residence, 142,752; St. Luke's Dixie Senior Residence Corp., 159,338; St. Margaret Community Homes, 234,080; St. Margaret's Towers Inc., 1,170,819; St. Mark's Non-Profit Housing Corp., 1,104,550; St. Martins Co-op. Homes Inc., 620,495; St. Mary's Senior Residence Brampton, 1,478,667; St. Mary's Seniors Residence Barrie Inc., 574,738; St. Matthew's (Richmond Hill) Homes, 323,515; St. Matthews Bracondale House, 371,957; St. Michael's Halfway Homes, 273,592; St. Monica House, 206,392; St. Paul's Court, 233,901; St. Paul's Place #35, 296,033; St. Peter & Paul Ukrainian Community Homes, 418,736; St. Peter's Seniors Residence Woodbridge Inc., 484,264; St. Vladimir's Russian Residence in Ottawa Inc., 678,711; Salvation Army, 595,531; Salvation Army Community Living, 140,844; Sampaguita Fillipino Village of Mississauga, 214,057; Sandhills Co-op. Homes Inc., 780,075; Saorsie Co-op. Homes Inc., 1,134,694; Sarah Mcdonald's Place, 692,653; Sarnia-Lambton Berean Community Housing, 717,466; Sault Moose Lodge Housing Corp., 399,337; Scarborough Heights Co-op., 1,482,362; Scarborough Housing Help, 150,000; Schomberg Lions Club Non-Profit, 255,817; Secord Avenue Co-op. Homes Inc., 695,608; Sedna Womens Shelter & Support Services Inc., 137,442; Ser-Rise Community Housing Inc., 212,026; Serson Clarke Non-Profit Housing Corp., 453,441; Settlers Non-Profit Housing Inc. (Parkland Court), 406,044; Seven Maples Co-op. Homes Inc., 122,325; Shalimar International Housing, 776,903; Shamrock Co-op. Homes, 1,397,701; Shamrock Non-Profit Homes Inc., 555,281; Shefford Heritage Housing Co-op. Inc., 533,970; Shehrazad Non-Profit Homes Inc., 1,330,874; Shepherd's Green Co-op. Homes Inc., 191,666; Sheppards Ridge Co-op. Housing Inc., 165,000; Sherwood forest (Trinity) Housing Corp., 479,743; Shriner's Creek Co-op. Homes Inc., 443,542; Silo Co-op. Homes, 364,724; Simcoe, Town of, Non-Profit Housing Corp., 399,240; Sionito Community Dev Corp., 160,906; Sionito Community Homes Corp., 141,534; Sioux Lookout Non-Profit Housing Corp., 1,463,740; Skyline Co-op. Homes Inc., 614,735; Slavonia-Croatian Non-Profit Homes Inc., 863,253; Slovak Village Non-Profit Housing Inc., 2,093,509; Slovenian Society of St Joseph, 253,215; Societe des Bon Amis-Valleevallee Inc., 166,967; Societe Nolin de Sudbury Inc., 381,821; Society of St. Vincent De Paul, 134,472; Solidarity Lodge Senior's Apartment (Sudbury) Inc., 312,577; Sons of Italy (Hamilton), 502,467; South and Metcalfe Non-Profit Housing Corp., 346,931; South Crosby Non-Profit Housing Corp., 341,107; South East Grey Non-Profit Housing Corp., 123,811; South Hastings Non-Profit Housing Corp., 885,821; South Niagara Gateway Family Homes, 999,608; Southern Lights Co-op. Homes, 374,776; Spirit of 1919 Housing Co-op., 872,934; Springhill Co-op. Homes Inc., 264,423; Spruce Lodge Municipal Non-Profit Housing Corp., 525,953; Staanworth Non-Profit Housing Corp., 481,824; Stamford Kiwanis Non-Profit Homes Inc., 676,546; Start 103 Non-Profit Homes Corp., 175,453; Stephenson Senior Link Homes, 3,349,382; Stoa Co-op. Homes Inc., 659,795; Stoneworth Co-op. Homes Inc., 650,523; Stoney Creek Non-Profit Housing Corp., 2,053,239; Strathroy Housing for the Handicapped, 130,937; Street Haven at the Crossroads, 385,721; Sturgeon Falls Municipal Non-Profit Housing Corp., 1,026,720; Sudbury Finnish Rest Homes, 459,609; Sudbury YWCA, 181,621; Sunrise Place Non-Profit Housing Co-op., 545,969; Sunrise Seniors Place (Oshawa-Durham) Inc., 832,745; Sunshine Homes Non-Profit Inc., 927,567; Suomi Koti of Thunder Bay Inc., 557,761; Superiorview Housing Co-op., 146,386; Supportive Housing Coalation of Metro Toronto, 11,079,320; Supreme Habitats for Seniors and Families in Nipissing, 454,053; Sutherland Place Co-op. Homes Inc., 734,494; Swansea Town Hall Residences, 827,607;

Tabby Town Urban Housing Co-op.Corp., 919,683; Tahanan Non-Profit Homes Corp., 742,812; Taiga Non-Profit Housing Corp., 1,041,290; Tamil Coop Homes Inc., 936,684; Tanglewood Orchard Co-op. Homes Inc., 646,512; Tannenhof Co-op. Homes, 568,152; Tannery Gate Tower Co-op. Homes Inc., 774,000; Tansley Park Community Homes Inc., 179,990; Taras Shevchenko Non-Profit Housing Corp., 606,851; Tatry Non-Profit Housing Corp. Inc., 1,680,524; Tay Valley Non-Profit Housing Corp., 217,488; Taylor Creek Housing Co-op., 650,896; Tayside Community Support Option, 185,207; Temagami Non-Profit Housing Corp., 351,150; Terra Bella Non-Profit Housing Corp., 3,433,757; Terrace Housing Co-op. Inc., 1,207,400; Thedford Non-Profit Housing Inc., 446,083; Thessalon Non-Profit Housing Corp., 128,804; Thorncliffe Chapel Housing Corp., 149,818; Thorne View Co-op. Homes Inc., 405,743; Thornhill Green Co-op. Homes Inc., 376,694; Thornhill St. Lukes Seniors Home Inc. Corp., 614,625; Thorold Municipal Non-Profit Housing Corp., 689,070; Thunder Bay Deaf Housing, 121,208; Thunder Bay Metro Lions Housing Corp., 479,768; Thunder Bay Seaway, 214,160; Thunder Bay,City of, Non-Profit, 5,294,415; Tillsonburg, Town of, Non-Profit Housing Corp., 598,692; Timmins Finnish Seniors' Home Inc.,

233,082; Timmins, City of, Non-Profit Housing, 981,180; Tinimint Housing Non-Profit Inc., 1,398,958; Tisdale Whitney Housing Co-op. 1nc., 409,549; Tobias House, 3,557,577; Tolpuddle Housing Co-op., 1,431,806; Tomken Grove Non-Profit Homes, 866,792; Toronto Cervantes Lions Club Non-Profit Housing Corp., 2,007,412; Toronto Lithuanian Senior Citizens Inc., 149,719; Toronto Refugee Community Non-Profit Homes and Services, 174,336; Toronto, City of, Non-Profit Housing Corp., 35,803,582; Tranquility Hill Homes Inc., 150,117; Trent-Moira Co-op. Estates Inc., 243,002; Trenton Memorial Lodge, 769,821; Trenton Non-Profit Housing Corp., 1,786,588; Trenton Ontario Branch 110 Legion Non-Profit Housing Inc., 385,526; Trillium Village-Phase 2 Retirement Association, 185,224; Trinity Housing of Coburg Corp., 250,209; Triple Link Housing, 308,689; Troy Village Housing Co-op. Inc., 368,452;

U N H Inc., 643,147; Ujamaa Housing Co-op., 841,498; Ukrainian Non-Profit Homes Corp. of Niagara, 431,673; Ukrainian Senior Citizens Complex of Sudbury Inc., 313,132; Unicorn Non-Profit Homes Inc., 605,501; Union Housing Opportunities (Peel-Halton Inc)-the Oaklands, 1,769,951; United Achievers Non-Profit Housing Corp., 1,922,476; United Church Developments (York Presbyterian), 840,304; Unity Village Local 183 Non-Profit Homes, 1,078,239; Upbuilding Non-Profit Homes (Guelph) Inc., 793,834; Upper Canada Lodge B'Nai Brithsenior Citizen Foundation, 225,055; Upwood Park/Salvador Del Mundo Co-op. Inc., 3,570,226; Urca Housing Corp., 156,632;

Van Kleek Senior Citizens Manor Hill, 296,773; Van Norman Community Homes Inc., 553,135; Vanastra Lions Club Apartments Inc., 217,022; Velleman Non-Profit Housing Corp., 244,828; Verendrye Non-Profit Supplementary Housing Corp. Inc., 450,558; Vesta Co-op. Housing Inc., 353,528; Victor Davis Memorial Court Non-Profit Homes Inc., 757,688; Victoria Park Community Homes Inc., 6,878,894; Victoria Shuter Non-Profit Housing Corp., 1,868,651; Vila Gaspar Corte Real Inc., 2,335,157; Villa Ciociara Senior Citizens Apartment Corp., 228,961; Villa Concordia Div of Senioren Haus Concordia Inc., 328,459; Villa D'Accuell Ste-Therese Inc., 198,703; Villa Kiev II, 409,696; Villa Luso Non-Profit Housing Corp., 438,037; Villa Otthon, 2,778,559; Village Glen Co-op. Homes, 665,893; Village Lifestyle Non-Profit Homes Inc., 511,905; Vincent Paul Family Homes, 1,953,282; Vineyard Co-op. Homes Inc., 463,898; Vineyard Village Non-Profit Homes of Stratford, 387,923;

Walden Municipal Non-Profit Housing Corp., 272,869; Wallaceburg Housing Commission, 933,333; Walton Place (Scarborough) Inc., 1,281,743; Water Street Non-Profit Homes Inc., 1,024,797; Waterloo Region Non-Profit Housing, 1,260,796; Waterloo Regional Homes for Mental Health Inc., 219,254; Watermark Co-op. Homes Inc., 382,257; Watford Optimist Non-Profit Housing Corp., 264,783; Wawel Villa Inc. Senior Citizens Centre, 849,491; We Care Non-Profit Homes (Barrie) I, 332,800; Welland District Association for Community Living, 276,729; Weller Arms Non-Profit Homes, 230,558; Wesley Community Homes Dr, 1,470,510; West Carleton Non-Profit Housing Corp., 219,435; West Nipissing Non-Profit Housing Corp., 1,532,879; West Rouge Co-op. Homes, 700,156; Westglenn Co-op. Homes of Brantford, 431,287; Westminster Court Senior Citizens, 307,143; Westwood Place Co-op. Homes Inc., 696,453; Whitby Christian Non-Profit Housing Corp., 933,852; White River, Township of, Municipal Housing Corp., 275,727; Whiteoak Heritage Housing Co-op., 428,135; Whitewater Seniors Residence (Legion 553) Inc., 242,239; Widworthy Charitable Foundation, 150,230; Wigwamen Inc., 535,133; Wilcox Creek Co-op. Homes Inc., 957,859; William Mercer Wilson Non-Profit Centre Inc., 768,002; William Peak Co-op. Homes Inc., 1,239,483; Williamsburg, Township of, Non-Profit Housing Corp., 212,705; Willmar Eight Housing Co-op. Inc., 734,336; Willow Glen Co-op. Inc., 663,742; Willow Park Co-op. Homes Inc., 992,945; Willowside Housing Co-op. Inc., 980,883; Wilmar Heights United Church Non-Profit Homes Inc., 741,780; Windsor Hill Non-Profit Housing Corp., 1,792,864; Windsor Homes Coalition Inc., 355,276; Windsor YMCA Residence, 1,274,308; Windsor, City of, Non-Profit Housing Corp., 4,971,243; Windy Woods Co-op. Homes of London Inc., 1,092,513; Wisma Mega Indah Inc., 1,064,982; Woburn Village Co-op. Inc., 1,639,007; Women in Crisis (Algoma Inc.), 129,335; Women in Crisis Sioux Hudson, 161,826; Women's Centre Grey & Bruce Inc., 152,505; Women's Community Co-op., 568,823; Wonderland Non-Profit Housing Corp., 313,481; Wood Tree Co-op. Inc., 239,791; Woodgreen Community Housing Inc., 5,512,145; Woodmar Non-Profit Corp., 225,749; Woodrose Co-op. Homes, 668,221; Woodstock Non-Profit Housing Corp., 520,182; Wotch Permanent Housing, 590,926; Wyndham Hill Co-op. Homes Inc., 511,739;

Xeorixs Homes, 753,273;

Y M C A Hamilton/Burlington, 193,413; Y S M Genesis Place Homes Inc., 356,454; Y W C A of Peterborough Victoria & Haliburton, 458,099; Yarl Co-op. Homes Inc., 920,225; Young Women's Christian Association Bongard House, 1,724,877; Youth Habilitation Quinte Inc., 449,774; Youth Services Bureau of Ottawa Carleton, 473,075; Yule Manor Co-op. Homes Inc., 1,133,831;

Zahev Charitable Foundation, 200,901;

127 Isabella Non-Profit Residence Inc., 290,492; 15 Thorncliffe Park Co-op., 948,587; 1630 Lawrence Ave West Residences Inc., 1,328,971; 2 Mascot Place Co-op. Homes Inc., 711,484; 442534 Ontario Inc., 172,487;55 Howard Park Ave Co-op. Homes Inc., 728,355;91 Spencer Ave Co-op. Homes Inc., 750,342; Accounts under \$120,000—13,079,547.

Other: Ontario Housing Corporation (\$257,690,500):

Subsidies in the form of contributions to Ontario Housing Corporation to finance its operations, 257,690,500.

Transfer Payment Program B - Local Government (\$948,266,802): Borough of East York, 2,174,393;

Cities (\$325,669,596):

Barrie, 3,014,053; Belleville, 3,133,509; Brampton, 5,833,476; Brantford, 5,521,389; Brockville, 3,096,969; Burlington, 3,902,341; Cambridge, 2,337,041; Chatham, 2,804,791; Clarence - Rockland, 607,169; Cornwall, 6,036,536; Elliot Lake, 4,061,948; Etobicoke, 10,054,644; Gloucester, 3,045,057; Guelph, 5,129,668; Hamilton, 9,713,516; Kanata, 1,020,297; Kingston, 6,652,762; Kitchener, 4,181,348; London, 20,957,551; Mississauga, 14,798,906; Nanticoke, 886,733; Nepean, 4,679,798; Niagara Falls, 3,175,560; North Bay, 9,989,185; North York, 13,114,696; Orillia, 3,075,466; Oshawa, 5,619,752; Ottawa, 12,781,181; Owen Sound, 1,112,902; Pembroke, 1,183,481; Peterborough, 5,094,192; Port Colborne, 973,563; Sarnia, 3,515,063; Sault Ste Marie, 13,859,614; Scarborough, 13,680,078; St. Catharines, 5,226,782; St. Thomas, 3,867,978; Stoney Creek, 707,370; Stratford, 2,031,125; Sudbury, 7,693,040; Thorold, 366,282; Thunder Bay, 20,500,110; Timmins, 7,569,877; Toronto, 42,023,863; Trenton, 1,212,140; Vaughan, 2,318,464; Waterloo, 1,737,940; Welland, 1,632,848; Windsor, 14,579,300; Woodstock, 1,278,129; York, 4,280,113;

Counties (\$78,235,576):

Brant, 1,225,893; Bruce, 2,793,745; Dufferin, 551,177; Elgin, 4,253,987; Essex, 3,386,182; Frontenac, 2,184,692; Grey, 4,414,439; Haliburton Newcastle, 1,948,682; Hastings, 3,798,096; Huron, 3,002,532; Kent, 2,414,417; Lambton, 1,695,485; Lanark, 3,707,284; Leeds and Grenville, 5,661,080; Lennox and Addington, 2,908,953; Middlesex, 2,578,171; Northumberland, 1,127,948; Oxford, 2,815,944; Perth, 2,416,719; Peterborough, 3,284,007; Prescott and Russell, 3,244,421; Prince Edward, 2,105,234; Renfrew, 3,096,588; Simcoe, 2,154,912; Stormont Dundas and Glengarry, 5,637,407; Victoria, 2,655,052; Wellington, 3,172,529;

District Municipality of Muskoka, 5,356,520;

Municipality of Metropolitan Toronto, 87,748,925; The Nation Municipality, 908,957;

Regional Municipalities (\$157,305,276):

Durham, 11,156,381; Haldimand- Norfolk, 7,392,940; Halton, 8,238,839; Hamilton- Wentworth, 15,924,621; Niagara, 19,718,575; Ottawa-Carleton, 30,677,912; Peel, 18,714,115; Sudbury, 22,542,990; Waterloo, 11,236,318; York, 11,702,585;

Towns (\$112,847,139):

Ajax, 548,543; Alexandria, 280,324; Almonte, 468,318; Amherstburg, 442,100; Ancaster, 580,909; Arnprior, 1,014,752; Aurora, 873,332; Aylmer, 496,948; Belle River, 359,555; Blenheim, 416,813; Blind River, 1,272,448; Bracebridge, 541,352; Bradford West Gwillimbury, 536,306; Brighton, 366,743; Bruce Mines, 198,411; Cache Bay, 145,545; Caledon, 1,168,590; Campbellford, 325,479; Capreol, 448,918; Carleton Place,

455,784; Chesley, 284,194; Clarington, 2,014,315; Clinton, 482,716; Cobalt, 441,583; Cobourg, 887.676: Cochrane, 1,237,023; Collingwood, 782,306; Deep River, 186,587; Deseronto, 646,081; Dresden, 362,963; Dryden, 1,064,400; Dundas, 694,543; Dunnville, 751,383; Durham, 687,341; East Gwillimbury, 447,540; Englehart, 361,345; Espanola, 654,976; Essex, 469,889; Exeter, 354,986; Fergus, 304,316; Flamborough, 841,706; Forest, 336,398; Fort Erie, 1,278,767; Fort Frances, 2,200,073; Gananoque, 580,061; Georgina, 1,200,271; Geraldton, 973,645; Goderich, 712,841; Gore Bay, 184,086; Gravenhurst, 551,442; Grimsby, 497,503; Haileybury, 1,613,733; Haldimand, 700,749; Halton Hills, 1,450,350; Hanover, 476,867; Harriston, 236,825; Harrow, 135,148; Hawkesbury, 870,556; Hearst, 1,871,460; Huntsville, 740,767; Ingersoll, 497,471; Innisfil, 1,144,486; Iroquois Falls, 1,091,986; Jaffray Melick, 503,620; Kapuskasing, 2,119,592; Kearney, 247,654; Keewatin, 503,338; Kemptville, 258,685; Kenora, 1,854,459; Kincardine, 645,997; Kingsville, 374,795; Kirkland Lake, 4,403,595; Lasalle, 630,349; Latchford, 132,963; Learnington, 530,190; Lincoln, 690,812; Lindsay, 818,430; Listowel, 326,661; Little Current, 406,180; Longlac, 480,426; Marathon, 514,793; Markham, 4,761,343; Massey, 257,564; Mattawa, 544,081; Meaford, 593,715; Midland, 757,445; Milton, 1,302,168; Mitchell, 319,299; Mount Forest, 400,930; Napanee, 442,424; New Liskeard, 1,639,103; New Tecumseth, 1,619,460; Newmarket, 926,978; Niagara-On-The-Lake, 479,944; Nickel Centre, 1,331,934; Oakville, 2,994,328; Onaping Falls, 584,731; Orangeville, 988,756; Palmerston, 289,915; Paris, 564,979; Parkhill, 270,565; Parry Sound, 1,519,488; Pelham, 408,391; Penetanguishene, 570,980; Perth, 309,873; Petrolia, 721,470; Pickering, 4,755,904; Picton, 711,261; Port Elgin, 870,904; Port Hope, 634,562; Powassan, 204,350; Prescott, 537,717; Rainy River, 347,340; Rayside-Balfour, 1,695,161; Renfrew, 948,486; Richmond Hill, 2,106,003; Ridgetown, 372,716; Seaforth, 318,832; Shelburne, 240,091; Simcoe, 658,866; Smiths Falls, 872,094; Smooth Rock Falls, 228,234; Southampton, 607,625; St. Mary's, 365,550; Strathroy, 637,413; Sturgeon Falls, 1,564,633; Tecumseh, 416,855; Thessalon, 398,722; Thornbury, 167,773; Tilbury, 268,420; Tillsonburg, 384,718; Valley East, 2,049,391; Vankleek Hill, 243,495; Walden, 1,379,239; Walkerton, 457,827; Wallaceburg, 1,198,218; Wasaga Beach, 861,676; Whitby, 1,068,039; Whitchurch/Stouffville, 378,884; Wiarton, 351,875; Wingham, 257,338;

Townships (\$152,248,221):

Adelaide, 152,529; Adjala-Tosorontio, 674,998; Admaston, 357,406; Albemarle, 233,897; Aldborough, 388,650; Alfred and Plantagenet, 1,045,427; Alice and Fraser, 338,108; Amabel, 474,385; Amaranth, 471,877; Ameliasburg, 317,283; Anderdon, 222,659; Anson Et Al, 308,442; The Archipelago, 608,318; Armour, 284,965; Armstrong, 307,219; Arran, 430,922; Artemesia, 470,626; Arthur, 337,688; Ashfield, 376,123; Asphodel, 209,846; Assiginack, 363,821; Atikokan, 1,448,718; Augusta, 459,199;

Bagot, Blythfield and Brougham, 378,293; Bangor Et Al, 337,937; Bastard and South Burgess, 290,786; Bathurst Burgess Sherbrooke, 347,773; Bayham, 319,275; Beardmore, 165,130; Beckwith, 388,385; Bedford, 228,965; Belmont and Methuen, 223,553; Bentinck, 384,097; Bexley, 139,200; Biddulph, 227,151; Billings, 151,582; Black-River-Matheson, 1,635,017; Blandford-Blenheim, 570,024; Blanshard, 148,594; Bonfield, 379,681; Bosanquet, 523,208; Brant, 501,737; Brantford, 254,307; Brethour, 137,463; Brighton, 250,152; Brock, 850,317; Bromley, 263,630; Brooke, 444,995; Bruce, 393,029; Brudenell and Lyndoch, 241,180; Burford, 575,832; Burleigh and Anstruther, 143,572;

Caldwell, 401,719; Caledonia, 306,741; Camden, 232,986; Camden East, 605,670; Caradoc, 490,066; Carden, 134,919; Carling, 237,291; Carlow, 166,247; Carnarvon, 251,852; Carrick, 556,374; Casey, 195,345; Casimir, Jennings and Appleby, 363,025; Cavan, 217,202; Chamberlain, 172,031; Champlain, 163,430; Chandos, 134,641; Chapleau, 905,927; Chapman, 149,392; Chapple, 578,712; Chatham, 384,603; Chisholm, 342,881; Christie, 164,528; Clarence, 716,245; Clarendon and Miller, 158,511; Clearview, 1,879,576; Colborne, 184,508; Colchester North, 203,549; Colchester South, 391,125; Coleman, 146,403; Collingwood, 518,843; Conmee, 239,345; Cornwall, 765,816; Cosby, Mason and Martland, 320,887; Cramahe, 310,118; Culross, 377,305; Cumberland, 1,335,802;

Dack, 153,278; Dawn, 308,583; Dawson, 456,409; Day and Bright Additional, 151,296; Delaware, 160,992; Delhi, 572,799; Denbigh Et Al, 248,661; Derby, 175,483; Dorion, 166,618; Douro, 229,179; Dover, 389,621; Downie, 204,744; Drummond/North Elmsley, 421,764; Dubreuilville, 161,011; Dummer, 178,645; Dunwich,

MINISTRY OF MUNICIPAL AFFAIRS AND HOUSING — Continued

- 376,335; Dymond, 223,917; Dysart Et Al, 660,669;
- Ear Falls, 424,886; East, 511,584; East Ferris, 467,623; East Garafraxa, 173,432; East Hawkesbury, 422,775; East Luther Grand Valley, 302,396; East Wawanosh, 238,894; East Williams, 186,857; Eastnor, 264,859; Edwardsburgh, 365,354; Egremont, 449,895; Ekfrid, 401,224; Elderslie, 401,436; Eldon, 326,861; Elizabethtown, 668,140; Ellice, 326,580; Elma, 402,795; Elzevir and Grimsthorpe, 202,399; Emily, 389,651; Emo, 403,613; Enniskillen, 541,475; Ennismore, 191,502; Eramosa, 199,241; Erin, 361,174; Ernestown, 325,212; Essa, 818,002; Euphemia, 392,240; Euphrasia, 381,326; Evanturel, 161,594;
- Faraday, 180,575; Fauquier-Strickland, 541,321; Fenelon, 432,228; Field, 181,234; Foley, 219,156; Front of Escott, 127,657; Front of Leeds and Lansdowne, 247,847; Front of Yonge, 220,751; Fullarton, 207,315;
- Galway and Cavendish, 150,694; Georgian Bay, 170,513; Gillies, 187,210; Glackmeyer, 352,524; Glanbrook, 315,230; Glenelg, 457,135; Goderich, 293,270; Golden, 358,344; Gosfield South, 459,633; Goulbourn, 601,476; Grattan, 216,387; Greenock, 430,230; Grey, 540,260; Griffith and Matawatchan, 134,547;
- Hagar, 352,628; Hagarty and Richards, 302,267; Haldimand, 553,862; Hallowell, 373,557; Hamilton, 599,062; Harley, 254,412; Harvey, 325,940; Harwich, 660,824; Hay, 255,321; Herschel, 183,015; Hibbert, 221,197; Hilliard, 170,519; Hillier, 167,009; Himsworth North, 356,946; Himsworth South, 243,183; Hinchinbrooke, 237,255; Holland, 676,671; Hope, 299,327; Hornepayne, 587,699; Horton, 283,350; Howard, 336,024; Howick, 585,504; Howland, 323,011; Hudson, 148,478; Hullett, 368,139; Humphrey, 234,256; Hungerford, 696,296; Huntingdon, 283,995; Huron, 548,660;

Ignace, 608,329;

James, 145,662; Johnson, 270,409;

- Kaladar Et Al, 193,060; Kennebec, 266,779; Kenyon, 449,085; Keppel, 399,665; Kerns, 153,274; Kincardine, 415,622; King, 493,355; Kingston, 1,302,837; Kinloss, 430,984; Kitley, 347,911;
- La Vallee, 294,412; Laird, 221,952; Lake of Bays, 201,964; Lanark, 463,923; Lanark Highlands, 608,173; Lancaster, 382,057; Larder Lake, 284,225; Lavant Et Al, 551,791; Lindsay, 236,975; Lobo, 258,639; Lochiel, 727,720; Logan, 266,808; London, 374,797;
- Macdonald Et Al, 283,795; Machar, 214,565; Machin, 196,673; Madoc, 382,204; Maidstone, 513,310; Malahide, 976,712; Malden, 153,860; Manitouwadge, 599,354; Manvers, 460,066; Mariposa, 584,396; Marmora and Lake, 265,526; Maryborough, 156,803; Matilda, 330,756; Mattice-Val-Cote, 272,250; Mayo, 126,296; McCrosson and Tovell, 130,187; McDougall, 272,892; McGarry, 398,635; McGillivary, 302,558; McKellar, 231,077; McKillop, 282,686; McNab/Braeside, 515,785; Melancthon, 482,105; Mersea, 471,156; Metcalfe, 140,501; Michipicoten, 538,802; Minto, 371,445; Monmouth, 128,301; Mono, 275,561; Montague, 435,653; Monteagle, 255,062; Moonbeam, 446,565; Moore, 331,684; Morley, 270,885; Mornington, 290,362; Morris, 407,182; Mosa, 346,822; Mountain, 400,556; Mulmur, 476,306; Murray, 455,575; Muskoka Lakes, 468,506;
- Nakina, 495,529; Neebing, 364,217; Nichol, 171,179; Nipigon, 380,380; Nipissing, 336,078; Norfolk, 840,112; Normanby, 445,296; North Crosby, 174,963; North Dorchester, 559,959; North Dumfries, 174,315; North Dundas, 596,433; North Easthope, 170,382; North Fredericksburgh, 137,629; North Glengarry, 418,712; The North Shore, 425,345; North Stormont, 600,689; Norwich, 381,093;
- O'Connor, 271,946; Olden, 324,271; Oliver, 371,475; Opasatika, 172,993; Ops, 176,557; Orford, 282,274; Oro-Medonte, 1,166,060; Osgoode, 1,485,421; Osnabruck, 420,918; Oso, 250,552; Osprey, 472,800; Otonabee, 441,581; Oxford-On-Rideau, 308,254;
- Paipoonge, 378,902; Pakenham, 178,207; Palmerston Et Al, 123,165; Papineau-Cameron, 170,700; Peel, 332,775;

MINISTRY OF MUNICIPAL AFFAIRS AND HOUSING - Continued

Percy, 451,182; Perry, 337,958; Pickle Lake, 281,120; Pilkington, 174,878; Pittsburgh, 354,008; Plummer Additional, 392,789; Plympton, 535,974; Portland, 412,392; Proton, 599,965; Puslinch, 233,692;

Radcliffe, 176,090; Raglan, 164,331; Raleigh, 381,030; Ramara, 977,565; Ramsay, 361,839; Ratter and Dunnet, 396,979; Rawdon, 469,696; Rear of Leeds and Lansdowne, 445,567; Rear of Yonge and Escott, 152,709; Red Lake, 780,797; Red Rock, 201,994; Richmond, 303,141; Rideau, 579,266; Rideau Lakes, 228,853; Romney, 136,693; Ross, 218,181; Roxborough, 495,447; Russell, 1,129,996; Ryerson, 203,189;

Sandwich South, 216,161; Sarawak, 134,740; Saugeen, 254,678; Schreiber, 547,329; Scugog, 573,505; Sebastopol, 154,702; Severn, 1,042,136; Seymour, 519,627; Shedden, 307,581; Sheffield, 229,625; Sherborne Et Al, 309,875; Sherwood, Jones and Burns, 320,147; Shuniah, 402,266; Sidney, 544,651; Smith, 421,480; Sombra, 373,200; Somerville, 201,074; South Algona, 161,529; South Crosby, 201,683; South Dorchester, 180,410; South Dumfries, 198,370; South Dundas, 615,268; South Elmsley, 165,845; South Frontenac, 408,245; South Glengarry, 848,858; South Plantagenet, 423,020; South Stormont, 356,239; South-West Oxford, 970,534; Southwold, 305,435; The Spanish River, 627,449; Springer, 342,807; Springwater, 800,466; St. Edmunds, 232,105; St. Joseph, 271,535; St. Vincent, 282,661; Stafford and Pembroke, 300,742; Stanhope, 157,521; Stanley, 159,819; Stephen, 382,756; Storrington, 286,065; Strong, 256,266; Sullivan, 576,004; Sydenham, 451,422;

Tay, 1,184,131; Tehkummah, 176,947; Temagami, 224,324; Terrace Bay, 346,057; Thessalon, 267,154; Thurlow, 521,619; Tilbury East, 414,745; Tilbury North, 129,464; Tilbury West, 171,048; Tiny, 978,696; Tuckersmith, 362,671; Tudor and Cashel, 150,288; Turnberry, 282,258; Tyendinaga, 383,455;

Usborne, 247,315; Uxbridge, 696,042;

Val Rita-Harty Idington, 295,164; Verulam, 303,799;

Wainfleet, 472,198; Wallace, 199,867; Warwick, 347,965; Wellesley, 400,986; West Carleton, 1,143,954; West Garafraxa, 238,682; West Hawkesbury, 210,620; West Lincoln, 930,801; West Luther, 220,922; West Nissouri, 177,835; West Wawanosh, 283,171; West Williams, 194,245; Westmeath, 441,767; White River, 154,992; Wilberforce, 377,742; Wilmot, 308,130; Winchester, 376,922; Wolfe Island, 163,590; Wolford, 142,546; Woolwich, 516,812;

Yarmouth, 490,807;

Zone, 132,050; Zorra, 619,749;

Villages (\$10,790,348):

Arthur, 162,261; Bancroft, 329,049; Barry's Bay, 199,945; Bath, 134,227; Bobcaygeon, 120,502; Burk's Falls, 215,871; Cardinal, 193,098; Casselman, 151,368; Chalk River, 164,143; Chesterville, 174,374; Cobden, 156,912; Colborne, 206,905; Dundalk, 121,569; Eganville, 226,696; Elora, 140,882; Frankford, 269,068; Glencoe, 185,386; Hastings, 176,841; Havelock, 154,510; Iron Bridge, 212,344; Lakefield, 481,100; L'Orignal, 132,832; Lucan, 313,307; Lucknow, 181,293; Madoc, 159,165; Markdale, 172,718; Marmora, 169,722; Merrickville, 123,794; Merrickville Wolford, 142,621; Mildmay, 124,750; Milverton, 235,773; Norwood, 147,938; Paisley, 187,520; Petawawa, 850,905; Port Burwell, 128,916; Port Stanley, 296,722; Rockcliffe Park, 208,292; South River, 211,864; St. Clair Beach, 120,213; Stirling, 177,483; Sundridge, 147,978; Tiverton, 122,682; Tweed, 174,731; Ville De Vanier, 1,634,020; Watford, 163,019; Wheatley, 143,525; Wyoming, 141,514;

Other (\$4,222,975):

Dryden Locality Board of Education, 742,303; Eastern Ontario Disaster Relief Committee, 150,000; Economic Development, Trade, 1,015,144; Lake Superior Board of Education, 270,418; Lakehead Rural Planning Board, 123,664; Mcmurrich, School Association of, 183,775; Moosonee Development Area, 1,189,141; Sault Ste

MINISTRY OF MUNICIPAL AFFAIRS AND HOUSING — Concluded

Marie North Planning Board, 333,685; Sudbury East Planning Board, 214,845; Accounts under \$120,000—10,758,876.

Other Programs (\$1,763,997):

Waterfront Regeneration Trust, 1,763,997.

Loans: North Pickering Development Corporation (\$750,117):

Advances to North Pickering Corporation to Finance its operation, 750,117.

Note: Recoveries from Other Ministries and Activities (\$68,999,852):

Go Transit,1,558,546; Management Board Secretariat,40,397,321; Natural Resources, 4,445,689; Ontario Cleanwater Supply Agencey, 2,321,946; Ontario Housing Corp. 15,434,868; Ontario Stockyards, 148,710; Province of Ontario Saving Office, 129,586; Transportation, 4,562,884.

Statutory (\$227,126)

Minister's Salary (\$32,997)

Parliamentary Assistants' Salaries (\$22,310)

 Steve Gilchrist
 April 1, 1997 to March 31, 1998
 11,155

 Ernie Hardeman
 April 1, 1997 to March 31, 1998
 11,155

Payments under The Shoreline Property Assistance Act (\$171,819)

Summary of Expenditure


17	_	+~	a
v	U	ıc	u

Salaries and Wages	67,028,912
Employee Benefits	18,273,045
Travelling Expenses	2,532,831
Other Payments	2,208,449,042
Recoveries	(69,385,036)

Statutory

2,226,898,794

227,126



ONTARIO NATIVE AFFAIRS SECRETARIAT

Hon. Charles Harnick, Minister

DETAILS OF EXPENDITURE

Voted

Salaries and Wages (\$2,815,155)

Temporary Help Services (\$92,274):
Accounts under \$50,000—92,274.

Employee Benefits (\$692,117)

Payments for: Canada Pension Plan, 46,184; Employment Insurance, 65,527; Ontario Public Service Employees' Union Pension Plan/Public Service Pension Plan, 195,645; Unfunded Liability - Ontario Public Service Employees' Union Pension Plan/Public Service Pension Plan, 121,487; Accounts under \$50,000—154,072.

Other Benefits: Severance Pay, 63,795; Accounts under \$50,000—23,798.

Payments to Other Ministries, Activities and Agencies (\$21,609): Accounts under \$50,000—21,609.

Travelling Expenses (\$201,832)

J. Parker, 6,757; I. Mitchell, 20,260; J. Samson-Gauthier, 11,694; W.D. Taylor, 11,338; Accounts under \$10,000—151,783.

Other Payments (\$17,571,652)

Materials, Supplies, etc. (\$2,459,584):

GSI International Consulting Ltd., 99,975; Ministries: Attorney General, 1,333,354; Management Board Secretariat,487,175; McCarthy, Tetrault, Barristers and Solicitors; 45,894; Accounts under \$50,000—493,186.

Grants, Subsidies, etc. (\$3,804,134):

Support for Tripartite Self-Government, and Constitutional Negotiations between Governments and Native Groups (\$717,030):

Indian Commission of Ontario, 502,636; Accounts under \$120,000—214,394.

Chiefs of Ontario, 201,885.

Ontario Native Women's Association, 306,951.

Ontario Federation of Indian Friendship Centres, 368,266.

Support for Community Negotiations (\$2,210,002):

Rainy River First Nation, 207,670; United Anishnaabeg Council, 234,750; Accounts under \$120,000—1,767,582.

Capital (\$11,307,934):

Provincial Projects (\$11,307,934)

Ministries: Community and Social Services, 4,510,796; Transportation, 180,412; Northern Development and Mines, 6,112,125; Accounts under \$120,000—504,601.

ONTARIO NATIVE AFFAIRS SECRETARIAT— Concluded

Statutory (\$11,155)

Minister's Salary (\$ NIL)

Hon. C. Harnick	April 1, 1997 to March 31, 1998.		NIL
	Parliamentary Assistant's Salary (\$11,	,155)	
	April 21,1997 to March 31, 1998 April 1, 1997 to April 20, 1997		
	Summary of Expenditure		
Voted			
Salaries and Wages		2,815,155	
Employee Benefits		692,117	
Travelling Expenses		201,832	
Other Payments	· · · · · · · · · · · · · · · · · · ·	17,571,652	
			21,280,756
Statutory		· · · · · · · · · · · · · · · · · · ·	11,155
Total Expenditure, Ontario Native	Affairs Secretariat	<u> </u>	\$21,291,911

MINISTRY OF NATURAL RESOURCES

Hon. John C. Snobelen Hon. Chris Hodgson

DETAILS OF EXPENDITURE

Voted

Salaries and Wages (\$200,419,048)

Temporary Help Services (\$770,223):

Government of Alberta, 180,986; Government of Sasketchewan, 214,792; Overload Staffing Concepts, 268,559; Pinch-Hitters Personnel Inc., 68,439; Accounts under \$50,000—37,447.

Note: Recoveries from Special Purpose Accounts including Forest Renewal Trust; Forest Futures Trust; Fish and Wildlife Program; and Ontario Parks - *Provincial Parks Act*, (\$40,432,089).

Employee Benefits (\$51,886,080)

Payments for: Canada Pension Plan, 4,165,117; Dental Plan, 2,421,492; Employer Health Tax, 3,866,390; Employment Insurance, 6,207,252; Group Life Insurance, 315,775; Long Term Income Protection, 2,616,460; Ontario Public Service Employees' Union Pension Plan/Public Service Pension Plan, 11,472,723; Supplementary Health and Hospital Plan, 2,974,266; Unfunded Liability - Ontario Public Service Employees' Union Pension Plan/Public Service Pension Plan, 7,598,703.

Other Benefits: Attendance Gratuities, 332,885; Maternity/Parental/Adoption Leave Allowances, 858,779; Severance Pay, 6,026,988; 2% Payment in Lieu of Benefits, 101,521; Accounts under \$50,000—92,079.

Workplace Safety and Insurance Board, 2,835,650;

Note: Recoveries from Special Purpose Accounts including Forest Renewal Trust; Forest Futures Trust; Fish and Wildlife Program; and Ontario Parks - *Provincial Parks Act*, (\$9,046,690).

Travelling Expenses (\$12,774,807)

Hon. John C.Snobelen, 4,643; Hon. Chris Hodgson, 2,634; Ted Chudleigh, 5,405; Frank Klees, 178; R.J. Vrancart, 14,295; V.L. Allen, 13,175; R.E. Armstrong, 21,075; E.R. Armstrong, 20,835; K.B. Armstrong, 10,697; N.R. Ayers, 17,041; J.M. Baker, 21,820; J. Baker, 18,915; D. Balsillie, 16,721; R.W. Beecher, 22,053; R.E. Bekkers, 15,851; M.E. Belcher, 15,481; J.E. Bell, 18,084; T.N. Benoit, 12,181; M.D. Binkley, 10,074; A. Bisschop, 16,204; A.R. Bisset, 18,049; T.J. Bjerkelund, 22,554; J.P. Boileau, 14,405; E. Bons, 12,892; T.B. Bovingdon, 10,363; R.C. Bowen, 10,509; C.L. Bowling, 15,002; J.R. Brisbane, 39,703; A.M. Burgoyne, 11,789; C.B. Campbell, 14,166; R.S. Carbino, 12,102; J.R. Cary, 15,083; K.D. Casselman, 20,230; J.M. Casselman, 11,304; P.C. Chamberlain, 11,044; J.R. Chevalier, 15,080; A.W. Chow, 13,758; L.H. Christl, 11,081; J.J. Churcher, 20,108; A. Citro, 14,634; C.D. Clark, 65,568; D.E. Colvin, 14,733; D.J. Cook, 11,503; D. Cooligan, 13,272; I.M. Crawford, 12,083; W.J. Crins, 13,693; R.L. Crowell, 15,359; K.I. Cullis, 20,317; C.A. Curlew, 17,625; A.W. Currie, 10,989; B.A. Cyr, 15,860; R.J. Davidson, 12,105; J.C. Davies, 21,169; D.L. Davis, 12,880; R.W. Davison, 10,110; L.D. Delean, 11,109; A.J. Denys, 11,765; R.L. Desjardine, 20,127; R.F. Deutsch, 14,792; D.R. Deyoe, 28,106; M.J. Dick, 14,441; C.P. Dodge, 13,961; D.W. Doran, 11,047; S.F. Duckett, 27,949; G.A. Duckworth, 10,510; J.M. Duncan, 19,187; F.M. Dunn, 27,453; R.B. Dunning, 13,196; M.J. Eckersley, 10,284; S.K. Emms, 10,070; A.R. Farrer, 16,239; B. Feilders, 10,622; B.A. Ferguson, 17,123; D.T. Ferguson, 17,152; W. Fiset, 11,646; D.A. Flieler, 12,598; A.G. Foley, 10,154; R.A. Fox, 11,145; M.A. Gadawski, 12,820; P.R. Gagnon, 10,609; R.L. Galloway, 10,916; J.L. Gaudry, 17,150; H.M. Gauthier, 11,855; E.P. Germain, 14,480; J.H. Gillham, 18,620; P.B. Glassford, 11,763; B.R. Goodmurphy, 12,484; C.M. Graham, 14,702; R.E. Graham, 11,529; J.J. Gratton, 22,654; L.A. Gravelines, 40,326; C.J. Greenwood, 19,832; R.B. Greenwood, 16,878; W. Haider, 12,784; F.S. Hall, 22,081; S.S Hambly, 14,511; C.D. Hansson, 14,093; D.G. Harnish, 12,393; S.J. Harvey, 11,680; M.J. Healey, 11,172; C.J. Heydon, 14,732; B.S. Hodsdon, 10,372; G.H. Holder, 14,674; M.A. Horbatuk, 10,382; N.J. Houle,

MINISTRY OF NATURAL RESOURCES - Continued

10.377; J.D. Humeniuk, 10,173; R.D. Hunter, 10,852; D.H. Hyde, 22,906; A.A. Ireland-Smith, 13,528; E.P. Iwachewski, 17.541; V.L. Jewell, 16.305; C.M. Johnson, 18,294; N.E. Johnson, 12,062; J.W. Johnson, 10,786; J.R. Johnston, 17,648; D.G. Joyce, 10,721; M.C. Julian, 11,176; J.S. Kapron, 19,251; R.D. Kellar, 13,765; T.A. Kellar, 10,100; F.R. Kennedy, 33,855; J.R. Kerr, 15,450; M.J. Kilby, 16,418; M.A. Kindree, 16,382; D.E. Kloss, 10,456; J.M. Kolodziej, 12,114; P.S. Kor, 10.385; M.J. Krmpotic, 10.559; R.J. Lalonde, 19,649; E.F. Lambrechts, 12,997; C.F. Lauer, 17,235; J.B. Leather, 22,474; A.R. Lee, 36,213; B. Leeuwestein, 10,120; D. Legg, 26,193; S. Levesque, 15,974; H.A. Liljalehto, 12,752; M.J. Low, 11,569; R.M. MacDonald, 14,742; D. MacDonald, 13,228; D.J. MacGillivray, 13,751; R.B. MacGregor, 14,429; J.S. MacKenzie, 10,722; J.A. MacLean, 23,952; T.E. Malone, 20,781; D.P. Marinigh, 19,720; C.L. Mason, 12,392; F.O. Matejka, 11,344; A.G. Mathews, 16,171; R.N. Maxwell, 14,422; W.J. May, 12,362; R.G. McColm, 22,629; T.M. McDonough, 16,820; J.G. McFadden, 28,742; D.A. McGorman, 16,865; S.P. McGovern, 15,344; D.A. McLeish, 10,586; J.G. McNicol, 31,029; B.P. Messerschmidt, 10,226; I.D. Mettam, 26,641; T.R. Meyer, 19,815; B.F. Millar, 10,030; P.G. Mongraw, 39,578; M.J. Morencie, 11,420; G.P. Munro, 32,223; M.J. Myers, 14,156; P. Nitschke, 10,974; L.L Nydam, 22,298; M.G. O'Brien, 17,542; R.B. Parry, 21,023; S.E. Parton, 12,509; A.H. Perera, 11,629; R.J. Pichette, 12,715; A.G. Pineault, 10,645; T.W. Popowich, 10,625; B.A. Prince, 22,920; G.G. Pyzer, 19,447; A.T. Quinn, 15,877; G.D. Racey, 21,210; N.G. Raine, 11,475; E.M. Raitanen, 23,647; B.B Ranta, 15,338; R.S. Rempel, 12,823; B.A. Richard, 14,032; T.M. Richardson, 31,616; B.J. Ritchie, 13,263; M.S. Robertson, 10,108; B.A. Robson, 11,233; E. Rogacki, 17,459; G.A. Ross, 13,054; A.E. Ross, 13,026; R.B. Rutherford, 14,398; B. Sailian, 10,918; B.A. Sandilands, 14,393; J.E. Sargent, 21,036; W.L. Sawyer, 10,589; T.A. Scarr, 16,537; R.P. Seguin, 14,115; R.W. Sherwin, 22,310; R.G. Sidders, 10,031; J.R. Sills, 14,777; D.E. Simpson, 18,353; L. Skinkle, 13,591; J.C. Slot, 21,923; J.A. Smith, 17,945; H.L. Smith, 10,340; M.G. Speers, 12,099; J.D. Steele, 12,699; A.J. Stewart, 23,349; G.E. Stewart, 21,484; K.D. Stirrett, 16,959; R.W. Strey, 11,796; R.P. Taylor, 14,951; J.T. Taylor, 10,775; S.L. Tenaglia, 10,169; S.M. Thatcher, 17,588; R.T. Thomson, 19,502; W.R. Thornton, 43,992; C.G. Todd, 10,724; J.P. Townsend, 12,223; C.V. Turnpenney, 12,936; G.J. Vance, 22,833; R.J. Verheggen, 16,873; R.J. Verreault, 14,741; R.O. Waito, 12,094; L.A. Walton, 18,864; N.J. Ward, 14,634; P.D. Waring, 10,291; I.G. Watson, 23,852; R. Watt, 16,254; D.G. Watton, 18,048; B.J. Watts, 12,418; J.D. Weeks, 18,404; H. Wesolowski, 12,018; M. West, 20,029; R.E. Wheeler, 22,709; K.L. Widdifield, 11,297; B. Wilkie, 14,471; H.A. Willemsen, 19,698; M.L. Willick, 35,203; G.K. Winterton, 14,642; E.M. Wires, 30,401; T.G. Woods, 13,268; J.K. Young, 18,242; W. Zagrobelny, 12,895; Accounts under \$10,000—8,826,586.

Note: Recoveries from Special Purpose Accounts including Forest Renewal Trust; Forest Futures Trust; Fish and Wildlife Program; and Ontario Parks - Provincial Parks Act, (\$1,895,634).

Other Payments (\$255,890,292)

Materials, Supplies, etc. (\$232,305,023):

A J Construction Poulin-Joly Trucking Ltd., 57,607; AGA-MA-KI-MI-SA-BAI Seedling Nursery Ltd., 64,680; AT and T Canada, 230,036; Abitibi-Consolidated, 55,692; Abitibi Helicopters Ltd., 329,966; Ace Auto Leasing Ltd., 434,502; Acklands-Grainger Inc., 55,104; Acro Aerospace, 210,443; Action Mechanical, 71,236; Action Trailer Sales and Leasing Inc., 101,016; Addie Leasing Ltd., 90,784; Aero Arctic, 52,198; Agawa Forest Products Ltd., 363,410; Aidie Creek Gardens Inc., 82,561; Air Creebec (1994) Inc., 284,102; Air Muskoka, 70,414; Airmed Canada, 76,323; Alex Wilson Coldstream Ltd., 103,168; Alexander Canada, 147,420; Algoma Business Computers, 83,823; Algonquin Forestry Authority, 790,098; Algonquins of Golden Lake First Nation, 55,000; Alpine Helicopters Ltd., 662,084; Amex Bank of Canada, 111,282; Amsbury Marketing and Management Systems, 91,114; Anders Contracting, 390,395; Animal Diseases Research Institute, 200,000; Anthony Usher Planning Consultant, 50,000; Aog Heliservices Inc., 54,745; Aon Reed Stenhouse Inc., 546,362; Approaches Mediation Inc., 50,160; Arbor International Inc., 530,907; Arcadraft, 52,320; Artemis Technologies Inc., 737,100; Arthur Chrysler Plymouth Ltd., 314,379; Atlas Van Lines (Canada) Ltd., 51,483; Avenor Inc., 891,456; Avery Construction Ltd., 76,851; Aviall, 139,562; Aviation Commercial Aviation, 68,609; Ayerst Veterinary Laboratories, 465,154;

BBS Ontario Incorporated, 51,523; BDO Dunwoody "In Trust", 160,032; B H Martin Consultants Ltd., 59,768; Babbco Office Services Ltd., 96,815; Barbara Merchant, 52,398; Beacon Construction (Ontario) Ltd., 188,643; Bearskin Lake Air Service Ltd., 232,989; Beaver Lumber Company Ltd., 137,185; Bell Canada, 1,804,993; Bell Mobility Radio Inc., 1,407,941; Ben Hokum and Son Ltd., 59,275; Bennett Drennan, 88,286; Big Moe's Small Engine Repair, 65,001; Bioforest Technologies Inc., 314,282; Bioquest Environmental Co Ltd., 57,861; Blue Mountain Power Line

MINISTRY OF NATURAL RESOURCES --- Continued

Construction Ltd., 62,310; Bluewater Parklands Management Inc., 189,003; Bombardier Inc., 290,416; Boreal Resources Inc., 95,644; Borealis Forestry and GIS Services Inc., 262,130; Bosanquet, Town of, 50,507; Bowne of Canada Ltd., 81,758; Branching out Forest Contractors, 205,589; Brant Office Supply Ltd., 141,323; Brautigam, Morison and Associates Inc., 80,760; Brinkman and Associates Reforestation Ltd., 66,575; Broland Enterprises Inc., 80,879; Dale Brooks, 100,521; Bruce D. Binch C.A., 51,942; Buchanan Forest Products Ltd., 455,338; Buckley Creative Inc., 100,198; Bulwark Protective Apparel Inc., 137,537; Burlington Hydro-electric Commission, 61,891; Business Depot, 143,357;

- C A Sellers Cleaning Services Ltd., 119,969; Cadorath Aerospace Inc., 60,453; Cambrian Ford Sales (1975) Ltd., 161,909; Campbell Helicopters Ltd., 875,185; Campbell's Auto Centre, 58,457; Canada Post Corporation, 514,202; Canada Safeway Ltd., 77,488; Canadian Forestry Equipment Ltd., 66,870; Canadian Helicopters Ltd., 165,093; Canadian Interagency Forest Fire Centre, 55,125; Canadian Network Broadcasting, 173,923; Canadian Territorial Helicopters Inc., 270,906; Canadian Tire Corporation, 598,850; Canadian Tods Ltd., 310,000; Canadian Waste Services Inc., 212,710; Canebsco Subscription Services Ltd., 105,680; Cantel Inc., 288,272; Capital Construction Northern Inc., 99,418; Carlyle Construction Ltd., 96,554; Cashway Building Centre, 94,317; Centennial Plymouth Chrysler (1973) Ltd., 585,666; Centra Gas Ontario Inc., 65,676; Centre for Research in Earth and Space Technology, 59,103; Champlain Air Surveys Ltd., 396,315; Chemonics Industries (Canada) Ltd., 107,474; Chippewas of Nawash First Nations, 80,000; Chryxus Corporation, 331,772; Clarendon and Miller, Township of, 307,828; Clarm-Aire Ltd., 262,021; Clergue Forest Management Inc., 97,334; Cliffe Printing (1979) Ltd., 218,526; Co-son Industries, 131,404; Cochrane Public Utilities Commission, 86,536; Cochrane, Town of, 198,241; Commercial Press 1981 Ltd., 61,764; Compugen Systems Ltd., 258,939; Computer Mind Ltd., 115,988; Computer Partners International, 437,798; Con-tank Installations Ltd., 177,507; Constellation Integration Services Inc., 331,566; Continental Helicopters, 117,525; Coopers and Lybrand, 458,334; Core Reforestation, 55,074; Cornell University, 126,467; Crain-Drummond Inc., 311,821; Culligan, 74,811; Custom Control Panels Inc., 141,877; Custom Helicopters Ltd., 604,466;
- D and R Electronics Co Ltd., 195,439; DGF and Associates, 198,631; Daedalian Systems Group Inc., 507,627; Dale Intermediaries Ltd., 260,024; Data Business Forms, 72,411; Dave Mair Contracting, 50,370; Daycon Mechanical Systems Ltd., 60,651; Degagne Brokers and Consultants, 79,601; Delta Helicopters Ltd., 1,108,266; Dendron Resource Surveys Ltd., 70,914; Derose Grocery, 71,680; Devitt Quarry Ltd., 93,088; Digital Equipment of Canada Ltd., 1,079,528; Dokis First Nation, 63,189; Don James and Sons Excavating Ltd., 459,914; Donohue Skidding Contractors, 90,840; Double M and M (1995) Inc., 133,925; Doug Huber Fisheries, 93,340; Dawn Drennan, 88,286; Christopher F. Drew, 55,602; Ducks Unlimited Canada, 125,900; Duocom, 106,777; Dye and Durham Co. Ltd., 192,284;
- E A Shipman Electric Ltd., 195,794; E B Eddy Forest Products Ltd., 1,252,079; E.M. Reid Equipment Rentals, 61,482; E.R.Broughton Associates Ltd., 182,313; ESRI Canada Ltd., 2,206,886; Ecological Services Group, 186,638; Ecological Sustainability Institute, 99,384; Edge Screen Studio Inc., 242,101; Edmonstone Fisheries Ltd., 280,121; Elk Lake Community Forest, 55,157; Energie Verte Inc., 318,186; Engineering Northwest Ltd., 93,242; Equipment World Inc., 63,586; Ergo Office Plus, 52,866; Essa Technologies, 62,325; Eurocopter Canada Ltd., 244,313;
- FH Schaedlich Consulting Ltd., 55,340; Fell-Fab Products, 67,151; Fenton-Fry Visions Inc., 63,300; Ferrari and Associates, 115,044; First Quality Office Repairs Inc., 69,327; Fish Farm Supply Co, 52,197; Flightsafety International, 99,580; Forest Ecosystem Science Co-operative Inc., 315,236; Forest Engineering Research Institute of Canada, 147,300; Four Seasons Equipment, 284,147; Fowler Construction Company Ltd., 113,572; Freymond Lumber Ltd., 93,458; Frontier Helicopters Ltd., 62,028; Frontier Security Service, 95,587; Futron Alarms and Automation, 56,000; Future Shop, 88,753; Futuretek Computers, 55,741;
- GE Capital Fleet Services, 328,460; GE Capital Technology Services Inc., 363,194; Galcon Marine Ltd., 490,072; Gateway Helicopters Ltd., 515,941; Gear up for Outdoors Ltd., 55,337; Geertsma Construction Ltd., 1,497,135; General Chemical Canada Ltd., 56,485; Geomatics International Inc., 1,051,609; Geopraxis Inc., 104,580; Georgian Pontiac Buick GMC Inc., 152,810; Geosys Consulting, 106,382; Geraldton Community Forest Corp., 304,478; Gervais Forest Products Ltd., 215,225; Gingko Group Ltd., 115,002; Global Atmospherics Inc., 169,747; Goldfarb Consultants, 71,300; Goodfellow Inc., 121,185; Goulard Lumber (1971) Ltd., 130,815; Gouvernment Du Quebec, 354,650; Government of Alberta, 472,942; Government of British Columbia, 2,230,821; Government of the Northwest Territories, 736,590;

MINISTRY OF NATURAL RESOURCES — Continued

Government of Saskatchewan, 163,292; Grafton Utility Supply Ltd., 81,566; Grand and Toy, 398,764; Grand Council Treaty 3, 50,000; Grand River Conservation Authority, 448,924; Grant Forest Products, 169,405; Robert H Gray, 51,846; Great Atlantic and Pacific Company of Canada Ltd., 147,645; Great Lakes Power Ltd., 75,595; Great Slave Helicopters Ltd., 77,061; Great West Timber Limited, 217,952; Greenmantle Forest Inc., 105,649, Greer Galloway, 63,630; Greyvest Canada Inc., 177,891; Guillevin International Inc., 67,109; Dr Richard Guyette, 52,857;

- Hec Clouthier and Sons Inc., 89,945; H R Faris Industries, 107,885; Hearst Forest Management Inc., 113,750; Heli-Max Ltee/Ltd., 67,475; Heli-North Aviation Inc., 681,391; Heliquest Aviation Inc., 64,063; Henderson, Paddon and Associates Ltd., 104,559; Herchaks Service, 56,222; Hexagon Computer Systems Inc., 316,806; Hicks and Lawrence Ltd., 971,321; Highland Environmental Consulting, 55,117; Highland Helicopters Ltd., 137,588; Hike Metal Products Ltd., 69,833; Hilton Consulting Group, 218,462; Hitachi Credit Canada Inc., 460,332; Holder Brothers Ltd., 52,629; Holiday Inn, 119,429; Hope Aero Propeller and Components Inc., 64,002; Hopper Fisheries Ltd., 52,750; Hotchkiss Forestry Enterprises, 76,216; Huisson Aviation (1989) Ltd., 643,970; Hurontario Telephones Limited, 59,881;
- ICG Propane Inc., 247,874; ITS Liquintrol Canada, 58,087; Ideal Printing Company Ltd., 437,986; Imperial Oil, 2,540,180, Independent Forest Auditors, 117,565; Inland Sea Products, 533,799; Inmac Canada, 52,060; Isidore Roy Ltd., 54,199;
- J E Martel Lumber Corporation, 115,209; J and H Marsh and Mclennan Ltd., 613,053; Jacques Whitford Environment Limited, 51,428; Jan Lumber Company Ltd., 71,254; Jim Nichols Trucking Ltd., 152,900; John Stewart Forest Products, 145,434; Robert G Johnston, 120,915;
- Kanotech Information Systems Ltd., 71,677; Kiashke River Native Development Inc., 86,691; Kodak Canada Inc., 55,075; Kulson Kontracting and Management Inc., 70,750;
- LGS Group Inc., 56,414; Lac La Croix First Nation, 1,624,337; Lafarge Construction, 99,056; Lafleur Garden Centre, 104,113; Lafreni-Air, 65,660; Lahaie Lumber Limited, 169,530; Lajoie Brothers Contracting Ltd., 68,762; Lake Nipigon West Zonal Tree Improvement Association, 87,657; Lake Superior First Nations Development Trust, 593,137; Lakehead University, 384,712; Lambert Trucking and Cartage, 128,961; Landowner Resource Centre, 52,904; Laurentian University, 624,834; Leo Alarie and Sons Limited, 75,213; Bill Leimgardt, 58,719; Linnet Geomatics International Inc., 98,400; Little and Associates, 65,106; Loeb, 60,635; Long Point Bird Observatory, 121,980; Longwood Forestry Services, 189,968; Looby Builders (Dublin) Ltd., 1,764,299; Lotek Engineering Inc., 552,831; Louis Brabant and Sons, 69,327; Lowerys Ltd., 73,669;
- M Intersection Ltd., 121,863; MFP Technology Services Ltd., 9,179,255; MITIG Forestry Services Ltd., 690,181; M. Tucci Construction Ltd., 208,209; Malette Inc., 707,579; Malette Lumber, 232,828; Manifest Communications Inc., 83,184; Manpower Services Ltd., 62,168; Maple Grove Metal Works Ltd., 61,670; Maple Ridge Aggregates Ltd., 70,392; Marshall Macklin Monaghan Ltd., 114,785; Martin Mills Inc., 188,006; Mattagami First Nation No 71, 148,037; R J McBride, 189,294; McKenzie Forest Products Inc., 81,377; McLaren Press, 84,625; McLay Marine, 326,037; Clarence McLean, 62,326; Dougald R. McLean, 62,326; James McLean, 62,326; McWilliams Moving and Storage, 183,234; Media Buying Services Limited, 403,919; Meneray Fisheries Ltd., 231,349; Mercedes Textiles Ltd., 200,109; Mert's Enterprises, 51,436; Mettler-Toledo Inc., 448,352; Michelin North America (Canada) Inc., 51,405; Microage, 62,188; Microage Computer Stores, 89,847; Midway Lumber Mills Ltd., 200,730; Midwest Helicopters Ltd., 171,928; Milano Trailers, 291,529; Minden District Forest Services Inc., 53,095; Ministries: Attorney General, 1,891,880; Economic Development, Trade and Tourism, 217,919; Environment, 94,428; Finance, 87,728; Management Board Secretariat, 6,097,273; Municipal Affairs and Housing, 127,230; Northern Development and Mines, 139,733; Solicitor General and Correctional Services, 472,727; Transportation, 1,220,656; Minuteman Press, 83,549; Misco Canada Inc., 61,860; Mobility Canada, 303,735; Monsanto Canada Inc., 432,576; Moon-Matz Ltd., 89,389; Morriello Construction Ltd., 133,808; Motorola Canada, 172,297; Murdoch Group Inc., 125,962; Murray Bros Lumber Company Ltd., 224,788; Muskoka Containerized Services Ltd., 88,780;
- N.A.R. Environmental Consultants Inc., 103,262; NOTO, 70,284; NWT Air, 96,751; Naicatchewenin First Nation, 73,039; Nakina Outpost Camps and Airservice Ltd., 65,977; National Grocers, 84,108; National Helicopters Inc., 215,178; Nature Conservancy of Canada, 422,624; New North Fuels Inc., 57,647; Newcal Aviation Inc., 82,233; Nipissing First

MINISTRY OF NATURAL RESOURCES — Continued

Nation, 58,010; Terry Noble, 104.031; Norman Wade Company Ltd., 60,732; North Central Helicopters Ltd., 135,889; North Shore Air, 1,620,337; Northern Bioscience Ecological Consulting, 129,980; Northern Mountain Helicopters, 470,401; Northern Telephone Ltd., 284,341; Northway Map Technology Ltd., 529,337; Nortuk Contracting Ltd., 254,840;

- OE Inc., 53,469; Oakland Hills Construction Ltd., 69,948; Oakville Hydro-Electric Commission, 101,242; Office Depot, 53,989; Ontario Commercial Fisheries' Association, 447,894; Ontario Federation of Anglers and Hunters, 667,928; Ontario Forestry Association, 174,267; Ontario Fur Managers Federation, 313,067; Ontario Hydro, 1,687,619; Ontario Hydro Technologies, 103,032; Ontario Northland Telecommunications, 127,944; Ontario Realty Corporation, 10,597,120; Ontario Woodlot Association, 60,700; Oracle Corporation Canada Inc., 1,375,947; Orion Technical Consulting Ltd., 51,240; Ottawa Valley Forest Inc., 61,000; Outboard Marine Corporation of Canada Ltd., 61,060; Outland Reforestation Inc., 1,702,552;
- P H Armstrong Motors Ltd., 144,042; Papier Rouville Inc., 50,909; Peace Helicopters Limited, 291,196; Peawanuck Petroleum, 80,858; Pelmorex Radio, 62,741; Petro Canada Products, 621,475, Phase 4 Electrical Contractor Ltd., 70,347; Phercon Consulting Inc., 201,850; Pilon Fisheries Ltd., 209,639; Pineal Lake Lumber, 52,500; Pineland Forest Nursery, 232,099; Pitney Bowes Leasing, 302,471; Podolinsky Farm Equipment Ltd., 52,679; Pole Air Aviation Inc., 92,431; Polk Canada Marketing Services Inc., 73,352; Kevin Porter, 64,420; Postage by Phone, 260,485; Price Waterhouse, 214,152; Progestic International Inc., 447,599; Provincial Helicopters Ltd., 118,265; Purolator Courier Ltd., 407,378;
- QSP Geographics, 255,712; Quebecor Printing Haughton, 160,698; Queen's University, 87,524; Quetico Centre, 86,027; Quinella Timber Logging, 219,800;
- R and D Treeplanting, 99,775; R.E. Michels and Associates Ltd., 59,781; R. Fryer Forest Products Ltd., 198,168; R.H. Ferguson Contracting, 55,599; RM Teaching Consultants, 196,343; RNG Equipment Inc., 55,365; Radarsat International, 166,323; Raney Fisheries, 245,665; Ranpro Inc., 50,760; Receiver General for Canada, 1,764,261; Reed Stenhouse Ltd., 264,710; Relational Solutions Inc., 171,902; Renaissance Reforestation, 105,324; Resource Information Systems Inc., 225,930; Richard Rosenblath, 59,570; Rick Ferris and Son Lawn Maintenance, 51,268; Roger Mulligan Photographs, 52,707; Royal Bank of Canada, 100,196; Roy's Lumber and Mining Timber Ltd., 64,090; Rugged Comfort Company Ltd., 91,922;
- S.M. Fuelwood, 73,199; Sacs Industriels Inc-Industrial Bags Inc., 73,865; Sagamok Anishnawbek, 57,783; St. Clair Region Conservation Authority, 72,700; Samaritan Air Service Ltd., 90,320; Sault Ste. Marie Public Utilities Commission, 65,414; Scandia Catering, 90,511; Security Card Systems Inc., 199,010; Serca Foodservice Inc., 113,787; Servicemaster, 70,223; Shaw Lumber, 181,315; Shell Canada Products Ltd., 1,628,782; Sinclair Technologies Inc., 50,655; Sirman Associates Ltd., 55,175; Sisler Electric Inc., 131,662; Skookum Bay Logging Ltd., 105,031; Sky Services Ltd., 123,482; Skyservice, 295,670; Skytech Aviation Ltd., 67,527; Snider Forest Operations Ltd., 72,532; Daniel Snider, 78,359; Somerville National Leasing and Rentals Ltd., 102,787; Somerville Nurseries Inc., 69,481; Source Services Corporation, 94,912; Southampton Fish Company, 499,085; Spatial Knowledge Engineering (SKE) Inc., 211,119; Spectranalysis Inc., 235,500; Spectrum Catering, 90,000; Springer Aerospace, 102,352, Standard Aero Ltd., 1,264,975; Standard AG Helicopter Inc., 116,213; Standard Auto Glass, 51,541; Staples, 58,200; Steel Tower Erectors, 92,418; Stella-Jones Inc., 83,213; Allan Stone, 123,823; A.M. Stone, 88,143; Chris Stone, 54,543; Sunoco, 91,544; Sunys, 66,895; Superior Helicopters Canada Inc., 90,611; Superior Propane Inc., 147,113; Supermarine Aircraft Inc., 92,295; Swish Maintenance Ltd., 88,966; Systems Specialist Group, 59,250;
- TGC Associates Inc., 60,480; T and K Sharp Construction, 66,428; Tapeti Consulting Services Inc., 90,111; Tarasick Carpentry, 96,163; Tasman Helicopters Ltd., 271,120; Telemedia Communications Ontario Inc., 63,258; Temagami First Nation, 60,500; Tembec Inc., 559,562; Terra Surveys Limited, 562,201; Terry and Linda Sundy Enterprises, 123,843; Thomas Wood Developments Ltd., 103,650; Thunder Airlines Ltd., 186,754; Thunder Bay 2002, 173,959; Thunder Bay, City of, 113,809; Timiskaming Forest Alliance Inc., 1,648,926; Timmins Stationery, 51,400; Tolko Industries Ltd., 308,706; Toronto Dominion Bank, 77,203; Toshiba of Canada Ltd., 145,830; Totten Sims Hubicki Associates, 222,785; Towland-hewitson Construction Ltd., 68,404; Trans Capital Air, 72,707; Transworld Paper Limited, 87,901; Trent

MINISTRY OF NATURAL RESOURCES - Continued

University, 2,104,363; Trow Consulting Engineers Ltd., 95,010; Tundra Helicopters Ltd., 57,117;

Ultramar Canada Inc., 392,013; Uniform Group Inc., 169,357; Uniongas, 53,160; United Van Lines (Canada) Ltd., 174,469; University of Guelph, 341,796; University of Toronto, 145,437; University of Waterloo, 81,552; Uscan Aviation Sales Ltd., 133,441;

Vancouver Island Helicopters Ltd., 476,177; Venture Helicopters (MKC) Inc., 593,182; Vincent Press Ltd., 69,897; Voyageur Airways, 245,315;

WAC Sportswear, 197,541; WCG Decity Systems Inc., 236,199; Wabaseemoong Independent Nations, 78,124; Wabun Tribal Council, 74,200; Wal-Mart, 69,343; Wasaya Airways Ltd., 391,880; Webb's Greenhouses, 67,971; Helen Wesolowski, 60,016; Westburne, 81,761; Westwind Forest Stewardship, 267,756; Whatley Technical Supplie, 59,858; White Pine Electric Ltd., 130,440; Whitefish Lake First Nation, 237,314; Wikwemikong Development Commission, 786,579; Wilderness Helicopters Ltd., 251,498; Wilderness Reforestation, 405,808; Wildfire Fire Equipment Inc., 678,553; Wildlife Habitat Canada, 160,400; Wills Transfer Ltd., 100,397; Wilson Chevrolet Oldsmobile Ltd., 60,667; Wilson's Stationery And Office Equipment, 170,361; Wipaire Inc., 54,989; Wood Panel Bureau, 156,382; Woods Canada Ltd., 54,108;

Xerox Canada Ltd., 821,858;

Yellowhead Helicopters Ltd., 469,680;

Zimmer Air Services Inc., 139,216; Zuracon Inc., 134,540;

1st Facilities Inc., 80,436; 4D Computer Services, 89,469; 40th and Plum Inc., 74,839; 786280 Ontario Inc., 94,245; 953726 N.W.T. Ltd., 52,500; 1161209 Ontario Ltd., 99,394; 1211286 Ontario Ltd., 52,418; Accounts under \$50,000—79,145,199.

Note: Recoveries from Other Ministries and Activities (\$27,639,704):

Management Board Secretariat, 4,024,726; Northern Development and Mines, 2,764,465; Accounts under \$50,000—20,850,513.

Note: Recoveries from Special Purpose Accounts including Forest Renewal Trust; Forest Futures Trust; Fish and Wildlife Program; and Ontario Parks - *Provincial Parks Act*, (\$35,345,231).

Grants, Subsidies, etc. (\$23,585,269):

Conservation Authorities (\$12,221,698):


Ausable-Bayfield, 120,364; Cataraqui Region, 227,959; Central Lake Ontario, 181,988; Credit Valley, 305,683; Crowe Valley, 120,397; Essex Region, 265,642; Ganaraska Region, 125,061; Grand River, 1,393,618; Grey Sauble, 195,027; Halton Region, 479,388; Hamilton Region, 393,811; Kettle Creek, 258,338; Lake Simcoe Region, 157,001; Lakehead Region, 247,325; Lower Thames Valley, 163,006; Lower Trent Region, 163,724; Mattagami Region, 167,708; Metropolitan Toronto and Region, 2,020,575; Mississippi Valley, 309,209; Moira River, 242,680; Napanee Region, 136,779; Niagara Peninsula, 292,501; Nickel District, 198,043; North Bay - Mattawa, 306,087; Nottawasaga Valley, 238,434; Otonabee Region, 170,869; Raisin Region, 597,000; Raisin Region, 314,715; Rideau Valley, 421,541; St. Clair Region, 309,724; Saugeen Valley, 300,855; Sault Ste. Marie Region, 153,423; South Nation Conservation, 375,116; Upper Thames River, 396,235; Accounts under \$120,000—471,872.

Conservation Land Tax Reduction (\$3,231,838): Accounts under \$120,000—3,231,838.

First Nations Resource Development (\$759,414): Accounts under \$120,000—759,414.

MINISTRY OF NATURAL RESOURCES — Concluded

Managed Forest Tax Rebates (\$2,475,861): Accounts under \$120,000—2,475,861.		
Payments in lieu of Municipal Taxation (\$2,741,689): Accounts under \$120,000—2,741,689.		
Summer Experience (\$274,612): Accounts under \$120,000—274,612.		
Taxes on Tenanted Provincial Properties (\$1,704,000): Accounts under \$120,000—1,704,000.		
Other Grants and Subsidies (\$176,157): Accounts under \$120,000—176,157.		
Total Other Payments		255,890,292
Statutory (\$35,474)	
Minister's Salary (\$24,	319)	
Hon. John C. Snobelen October 10, 1997 to March 1. Hon. Chris Hodgson April 1, 1997 to October 9		
Parliamentary Assistant's Sala	ry (\$11,155)	
Ted Chudleigh		
Summary of Expendit	ure	
Voted		
Salaries and Wages	200,419,048	
Employee Benefits	51,886,080	
Travelling Expenses Other Payments	12,774,807 255,890,292	
Recoveries	(114,359,348)	
-	(11,357,510)	
Statutone		406,610,879
Statutory	_	35,474
Total Expenditure, Ministry of Natural Resources		\$406,646,353
		_



MINISTRY OF NORTHERN DEVELOPMENT AND MINES

Hon. Chris Hodgson, Minister

DETAILS OF EXPENDITURE

Voted

Salaries and Wages (\$21,671,555)

Temporary Help Services (\$11,415): Accounts under \$50,000—11,415.

Employee Benefits (\$6,113,819)

Payments for: Canada Pension Plan, 448,684; Dental Plan, 272,024; Employer Health Tax, 432,598; Employment Insurance, 642,438; Long Term Income Protection, 331,283; Ontario Public Service Employees' Union Pension Plan/Public Service Pension Plan, 1,519,807; Supplementary Health and Hospital Plan, 326,486; Unfunded Liability - Ontario Public Service Employees' Union Pension Plan/Public Service Pension Plan, 881,714; Accounts under \$50,000—43,387.

Other Benefits: Maternity/Parental/Adoption Leave Allowances, 168,040; Severance Pay, 984,866; Accounts under \$50,000—11,162.

Workplace Safety and Insurance Board, 51,330.

Travelling Expenses (\$1,675,057)

Hon. C. Hodgson, 11,575; J. Spina, 24,614; D. Obonsawin, 28,391; D. Ashbee, 22,592; C. Baker, 14,129; R.C. Beard, 12,947; R.W. Campbell, 23,911; M. Couse, 27,766; W.R. Cowan, 16,102; D. Desjardins, 12,366; J.R. Devaney, 12,032; A. Dimatteo, 23,855; S. Everett, 17,045; R. Fabbro, 18,646; B.W. Foster, 14,938; M. Furlong, 19,027; J.A. Fyon, 14,302; J.B. Gammon, 55,738; R.C. Gashinski, 14,612; E. Harding, 13,473; C.C. Hogarth, 10,942; D. G. Ignacy, 15,789; J. Kantovaara, 13,808; J. Kennedy, 11,996; J. Kerr, 16,539; A. Lalonde, 19,480; E.H. Lane, 20,148; D. Little, 15,671; A.A. Martin, 10,027; J.D. McClure, 34,117; C. McDonald, 31,373; G. Merlino, 15,800; D.E. Moorhouse, 25,557; J. Pinkney, 11,857; R.R. Poulin, 29,915; J.G. Robertson, 10,031; R. St-Louis, 15,251; R.C. Sawchuk, 23,839; D. Shaw, 35,696; D. Sinclair, 12,886; D. Stone, 14,519; P. Thurston, 16,095; T.D. VanWagoner, 12,322; G.R. Warren, 14,157; R. Zizman, 12,101; Accounts under \$10,000—827,080.

Other Payments (\$237,355,375)

Materials, Supplies, etc. (\$175,685,516):

A T &T Canada, 531,553; Autodesk Canada Inc.,, 59,317; Bell Canada, 107,089; Bowdens Media Monitoring Limited, 73,082; Canebsco Subscription Services, 51,436; Compugen Systems, 294,907; Digital Equipment of Canada, 223,505; GE Capital Fleet Services, 249,247; GE Capital Technology Management Services Inc., 104,412; Hypertec Systems Inc. 510,286; Jagger Hims Limited, 64,563; Leco Instruments Limited, 72,910; MFP Technology Services Ltd., 945,235; Ministries: Attorney General, 400,656; Labour, 92,552; Management Board Secretariat, 1,096,414; Natural Resources, 3,021,468; Transportation, 159,859,572; Monenco Inc., 604,440; National Helicopters Inc., 118,150; Nortemp Staffing Services Inc., 130,888; Northern Ontario Tourist Outfitters Association, 150,054; Ontario Northland Telecommunications, 104,254; Ontario Realty Corporation, 2,281,287; Overburden Drilling Management Limited, 118,305; Pitney Bowes Canada Ltd., 63,278; Praxair Canada Inc., 61,306; Purolator Courier Ltd., 62,738; Receiver General for Canada, 87,519; Royal Ontario Museum, 164,170; Tenet Computer Group Inc., 140,445; Xerox Canada Ltd., 71,179; Accounts under \$50,000—3,769,299.

Grants, Subsidies, etc. (\$61,669,859):

Alban-French River Local Services Board, 190,391; Assiginack, Township of, 154,828; Blind River, Town of, 135,775; Canadian Association for Mining Equipment and Services for Export, 202,000; Deer Lake First Nation, 800,575; Elliot

MINISTRY OF NORTHERN DEVELOPMENT AND MINES — Concluded

Lake, Town of, 231,561; Fort Albany First Nation, 1,059,312; Fort Frances, Town of, 212,038; Fort Severn First Nation, 330,594; Kapuskasing, Town of, 133,208; Kashechewan First Nation, 255,600; Kirkland Lake, Town of, 128,687; Marten Falls First Nation, 191,750; Matawa Project Management, 239,400; Ministries: Agriculture, Food and Rural Affairs, 384,818; Health, 1,200,000; Mishkeegogamang First Nation, 416,770; Moose Factory Local Services Board, 149,598; Nibinamik First Nation, 908,778; North Caribou Lake First Nation, 731,870; North Spirit Lake First Nation, 364,000; Northern Centre for Advanced Technology Inc., 1,150,520; Northern Ontario Heritage Fund, 30,000,000; Ontario Northland Transportation Commission, 4,172,813; Pasico Development Corporation, 183,000; Poplar Hill First Nation, 236,220; Sandy Lake First Nation, 1,079,000; Sault Ste. Marie, City of, 811,806; Shibogama First Nations Council, 368,652; Smooth Rock Falls, Town of, 151,037; Sudbury Neutrino Observatory Institute, 650,000; Thunder Bay, City of, 1,081,711; Timmins, City of, 1,115,735; Wapekeka First Nation, 783,800; Windigo First Nations' Council, 225,001; Accounts under \$120,000—11,239,011.

Citizenship, Culture and Recreation, 132,706; Economic Development, Training, 3,253,897; Natural Resources, 85,834; Office Responsible Affairs Secretariat, 6,197,959.		
Total Other Payments		237,355,375
Statutory (\$27,654)		
Minister's Salary (\$16,499)		
Hon. C. Hodgson	8	16,499
Parliamentary Assistant's Salary (\$	11 155)	
Tarnamentary Assistant's Salary (\$\psi\$	11,155)	
J. Spina	98	
J. Spina	21,671,555	
J. Spina	21,671,555 6,113,819 1,675,057 237,355,375	
J. Spina	21,671,555 6,113,819 1,675,057	

\$254,651,312

Total Expenditure, Ministry of Northern Development and Mines

\$8,435,000

OMBUDSMAN ONTARIO

Roberta Jamieson, Ombudsman

DETAILS OF EXPENDITURE

Voted

Salaries and Wages (\$4,371,298)

Temporary Help Services (\$27,714):
Accounts under \$50,000—27,714.

Employee Benefits (\$1,395,060)

Payments for: Canada Pension Plan, 82,937; Dental Plan, 59,709; Employer Health Tax, 85,036; Employment Insurance, 116,476; Ontario Public Service Employees' Union Pension Plan/Public Service Pension Plan, 301,918; Supplementary Health and Hospital Plan, 59,122; Unfunded Liability - Ontario Public Service Employees' Union Pension Plan/Public Service Pension Plan, 188,865; Accounts under \$50,000—53,641.

Other Benefits: Severance Pay, 426,655; Accounts under \$50,000—18,691.

Workplace Safety and Insurance Board (\$2,010): Accounts under \$50,000—2,010.

Travelling Expenses (\$102,279)

Roberta Jamieson, 14,987; L. Corbeil, 18,962; Accounts under \$10,000—68,330.

Other Payments (\$2,566,363)


Materials, Supplies, etc. (\$2,566,363):

Bell Canada, 174,856; EST Computer Products, 236,049; Roydon Business Telephones, 61,825; Victoria University, 921,445; Western Management Consultants, 190,137; Accounts under \$50,000—910,358.

Payments to Other Ministries (\$71,693): Management Board Secretariat, 71,693.

Total Other Payments	 2,566,363
10141 011101 1 4)11101110 1 1 1 1	

Summary of Expenditure Voted \$\text{Salaries and Wages}\$ \$\text{4,371,298}\$ \$\text{Employee Benefits}\$ \$\text{1,395,060}\$ \$\text{Travelling Expenses}\$ \$\text{102,279}\$ \$\text{Other Payments}\$ \$\text{2,566,363}\$ \$\text{Total Expenditure, Ombudsman Ontario}\$



OFFICE OF THE PREMIER

Hon, Michael Harris, Premier and President of the Council

DETAILS OF EXPENDITURE

Voted

Salaries and Wages (\$1,889,444)

Temporary Help Services (\$8,558): Accounts under \$50,000—8,558.

Payments to Other Ministries, Activities and Agencies (\$194,865): Toronto Transit Commission, 110,024; Accounts under \$50,000—84,841.

Payments from Other Ministries, Activities and Agencies (\$286,623): Cabinet Office, 246,143; Accounts under \$50,000—40,480.

Employee Benefits (\$380,747)

Payments for: Employment Insurance, 55,699; Ontario Public Service Employees' Union Pension Plan/Public Service Pension Plan, 113,416; Accounts under \$50,000—181,229.

Other Benefits: Accounts under \$50,000-37,120.

Payments to Other Ministries, Activities and Agencies (\$39,798): Accounts under \$50,000—39,798.

Payments from Other Ministries, Activities and Agencies (\$46,515): Accounts under \$50,000—46,515.

Travelling Expenses (\$76,136)

Hon. M. Harris, 12,933; T. Clement, 537; M. Mushinski, 21; P. Cunliffe, 10,875; D. Lindsay, 8,856; R. McLaughlin, 2,902; Accounts under \$10,000—40,012.

Other Payments (\$255,271)

Materials, Supplies, etc. (\$255,271): Accounts under \$50,000—154,950.

Payments to Other Ministries, Activities and Agencies (\$101,963):
Management Board Secretariat, 71,962; Accounts under \$50,000—30,001.

Payments from Other Ministries and Activities (\$1,642): Accounts under \$120,000—1,642.

OFFICE OF THE PREMIER — Concluded

Statutory (\$73,015)

Minister's Salary (\$61,860)		
Hon. Michael Harris April 1, 1997 to March 31, 1998 .		61,860
Parliamentary Assistant's Salary (\$11,1	155)	
Marilyn Mushinski October 10, 1997 to March 31, 1998 Tony Clement		
Summary of Expenditure		
Voted		
Salaries and Wages	1,889,444	
Employee Benefits	380,747	
Travelling Expenses	76,136	
Other Payments	255,271	
		2,601,598
Statutory		73,015
Total Expenditure, Office of the Premier		\$2,674,613

\$7,570,621

OFFICE OF THE PROVINCIAL AUDITOR

Erik Peters, Provincial Auditor

DETAILS OF EXPENDITURE

Voted

Salaries and Wages (\$4,313,801)

Temporary Help Services (\$4,460): Accounts under \$50,000—4,460.

Employee Benefits (\$1,132,626)

Payments for: Canada Pension Plan, 77,966; Employer Health Tax, 88,841; Employment Insurance, 108,756; Ontario Public Service Pension Plan, 582,858; Accounts under \$50,000—144,914.

Other Benefits: Maternity/Parental Leave Allowances, 62,064; Severance Pay, 67,227.

Travelling Expenses (\$179,506)

Erik Peters, 1,121; Accounts under \$10,000—178,385.

Other Payments (\$1,777,865)

Materials, Supplies, etc. (\$1,727,865):

Atrium Management Inc., 906,979; BDO Dunwoody Chartered Accountants, 148,275; Coopers & Lybrand Chartered Accountants, 80,000; Dell Computer Corporation, 82,490; Doane Raymond Chartered Accountants, 58,051; Trump Systems Inc., 75,530; Accounts under \$50,000—376,540.

Grants, Subsidies, etc. (\$50,000):

Accounts under \$120,000—50,000.

Statutory (\$166,823)


The Audit Act 16	56,	82	23	3
------------------	-----	----	----	---

Summary of Expenditure

Voted	
Salaries and Wages	4,313,801
Employee Benefits	1,132,626
Travelling Expenses	179,506
Other Payments	1,777,865

Total Expenditure, Office of the Provincial Auditor

	7,403,798
Statutory	166,823



MINISTRY OF THE SOLICITOR GENERAL AND CORRECTIONAL SERVICES

Hon. Robert W. Runciman, Minister

DETAILS OF EXPENDITURE

Voted

Salaries and Wages (\$742,922,870)

Temporary Help Services (\$1,295,107):

Drake International, 377,340; Kelly Services (Can.) Ltd., 143,467; Manpower Temporary Services, 80,131; The People Bank, 73,594; Pinstripe Personnel Inc., 55,098; Accounts under \$50,000—565,477.

Payments to Other Ministries (\$849,950):

Attorney General, 502,021; Community and Social Services, 79,282; Transportation, 83,759; Accounts under \$50,000—184,888.

Employee Benefits (\$188,238,414)

Payments for: Canada Pension Plan, 14,591,164; Dental Plan, 8,557,846; Employer Health Tax, 14,542,536; Employment Insurance, 21,126,539; Group Life Insurance, 1,353,297; Long Term Income Protection, 9,186,669; Ontario Public Service Employees' Union Pension Plan/Public Service Pension Plan, 51,650,059; Ontario Teachers' Pension Fund, 133,533; Supplementary Health and Hospital Plan, 10,716,533; Unfunded Liability - Ontario Public Service Employees' Union Pension Plan/Public Service Pension Plan, 29,040,611.

Other Benefits: Attendance Gratuities, 2,012,622; Death Benefits, 345,631; Early Retirement Incentive, 191,580; Maternity/Parental/Adoption Leave Allowances, 4,288,774; Severance Pay, 11,875,466; 2% Payment in Lieu of Benefits, 245,148; Accounts under \$50,000—12,405.

Workplace Safety and Insurance Board, 8,244,380.

Payments to Other Ministries (\$123,621):

Attorney General, 57,557; Accounts under \$50,000—66,064.

Travelling Expenses (\$13,925,224)

Hon. Robert W. Runciman, 8,641; J. Brown, 4,994; B. Wood, 1,354; T.Millard, 5,544; M.W. Aho, 19,529; R.V. Akey, 12,612; K.P. Allen, 11,060; M.E. Andrews, 12,783; B.M. Angus, 12,969; G.W. Armstrong, 12,946; G.D. Arnold, 22,095; S.P. Barker, 17,622; J. Bartett, 20,575; S. Beatty, 10,922; J.N. Bell, 27,732; D.E. Benn, 27,776; D.R. Bevilacqua, 16,269; D.G. Birrell, 15,348; D.W. Bolen, 13,290; D.H. Bolton, 15,808; T.A. Bondett, 11,976; A.J. Booth, 22,365; J.M. Braney, 24,086; P.E. Burns, 18,881; E.C. Cader, 12,855; J.T. Cairns, 10,399; M.J. Callaghan, 10,660; M.A. Campigotto, 36,848; T.V. Cane, 33,559; J.F. Carson, 12,985; E.M. Carter, 15,767; B.E. Carty, 12,598; J.J. Caruso, 13,773; F.P. Charlebois, 13,449; P.D. Chaytor, 15,277; P.A. Clark, 10,863; K.M. Cole, 23,235; J. Cooper, 26,340; G.M. Cote, 10,340; M.S. Coughlin, 16,000; B.D. Crosby, 11,195; R. Dagenais, 10,203; R.A. Dalton, 18,654; C.J. Daoust, 11,037; P.J. Davis, 18,209; P.C. Debruyne, 16,695; W.J. Dennis, 14,348; M. Denomy, 13,445; T.W. Dewhurst, 13,284; D.G. Douglass, 10,112; W.F. Dufton, 21,611; J.L. Dupuis, 12,947; K.M. East, 11,656; G.S. Edwards, 23,027; L.C. Elliott, 10,024; J.W. Featherstone, 12,868; M.C. Fenning, 10,964; A.M. Foster, 10,634; R.P. French, 20,185; G.A. Gavrel, 34,831; A. Giroux, 14,078; V. Goodbrand, 15,366; B.A. Gougeon, 11,546; K. Graham, 15,673; W.D. Gray, 26,328; G. Gregus, 11,721; R. M. Griffiths, 11,428; R. Guillemette, 21,523; A.D. Gulbinski, 10,493; N.E. Guppy, 16,760; F.C. Hamelink, 24,264; M.T. Harrington, 13,677; E.V. Harris, 14,169; H.R. Hawkins, 22,628; A.C. Headrick, 17,008; M.W. Hodgson, 13,309; A. Hong, 11,503; L.R. Honsberger, 30,308; M.G. Hopkins, 16,716; J.D. Hutcheon, 14,736; J.E. Hutchinson, 11,070; M.J. James, 12,646; M.B. Jessome, 19,456; D.C. Johnston, 10,776; L.E. Jones, 10,757; R.P. Jones, 11,898; M. Jordan, 14,116; M.R. Jordan, 13,772; Z. Kazmi, 15,225; G.W. Kerton, 17,942; B.C. Kruger, 18,551; J.J. Lake, 31,445; H.P. Langford, 11,883; Y. Latta, 13,033; C.A. Lawrence, 12,226; D.A. Legge, 11,509; G.M. Leslie, 15,818; D.H. Lessard, 13,607; C.D. Lewis, 22,805; R.D. Lock, 15,443; W.J. Lucas,

MINISTRY OF THE SOLICITOR GENERAL AND CORRECTIONAL SERVICES - Continued

12,186; A.D. Mackay, 16,731; D.J. MacNeil, 11,198; W.L. Malesh, 12,020; S. Mannering, 34,031; C.D. Marcotte, 10,873; I.P. Maule, 16,432; J. McFarlane, 13,932; P.C. McGuinness, 10,501; C.D. McGinn, 12,586; N.T. McKerrell, 10,640; B.L. McKinnon, 17,458; S.D. McLeod, 13,038; J. Meinen, 15,766; C.G. Merkley, 15,471; E.M. Milloy, 12,127; G.S. Mills, 17,127; J.F. Milton, 10,048; S. Minassian, 19,516; R.B. Montone, 14,150; L.D. Moodie, 12,577; P. Mooney, 30,191; R.J. Morasch, 18,212; S.E. Morris, 15,314; J.R. Myers, 11,141; G.A. Nancekivell, 10,259; P.J. Newall, 13,200; R.I. Newell, 10,443; D.E. Newman, 12,067; D.T. O'Brien, 10,886; D.J. Olinyk, 21,964; G.S. Parmenter, 43,036; S.D. Patrick, 20,997; M.J. Payette, 15,561; J.N. Periversoff, 17,046; A.B. Phibbs, 20,991; N. Pickard, 18,502; B.M. Porter, 10,022; K.H. Potter, 19,780; J.R. Potts, 10,317; R.J. Prime, 16,026; K.N. Proch, 33,721; S. Rach, 16,398; P.A. Radley, 33,219; M. Ritchie-Chapin, 38,946; A.J. Roberts, 16,468; C.M. Robinson, 16,186; B.J. Ross, 12,353; R. Rozak, 16,331; I. Russell, 11,372; R.P. Saltstone, 18,752; C.D. Schuts, 10,112; C.A. Scobie, 20,882; B.J. Scott, 14,024; D.G. Scott, 14,399; G. Semple, 14,629; K.Y. Seto, 13,822; N.R. Shaw, 20,005; P.J. Shrive, 10,327; R.C. Squirrell, 11,081; D.G. Stapleton, 24,947; J.I. Stephen, 11,148; L.F. Stevenson, 14,049; R.J. Sullivan, 10,085; G. Taylor, 10,368; R. Thibaudeau, 14,927; H.H. Tiernan, 23,169; D.K. Tse, 14,321; W.M. Van Allen, 13,778; J.R. Welsch, 17,528; V. Welton, 18,346; J.V. Whibbs, 10,579; P.A. Wishak, 18,284; S. Woods, 17,004; J.S. Wormith, 16,215; J.D. Wright, 10,881; J.G. Young, 19,176; Accounts under \$10,000—11,077,763.

Other Payments (\$318,637,933)

Materials, Supplies, etc. (\$245,831,451):

- A B Dick Co. of Can. Ltd., 51,139; AMJ Installations Division, 101,200; A T & T Canada, 150,307; Aaron Metzger Ltd., 119,912; Abbott Laboratories Ltd., 51,831; Abroyd Communications Ltd., 121,844; Acklands Ltd., 76,950; Adcom, 93,780; Admiral Sanitation Inc., 53,946; Aero Mode Ltd., 469,899; Agincourt Medical Centre, 102,027; Agra Monenco, 86,053; Amtelecom Inc., 72,686; Anchor Textiles Ltd., 99,907; Andre Tardiff Agency Ltd., 50,052; Andyne Computing Ltd., 82,865; Anishinabek Police Service, 72,089; Anixter Can. Inc., 63,034; Anna's Career Apparel Inc., 614,728; Aon Consulting Inc., 123,642; Aon Reed Stenhouse Inc., 1,150,297; Applied Biosystems Can. Inc., 365,681; Assoc. for Community Information Centres in Ontario, 91,904; Assoc. in Psychiatry, 84,351; Atlas Van Lines (Can.) Ltd., 209,205; Ault Foods Ltd., 135,491; Avery Dennison, 432,792;
- B and S Emblem Ltd., 50,526; BML Leasing Ltd., 940,231; BRK Brands Can., 86,606; Bearskin Lake Air Service Ltd., 55,505; Bell Canada, 7,840,468; Bell Mobility Paging, 162,185; Dr. R.C. Bennett, 90,671; Best Western, 53,276; Bidwell Assoc., 95,418; Biltmore Inc., 438,149; Black and McDonald Ltd., 108,085; Bramic Creative Business Products Ltd., 125,547; Brampton Hydro, 273,966; Brantford Police Service, 124,558; Brantford Township Hydro Electric Commission, 113,292; Browning-Ferris Industries, 92,127; Bruce Edmeades Sales Ltd., 63,552; Brum's Dairy Ltd., 82,570; Business Depot Ltd., 149,376; Dr. M.R. Butchey, 81,881;
- CCH Canadian Ltd., 87,779; Cambridge and North Dumfries Hydro Electric Commission, 56,146; Canada Law Book Inc., 126,463; Canada Newswire Ltd., 52,658; Canada Post Corp., 298,686; Canadian Body Armour Ltd., 328,323; Canadian Corps of Commissionaires, 213,167; Canadian Marconi Co., 61,934; Canadian Tire Acceptance Ltd., 160,494; Cantel Inc., 957,734; Cantex Distribution Inc., 145,880; Carl Zeiss Can. Ltd., 56,465; Cassidy's Ltd., 91,955; Chemical Bank, 160,682; Chemise Empire Ltd., 294,574; Cheyenne Software International Sales Corp., 101,840; Dr. D.M. Child, 51,284; Christie and Walther Communications Ltd., 73,520; Chrysler Canada Ltd., 660,318; Cincom Systems of Can., 131,758; Cobourg P.U.C., 92,650; Commercial Ventilation Systems Ltd., 183,124; Community Information Centre, 60,470; Compugen Systems Ltd., 72,842; Computer Action Inc., 366,939; Comshare Ltd., 52,112; Concerns Canada, 135,892; Consumers Frosted Foods, 58,254; Consumers Gas, 613,732; Coopers and Lybrand Consulting, 655,241; Core Il Security Inc., 76,753; Corporate Foods, 203,456; Dr. R. Coulthard, 104,333; Country Foods Can. Inc., 173,109; Crain-Drummond Inc., 859,391; Custom Bullets and Ammunition, 147,185; Dr. G. Czudner, 67,423;
- D and R Electronics Co. Ltd., 116,449; DRH and Assoc. Ltd., 73,118; Dale Intermediaries Ltd., 1,218,841; Dale's Pharmacy, 50,018; Dalex Co. Ltd., 79,972; Danka Financial Services, 178,379; Dave Woolley, 96,300; Dave's Wholesale and Jobbers Ltd., 145,589; Dr. David Hoath and Assoc., 164,852; Davies Harley-Davidson, 182,587; Dr. M.N. Daya, 87,329; Dellcrest Children's Centre, 116,915; Dr. F. Demanuelle, 65,716; Derry Foods Ltd., 4,881,757; Dictaphone Can. Ltd., 56,409; Digital Mobile Systems Inc., 147,234; Disley's Distributors, 89,205; Doane Raymond, 87,050; Dom Amodeo Produce Inc., 105,643; Douglas Lincoln Mercury Sales, 168,818; Dowling Produce, 81,262;

MINISTRY OF THE SOLICITOR GENERAL AND CORRECTIONAL SERVICES — Continued

Draeger Canada, 650,332; Drechsel Business Interiors, 96,846; Driftwood Distributors Inc., 605,933; Duo Communications of Can., 154,945; Durham Regional Police Service, 138,550; Durham Telephones Ltd., 60,332; Dye and Durham Co. Ltd., 74,882; Dyplex Communications, 123,888;

- Eagle Sportswear, 50,687; Ecolab Ltd., 548,025; Electrosonic Inc., 79,370; Encourage Youth Corp., 2,655,038; Dr. M. Epelbaum, 93,501; Etobicoke, Corp. of the City of, 150,752; Eurocopter Can. Ltd., 93,951;
- FDM Software Ltd., 73,209; FMR Systems Inc., 157,252; Fasken Campbell Godfrey Barristers and Solicitors, 237,561; Fats Inc., 95,595; Faxon Can., 85,901; Dr. R. Fishburn, 86,254; Fisher Scientific Ltd., 167,803; Flex-O-Lite Ltd., 284,267; Ford Motor Co. of Can. Ltd., 8,929,224; Forward Approach Inc., 57,877; Foss National Leasing, 123,416; Foster and Freeman Ltd., 93,980; Frank's Locker Service (1994) Ltd., 78,289;
- G and J Tops, 64,210; G.B. Catering Ltd., 79,040; GE Capital Fleet Services, 636,908; G.K. Chemical Specialities Co. Ltd., 420,707; Gay Lea Foods, 313,029; General Motors of Can. Ltd., 3,128,964; Dr. G. Genier, 55,259; Dr. T.A. Gillmore, 54,744; Dr. G. Glancy, 147,598; Global Upholstery Co. Ltd., 129,729; Golden Bay Sportswear Ltd., 233,451; Dr. S. Goldfarb, 59,623; Goodyear Canada Inc., 430,051; Gordon Contract Sales, 536,000; Grand and Toy Office Products, 1,933,717; Graniteville Co., 97,254; Grant Emblems Ltd., 94,228; Greyhound Can., 56,509; Guelph Hydro, 422,864;
- Haldimand-Norfolk, Regional Municipality of, 53,633; Halton, Regional Municipality of, 90,742; Hamilton Baking Co. (1988) Ltd., 408,731; Hamilton Civic Hospitals, 261,808; Hamilton Hydro Electric System, 311,439; Hamilton-Wentworth Protection Services (1991) Ltd., 64,264; Hamilton-Wentworth, Regional Municipality of, 273,052; Dr. L. Harbar, 50,036; Harbourview Associates, 2,241,624; Harts Upholstered Products Co., 66,396; Hay Management Consultants, 132,409; Hendler's Enterprises Inc., 79,481; Henry's, 301,242; Hewitt's Dairy Ltd., 66,203; Hewlett Packard, 287,307; Highland Ford Sales Ltd., 359,897; Hike Metal Products, 79,268; Hitachi HSC Can. Ltd., 50,350; Holland Chevrolet Oldsmobile Inc., 50,947; Holland's Auto Body, 110,728; Holly Park Meat Packers Inc., 385,294; Honeywell Ltd., 112,424; Howard Johnston Hotel, 57,514; Dr. S.W. Hrab, 71,852; Hummingbird Communications Ltd., 97,759; Hunter Steel Ltd., 73,418; Husky Lakeside Food Store, 51,243;
- ICG Propane, 130,317; Imperial Oil, 193,621; Indian Friendship Centre, 114,262; Industrial Textiles Ltd., 185,298; Informer Computer Systems Inc., 58,967; Ininew Friendship Centre, 56,261; Institute for Advanced Technology, 195,383; The Institute for Computer Studies, 116,360; Institute for Psychotherapy, 64,822; Institutional Retail Service, 104,833; Intelektra Inc., 352,151;
- JA Media Services, 106,916; J C Tex Products Inc., 73,925; JKL Advertising Inc., 109,223; Jemtec Inc., 264,573; Jim Wilson Chevrolet Oldsmobile Ltd., 135,022; John Howard Society, 153,571; Dr. B. Johnston, 110,614; Dr. W. Johnston, 69,846; Johnston Smith International, 107,530; Dr. A.E. Jones, 61,669; Dr. V.P. Juskey, 88,048;
- KPMC Peat Marwick Thorne Chartered Accountants, 175,112; Kawartha Dairy Ltd., 109,312; Kelcom, 51,729; Kenora, Corp. of the Town of, 92,493; Keytech, 62,177; Dr. M. Klar, 133,670; Klaus N. Jacoby, 55,717; Kodak Can. Inc., 323,992; Konica Business Machines Ltd., 75,104; Dr. L. Krames, 56,730; Kreative Kasuals, 126,870; Kropf Industrial Inc., 73,604;
- Laidlaw Waste Systems, 88,615; Lapp-Hancock Assoc. Ltd., 98,169; Leatherdale Marine, 244,574; Leblanc and Royle Telcom Inc., 81,900; L'echaim Caterers, 109,307; Leica Can. Inc., 162,139; Lewisfoods Inc., 71,098; Lilo Products, 259,699; Lloyd Libke Police Sales, 163,682; London Police Service, 157,423; London P.U.C., 304,949;
- M.D. Charlton Co. Ltd., 427,628; MFP Technology Services Ltd., 14,828,625; MSA Can. Inc., 102,665; MacKinnon and Bowes Ltd., 90,961; Mandel Scientific Co. Ltd., 74,768; Dr. G.H. Mann, 71,067; McAfee Can., 97,926; Dr. D. McAuliffe, 107,404; McKenzie Leathers Ltd., 207,385; McWilliams Cartage Ltd., 113,802; Mechron Power Systems Inc., 145,106; Dr. P. Medline, 54,461; Mega Tech Inc., 71,195; Mercury Marine Ltd., 108,500; Metro Sportswear Ltd., 73,938; Metro Textile Inc., 100,075; Metropolitan Toronto Police, 805,321; Michelin North America, 608,454; Microsoft Corp., 86,398; Milton Hydro Electric Commission, 443,161; Milton IDA Pharmacy, 71,957; Ministries: Attorney General, 1,787,864; Health, 2,232,671; Labour, 298,027; Management Board Secretariat, 14,006,022; Natural

MINISTRY OF THE SOLICITOR GENERAL AND CORRECTIONAL SERVICES - Continued

- Resources, 220,334; Transportation, 646,601; M. Mirabelli, 98,316; Misco Can. Inc., 50,475; Mission Critical Software, 116,096; Mitel Corp., 103,119; Mitsubishi Can. Ltd., 74,669; Mobility Can., 356,591; Motorola Can. Ltd., 2,878,633; Muir Cap and Regalia Ltd., 116,457; Multi-Health Systems, 55,628;
- Dr. M.B. Naiberg, 108,399; Natrel (Ont.) Inc., 215,209; Ne Chee Friendship Centre, 91,182; Nestle Foodservice, 83,620; Newcourt Financial, 250,739; Niagara Knitting (1992) Ltd., 109,894; Niagara, Regional Municipality of, 247,864; Nishnawbe-Aski Police Service, 439,522; Dr. P.D. Norris, 170,947; Norstan Can. Inc., 402,018; North American Decal, 69,340; North Bay Indian Friendship Centre, 68,738; North York Chev Olds Ltd., 356,057; Northern Stores Inc., 78,657; Northern Telephone Ltd., 145,353;
- OISE/UT, 62,834; OTL DCL, 311,564; Olivetti Systems and Networks Can., 59,114; Ont. Family Guidance Centre, 72,726; Ont. Hydro, 1,254,862; Ont. Northland Telecomm, 51,344; Ont. Realty Corp., 31,116,220; Ottawa-Carleton Police Service, 66,237; Ottawa-Carleton, Regional Municipality of, 298,933; Ovalsys International Inc., 108,500;
- PHH Vehicle Management Service, 13,994,571; Dr. D. Paitich, 67,381; Palmer House, 64,552; Dr. P.D. Pan, 60,704; Parry Automotive Ltd., 134,051; Partnering and Procurement Inc., 240,434; Paul Yorke Institutional Retail Services, 261,044; Peel, Regional Municipality of, 488,122; Perkin-Elmer (Can.) Ltd., 56,259; Petro Canada Inc., 154,209; Pine Tree Native Centre, 90,264; Pitney Bowes of Can., 410,659; Platinum Technology Inc., 51,720; Point to Point Communications, 208,317; Polytarp Products, 124,386; Pope Restaurant Supply Ltd., 113,367; Postage By Phone Tele-Recharge, 106,827; Praxair Can. Inc., 80,095; Price Waterhouse, 101,233; Dr. D.A. Prince, 60,474; Pro Safety Accessories Inc., 77,355; Profac Management Group, 385,939; Purolator Courier Ltd., 573,593;

Quality Inn, 53,274; Queen Square Correctional, 73,888;

- R. Nicholls Distributors Inc., 3,132,955; Radisson Hotel, 51,548; Reaction Promotions Inc., 110,691; Receiver General for Canada, 576,176; Red Lake Indian Friendship Centre, 155,099; Reycan L.P., 1,208,839; Ricoh Can. Inc., 137,164; Dr. L. Robb, 50,043; Rooney and Mervyn, 67,590; Dr. T. Rose, 57,963; Roy Foss Motors Ltd., 79,474; Royal Coffee and Tea Co. Ltd., 217,387; Royal Custom Contracting, 93,354; Royal Ottawa Hospital, 104,003;
- SES Can. Research Inc., 86,600; SHL Computer Innovations, 1,058,217; St. John Ambulance, 140,357; St. Leonard's Society, 111,577; The Salvation Army, 97,129; Sault Ste. Marie P.U.C., 155,679; Saundria's Inc., 297,492; Savage Data Systems, 57,752; Scott and Aylen, 183,994; Senes Consultants Ltd., 120,384; Serca Hickeson, 413,721; Dr. A. Shedletzky, 68,970; Shell Can. Products Ltd., 134,749; Shoppers Drug Mart, 84,313; Shuriken Distributors Inc., 76,641; Sierra Creative Communications, 72,425; Sigma Consulting Services, 81,224; Simcoe Hydro Electric Commission, 89,859; Sinclair Technologies Inc., 115,060; Sofia Merkoulovitch Assoc., 75,133; Sokkia Inc., 83,743; L. Soulesholdings, 63,358; Spectrum 2000 Communications Group Inc., 270,021; Springs Can. Inc., 79,919; Stan Cohn Produce Distributors, 91,629; Standard Aero Ltd., 277,653; Dr. E.A. Stasiak, 51,964; Steelgate Security Products Ltd., 160,061; Steen's Dairy Ltd., 422,448; Strano Food Service, 922,372; Streetlink, 108,689; Strongbar Industries Inc., 61,752; Sudbury Hydro, 117,181;
- Tandem Computers Can. Ltd., 875,388; Dr. J.R. Taylor, 84,676; Techno-Police Inc., 78,953; Teletech Financial Corp., 145,876; Tenet Computer Group Inc., 88,727; Tetragon-Tasse Distributors, 68,469; Thermo Instruments Inc., 205,005; M. Thomson, 124,891; Thor Motors Orillia (1978) Ltd., 94,767; Thorold Hydro Electric Commission, 108,612; Thunder Bay, Corp. of the City of, 66,303; Thunder Bay Hydro, 159,004; Thunder Bay Police Force, 58,930; Timmins, Corp. of the City of, 52,957; Tippet-Richardson (Ottawa) Ltd., 55,101; Today's Business Products Ltd., 91,152; Dr. V.E. Tooming, 88,425; Tordiff Communications Inc., 117,438; Toronto Central Services, 74,731; Toronto, Corp. of the City of, 106,018; Toronto Hydro, 1,067,606; Toshiba of Can. Ltd., 799,418; Trafalgar Medical Clinic, 93,654; Transworld Paper Ltd., 270,213; Tricell Sales and Marketing Ltd., 62,729; Tricia Rudy Enterprises Ltd., 56,245; Trillium Footwear Co. Ltd., 288,382;
- Ultra'Milk Inc., 78,695; Union Gas Ltd., 1,447,472; Unirisc, 90,390; Unisource Can. Inc., 75,215; United Produce Inc., 123,162; United Van Lines (Can.) Ltd., 184,608;

MINISTRY OF THE SOLICITOR GENERAL AND CORRECTIONAL SERVICES — Continued

VWR Canlab, 118,843; Dr. P. Valliant, 62,748; Varian Can. Ltd., 150,883; Visiocom, 56,211; Vistek Ltd., 171,741; Volvo Penta Can. Ltd., 58,669;

Walsh and Assoc., 78,494; Ward Assoc., 102,379; Water Tower Inn, 66,244; Waysagless Mattress Co. Inc., 785,476; Westburne Ruddy Ont., 83,753; Weston Bakeries Ltd., 50,921; Westor Plumbing and Heating, 116,175; Whelen Can., 59,850; Whitby Hydro Electric Commission, 51,750; William Holdsworth, 82,973; Wills Transfer Ltd., 174,927; Windsor, Corp. of the City of, 165,686; Windsor P.U.C., 54,912; M.R. Wood, 64,879; Wood Wyant Inc., 427,696; Woodstock, Corp. of the City of, 54,916;

Xerox Can. Ltd., 806,536;

York Regional Police Services, 239,839;

3M Can. Inc., 1,589,200; 3P Computer and Network (Can.) Ltd, 65,782; 4 Office Automation Ltd., 100,725; Accounts under \$50,000—54,881,295.

Note: Recoveries from Other Ministries/Activities (\$11,006,946):

Health, 76,744; Natural Resources, 206,798; Ontario Provincial Police, 5,617,000; Transportation, 4,523,037; Accounts under \$50,000—583,367.

Grants, Subsidies, etc. (\$72,806,482):

Algoma District Victim Crisis Assistance and Referral Service, 144,260; Algoma Women's Sexual Assault Services, 222,710; Amelia Rising Women's Collective, 220,716; Anishinabek Police Service, 2,552,124; Barrie and Area Victim Crisis Assistance and Referral Service, 149,250; Barrie and District Rape Crisis Line, 291,252; Bayfield, 168,810; Brant Victim Crisis Assistance and Referral Service, 128,000; CARSA-Niagara Region Sexual Assault Centre, 328,918; Catholic Family Services, 170,363; Le Centre des Femmes de Hamilton, 126,804; Changing Ways, 140,090; Chatham/Kent Sexual Assault Crisis Centre, 303,128; Community Counselling Centre, 153,949; Community Homes Ltd., 552,351; Community Resource Services of Halton, 597,312; Dawn Patrol Group Homes, 1,146,523; The Dellcrest Children's Centre, 1,490,101; Drop-In Centre Kingston Inc., 468,512; Durham, Regional Municipality of, 322,215; Durhamdale Inc., 659,658; Elizabeth Fry Society, 1.837,067; Family and Credit Counselling Services, 209,067; Family Service Association of Metropolitan Toronto, 159,160; Gifford House, 1,437,152; Golden Opportunities Youth Residence, 1,382,060; Guelph, Corp. of the City of, 121,918; Guelph/Wellington Women in Crisis and Sexual Assault Centre, 287,040; Halton Rape Crisis Centre, 336,692; Halton, Regional Municipality of, 248,378; Hamilton Health Sciences Corp., 200,000; Hamilton-Wentworth, Regional Municipality of, 404,311; Henwood Homes, 489,757; The Hospital for Sick Children Foundation, 200,000; Ininew Friendship Centre, 627,560; Ivik Youth Services Ontario Ltd., 540,626; John Howard Society, 781,870; Joint Forces Operations, 2,435,158; Kairos Community Resource Centre, 724,438; Kenora Sexual Assault Centre, 206,706; Kitchener-Waterloo Sexual Assault Support Centre, 336,286; Lac Seul First Nation Police, 124,325; London, Corp. of the City of, 139,723; Madeira House, 489,590; Metropolitan Toronto, Regional Municipality of, 2,246,178; Mohawk Council of Akwesasne, 564,545; Morton Youth Services, 472,769; Muskoka/Parry Sound Coordinate, 214,941; New Beginnings Inc., 1,193,356; Niagara, Regional Municipality of, 191,555; Nickel Centre Residence for Girls, 286,549; Nipissing District Youth Employment Services Inc., 694,713; Nishnawbe-Aski Police Service, 1,604,582; Onesimus Community Resource Centre, 525,009; Ontario Crime Stoppers Advisory Board, 174,600; Ontario Family Guidance Centre Inc., 408,738; Ontario First Nations Police Commission, 168,000; Operation Springboard, 3,600,284; Oshawa-Durham Rape Crisis Centre, 335,964; Ottawa-Carleton Community Service Order Program, 233,939; Ottawa-Carleton, Regional Municipality of, 439,387; Ottawa General Hospital, 270,000; Ottawa Rape Crisis Centre, 348,270; Peel, Regional Municipality of, 504,961; Peterborough/Kawarthas Victim Crisis Assistance, 120,000; Phoenix for Young Offenders (Ottawa) Inc., 503,122; Pine Hill Youth Residence Ltd., 633,031; Portage Ontario, 1,107,129; Ray of Hope Inc., 758,121; Revelations Group Homes Inc., 420,096; Roebuck Home, 536,366; St. Leonard's Society, 2,036,132; St. Philip's Community Resource Centre, 174,209; St. Vincent de Paul Home, 473,384; The Salvation Army, 4,986,494; Sexual Assault Centre of Hamilton and Area, 2,988,888; The Sexual Violence Support and Information Centre of the Kawarthas, 241,542; Six Nations Council, 153,475; Six Nations Policing Service, 1,002,240; Stonehenge Therapeutic Community, 293,858; Sudbury Sexual Assault Crisis Centre, 277,004; T.A. Patterson and Associates Inc., 480,276; Thunder Bay, Corp. of the City of,

MINISTRY OF THE SOLICITOR GENERAL AND CORRECTIONAL SERVICES — Concluded

121,663; Thunder Bay Physical and Sexual Assault Crisis Centre, 279,028; Timmins and Area Women In Crisis, 313,562; Toronto Rape Crisis Centre, 424,718; U.C.C.M. Police Service Commission, 582,777; Victim Crisis Assistance and Referral Service of Sault Ste. Marie, 158,187; Victim Service Wellington, 1,108,983; W.J. Stelmaschuk and Assoc. Ltd., 1,616,214; Wikwemikong Tribal Police Service, 460,856; Windsor, Corp. of the City of, 218,388; Women's Sexual Assault Helpline and Outreach Services of York Region, 559,426; Y.M.C.A./Community Service Order Program, 181,480; York, Regional Municipality of, 274,842; Accounts under \$120,000—10,786,721.

Statutory (\$10,651,437) Minister's Salary (\$32,997) Hon. Robert W. Runciman April 1, 1997 to March 31, 1998 32,997 Parliamentary Assistant's Salary (\$21,699) Jim Brown April 21, 1997 to March 31, 1998 10,544 Bob Wood April 21, 1997 to March 31, 1998 10,544 Bob Wood April 21, 1997 to March 31, 1998 10,544 Gary Carr April 1, 1997 to April 20, 1997 611 The Ministry of Treasury and Economics Act (\$10,207,569) Sundry Payments 10,207,569 Hearings under the Police Services Act (\$28,809) Sundry Payments 28,809 Payments under the Police Services Act (\$360,363) Sundry Payments 360,363 Sundry Payments 188,238,414 Travelling Expenses 13,925,224 Other Payments 318,637,933 Recoveries (11,006,946) Statutory 1,252,717,495 10,651,437	Total Other Payments	
Hon. Robert W. Runciman	Statutory (\$10,651,437)	
Parliamentary Assistant's Salary (\$21,699)	Minister's Salary (\$32,997)	
Sundry Payments	Hon. Robert W. Runciman April 1, 1997 to March 31, 1998	32,997
Bob Wood April 21, 1997 to March 31, 1998 10,544 Gary Carr April 1, 1997 to April 20, 1997 611 The Ministry of Treasury and Economics Act (\$10,207,569) Sundry Payments 10,207,569 Hearings under the Police Services Act (\$28,809) Sundry Payments 28,809 Payments under the Police Services Act (\$360,363) Summary of Expenditure Voted Salaries and Wages 742,922,870 Employee Benefits 188,238,414 Travelling Expenses 13,925,224 Other Payments 318,637,933 Recoveries (11,006,946) Statutory 1,252,717,495 10,651,437	Parliamentary Assistant's Salary (\$21,699)	
Sundry Payments 10,207,569	Bob Wood April 21, 1997 to March 31, 1998	10,544
Sundry Payments 28,809	The Ministry of Treasury and Economics Act (\$10,207,569)	
Sundry Payments 28,809	Sundry Payments	10,207,569
Payments under the Police Services Act (\$360,363) 360,363	Hearings under the Police Services Act (\$28,809)	
Sundry Payments 360,363 Summary of Expenditure Voted 742,922,870 Employee Benefits 188,238,414 Travelling Expenses 13,925,224 Other Payments 318,637,933 Recoveries (11,006,946) Statutory 1,252,717,495 Statutory 10,651,437	Sundry Payments	28,809
Summary of Expenditure Voted 742,922,870 Employee Benefits 188,238,414 Travelling Expenses 13,925,224 Other Payments 318,637,933 Recoveries (11,006,946) Statutory 1,252,717,495 10,651,437	Payments under the Police Services Act (\$360,363)	
Voted Salaries and Wages 742,922,870 Employee Benefits 188,238,414 Travelling Expenses 13,925,224 Other Payments 318,637,933 Recoveries (11,006,946) Statutory 1,252,717,495 Statutory 10,651,437	Sundry Payments	360,363
Voted Salaries and Wages 742,922,870 Employee Benefits 188,238,414 Travelling Expenses 13,925,224 Other Payments 318,637,933 Recoveries (11,006,946) Statutory 1,252,717,495 Statutory 10,651,437		
Salaries and Wages 742,922,870 Employee Benefits 188,238,414 Travelling Expenses 13,925,224 Other Payments 318,637,933 Recoveries (11,006,946) Statutory 1,252,717,495 10,651,437	Summary of Expenditure	
Employee Benefits 188,238,414 Travelling Expenses 13,925,224 Other Payments 318,637,933 Recoveries (11,006,946) Statutory 1,252,717,495 Statutory 10,651,437		
Travelling Expenses 13,925,224 Other Payments 318,637,933 Recoveries (11,006,946) Statutory 1,252,717,495 Statutory 10,651,437		
Other Payments 318,637,933 Recoveries (11,006,946) Statutory 1,252,717,495 10,651,437	·	
Recoveries		
Statutory		
The state of the s	Statutory	
Total Expenditure, Ministry of the Solicitor General and Correctional Services \$1,263,368,932	Total Expenditure, Ministry of the Solicitor General and Correctional Services	\$1,263,368,932

MINISTRY OF TRANSPORTATION

Hon. Tony Clement, Minister Hon. Al Palladini, Minister

DETAILS OF EXPENDITURE

Voted

Salaries and Wages (\$279,072,408)

Temporary Help Services (\$1,855,234):

Drake International Inc., 198,257; Kelly Temporary Services Ltd., 461,791; Manpower Services Ltd., 128,280; Olsten Staffing Services, 139,905; The People Bank, 230,300; Pinstripe Personnel Inc., 243,968; 1131587 Ontario Ltd., 125,179; Accounts under \$50,000—327,554.

Payments to Other Ministries, Activities and Agencies (\$232,252): Accounts under \$50,000—232,252.

Payments from Other Ministries, Activities and Agencies (\$32,841): Management Board Secretariat, Accounts under \$50,000—32,841.

Note: Recoveries from Other Ministries, Activities and Agencies, (\$2,875,525): Accounts under \$50,000—2,875,525.

Employee Benefits (\$85,043,971)

Payments for: Canada Pension Plan, 5,894,742; Dental Plan, 3,898,191; Employer Health Tax, 5,336,048; Employment Insurance, 8,381,438; Group Life Insurance, 539,871; Long Term Income Protection, 4,235,495; Public Service Pension Fund, 19,593,799; Supplementary Health and Hospital Plan, 4,781,251; Unfunded Liability - Public Service Pension Fund, 11,639,055.

Other Benefits: Attendance Gratuities, 847,612; Death Benefits, 70,700; Maternity/Parental/Adoption Leave Allowances, 1,700,092; Severance Pay, 12,285,089; 2% Payment in Lieu of Benefits, 88,940; Accounts under \$50,000—43,291.

Workplace Safety and Insurance Board, 5,669,295.

Payments to Other Ministries, Activities and Agencies (\$43,003): Accounts under \$50,000—43,003.

Payments from Other Ministries, Activities and Agencies (\$3,941): Management Board Secretariat, Accounts under \$50,000—3,941.

Note: Recoveries from Other Ministries, Activities and Agencies (\$525,911): Accounts under \$50,000—525,911.

Travelling Expenses (\$9,941,585)

Hon. Tony Clement, 367; Hon. Al Palladini, 6,238; J. Hastings, 148; J. Ouellette, 196; J. Rush, 2,840; D.F. Barnes, 14,387; C.E. Bell, 11,392; T. Benzaquen, 10,531; F.R. Blake, 11,199; D.T. Bonnah, 10,767; N.R. Bonot, 12,140; D.R. Brooks, 10,182; L. Brumer, 14,517; K.D. Bryer, 14,613; G.A. Buck, 22,883; C.A. Budgell,10,392; D.R. Buttle, 11,330; D.F.Card, 13,192; P.C. Carroll, 10,994; G.T. Chaput, 11,785; W.H. Charters, 13,421; T.A. Comfort, 10,774; R. Covello, 14,261; J.H. Cowan, 11,215; S. Cripps, 10,341; L.F. Cunningham, 13,336; A. Day, 17,924; G.W. Duffy, 17,759; J.B. Elliott, 10,897; G.J. Fletcher, 15,095; M.G. Forbes, 10,049; P. Gaboury, 12,603; J. Gatto, 10,010; J. Godin, 17,051; W. Green, 12,455; G.D. Grice, 22,622; L.J. Grimes, 11,044; K. Groskopf, 10,308; G.H. Handsley, 10,339; G.A. Headley, 10,961; C.A. Hennum,

16,674; L.J. Hughes, 14,546; P.F. Judson, 10,245; T.J. Kazmierowski, 10,659; E.W. Keen, 16,876; M.E. Kinnear, 12,140; S.D. Kutschke, 11,966; W.W. Lam, 13,952; L.Lambert, 18,591; S.B. Layton, 11,248; D.A. Leckie, 10,448; B.E. Letang, 11,075; K.R. Lyle, 16,107; D.D. Mack, 11,702; E. Manna, 10,127; R. Mantha, 11,640; T. Marinis, 18,354; D.L. McConnell, 10,595; R.K. McIntyre, 18,720; M.H. McKay, 17,464; S.D. Miller, 19,453; D.J. Miln, 12,649; R.P. Mongeon, 14,138; K.E. Moore, 18,772; T.J. O'Neill, 12,438; J.C. Osmond, 10,058; D.H. Peeling, 12,115; C.G. Perry, 10,602; S.P. Philp, 10,392; J.S. Pileggi, 11,124; D.C. Plaunt, 12,253; A.G. Price, 10,852; S.C.J. Radbone, 21,505; O.E. Ramakko, 19,622; R.S. Reel, 10,332; M.A. Roy, 13,692; G.P. Ryan, 16,858; J.D. Shaw, 11,858; J.D. Smith, 11,014; D.E. Sovereign, 17,136; T. Sullivan, 10,680; U.L. Tarini, 10,107; C. Thibeault, 15,042; W.R. Tryon, 13,604; T. Tuinstra, 11,096; J.A. Vaclavek, 10,283; J.R. Vanderlip, 10,696; P. Vecchio, 14,567; J.E. Warkentin, 10,950; M.M. Weir, 14,841; M.A. Wroblewski, 11,837; L. Yaraskavitch, 15,608; J.P. Young, 12,019 Accounts under \$10,000—8,603,288.

Payments to Other Ministries, Activities and Agencies (\$164,417): Labour, 70,309; Natural Resources, 93,402; Accounts under \$10,000—706.

Other Payments (\$2,080,132,969)

Materials, Supplies, etc. (\$947,627,691):

- A. Lamothe (1991) Division De Sintra Inc., 1,244,819; A and D Enterprises, 168,554; A. J. Braun Manufacturing Ltd., 162,534; A. J. Jackson Construction, 98,444; A and M Truck Parts Ltd., 56,936; A. M. Archaeological Associates, 126,244; ARI Canada Ltd., 146,580; AT and T Canada, 463,616; A-Pau Consulting Inc., 78,699; Abitibi-Consolidated Inc., 185,583; Acklands Grainger Inc., 110,160; Adcom Electronics Ltd., 60,422; Advanced Construction Techniques Ltd., 53,450; Advocate Placement Ltd., 127,999; Ago Industries Inc., 62,407; Agra Earth and Environmental Ltd., 236,083; Akzo Nobel Salt Ltd., 164,249; Alexander and Alexander Reed Stenhouse, 332,845; Allan H. Hutchinson Contractors Ltd., 306,389; Allan Newman Trucking, 71,713; Allied Construction Corp., 211,650; All's Trucking, 59,920; Almon Environmental Ltd., 103,042; Altec Industries Ltd., 75,026; Amari Samuel Division of Samuel Son and Co. Ltd., 217,947; Analygas Systems Ltd., 69,831; Kurt W. Anders, in Trust, 1,544,120; Andersen Consulting, 89,362; Anixter Canada Inc., 71,022; Anna's Career Apparel Inc., 50,401; Aon Reed Stenhouse Inc., 72,532; The ARA Consulting Group Inc., 61,840; Archibald Peterson Ltd., 158,953; Archipelago, Township of the, 691,783; Armbro Construction Ltd., 52,802,079; Armitage Construction Co. Ltd., 1,367,430; Armor Construction, 70,654; Armtec Inc., 270,078; Ashwarren International Inc., 252,416; Atlas Fence (1987) Inc., 200,213; Aurostar Inc., 761,198; Avant Imaging and Information Management Inc., 463,412; Azimuth Environmental Consulting Inc., 67,173;
- B. Thomas Bulldozing Inc., 104,410; B & M Delivery Service, 56,291; B.E.S.S. Trucking, 236,980; B.J. Halow and Son Constructors Ltd., 4,662,988; BKP International Office Furniture Brokers Inc., 208,734; Babbco Office Services Ltd., 307,689; Balardo, Anthony, 130,898; Banctec (Canada) Inc., 1,477,299; Bangs Brothers Ltd., 61,672; Bannerman Contracting Ltd., 104,741; Ray Barker, 93,079; Barker Trucking, 130,084; Martin Douglas and Ginger Marie Barkey, 50,239; Barrie Agricultural Society, 388,784; Barrie-View Farms Limited, 179,200; Barwick Service, 56,940; The Base Mapping Co. Ltd., 156,839; Basics Office Products, 76,626; Basil Cox & Sons Ltd., 285,421; Bassett Laudi Partners Inc., 76,351; Stanley and Gladys Bateman, 150,616; Bay Blasting, 61,378; Beam Construction (1984) Co. Ltd., 138,404; Beaucage Holding Ltd., 148,185; Beauparlant Trucking Ltd., 59,170; Marc Beauparlant, 70,444; Beaver Foods Ltd., 74,233; Beaver Road Builders Ltd., 1,360,441; Barry Beckett, 76,236; Beckett's Enterprises, 76,063; Belanger Construction (1981) Inc., 2,375,301; Belko Contracting (Brantford), 530,002; Bell Canada, 2,589,246; Benko Sewer Service, 51,798; John Albert Bennett, 169,984; Bennett Paving and Materials Ltd., 722,586; Marian Bergeron, 229,612; Bestway Truck Centre, 66,318; Bill Sadler Construction, 51,561; Biloski Contractors Ltd., 101,283; Black and McDonald Ltd., 457,396; Blizzard Snowplowing, 56,710; Bob Hendricksen Construction Ltd., 1,097,709; M. and G. Bois, 63,153; Bonlot Construction Ltd., 89,980; Sam Boomhower, 71,446; David Boothby, 54,699; Borall Fence and Guide Rail Contractors Ltd., 50,514; Borden Metal Products (Canada) Ltd., 73,273; Bot Construction Canada Ltd., 42,105,569; Bot Quebec Limitee, 153,500; Bovar Environmental, 57,210; W. D. Bradford, 135,352; Brampton Hydro Electric Commission, 133,830; Bre-Haul Trucking Ltd., 208,827; William Breckon, 63,306; Brennan Paving and Construction Ltd., 890,437; Bridgestone/Firestone Canada Inc. Firestone Division, 57,092; Brinks Canada Ltd., 102,666; Briscoe Construction, 136,269; Dale Brooks, 82,193; Brousseau Contracting Ltd., 105,202; Bruell Contracting Ltd., 537,044; Bruman Leasing Ltd., 96,838; Bruno's Contracting (Thunder Bay) Ltd., 6,855,574; The Bryant Press Ltd., 316,443; Buck's Backhoeing, 61,711; Burlington Hydro, 151,604; Burlington, City of, 276,639; Ira and Candice Burns,

118,962; The Business Depot Ltd., 89,807; Bytch-Ga Adventures, 108,899;

- C. Villeneuve Construction Co.Ltd., 3,486,244; CCL Label, 1,052,261; C. C. Parker Consultants Ltd., 1,065,317; C. C. Poulin Equipment Ltd., 96,784; CD and G Transportation, 219,870; C. H. Heist Ltd., 167,746; C. H. Pearson and Son Excavating and Haulage Ltd., 64,393; C. J. Brown Drilling-Blasting, 60,217; CP Rail Ltd., 54,063; CRL Campbell Construction & Drainage, 482,119; CTI Construction Equipment Inc., 67,802; C.T.Mechanical, 123,684; Caledon, Town of, 54,458; Camaro Enterprises Ltd., 10,657,188; Henry C. Cameron, 74,967; Camroy Construction Ltd., 193,217; Canada Culvert and Metal Products Ltd., 151,202; Canada Post Corp., 2,037,230; Canadian Council of Motor Transport Administrators, 295.311; Canadian National Railway Co., 1,798,624; Canadian Pacific Ltd., 71,998; Canadian Roadway Products, 97,333; The Canadian Salt Co Ltd., 12,977,918; Canadian Scale Co Ltd., 67,711; Canadian Tire Corp., 143,411; Canadian Waste Services Inc.,112,205; Cansel Survey Equipment (Canada) Ltd., 157,526; Cansult Group Ltd., 117,881; Cantech Construction Limited, 774,177; Cantel Inc., 141,071; Capital Paving Inc., 1,926,171; Cargill Salt (Subsidiary of Cargill), 2,976,084; Carl R. Murphy Archaeological Consulting Service, 57,030; Carling, Township of, 61,808; Carlyle Construction Ltd., 102,624; Carr Leiren and Assoc., 74,497; Cartier Construction Inc., 201,848; Cashway Building Centres, 112,710; Castelane Consulting, 51,525; Caswell Trucking Ltd., 101,658; Cathy Clarmo Cartage, 163,646; Cavanagh Construction Ltd., 165,763; Cayuga Materials and Construction Co. Ltd., 1,013,722; Central Gas Ontario Inc., 146,272; Central Ontario Appraisals, 82,370; Chamney Equipment Rental, 59,042; Champion Road Machinery Sales Ltd., 258,561; Champlain Air Surveys Ltd., 76,049; Changepoint Corp., 308,874; Gordon Chapman, 58,043; Chappell Bushell Stewart Barristers Solicitors, 84,869; Charlie Kramer Contracting Ltd., 76,240, Chartwell IRM Inc., 155,521; Choice Computers and Scrap Metal, 59,586; Jocelyn Chouinard, 111,290; Chrysler Canada Ltd., 920,221; Chucky's Trucking, 51,533; Circle P. Paving Ltd., 153,547; Claire and Don Trucking, 70,278; Claire Carriere and Donald Nault, 126,382; Clara Industrial Services Ltd.,1,152,522; Clarington, Muncipality of, 81,923; Clark Management Consultants, 70,440; Ronald Laverne and Barry Arthur Clemens, 165,823; Cliftondale Construction Co. Ltd., 53,245; Cloutier Builders and Supplies Ltd., 63,983; Coco Paving Inc., 520,795; Cole, Sherman and Assoc. Ltd., 3,328,327; Colibri Construction Inc., 455,519; Compass Analysis Canada Ltd., 246,915; Compugen Systems Ltd., 1,496,062; The Computer Media Group, 76,121; Coneco Environmental, 252,322; Conestoga-Rovers and Assoc. Ltd. Consulting Engineers, 81,405; Congress Canada, 86,583; William Conley, 213,992; Connie Auto Repair Inc., 242,942; Consumers Gas Co. Ltd., 143,337; Cooke's Mobile Repair Service, 68,961; The Coopers & Lybrand Consulting Group, 1,897,481; Coote, Hiley, Jemmett Lt, 95,218; Cope Construction Company Division of JGW Holdings Inc., 1,059,236; Copelco Capital Inc., 76,424; Corbett and Young Inc., 65,016; Cordeiro's Auto European Ltd., 7,104,812; Corhe Group Inc., 93,440; Cornell Construction (1971) Ltd., 594,168; Cornwall Gravel Co. Ltd., 8,415,139; Corporate Express Canada Inc., 95,499; Corporate Health Consultants Ltd., 126,807; Corrosion Service Ltd., 50,916; Corush Sunderland Wright Limited, 56,722; Leonard Coughlin, 57,229; Francis H. Courtney, 51,835; Cox Construction Ltd., 4,164,341; Crain-Drummond Inc., 137,615; Crothers Twin Lakes Marina Limited, 109,256; Larry Crowe, 75,360; Cruickshank Construction Ltd., 4,032,175; Culligan West Toronto Ltd., 107,385; Cumming Cockburn Ltd., 223,550; Cummins Ontario Inc., 121,848;
- DBA Engineering Ltd., 160,131; D. Crupi and Sons Ltd., 511,363; D. F. Elliott Consulting Engineers Ltd., 285,625; D. M. Wills Associates Ltd., 629,735; D. Lamothe Northern Ltd., 2,311,478; D. McConnell Construction, 103,771; D and R Electronics Co. Ltd., 153,811; DS-Lea Associates Ltd., 535,597; D. S. Urso Surveying Ltd., 56,780; DST Consulting Engineers Inc., 517,918; Dagmar Construction Inc., 550,690; Dale Intermediaries Ltd., 2,113,095; Roger Hugh and Barbara Mona Daly, 100,982; Data Business Forms, 231,699; Data Repro Com Ltd., 51,663; Davey Tree Expert Co. of Canada Ltd., 103,022; David Brown Construction Ltd., 193,279; David Foley Cartage, 62,907; David Van Zyl Snowplowing, 110,553; Dean Construction Co. Ltd., 263,826; Dearden and Stanton Ltd., 345,125; DeBoer General Contracting, 78,574; Delcan Corp., 3,172,630; Deloitte and Touche, 256,868; Delphi Solutions Inc., 56,727; Dennis Robinson Ltd., 1,009,806; M.E. Denommee, 66,252; Deschenes Construction Ltd., 3,506,348; Diamond Stonebridge Contracting, 188, 253; Dibblee Construction Ltd., 9,944,139; Digital Equipment of Canada Ltd., 72,214; Dillon Consulting Ltd., 1,857,139; Don James and Son Sand and Gravel Excavating, 104,468; Don Lipsit Trucking Ltd., 120,757; Donald H. Wills Construction Ltd., 278,035; Donegan's Haulage Ltd., 115,398; Doug Kelly Excavating, 313,982; Doug Lamothe Trucking, 84,495; Doughty Aggregates (Peterborough) Ltd., 412,663; Ivan Dowdall, 112,999; Ricky George Downes, 119,876; Dudman Construction (1980) Ltd., 228,156; Dufferin Construction Co. of St. Lawrence Cement Inc., 67,273,829; Duke Engineering and Services (Canada) Inc., 113,280; Duncor Enterprises Inc., 357,665; Dunn Paving Ltd., 4,988,414; Dupont Painting Contracting Ltd., 212,608; Durham, Regional Municipality

of, 276,828;

- E.B. Eddy Forest Products Ltd., 119,487; E. Bertrand Trucking Ltd.,134,420; EDS of Canada Ltd., 4,986,940; E. and E. Seegmiller Ltd., 16,236,014; E. and F. Olar Trucking, 65,124; E.J. Williams Surveying Ltd., 86,480; E.L.K. Bushell, 176,308; E. and R. Ferguson Trucking, 106,485; E.S. Hubbell and Sons Ltd., 58,124; E. Savela and Son Contracting Inc., 276,738; E. and W. Blane Trucking and Excavating Ltd., 69,176; Eastern Engineering Group, 80,831; Econolite Canada Inc., 54,957; Ecoplans Ltd., 71,085; EditcommInc., 175,828; Elliott and Associates Professional Technical and Administrative Consulting, 60,585; Elliott Fence and Guide Rail, 102,391; Ellwood Robinson Ltd.,161,677; R. D. Emlyn, 91,114; Energy Resources, 118,969; Engineered Concrete Ltd., 64,680; Engineering Northwest Ltd., 1,381,243; England Naylor Engineering Ltd., 235,067; Entire Reproductions, 131,993; Equipment Sales and Service (1968) Ltd.,113,814; Eres Consultants Inc., 70,163; Eric Rasinaho Contracting, 129,630; Orville and Donna Erven, 76,231; Esri Canada Ltd., 80,998; Ethier Sand and Gravel Ltd., 99,634; Etobicoke, City of, 216,987; Etobicoke Hydro Electric Commission, 307,741; Evans Contracting Ltd., 626,657; Exhibit Choice Canada Inc., 85,050;
- F. and F. Realty Holdings Inc., 230,657; FGC Trucking, 82,836; Facca Construction Co. Ltd., 91,428; Facca Incorporated, 6,413,959; Federated Co-Operatives Ltd., 89,740; Fenco MacLaren Inc., 644,069; Fermar Paving Ltd., 6,286,252; Filion Wakely and Thorup, 60,295; Finn's Trucking, 75,496; Fleetwood Construction, 83,515; Flex-O-Lite Ltd., 508,946; Flow-Kleen Technology Ltd., 147,202; Ted Foisy, 101,416; Orville and Bonnie Folliott, 73,148; Ford Motor Company of Canada Ltd., 1,721,317; Fort Garry Industries, 55,348; Fortran Traffic Systems Ltd., 50,693; Fowler Construction Co. Ltd., 9,987,889; Frank N. Mantello Property Section, 117,678; E. Franzese, 87,426; Allan Fraser, 57,414; Fred E. Prior and Sons Ltd., 322,701; Fred's Trucking, 81,391; Michael John and Susan Mary Freshwater, 136,912; Frontenac, County of, 60,863; Frontier Diesel, 68,669;
- The GH Company (A Division of GH Holdings Corp), 67,338; GSI International Consulting Group, 550,701; G. Steele Haulage, 396,728; G. V. Mitchell Maintenance Ltd., 51,990; G. Wakely Cartage Ltd., 73,579; O.J. Gaffney, 538,334; Gamble Construction Ltd., 7,299,025; Garden River Constructors, 999,200; Garden River Development Corp., 95,802; Garden River First Nation, 5,836,098; Gartner Lee Ltd., 114,533; Gateway Construction and Engineering Ltd., 370,185; Gazzola Paving Ltd., 3,320,132; Francis Geauvreau, 51,385; General Chemical Canada Ltd., 1,183,235; General Electric Canada Inc., 56,063; General Motors of Canada Ltd., 6,396,364; Geo-logic Inc., 143,311; George W. Drummond Ltd., 885,065; Georgian Aggregates & Construction Inc., 2,534,981; Gerald Finlay Construction Ltd., 86,789; Gibson Asphalt Bonding, 423,591; Gibson Contracting (Raymond Gibson), 52,309; Giffels Associates Ltd., 953,092; Gilbertson Enterprises, 1,627,448; Golden Triangle Nursery Inc., 203,274; Golder Associates Ltd., 412,736; Goodfellow Inc., 178,018; Goodreau Excavating Ltd., 263,469; Goodyear Canada Inc., 650,380; Gordon McColgan Haulage/MR Truax Aggregates Ltd., 154,675; Gowling Strathy and Henderson, 140,834; Graham Bros. Construction Ltd., 39,495,393; Grand and Toy Ltd., 707,345; Grange W. Elliott Ltd. Ontario Land Surveyors, 53,428; Grant Paving & Materials Ltd., 10,750,362; Grascan Construction Ltd., 413,617; Gray Brothers Construction Ltd., 74,248; Graydex Ottawa Inc., 236,021; Great Lakes Power Ltd., 345,000; Greer Galloway Group Inc., 1,148,111; Grexton Construction Ltd., 115,942; Grey, County of, 76,577; Gerhard Gottfried Gross and Valentine Gross, 120,818; Grubshack, 76,400; Guelph, City of, 295,732; Guelph Hydro, 92,368; Guild Electric Ltd., 3,367,182; Guillevin International, 52,332; Gung-Ho Computer Consultants Inc., 171,570;
- H. J. Brooks Contracting Ltd., 690,301; H. and R. Noble Construction Ltd., 60,816; H. Sutcliffe Ltd., 628,399; Hacquoil Construction Ltd., 151,454; Hamilton Hydro Electric System, 116,259; Hansler Smith Ltd., 68,167; Harold McQuaker Enterprise Ltd., 97,961; Harold Sutherland Construction, 221,937; Hard Rock Paving Co. Ltd., 3,983,689; Harmer Podolak Engineering Consultants Inc., 141,460; H. Harper Enterprises, 64,941; Harrison Excavating and Pipeline Ltd., 184,862; Hatch Associates Ltd., 189,205; Willard Hayes, 56,437; Hebert McKinley Ramonat, in Trust, 2,602,567; Heddle Marine, 105,971; Henderson Paddon Environmental Inc., 314,719; Henry St. Amant and Sons Construction, 138,139; Heritage Quest Inc., 72,693; Highway Clearing and Guardrail Fencing Ltd., 53,731; Highway Construction Inspection Ontario Inc., 174,000; Hitachi Credit Canada Inc., 1,989,300; Rodney Hogan, 56,926; Holloway Philp Construction Ltd., 808,164; Holt Culvert and Metal Products Ltd., 93,480; Howard Johnson Hotel, 192,242; I. L. Hughes, 59,865; Hummingbird Communications Ltd., 72,327; Huntington Sand and Gravel, 341,237; Huntsville Truck Repairs, 65,482; Huron Construction Co. Ltd., 11,500,618; Husky Oil Marketing Co., 172,721; Hutcheson Sand and Gravel Ltd., 88,827; Hutchinson Smiley Ltd., 149,258;

- IBI Group, 1,229,198; IBIS Products Ltd., 2,322,345; IBM Canada Ltd., 4,072,685; ICG Propane Inc., 411,192; ICS Learning Systems, 94,010; ITX Stanley Ltd., 192,847; Ikon Office Supplies, 69,933; Imperial Oil Ltd., 1,703,816; Infinity Technologies Inc., 73,577; Infoaccess Consulting Group, 99,453; Innovative Municipal Products Inc., 244,786; International Road Dynamics Inc., 254,722; International Road Federation, 63,617.; Integra IT Partners Inc., 166,084; Integrated Maintenance and Operations Services Inc., 5,732,706; Interpaving Ltd., 470,261; Irving Oil Ltd., 411,000;
- J. A. Media Services, 99,278; J. A. Robbins Construction, 217,354; J. B. Contracting, 153,368; J. B. Pedlar Limited, 76,812; J. D. Barnes Ltd., 79,262; J.I. Enterprises, 202,896; J. L. Richards and Associates Ltd., 126,738; J. Mar Line Maintenance Inc., 87,516; J. and P. Bros. and Son Contractor, 82,840; J. and P. Leveque Bros. Haulage Ltd., 1,902,524; J. Provost Contracting Ltd., 50,066; J. and S. Construction Ltd., 177,657; J. S. Sigfusson and Sons Ltd., 87,431; JTJ Contracting (Emo) Ltd., 271,148; Jackal Trades Inc., 238,761; Jacques Whitford Ltd., 248,049; Jagger Hims Ltd., 824,259; James Dick Construction Ltd., 1,762,152; James Gilbert and Sons, 62,115; James Landscaping Co. Ltd., 468,331; Jaykayko, 68,150; Jenstar Ltd., 121,967; Jim Clarida and Sons, 71,540; Jim Nichols Trucking Ltd., 220,117; Jo/Vi Electrical Services, 101,940; John D. Paterson and Associates, 206,026; John Eek and Son Ltd., 1,051,713; John Emery Geotechnical Engineering Ltd., 232,900; John W. Wren Construction Ltd., 160,535; Johnny and Son's Haulage, 180,793; Johnston Bros. (Bothwell) Ltd., 97,658;
- KCM Inc., 79,825; K. J. Beamish Construction Co. Ltd., 9,654,807; K. Smart Associates Ltd., 77,840; Kam Aggregates Ltd., 72,133; Kare-Mor Enterprises Co. Ltd., 171,339; Karhi Contracting, 175,374; Keane Canada Inc., 328,909; Keewaywin First Nation, 170,814; Kellough Pestl Singh Associates Inc., 74,787; Ken Truax Construction Ltd., 114,088; Kenabeek Contractors Ltd., 96,853. Edwin L. Kennard, 135,140; L. J. Kernaghan, 201,567; Keysys Consulting Inc., 136,227; Kilborn's Backhoe Service, 115,920; King Paving and Materials Ltd., 5,075,867; King Truck Centre, 127,016; King, Township of, 69,580; Kingfisher Lake Band, 71,250; Kingston P.U.C., 55,305; Kingston Terminal Properties Ltd., 59,000; Kingston, Township of, 379,287; Kingsway Computing Solutions Inc., 54,314; Kitchener-Wilmot Hydro, 102,807; Zofia Kluska, 192,376. Kodak Canada Inc., 233,907; Kostuch Engineering Ltd., 947,120; KPMG Peat Marwick Thorne, 224,913; Kresin Engineering and Planning Ltd., 226,408; Victor Krstic, estate of, 79,670; Kupper Contracting Ltd., 81,277; Kwik Shred, 444,124;
- L. Brian Swartz Barrister and Solicitor, 79,983; L. J. Pecarski Ltd., 126,707; H. J. Labrash, 78,700; Lafarge Construction Materials, 10,378,332; Lafond Snowplowing and Sweeping, 74,080; Lafrentz Road Services (Ont) Ltd., 600,533; Lakeway Truck Centre Ltd., 87,518; Lancaster Datamark, 165,390; Landmark Builders Ltd., 505,532; Clifford Lang and Gladys Long, 119,397; Gordon and Carol Alice Latham, 134,328; Michael Lavallee, 89,540; Lavis Contracting Co. Ltd., 644,616; The Lawn Salon, 54,738; Lawson Products Inc. (Ontario), 68,645; Learning Tree International, 57,868; Lecol Co. Ltd., 192,191; Ledstar Inc., 3,143,301; Lemar Truck Shop, 321,459; Lempiala Sand and Gravel Ltd., 59,484; Leon Collins Trucking Ltd., 146,646; Leonard Trader Haulage, 58,186; Leroux and Freres Engineering Ltd., 113,093; Letco Ltd., 162,813; D. Levanto, 60,021; Barbara Leveille, 74,891; Darcy Leveille, 166,239; David Leveille, 54,392; Leveque Haulage, 3,750,330; Lincoln, Town of, 136,910; Lindsay, Town of, 490,452; Liqui-Force Services, 156,741; London, City of, 576,438; Looby Construction Ltd., 5,845,992; Louis W. Bray Construction Ltd., 2,062,431;
- MCPD Consultants, 99,800; M. and G. Fencing Inc., 335,591; M. H. Poleline Construction Ltd., 140,727; M. J. Labelle Co Ltd., 1,157,878; ML Roofing, 51,599; M. S. Thompson and Associates Ltd., 55,563; MSO Construction Ltd., 3,072,853; MTE Consultants Inc., 213,115; MTM Restoration and Construction, 391,673; Mac N Sons, 75,884; Macewen Petroleum Inc., 52,766; Monty MacIntyre, 177,625; MacNaughton Hermsen Britton Clarkson Planning Ltd., 73,121; Mandexin Systems Corporation, 110,320; Maple Ridge Aggregates Ltd., 52,527; Marathon Drilling Co. Ltd., 50,333; Maray Construction Ltd., 3,534,330; Margaret Buist Law Offices 50,650; Markham Hydro Electric Commission, 130,360; Marquardts Trucking, 232,258; Marsh and McLennan Ltd., 79,856; Marshall Macklin Monaghan Ltd., 921,134; Merle D. Martin, 105,305; Master Mechanic Downsview, 56,757; Maxim Visual Aids Ltd., 72,098; Chad McCleave, 83,333; Eric McConnell, 54,012; McCormick Rankin and Assoc. Ltd., 3,782,247; R. McCormick and S. Johns, 170,737; McIntosh Hill Engineering Services Ltd., 267,105; McLean Taylor Construction Ltd., 3,288,214; Lorne McMillen, 128,469; McNeely Engineering, 155,760; Media Buying Services Ltd., 588,629; Meridian Mapping Services Ltd., 63,554; Metric Contracting Service Corp., 4,625,681; Metro International Trucks Ltd., 73,087; Meyknecht Lischer Contractors, 204,624; Michelin Inc., 80,137; Microsoft Canada Inc., 108,871; Midland Vegetation Control Inc., 89,121; Midway Gravel Ltd., 71,911; Mig Engineering Ltd., 61,073; Mike Robins Contracting, 92,180; Mill-Am Corporation,

97,980; Miller Contracting, 395,944; Miller Maintenance Ltd., 516,650; Miller Naylor Assoc., 56,945; Miller Paving Ltd., 9,007,324; Miller Thomson, 174,269; Millwick Holdings Ltd., 54,305; Miron Topsoil, 147,703; Mississauga, City of, 203,019; Mississauga Hydro Electric Commission, 472,806; Mister Sealer Corp., 89,097; Mitchell Pound and Braddock Ltd., 236,862; Miwel Construction Ltd., 1,361,621; Mobility Canada, 788,312; Mohawk College of Applied Arts and Technology, 138,821; Moore Business Communication Services, 815,088; Moore Business Forms, 200,601; Brenda Morgan, 485,368; Jean Morissette, 52,981; Morrison Hershfield Ltd., 2,098,538; Morsettes Welding, 242,292; Mose Grading, 73,958; Motorola Canada Ltd., 59,496; Multilek Inc., 67,295; The Murray Group Ltd., 408,160; Murrays Mobile Service Ltd., 91,120; Muskoka Ready Mix, 181,374;

- NAR Environmental Consultants Inc., 169,681; NCR Canada Ltd., 127,695; Colin Neadow, 95,471; Nedco, Division of Westburne Industrial Enterprises Ltd., 50,195; Nedow Construction, 365,101; Neil Flegg Cartage, 348,148; J. Neniska, 495,227; Nepean Hydro, 458,648; New Tecumseth, Town of, 10,068,727; Newcourt Financial, 110,930; Newstar Technologies Inc., 127,615; Niagara Crack Sealing, 277,761; Niagara Falls, City of, 339,455; Niagara Falls Hydro Electric Commission, 66,990; Niagara Paint Inc., 192,479; Niagara, Regional Municipality of, 751,587; Niagara Supplies and Service, 107,420; Nor Building Enterprises Ltd., 66,264; Nor Eng Construction and Engineering Inc., 501,121; Norjohn Limited, 337,541; Norm's Mobile Welding, 52,966; North Bay Hydro Electric Commission, 166,932; The North West Company Inc., 162,567; North York, City of, 189,824; North York Hydro, 267,164; North-West Lines Ltd., 385,169; Northern Road Development Corp., 5,869,965; Northern Telephone Ltd., 147,768; Randy Northey, 65,665; Northland Bitulithic Ltd., 2,898,368; Northland Engineering Ltd., 1,789,249; Northland Petroleum Ltd., 225,357; Northwest Grading, 60,550; Northwest Petroleum Equipment Ltd., 63,791; Norway Asphalt Ltd., 343,469; Novax Industries Corp., 272,596;
- OCE-Canada, Inc., 85,192; O'Neill Construction, 84,911; Oakville Hydro-Electric Commission, 87,608; Oakville, Town of, 72,600; Oliver Mangione McCalla and Associates, 241,365; Omer Godmaire Exc. Ltd., 57,019; Ontario Good Roads Assoc., 64,640; Ontario Hydro, 3,770,446; Ontario Northland Telecommunications, 2,297,105; Ontario Northland Transportation Commission, 564,018; Ontario Safety League, 55,647; Ontario Snowmobile Safety Commission, 61,895; Ontario Trucking Assoc., 73,031; Ontario Realty Corporation, 14,223,627; Onyx Computers Inc., 98,944; Orillia, City of, 529,865; Leon Orza, 52,934; Oscar Jones Grader Rental, 278,830; Osler Paving Ltd., 663,739; Ottawa Hydro, 102,141; Ottawa South Truck Centre Ltd., 52,570; Ottawa Carleton, Regional Municipality of, 126,610; Owen King Ltd., 843,455; Owl-Lite Rentals, 50,661;
- P. J. W. Van Zyl and Sons Ltd., 97,958; Page Trucking, 181,989; Paragon Engineering Ltd., 484,537; Parry Sound, Town of, 139,257; Paul Dawson Tree Farms, 75,674; Pave-Tar Construction Ltd., 163,729; PC Place + , 78,457; Pecarski Paving Ltd., 218,417; Pedersen Construction Inc., 105,749; Pedlar and Leith Trucking, 144,465; Peel, Regional Municipality of, 977,716; Penn-Co Construction Canada Ltd., 401,020; People Soft Inc., 520,690; Pet-Ay-Ka-Win Development Corp., 64,803; Peter Kiewit & Sons Co. Ltd., 126,091; Petersen's Store, 162,849; Peto-MacCallum Ltd., 115,471; Petro-Canada Products, 1,291,187; Philip Services Corp., 61,057; Philips Planning and Engineering Ltd., 545,870; Phonettix Intelecom, 60,812; Picard Industries Inc., 118,111; Fred Picavet, in Trust, 120,600; Pickering Hydro, 119,848; Pinnacle One Canada Ltd., 207,280; Pioneer Construction Inc., 11,479,125; Pioneer Petroleums, 106,342; W. Pitfield, 68,870; Pitney Bowes of Canada, 274,705; Pitney Bowes Postage by Phone, 283,800; Polefab Inc., 64,630; Poplar Hill Band, 118,302; Murray Popp, 67,647; Pothole Patchworks, 84,905; Powassan Development Ltd., 52,721; Powell Contracting Ltd., 1,073,032; Kenneth Harvey Preston, 91,706; Larry Prevost, 167,201; Scott and Linda Primo, 287,277; The Printing Corporation Inc., 453,211; Wilson Prockiw, in Trust, 1,159,496; Proctor and Redfern Ltd., 2,081,109; Productivity Point International, 105,318; Professional Computer Consultants Group Ltd., 1,071,569; Professional Engineers Ontario, 137,610; Progestic International Inc., 406,350; Prototype Incorporated, 134,995; Provincial Maintenance, 51,835; Public Works Government Services Canada, 372,189; Purolator Courier Ltd., 587,208; Eric H. Pyhtila, 57,852;
- R. Dampier Timber Inc., 50,213; R.G.T. Clouthier Construction Ltd., 386,728; R. Koski Trucking, 59,583; R. M. Belanger Ltd., 184,361; R. McLeod Trucking, 72,972; R and N Maintenance, 327,696; R. Sabourin Haulage, 63,946; R. S. Hardy Road Builders (Eastern) Ltd., 179,053; R. V. Anderson Associates Ltd., 461,999; R. Veley Trucking, 64,449; Rainone Construction Ltd., 1,182,067; Ram Imaging Products Inc., 95,361; Rand Technologies, 146,641; Diana Rason, 100,057; Ray Ecclestone Haulage, 147,641; Receiver General for Canada, 1,875,830; Reichert Trucking, 82,793; Reid and

Associates (1994) Ltd., 81,998; John K. Reinert, 83,158; Resap Ltd., 64,381; Jeffrey and Patricia Rhiness,125,449; Richard's Sweeping, 64,589; Rick's Haulage, 313,859; Ricoh Canada Inc., 166,673; Riverside Aggregates, 137,842; Yves Rivest, 93,479; Road Savers Ontario Ltd., 154,509; Roadware Corp., 261,066; Roadway Controls Division of 1178391 Ont. Inc., 94,066; Robert Case Construction, 123,645; Robert J. Ashford and Associates Inc., 216,132; Robert M. Martin Engineering and Project Management Inc., 195,550; Roberts Haulage Ltd., 286,409; Robinson Haulage, 215,477; Rod Wessell and Son, 54,678; Rosena Roehl, 112,090; Rogers Canguard Inc., 76,180; Rogers Cantel Inc., 268,231; Rolling Lake Holdings Ltd., 550,886; Roly's Service Station, 52,615; Roma Fence Ltd., 455,274; Ronald A. Cooney Haulage Ltd., 85,939; Ronen Publishing House Inc., 113,563; Roto-Mill Services Ltd., 636,486; Reginald Roy, 102,662; Royal Fence Ltd., 109,489; Royal Lepage, 119,141; Royel Paving Ltd., 2,451,859; Runnymede Development Corp. Ltd., 91,700; Cornelis B. and Alida M. Rutte, 57,825;

- S. D. Smith Drilling Co. Ltd., 187,562; S. Franzese Trucking Ltd., 102,721; SHL Learning Technologies, 160,280; SHL Systemhouse, 4,758,571; S. and W. Resmer Gradall Rental, 184,959; Safety Kleen Canada Inc., 55,469; St. Catharines Hydro, 74,056; St. Lawrence & Hudson Railway, 511,446; St. Thomas, City of, 60,991; Sam Danford and Sons Equipment Ltd. Rentals, 134,927; Sandy Lake Community Development Services Ltd., 82,616; Gene and Marcia Sanvido, 278,440; Saskatchewan Opportunities Corporation, 615,400; E. Saunders, 59,259; Scarborough Public Utilities Commission, 237,883; Scotts Excavating, 52,119; Sentinel Traffic Equipment, 57,528; Shaheen and Peaker Ltd., 70,530; Shear Law Offices, 74,052; Shell Canada Ltd., 1,808,202; B. and F. Shier, 322,285; Shipp Corporation Ltd. and 272392 and 272393 Ontario Ltd., 1,656,822; Shiu and Associates Inc., 159,262; Siemens Electric Ltd., 68,929; Sifto Canada Inc., 19,365,141; Sigfusson Northern, 147,462; Simcoe Carden Developments Ltd., 89,686; Sintra Inc., 681,779; The Sisters of St. Joseph (Toronto), 56,206; Skyway Reprographics, 73,854; Slate Falls Nation, 109,981; Smiths Construction Co. Amprior Ltd., 5,152,566; Snyder Dueck Sauer and Jutzi, in Trust, 51,758; John Wilfred Snyder, 187,663; Softchoice, 53,947; Solar Data Services Ltd., 61,298; Soloway Wright, in Trust, 4,198,615; Southfork Excavating, 1,380,236; Donald Maxwell Spence, the estate of, 75,066; Stacey Electric Co. Ltd., 300,357; Standard Auto Glass, 87,742; Standard Industries Ltd., 303,968; Stanley Consulting Group Inc., 106,909; Starfield Consulting, 64,853; Steed and Evans Ltd., 962,626; Stephens and Rankin Inc., 8,200,922; Iris Arlene Stevens and Angela Arlene Porterfield, 236,887; Stinson Equipment Ltd., 117,384; Stone and Webster Canada Ltd., 118,154; Storage Systems Construction Corp., 2,280,242; Strata Engineering Corp., 538,848; Stream International Canada Ltd., 249,112; Summer Beaver Band, 53,551; Sun Life Assurance Company of Canada, 76,609; Sun Microsystems of Canada Inc., 74,462; Sunexpress Inc., 103,028; Superior Petroleum, 66,712; Surface Systems Inc., 128,571; Surgenor Truck Centre, 70,030; Swansea Computer Specialists Ltd., 318,528; Synectics Transportation Consultants Inc., 97,734; Synre Voice, 53,897;
- T. Avery Construction, 63,041; T. Bell Transport Inc., 101,700; TCG Materials Ltd., 246,852; T. G. Carroll Cartage Ltd., 127,307; TLW Enterprise Inc., 67,972; Taggart Construction Ltd., 6,860,374; Eva Tane, 277,154; Tarcon Ltd., 2,993,335; Tarmac Canada Inc., 2,373,767; Tarmac Minerals, 15,552,201; James Harvey and Grace Taverner, 116,956; Elizabeth Anna Taylor, 471,812; Teck Northern Roads Ltd., 652,634; Teranorth Construction and Engineering Ltd., 2,273,835; Terra Surveys Ltd., 89,888; Terraspec, 79,968; Terrio Road Marking, 351,252; Thorold Hydro, 312,192; Thunder Bay, City of, 115,305; Thunder Bay Communications, 75,177; Thunder Bay Harbour Improvements, 201,498; Thunder Bay Hydro, 79,955; Thunder Bay Multi Trades Inc., 152,829; Thunder Bay Testing (1995) Ltd., 105,566; Thunder Crete Stamping, 128,868; Wendel and Maria Tickert, Anna V. Wiltschko and Emil Ticker, 51,000; Tierney's (London) Ltd., 64,900; Gilford R. Tilson, 94,213; Today's Business Products Ltd., 176,001; Paul Toohey, 83,178; Topping Electronics Ltd., 292,191; Tordiff Communications Inc., 69,807; Toromont Industries Ltd., 120,371; Toronto, Regional Municipality of, 354,075; Toronto, University of, 87,933; Totten Sims Hubicki Associates (1981) Ltd., 3,799,338; Towland (London) 1970 Ltd., 1,360,255; Towland-Hewitson Construction Ltd., 20,538,568; Toyota Canada Inc., 358,843; Tracks and Wheels Equipment Brokers, 96,138; Trademark Safety Inc., 179,254; Transenco Ltd., 409,235; Transportation Assoc. of Canada, 153,029; Transworld Paper Ltd., 173,451; Total Roadway Engineering Corp., 23,965,618; Donat Tremblay, 83,047; Triton Engineering Services Ltd.,121,700; TREC Trow Consulting Engineers Ltd.,1,218,087; Trow Ontario Ltd. Consulting Engineers, 124,975; Tulloch Surveying & Engineering, 450,847; Tyke's Road Preservers, 59,662;
- UPI Guelph Propane, 87,490; Ultramar Canada Inc., 132,356; Uma Engineering Ltd., 1,374,255; Underground Services (1983) Ltd., 413,173; The Uniform Group Inc., 122,924; Union Gas Ltd., 232,292; Unisource Canada Inc., 78,017; United Horticulture Supply, 51,616; Utility Installation Ltd., 249,479;

- V. B. Cook Co., Ltd., 736,410; VCH Excavating, 81,269; Valleau, Steve, 73,231; Valley Heights Mobile Ltd., 93,220; Van Bree Drainage & Bulldozing Ltd., 69,887; Vanderweyden Landscaping, 59,720; Vaughan, City of, 132,693; Vaughan Hydro Electric Commission, 462,168; Venture Ford Sales Ltd., 106,286; Versa Management Systems Ltd., 92,229; Vice & Hunter, in Trust, 3,847,908; Virtual Improvement Company, 51,356;
- W. P. Green and Sons Ltd., 510,529; L. Wadge, 128,099; William Wadge, 96,312 Wajax Industries Ltd., 59,999; Wali Technical Services, 68,095; Warren Bitulithic Ltd., 926,661; Warren Paving Limited, 1,733,505; Wasaya Airways Ltd., 103,309; Waterloo, Regional Municipality of, 67,298; Waterloo, University of, 594,364; Watermaker Inc., 218,494; Watermaker North, 181,615; Webequie Indian Band, 96,666; Roger E. and Mary Anne Weber, 126,728; Weinmann Electric Ltd., 2,795,826; Welland Hydro Electric Commission, 63,237; Wesco Distribution-Canada Inc., 161,385; Westburne Ruddy Electric Wholesale Co. Ltd., 62,586; Weston Produce Holdings Inc., 208,565; White's Trucking, 98,921; Whitesand First Nation, 90,272; Lance Wight, 108,351; Wilco Landscape Contractors Ltd., 193,585; Wilfrid Paiement and Sons, 79,353; William Day Construction Ltd., 138,241; William H. Stewart Trucking, 165,806; Wimpey Minerals Canada, 2,963,229; Windsor, City of, 183,791; Winslow-Gerolamy Motors Ltd., 57,013; Winter Associates Ltd., 104,731; Winter Summer Maintenance Ltd., 66,869; Winters Aggregate Ltd., 77,720; Wm R. Walker Engineering Inc., 386,607; Woodbine Pavement Marking Ltd., 87,523; Woodbury Trucking., 99,365; Woodington Systems Inc., 97,437; Woodtown Developments Limited, 100,729; World Weatherwatch, 119,626; Worldwide Security Ltd., 59,274;

Xerox Canada Ltd., 386,045;

Yveroy Enterprise, 50,677;

Joe Zeagman, 70,907;

3M Canada Inc., 556,773; 4 Office Automation Ltd., 266,010; 1005120 Ontario Inc. o/a Bell Enterprises, 99,922; 1124014 Ontario Ltd o/a Lloyd Contracting, 183,140; 1131587 Ontario Ltd., 319,829; 1199728 Ontario Inc. c/o Hopper Contracting, 53,281; 1218624 Ontario Limited, 111,216; 340631 Ontario Ltd o/a G. and G. Service, 62,008; 408761 Ontario Limited o/a Leroy Construction, 117,125; 539764 Ontario Inc. o/a Kamphof Construction, 53,645; 563181 Ontario Ltd., 58,005; 636890 Ontario Ltd. J. Ross Anderson, 274,861; 673470 Ontario Ltd., 251,274; 728184 Ontario Ltd., 675,390; 733434 Ontario Ltd. North Land Enterprises, 208,933; 786280 Ontario Inc o/a Prpich Forestry and Construction, 130,020; 843569 Ontario Inc., 205,141; 900326 Ontario Inc. Carlson Contracting, 168,920;

Accounts under \$50,000-36,685,226.

Payments to Other Ministries, Activities and Agencies (\$23,822,221):

Attorney General, 2,031,312; Community & Social Services, 200,545; Environment, Energy, 68,037; Finance, 79,115; Management Board Secretariat, 16,119,458; Natural Resources, 79,688; Solicitor General & Correctional Services, 5,064,321, Accounts under \$50,000—179,745.

Payments from Other Ministries, Activities and Agencies (\$831,115): Management Board Secretariat, 831,115.

Note: Recoveries from Other Ministries, Activities and Activities (\$190,266,254): Accounts under \$50,000—190,266,254.

Grants, Subsidies, etc. (\$1,132,505,278):

Grants (\$562,687):

Transportation Association of Canada, 307,772; Accounts under \$120,000—254,915.

Subsidies (\$1,131,942,591):

Subsides - Cities/Towns/Villages (\$335,448,063):

Ajax, 1,370,323; Alexandria, 325,650; Amherstburg, 311,074; Aurora, 132,364;

Bancroft, 760,744; Barrie, 2,475,558; Belleville, 1,358,179; Brampton, 8,868,754; Brantford, 2,347,284; Brockville, 453,927; Burlington, 5,109,771;

Caledon, 478,300; Cambridge, 2,024,186; Campbellford, 2,833,676; Chatham, 261,202; Chatham-Kent, 535,247; Cobourg, 277,238; Cochrane, 180,793; Collingwood, 375,674; Cornwall, 3,026,528;

Dryden, 853,938; Durham, 176,656;

Eganville Village, 615,941; Elliot Lake, 1,005,925; Erin, 864,000; Espanola, 250,945;

Forest, 207,620; Fort Frances, 481,598;

Geraldton, 1,842,750; Goderich, 618,507; Guelph, 4,992,015;

Haileybury, 400,358; Halton Hills, 291,714; Harriston, 1,304,000; Hastings, 180,139; Havelock, 216,000; Hawkesbury, 2,236,513; Hearst, 277,580;

Ingersoll, 582,340; Iroquois Falls, 455,850;

Kearney, 1,911,450; Kenora, 165,314; Kingston, 4,197,701; Kingston Maclean House, 221,450; Kingsville, 531,400; Kirkland Lake, 739,866; Kitchener, 6,059,406;

Lasalle, 200,862; Learnington, 204,548; Lindsay, 1,013,434; London, 22,966,635;

Madoc, 140,780; Marathon, 142,400; Markdale, 264,295; Markham, 4,078,912; Massey, 564,250; Merrickville, 324,000; Midland, 233,430; Mildmay, 232,942; Milton, 200,179; Mississauga, 60,454,021; Mitchell, 196,903;

Newmarket, 1,603,279; Niagara Falls, 1,913,146; North Bay, 3,549,376;

Oakville, 3,678,789; Orangeville, 438,121; Orillia, 955,938; Oshawa, 3,568,279; Owen Sound, 597,473;

Paris, 462,751; Parkhill, 133,053; Pembroke, 366,646; Perth, 252,211; Peterborough, 3,675,400; Pickering, 1,779,101; Port Elgin, 164,092;

Quinte West, 1,268,413;

Rainy River, 673,291; Renfrew, 141,990; Richmond Hill, 1,860,201; Sarnia, 922,838; Sarnia-Clearwater, 1,160,080; Sault Ste Marie, 3,055,819; Sioux Lookout, 181,000; Separated Town of Smith Falls, 2,792,200; Smooth Rock Falls, 304,000; Southampton, 193,915; St Catharines, 3,507,849;St Thomas, 1,441,486; Stoney Creek, 279,600; Stratford, 2,191,985; Sudbury, 4,273,843;

Thunder Bay, 8,180,306; Tillsonburg, 194,791; Timmins, 5,015,810; Toronto, 96,892,280; Tweed, 1,123,002;

Valley East, 179,749; Vaughan, 2,596,577;

Walkerton, 327,233; Wallaceburg, 265,627; Wasaga Beach, 248,313; Waterloo, 1,347,405; Welland, 2,005,832; Whitby, 3,339,939; Wiarton, 216,912; Windsor, 8,121,805; Wingham, 281,526; Woodstock, 1,114,268; Wyoming, 205,484.

Subsidies - Counties (\$176,608,720):

Brant, 2,593,845; Bruce, 1,243,165; Dufferin, 5,136,700; Elgin, 2,414,580; Essex, 7,040,850; Grey, 2,585,500; Haliburton, 2,485,050; Hastings, 2,418,750; Huron, 4,293,425; Kent, 11,384,165; Lambton, 3,483,200; Lanark, 3,543,600; Leeds & Grenville, 4,765,975; Lennox & Addington, 2,400,710; Middlesex, 12,578,295;

Northumberland, 14,235,310; Oxford, 9,664,625; Perth, 4,553,670; Peterborough, 13,262,016; Prescott & Russell, 3,771,300; Prince Edward, 2,834,895; Renfrew, 8,495,765; Simcoe, 16,778,825; Stormont Dundas & Glengarry, 8,354,585; Victoria, 16,017,274; Wellington, 10,272,645.

Subsidies - Indian Reserves (\$937,400):

Chippewas of Nawash Band, 149,000; Six Nations Council, 429,200; Walpole Island First Nation, 204,700; Wikwemikong Unceded Indian Reserve, 154,500.

Subsidies - Regional Municipalities (\$443,634,623):

Durham, 704,730; Frontenac Management Board, 435,965; Haldimand-Norfolk, 2,307,870; Halton, 12,256,129; Hamilton Wentworth, 42,248,671; Muskoka, 10,700,470; Niagara, 6,217,260; Ottawa Carleton, 83,201,149; Peel, 6,226,366; Sudbury, 7,600,700; Metropolitan Toronto, 264,714,269; Waterloo, 3,042,811; York, 3,978,233.

Subsidies - Townships (\$14,484,857):

Amherst Island, 986,700; Atikokan, 161,918; Black River-Matheson, 445,169; Brethour, 588,855;Central Frontenac, 4,287,650; Chapleau, 211,527; Clearview, 121,300; Dysart Bruton 501,290; Ear Falls, 144,900; Frontenac Islands, 1,783,894; Kingston, 248,408; Loyalist, 284,340; Manitouwadge, 136,890; Michipicoten, 133,681; Nakina, 169,374; North Frontenac, 2,270,545; Norwich, 262,666; Palmerston and North & South Canonto, 220,350; South Frontenac, 639,950; Springwater, 205,279; Terrace Bay, 144,900; Uxbridge, 535,271.

Subsidies - Others (\$149,331,126):

Buffalo & Fort Erie Public Bridge Authority, 538,275; Go Transit, 145,466,950; Metro Treasurer, 157,508; Minister of Finance, 410,000; MTO in trust for IRF Meeting, 410,000; Syntonic Technology Inc., 433,357; Toronto Buttonville Airport (Markham) Inc., 1,741,107; Toronto Transit Commission, 173,929.

Accounts under \$120,000-6,914,918.

Payments to Other Ministries, Activities and Agencies (\$4,582,884): Municipal Affairs, 4,582,884.

Note: Recoveries from other Ministries, Activities and Agencies (\$1,144,887).

Statutory (\$44,152)

Minister's Salary (\$32,997)


Hon. Tony Clement October 10, 1997 to March 31, 1998	15,640
Hon. Al Palladini	17,357

Parliamentary Assistant's Salary (\$11,155)

John Hastings	10,544
Jerry Quellette	

Summary of Expenditure

<u> </u>	2,259,378,356 44,152
	2 250 270 256
(194,812,577)	
2,080,132,969	
9,941,585	
85,043,971	
279,072,408	
	85,043,971



OFFICE RESPONSIBLE FOR WOMEN'S ISSUES

Hon. Diane Cunningham, Minister

DETAILS OF EXPENDITURE

Voted

Salaries and Wages (\$3,082,089)

Temporary Help Services (\$72,351): Accounts under \$50,000—72,351.

Payments to Other Ministries (\$421,750):

Health, 136,605; Solicitor General and Correctional Services, 248,449; Accounts under \$50,000—36,696.

Employee Benefits (\$712,080)

Payments for: Accounts under \$50,000-190,184.

Other Benefits: Accounts under \$50,000—56,805.

Payments to Other Ministries (\$250,717): Accounts under \$50,000—250,717.

Travelling Expenses (\$39,245)

Hon. D. Cunningham, 2,688; Accounts under \$10,000—36,557.

Other Payments (\$14,772,752)

Materials, Supplies, etc. (\$2,396,583):

Ministries: Attorney General, 100,000; Ontario Realty Corporation, 403,215; Accounts under \$50,000—1,893,368.

Grants, Subsidies, etc. (\$12,376,169):

Ministries: Attorney General, 536,000; Citizenship, Culture and Recreation, 1,580,522; Community and Social Services, 1,748,063; Education and Training, 2,272,336; Health, 1,962,987; Northern Development and Mines, 295,494; Office of Francophone Affairs, 423,624; Solicitor General and Correctional Services, 1,778,055; Accounts under \$120,000—1,779,088.

OFFICE RESPONSIBLE FOR WOMEN'S ISSUES—Concluded

Statutory (\$NIL)

Minister's Salary (\$NIL)

Hon. Diane Cunningham April 1, 1997 to March 31, 1998		
Summary of Expenditure		
Voted		
Salaries and Wages	3,082,089	
Employee Benefits	712,080	
Travelling Expenses	39,245	
Other Payments	14,772,752	
Total Expenditure, Office Responsible for Women's Issues		\$18,606,166