MINISTRY OF AGRICULTURE, FOOD AND RURAL AFFAIRS

Hon. Elmer Buchanan, Minister

DETAILS OF EXPENDITURE

Voted

Salaries and Wages (\$88,843,852)

Temporary Help Services (\$1,209,981):

Kelly Temporary Help Services, 56,227; Management Board Secretariat, 928,847; Pinstripe Personnel Inc., 85,064; Accounts under \$44,000—139,843.

Less: Recoveries from Other Ministries (\$413,955): Environment and Energy, 136,421; Management Board Secretariat, 277,534.

Employee Benefits (\$22,051,583)

- Payments for: Canada Pension Plan, 1,513,735; Dental Plan, 856,975; Employer Health Tax, 1,864,594; Group Life Insurance, 191,847; Long Term Income Protection, 1,043,560; Public Service Pension Fund, 6,498,417; Supplementary Health and Hospital Plan, 951,845; Unemployment Insurance, 2,865,580; Unfunded Liability—Public Service Pension Fund, 2,635,782.
- Other Benefits: Attendance Gratuities, 550,233; Death Benefits, 13,494; Early Retirement Incentive, 899,146; Maternity Leave Allowances, 482,518; Severance Pay, 1,402,869; Miscellaneous Benefits, 92,951.

Workers' Compensation Board, 286,515.

- Payments to Other Ministries (\$91,549): Management Board Secretariat, 71,951; Accounts under \$44,000—19,598.
- Less: Recoveries from Other Ministries (\$190,027): Accounts under \$44,000—190,027.

Travelling Expenses (\$3,108,328)

Hon. Elmer Buchanan, 3,603; P. Klopp, 2,392; R. Burak, 8,212; P.M. Angus, 12,779; D. Beattie, 17,484; B.T. Bell, 8,273; P.K. Blay, 15,244; R. Brown, 9,130; P.J. Butler, 12,842; R.J. Butts, 8,355; L.L. Davies, 9,353; S.J. Delafield, 9,726; E.J. Dickson, 12,530; J.F. Drysdale, 9,357; C.R. Dukelow, 9,510; R. Forrest, 15,279; R. Fortin, 11,155; J.J. Gardner, 18,149; I.G. Giddings, 8,645; P.W. Glenney, 8,143; C.L. Goubeau, 12,885; H. Harricharan, 8,314; N. Harris, 11,443; F.R. Hayward, 23,775; M. Higa, 14,219; D.G. Hope, 8,910; G.A. Howlett, 11,241; S. Humphries, 10,468; K. Knox, 8,622; M.K. Loh, 28,661; W. Malcolm, 8,134; J. Mazzei, 9,313; G.W. Mccaw, 8,364; I.E. McLaughlin, 8,511; J.E. Mclellan, 8,213; M.J. Paulhus, 15,637; R.E. Pellett, 8,185; C. Peloquin, 9,482; J.F. Potter, 8,393; P.J. Prochazka, 8,594; R.G. Quinton, 10,161; R. Rangai, 8,842; T.D. Rau, 9,028; J.K. Reesor, 8,329; J.R. Sandever, 8,608; R.E. Seguin, 13,945; A.J. Stampfer, 16,503; E. Suzich Jr., 9,141; P.M. Waters, 11,363; Accounts under \$8,000—2,570,883.

Other Payments (\$378,224,388)

Materials, Supplies, etc. (\$53,144,238):

Action Plus Software Inc., 61,592; Adcom Electronics Limited, 138,749; Alexander and Alexander, 78,976; Alfred, Village of, 99,798; All Round Building Services Inc., 47,306; Amsco Canada

MINISTRY OF AGRICULTURE, FOOD AND RURAL AFFAIRS - Continued

Inc., 48,932; Arie Schenkar and Associates Inc., 174,609; Artech Millwrights Ltd., 113,648; Automated Compliance System Inc., 226,666; Automed Inc., 67,805; Banyan Systems Incorporated, 83,507; Baxter Corporation, 187,591; Bell Canada, 1,381,444; Bit Byte Nibbling, 50,538; Blewett Printing, 65,618; Business Management Services Corp., 311,739; CM Inc., 418,431; Caledon Laboratories Ltd., 77,536; Canada Post Corporation, 669,594; Canadian Corps of Commissionaries, 114,929; Canberra Packard Canada Ltd., 347,743; Cantel, 65,065; G. Carriere. 85.615: Cecconi/Simone Inc., 262,347: Chrysler Canada Ltd., 408,755: Commission Hydro Electrique D'Alfred, 121,577; Compugen Systems Ltd., 1,156,199; Continental Janitorial Service, 51,671; Contractors Network, 97,467; Coulter Electronics of Canada, 87,075; D. Grant and Sons Limited, 78,876; DGS Information Consultants, 54,237; Visual Communications, 99,576; DRT Systems International, 96,628; Dale DMG Intermediaries Ltd., 51,364; Data Technologies Inc., 215,493; Di Associates Inc., 157,080; Dun and Bradstreet Software, 62,684; Ebert Welding Ltd., 65,813; Exicon Systems, 216,860; F. Jonkman and Sons Ltd., 183,876; FMMS Computer Services, 80,220; Fisher Scientific Limited, 339,259; Fisons Instruments Inc., 428,871; Food Marketing Institute, 65,866; Ford Motor Company of Canada Ltd., 86,334; Foss Food Tech Canada Inc., 432,115; Frey Brothers Limited, 209,325; GE Capital Canada Leasing Inc., 242,376; G.M. Mclean Architect, 227,928; Glenerin Inn. 68.235; B.J. Goodal. 57.917; Grand and Toy Limited. 146.762; Green Valley Farms Inc., 70,418; H.W. Haufe Consultants, 85,940; The Hamilton Board of Education, 46,915; Hart and Associates, 49,000; Hewlett Packard (Canada) Ltd., 391,582; R. Hiel, 44,926; High Quality Computer, 72,580; Hitner Starr Associates, 46,587; D. Hodgins, 47,357; Holiday Inn, 58,422; Hurley Printing Company, 96,223; Huron Tractor Ltd., 44,198; Idexx Laboratories Inc., 52,734; Impag Marketing, 86,620; Imperial Press Limited, 47,355; Information Systems Management, 126,983; Information Technology, 79,625; Integrated Cable Systems Inc., 169,700; Inter-City Papers, 155,721; Inter-City Welding Supplies Ltd., 52,122; Intervet Canada Ltd., 59,879; J and D Systems Inc., 103,750; J.P. Haynes and Associates Inc., 119,186; J.T. Bangs Construction Ltd., 73,623; Jones Feed Mills Ltd., 96,247; Karstan Communications Inc., 80,542; Kodak Canada Inc., 45,591; Landis and Gyr Powers Ltd., 60,423; Leco Instruments Limited, 64,250; Leica Canada Inc., 227,682; Listowel Feed Mill (1988) Ltd., 337,711; Magna Informatics, 88,175; Man-Tech Associates Inc., 49,410; Maple Grove (Kemptville) Ltd., 83,961; Mario Contract Cleaning, 85,900; Marketing Promotion Group, 212,693; Marriott Corporation of Canada Ltd., 49,709; McCaustlin Installations Inc., 96,239; B. McCulloch, 57,939; Media Buying Services Ltd., 2,544,356; Meyer Service and Supply Ltd., 48,967; Milton Hydro Electric Commission, 86,248; Ministries: Attorney General, 854,387; Economic Development and Trade, 1,216,537; Management Board Secretariat, 4,917,386; Mobility Canada, 93,206; Mycon Construction, 220,707; Nielsen Marketing Research, 110,464; Nissei Sangyo Canada Inc., 45,328; Northern Telephone Limited, 50,477; Nutritional Management Services Ltd., 148,151; Oldfield Ltd., 51,790; Ontario Hydro, 60,128; Ontario Milk Marketing Board, 84,217; P. Lawson Travel, 76,631; Perkin Elmer (Canada) Ltd., 83,266; Petro Canada, 105,319; Phoenix Information Systems Ltd., 104,445; Pinder's Security Products, 73,631; Pitney Bowes of Canada Ltd., 153,400; Postage By Phone, 245,424; Praxis International Inc., 114,864; Price Waterhouse, 139,165; Primax Data Products, 192,324; Professional Testers Group, 198,142; Prolion Development, 166,240; Purolator Courier Ltd., 277,877; Q30 Design Inc., 62,109; R and K Investments (Blenheim) Ltd., 240,447; Receiver General for Canada, 140,666; Richards Packaging Inc., 77,273; SCP Science Division, 89,287; SMW Advertising Ltd., 108,014; SMW Research, 179,027; Sales and Merchandising Group, 539,310; Savin Canada Inc., 44,475; Scientific Products and Equipment, 53,132; Shell Canada Products Limited, 72,265; Silverside Computer Systems Inc., 95,700; The Swail Group Inc., 68,391; Swiss Print and Graphics Limited, 88,923; System Fencing Ltd., 47,848; Systematix, 81,765; C. Sytsma, 49,387; Teckmill Equipment Canada Ltd., 98,253; Telecompute Business Centre, 53,174; Telecompute Integrated Systems Inc., 58,849; Thorn Printing Ltd., 103,965; Triathlon Vehicle Leasing, 791,185; P.L. Uhr, 60,642; United Cooperative of Ontario, 126,124; University of Guelph, 1,265,825; University of Waterloo, 110,903; Upper Canada Janitorial, 125,281; VWR Scientific Inc., 73,684; Varian Canada Inc., 67,816; M. Virag, 53,524; P. Walsh, 77,578; C. Watson, 157,809; Weagant Farm Supplies. 48,711; Webcom Limited, 65,688; Wordperfect Corporation, 50,241; Xcan Far East Ltd.,

MINISTRY OF AGRICULTURE, FOOD AND RURAL AFFAIRS --- Continued

60,217; Xerox Canada Ltd., 916,471; Xycorp Inc., 71,500; York Region Board of Education, 70,505; 608507 Ontario Inc., 50,120; Accounts under \$44,000—19,497,630.

Less: Recoveries from Other Ministries (\$688): Accounts under \$44,000–688.

Grants, Subsidies, etc. (\$325,080,150):

Capital Grants (\$6,534,336):

jobsOntario Community Action Program (\$285,000): Central Erie Co-operative Ltd., 150,000; Norfolk Fruit Growers' Association, 135,000.

Less: Recoveries from Other Ministries (\$285,000): Economic Development and Trade, 285,000.

Land Stewardship II Program (\$512,282): Accounts under \$109,000—512,282.

Municipal Outlet Drainage (\$5,254,721):

Indian Agricultural Program, 120,000; Townships: Bosanquet, 113,508; Bradford-West-Gwillimbury, 317,509; Chatham, 155,844; Harwich, 141,995; Matilda, 183,456; Rayside-Balfour, 205,029; Spanish River, 242,845; Zorra, 144,064; Accounts under \$109,000-3,630,471.

Red Meat Industry Development Program (\$767,333): Cow Calf Program (\$507,654): Accounts under \$109,000—507,654.

Goat Program (\$12,281): Accounts under \$109,000-12,281.

Sheep Progam (\$85,726): Accounts under \$109,000-85,726.

Stocker Slaughter Program (\$161,672): Accounts under \$109,000—161,672.

Capital Grants re: Abbatoirs Assistance Program (\$886,952): Accounts under \$109,000-886,952.

Operating Grants re: Agricultural and Rural Services (\$191,844,385): Grants re: Ag Care Program, 56,000.

Grants to Agricultural and Horticultural Societies (\$1,802,538): Accounts under \$109,000—1,802,538.

Agricultural Investment Strategy (\$1,597,450):

Agricultural Commodity Corporation, 200,000; Credit Union Central of Ontario, 288,750; Federation de Caisses, 156,576; Commodity Loan Guarantee Program, 934,000; Accounts under \$109,000—18,124.

Grants re: Apiary Assistance Program (\$200,000): Ontario Beekeepers' Association, 200,000.

Grants re: Bank Loans to Farmers and Interest Payment re: Commercial Disaster Relief Program (\$239): Accounts under \$109,000-239.

MINISTRY OF AGRICULTURE, FOOD AND RURAL AFFAIRS - Continued

- Beginning Farmers' Assistance Program (\$42,522): Accounts under \$109,000-42,522.
- Grants re: Designated Area Veterinary Service Program (\$866,904): Accounts under \$109,000—866,904.
- Family Farm Interest Rate Reduction Program (\$51,701): Accounts under \$109,000—51,701.
- Grants re: Farm Safety Association, 74,000.
- Farm Start Program (\$8,386,621): Accounts under \$109,000-8,386,621.
- Farm Tax Rebate Program (\$153,029,261): Cold Springs Farm Limited, 227,504; Accounts under \$109,000—152,801,757.
- Grants re: Farmers' Markets Ontario Program (\$100,000): Accounts under \$109,000—100,000.
- Grants re: Feeder Cattle Assistance Program (\$38,568): Accounts under \$109,000—38,568.
- Grants re: Foundation for Rural Living, 95,000.
- Grants re: Land Stewardship II Program (\$3,235,940): Accounts under \$109,000—3,235,940.
- Grants and Subsidies re: Livestock (\$151,128): Accounts under \$109,000—151,128.
- Municipal Taxes on A.R.D.A. Owned Property (\$7,061): Accounts under \$109,000-7,061.
- Grants to Municipalities in Lieu of Taxes (\$45,825): Accounts under \$109,000—45,825.
- Net Income Stabilization Account Program (\$14,022,052): Receiver General for Canada, 14,022,052.
- Grants re: Ontario Agri-Food Education Inc., 273,611.
- Ontario Dairy Herd Improvement Corporation (\$3,415,884): Beef Improvement Ontario, 994,083; Ontario Dairy Herd Improvement Corporation, 2,100,000; Ontario Swine Improvement Inc., 295,710; Accounts under \$109,000-26,091.
- Grants re: Ontario 4-H Council, 55,000.
- Ontario Junior Farmer Establishment Loan Corporation, 200,000.
- Grants to: Ontario Soil and Crop Improvement Association, 151,524.
- Operating Loan Guarantees Program (\$10,727): Account under \$109,000-10,727.

MINISTRY OF AGRICULTURE, FOOD AND RURAL AFFAIRS --- Continued

Grants re: Other Assistance to Agricultural and Rural Services (\$1,716,265): Ontario Dietetic Association, 220,000; Ontario 4-H Council, 149,900; Wine Council of Ontario, 203,567; Accounts under \$109,000-1,142,798.

- Less: Recoveries from Other Ministries (\$906,567): Management Board of Cabinet, 586,519; Economic Development and Trade, 320,048.
- Rabies Indemnities (\$230,447): Accounts under \$109,000-230,447.
- Grants for Red Meat Industry Development (\$169,000): Accounts under \$109,000—169,000.
- Tile Drainage Debentures and Loans-Interest Subsidy to Borrowers under the *Tile Drainage Act*—1,852,156.
- Tile Drainage Loans Northern Ontario (\$6,900): Accounts under \$109,000—6,900.
- Tobacco Initiative (\$250,000): Tobacco Industry Region Account, 250,000.
- Wolf, Bear and Hunter Damage Compensation Payments (\$616,628): Accounts under \$109,000—616,628.
- Operating Grants re: Food Industry Development (\$12,336,134): Grants re: Export Sales Aid (\$517,777): Accounts under \$109,000—517,777.
 - Grants re: Food Processing Assistance (\$2,129,801): Apple Marketing Commission, 126,000; Sunlike Juice Ltd., 124,923; Accounts under \$109,000-1,878,878.
 - Grants re: Foodland Ontario Shared Cost (\$1,335,007): Ontario Tender Fruit Producers, 130,461; Accounts under \$109,000—1,204,546.
 - Grants re: Ontario Stock Yards (\$378,528): Ministry of Municipal Affairs, 378,528.
 - Grants re: Other Food Industry Support Payments (\$70,021): Accounts under \$109,000-70,021.
 - Loans re: Food Processing Assistance Program (\$7,905,000): Ontario Development Corporation, 6,605,000; Ontario Stock Yards Board, 1,300,000.
- Operating Grants re: Education, Research and Laboratory Services Program (\$40,686,112): Grants re: Environmental Youth Corps Program, (\$246,012): University of Guelph, 111,212; Accounts under \$109,000—134,800.
 - Grants to Food Industry Research Fund, 634,000.
 - Grants to Food Quality and Safety Research Fund, 950,000.
 - Grants to Food Systems 2002 Research Fund, 800,000.
 - Grants re: Other Support for Education and Research Program, (\$70,600): Accounts under \$109,000-70,600.

MINISTRY OF AGRICULTURE, FOOD AND RURAL AFFAIRS - Continued

Grant Payments to University of Guelph re: Research Project, Agricultural Services, Diploma Courses and Other Training Programs, 37,835,500.

Grants re: Royal Agricultural Winter Fair, 150,000.

Operating Grants re: Ministry Agencies (\$72,792,231):

Farm Income Stabilization Program (\$11,748,234):

Ontario Tripartite Stabilization Fund: Apples, 169,997; Cattle, 1,314,832; Cow Calf, 232,878; Hogs, 9,908,157; Honey, 29,180; Lambs, 73,972; Onions, 19,092; White Beans, 126.

Grants re: Grape and Wine Adjustment Fund, 3,790,000.

Gross Revenue Insurance Plan, 57,233,997.

Grants re: Other Support, (\$20,000): Accounts under \$109,000-20,000.

Statutory (\$51,911,903)

Minister's Salary (\$30,357)

Parliamentary Assistants' Salary (\$13,246)

Paul Klopp April 1, 1993 to March 31, 1994	9,378
Peter North April 1, 1993 to August 26, 1993	3,868

Subsidy Payments to the Ontario Crop Insurance Fund (\$43,900,000)

Tile Drainage Debentures, The Tile Drainage Act (\$7,968,300)

Townships (\$7,968,300):

Arthur, 126,400; Bosanquet, 235,100; Chatham, 156,800; Dawn, 169,600; Ellice, 139,600; Enniskillen, 180,700; Maidstone, 116,000; McGillivray, 114,400; McKillop, 184,200; Mersea, 119,800; Moore, 118,000; Plympton, 116,000; Rochester, 158,300; Sombra, 202,800; Tilbury East, 146,900; Warwick, 152,500; Zorra, 139,500; Accounts under \$109,000—5,391,700.

MINISTRY OF AGRICULTURE, FOOD AND RURAL AFFAIRS — Concluded

Summary of Expenditure

Voted		
Salaries and Wages	88,843,852	
Employee Benefits	22,051,583	
Travelling Expenses	3,108,328	
Other Payments	378,224,388	
		492,228,151
Statutory		51,911,903
Total Expenditure, Ministry of Agriculture, Food and Rural Affairs	\$	\$544,140,054



OFFICE OF THE ASSEMBLY

DETAILS OF EXPENDITURE

Voted

Salaries and Wages (\$18,320,666)

Temporary Help Services (\$263,711): Management Board Secretariat, 88,825; PD Bureau (England), 80,139; Accounts under \$44,000-94,747.

Payments to Other Ministries/Agencies (\$21,893): Accounts under \$44,000—21,893.

Employee Benefits (\$4,064,394)

Payments for: Canada Pension Plan, 300,184; Dental Plan, 188,280; Employer Health Tax, 352,559; Group Life Insurance, 50,235; Long Term Income Protection, 104,405; Public Service Pension Fund, 986,897; Supplementary Health and Hospital Plan, 164,260; Unemployment Insurance, 568,913; Unfunded Liability—Public Service Pension Fund, 1,056,193.

Other Benefits: Death Benefits, 3,072; Maternity Leave Allowances, 79,435; Severance Pay, 194,621.

Workers' Compensation Board, 5,922.

Payments to Other Ministries/Agencies (\$9,418): Accounts under \$44,000—9,418.

Travelling Expenses (\$150,535)

D. Warner, 14,260; C. DesRosiers, 18,917; J. Poirier, 10,014; Accounts under \$8,000-107,344.

Other Payments (\$90,069,775)

Materials, Supplies, etc. (\$28,066,834):

A and A Painters and Decorators Ltd., 44,584; A.J. Diamond, Donald Schmitt and Company, 442,778; Acme Slate and Tile Co. Ltd., 84,942; Ainsworth Technologies Inc., 114,761; Apple Canada Inc., 54,767; Avant Litho Graphics Inc., 430,353; Bancliffe Contracting, 64,680; Bell Canada, 69,997; Buttcon Ltd., 10,759,036; C.A. Ventin, Architect Ltd., 826,219; Cambrian-Parsons, Cambrian Business Products Ltd., 49,797; Canebsco Subscription Services Ltd., 242,664; Carswell Thomson Professional Publishing, 60,982; Commonwealth Parliamentary Association, 45,000; Compugen Systems Ltd., 66,328; Computer Shack, 95,307; Continental Computer Corp., 119,443; Cooksville Interiors Ltd., 46,671; Dinardo Contractors Ltd., 45,472; Eljay Interiors, 92,389; Fiber Optics Canada Inc., 81,467; GEAC Canada Ltd., 55,996; Genest Murray DesBrisay Lamek, 76,268; Harmony Printing Ltd., 266,125; Hickeson-Langs Supply Company, 94,134; Howarth and Smith Ltd., 345,073; International Business Machines Canada Ltd., 101,643; Julian Smith and Associates, Architects, 89,108; Karrys Bros. Ltd., 50,193; Krug Furniture Inc., 142,367; Matthews Ingham and Lake Inc., 79,895; Micromedia Ltd., 54,970; Ministries: Management Board Secretariat, 7,362,518; Solicitor General and Correctional Services, 220,933; Nathanail Captioning Enterprises Inc., 75,240; Northern Elevator Service, 210,520; Renaissance Connects, 87,381; S.I. Guttman Inc., 48,430; Sentry Electric Inc., 48,249; Shoalts and Zaback Architects, 118,766; TV Ontario, 1,654,377; Videoscope Ltd., 127,902; Waite and Associates, 64,600; Woodview Cleaners Ltd., 65,730; Xerox Canada Inc., 245,325; Accounts under \$44,000-3,596,270.

OFFICE OF THE ASSEMBLY — Continued

Less: Recoveries from Sales and Miscellaneous Deposits (\$1,052,816): Food and Beverage/Gift Shop Services, 1,030,980; Accounts under \$44,000-21,836.

Grants, Subsidies, etc. (\$166,000): Canadian Political Science Association, 166,000.

Members' Indemnities and Allowances, Accommodation and Travel (\$10,988,155): Indemnities (\$5,507,009): 128 Members at \$42,716; Others, \$39,361.

Additional Indemnities (\$207.052):

Leader of the Opposition—L. McLeod, 31,266; Leader of the Progressive Conservative Party—M. Harris, 22,260; Opposition House Leader—M. Elston, 11,943; Opposition Deputy House Leader—J. Bradley, 5,904; Speaker—D. Warner, 23,080; Deputy Speaker and Chair of the Committees of the Whole House—G. Morin, 9,659; Deputy Chairs of the Committees of the Whole House—D. Drainville, 3,114; M. Harrington, 3,381; N. Villeneuve, 6,709; Deputy Government Whip—D. Abel, 7,941; Government Whips—C. Haeck, 8,489; T. Rizzo, 7,256; Chief Opposition Whip—S. Mahoney, 9,156; Opposition Caucus Chair—D. Ramsay, 8,184; Opposition Whips—A. Curling, 5,904; F. Miclash, 5,904; Chief Progressive Conservative Party Whips—D. Cunningham 317; R. Runciman, 8,289; Progressive Conservative Caucus Chair—N. Sterling, 7,366; Progressive Conservative Party House Leader—E. Eves, 10,188; Progressive Conservative Party House Leaders—G. Carr, 5,170; D. Cousens, 206; Progressive Conservative Party Whip—D. Turnbull, 5,366.

Chairs and Vice Chairs of Standing and Select Committees (\$86,577):

T. Arnott, 4,830; C. Beer, 8,695; M. Brown, 8,695; J. Cordiano, 8,426; H. Daigeler, 5,232; R. Eddy, 4,756; R. Hansen, 8,693; C. Jackson, 8,025; P. Kormos, 808; E. MacKinnon, 4,829; R. Mancini, 756; M. Marland, 8,025; C. McClelland, 411; A. McLean, 5,232; M. Morrow, 4,350; D. Poole, 4,814.

Allowance for Expenses (\$1,847,066): 128 Members at \$14,327; Others, \$13,210.

Leaders' Allowance (\$16,124):

M. Harris, 2,687; L. McLeod, 5,376; R. Rae, 8,061.

Members' Benefits (\$679,627):

Payments for: Canada Pension Plan, 98,871; Dental Plan, 133,340; Employer Health Tax, 132,782; Group Life Insurance, 156,715; Long Term Income Protection, 32,112; Supplementary Health and Hospital Plan, 60,022.

Other Benefits: Severance Pay, 65,785.

Accommodation and Travel (\$2,644,700): Members' Accommodation and Travel Expenses, 2,644,700.

Members' Office Support (\$29,440,025): Salaries and Wages (\$17,017,956): Temporary Help Services (\$23,349):

Accounts under \$44,000-23,349.

Employee Benefits (\$2,905,014):

Payments for: Canada Pension Plan, 347,514; Dental Plan, 200,865; Employer Health Tax, 333,057; Group Life Insurance, 44,547; Long Term Income Protection, 91,458; Public Service Pension Fund, 849,844; Supplementary Health and Hospital Plan, 175,499; Unemployment Insurance, 650,059.

18

OFFICE OF THE ASSEMBLY — Continued

Other Benefits: Maternity Leave Allowances, 74,296; Severance Pay, 124,969.

Workers' Compensation Board, 12,906.

Travelling Expenses (\$168,953): Accounts under \$8,000—168,953.

Materials and Supplies (\$9,348,102):

Avant Litho Graphics Inc., 66,298; Bayweb, Division of Georgian Industries Corp., 160,410; Bell Canada, 988,403; Cambrian-Parsons, Cambrian Business Products Ltd., 144,690; Canada Post Corporation, 158,170; Cantel Inc., 53,643; Del Charters Litho Inc., 445,755; Enviro Print, 64,562; First Avenue Clearing Corp., 405,666; Globe Graphic Communications Inc., 159,211; Inter City Papers Ltd., 74,249; Milner Graphics, 61,734; Management Board Secretariat, 1,733,892; Mission Press, 109,953; Pitney Bowes of Canada Ltd., 50,232; Pro-Art Graphics Ltd., 100,156; Purolator Courier Ltd., 77,019; Roma Printing, 59,966; Thistle Printing Ltd., 254,666; Ultra Innovations Inc., 130,887; Xerox Canada Ltd., 225,326; Accounts under \$44,000—3,823,214.

Committees (\$840,889):

Per diem Allowances for Meeting Expenses (\$168,740):

D. Abel, 1,140; Z. Akande, 1,748; T. Arnott, 1,900; C. Beer, 1,408; J. Bradley, 1,064; M. Brown, 4,400; R. Callahan, 2,280; E. Caplan, 1,672; G. Carr, 2,508; J. Carter, 2,660; B. Chiarelli, 228; J. Cleary, 2,508; S. Conway, 2,584; M. Cooper, 2,432; J. Cordiano, 2,724; D. Cousens, 912; B. Crozier, 456; D.E. Cunningham, 760; A. Curling, 2,280; G. Dadamo, 2,318; H. Daigeler, 3,344; N. Duignan 2,584; R. Eddy, 1,596; M. Elston, 836; E. Eves, 1,064; J. Fawcett, 1,140; D. Fletcher, 2,660; R. Frankford, 2,280; B. Grandmaître, 2,432; C. Haeck, 1,976; R. Hansen, 1,956; C. Harnick, 76; M. Harrington, 2,356; K. Haslam, 3,268; P. Hayes, 1,292; R. Hope, 3,116; B. Huget, 1,964; C. Jackson, 2,508; N. Jamison, 1,824; D. Johnson, 2,128; P. Johnson, 2,756; L. Jordan, 684; P. Klopp, 1,178; M. Kwinter, 1,520; W. Lessard, 3,268; E. MacKinnon, 190; S. Mahoney, 228; G. Malkowski, 1,216; G. Mammoliti, 2,736; R. Marchese, 3,380; M. Marland, 2,664; T. Martin, 2,432; I. Mathyssen, 2,052; C. McClelland, 1,596; D. McGuinty, 1,520; A. McLean, 2,964; F. Miclash, 836; G. Mills, 2,280; G. Morin, 1,292; M. Morrow, 608; B. Murdoch, 2,052; S. Murdock, 2,024; T. Murphy, 2,546; L. O'Connor, 2,432; S. Offer, 1,900; H.P. O'Neil, 76; Y. O'Neill, 1,368; S. Owens, 2,014; A. Perruzza, 2,774; G. Phillips, 2,052; D. Poole, 1,368; D. Ramsay, 532; T. Rizzo, 1,976; R. Runciman, 608; T. Ruprecht, 228; N. Sterling, 3,116; B. Sullivan, 304; K. Sutherland, 2,432; D. Tilson, 2,432; D. Turnbull, 836; N. Villeneuve, 2,432; D. Waters, 1,368; P. Wessenger, 2,128; D. White, 2,508; G. Wilson, 2,812; J. Wilson, 2,584; D. Winninger, 2,432; J. Wiseman, 2,736; E. Witmer, 1,672; L. Wood, 1,216.

Travelling Expenses (Members of Provincial Parliament) (\$204,913):

D. Abel, 1,510; Z. Akande, 621; T. Arnott, 1,350; C. Beer, 2,406; J. Bradley, 825; M. Brown, 7,597; R. Callahan, 1,968; E. Caplan, 974; G. Carr, 4,225; J. Carter, 2,137; R. Chiarelli, 583; J. Cleary, 2,886; S. Conway, 3,433; M. Cooper, 3,407; J. Cordiano, 1,510; D. Cousens, 588; B. Crozier, 624; D. E. Cunningham, 2,318; A. Curling, 810; G. Dadamo, 5,975; H. Daigeler, 6,650; N. Duignan, 3,276; R. Eddy, 3,897; M. Elston, 529; E. Eves, 1,004; J. Fawcett, 892; D. Fletcher, 2,173; R. Frankford, 931; B. Grandmaître, 4,342; C. Haeck, 1,270; R. Hansen, 1,196; C. Harnick, 27; M. Harrington, 2,701; K. Haslam, 3,308; P. Hayes, 1,561; R. Hope, 2,699; B. Huget, 2,017; C. Jackson, 2,891; N. Jamison, 2,231; D. Johnson, 1,773; P. Johnson, 3,793; L. Jordan, 1,325; P. Klopp, 1,701; M. Kwinter, 2,050; W. Lessard, 4,148; E. MacKinnon, 477; S. Mahoney, 154; G. Malkowski, 432; G. Mammoliti, 2,982; R. Marchese, 1,421; M. Marland, 3,445; T. Martin, 8,978; I. Mathyssen, 1,118; C. McClelland, 3,124; D. McGuinty, 4,047; A. McLean, 2,301; F. Miclash, 2,311; G. Mills, 2,649; G. Morin, 1,900; M. Morrow, 559; B. Murdoch, 1,547; S. Murdock, 3,217; T. Murphy, 918; L. O'Connor, 3,423; S. Offer, 1,754; H.P. O'Neil, 129; Y. O'Neill, 3,158; S. Owens, 2,065; A. Perruzza, 2,252; G. Phillips, 1,499; D. Poole, 517; D. Ramsay, 499; T. Rizzo, 2,885; R. Runciman, 834; T. Ruprecht, 137; N. Sterling, 4,701; B. Sullivan, 219; K.

OFFICE OF THE ASSEMBLY — Continued

Sutherland, 2,209; D. Tilson, 1,349; D. Turnbull, 948; N. Villeneuve, 3,393; D. Waters, 1,878; P. Wessenger, 1,818; D. White, 2,933; G. Wilson, 2,488; J. Wilson, 4,296; D. Winninger, 3,901; J. Wiseman, 3,247; E. Witmer, 2,171; L. Wood, 4,498.

Travelling Expenses (Non Members) (\$89,783): Accounts under \$8,000—89,783.

Materials and Supplies (\$377,453):

Charlez Translation Ltd., 60,683; Day Advertising Group Inc., 173,033; Management Board Secretariat, 48,871; Accounts under \$44,000—94,866.

Note: Total Expenditures Above of (\$840,889), Restated by Committee:

Standing Committee on Administration of Justice, 51,460; Standing Committee on Estimates, 1,633; Standing Committee on Finance and Economic Affairs, 156,344; Standing Committee on General Government, 152,644; Standing Committee on Government Agencies, 53,382; Standing Committee on the Legislative Assembly, 36,328; Standing Committee on the Ombudsman, 23,073; Standing Committee on Public Accounts, 101,898; Standing Committee on Regulations and Private Bills, 3,063; Standing Committee on Social Development, 159,864.

Caucus Support (\$11,039,694):

Salaries and Wages (\$6,758,607):

Temporary Help Services (\$47,550):

Management Board Secretariat, 46,150; Accounts under \$44,000-1,400.

Payments to Other Ministries (\$9,804): Accounts under \$44,000—9,804.

Employee Benefits (\$1,129,708):

Payments for: Canada Pension Plan, 118,674; Dental Plan, 68,477; Employer Health Tax, 132,721; Group Life Insurance, 18,553; Long Term Income Protection, 39,233; Public Service Pension Fund, 367,476; Supplementary Health and Hospital Plan, 60,105; Unemployment Insurance, 223,320.

Other Benefits: Maternity Leave Allowances, 20,551; Severance Pay, 48,016.

Workers' Compensation Board, 700.

Payments to Other Ministries (\$31,882): Accounts under \$44,000—31,882.

Travelling Expenses (\$222,530):

M. Harris, 3,779; L. McLeod, 715; R. Rae, 500; Accounts under \$8,000-217,536.

Materials and Supplies (\$2,928,849):

Apple Canada, 144,605; Caley and Wray, Barristers and Solicitors, 81,410; Commcorp Financial Services Inc., 57,762; Computer Shack, 55,475; Digital Equipment of Canada, 73,010; Elm Street Computer Terminal, 48,205; J.B. Rolland Papers Ltd., 44,314; Management Board Secretariat, 193,864; QMS Canada Inc., 55,649; Xerox Canada Ltd., 232,969; Accounts under \$44,000—1,941,586.

Commission on Election Finances (\$1,255,156): Salaries and Wages (\$605,467).

OFFICE OF THE ASSEMBLY — Continued

Employee Benefits (\$118,237):

Payments for: Canada Pension Plan, 8,273; Dental Plan, 4,968; Employer Health Tax, 11,925; Group Life Insurance, 1,474; Long Term Income Protection, 3,018; Public Service Pension Fund, 30,161; Supplementary Health and Hospital Plan, 4,328; Unemployment Insurance, 17,121; Unfunded Liability—Public Service Pension Fund, 14,295.

Other Benefits: Severance Pay, 21,488.

Workers' Compensation Board, 1,186.

Travelling Expenses (\$4,627): Accounts under \$8,000-4,627.

Materials and Supplies (\$526,825):

B.G. Nayman, 46,800; Lehndorff Property Management Ltd., 82,925; Accounts under \$44,000-411,467.

Less: Miscellaneous Recoveries, (\$14,367): Accounts under \$44,000-14,367.

Information and Privacy Commission (\$8,076,955):

Salaries and Wages (\$5,455,200):

Temporary Help Services (\$84,452):

The People Bank, 78,115; Accounts under \$44,000-6,337.

Payments to Other Ministries (\$108,023): Consumer and Commercial Relations, 52,400; Accounts under \$44,000—55,623.

Employee Benefits (\$906,057):

Payments for: Canada Pension Plan, 76,024; Dental Plan, 39,249; Employer Health Tax, 102,216; Group Life Insurance, 13,374; Long Term Income Protection, 28,511; Public Service Pension Fund, 281,259; Supplementary Health and Hospital Plan, 34,198; Unemployment Insurance, 143,300; Unfunded Liability—Public Service Pension Fund, 128,653.

Other Benefits: Maternity Leave Allowances, 29,791; Severance Pay, 3,954.

Workers' Compensation Board, 2,926.

Payments to Other Ministries (\$22,602): Accounts under \$44,000-22,602.

Travelling Expenses (\$23,533):

T. Wright, 8,516; Accounts under \$8,000-15,017.

Materials and Supplies (\$1,692,165):

Borden and Elliot, 128,365; Charon Systems, 312,372; Enviro Print, 53,945; Krugarand Corporation, 572,614; Management Board Secretariat, 63,194; Accounts under \$44,000-561,675.

Commission on Conflict of Interest (\$196,067): Salaries and Wages (\$62,338).

Employee Benefits (\$9,509):

Payments for: Canada Pension Plan, 841; Dental Plan, 267; Employer Health Tax, 1,222; Group Life Insurance, 165; Long Term Income Protection, 348; Public Service Pension

OFFICE OF THE ASSEMBLY — Concluded

Fund, 3,328; Supplementary Health and Hospital Plan, 199; Unemployment Insurance, 1,564; Unfunded Liability—Public Service Pension Fund, 1,575.

Travelling Expenses (\$1,207): Accounts under \$8,000-1,207.

Materials and Supplies (\$123,013): G. T. Evans, 102,549; Accounts under \$44,000-20,464.

Statutory (\$2,168,438)

Contributions To The Legislative Assembly Retirement Allowances Account (\$2,168,438)

Payment to the account 2,168,438

Summary of Expenditure

Total Expenditure, Office of the Assembly		\$114,773,808
Statutory		112,605,370 2,168,438
Other Payments	90,069,775	
Travelling Expenses	150,535	
Employee Benefits	4,064,394	
Salaries and Wages	18,320,666	

Voted

MINISTRY OF THE ATTORNEY GENERAL

Hon. Marion Boyd, Minister

DETAILS OF EXPENDITURE

Voted

Salaries and Wages (\$307,637,746)

Temporary Help Services (\$2,877,485):

Adia The Employment People, 117,077; Centrex Human Resources Centre, 79,330; DGS Personnel Group, 148,396; Drake Office Overload, 69,965; Eleanor Michael Personnel Inc., 161,845; Enfad Associates Inc., 45,044; Goodwill Industries of Toronto, 92,644; Hinkson Reporting Services Inc., 63,720; Kelly Girl Service of Canada Ltd., 201,245; Legal Personnel Consultants Inc., 57,203; Manpower Services Ltd., 62,935; Marion Jeffrey Personnel Ltd., 154,168; PD Bureau (England), 431,983; The People Bank, 229,404; Profile Personnel Consultants, 138,863; RDW Personnel, 164,303; Temporary Solutions, 73,163; Tosi Temporary Office Service Inc., 47,288; Accounts under \$44,000—538,909.

Employee Benefits (\$70,790,259)

Payments for: Canada Pension Plan, 4,477,752; Dental Plan, 2,190,671; Employer Health Tax, 6,468,441; Group Life Insurance Plan, 801,886; Long Term Income Protection, 3,801,019; Provincial Judges Pension Fund, 12,369,000; Public Service Pension Fund, 16,882,412; Supplementary Health and Hospital Plan, 2,321,385; Unemployment Insurance, 7,368,129; Unfunded Liability—Public Service Pension Fund, 6,429,120.

Other Benefits: Attendance Gratuities, 938,154; Death Benefits, 67,059; Early Retirement Incentive, 652,059; Maternity Leave Allowances, 1,430,852; Severance Pay, 4,156,359.

Workers' Compensation Board, 655,306.

Less: Recoveries from Other Ministries (\$219,345): Accounts under \$44,000—219,345.

Travelling Expenses (\$5,603,938)

Hon. M. Boyd, 5,142; G. Thomson, 16,336; B. Adair, 15,440; B.J. Allison, 9,788; C.B. Allott, 10,932; D.B. Andrews, 21,515; F.M. Armstrong, 9,788; J.R. Atkinson, 15,004; W.D. August, 8,951; D. Baig, 13,726; J.D. Bark, 9,307; D. Beatch, 16,573; R.N. Beaudoin, 25,250; J.M. Bordeleau, 8,706; F.C. Bourdeau, 8,755; D.W. Brown, 17,404; M.E. Buffington, 22,599; G.A. Burkert, 8,440; G. Buterin, 8,591; G.A. Campbell, 43,908; R.E. Carr, 13,003; W.S. Chmiel, 34,416; R. Clark, 8,268; R.K. Clark, 12,174; R.D. Clarke, 9,625; A.J. Clement, 18,837; M. Clement, 14,974; G.E. Cloutier, 27,180; J. Collins, 28,784; R. Cornaviera, 12,646; R.D. Cummine, 8,557; J.F. Dale, 8,442; P. Daub, 19,618; I.C. Diamond, 13,858; M.P. Di Simone, 32,381; N.S. Douglas, 11,537; D.C. Downie, 9,350; R. Ducharme, 14,710; P.W. Dunn, 14,542; D.A. Ebbs, 13,558; D.E. Edwards, 8,776; J.D. Evans, 30,033; B.A. Fitzhenry, 12,545; R.J. Flaherty, 17,062; C.M. Flanagan, 8,739; R.G. Forsyth, 8,586; R.N. Fournier, 22,170; D.G. Fraser, 9,533; H.L. Fraser, 9,410; D.L. Fuller, 10,195; L.L. Gauthier, 10,641; G.N. Glaude, 27,750; A. Godin, 16,584; R.R. Griffis, 12,638; A.L. Guay, 9,055; P.L. Guenette, 8,042; T. Hall, 13,966; P. Harbottle, 11,189; J. Heatherington, 13,076; R.G.E. Hunter, 19,987; P.W. Hurrell, 10,829; R.A. Ingram, 8,700; I. Iserhoff, 12,874; B. Jeffrey, 15,176; S.F. Jolly, 23,347; G.R. Jones, 14,308; K.S. Joseph, 9,165; G.F. Keav, 10,757; G.R. Kunnas, 12,046; R. Lajoie, 11,719; M. Lambert, 24,627; G.S. Lapkin, 23,919; J.G. Lebel, 14,769; B.F. Lee, 11,255; J.S. Lee, 15,330; B.W. Lennox, 15,004; R.M. Le Sarge, 50,408; R.B. Lester, 10,526; S.B. Linden, 17,595; M.T. Linhares De Souza, 9,299; J. Little, 30,957; T. Logan, 9,080; L.J.

MINISTRY OF THE ATTORNEY GENERAL - Continued

Lowenberger, 12,370; R.S. Mackenzie, 12,718; W.G. Mahaffy, 10,034; T.C. Marshall, 9,490; R.G. Masse, 10,660; M.L. Mathieson, 19,216; A.A. Mazurski, 14,267; D.E. McGarry, 14,672; A. McWilliam, 22,234; G.E. Michel, 16,990; H.M. Mick, 12,595; R.A. Minard, 11,210; D. Mitchell, 8,933; H. Momotiuk, 20,478; W.R. Morency, 8,120; J.R. Morgan, 8,398; P.W. Morgan, 8,842; H.F. Morton, 10,407; L.A. Nicol, 9,756; M.J. Nolan, 10,545; B.E. Payne, 14,793; G.J. Petmanis, 10,325; G. Pockele, 10,997; R.M. Post, 8,200; R.D. Reilly, 8,496; L.D. Rossi, 17,316; J. Roud, 9,465; R.T. Runciman, 8,634; W.M. Saranchuk, 17,408; F.A. Sargent, 8,291; D.A. Scapinello, 9,363; E.M. Schnall, 9,883; I.D. Scott, 11,062; J.A.D. Seaton, 13,093; A.D. Sheffield, 8,140; S.E. Sherriff, 9,894; R.E. Stauth, 9,351; J. Stein, 9,636; J.M. Stewart, 13,982; R.P. Taillon, 11,314; D.J. Thomas, 10,450; R.J. Walneck, 34,479; T.C. Whetung, 14,083; T.J. Wills, 8,854; R.A. Young, 16,530; Accounts under \$8,000—3,783,682.

Other Payments (\$369,845,767)

Materials, Supplies, etc. (\$114,225,635):

ABS Group Inc., 138,922; AT and T Canada Inc., 119,478; P.C. Abinakle, 84,797; Adcom Electronics Ltd., 256,803; Ainsworth Technologies Inc., 724,200; Allan Crawford Associates Ltd., 163,892; Allseating Corporation, 229,968; Appsol Consulting Inc., 72,036; L.E. Archdekin, 44,988; Architech Microsystems, 76,389; Artistic Stationery Co. Ltd., 138,960; Associates In Psychiatry, 128,141; Atchison and Denman Court Reporting Services Ltd., 59,621; BDP Business Data Services Ltd., 129,760; BMS Business Management Services Corp., 210,963; Babbco Office Services Ltd., 66,862; R. Beck, 50,224; R.M. Belcastro, 49,777; Bell Canada, 1,727,565; Bell Information Systems, 206,881; J.W. Berthelot, 56,370; Blake Cassels and Graydon, 227,109; B.L. Booth, 56,259; Borden and Elliot, 76,864; The Briars, 45.648; G.E. Brindisi, 50.568; Brinks Canada Ltd., 45.084; B.V. Brown, 57.326; W.H. Brownell, 81,186; J.W. Bruinewood, 65,389; Butterworths and Co. (Canada) Ltd., 355,658; CGI Group, 45,750; CTI Datacom Inc., 290,542; Anne Calpin, 57,977; Canada Law Book Inc., 1,286,509; Canada News Wire Ltd., 60,392; Canada Post Corporation, 2,151,762; Canadian Corps Commissionaires, 2,013,013; G.E. Carter, 64,604; W. Casey, 52,891; Chenier Lebel and Moore, 55,665; Choice Information Systems Inc., 62,341; Clarke Institute of Psychiatry, 2,820,956; Cole Business Furniture, 133,454; Commcorp Financial Services, 147,081; Compugen Systems Ltd., 725,207; Compu-Redi, 57,780; Computer Partners International, 315,230; Coopers and Lybrand Chartered Accountants, 1,021,313; D.J. Cowan, 45,864; E.A. Cowie, 96,393; Deborah Cox, 56,039; Crain-Drummond Inc., 53,486; N. Crisante, 71,077; Crowntek Business Centres Inc., 151,037; D. Shuter Robes Ltd., 156,597; DMR Group Inc., 187,937; DRH Consulting Services, 56,596; Datafile, 169,343; Y.N. Dauphin, 62,352; R.J. Davidson, 76,442; B.T. Davies, 69,536; K.F. Dear, 49,696; S.P. Dequanne, 47,706; T.F. Dietrich, 65,723; O.Z. Dignard, 46,225; Dockstader and Dockstader, 51,678; J.P. Dow, 69,920; Dun and Bradstreet Software Services, 55,438; EDS Canada, 203,176; ELC Conference Communications Ltd., 444,301; M.P. Eberhard, 78,425; Embassy Suites, 50,375; Ernst and Young Inc., 272,032; M. Farmer, 54,717; J. Farnum, 64,920; Fasken Campbell Godfrey, 104,580; K.P. Fawcett, 80,156; J.M. Ferron, 80,353; Fleet-Chrysler Canada Ltd., 359,342; John Fraser, 50,737; Freeman Rodgers Battaglia, 210,584; A.J. Fuller, 63,635; G.C. House Barristers and Solicitors, 45,240; GE Capital Canada Leasing Inc., 190,658; GSI International Consulting Group, 77,728; H.M. Gale, 61,104; Gemco Business Forms Inc., 99,711; General Motors of Canada, 802,483; Georgian Bay Telephone Systems Ltd., 78,247; L.B.M. Gibson, 84,203; J. Gottheil, 121,897; Governing Council University of Toronto, 112,496; Grand and Toy Ltd., 413,627; H and R Property Management Ltd., 107,672; HTI Voice Solutions Limited, 291,072; M. Hallman, 44,741; Halton Regional Police Force Service, 70,466; S. Heighington, 51,800; W.N. Hepburn, 56,194; G.C. Hewson, 47,558; C.E. Hicklings. 58,390; S. Hilton, 48,907; Hinkson Reporting Services Inc., 86,188; Hitner Starr Associates, 72,700; L.C. Hunking, 56,646; R.L. Hurren, 89,462; C.V. Hurst, 67,212; IBM Canada Ltd., 408,198; ISM Information Systems Management Corp., 99,629; Idea Courier (Canada) Inc., 130,167; Information Managers, 56,913; Inter City Papers Ltd., 195,484; Interface Flooring Systems, 62,287; Interleaf Canada Inc., 78,617; J. Jukes, 51,941; JDP Computer Systems Inc., 61,294; J.F. Moore Litho, 100,349; JS Systems Inc., 45,375; James Reeves and Buck, 63,496; Johnston Smith Fromkin McCuloch Consultants, 91,350; KM Video and Security,

MINISTRY OF THE ATTORNEY GENERAL — Continued

826,926; R.H. Kaeding, 48,471; Kawartha Family Court Assessment Service, 70,393; L.J. Kay, 50,833; M.A. Kelly, 80,230; Kinwood Audio Visual Inc., 160,570; M.G. Kitlar, 65,181; Knoll North America Corp., 337,183; Kodak Canada Inc., 641,149; Konica Business Machines. 99.059; N.L. Kozloff, 49.871; L. Joval Management, 45.801; Lancaster Datamark Canada Inc.. 46,628; Landseaair, 56,881; Lanier Canada Inc., 50,371; A.J. Lavender, 46,577; The Law Society of Upper Canada, 1,059,086; O.J. Lawlor, 50,155; F. Kenneth Leahey, 142,725; G. Lecouteur, 56,202; R.E. Leggate, 54,665; O.F. Lent, 59,065; J.I. Levitt, 61,590; Ernie Lightman, PHD, 54,025; Linktek Corporation, 47,340; London Family Court Clinic, 72,878; London Police Force, 68,110; Loomis Armored Car Service, 93,391; D. Lowry, 79,088; MCS Microtec Computer Systems Inc., 421,686; MFP Technology Services Ltd., 44,596; R.M. MacFarlene, 51,136; Mackey Bailey and Korb, 79,688; L.L. Malarczuk, 47,684; Manifest Communications Inc., 230,620; B.J. Marko, 52,099; L.J. Mascotto, 58,607; S.M. Matchett. 56.636; G. Maurice, 57.528; S.M. McBride, 81.892; J.D. McCamus, 84.103; C.W. McEvov, 52,004; Donald McNeill, 47,000; Media Buying Services Ltd., 931,994; Memorex Telex Inc., 377.575: Metro Envelope Ltd., 97.149: Metropolitan Toronto Police, 533.613: L.M. Mills, 49.303: Milner Graphics, 195.437: Ministries: Finance, 824.305; Health, 54.277: Management Board Secretariat, 19,216,848; Natural Resources, 75,313; Solicitor General and Correctional Services, 1,503,587; Transportation, 49,921; Mobility Canada, 55,182; Modular Telephone Interface Ltd., 75,578; Moore Business Forms and Systems Ltd., 70,440; P.T. Murray, 55,375; S. Neallani, 46,200; C.J. Nelligan, 57,149; ONYX Computers Inc., 859,399; Olivetti Systems and Networks Canada Ltd., 1,769,621; Oracle Corporation Canada Inc., 118,597; J.D. Ord. 59,252; J.J. Oreskovich, 69,161; M.T. O'Toole, 56,344; Peat Marwick Thorne, 148,458; Peel, Regional Municipality of, 83,899; W.T. Phipps, 52,931; Phoenix Information Systems Ltd., 101,084; Pitney Bowes, 206,794; Postage by Phone, 194,100; Procom Professional Computer, 105,519; Purolator Courier Ltd., 367,384; C. Puta-CheKwe, 46,085; Queen Street Mental Health Centre, 193,457; Queen's University, 86,038; RDP Fulfillment Corporation, 62,706; Radisson Hotel, 80,677; Receiver General for Canada, 199,720; Reed Stenhouse Ltd., 55,420; D.J. Reeve, 80,442; Remtron Office Systems Ltd., 140,121; K.J. Richardson, 77,383; Richlore Construction Ltd., 236,631; A. Romagnoli, 61,080; Rosedale Livery Limited, 118,199; W.S. Ross, 61,020; S S G, 103,457; Salvation Army Ottawa in Trust, 61,640; J.R. Sams, 47,390; Savin Canada Inc., 510,066; Sclodnick and Kavassalis Barristers, 52,769; Scott Capital Group Inc., 61,346; R.C. Sculthorpe, 66,256; The Senator Hotels, 55,894; Senssyst Inc., 116,867; R.S. Shorttell, 46,410; B. Sinai, 102,016; J.F. Sinden, 51,886; Somerville National Leasing, 92,134; L.M. Spracklin, 58,979; A.F. Squires, 65,409; D.S. Stafford, 53.810; C. Starr, 58.280; D.I. Stewart, 50.568; W.H. Stewart, 56.869; D.E. Stokes, 64,215; M. Streete, 52,093; A. Suissea, 46,045; System Business Forms Limited, 75,318; R. Tallim, 49,381; Telecom Computer Products, 69,374; Tella Inc., 132,226; Thomson Publishing, 1,630,396; Thunder Bay Business Systems, 81,627; Thunder Bay, City of, 50,690; Tippet-Richardson Limited, 52,367; G. Tisi, 50,761; Top Glass and Mirror Inc., 51,072; Tory Tory DesLauriers and Binnington, 161,380; Total Office Systems Ltd., 167,449; R.A. Trachy, 68,887; Triangle Technologies Inc., 84,310; Uniface Corporation, Canada, 117,272; Unique Envelope Inc., 47,869; University of Ottawa, 74,977; V.A. Chang Alloy, 51,591; VGL Consulting. 104,850; A. Vaillancourt, 47,689; J.H. Van Duzer, 112,729; R. Walker, 59,006; Walsten Air Service, 357,368; B.C. Walton, 57,891; Wang Canada Limited, 49,353; Warlyn Construction Ltd., 243,839; Waterloo Regional Police Force, 51,366; L.A. Watson, 46,575; F. Weinper, 86,745; E. Wiley, 58,612; G. Wilson, 54,263; C.G. Woron, 52,230; Xerox Canada Ltd., 54,982; J.C.York, 64,223; C. Ziedins, 61,003; 4 Office Automation Ltd., 828,928; Accounts under \$44,000-45,444,071.

Royal Commissions (\$4,078,400):

Administration (\$364,610):

Assist with the administration and support of Royal Commissions and Judicial Inquiries.

Salaries and Wages (\$328,564): Attorney General of Ontario, 328,564.

MINISTRY OF THE ATTORNEY GENERAL — Continued

Employee Benefits (\$31,819):

Payments re: Canada Pension Plan, Group Life Insurance, Unemployment Insurance-31,819.

Other Payments (\$4,227): Accounts under \$44,000-4,227.

Houlden Records Review (\$4,541):

The expenditures are for storage fees for the documents from the Houlden Inquiry which are required to be held in storage for five years.

Other Payments (\$4,541): Accounts under \$44,000-4,541.

Niagara Regional Police Force (\$243,824):

To inquire into, report upon, and make recommendations with respect to the operation and administration of the Niagara Regional Police Force since its inception in 1971.

Salaries and Wages (\$79,116): Attorney General of Ontario, 79,116.

Employee Benefits (\$6,869): Payments re: Canada Pension F

Payments re: Canada Pension Plan, Group Life Insurance, Unemployment Insurance-6,869.

Travelling Expenses (\$483): Accounts under \$8,000-483.

Other Payments (\$157,356): Fasken, Campbell, Godfrey, 70,250; Accounts under \$44,000-87,106.

Planning and Development Reform in Ontario (\$571,647):

The Commission on Planning and Development Reform in Ontario was appointed to inquire into and report on the relationship between the public and private interests in land use planning in Ontario.

Salaries and Wages (\$158,308): Attorney General of Ontario, 118,612; Accounts under \$44,000—31,238.

Temporary Help Services (\$8,458): Accounts under \$44,000-8,458.

Employee Benefits (\$17,986):

Payments re: Canada Pension Plan, Group Life Insurance, Unemployment Insurance-17,986.

Travelling Expenses (\$5,724): Accounts under \$8,000—5,724.

Other Payments (\$389,629): Milner Graphics, 78,951; John Sewell, 44,049; Accounts under \$44,000—266,629.

Systemic Racism in the Ontario Criminal Justice System (\$2,692,359):

The Commission on Systemic Racism in the Ontario Criminal Justice System was created in response to the Stephen Lewis report to inquire into, to report, and to make recommendations with respect to systemic racism and the extent of its impact on the Ontario criminal justice system.

MINISTRY OF THE ATTORNEY GENERAL — Continued

Salaries and Wages (\$903,790): Attorney General of Ontario, 791,293; Accounts under \$44,000-85,792.

Temporary Help Services (\$26,705): Accounts under \$44,000-26,705.

Employee Benefits (\$116,196):

Payments re: Canada Pension Plan, Group Life Insurance, Unemployment Insurance-116,196.

Travelling Expenses (\$77,003): E. Ratushny, 21,590; M.C. Tam, 16,055; Accounts under \$8,000—39,358.

Other Payments (\$1,530,242):

M. Gittens, 120,455; Management Board Secretariat, 69,389; E. Ratushny, 72,808; Receiver General for Canada, 108,200; Sri Skanda Rajah Sg, 66,817; M.C. Tam, 66,163; Toni Williams, 110,069; York University, 63,600; Accounts under \$44,000— 852,741.

Grants (\$65,128): Accounts under \$109,000-65,128.

Commission of Inquiry re: His Hon. Walter P. Hryciuk, a Judge of the Ontario Court (Provincial Division) (\$173,847):

Travelling Expenses (\$610): Accounts under \$8,000-610.

Other Payments (\$173,237): Borden and Elliot, 150,002; Accounts under \$44,000-23,235.

Commission of Inquiry re: His Hon. Leonard Blackburn, a Justice of the Peace (\$27,572): Other Payments (\$27,572): Accounts under \$44,000-27,572.

Grants, Subsidies, etc. (\$287,859,931):

Contribution to Legal Aid Fund, Law Society of Upper Canada (\$263,914,432): Legal Aid Fund, Law Society of Upper Canada, 264,130,732.

Less: Recoveries from Other Ministries (\$216,300): Office Responsible for Women's Issues, 216,300.

Compensation to Victims of Crime (\$16,878,173): Sundry Persons in accordance with the Law Enforcement Compensation Act, 16,878,173.

Native Court Worker Program (\$1,466,368): Ontario Federation of Indian Friendship, 1,273,630; Accounts under \$109,000—192,738.

Community/Citizen Groups Support, 251,500.

Frontenac Family Referral Service, 116,900.

Supervised Access Pilot Project, 920,517.

Special Projects (\$393,456): Grand Council Treaty #3, 114,593; Accounts under \$109,000-278,863.

Victims of Abuse in Provincial Institutions, 3,544,839.

MINISTRY OF THE ATTORNEY GENERAL - Continued

Accounts under \$109,000-373,746.

- Less: Recoveries from Other Ministries/Agencies re: Seconded Common Legal Services and Civil Law Office (\$36,318,199):
 - Agriculture and Food, 853,557; Community and Social Services 1,846,887; Consumer and Commercial Relations, 2,997,161; Culture, Tourism and Recreation, 981,362; Office for Disability, 69,403; Economic Development and Trade, 1,215,464; Education and Training, 1,073,411; Environment and Energy, 3,547,892; Finance, 2,674,981; Health, 2,344,527; Housing, 2,591,234; Labour, 2,932,224; Management Board Secretariat, 2,045,951; Municipal Affairs, 1,292,514; Ontario Native Affairs Secretariat, 431,401; Natural Resources, 1,695,450; Northern Development and Mines, 472,370; Ontario Energy Board, 220,374; Ontario Insurance Commission, 1,008,963; Ontario Municipal Board, 142,039; Pension Commission, 710,754; Accounts under \$44,000—1,808,424.

Statutory (\$4,961,848)

Minister's Salary (\$30,357)

Parliamentary Assistant's Salary (\$9,378)

The Proceedings Against the Crown Act (\$2,709,612)

Dr. Mark Abbott, 249,979; Atchisom and Denman Court Reporting Limited, 76,000; Dianne Beckon, 54,660; Emilia Cogan, 50,000; Equity Equipment Financial Services Inc., 55,000; John Stuart Dietrich, 158,500 (re: R.V. Ford, Cole, Harris, Wesley and Ali Trial); Gordon Wagne Louie and Yan Tung Chiu, 134,585; Kronvest Limited, 323,751; Ronald E. Martin, 50,000; Niagara Regional Police, 487,056; Richard Norris, 378,950; Wil-Can Electronics Canada, 304,518; Accounts under \$44,000—386,613.

Payments under the Ministry of Treasury and Economics Act (\$1,630,847)

Allowances to Supreme Court Judges (\$186,612)

Allowances under \$44,000-186,612.

Allowances to District Court Judges (\$395,042)

Allowances under \$44,000-395,042.

MINISTRY OF THE ATTORNEY GENERAL — Concluded

Summary of Expenditure

Total Expenditure, Ministry of the Attorney General		\$758,839,558
Statutory		753,877,710 4,961,848
Other Payments	369,845,767	
Travelling Expenses	5,603,938	
Employee Benefits	70,790,259	
Voted Salaries and Wages	307,637,746	

CABINET OFFICE

DETAILS OF EXPENDITURE

Voted

Salaries and Wages (\$5,655,650)

Temporary Help Services (\$88,722): Management Board Secretariat, 73,533; Accounts under \$44,000—15,189.

Payments to Other Ministries (\$599,081):

Attorney General, 182,901; Community and Social Services, 104,051; Finance, 62,260; Office of the Premier, 60,793; Accounts under \$44,000–189,076.

Less: Recoveries from Other Ministries (\$299,804): Economic Development and Trade, 95,282; Management Board Secretariat, 93,546; Accounts under \$44,000—110.976.

Employee Benefits (\$1,413,037)

Payments for: Canada Pension Plan, 77,722; Employer Health Tax, 109,230; Public Service Pension Fund, 493,206; Unemployment Insurance, 147,266; Unfunded Liability—Public Service Pension Fund, 158,728; Accounts under \$44,000—128,821.

Other Benefits: Severance Pay, 209,857; Accounts under \$44,000-10,493.

Workers' Compensation Board, 1,447.

Payments to Other Ministries (\$129,948): Accounts under \$44,000-129,948.

Less: Recoveries from Other Ministries (\$53,681): Accounts under \$44,000—53,681.

Travelling Expenses (\$57,950)

D. Agnew, 4,939; M. Mendelson, 5,829; Accounts under \$8,000-47,182.

Other Payments (\$2,227,806)

Materials, Supplies, etc. (\$2,227,806):

Grant G. Murray, 46,740; Ministries: Management Board Secretariat, 435,788; Transportation, 165,524; University of Toronto, 74,355; Xerox Canada Ltd., 61,518; Accounts under \$44,000–1,498,227.

Less: Recoveries from Other Ministries (\$54,346): Accounts under \$44,000—54,346.

Total Other Payments 2,227,806

CABINET OFFICE - Concluded

Summary of Expenditure

Total Expenditure, Cabinet Office	\$9,354,443
Other Payments	2,227,806
Travelling Expenses	57,950
Employee Benefits	1,413,037
Salaries and Wages	5,655,650
40160	

Voted

OFFICE OF THE CHIEF ELECTION OFFICER

Warren R. Bailie, Chief Election Officer

DETAILS OF EXPENDITURE

Voted

Salaries and Wages (\$816,731)

Employee Benefits (\$175,291)

Payments for: Public Service Pension Fund, 58,536; Accounts under \$44,000-100,775.

Other Benefits: Accounts under \$44,000-15,980.

Statutory The *Election Act* (\$3,057,079)

Temporary Help Services (\$459,963)

Management Board Secretariat, 216,980; Accounts under \$44,000-242,983.

Travelling Expenses (\$9,770)

Accounts under \$8,000-9,770.

Other Payments (\$1,543,153)

Materials, Supplies, etc. (\$1,543,153):

Crain-Drummond Inc., 86,093; Management Board Secretariat, 1,018,658; Metropol Security, 82,787; Accounts under \$44,000—355,615.

Electoral District Payments (\$1,044,193)

Algoma, 450; Algoma-Manitoulin, 450; Beaches-Woodbine, 450; Brampton South, 629; Brantford, 450; Brant-Haldimand, 560; Bruce, 450; Burlington South, 669; Cambridge, 450; Carleton, 450; Carleton East, 450; Chatham-Kent, 450; Cochrane North, 450; Cochrane South, 450; Cornwall, 450; Don Mills, 163,131; Dovercourt, 641; Downsview, 764; Dufferin-Peel, 660; Durham East, 450; Durham West, 450; Durham-York, 450; Eglinton, 640; Elgin, 450; Essex-Kent, 450; Essex South, 313,822; Etobicoke-Humber, 450; Etobicoke-Lakeshore, 450; Etobicoke-Rexdale, 804; Fort William, 450; Fort York, 450; Frontenac-Addington, 450; Grey-Owen Sound, 450; Guelph, 450; Halton Centre, 661; Halton North, 450; Hamilton Mountain, 450; Hamilton West, 450; Hastings-Peterborough, 450; High Park-Swansea, 450; Huron, 450; Kenora, 450; Kingston and the Islands, 450; Kitchener, 450; Kitchener-Wilmot, 450; Lake Nipigon, 450; Lambton, 450; Lawrence, 624; Lincoln, 450; London North, 450; London South, 450; Markham, 627; Middlesex, 450; Mississauga East, 646; Mississauga North, 450; Mississauga South, 450; Mississauga West, 637; Muskoka-Georgian Bay, 450; Nepean, 450; Niagara Falls, 450; Niagara South, 450; Nickel Belt, 450; Nipissing, 450; Norfolk, 450; Northumberland, 450; Oakville South, 450; Oakwood, 622; Oriole, 624; Oshawa, 669; Ottawa Centre, 450; Ottawa East, 450; Ottawa-Rideau, 450; Ottawa South, 450; Ottawa West, 450; Oxford, 450; Parkdale, 634; Parry Sound, 450; Peterborough, 450; Port Arthur, 450; Prescott and Russell, 450; Prince Edward-Lennox-South Hastings, 450; Quinte, 450;

OFFICE OF THE CHIEF ELECTION OFFICER — Concluded

Rainy River, 450; Renfrew North, 450; Riverdale, 450; St. Catharines, 450; St. Catharines-Brock, 450; St. George-St. David, 156,495; Sarnia, 450; Sault Ste. Marie, 450; Scarborough-Agincourt, 622; Scarborough Centre, 450; Scarborough East, 624; Scarborough North, 450; Scarborough West, 450; Simcoe Centre, 450; Simcoe East, 450; Simcoe West, 450; S-D-G and East Grenville, 450; Sudbury, 450; Sudbury East, 450; Victoria-Haliburton, 355,824; Waterloo North, 450; Welland-Thorold, 450; Wellington, 450; Wentworth East, 450; Wentworth North, 450; Willowdale, 655; Wilson Heights, 641; Windsor-Riverside, 450; Windsor-Sandwich, 450; York Centre, 645; York East, 637; York-Mackenzie, 662; York South, 624.

Summary of Expenditure

Total Expenditure, Office of the Chief Election Officer	\$4,049,101
Statutory	992,022 3,057,079
Voted Salaries and Wages	

MINISTRY OF CITIZENSHIP

Hon. Elaine Ziemba, Minister

DETAILS OF EXPENDITURE

Voted

Salaries and Wages (\$29,949,442)

Temporary Help Services (\$1,794,612):

Computer Freelancers Unlimited Inc., 48,036; Keith Bagg Temporary Services, 91,820; Management Board Secretariat, 1,269,004; Word Plus, 115,960; Accounts under \$44,000–269,792.

Payments to Other Ministries/Agencies (\$1,548,586):

Community and Social Services, 55,250; Health, 134,125; Labour, 101,607; Management Board Secretariat, 1,232,945; Accounts under \$44,000-24,659.

Less: Recoveries from Other Ministries (\$244,568): Management Board Secretariat, 129,429; Office Responsible for Women's Issues, 115,139.

Employee Benefits (\$5,957,324)

Payments for: Canada Pension Plan, 429,632; Dental Plan, 199,361; Employer Health Tax, 524,262; Group Life Insurance, 53,071; Long Term Income Protection, 269,417; Public Service Pension Fund, 1,659,840; Supplementary Health and Hospital Plan, 214,110; Unemployment Insurance, 818,049; Unfunded Liability—Public Service Pension Fund, 802,930; Accounts under \$44,000— 39,528.

Other Benefits: Attendance Gratuities, 3,328; Death Benefits, 266,062; Early Retirement Incentive, 41,455; Maternity Leave Allowances, 113,055; Severance Pay, 219,228.

Workers' Compensation Board, 10,424.

Payments to Other Ministries (\$364,368):

Culture, Tourism and Recreation, 46,108; Labour, 66,023; Management Board Secretariat, 52,697; Accounts under \$44,000—199,540.

Less: Recoveries from Other Ministries/Agencies (\$70,796): Accounts under \$44,000—70,796.

Travelling Expenses (\$802,174)

Hon. Elaine Ziemba, 1,535; J. Carter, 1,215; N. Alboim, 3,800; L. Ackroyd, 14,075; M. Beach, 8,067; R. Bouchard, 8,373; E. Cader, 8,220; N. Chahal, 8,275; G.O. Chaput, 11,700; K. Delgaty, 11,075; A. Farraway, 15,732; S. Gill, 13,290; H.A. Hassan, 10,350; M.C. Joakim, 11,722; S. Jostman, 15,206; K. Kevany, 12,913; V. Lakhani, 14,985; J. Lavell, 14,236; C. McKinnon, 8,335; J.D. Polley, 10,320; N. Recollet, 16,215; L. Renaud-Fisher, 8,684; P. Sabourin, 16,664; M. Sault-Jones, 9,774; S. Ward, 8,365; D. Welch, 10,804; J. Westmoreland, 8,954; Accounts under \$8,000—560,693.

Less: Recoveries from Other Ministries/Agencies (\$41,403):

Management Board Secretariat, 9,614; Office Responsible for Women's Issues, 31,199; Accounts under \$8,000—590.

MINISTRY OF CITIZENSHIP — Continued

Other Payments (\$39,440,191)

Materials, Supplies, etc. (\$10,119,018):

Avebury Research and Consulting, 63,270; Dr. Daniel J. Baum, 53,208: Bell Canada. 143.529: Catherine Bickley, 57,940; Blake Cassels and Graydon, 56,062; Bruce Levey Reporting Services, 194,553; George Carter, 47,421; Delta Chelsea Inn, 48,399; Doris Marshall Institute, 49,589; Dowrich Management Services, 48,000; EEO Associates, 99,000; Fasken Campbell Godfrey, 70,666; S. Folkes-Abraham, 96,536; G. B. Catering Limited, 90,328; Indian Prime Minister's Earthquake Fund, 100,000; Jamaican Canadian Association, 68,700; Key Learning Group, 60,790; Koskie and Minsky Barristers and Solicitors, 128,545; Katherine Laird, 61,596; Manifest Communications Inc., 91,997; Kevin Marsh, 51,300; Carla McKaque, 120,250; Media Buying Services Ltd., 200,431; Mediareach, 104,697; Metropolitan Toronto, Municipality of, 49,931; Ministries: Attorney General, 471,879; Culture, Tourism and Recreation, 523,191; Education and Training, 549,090; Finance, 112,274; Health, 218,000; Management Board Secretriat, 1,834,933; Alok Mukherjee, 48,432; Multicolor Printing Ltd., 49,821; National Printing Group, 75,771; Omnicom, 104,717; Antonia Salmon, 59,550; Jennifer Scott, 72,422; Sightlines Productions Ltd., 86,340; Annette Snowdon, 74,250; Gignac Sutts, 77,653; Taylor and Browning Designs Associates Inc., 93,156; Tenet Computer Group Inc., 678,661; Toshiba of Canada Ltd., 51,546; TV Ontario, 61,923; Western Management Consultants, 79,594; 2 Dimensions Inc., 133,024; Accounts under \$44,000-5,370,403.

Less: Recoveries from Other Ministries/Agencies (\$2,864,350):

Economic Development and Trade, 1,240,082; Management Board Secretariat, 287,715; Office Responsible for Women's Issues, 1,283,681; Accounts under \$44,000—52,872.


Grants, Subsidies, etc. (\$33,333,012):

Alderville First Nation, 139,186; Barbara Schlifer Commemorative Clinic, 226,380; Bearskin Lake Economic Development Corp., 192,500; Canadian Polish Congress, 130,000; Caribbean Cultural Committee, 128,000; Catholic Immigration Bureau, 287,058; Centre for Spanish Speaking Peoples, 124,857; Chinese Community Nursing Home YeeHong Wellness Foundation, 120,000; Chinese Information and Community Services, 202,881; Chippewas of Kettle and Stony Point First Nation, 119,729; Chippewas of Thames First Nation, 194,437; Costi-lias Immigrant Services, 177,790; Delaware Nation Council, 139,258; Doris Marshall Institute, 124.050; Folk Arts Council St. Catharines Multicultural Centre, 185.912; Human Services of Scarborough, 231,861; Immigrant and Visible Minority Women Against Abuse, 197,515; Iranian Community Association of Ontario, 118,939; Islamic Centre of Niagara Peninsula, 118,781; Islamic Society of Kingston, 155,437; Italian Canadian Benevolent Corporation, 246,250; Kingston and District Immigration Services, 151,098; Kitchener-Waterloo Multicultural Centre, 157,675; Latin American Community Centre, 120,276; London Cross Cultural Learner Centre, 233,335; London Cultural Interpretation Services, 199,519; Malton Neighbourhood Services, 120,827; Mississaugas of Scugog Island First Nation, 193,522; Multicultural Association of Northwest Ontario, 116,789; Multicultural Assistance Services of Peel, 136,556; Native Women's Resource Centre of Toronto, 251,390; Nicickousemenecaning First Nation, 323,472; Nishnawbe-Aski Nation, 3,399,924; North Caribou Lake First Nation, 352,281; Ontario Council of Agencies Serving Immigrants, 230,675; Ontario Federation of Indian Friendship Centres, 1,387,587; Ontario Native Women's Association Centre, 183,233; Ottawa-Carleton Immigrant Services Organization, 196,349; Polish Immigrant and Community Services, 401,749; Poplar Hill First Nation, 292,500; Portuguese Social Service Centre of Toronto, 142,234; Persons United for Self Help in Ontario, 190,000; Rexdale Community Microskills Development Centre, 112,692; Rexdale Women's Centre, 201,097; Royal Canadian Legion, 116,130; St. Stephen's Community House, 143,392; Skills for Change, 242,388; Social Planning Council of Peel, 169,325; Sudbury Multicultural/Folk Arts Association, 136,762; Tamil Eelam Society of Canada, 147,640; Thunder Bay Multicultural Association, 232,787; Tropicana Community Services, 111,815; Ukrainian Canadian Research and Documentation, 120,000; Vietnamese Association of Toronto, 140,948; Wahta Mohawks, 370,696; Working Women Community Centre, 136,476; Accounts under \$109,000-18,609,052.

MINISTRY OF CITIZENSHIP — Concluded

Less: Recoveries from Other Ministries/Agencies (\$4,011,839): Community and Social Services, 428,164; Economic Development and Trade, 3,583,675.	
Total Other Payments	91
Statutory (\$49,114)	
Minister's Salary (\$30,357)	
Hon. E. Ziemba	57
Parliamentary Assistants' Salary (\$18,757)	
J. Carter April 1, 1993 to March 31, 1994 9,37 D. Fletcher April 1, 1993 to March 31, 1994 9,37	
Summary of Expenditure	
Voted Salaries and Wages 29,949,442 Employee Benefits 5,957,324 Travelling Expenses 802,174 Other Payments 39,440,191	

Statutory	49,114
Total Expenditure, Ministry of Citizenship	\$76,198,245



MINISTRY OF COMMUNITY AND SOCIAL SERVICES

Hon. Tony Silipo, Minister

DETAILS OF EXPENDITURE

Voted

Salaries and Wages (\$408,554,094)

Temporary Help Services (\$2,931,271):

Aurora Business and Personnel Services Inc., 54,844; Bradson Personnel Services, 238,345; DGS Personnel, 66,116; Kellog Temporary Services, 58,157; Management Board Secretariat, 1,510,256; Manpower Temporary Services, 133,915; The People Bank, 46,369; Personnel By Elise, 88,229; Solutions, 54,026; Toronto Hospital Postgraduate Payroll Association, 199,961; Accounts under \$44,000—481,053.

Less: Recoveries from Other Ministries (\$172,963): Management Board Secretariat, 107,830; Accounts under \$44,000-65,133.

Employee Benefits (\$102,975,923)

- Payments for: Canada Pension Plan, 7,297,548; Dental Plan, 3,854,260; Employer Health Tax, 8,563,899; Group Life Insurance, 825,976; Long Term Income Protection, 4,975,720; Public Service Pension Fund, 28,848,936; Supplementary Health and Hospital Plan, 4,386,243; Unemployment Insurance, 13,989,625; Unfunded Liability-Public Service Pension Fund, 11,885,779; Accounts under \$44,000—1,598,770.
- Other Benefits: Attendance Gratuities, 1,163,323; Death Benefits, 69,859; Early Retirement Incentive, 1,638,411; Maternity Leave Allowances, 1,895,402; Severance Pay, 7,012,143.

Workers' Compensation Board, 5,389,300.

Payments to Other Ministries (\$259,642): Solicitor General and Correctional Services, 259,642.

Less: Recoveries from Other Ministries (\$678,913):

Education, 126,573; Health, 224,717; Management Board Secretariat, 110,343; Accounts under \$44,000-217,280.

Travelling Expenses (\$6,021,157)

Hon. T. Silipo, 5,102; R. Proctor, 3,771; D. Bale, 8,658; D. Barsanti, 9,707; M. Batrie, 13,512; L.L. Bertolini, 34,751; S. Bihun, 19,067; S. Braun, 13,324; G.M. Briand, 8,118; C. Brouillard, 14,522; W.R. Cerniuk, 12,544; P. Christensen, 13,708; Rev. J.D. Clark, 8,978; L.E. Coffin, 8,297; L.H. Cole, 9,655; D. Copenace, 13,311; R. Cormier, 8,806; L. Cote, 9,191; D. Crouch, 14,066; G.B. Drake, 17,678; D.K. Durkot, 11,944; B. Elo-Shepherd, 10,963; G. Erickson, 25,581; J.J. Fitzpatrick, 11,217; H. Fortunato, 8,143; E. Fraser, 9,273; J.F. Fraser, 15,630; T. Frawley, 16,856; D.R. Gamble, 13,463; D. Georgei, 10,871; E. Goss, 27,071; A.V. Guillemette, 11,807; D.M. Hayman, 28,257; Rev. R.G. Hebert, 12,496; S.E. Hildebrant, 12,496; K. Hopkins, 9,903; W.L. Hutchings, 10,710; G.S. Jackson, 9,415; K.L. Jewitt, 10,944; B.L. Johnson, 10,695; J.E. Kelloway-Tarrant, 11,275; G. Klooster, 10,443; F.P. Koch, 12,805; S.M. Kosowick, 8,974; D.J. Lafranier, 23,424; P. Lalonde, 15,041; A.M. Landry, 8,958; C.D. Lees, 14,048; S.D. Lesauvage, 9,991; K. Leslie, 13,784; N. Lindenhoff, 12,484; J. Loft, 14,349; D.B. Low, 15,332; D. Lozier, 10,413; J.T. Lynch, 9,603; G. MacDonald-Tuttle, 8,061; B.G. MacKinnon, 13,779; J.G. Manarin, 9,635; T. Marston, 18,017; M.J. McGregor, 23,822; R. McIver, 8,692; P.E. McKenzie, 8,875; M.A. McMillan, 9,398; M.

MINISTRY OF COMMUNITY AND SOCIAL SERVICES — Continued

Meadows, 10,220; P.T. Meyer, 9,643; S.H. Newroth, 24,063; P. Noble, 20,883; R.A. Nye, 30,996; R.J. Patrick, 9,138; P.A. Patterson, 9,218; D. Petiquan, 12,647; A.K. Prasuhn, 15,969; J.H. Pride, 22,397; D.I. Pringle, 11,715; J.F. Rabeau, 20,417; B. Relf, 8,211; L.A. Richie, 26,988; R.A. Rivard, 20,142; L.M. Roberts, 9,045; M. Romano, 13,012; B. Ross, 8,515; S. Schroeder, 8,526; M.R. Seymour, 11,106; A. Shabbar, 10,227; A. Sikkema, 10,213; I. Singh, 25,735; M. Snowden, 12,293; P.G. Steckenreiter, 8,335; R. Surgeoner, 8,035; N.A. True, 10,613; B. Vermette, 11,993; K.A. Wakeford, 8,146; R.A. Wells, 16,147; T.W. White, 42,524; K. Zehr, 15,540; D. Zuccato, 9,192; Accounts under \$8,000—4,713,609.

Other Payments (\$8,649,295,899)

Materials, Supplies, etc. (\$76,857,294):

- ABS System Consultants Ltd., 162,620; A.N.A.T. and Interpreting Services, 47,325; ARA Consulting Group Inc., 60,606; ASK Computer Systems (Canada) Ltd., 160,920; AT and T Capital Canada, Inc., 45,767; Abbott Laboratories Ltd., 108,199; Academy of Learning Skills Development Centre, 54,995; Adult Occupational Centre Canteen, 125,568; Dr. John S.W. Aldis, 65,852; Allseating Corporation, 76,886; Amtel Communication Systems Ltd., 47,719; Arie Shenkar and Associates, 72,243; Arqana Technologies, 136,057; Ault Foods Ltd., 670,993;
- Bassett Laudi Partners, 75,205; Beatrice Foods (Ont) Ltd., 115,738; Bell Canada, 2,397,078;
 Belmont Meat Products Ltd., 48,090; Dr. J. Blachford, 63,501; Dr. Ivan Bracaleni, 59,003;
 Bruce Edmeades Sales Ltd., 120,155; Sharon Buchanan, 47,938; Bull HN Information Systems Ltd., 102,576; Burgess Wholesale Ltd., 286,176; Edward W. Burrow, 74,992;
- Cambridge Towel Corporation, 79,849; Canada Post Corporation, 1,610,794; Canadian Corps of Commissionaires, 589,997; Canadian Tire Corp. Ltd., 61,095; Canebsco Subscription Services, 78,471; Dr. R.A. Carson, 82,547; Centra Gas Ontario Inc., 601,784; Clive Chamberlain, 105,689; Thomas C. Cheetham, 93,242; Chef Foods, 54,644; Chrysler Canada Ltd., 56,913; Coburg Public Utilities Commission, 52,177; Commercial and Industrial Moving Services Inc., 271,576; Consumers Gas Co., 558,240; Country Produce, 67,383; Crowe's Footwear Ltd., 53,958;
- Dale Intermediaries Ltd., 205,766; Tod Daley, 46,369; Datafile, 189,163; Davis and Henderson Intercheques, 85,999; Derry Foods Limited, 230,995; Diversey Wyandotte Inc., 60,983; Donegan Consulting, 73,100; Doris Marshall Institute for Education and Action, 77,672; Drug Trading Company Ltd., 253,926; Louise Dube, 44,725;

Enera Controls, 76,620; Esso Petroleum Canada, 87,406; Etobicoke Hydro, 123,622;

Finlay Greenwood Inc., 65,688; Elana H. Fleischmann, 75,300;

- G.B. Catering Limited, 73,908; GFS Canada Inc., 92,928; Grand and Toy Ltd., 150,562;
- S. Haennel, 118,206; Hammerson Properties Inc., 105,159; Health Vision Corporation, 87,955; Hickeson-Langs Supply Co., 1,093,939; Hospital Food Services—Ontario Inc., 307,066;

Inter City Papers Limited, 99,828; Intertan Canada Ltd., 1,230,252; Daphne A. Intrator, 75,295;

J and D Systems Inc., 122,583; J. Quattrocchi and Co. Ltd., 82,770;

Knoll North America Corporation, 153,647; Kodak Canada Inc., 183,521;

LGS Group Inc., 69,750; LMS Equipment Inc., 46,283; Laidlaw Foundation, 50,000; Lancaster Business Forms Canada, 129,656; Lue Lefebvre, 47,844; Dr. J.R. Leitch, 68,661; Lipson's Stores Ltd., 81,069; Llewellyn Security, 60,433; London Hospital Linen Service, 452,589; London Public Utilities Commission, 147,452;

MINISTRY OF COMMUNITY AND SOCIAL SERVICES — Continued

MID Ontario Disposal, 47,306; Maggi Systems Consultants Inc., 44,034; Manufacturer Finance Programs Ltd., 4,843,374; Maple Leaf Food Inc., 43,169; Dr. Michael M. Marijan, 44,578; Marmer Penner Inc., 764,999; D. Marvin, 71,598; Stephen Mason, 81,844; Meatland Noack and Hanmer Ltd., 163,457; Media Buying Services Ltd., 116,464; Metropolitan Toronto Police, 47,346; Milner Graphics, 118,201; Ministries: Attorney General, 1,884,101; Health, 10,945,824; Management Board Secretariat, 13,363,693; Solicitor General and Correctional Services, 440,817; Transportation, 58,236; Mobility Canada, 57,693; Model Uniform Rental Services Ltd., 180,326; Moduform Inc., 124,240; Montcalm Meats Inc., 54,602; Morgan/Scott Group, 170,938; Motorola Canada Ltd., 99,139; Ronald A. Murdock, 44,774;

NRB Inc., 45,284; Northern Telephone Ltd., 88,006;

- Oakville Hydro Electric Commission, 156,931; Office Equipment Co. of Canada, 74,084; Ontario Association of Interval and Transition Houses, 68,325; Ontario Hydro Electrical Inspection Office, 1,248,578; Orillia, City of, 162,318; Orillia Water, Light and Power Commission, 441,896;
- Petro Canada, 128,546; Pitney Bowes Leasing, 390,242; Plainfield Children's Home, 45,600; Postage By Phone, 88,700; The Printing Corporation Inc., 61,906; Pro Art Graphics, 53,708; Professional Computer Consultants Group Ltd., 73,840; Procter and Gamble Co. of Canada Ltd., 137,955; Purolator Courier Ltd., 258,565;

Queen's University, 1,210,947;

- R.A. Doran Clothing Stores Ltd., 90,901; RJR MacDonald Inc., 72,304; Ross-Clair Contractors, 372,695;
- SMW Advertsing Ltd., 66,651; Les Samson, 47,376; Sandoz Nutrition, 53,958; Savin Canada Inc., 578,335; Shell Canada Products Ltd., 290,552; Shoppers Drug Mart, 86,386; Deon Sissing, 44,097; Smiths Falls Water Commission, 77,228; H. Sohn, 54,274; Sprint Computer Services Canada Ltd., 71,178; Catherine Steele, 185,746; Stewart Wholesale Co. Ltd., 61,206; Strano Foods Ltd., 484,343; Summit Food Distributors Inc., 66,271; Sunoco, 157,151;
- Thistletown Psychiatric Associates, 283,848; Tie/Communications Canada Inc., 56,279; Toshiba of Canada Ltd., 54,646;
- Underwear Mills Inc., 54,885; Union Gas Limited, 738,760; Unique Envelope Inc., 72,403; Unisource Canada Inc., 63,185; Unitel Communications Inc., 153,355; University of Toronto, 151,279; University of Waterloo, 99,496; University of Western Ontario, 567,243;

Victoria Hospital Corporation, 115,022;

Westburne Central Supply, 82,945; Woodstock Public Utility Commission, 57,421;

Xerox Canada Inc., 317,179; Accounts under \$44,000—16,109,261.

Grants, Subsidies, etc. (\$8,572,438,605): Adults' and Children's Services (\$8,572,438,605): Program Administration (\$232,001): Policy and Program Development Projects (\$26,501): Accounts under \$109,000—26,501.

> Named Grants (\$205,500): Accounts under \$109,000-205,500.

MINISTRY OF COMMUNITY AND SOCIAL SERVICES - Continued

- Income Maintenance (\$6,480,756,783):
 - Provincial Allowances and Benefits (\$3,431,234,207):
 - Bay Optical, 127,221; Canadian Hearing Society, 163,967; Hakim Optical, 1,124,855; Lenscrafters, 497,682; Ministries: Attorney General, 4,230,254; Health, 1,923,586; Ontario Dental Association, 58,241,945; Optical Factory, 243,945; Precision Optical, 212,405; Professional Nursing Services Ltd., 165,232; Public Optical, 216,100; Shorney's Optical, 218,325; Accounts under \$109,000-3,363,868,690.
 - Municipal Allowances and Benefits (\$2,779,859,936):
 - Admaston, Township of, 113,808; Alderville First Nations, 170,217; District of Algoma Social and Family Services, 10,611,577; Algonquin Golden Lake First Nation, 222,857; Alice and Fraser, Township of, 189,267; Anishinawbe of Wauzhushk Onigum, 198,555; Arnprior, Town of, 1,000,301; Asphodel, Township of, 619,919; Assiginack, Township of, 127,975; Attawapiskat First Nation, 2,378,455;
 - Barrie, City of, 11,805,688; Batchewana Indian Band, 212,116; Bearskin Lake Band, 227,067; Beausoleil First Nation, 847,480; Belmont and Methuen, Township of, 865,577; Big Grassy Band Reserve, 292,251; Brant County, 19,853,520; Brockville, City of, 6,597,029; Bromley, Township of, 149,156; Bruce, County of, 8,372,782; Brunswick House Band, 150,659; Burleigh and Anstruther, Townships of, 207,329;
 - Carnarvon, Township of, 181,818; Cat Lake Band #63, 597,026; Cavan, Township of, 267,962; Chandos, Township of, 123,240; Chatham, City of, 9,597,580; Chiefs of Ontario Inc., 737,798; Chippewas of Kettle and Stony Point, 544,557; Chippewas of Nawash First Nation, 294,798; Chippewas of Rama First Nation, 621,577; Chippewas of Saugeen, 911,221; Chippewas of Sarnia Indian Band, 745,354; Chippewas of The Thames First Nation, 738,452; Cobalt, Town of, 206,009; Cobden, Village of, 111,154; Cochrane District Welfare Administration Board, 3,675,781; Constance Lake First Nation, 526,097; Cornwall, City of, 17,950,505; Curve Lake First Nation, 581,970;
 - Deep River, Town of, 130,828; Deer Lake First Nation, 1,473,018; Douro, Township of, 180,175; Dryden, Town of, 553,386; Dufferin, County of, 5,629,205; Dummer, Township of, 441,029; Durham, Regional Municipality of, 87,458,405;
 - Eabametoong First Nation, 1,473,163; Ear Falls, Township of, 166,011; Elgin, County of, 4,169,074; Englehart, Town of, 321,429; Ennismore, Township of, 425,663; Essex, County of, 14,145,282;

Fort Albany First Nation, 1,037,889; Fort Severn Indian Band, 434,967;

- Galway and Cavendish, Township of, 122,041; Gananoque, Separated Town of, 1,167,516; Geraldton, Town of, 662,281; Ginoogaming First Nation, 171,525; Grassy Narrows Band, 854,807; Grey, County of, 11,903,397; Gull Bay Indian Band, 386,054;
- Hagarty and Richards, Township of, 199,609; Haileybury, Town of, 753,574;
 Haldimand-Norfolk, Regional Municipality of, 12,118,384; Haliburton, County of, 4,410,625; Halton, Regional Municipality of, 29,038,474; Hamilton-Wentworth, Regional Municipality of, 136,258,068; Harvey, Township of, 858,484; Hastings, County of, 36,390,231; Havelock, Village of, 665,016; Henvey Inlet First Nation, 194,108; Hinchinbrooke, Township of, 287,530; Horton, Township of, 238,882; Huron, County of, 4,040,810;

MINISTRY OF COMMUNITY AND SOCIAL SERVICES - Continued

Ignace, Township of, 290,471; Iskutewisakaygun #39 Independent First Nation, 261,863;

Jaffray and Melick, Township of, 205,696;

- Kasabonika Lake Indian Band, 705,024; Kashechewan First Nation, 2,102,421; Keewatin, Town of, 136,576; Kennebec, Township of, 274,179; Kenora, Town of, 2,429,598; Unorganized District of Kenora, 2,950,943; Kent, County of, 16,394,872; Kingfisher Lake Band, 236,629; Kingston, City of, 24,924,248; Kingston, Township of, 4,092,523; Kirkland Lake, Town of, 2,033,205; Unorganized District of Kirkland Lake, 864,756;
- Lac La Croix Band, 181,909; Lac Seul Band, 715,044; Lakefield, Village of, 384,239; Lambton, County of, 22,897,384; Lanark, County of, 10,655,180; Latchford, Town of, 126,740; Leeds and Grenville, United Counties of, 7,479,916; Lennox and Addington, County of, 6,491,093; Little Current, Town of, 344,976; London, City of, 109,887,091; Longlac, Town of, 119,588; Longlac #58 Indian Band, 564,492; Loughborough, Township of, 358,032;
- Machin, Township of, 119,646; Manitouwadge, Township of, 350,182; Marathon, Township of, 510,841; Marten Falls First Nation #65, 445,503; Improvement District of Matachewan, 211,263; Mattagami Band of Ojibways, 135,936; McGarry, Township of, 397,828; McNab, Township of, 319,793; Metropolitan Toronto, Municipality of, 1,003,947,996; Middlesex, County of, 6,135,730; Millbrook, Village of, 153,976; Ministries: Attorney General, 1,004,968; Health, 1,613,892; Mississaugas of New Credit First Nation, 294,521; Mohawks of Bay of Quinte, 440,797; Moose Factory First Nation, 1,525,139; Moravian of the Thames Indian Band, 503,603; Munsee Delaware Nation, 198,597; Muskoka, District Municipality of, 10,774,690; Muskrat Dam Band, 232,818;
- Naicatchewenin Band, 134,468; New Liskeard, Town of, 226,238; Niagara, Regional Municipality of, 95,063,403; Nipissing #10, Band of Ojibways, 733,951; Nipissing District Social Service Board, 4,476,192; North Bay, City of, 10,447,548; Unorganized District of North Bay, 2,561,876; North Caribou Lake Band, 454,356; North Spirit Lake Band, 250,495; Northumberland, County of, 11,240,777; Northwest Angle Band #33, 167,497; Northwest Angle Band #37, 320,863; Norwood, Village of, 523,087;
- Ojibways of Couchiching Band, 225,108; Ojibways of Dokis Indian Band, 168,158; Ojibways of Fort William Indian Band, 653,711; Ojibways of Garden River Band, 279,918; Ojibways of Mississauga, 288,244; Ojibways of Onegaming, 296,415; Ojibways of Pic River First Nation, 273,646; Ojibways of Serpent River, 196,952; Ojibways of Shawanaga Indian, 150,418; Ojibways of Shoal Lake Indian, 177,357; Olden, Township of, 220,175; Oliver, Township of, 121,601; Ontario Municipal Social Services Association, 1,244,500; Ontario Native Welfare Administrators Association, 204,630; Onyota'A:ka, 1,221,069; Osnaburgh Band, 701,700; Oso, Township of, 284,587; Otonabee, Township of, 381,619; Ottawa-Carleton, Regional Municipality of, 293,261,893; Oxford, County of, 15,764,450;
- Parry Sound, District of, 8,955,826; Peel, Regional Municipality of, 115,698,105; Pembroke, City of, 1,900,241; Perth, County of, 1,214,108; Petawawa, Township of, 227,375; Petawawa, Village of, 291,109; Peterborough, City of, 23,415,810; Pickle Lake, Township of, 186,702; Pic Mobert Indian Band, 413,227; Pikangikum Band, 3,035,377; Pittsburgh, Township of, 589,897; Poplar Hill Band, 570,505; Portland, Township of, 283,314; Prescott, Town of, 1,143,715; Prescott and Russell, United Counties of, 15,192,596; Prince Edward, County of, 3,123,268;

MINISTRY OF COMMUNITY AND SOCIAL SERVICES - Continued

- Rainy River, District of, 1,805,380; Rainy River Indian Band, 114,988; Red Lake, Township of, 560,792; Red Rock Band, 233,441; Renfrew, Town of, 1,053,359; Rocky Bay First Nation, 436,427; Rolph, Buchanan, Wylie and McKay, Township of, 277,758; Ross, Township of, 143,804;
- Sachigo Lake Band, 323,949; Sagamok Anishnawbek, 764,717; St. Mary's, Town of, 199,691; St. Thomas, City of, 6,632,531; Sandy Lake Band, 3,403,863; Sault Ste. Marie, City of, 32,982,042; Unorganized District of Sault Ste. Marie, 3,306,663; Schreiber, Township of, 228,062; Seine River Indian Band, 207,803; Shuniah, Municipality of, 160,541; Simcoe, County of, 35,846,764; Sioux Lookout, Town of, 932,905; Six Nations Indian Reserve, 3,031,151; Smith, Township of, 1,001,016; Soldiers' Aid Commission of Ontario, 161,200; South Monaghan, Township of, 166,667; Stormont, Dundas and Glengarry, United Counties of, 8,491,376; Storrington, Township of, 201,902; Stratford, City of, 2,937,716; Sudbury, District of, 55,092,357; Unorganized District of Sudbury, 1,894,890;
- Terrace Bay, Township of, 126,137; Thunder Bay, City of, 20,968,616; Unorganized District of Thunder Bay, 2,801,629; Timmins, City of, 10,728,682; Unorganized District of Timmins, 2,937,589;

Victoria, County of, 13,165,802;

Wabaseemoong Independent Nation, 968,273; Wabigoon Lake First Nation, 154,146;
Walpole Island First Nation, 1,500,191; Wapekeka Band, 455,117; Wasauksing First Nation, 569,164; Washagamis Band, 219,955; Waterloo, Regional Municipality of, 85,080,413; Wellington, County of, 23,093,251; West Bay Band of Manitoulin Island, 476,366; Westmeath, Township of, 116,481; Whitefish Bay Band #32A, 577,566; Whitefish Lake Indian Reserve, 121,522; Whitefish River First Nation, 146,618; Wikwemikong Unceded Indian Reserve, 1,071,743; Windsor, City of, 51,546,500; Unorganized District of Windsor, 149,514; Wunnumin Lake Band, 332,067;

York, Regional Municipality of, 66,355,155; Accounts under \$109,000-4,831,776.

Ontario Drug Benefit Plan (\$269,653,240):

- Payments to the Ministry of Health in respect of: Provincial Allowances and Benefits, 179,106,491; Municipal Allowances and Benefits, 90,546,749.
- Named Grants (\$9,400): Accounts under \$109,000—9,400.

Adult Social Services (\$209,728,982):

Community Counselling and Support Services, (\$51,563,486):

- Addiction Services (Hastings and Prince Edward County House), 306,361; All Saints Church Community Centre, 246,225; Alpha House Inc., 308,598; Anglican Houses, 474,138;
- Billy's House of Transition, 114,311; Brampton Multicultural Community Centre Inc., 165,657; Bridge House Kingston Inc., 132,481; The Brock Cottage, 467,494; Buena Vista on the Rideau, 255,862;
- Canadian Deaf Blind and Rubella Association, 243,748; Canadian Hearing Society, 1,206,659; Canadian National Institute for the Blind, 557,080; Centre francophone de Sault Sainte-Marie, 193,690; Le centre de santé communautaire de Niagara, 227,900; Centre médico social communautaire, 336,537; Centre de santé et services communautaires, Hamilton, 202,500; Charity House (Windsor), 249,632; Cheshire Homes Foundation of Canada Inc., 575,917; Citizens Against

Sexual Child Abuse, 388,231; Clarissa Manor Inc., 150,702; Community Counselling of Nipissing, 149,995; Cornwall and Area Substance Abuse Treatment Centre, 267,132; Crossroads Centre Inc., 279,639;

Dawn House Women's Shelter (Kingston) Inc., 156,962; Destiny Manor Inc., 195,790; Dixon Hall, 218,514;

Ecuhome Corp., 1,615,200; Elizabeth Fry Society of Kingston, 239,857;Emmanuel United Church, 125,590; Empathy House of Recovery, 235,810; Evangel Hall Nonprofit Housing Corp., 116,882;

- Family Focus of Leeds and Grenville, 137,669; Friendship House-Centre d'accueil, 215,495;
- Good Shepherd Centre-Hamilton, 118,240; Grace House Inc., 173,669; Group Home for Deaf-Blind Persons (Brantford) Inc., 775,247;
- Halfway House North Bay Inc., 318,300; Halton, Regional Municipality of, 258,658; Hamilton-Wentworth, Regional Municipality of, 141,315; Hamilton-Wentworth Chapter of Native Women Inc., 190,683; Harambe Centres Canada, 381,148; Homes First Society, 734,472; Hostel Services (Durham Region) Inc., 128,274; House of Friendship of Kitchener, 494,380;
- Incorporated Synod of the Diocese of Ottawa, 450,454; Independent Living Residences for Deaf-Blind, 281,047; Inter-Cultural Neighbourhood Social Services, 170,606;
- James Street Recovery Program, 120,648; John Howard Society of Durham Region, 159,905;
- Kashadaying Residence Inc., 119,001; Kenora District Del Art Manor, 177,029; Kingston Home Base Non-Profit Housing Inc., 151,192;
- Lakeshore Area Multi-Service Project Inc., 130,404; Law Society of Upper Canada, 512,489; London, City of, 592,450; Lutheran Community Care Centre, 157,573;
- MacKay Manor Inc., 180,394; Maison Fraternité, 347,823; Metropolitan Toronto, Municipality of, 4,626,065; Ministry of Citizenship, 431,625; Mission Services of London, 234,266;
- Native Canadian Centre of Toronto, 115,309; Ne-Chee Friendship Centre, 253,719; Niagara, Regional Municipality of, 187,942; North Frontenac Community Services Corp., 230,463; North Kingston Community Council, 130,790;
- Ontario Municipal Social Services Association, 476,000; Open Door Concept Welland Inc., 122,200; Opportunity for Advancement Inc., 113,043; Options Bytown Non-Profit Housing Corporation, 246,441; Ottawa-Carleton, Regional Municipality of, 1,408,465;
- Pedahbun Lodge, 234,336; Peel, Regional Municipality of, 535,137; Phoenix Rising Non-Profit Homes, 265,020;

Rockhaven Halfway House, 242,971;

St. Matthew's House, 193,572: St. Michael's Halfway Homes Inc., 479,159; Salvation Army Canada East, 2,760,386; Sault Ste. Marie Alcohol Recovery Home Inc., 268,112; Serenity House Inc., 297,815; Simcoe/Muskoka/Parry Sound District

Halfway House, 295,789; Street Haven at the Crossroads, 363,472; Sudbury Community Service Centre, 127,449;

Toronto Christian Resource Centre, 183,924; Transition House, 279,749; Tropicana Community Services Organization of Scarborough, 112,260; Turning Point Inc., 203,948; Turning Point Youth Services, 277,503;

Vaughan Neighborhood Support Centre, 112,886;

- Waterloo, Regional Municipality of, 158,878; Wayside House of Hamilton, 268,769;
 Wayside House of St. Catharines, 217,122; Wesley Urban Ministries, 367,682;
 Windsor, City of, 267,502; Woodgreen Community Centre, 312,060;
- Y.W.C.A. of Canada, 321,831; Yonge Street Mission, 130,620; York, Regional Municipality of, 216,180; York Community Services, 238,814; Youth Habilitation (Quinte) Inc., 397,227; Youth Housing (Markham) Inc., 351,782;

3C's Reintroduction Centre, 254,787; Accounts under \$109,000-14,226,757.

Employment Services and Supports (\$91,161,250):

- Algoma District Social and Family Services, 656,166; Alternative Computer Training for the Disabled, 172,851; Amity Goodwill Industries, 1,150,306; Anglican Houses, 614,995; Association for Handicapped Adults, 730,816;
 - BALANCE (Blind Adults Learning about Normal Community Environment), 392,309; Bahn Mobility Corp., 136,129; Barrie, City of, 156,355; Bob Rumball Centre for the Deaf, 351,976; Boys' Home, 369,832; Brant County, 535,300; Brant Youth Services, 223,090; Bruce, County of, 161,163;
 - COSTI-lias Immigrant Services, 229,817; Cambrian College of Applied Arts and Technology, 203,522; Cambridge Employment Options, 230,144; Canadian Hearing Society, 2,453,119; Canadian Mental Health Association, 258,781; Canadian National Institute for the Blind, 3,102,719; Canadian Paraplegic Association, 145,518; Carleton University, 114,620; Catholic Family Services of Hamilton-Wentworth, 223,568; Central Marketing Services, 241,537; Chatham, City of, 123,764; Chiefs of Ontario Inc., 3,327,000; Children's Mental Health Service of Haldimand-Norfolk, 194,204; Chisholm Educational Centre Inc., 125,370; Community Living-Mississauga, 138,255; Community Opportunities Development Association of Waterloo/Wellington Region, 694,658; Community Sheltered Workshops, 307,196; Confederation College of Applied Arts and Technology, 151,899; Corbrook/Scarbrook Enterprises, 1,375,729; Cornwall, City of, 203,749; Craig Reading and Educational Services Inc., 177,357; Crisis Centre North Bay, 198,077;
 - District of Sudbury Social Services, 622,154; Doncaster Medical Portage Place, 162,142; Durham, Regional Municipality of, 810,681;

Eganville, Village of, 121,137; Essex, County of, 535,678;

Frontier College, 133,624; Frontier Computing, 268,449;

- Gallaudet Bookstore, 587,826; Goodwill Industries of Toronto, 3,246,380; Goodwill Industries of Windsor Inc., 511,721; Grey, County of, 281,656;
- Haldimand-Norfolk, Regional Municipality of, 157,632; Halton Adolescent Support Services, 576,883; Halton, Regional Municipality of, 337,559; Hamilton-Wentworth, Regional Municipality of, 1,069,760; Hardy Geddes House Inc.,

- 173,990; Harmony Centre Skills Unlimited, 190,724; Hastings, County of, 131.238; House of Friendship of Kitchener, 230.086; Humber College of Applied Arts and Technology, 116,290;
- Indian Youth Friendship Society, 128,225; Inn of The Good Shepherd (Sarnia) Inc., 237.810:
- Jewish Vocational Services of Metropolitan Toronto, 1,322,355; John Howard Society of Durham Region, 224,804; John Howard Society of Sault Ste. Marie, 175,746;
- Kenora, Town of, 144,804; Kent, County of, 152,358; Kingston, City of, 359,496; Kingston Community Counselling Centre, 133,346;
- Dr. J.M. Lacroix, 162,491; Lakeshore Area Multi-Service Project Inc., 451,011; Lake of the Woods Child Development Centre, 117,019; Line 1000 Placement Services, 140,947; London, City of, 699,207; London Goodwill Industries Association, 1,379,418; Lovesick Lake Native Women's Association, 300,000; Low Income People Involvement of Nipissing Inc., 535,025;
- Madonna University, 218,740; Massey Centre for Women, 118,987; Men's Support Services of York Region, 136,565; Meta Vocational Services Inc. 152,228; Metropolitan Toronto, Municipality of, 8,179,218; Metropolitan Toronto Association for Community Living, 633,564; Ministry of Health, 302,600: Mission Services of Hamilton Inc., 325,458;
- Nexus Youth Services, 209,202; Niagara, Regional Municipality of, 872,295; Nipissing District Social Service Board, 135,742; North Bay, City of, 145,829; Northern Lights, 240,049; Northumberland, County of, 439,417; N'Swakamok Native Friendship Centre, 113.073:
- Ontario Dental Association, 115,032; Ontario Federation for the Cerebral Palsied, 388,238; Ontario March of Dimes, 5,512,876; Ontario Municipal Social Services Association, 488,800; Oolagen Community Services, 188,032; Opportunities 2000, 350.035; Ottawa-Carleton, Regional Municipality of, 3.979.571; Our Place (Peel), 114,709;
- Peel Career Assessment Services, 275,435; Peel, Regional Municipality of, 644,759; Persons United for Self-Help Central Peterborough, 1,795,560; Peterborough, City of, 263,819; Prescott and Russell Children's Aid Society, 121,579; Prescott and Russell. United Counties of, 291,547;
- Richmond Youth and Family Centre, 113,790; Rochester Institute of Technology, 386.372; Royal Ottawa Health Care Group, 126.239;
- Salvation Army Canada East, 887,484: Sarnia Goodwill Industries Inc., 292,970: Sault College of Applied Arts and Technology, 132,252; Sault Community Information and Career Centre, Inc., 206,041; Sault Ste. Marie, City of, 188,785; Shoore Centre for Learning, 244,320; Simcoe, County of, 670,007; Six Nations Indian Reserve, 189,446; Stormont, Dundas and Glengarry, United Counties of, 140,621; Sudbury Action Centre for Youth Inc., 153,806;
- Thunder Bay, City of, 770,775; Tillsonburg and District Association for Community Living, 129,520; Torchlight Services, 258,976; Toronto Transit Commission, 113,059; Turning Point Youth Services, 283,518;

Valley East Youth Centre, 114,126;

- Waterloo, Regional Municipality of, 660,930; Welland Youth Group Home and Housing Program, 196,335; Windsor, City of, 813,968;
- Y.M.C.A. of Metropolitan Toronto, 515,185; York, Regional Municipality of, 373,238; York University, 122,420; Youthdale Treatment Centres, 258,057; Youth Habilitation (Quinte) Inc., 131,109; Youthlink Residential Centres, 332,214; Youth Services Bureau of Ottawa-Carleton, 384,447; Accounts under \$109,000– 18,276,145.

Violence Against Women (\$69,470,246):

- Abrigo (Portuguese Family Resource Centre), 267,300; Algoma District Social and Family Services, 443,581; Alternatives for Family Abuse, 149,983; Anduhyaun Inc., 697,001; Anselma House, 421,829; Armagh, 117,558; Assaulted Women's Helpline, 509,080; Atenlos Native Women's Services, 370,000; Atikokan Crisis 637,726; Avoca Foundation, 471,372;
- Baldwin House, 384,960; Barbra Schlifer Commemorative Clinic, 166,181; Beendigen Inc., 491,400; Bernadette McCann House for Women Inc., 401,624; Black River, Township of, 278,126; Boreal Centre of Timiskaming, 123,105;
- C.A.S. of: County of Grey and City of Owen Sound, 190,568; Oxford County, 222,117; COSTI-lias Immigrant Services, 112,166; Canadian Mental Health Association, 145,261; Catholic Family Development Centre of Thunder Bay, 177,116; Catholic Family Services of Peel-Dufferin, 337,709; Catholic Family Services of Ottawa-Carleton, 187,985; Catholic Family Services of Toronto, 467,399; Catulpa-Tamarac, 311,077; Le centre de santé communautaire de Niagara, 186,700; Centre Hastings Safe Family Environment Project Inc., 145,729; Centre for Spanish Speaking Peoples, 131,041; Chapleau, Hornepayne, Algoma District Women in Crisis Inc., 324,498; Chatham-Kent Women's Centre Inc., 686,037; Chinese Family Life Services, 149,060; Collingwood Crisis Centre, 367,373; Community Counselling of Nipissing, 181,740; Community Justice Initiatives of Waterloo Region, 161,796; Community Resource Centre of Goulbourn, Kanata and West Carleton, 218,399; Counselling and Human Relations Institute, 301,022; Crisis Centre North Bay, 314,118; Crisis Homes Inc., 605,128;
- Design for a New Tomorrow, 282,366; Disabled Women's Network, 170,144; District of Parry Sound Welfare Administration Board, 306,409; Durham, Regional Municipality of, 253,669;
- Eabametoong First Nation, 112,063; Education Wife Assault, 187,747; Elliot Lake Family Life Centre, 127,726; Elliot Lake Women's Group Inc., 376,171; Emily Stowe Shelter for Women, 328,490; Ernestine's Women's Shelter, 354,978;
- Family Counselling and Support Services of Guelph-Wellington, 153,913; Family Counselling Centre of Brant Inc., 147,549; Family and Credit Counselling Services York, 192,042; Family Crisis Shelter (Cambridge), 280,857; Family Services Association of Metropolitan Toronto, 571,072; Family Services Centre of Ottawa-Carleton, 250,008; Family Services Centre of Sault Ste. Marie and District, 249,671; Family Services of Hamilton-Wentworth Inc., 272,652; Family Services of Peel, 303,146; Family Services Perth-Huron, 121,845; Family Transition Place, 577,234;
- Geraldton, Town of, 212,052; Gloucester Centre for Community Resource, 248,682; Good Shepherd Centre-Hamilton, 365,201; Greek Orthodox Diocese of Toronto

(Canada), 196,584; Green Haven Shelter for Women, 401,650; Guelph-Wellington Women In Crisis, 393,362;

- Haldimand-Norfolk Women's Shelter, 544,369; Halton Family Services, 251,753; Halton Women's Place, 447,420; Hamilton-Wentworth, Regional Municipality of, 1,054,086; Hiatus House Windsor, 1,095,667; Homeward Family Shelter, 371,870; Hope Haven Homes Family Rehabilitation Centre, 221,497; Hoshizaki House and Dryden District Crisis Shelter, 386,316; Huronia Transition Homes Inc., 483,884;
- Immigrant and Visible Minority Women Against Abuse, 250,753; Ingamo Family Home (Woodstock) Inc., 280,241; Interim Place, 617,518; Interval House of Hamilton-Wentworth, 396,654; Interval House of Ottawa-Carleton, 423,149; Interval House of Toronto, 337,594; Lanark County Interval House, 456,543; Leeds and Grenville Interval House, 400,434;
- Kapuskaping, Town of, 242,611; Kenora Family Resource Centre, 503,284; Kingston Interval House, 512,992;
- Lake Superior-Northshore Family Resource Centre, 302,032; Lennox Addington Interval House, 376,455; Le service familiale de Sudbury, 189,456; London Battered Women's Advocacy Clinic, 304,763; London, City of, 328,463; London Second Stage, 134,593;
- Maggie's Resource Centre for Women, 155,256; Maison d'Amitié Inc., 361,215; Maison Interlude House Inc., 445,559; Manitoulin Haven House Inc., 397,052; Mattawa, Town of, 265,437; Metropolitan Toronto, Municipality of, 6,273,493; Mission Services of Hamilton Inc., 221,067; La montée d'elle Centre de ressource pour violence familiale S.D. and G. Inc., 338,818; Moosonee Development Area Board, 321,961; Muskoka Women's Advocacy Group, 356,444;
- Naomi's Family Resource Centre, 345,861; Nelson House of Ottawa-Carleton, 398,237; New Starts for Women Inc., 327,785; Niagara Women In Crisis, 255,019; Nipissing Band of Ojibways #10, 288,120; Nipissing Transition House, 364,409; North York Women's Shelter, 342,167; Nova Vita Women's Shelter Inc., 519,631;
- Ojibways of the Mississauga Indian Band, 242,298; Optimism Place Second Stage Residences, 124,159; Ottawa-Carleton, Regional Municipality of, 2,007,206;
- Pavilion Family Resource Centre, 373,032; Peel, Regional Municipality of, 223,146; People In Transition (Alliston) Inc., 401,368; Perth County Transition Home for Women Inc., 395,053; Phoenix Stage 2 Housing of Huron County, 178,453;
- Le reseau des femmes du sud de l'Ontario, 142,626; Riverdale Immigrant Women's Centre, 159,099;
- S.O.S. Femmes, 174,680; St. Matthew's Harmony House, 260,227; Salvation Army, Canada East, 157,848; Sedna Women's Shelter and Support Services Inc., 589,264; Shirley Samaroo House of the City of York, 357,119; Sioux Lookout, Town of, 199,424; Six Nations Indian Reserve, 432,690; South and Metcalfe Non-Profit Housing Corp., 174,192; Sturgeon Falls, Town of, 316,743; Survival Through Friendship House of Huron County Inc., 431,345;
- Three Oaks Foundation, 427,356; Thunder Bay Physical and Sexual Assault Crisis Centre, 229,514; Thunder Bay, City of, 238,773;

- Victim Services of Peel, 239,392; Victoria County Women's Resource Services, 679,588;
- Walpole Island First Nation, 118,400; Waterloo, Regional Municipality of, 379,932; Wellington, County of, 199,094; Windsor, City of, 847,325; Women and Children's Crisis Centre, 600,439; Women In Crisis Algoma Inc., 734,703; Women In Crisis Northumberland County, 455,060; Women In Crisis-Sioux-Hudson North, 219,435; Women In Transition, 532,104; Women's Centre (Grey-Bruce) Inc., 619,132; Women's Community House (Semja) Inc., 877,124; Women's Emergency Centre (Woodstock) Inc., 382,230; Women's Habitat, 657,045; Women's Hostels Inc. (Nellie's), 699,347; Women's House of Bruce County, 167,138; Women's Interval Home of Sarnia-Lambton Inc., 658,376; Women's Place-Welland District, 368,434; Women's Place (St. Catharines and District) Inc., 435,175; Women's Rural Resources Centre of Strathroy and Area, 365,939; Women's Shelter of Georgina Inc., 279,539; Woodgreen Red Door Family Shelter, 291,503;
- Y.W.C.A. of Canada, 3,402,144; Yellow Brick House, 633,299; York, Regional Municipality of, 311,941; Accounts under \$109,000-3,896,717.
- Less: Recoveries from Other Ministries (\$2,500,000): Education, 2,500,000.
- Named Grants (\$34,000): Accounts under \$109,000-34,000.

Children's Services (\$1,174,331,964):

Community Support Services (\$19,022,005):

Adventure Place, 222,307; Association of Agencies for Treatment and Development, 306,500; Blue Hills Academy, 168,038; C.A.S. of: County of Haldimand, 122,400; District of Rainy River, 154,300; C M Hincks Treatment Centre, 367,222; Central Toronto Youth Services, 489,676; Centre de counselling familial de Timmins Inc., 192,744; Chedoke-McMaster Hospitals, 125,330; Children's Council of Halton, 129,973; Children's Mental Health Services (Sudbury), 127,323; Children's Services Council of Windsor-Essex County, 178,978; Children's and Youth Services Council, 114,484; Chippewas of Nawash First Nation, 161,149; Community Services Coordination and Advisory Group York Region, 166,902; Conseil de planification des services communautaires de Prescott-Russell, 134,096; Dellcrest Children's Centre, 751,121; Équipe psycho-sociale pour enfants et adolescents francophones de Stormont, Dundas et Glengarry, 550,000; Etobicoke Board of Education, 459,000; Family and Child Services of Guelph and Wellington, 497,837; Geneva Centre for Autism Communications and Language Disorders, 210,506; George Hull Centre for Children and Families, 197,185; Harbour Youth Services of Thunder Bay, 276,800; Kerry's Place, 301,325; Kina Gbezhgomi Child and Family Services, 1,503,604; London Co-Ordinating Committee for Children and Youth, 328,608; Lutherwood, 194,536; Native Canadian Centre of Toronto, 111,707; Network North, 393,323; Niagara Community Services Council, 268,650; Nog-Da-Win-Da-Min Family and Community Services, 1,834,644; North Kingston Community Health Centre, 700,000; North of Superior Community Mental Health Program, 500,114; North York Inter Agency Council, 114,268; N'Swakamok Native Friendship Centre, 740,527; Ontario Prevention Clearinghouse, 340,014; Patricia Centre for Children and Youth, 253,200; Payukotayno James and Hudson Bay Family Services, 259,277; Peterborough Children's Services Group, 132,000; Regent Park Community Health Centre, 669,000; Residential Placement Advisory Committee of Metropolitan Toronto, 128,500; Salvation Army Canada East, 391,200; Sarnia Lambton Centre for Children and Youth, 119,318; Social Services Research and

Advisory, 179,899; South Cochrane Child/Youth Services, 144,152; Southeast Ottawa Community Resource Centre, 507,000; Tikinagan Child and Family Services, 225,329; Vermilion Bay Area Social Planning Council, 128,252; Walpole Island First Nation, 526,700; Waterloo, Regional Municipality of, 252,026; Wauzhushk-Onigum First Nation, 210,000; Accounts under \$109,000-1,460,961;

Child Welfare (\$351,139,746):

Beausoleil First Nation, 180,209; C.A.S. of: Algoma, 3,612,763; City of Belleville/ County of Hastings/City of Trenton, 4,188,222; Brant, 3,913,656; Brockville/Leeds and Grenville, United Counties of, 3,336,075; Bruce, County of, 1,647,168; Dufferin, County of, 1,295,049; Durham Region, 9,409,544; Elgin and St. Thomas, County of, 1,677,227; Essex, County of, 4,844,818; Grey, County of, and Owen Sound, City of, 2,221,476; Guelph, City of, and Wellington, County of, 408,761; Haldimand, County of, 1,329,560; Halton, Region of, 7,962,669; Hamilton-Wentworth, 8.750.018; Huron, County of, 1.803.400; Kapuskasing and District, 2,282,552; Kawartha-Haliburton, 6,918,717; Kent, County of, 2,460,939; Kingston, City of, and Frontenac, County of, 4,662,385; Lanark, County of, and Smith Falls, Town of, 2,340,944; London, City of, and Middlesex, County of, 12,023,876; Metropolitan Toronto, 52,116,032; Muskoka, District of, 1,459,584; Nipissing, District of, 2,800,526; Norfolk, 1,847,648; Northumberland, 2,376,810; Ottawa- Carleton, 27,081,029; Oxford County, 2,441,150; Parry Sound, District of, 1,390,939; Peel, Region of, 12,322,410; Perth, County of, 1,786,951; Porcupine and District, 2,170,117; Prescott and Russell, 2,780,617; Prince Edward, County of, 815,507; Rainy River, District of, 1,376,000; Sarnia, City of, and Lambton, County of, 4,149,415; Simcoe, County of, 5,767,642; Stormont, Dundas and Glengarry, 4,491,624; Sudbury/Manitoulin, District of, 7,346,226; Temiskaming, District of, 1,710,192; Thunder Bay, District of, 6,636,700; Waterloo, Regional Municipality of, 10,721,124; York, Regional Municipality of, 6,369,233; Roman Catholic C.A.S. of: Essex, County of, 4,714,679; Hamilton-Wentworth, 5,302,056; Metropolitan Toronto, 35,658,779; Chippewas of Kettle and Stony Point, 239,603; Chippewas of Nawash First Nations, 239,160; Chippewas of Rama First Nation, 180,975; Chippewas of Sarnia Indian Band, 197,042; Chippewas of Saugeen Indian Band, 162,744; Chippewas of Thames First Nation, 110,003; Curve Lake First Nation, 149,167; Dilico Ojibway Child and Family Services, 2,283,520; Family and Children's Services of Renfrew County, 2,951,373; Institute for the Prevention of Child Abuse, 2,137,250; Jewish Family and Child Services of Metropolitan Toronto, 3,517,638; Kenora-Patricia Child and Family Services, 7,045,600; Kunuwanimano Child and Family Services, 971,605; Lennox and Addington Family and Children's Services, 1,208,905; Metropolitan Toronto Special Committee on Child Abuse, 198,300; Mississaugas of New Credit First Nation, 358,899; Mohawk Council of Akwesasne, 1,091,519; Mohawks of the Bay of Quinte Indian Band, 367,831; Moravian of Thames Indian Band, 174,562; Munsee-Delaware Nation, 138,300; Niagara Family and Children's Services, 8,657,835; Ontario Association of Childrens Aid Societies, 445,429; Ontario Federation of Indian Friendship Centres, 201,800; Onyota'A:ka, 177,700; Payukotayno James and Hudson Bay Family Services, 1,840,200; Six Nations Indian Reserve, 1,452,434; Tikinagan Child and Family Services, 9,354,300; Walpole Island First Nation, 300,178; Weechi-It-Te-Win Family Services, 7,487,249; Accounts under \$109,000-4,595,607.

Child/Family Intervention (\$192,992,245):

Addiction Outreach for Muskoka, 109,175; Adventure Place, 1,093,334; Aisling Centre for Children and Families, 2,926,246; Algoma Child and Youth Services, 3,519,024; Anago Non Residential Resources Inc., 865,533; Anglican Houses, 872,995; Arrabon House Inc., 369,623;

- Beechgrove Children's Centre, 5,868,050; Beendigen Inc., 280,700; Belton House, 586,926; Big Sister Association of Ontario, 695,200; Blue Hills Academy, 2,735,020; Boreal Centre of Timiskaming, 884,805; The Boys Home, 766,341; Bruce-Grey Children's Services, 1,498,063;
- C.A.S. of: Belleville, City of, Hastings, County of, Trenton, City of, 230,205; Dufferin, County of, 556,568; Metropolitan Toronto, 1,035,506; Nipissing, District of, 125,800; Ottawa-Carleton, 126,938; Peel, Region of, 716,575; Prescott and Russell, 146,128; Rainy River, District of, 816,600; Simcoe, County of, 168,847; Stormont, Dundas and Glengarry, 303,284; Sudbury/Manitoulin, District of, 193,394; Waterloo, Regional Muncipality of, 303,349; C.M. Hincks Treatment Centre, 754,744; Catholic Family Services of Hamilton-Wentworth, 311,200; Catulpa-Tamarac, 1,200,222; Central Toronto Youth Services, 1,149,011; Centre de services familliaux de Prescott et Russell, 949,467; Centre psycho social pour enfants et familles d'Ottawa-Carleton, 750,738; Chedoke-McMaster Hospitals, 480,700; Child and Family Assessment Treatment Centre of Brant, 530,700; Children's Assessment and Treatment Centre, 1.019.399: Children's Achievement Association, 784,810; Children's Mental Health Services (Sudbury), 2,584,182; Children's Mental Health Service of Haldimand-Norfolk, 504,899; Children's Services Council (Durham) Inc., 318,884; Child's Place, 800,347; Child Study Centre, 1,432,071; Chimo Youth Services Inc., 1,794,360; Clifton Youth Services, 871,180; Cochrane Temiskaming Children's Treatment Centre. 482,951; Columbus House (Pembroke) Inc., 277,999; Community Adolescent Network of Hamilton, 773,585; Community Counselling of Nipissing, 122,474; Community Girls Home Association of Sarnia and Lambton, 424,081; Community Mental Health of Hastings and Prince Edward Counties, 445,986; Community Mental Health Clinic, 1,235,742; Community Youth Programs, 415,810; Cornwall General Hospital, 221,417; Cornwall Youth Residence Inc., 141,527; Counselling Services of Belleville and District, 209,729; Craigwood Youth Services, 1,682,544;
- Delisle House Association, 716,507; Dellcrest Children's Centre Children and Youth Services, 3,608,212; Discoveries—Child and Family Centre of Metropolitan Toronto, 913,018; Durham House Child and Family Centre, 713,640;
- Earlscourt Child and Family Centre, 1,853,774; East Metro Youth Services, 2,473,249; Equipe d'hygiène mentale pour francophones de S.D.G. Inc., 548,989; Etobicoke Centre for Children and Families, 721,948;
- Family Focus of Leeds and Grenville, 330,727; Family Services of Hamilton-Wentworth Inc., 745,670; Fernie House Inc., 275,760; Frontenac Youth Services, 1,201,354;
- Gateway Children's Mental Health Centre, 610,277; Geneva Centre for Autism Communication and Language Disorders, 725,837; George Hull Centre for Children and Families, 2,320,771; George Jeffrey Children's Treatment Centre, 380,261; Glengarda Child and Family Services, 936,596;
- Halton Adolescent Support Services, 1,230,664; Halton Sexual Abuse Program, 153,304; Hamilton-Wentworth, Regional Municipality of, 1,510,900; Hardy Geddes House Inc., 622,353; Humber Area Residential Placement House, 500,157; Humewood House Association, 777,164; Huron Perth Centres for Children and Youth, 800,900;

Inn of Windsor, 474,944; Integra Foundation, 1,216,100;

- J.D. Griffin Adolescent Centre, 744,231; Jamaican-Canadian Association, 122,281; Jeanne Sauve Centre, 1,279,501; Jessie's Centre for Teenagers Inc., 346,829; Jewish Family and Child Services of Metropolitan Toronto, 920,777;
- Kennedy House Youth Services Inc., 618,463; Kenora-Patricia Child and Family Services, 309,544; Kerry's Place, 766,961; Kinark Child and Family Services Corp., 16,049,197; Kingston Preschool Centre, 398,308;
- Lakehead Regional Family Centre, 4,969,751; Lake of the Woods Child Development Centre, 892,137; Lake of the Woods District Hospital, 370,963; Laurentian University, 385,930; Laurentian Hospital, 371,000; Leeds, Grenville and Lanark District Health Unit, 228,907; Lennox and Addington Community Mental Health Services, 122,215; Leone Residence for Women, 345,227; Lester B. Pearson Centre for Children and Youth, 1,358,402; Lindsay Boys and Girls Club, 120,358; Lutherwood, 1,968,743; Lynwood Hall Child and Family Centre, 1,613,228;
- Madame Vanier Children's Services, 3,444,691; Markham-Stouffville Family Life Centre, 219,750; Maryvale Adolescent and Family Services, 3,101,779; Massey Centre for Women, 1,145,306; McMaster University, 116,600; Meno Bimahdizewin Child and Family Services, 2,935,977; Merrymount Children's Centre, 314,530; Mission Services of London, 537,186; Muskoka Youth Counselling Centre, 1,032,731;
- Native Child and Family Services of Toronto, 555,791; Nelson Youth Centres, 154,914; Network North, 1,101,685; Niagara Institute for Human Development, 1,032,600; Niagara Institute for Youth Care, 2,121,600; Nipissing Children's Mental Health Centre, 2,019,244; North of Superior Community Mental Health Program Corp., 814,823; Notre Dame of St. Agatha Inc., 2,428,141;
- Ontario Prevention Clearinghouse, 162,400; Oolagen Community Services, 1,302,079; Otherways Incorporated, 269,294; Ottawa-Carleton Regional Residential Treatment (Roberts/Smart) Centre, 3,138,289; Oxford Child and Youth Centre, 607,690;
- Parry Sound Child and Family Centre, 1,043,086; Patricia Centre for Children and Youth, 1,161,700; Payukotayno James and Hudson Bay Family Services, 384,106; Peel Children's Centre, 6,280,328; Pentecostal Association Ontario, 628,749; Peterborough Children's Services Group, 136,250; Peterborough Youth Services, 336,337; Pinecrest-Queensway Health and Community Services, 122,572;
- Rapport Youth and Family Counselling of Peel Inc., 115,539; Renfrew County Youth Services, 1,181,247; Richmond Youth and Family Centre, 292,320; Robert Thompson Youth and Family Centre, 1,344,340; Rosalie Hall (Misericordia Sisters), 1,131,942; Rotary's Children's Treatment Centre, 298,180;
- St. Joseph's General Hospital (Thunder Bay), 209,947; St. Joseph's General Hospital (North Bay), 453,381; St. Leonard's Society of Brant, 376,700; St. Mary's Home, 428,473; St. Monica House, 797,064; Salvation Army, Canada East, 1,610,036; Sampson House, 350,000; Sancta Maria House Toronto, 378,569; Sarnia Lambton Centre for Children and Youth, 1,371,623; South Cochrane Child/Youth Services, 2,098,135; Stothers Centre for Children and Families, 741,791; Sunnyside Children's Centre, 1,274,660; Supportive Initiatives for Resident in County of Haliburton, 146,500;

Teen Health Centre, 177,164; Turning Point Youth Services, 670,764;

Vanier Community Services Centre, 158,773; Victoria Hospital Corporation, 248,979;

- Welland Youth Group Home and Housing Program, 422,100; West End Creche Child and Family Clinic, 1,661,613; Windsor Group Therapy Project, 459,766; Windsor Western Hospital Centre Inc., 4,354,078; Woodview Children's Centre, 2,867,650;
- York Centre for Children Youth and Families, 1,152,358; City of York Child and Family Centre, 461,257; York County Hospital, 171,204; York Region Abuse Program, 221,405; Youthdale Treatment Centres, 6,929,363; Youthlink, 1,438,213; Youth Services Bureau of Ottawa-Carleton, 1,732,149; Youth Services of Lambton County, 690,249; Youville Centre, 129,240; Accounts under \$109,000-4,664,228.

Child Care (\$450,520,371):

- ABC Child Care Centres Ltd., 144,777; ABC Day Nursery of Windsor, 624,770; ABC Infant and Toddler Centre of Ottawa, 159,686; Adventure Place, 186,344; Air-O-Down Child Care Centre Inc., 128,111; Aladdin Pre-School Centre, 121,931; Algonquin Golden Lake First Nation, 117,731; All Nations Children Centre, 250,574; All Peoples Co-Operative Nursery and Day Care Inc., 140,625; Almonte, Town of, 147,863; Anishinawbe of Wauzhushk Onigum, 116,000; Arlene Willson Day Care Services Inc., 115,031; L'Association canadienne française de l'Ontario, 178,327; Association for Early Childhood Education Ontario, 782,820; Association of Parent Participating Schools for London, 140,626; Association pour les services préscolaires d'Ottawa-Carleton, 159,457; Atikokan Non-Profit Day Care Corporation, 224,059; Attawapiskat First Nation, 202,668;
- Barrhaven Child Care Centre, 167,783; Barrie, City of, 858,634; Barrie and District Association for People with Special Needs, 786,240; Barrie Parents Baby-Sitting Services Inc., 165,268; Batchewana Indian Band, 331,984; Beausoleil First Nation, 222,143; Belleville and District Children's Services Committee Inc., 369,863; Bethany Children's Centre Inc., 134,130; Bob Rumball Centre For the Death, 206,686; Bradford Play and Learn Support Group, 120,840; Brampton-Caledon Community Living, 241,556; Brant County, 150,500; Brantford, City of, 1,420,717; Brantford and District Association for Community Living, 328,550; Bridlegrove Bible Chapel, 120,170; George Brown College of Applied Arts and Technology, 484,911; Bruce, County of, 995,706; Bruce-Grey Children's Services, 127,207; Buckhorn Nursery School, 156,197; Burlington Parent Child Centre, 174,813; Burlington Association for Community Living, 220,069;
- CDC Child Day Care Centres Toronto Inc., 131,974; Caledon Parent Child Centre, 171,350; Calvary Pentacostal Church, 115,510; Cambrian College of Applied Arts and Technology, 823,320; Cambridge Association for the Mentally Handicapped, 217,763; Campus Child Care Co-Operative of Guelph, 162,084; Carleton Place, Town of, 265,219; Carleton Roman Catholic Child Care Corp., 317,099; Carmelite Missionary Sisters of St. Theresa, 141,310: Carmelite Sisters of Canada, 183,636; C.A.S. of Brant, 268,382; Catulpa-Tamarac, 478,115; Canadian Mothercraft Society, 524,039; Canadian Mothercraft Society of Ottawa-Carleton, 403,763; Centennial College of Applied Arts and Technology, 125,349; Centennial Infant and Child Centre, 428,731; Centre des petits d'Ottawa Inc., 117,840; Centre educatif soeil des petits, 156,929; Centrepointe Child Care Corp., 284,318; Centre pour enfants de Temiskaming Child Care, 233,191; Centre psycho social pour enfants et famille d'Ottawa-Carleton, 126,188; Centre Wellington Community Services Group for Families, 119,175; Centro-Clinton Day Care Centre, 125,417; Charlotte Birchard Centres of Early Learning, 231,736; Chatham, City of, 612,306; Chedoke-McMaster Hospitals, 866,908; Chiefs of

Ontario Inc., 312,700; Child Care Resources Sudbury/Manitoulin Districts. 610.902; Childhood Community Resource Centre of Windsor and Essex County. 1,456,816; Child Reach Centre, 311,986; Children At Risk, 137,320; Children's Assessment and Treatment Centre, 308,302; Children's Hospital/Eastern Ontario, 364,120; Children's Mental Health Services (Sudbury), 192,754; Children's Mental Health Service of Haldimand-Norfolk, 360,135; Children's Nursery Centre (Marmora), 182,894; Children's Resources On Wheels Inc., 167,609; Children's Rehabilitation Centre of Essex County, 332,084; Children's Village of Ottawa-Carleton, 419,446; Childspace Day Care, 114,399; The Child's Place, 1,375,429; Chippewas of Kettle and Stony Point, 288,659; Chippewas of Nawash First Nations, 384,905; Chippewas of Rama First Nation, 229,946; Chippewas of Sarnia Indian Band, 135,654; Chippewas of Saugeen Indian Band #29, 260,425; Chippewas of Thames First Nation, 172,872; Church of Nazarene of Brampton, 172,735; Church of St. Thomas Children's Day Care Centre of St. Catharines, 146.386; City Centre Child Care-North York, 127.709; City View Day Care Centre Inc., 392,829; Cliffcrest Community Centre, 150,701; Clinton Co-Operative Childcare Centre Inc., 114,645; Cobourg Day Care Inc., 134,291; Cochrane, Town of, 409,077; College Montrose Children's Place, 117,179; Collingwood Community Living, 234,538; Collingwood, Town of, 144,754; Colonel By Child Care Centre, 142,261; Community Child Care of Ottawa-Carleton, 202,992; Community Information Service of Hamilton-Wentworth, 264,395; Community Living-Huntsville, 131,387; Community Living-Huronia, 321,816; Community Living-Mississauga, 802,507; Community Living-Niagara Falls, 300,960; Community Living-Oakville, 417,734; Community Living-Owen Sound and District, 204,835; Community Living Association for South Simcoe, 261,977; Community Living-Timmins, 150,224; Community Services Coordinating and Advisory Group, York Region, 226,131; Conestoga College of Applied Arts and Technology, 564,740; Confederation College of Applied Arts and Technology, 794.053; Congregation of Sisters of St. John the Baptist, 157.382; Constance Lake First Nation Reserve, 227,008; Cook's School Day Care Inc., 194,833; Cooperative carrousel pour parents et enfants francophones, 119,697; Cornwall, City of, 603,607; Curve Lake First Nation, 302,513;

- Dalhousie Parents Day Care Centre, 113,598; Damascus Day Care Centre Inc., 199,791; Delta Child Care Network of Ontario, 176,547; Downsview Day Care Centre, 109,535; Dryden, Town of, 553,659; Dufferin Association for Community Living, 318,276; Dufferin Children's Resources Centre (Orangeville), 136,157; Dufferin, County of, 193,210; Durham College Early Learning Centre Inc., 417,756; Durham Professional Private Home Day Care, 156,047; Durham, Regional Municipality of, 5,784,931; Dutton Co-Operative Child Care Centre Inc., 240,316;
- Ear Falls, Township of, 177,633; Earl Haig Community Day Care Centre, 141,207; Easter Seal Society, 576,470; East London Day Care Centre Inc., 118,308; East Scarborough Boys and Girls Club, 240,243; Eden Daycare Inc., 143,621; Edu Care Board Inc., 152,552; Elliot Lake, City of, 240,415; Emmanuel Church Day Nursery (Waterloo) Ltd., 157,544; English Catholic Education Foundation of Nipissing, 130,875; Erinoak Serving Young People With Physical Disabilities, 588,556; Essex, County of, 1,058,861;
- Family Day Care Services, 5,498,857; Family Day Care Services-Barrie, 1,495,612;
 Family Resources for Victoria County, 121,637; Family Space Quinte Inc., 381,241; Fanshawe College of Applied Arts and Technology, 1,831,528; Fenside Drive Children's Centre Inc., 156,411; First Stage Child Care Centre, 170,091; Five Counties Children's Centre Corp., 421,192; Fort Frances, Town of, 558,687; Franco sol garderie et centre de resources, 188,068; Frontenac County Child Care Centre, 390,989;

- Garderie Bernadette Child Care Centre, 114,010; Garderie 'sur un nuage', 110,860;
 Genesis Comunity Daycare Centre, 133,654; George Jeffrey Children's Treatment Centre, 373,341; Georgian College of Applied Arts and Technology, 146,369; Geraldton, Town of, 422,474; Glebe Parents' Day Care Centre, 255,623; Gloucester Family Day Care, 1,194,798; Goderich, Town of, 154,948; Golden, Township of, 239,731; Good Beginnings Day Nursery Woodstock Inc., 665,512; Grace Church Day Care Centre, 244,277; Grandview Rehabilitation and Treatment Centre of Durham Region, 310,581; Grassy Narrows Band, 191,844; Graydon Hall Nursery Schools Ltd., 158,664; Great Beginnings Child Centred Co-Op Inc., 806,510; Grey, County of, 2,039,862; The Growing Concern Co-Operative Inc., 160,859; Guelph Wellington Association for Community Living, 728,640; Gull Bay Indian Band, 221,168;
- C.A.S. of Haldimand, County of, 187,663; Haldimand-Norfolk, Regional Municipality of, 257,275; Haliburton Wee Care Day Nursery Inc., 184,229; Haliburton Agency for Child Enrichment Inc., County of, 348,771; Halton, Regional Municipality of, 6,388,986; Hamilton Association for Community Living, 787,950; Hamilton Civic Hospitals Employees Cooperative Child Care Centre Inc., 128,542; Hamilton and District Council of Co-Operative Pre-Schools, 263,479; Hamilton-Wentworth, Regional Municipality of, 8,399,558; Hamilton-Wentworth Catholic Child Care Centres Inc., 171,979; Harbour View Child Care Centre, 112,531; Hastings, County of, 437,554; Hawthorne Meadows Nursery School Inc., 138,260; Hearst, Town of, 329,256; Heritage Children's Centre of Kent County, 1,530,553; Heritage Private Home Day Care Services, 135,478; Hester How Day Care Centre, 123,204; Hildegarde Marsden Co-operative Day Nursery, 112,077; Hillsdale Wesleyan Family Ministries Inc., 133,224; Hucklebug Preschool Inc., 121,254; Hugh MacMillan Medical Centre, 375,948; Humber College of Applied Arts and Technology, 493,105; Hydrokids Day Care, 121,315;
- Immanuel Christian School Society of East Toronto, 153,433; Infant and Family Program Inc. Windsor and Essex County, 159,362; Interim Place, 214,384; Iskutewisakaygun #39 Independent First Nation, 398,407; Italian Canadian Benevolent Corp., 138,254;
- J and F Home Day Care Services Inc., 168,026; Jane-Finch Community and Family Centre, 190,274; Jewish Community Centres of Toronto, 217,075; Jubilee Heritage Family Resources, 331,375; June Farquharson Enterprises Inc., 110,077;
- KRT Christian School Kiddies Kollege, 145,155; Kaleidoscope Preschool Resource Centre, 116,828; Kancar Community Children's Centre Inc., 312,339; Kathy Powell Day Care Services Inc., 139,387; Kawartha Child Care Services, 1,261,968; Kenora, Town of, 240,244; Kent Children's Services Council, 137,081; Kent, County of, 115,528; Kids' Stuff-The Family Learning Centre on the Thames, 233,920; Kingston, City of, 1,641,193; Kingston Day Care Inc., 438,428; Kingston and District Association for Community Living, 145,158; Kirkland Lake, Town of, 241,523; Kitchener-Waterloo Habilitation Services, 787,683; Knox Day Care Centre of Dundas, 117,877;
- Labour Community Service Centre of Windsor and Essex County Inc., 446,130; Lake of the Woods Child Development Centre, 453,388; Lakehead Association for Community Living, 459,841; Lakehead University, 227,109; Lambton College of Applied Arts and Technology, 449,057; Lambton, County of, 835,759; Lansdowne Children's Centre, 245,565; Larch Street Kids Child Centre Inc., 112,946; Laurentian Hospital, 407,839; Lawrence Heights Community Day Care Centre, 152,434; Learnington Day Nursery Inc., 168,825; Learning Enrichment Foundation, 705,758; Leeds and Grenville Children's Services Advisory Group,

202,621; Lennox and Addington Resources for Children, 495,601; Les compagnons des francs loisirs garderie soleil, 143,930; Lester B. Pearson Centre for Children and Youth, 115,106; Limestone Advisory Centre for Community Projects, 649,749; Little Ark Day Care, 157,977; Little People's Day Care Centre, 187,072; Little School Daycare Orleans, 123,770; London Bridge Child Care Services Inc., 1,268,406; London Children's Connection Inc., 2,093,947; London, City of, 3,865,755; Community Living-London, 838,681; London Gospel Temple-Penecostal Benevolent Corp., 181,374; London Private Home Day Care Inc., 208,152; Longlac, Town of, 224,019; Longlac #58 Indian Band, 189,041; Linda Lowe Daycare Centre, 220,170; Loyalist College of Applied Arts and Technology, 249,567; Loyal True Blue and Orange Home, 418,647;

- M B C Day Care Centre, 145,867; MacAulay Child Development Centre, 728,721; MacAulay Tree House Day Nursery, 139,212; MacKie Sunshine Child Care Centre, 124,086; Mandi Day Care, 125,323; Manitoulin Haven House Inc., 314,503; Marathon Daycare Program, 258,717; Mattawa Child Care Centre, 176.578: Mattawa, Town of, 116.900: McClellan Community Child Care Inc., 127,565; Susan McLeod, 132,158; Merrymount Children's Centre, 1,393,021; Metropolitan Toronto, Municipality of, 114,744,553; Metropolitan Toronto Association for Community Living, 1,524,375; Mid-Scarborough Child Care Inc., 194,748; Milton Children and Youth Council, 144,391; Milton Community and Information Centre, 197,972; Mini Skoool 'A Child's Place', Inc., 1,209,810; Mississauga Toy Lending Library and Resource Centre, 143,248; Mississauga Hospital, 670,082; Mississaugas of New Credit First Nation, 159,800; Mohawk Council of Akwesasne, 694,204; Mohawks of Bay of Quinte Indian Band, 162,431; Moms Love Nurseries Inc., 160,453; Lakeview Montessori School, 145,404; Montrose Infant Care Inc., 120,147; Moose Factory First Nation, 479,627: Moravian of Thames Indian Band, 158,378; More Than Just Babysitting Child Care Centre Inc., 279,815; Mount Forest, Town of, 109,591; Mount Hamilton Baptist Daycare Centre, 185,417; Muskoka, District Municipality of, 309.850: Muskoka Family Focus and Children's Place, 546.639:
- N.Y.A.D. (Community) Inc., 257,393; N'Amerind (London) Friendship Centre, 172,863; Network Child Care Services of Metropolitan Toronto, 312,350; Network North, 114,904; Newpark Children's Centre, 190,603; Niagara College of Applied Arts and Technology, 434,603; Niagara Family and Children's Services, 857,576; Niagara Institute for Human Development, 200,466; Niagara Peninsula Crippled Children's Society, 135,353; Niagara, Regional Municipality of, 5,008,842; North Bay and District Association for Community Living, 744.718; North Bay, City of, 1,036,488; Northern College of Applied Arts and Technology, 823,120; North Frontenac Community Services Corp., 303,283; North Halton Child Care and Family Enrichment Centre, 125,034; North Halton Association for the Developmentally Handicapped, 315,690; North Hastings Children's Services, 306.141: North Lambton Child Care Centre, 136,199; North York's Little Prints 124.748: Northumberland Children's Centre Inc., Davcare. 492.116: Northumberland, County of, 440,641; Notre Dame of St. Agatha, 495,086;
- Oak Park Pre-School Centre, 142,622; Oakville Parent/Child Centre, 203,435;
 Ojibways of Couchiching Band, 246,060; Ojibways of Garden River Band, 366,807; Ojibways of Mississauga Indian Band, 276,759; Ojibways of Onegaming, 293,180; Ojibways of Pic River First Nation, 206,504; Ojibways of Shoal Lake Indian Band #40, 202,479; Ojibways of Sucker Creek Indian Band, 228,841; Ontario Foundation for Visually Impaired Children, 495,786; Onyota'A:ka, 118,452; Operation Our Kids, 134,269; Orde Day Care Centre, 111,811; Orillia, City of, 538,440; Orillia Soldiers' Memorial Hospital, 222,147; Ottawa-Carleton School Day Nursery, 190,492; Ottawa-Carleton, Regional Municipality of, 30,822,137; Ottawa Children's Treatment Centre, 188,281;

Ottawa Day Nursery Inc., 2,593,473; Our Lady of Grace Child Care Centre, 208,248; Owl Child Care Services of Ontario, 254,048; Oxford Community Child Care Inc., 242,524; Oxford, County of, 767,587;

- P R Y D E Learning Centre Inc., 385,848; Paddy Bear Daycare Centre (Huntsville). 125,554; Paramount Family Centre Inc., 126,204; Parent-Child Support and Resource Centres of Northumberland, 183,438; Park Lawn Preschool Inc., 145.764: Parry Sound, District of, 904.231; Peel Children's Centre, 436.599; Peel Lunch and After School Program, 1,679,418; Peel, Regional Municipality of, 8,759,830; Pembroke and District Association for Community Living, 329,887; Perth County Advisory Group for Family Services, 150,460; Peterborough Child Care Forum, 152,202; Peterborough Children's Services Group, 368,696; Peterborough, City of, 1,047,328; Peterborough Family Enrichment Centre, 276.660: Peterborough and District Association on Community Living, 180.347: Pinecrest-Queensway Health and Community Services, 116,246; Plains Road Child Care Inc., 180,334; Plato Adult Education Centre of Toronto, 178,614; Port Colborne Community Association for Resource Extension, 118,687: Port Colborne Co-Operative Child Care Services Inc., 524,955; Prescott and Russell, United Counties of, 725,579; Prince Edward Child Care Services Inc., 286,013; Prince Edward Association for Community Living, 300,057; Pumpkin's Child Care Service Inc., 637,546;
- Queen's Day Care Inc., 505,225; Queen's Park Child Care Centre, 159,851; Queenston Parent-Child Drop-In Centre, 123,003;
- Raggedy Ann Day Care Centre Co-Op Inc., 1,081,744; Red Lake, Township of, 258,943; Reid Day Care Services Inc., 112,050; Renfrew, Town of, 193,730; Reseau Ontarien des services de garde francophones, 252,500; Resources for Exceptional Children, 1,372,427; Rideau Childcare Centre Inc., 118,441; Ridge K.I.D.S. (Kids Incorporated Daycare Services), 110,950; River Oak Parent-Child Centre Inc., 236,711; River Parkway Pre-School Centre, 206,485; Rockcliffe Gospel Temple, 127,275; Rockland, Town of, 459,385; Rosalind Blauer Centre for Child Care, 146,775; Rosewood Church of the Nazarene, 135,406; Rural Roots Children's Centre Inc., 127,715; Ryerson Polytechnical Institute, 297,946;
- Sagamok Anishnawbek, 158,734; St. Catharines Co-Op Day Care/Nursery School, 281,798; St. Catharines Association for Community Living, 378,902; St. Clair College of Applied Arts and Technology, 571,863; St. Lawrence Co-Op Day Care Inc., 179,895; St. Lawrence College of Applied Arts and Technology, 239,179; St. Mary's Family Learning Centre of Windsor Inc., 243,445; St. Mary's, Town of, 220,607; St. Matthew's House, 1,047,486; St. Michael and All Angels Day Care Centre, 173,742; St. Stephen's Community House, 219,038; St. Thomas/Elgin Association for Community Living, 329,460; Salvation Army, Canada East, 424,929; Sandy Hill Infant Centre, 198,101; Sarnia and District Children's Treatment Centre, 207,561; Sarnia Lambton Centre for Children and Youth, 612,078; Sault College of Applied Arts and Technology, 253,834; Sault Ste. Marie Children's Centre, 110,584; Sault Ste. Marie, City of, 909,614; Sault Ste. Marie Day Care Services Co-op. Inc., 1,608,790; Sault Ste. Marie District Association for Mentally Retarded, 406,633; School House Playcare Centre of Durham Inc., 531,368; Schoolhouse Playcare Centre of Lakehead Inc., 153,410; Seneca College of Applied Arts and Technology, 127,495; Services de garde de Rayside-Balfour-garderie manoir des petits, 193,321; Seven Towers Non-Profit Family Day Care Inc., 587,856; Shaughnessy Boulevard Children's Centre Inc., 141,622; Sheridan College of Applied Arts and Technology, 151,396; Silver Creek Association for Children with Handicaps, 283,637; Simcoe, County of, 1,971,911; Sioux Lookout, Town of, 345,940; Sisters of Our Lady of Mount Carmel, 136,708; Six Nations Indian Reserve, 702,013; Smiths Falls, Town of, 157,557; South East

Grey Community Outreach Inc., 867,023; South Muskoka Association for Community Living, 125,583; Stonemoor Day Care Centre Inc., 168,619; Story Book Nursery School and Day Nursery, 204,675; Stothers Centre for Children and Families, 129,282; Stratford, City of, 525,558; Strathroy and District Christian Day Care Centre, 164,793; Strathroy, Town of, 112,149; Sudbury, District of, 220,000; Sudbury, Regional Municipality of, 2,034,227; Sundowners Day Care and Resource Centre, 574,600; Sunnybrook Creche, 130,981; Sutton District High School Child Care Centre, 124,010;

- Tayside Community Residential and Support Options, 171,410; Terry Tan Child Centre Inc., 164,032; Thames Valley Children's Centre, 541,279; Thistleoaks Child Care Centre, 127,032; Three Bears Pre-School, 125,853; Three Valleys Children's Centre, 115,845; Thunder Bay, City of, 3,213,537; Tillsonburg and District Association for Community Living, 284,608; Timmins, City of, 521,417; Today's Child-Tomorrow's Future Children Centre Inc., 195,870; Trent Day Care Centre Inc., 260,208; Trenton and District Association for Community Living, 186,499; Tuckersmith, Township of, 198,845;
- Umbrella Family and Child Centre of Hamilton, 459,835; University of Guelph, 468,781; University Settlement Recreation Centre, 114,776; Stormont, Dundas and Glengarry, United Counties of, 461,227; University of Toronto, 132,283; Upper Canada Creative Child Care Centre of Ontario, 147,893; Upper Paradise Corner Children's Centre Inc., 153,763; Upper Yonge Village Day Care Centre, 117,694;
- Valleyview Child Care Centre of London, 127,422; Vankleek Hill, Town of, 110,653; Vaughan Neighborhood Support Centre, 169,074; Victoria, County of, 109,901; Victoria Day Care Services, 340,591; Volunteer Information Group for Community and Social Development in North Wellington, 287,203;
- Wabaseemoong Independent Nation, 402,064; Walden Public Library Board, 129,861; Wallaceburg, Town of, 377,482; Walpole Island First Nation, 333,835; Ward Nine Day Care Connection Inc., 479,526; Waterfront Child Development Centre, 114,134; Waterloo, Regional Muncipality of, 9,131,558; Treatment Centre of Waterloo Region, 270,144; Wawa Parent-Child Play Centre, 587,991; Welland District Association for Community Living, 253,599; Wellington, County of, 2,303,137; West Bay Band of Manitoulin Island, 531,381; West End Creche Child and Family Clinic, 120,345; Western Day Care Centre Inc., 769,502; West Nipissing Child Care Corp., 412,017; Westpark Day Care Centre, 131,143; West Scarborough Neighbourhood Community Centre, 214,119; Whitefish Bay Band #32A, 390,567; Whitehills Pre-School Association, 641,899; Wikwemikong Unceded Indian Reserve, 459,591; Willow Tree Day Nursery of Landsdowne, 137,444; Windsor, City of, 3,982,292; Wingham, Town of, 312,650; Wise Owl Day Care Centre, 617,519; Woodgreen Community Centre, 329,251;
- Y.M.C.A. of Canada, 8,667,509; Y.M.C.A.-Y.W.C.A. of: Barrie, 143,161; Brockville, 209,021; Guelph, 501,766; Ottawa, 127,304, Sarnia, 242,947; Y.W.C.A. of: Cambridge, 268,517; Kitchener-Waterloo, 230,372; York Central Hospital Association, 123,633; York Professional Day Care Inc., 356,658; York, Regional Municipality of, 9,974,841; York Region Day Care Hotline Inc., 124,297; York Toy Library and Parent Resource Centre, 347,091; York University Co-Op Day Care, 200,613; Youville Centre, 161,847;
- 640637 Ontario Ltd., 155,814; 86637 Canada Inc., 128,308; Accounts under \$109,000—59,659,015.

Child Treatment Services (\$23,529,911):

C.M. Hincks Treatment Centre, 3,458,498; Chedoke-McMaster Hospitals, 2,796,950; George Hull Centre for Children and Families, 1,866,888; Network North, 4,724,351; Ottawa-Carleton Regional Residential Treatment (Roberts/Smart) Centre, 722,770; Royal Ottawa Health Care Group, 7,044,856; Youthdale Treatment Centres, 2,643,102; Accounts under \$109,000—272,496.

Young Offenders Services (\$80,805,316):

Anago Non-Residential Resources Inc., 647,739; Anderson House Group Home, 288,827; Associated Youth Services of Peel, 841,978; Bayfield Homes Ltd., 163,729; Blue Hills Academy, 373,062; Boys and Girls Club of Ottawa/Carleton, 132,572; The Boys Home, 1,783,699; C.A.S. of: Algoma, 1,096,169; District of Nipissing, 1,096,210; Temiskaming, 1,233,314; Casatta Ltd., 4,181,511; Central Toronto Youth Services, 330,988; Cerminara Boys' Residence, 708,555; Community Corrections of London Association, 119,510; Community Homes Limited, 1,705,387; Community Resource Services, 1,336,156; Corbyville Children's Homes Inc., 643,144; Cornwall Youth Residence Inc., 685,494; Craigwood Youth Services, 1,804,855; Crisis Centre North Bay, 1,619,764; Dawn Patrol Group Homes Inc., 680,690; Dellcrest Children's Centre, 521,870; Eastern Ontario Young Offenders Services, 651,266; Eastview Boys and Girls Club, 170,555; Essex County Diversion Program Inc., 207,860; Family Services of Hamilton-Wentworth, 1,445,010; Family Services Centre of Sault Ste. Marie and District, 261,213; Fernie House Inc., 1,030,124; George R. Force Group Homes Inc., 2.214,572; Hamilton-Wentworth, Regional Municipality of, 114,800; John Howard Society of Hamilton, 207,700; John Howard Society of Peterborough, 133,978; John Howard Society of Waterloo-Wellington, 691,814; Juvenile Detention (Niagara) Inc., 671,200; Kawartha Family Court Assessment Services, 271,270; Kennedy House Youth Services Inc., 3,034,875; Kenora-Patricia Child and Family Services, 1,231,900; Lakehead Regional Family Centre, 310,214; Le service familial de la Sudbury, 486,068; Lester B. Pearson Centre for Children and Youth, 116,409; London Family Court Clinic Inc., 673,601; Lutherwood, 743,994; Maryvale Adolescent and Family Services, 1,709,357; Murray McKinnon Foundation, 1,676,091; Mertineit Group Home Inc., 406,972; Morton Youth Services, 803,791; Nee Gi Nan Group Homes Inc., 815,289; Noah's Ark Enterprises Inc., 178,525; Norkapp Place, 612,143; Ontario Federation of Indian Friendship Centres, 174,400; Oshawa and District Family Court Clinic Inc., 676,784; Otonabee Youth Centre, 198,963; Ottawa-Carleton Regional Residential Treatment (Roberts/Smart) Centre, 1,903,158; Payukotayno James and Hudson Bay Family Services, 1,631,236; Peel Children's Centre, 226,518; Peterborough Youth Services, 134,506; Pine Hill Youth Residence, 848,449; Ray of Hope Home Inc., 2,063,546; Renaissance Homes (1990) Inc., 1,400,853; Renfrew County Youth Services, 249,011; Ste. Anne Home, 337,054; St. John's School, 8,360,319; St. Lawrence Youth Association, 1,955,113; St. Leonard's Society of Brant, 150,100; Sampson House, 135,725; Sarnia Lambton Centre for Children and Youth, 122,713; Setterland Group Homes Inc., 556,609; South Cochrane Child/Youth Services, 290,530; Sudbury Youth Services Inc., 2,394,625; Tikinagan Child and Family Services, 682,300; Toronto Group Homes Inc., 1,124,995; West Scarborough Neighbourhood Community Centre, 113,951; William W. Creighton Centre Ltd., 4,200,264; Yorklea Children's Lodges Inc., 791,758; Young Star House, 733,909; Youth Services Bureau of Ottawa-Carleton, 678,146; Youth Services of Lambton County, 109,995; 753287 Ontario Ltd., 376,228; Accounts under \$109,000-5,317,744.

Jobs Ontario Training (\$56,286,520):

Adolescents Family Support Services of Niagara, 378,929; Brant County, 147,955; Brantford, City of, 118,165; Brockville, City of, 369,658; Cambrian College of Applied Arts and Technology, 428,729; Chatham, City of, 143,668; Child Care

Resources Sudbury/Manitoulin Districts, 161,400; Childhood Community Resource Centre of Windsor and Essex County Inc., 385,449; Durham, Regional Municipality of, 2,106,933; Dutton Co-Operative Child Care Centre Inc., 267,363; Elliot Lake, City of, 148,070; Essex, County of, 233,172; Family Day Care Services-Barrie, 490,929; Family Day Care Services-Toronto, 857,374; Fanshawe College of Applied Arts and Technology, 154,545; Good Beginnings Day Nursery Woodstock, 162,741; Great Beginnings Child Centred Co-Op Inc., 157.000: Haldimand-Norfolk, Regional Municipality of, 130.976; Halton, Regional Municipality of, 1,806,625; Hamilton-Wentworth, Regional Municipality of, 1.142.501: Hastings, County of, 414.891: Kawartha Child Care Services. 175.000; Kenora, Town of, 124.241; Kingston, City of, 631.483; Kitchi-Gaming Training and Employment Initiatives Inc., 119,333; Lambton College of Applied Arts and Technology, 110,668; Lambton, County of, 612,415; Lanark, County of, 260,792; London Adults Learners' Children's Centre Inc., 553,795; London, City of, 1.088,263: Metropolitan Toronto, Municipality of, 21.069,761: Niagara College of Applied Arts and Technology, 176,343; North Bay, City of, 251,800; Northern College of Applied Arts and Technology, 735,800; Northumberland, County of, 260,970; Ojibways of Serpent River Indian Band, 152,340; Ottawa-Carleton, Regional Municipality of, 2,528,667; Owl Child Care Services of Ontario, 243,327; Oxford Community Childcare Inc., 161,671; Parry Sound, District of, 211,984; Peel, Regional Municipality of, 3,982,074; Pembroke, City of, 277,178; Peterborough, City of, 744,034; Port Colborne Co-Operative Child Care Services Inc., 177,814; Prescott and Russell, United Counties of, 324,582; Prince Edward Child Care Services Inc., 140,675; Rosalind Blauer Centre for Child Care. 119,002; St. Clair College of Applied Arts and Technology, 186,000; Sault Ste. Marie Daycare Services Co-op Inc., 179,503; Simcoe, County of, 410,568; Sudbury, Regional Municipality of, 491,974; Sundowners Day Care and Resource Centre, 170,498; Thunder Bay, City of, 220,800; Stormont, Dundas and Glengarry, United Counties of, 112,957; Waterloo, Regional Municipality of, 514,374; Wellington, County of, 401,802; Windsor, City of, 517,810; York, Regional Municipality of, 1,644,065; Accounts under \$109,000-5,995,084.

Payments in Lieu of Municipal Taxes (\$15,150): Accounts under \$109,000—15,150.

Named Grants (\$20,700): Accounts under \$109,000-20,700.

Developmental Services (\$629,619,548):

Residential Services and Community Resource Centres (\$258,761,832):

- Access Community Services Inc., 1,579,423; Ajax-Pickering and Whitby Association for Community Living, 1,447,465; Alan Stewart Homes Ltd., 133,663; Algoma District Mental Retardation Services, 3,357,223; Almaguin Highlands Community Living, 269,582; Almonte Community Development Corp., 456,499; Anago Non-Residential Resources Inc., 1,121,878; Arnprior and District Association for Community Living, 146,506; Association pour l'intégration sociale d'Ottawa-Carleton, 633,184; Atikokan and District Association for the Mentally Retarded, 337,251;
- Barrie and District Association for People with Special Needs, 5,455,027; Beth Tikvah Foundation of Hamilton, 183,996; Bethesda Community Services of Niagara Inc., 1,146,850; Bethesda Home for the Mentally Handicapped Inc., 4,238,500; Bob Rumball Centre for the Deaf, 878,847; Brampton Caledon Community Living, 1,975,147; Brantford and District Association for Community Living, 3,185,140; Brantwood Residence Development Centre, 7,070,850; Brockville and Area Community Living Association, 121,174; Burlington Association for Community Living, 2,751,260;

- C.A.S. of: Brant, 193,996; Halton, Region of, 235,358; Hamilton-Wentworth, 183,871; Metropolitan Toronto, 245,449; Thunder Bay, District of, 284,900; Cambridge Association for the Mentally Handicapped, 2,138,981; Campbellford District Association for Community Living, 264,303; Camphill Village Ontario Inc., 255,970; Catholic Charities of the Archdiocese of Toronto, 762,470; Central Seven Association for the Developmentally Handicapped, 612,441: Centre for the Developmentally Challenged of Thunder Bay, 5,751,235; Ontario Federation for the Cerebral Palsied, 2,225,785; Chatham and District Association for Community Living, 409,718; Christian Horizons Inc., 12,701,135; Cochrane Association for Community Living, 340,190; Cochrane Temiskaming Resource Centre, 5,863,942; Collingwood Community Living, 1,389,288; Community Living-Algoma, 213,100; Community Living Alternatives Scarborough, 452,112; Community Living-Central Huron, 394,634; Community Living-Fort Erie, 1,473,696; Community Living-Huntsville, 1,022,554; Community Living-Huronia, 2,342,893; Community Living-Kincardine and District, 349,295; Community Livina-London. 2.590.358: Community Living-Mississauga. 4.717.094: Community Living-Niagara Falls, 1,574,724; Community Living-Oakville, 1,558,892; Community Living-Owen Sound and District, 822,293; Community Living Association-South Simcoe, 1,447,898; Community Living-Stormont County, 613,614; Community Living-Timmins, 1,210,127; Community Services In Hastings, Lennox and Addington, 1,355,133; Crest Centre, 402,735;
- Developmental Learning and Caring Residential Services, 261,131; Dryden and District Association for Community Living, 281,157; Dufferin Association for Community Living, 710,489; Dundas County Community Living Inc., 1,429,685;
- Elmira and District Association for Community Living, 548,241; Espanola and District Association for Community Living, 578,432; Extend-a-Family Kitchener/Waterloo Association, 482,174;
- Fort Frances and District Association for Community Living, 298,090; Forward House of London, 323,620; Friends of l'Arche, 1,698,063;
- George Jeffrey Children's Treatment Centre, 950,991; Georgina Association for Community Living, 922,885; Glengarry Association for Community Living, 1,041,834; Grimsby/Lincoln and District Association for Community Living Inc., 1,868,760; Guelph and District Extend-a-Family Association, 249,794; Guelph and Wellington Association for Community Living, 1,566,866;
- H.A.R.C. Inc., 452,052; Haldimand Association for Mentally Retarded, 759,166; Hamilton Association for Community Living, 2,194,521; Hearst and District Association for Mentally Retarded, 191,849; Home Again Residential Programs for the Handicapped, 2,582,952; Hopewell Children's Homes Inc., 318,939;
- Independent Living Residences for Deaf-Blind, 260,000; Ingersoll Support Services, 245,391; Integrative Housing Inc., 182,155; Iroquois Falls Association for Community Living, 572,143;
- J. D. Griffin Adolescent Centre, 1,393,504;
- Kapuskasing Association for Community Living, 645,973; Kenora-Patricia Child and Family Services, 204,100; Kerry's Place, 3,384,819; Kingston and District Association for Community Living 292,200; Kinsmen Club of Cornwall Inc., 158,485; Kirkland Lake and District Association for the Developmentally Handicapped, 2,220,259; Kitchener-Waterloo Habilitation Services, 1,965,983;

- Lakehead Association for Community Living, 1,115,637; Lambton County Association for the Mentally Handicapped, 1,375,700; Association for Community Living-Lanark County, 925,611; L'Arche-Hamilton, 237,510; L'Arche-North Bay, 382,590; L'Arche-Ottawa, 274,513; L'Arche-Stratford, 552,767; L'Arche-Sudbury Inc., 506,846; Lennox and Addington Association for Community Living, 173,701; Lindsay and District Association for Community Living, 189,971; Listowel and District Association for Community Living, 363,031;
- Mains Ouvertes, 1,158,055; Manitoulin and District Association for Community Living, 244,230; Maryfarm Inc., 322,675; Mattawa and District Association for Community Living, 615,098; Meaford-Beaver Valley Community Support Services, 404,464; Meta Centre for the Developmentally Handicapped, 248,856; Metropolitan Toronto Association for Community Living, 16,111,889; Moosonee/ Moose Factory Association for Community Living, 200,285; Muki Baum Association for Rehabilitation of Multi-Handicapped, 1,414,839;
- New Beginnings Homes for Developmentally Handicapped of Metropolitan Toronto, 1,237,204; New Leaf Living and Learning Together Inc., 2,652,199; Newmarket and District Association for Community Living, 2,224,765; New Visions Homes for Children and Adolescents (Toronto Inc.), 3,149,930; North Bay and District Association for Community Living, 1,872,891; North Grenville Association for Community Living, 216,196; North Halton Association for the Developmentally Handicapped, 1,542,478;
- Oaklands Regional Centre, 7,375,493; Oakville Children's Home Ltd., 119,375; Ongwanada Hospital, 9,544,583; Operation Springboard, 958,546; Orillia Association for the Handicapped, 1,263,479; Oshawa and District Association for Community Living, 900,568; Ottawa and District Association for Mentally Retarded, 3,395,272; Ottawa Foyer Partage Inc., 362,954; Ottawa Valley Autistic Homes, 587,430; Our Home Project for Community Living of Durham, 725,372;
- Participation House Toronto, 739,765; Pembroke and District Association for Community Living, 184,872; Peterborough and District Association for Community Living, 1,488,567; Peterborough Hearing Handicapped Group Home Society, 563,641; Plainfield Children's Home, 2,542,721; Port Colborne Association for Community Living, 2,076,252; Prescott and Russell Association for Community Living, 953,654; Prince Edward Association for Community Living, 1,091,988;

Reena Foundation, 3,821,589; Rygiel Home, 6,309,100;

- Safehaven Project for Community Living, 1,585,077; St. Catharines Mainstream Non-Profit Housing Project, 515,720; St. Catharines Association for Community Living, 3,822,851; St. Mary's and District Association for Community Living, 345,681; St. Thomas/Elgin Association for Community Living, 625,001; Salvation Army, Canada East, 4,590,414; Sarnia and District Association for Community Living, 162,123; Sault Ste. Marie District Association for Mentally Retarded, 3,803,179; Sioux Lookout—Hudson Association for Community Living, 355,748; Society of St. Vincent de Paul, 565,461; Community Living, 1,574,875; Stormont, Dundas and Glengarry Developmental Services Centre, 190,680; Stratford and District Association for Community Living, 2,397,849; Sunbeam Residential Development Centre, 6,050,621; Surex Community Services, 2,173,959;
- Tamir Foundation, 205,000; Tayside Community Residential and Support Options, 306,090; Tillsonburg and District Association for Community Living, 890,650;

Total Communication Environment Inc., 1,736,187; Trenton and District Association for Community Living, 450,517; Tri-County Mennonite Homes, 450,298; Tri-Town Association for Community Living, 884,656;

- Valley Association for Community Living, 2,990,443; Vita Community Living Services of Toronto Inc., 1,163,087; Vos and Vos Inc., 117,951;
- Walkerton District Community Support Services, 677,225; Welland District Association for Community Living, 2,492,741; West Nipissing Association for Community Living, 1,158,058; West Parry Sound Association for Community Living, 648,598; Windsor Community Living Support Services, 2,494,790; Wingham and District Association for Community Living, 198,451; Woodstock and District Developmental Services, 155,046;
- Y.W.C.A. of Canada, 1,096,168; York South Association for Community Living, 2,408,035; Accounts under \$109,000—2,642,652.
- Less: Recoveries from other Ministries (\$3,383,200): Health, 3,383,200.

Sheltered Workshops, Protective and Other Supportive Services (\$370,645,671):

- Access Better Living Inc., 177,204; Access Community Services Inc., 375,832; Ajax-Pickering and Whitby Association for Community Living, 1,949,172; Algoma District Mental Retardation Services, 2,475,348; Algoma Health Unit, 532,709; Alice Saddy Association, 1,478,675; Almaguin Highlands Community Living, 648,630; Almonte Community Development Corp., 198,400; Alternatives Community Program Services (Peterborough), 260,044; Anago Non Residential Resources Inc., 168,864; L'Arche-Arnprior, 508,882; L'Arche-Ottawa, 318,007; L'Arche-Stratford, 133,566; L'Arche-Sudbury Inc., 153,328; Arnprior and District Association for Community Living, 780,835; Association for Community Living-Lanark County, 600,061; Association pour l'integration sociale d'Ottawa-Carleton, 566,015; Atikokan and District Association for Mentally Retarded, 579,699; Avenue II Community Program Services Thunder Bay Inc., 2,046,870;
 - Barrie and District Association for People with Special Needs, 3,786,276; Bethesda Community Services of Niagara Inc., 2,359,028; Bethesda Home for the Mentally Handicapped Inc., 558,500; Bob Rumball Centre for the Deaf, 524,138; Bradson Mercantile Inc., 127,916; Brampton-Caledon Community Living, 2,365,659; Brantford and District Association for Community Living, 1,438,248; Brockville General Hospital, 410,724; Brockville and Area Centre for Developmentally Handicapped Persons, 1,798,175; Brockville and District Association for Community Involvement, 664,236; Brockville Community Workshop Inc., 400,077; Brockville and Area Community Living Association, 1,890,248; Burlington Association for Community Living, 1,143,827;
 - C.A.S. of: Bruce, County of, 208,573; Dufferin, County of, 127,520; Nipissing, District of, 310,601; Ottawa-Carleton, 1,256,478; Rainy River, District of, 832,966; Thunder Bay, District of, 122,440; Cambridge Association for the Mentally Handicapped, 2,040,786; Campbellford District Association for Community Living, 1,573,431; Carleton Place and District Memorial Hospital, 899,994; Catholic Charities of the Archdiocese of Toronto, 511,935; Catholic Family Services of Hamilton-Wentworth, 350,690; Catholic Family Services of Ottawa-Carleton, 381,599; Catulpa-Tamarac, 983,826; Canadian Deaf, Blind and Rubella Association, 422,251; Canadian Mental Health Association, 453,887; Central Park Lodge Inc., 142,038; Central Seven Association for the Developmentally Handicapped, 1,156,758; Centretown Community Health Centre Inc., 329,629; Ontario Federation for the Cerebral Palsied, 228,633; Chatham and District

Association for Community Living, 4,264,272; Chedoke-McMaster Hospitals, 3,906,658; Children at Risk, 319,397; Children's Hospital of Eastern Ontario, 1.068.290: Children's Mental Health Service of Haldimand-Norfolk. 662.285: Children's Rehabilitation Centre of Essex County, 532,197: Christian Horizons Inc., 10,678,563; Cochrane Association for Community Living, 388,070; Cochrane Temiskaming Resource Centre, 1,832,716; Collingwood Community Living, 1,586,536; Community Access Support Services (Norfolk), 1,771,982; Comcare Canada Ltd., 359,414; Community Counselling of Nipissing, 310,982; Community Living Association for South Simcoe, 1,238,839; Community Living-Central Huron, 2,121,991; Community Living-Fort Erie, 699,589; Community Living-Huntsville, 954,099; Community Living-Huronia, 1,593,476; Community Living-Kincardine and District, 541,422; Community Living-London, 5,105,336; Community Living-Mississauga, 4,094,719; Community Living-Niagara Falls, 1,726,151; Community Living-North Frontenac, 492,572; Community Living-Oakville, 1,489,444; Community Living-Owen Sound and District, 1,642,645; Community Living-Renfrew and District. 838.310: Community Living-South Huron, 1,572,044; Community Living-Stormont County, 1,303,185; Community Living-Timmins, 920,149; Community Living-Wiarton and District, 863,001; Community Occupational Therapists and Associates, 371,919; Community Services in Hastings, Lennox and Addington, 2,128,480; Community Visions and Networking (Quinte) Association, 471.605: Cornwall General Hospital, 163.419: Counselling Services of Belleville and District, 1,909,161;

- Diane Dunleavy Residence Inc., 599,195; Dryden and District Association for Community Living, 1,244,184; Dufferin Association for Community Living, 1,702,336; Dundas County Community Living Inc., 631,272; Durham Association for Family Respite Relief Services, 1,338,680; Durham, Regional Municipality of, 732,323;
- East York Residental Services, 705,430; Elliot Lake Association for Mentally Retarded, 284,374; Elmira and District Association for Community Living, 1,148,276; Equipe d'hygiene mentale pour francophones de S.D.G., 423,076; Espanola and District Association for Community Living, 558,842; Essex County Association for Community Living, 5,622,342; Essex, County of, 121,021; Extenda-Family (Kitchener/Waterloo), 543,364; Extend-a-Family (North York), 142,213; Extend-a-Family (Scarborough), 187,160; Extend-a-Family (Toronto), 133,204; Extend-a-Family (Windsor and Essex County), 251,356; Extendicare York, 111,150;
- Family Counselling and Support Services of Guelph-Wellington, 321,893; Family Counselling Centre of Brant Inc., 414,456; Family Services Kent, 119,587; Family Services London, 453,225; Family Services of Windsor, 221,145; Family Services Association of Metropolitan Toronto, 431,751; Family Services Centre of Sault Ste. Marie and District, 183,426; Family Services of Peel, 189,607; Family Services Perth-Huron, 630,196; Fort Frances and District Association for Community Living, 1,865,717; Forward House of London, 870,982; Friends of I'Arche, 372,501;
- Gananoque Association for Community Living, 203,594; George Jeffrey Children's Treatment Centre, 152,845; Georgina Association for Community Living, 1,660,766; Geraldton and District Association for Community Living, 1,474,224; Geraldton, Town of, 170,587; Glengarry Association for Community Living, 504,780; Golfview Homes, 133,260; Great War Memorial Hospital, 650,381; Grimsby/Lincoln and District Association for Community Living Inc., 2,255,008; Groupe action pour l'enfant, la famille et la communauté de Prescott-Russell, 719,175; Guelph Community Health Centre, 175,316; Guelph and District

Extend-a-Family Association, 221,853; Guelph Wellington Association for Community Living, 4,594,928;

- H.A.R.C. Inc., 266,893; Haldimand Association for Mentally Retarded, 833,690; Haliburton District Association for Mentally Retarded, 482,217; Halton, Regional Municipality of, 197,065; Hamilton Association for Community Living, 3,478,430; Harmony Centre Skills Unlimited Workshop, 421,163; Hatts Off Specialized Services, 508,106; Hearst and District Association for the Mentally Handicapped, 328,149; Holloway House, 116,523; Home Again Residential Programs for the Handicapped, 541,572; Hotel Dieu Hospital, 362,040;
- Independent Living Residences for Deaf-Blind, 1,175,786; Infant and Family Program Inc. Windsor and Essex County, 724,330; Ingersoll Support Services, 161,076; Integrative Housing Inc., 754,037; Iroquois Falls Association for Community Living, 398,342;
- J.D. Griffin Adolescent Centre, 1,692,206; Jewish Family and Child Service of Metrpolitan Toronto, 111,334;
- K.C. MacLure Habilitation Centre, 326,595; Kapuskasing Association for Community Living, 797,808; Kenora Association for Community Living, 3,659,953; Kerry's Place, 1,483,540; Kingston Community Counselling Centre, 112,625; Kingston and District Association for Community Living, 4,120,173; Kirkland Lake and District Association for the Developmentally Handicapped, 1,234,441; Kitchener-Waterloo Counselling Services Inc., 165,412; Kitchener-Waterloo Habilitation Services, 4,280,749;
- Lakehead Association for Community Living, 6,691,936; Lakehead Regional Family Centre, 528,506; Lakehead Social Planning Council, 224,053; Lake Ridge Community Support Services, 705,556; Lake of the Woods Child Development Centre, 272,097; Lambton County Association for the Mentally Handicapped, 3,622,831; Lanark, County of, 382,704; Lansdowne Children's Centre, 913,436; Laurentian Hospital, 556,414; Leads Employment Services London Inc., 650,471; Leeds, Grenville and Lanark District Health Unit, 334,618; Lennox and Addington Association for Community Living, 319,669; Lennox and Addington Family and Children's Services, 139,205; Limestone Family Support Group Inc., 109,744; Lindsay and District Association for Community Living, 2,258,976; Lions Home for Deaf Children, 321,888; Listowel and District Association for Community Living, 481,850; Lutheran Community Care Centre of Thunder Bay, 715,342;
- MacIntosh Children's Residence, 240,611; Madawaska Valley Association for Community Living, 726,540; Madoc C.O.P.E. Corp., 265,292; Mainstream-Unsheltered Workshop Inc., 128,490; Mallorytown Residence Inc., 430,863; Manitoulin and District Association for Community Living, 329,743; Mattawa and District Association for Community Living, 254,385; Meaford-Beaver Valley Community Support Services, 758,959; Med-Care Partnership, 166,066; Meta Centre for the Developmentally Handicapped, 997,121; Metropolitan Toronto Association for Community Living, 12,969,098; Mississauga Hospital, 495,263; Mitchell Homes, 157,678; Moosonee/Moose Factory Association for Community Living, 230,919; Muki Baum Association for Rehabilitation of Multi-Handicapped Inc., 2,557,872;
- Network North, 1,345,319; New Beginnings Homes for Developmentally Handicapped of Metropolitan Toronto, 199,998; New Frontiers Support Services, London-Middlesex, 902,643; Newmarket and District Association for Community Living, 1,815,461; Niagara Family and Children's Services, 219,720; Niagara Peninsula Crippled Children's Society, 200,400; Niagara, Regional Municipality of, 346,262;

Niagara Training and Employment Agency Inc., 656,586; Nipigon-Red Rock Association for Mentally Retarded, 435,389; Norfolk Association for Community Living, 3,399,950; North Bay and District Association for Community Living, 2,925,800; Northern College of Applied Arts and Technology, 890,054; North Grenville Association for Community Living, 1,084,492; North Halton Association for the Developmentally Handicapped, 1,399,756; North Hastings Community Integration Association, 490,504; North of Superior Association for Community Living, 212,447; Northumberland Family Respite Services Inc., 228,962; North Wentworth Association for Mentally Retarded, 408,488;

- Oakdale Child and Family Services Ltd., 1,027,680; Oaklands Regional Centre, 498,729; Oakville Children's Home Ltd., 388,884; Ongwanada Hospital, 8,139,805; Orillia Association for the Handicapped, 1,677,679; Oshawa and District Association for Children, 5,953,223; Oshawa General Hospital, 135,281; Ottawa-Carleton Life Skills Inc., 2,957,974; Ottawa and District Association for Mentally Retarded, 4,117,173; Ottawa Rotary Home, 465,397; Ottawa Valley Autistic Home, 1,030,274;
- Para-Med Health Services, 359,808; Parent Program In Early Language Intervention, 194,200; Parents for Community Living Kitchener-Waterloo Inc., 194,530; Parents Helping Parents Association, 291,863; Parry Sound, District of, 133,912; Parry Sound Child and Family Centre, 1,052,889; Participation Lodge-Grey/ Bruce, 275,306; Participation House Project (Durham Region) Inc., 1,176,575; Patricia Centre for Children and Youth, 645,559; Peat Marwick Thorne, 149,823; Peel, Regional Municipality of, 267,884; Pembroke and District Association for Community Living, 2,342,106; Peterborough City and County of Peterborough, 171,120; Peterborough and District Association for Community Living, 1,862,534; Peterborough Hearing Handicapped Group Home Society, 386,992; Phoenix 1, 287,490; Pioneer Youth Services Ltd., 499,638; Plainfield Children's Home, 1,010,886; Port Colborne Association for Community Living, 877,831; Powers Foster Homes, 145,633; Prescott and Russell Association for Community Living, 1,395,803; Prince Edward Association for Community Living, 604,884;
- Quad County Association for Mentally Retarded, 916,412; Queen's University, 1,160,327; Quinte Vocational Support Services, 416,070;
- Reena Foundation, 4,010,515; Religious Hospitallers of St. Joseph of the Hotel Dieu, 214,578; Renfrew County and District Health Unit, 476,153; Royal Victoria Hospital of Barrie, 217,380; Rygiel Home, 924,420;
- St. Catharines Mainstream Non-Profit Housing Project, 144,880; St. Catharines Association for Community Living, 3,133,410; St. Francis Advocates Sarnia (Inc.). 525,908; St. Lawrence College of Applied Arts and Technology, 232,296; St. Mary's District Association for Community Living, 1,006,443; St. Stephen's Residence of Ottawa, 216,140; St. Thomas/Elgin Association for Community Living, 4,412,982; Salvation Army, Canada East, 164,830; Sarnia and District Association for Community Living, 2,097,171; Sarnia and District Children's Treatment Centre, 120,491; Sault College of Applied Arts and Technology, 183,466; Sault Ste. Marie General Hospital, 132,728; Sault Ste. Marie District Association for Mentally Retarded, 2,360,350; Services communautaires de Prescott-Russell, 235,766; Simcoe Habilitation Services Inc., 270,759; Sioux Lookout-Hudson Association for Community Living, 1,120,797; Social Service Bureau Sarnia/Lambton Inc., 330,606; Somerset West Community Health Centre, 729,125; South-East Grey Support Services, 1,013,162; South Muskoka Memorial Hospital, 141,193; South Muskoka Association for Community Living, 1,975,451; Special Care People Ltd., 231,203; Stewart Homes Inc., 1,011,340;

Stormont, Dundas and Glengarry Developmental Services Centre, 1,458,268; Stratford and District Association for Mentally Retarded, 1,888,515; Strathroy and Area Association for Community Living, 2,254,434; Sudbury and District Association for Community Living, 3,520,877; Sudbury Community Service Centre, 1,433,450; Sunbeam Residential Development Centre, 1,660,973; Surex Community Services, 782,330; Surrey Place Centre, 9,005,300;

Tayside Community Residential and Support Options, 369,633; Tillsonburg and District Association for Community Living, 2,056,925; Total Communication Environment Inc., 397,227; Treatment Centre of Waterloo Region, 133,724; Trenton and District Association for Community Living, 455,257; Trent University, 498,597; Tri-County Adult Protective Services, 338,348; Tri-County Mennonite Homes, 321,140; Tri-Town Association for Community Living, 739,544;

University of Western Ontario, 307,017;

- Valley Association for Community Living, 1,050,850; Vita Community Living Services of Toronto Inc., 1,452,738; Victorian Order of Nurses, 246,518;
- Walkerton District Community Support Services, 1,270,085; Wallaceburg and Sydenham District Association for Community Living, 1,504,717; Waterloo, Regional Municipality of, 397,569; Welland and District Association for Community Living, 1,069,113; West Nipissing Association for Community Living, 1,250,183; West Parry Sound Association for Community Living, 783,337; Wesway Inc., 1,313,818; Windsor Community Living Support Services, 4,702,613; Windsor Western Hospital Centre Inc., 112,183; Wingham and District Association for Community Living, 972,138; Woodgreen Community Centre, 170,756; Woodstock and District Developmental Services, 3,614,274;
- Y's Owl Manufacturing Co-Op Inc., 1,145,580; Y.M.C.A. of Canada, 111,000; Y.M./ Y.W.C.A. Woodstock, 206,113; Y.W.C.A. of Canada, 824,133; York Central Hospital Association, 733,867; York Community Services, 166,933; York, Regional Municipality of, 652,935; York South Association for Community Living, 1,894,782; York Support Services Network, 1,212,841; Accounts under \$109,000—19,170,600.
- Payment in Lieu of Municipal Taxes (\$392,925): Accounts under \$109,000—329,925.
- Less: Recoveries from Other Ministries (\$180,880): Accounts under \$109,000—180,880.

Capital Fund (\$77,769,327):

Acquisition/Construction of Physical Assets (\$4,867,777):

Management Board Secretariat, 2,746,087; Ross-Clair Contractors, 755,321; Accounts under \$109,000-1,366,369.

Transfer Payments—Capital Grants (\$72,901,550):

Adults' Social Services (\$10,289,845):

Canadian National Institute for the Blind, 200,000; Covenant House Toronto, 304,000; Haldimand-Norfolk Women's Shelter, 855,919; Housing for Youth In City of York, 1,656,000; Kenora Family Resource Centre, 360,000; Metropolitan Toronto, Municipality of, 164,335; Ministry of Northern Development and Mines, 593,000; Muskoka Women's Advocacy Group, 286,083; North York Emergency Home for Youth, 2,142,220; Nova Vita Women's Shelter Inc., 301,872; Ottawa-Carleton, Regional Municipality of, 400,000; Perth County Transition Home for Women Inc., 740,000; Second

Base Youth Shelter, 316,847; Survival Through Friendship House of Huron County Inc., 884,519; Women In Crisis Northumberland County, 261,012; Accounts under \$109,000—824,038.

Children's Services (\$50,137,714):

- ABC Day Nursery of Windsor, 590,075; Adolescents Family Support Services of Niagara, 537,625; Alderville First Nations, 550,000; Andrew Fleck Child Care Services Child Care Centre, 605,371; Atikokan Non-Profit Day Care Corporation, 305,000;
- Barrie and District Association for People with Special Needs, 224,000; Bearskin Lake Band, 209,200; Bobcaygeon Nursery School and Day Care Centre Corporation, 179,085; La Boite a Soleil Co-op Inc., 402,417;
- Caring for Kids Inc., 176,900; Carleton Place, Town of, 162,759; Carleton Roman Catholic Child Care Corporation, 135,000; Carleton University, 774,700; C.A.S. of: Huron, County of, 218,758; London and Middlesex, 1,000,000; Metropolitan Toronto, 211,092; Nipissing, District of, 300,000; Ottawa-Carleton, 2,966,960; Catholic C.A.S. of Metro Toronto, 1,826,771; Centennial College of Applied Arts and Technology, 150,000; Centered On Children, 279,300; Centre de ressources familiales de l'Estrie, 195,000; Centre Prescolaire Aladin, 210,000; Chapleau Child Care Centre de garde d'enfants, 190,500; Children's Resources On Wheels Inc., 120,000; Community Adolescent Network of Hamilton, 346,358;
- Delta Chi Beta Early Childhood Centre (Windsor) Inc., 500,000; Division Road Pre-School (Kingsville) Inc., 430,000; Dutton Co-Op Child Care Centre Inc., 137,620;
- Eastern Ontario Young Offenders Services, 1,620,454; Edu Care Board Inc., 186,975;
- Family Day Care Services, 168,438; Family Space Quinte Inc., 271,800; First Stage Child Care Centre, 130,000;
- Garderie Bouton d'Or Timiskaming, 602,000; Generations Day Care Inc., 570,000; George Brown College of Applied Arts and Technology, 1,000,000; Gloucester Family Day Care, 157,525; Golden Lake First Nation Day Care Centre, 199,000; Growing Concern Co-Op Inc., 500,000;
- Hawthorne Meadows Nursery School Inc., 600,607; Hucklebug Preschool Inc., 281,300;
- Kennedy House Youth Services Inc., 818,000; Ketcha Star (Eganville) Day Care, 524,500; Kids' Campus Child Care Centre, 166,525;
- Lakehead University, 200,000; Lakeview Community Day Care Co-Operative Corp., 350,000; Linda Lowe Daycare Centre, 120,800; London Bridge Child Care Services Inc., 1,789,580; Longlac #58 Indian Band, 500,000;
- Mahmowenchike Family Services Inc., 250,000; Metropolitan Toronto, Municipality of, 920,000; Mississaugas of New Credit First Nation, 660,000; Mohawk College of Applied Arts and Technology, 149,700; Montessori School of Cambridge Inc. Day Care Centre, 169,294;

- New Horizons Child Care Centre, 408,875; Niagara College of Applied Arts and Technology, 146,000; Niagara Family and Children's Services, 1,359,961; Nova Children's Centre Inc., 179,000;
- Ojibway of Pic River First Nation, 536,000; Ottawa-Carleton, Regional Municipality of, 530,493; Overbrook Kindergarten Child Care Inc., 375,330;
- Pat Schulz Child Care Centre, 350,000; Peel Lunch and After School Program, 119,506; Perry House Child Care Services, 211,675; Plains Road Child Care Inc., 140,300;

Raggedy Ann Day Care Centre Co-Operative Inc., 117,888;

- Sagamok Anishnawbek, 420,000; St. John's School, 170,000; St. Lawrence Co-Op Day Care Inc., 150,000; St. Lawrence Youth Association, 1,150,000; Scarborough Board of Education, 425,000; Seneca College of Applied Arts and Technology, 820,000; Services de Garde de Rayside-Balfour-Garderie Manoir des Petits, 172,500; Small Miracles Child Development Centre Inc., 181,900;
- Thistleoaks Child Care Centre, 550,000; Toronto Board of Education, 375,000; Trent University, 219,500;

Umbrella Central Day Care Services, 139,600;

Victoria Graduate Child Care Centre Inc., 286,000;

- Wabaseemoong Community Care Initiative of Weechi-It-Te-Win Family Services Inc., 300,000; Wabaseemoong Independent Nation, 365,000; Walpole Island First Nation, 115,000; Waterloo, Regional Municipality of, 211,552; Wauzhushk-Onigum First Nation, 500,000; Weeza's Wee Ones Daycare Inc., 116,555; West Nipissing Child Care Corp., 1,000,000; Whitefish Bay Band #32A, 133,424; Windsor Western Hospital Centre Inc., 200,000; Windy Woods Co-Op Home Inc., 300,000;
- Y.M.C.A. of Canada, 792,477; Y.M./Y.W.C.A. of Guelph, 637,475; York Professional Day Care Inc., 528,250; Youville Centre, 132,400; Accounts under \$109,000—8,430,063;


Developmental Services (\$12,473,991):

Atikokan and District Association for the Mentally Retarded, 190,000; Brampton Caledon Community Living, 204,000; Brantford and District Association for Community Living, 602,564; Brantwood Residence Development Centre, 122,496; Cambridge Association for the Mentally Handicapped, 258,430; Centre for the Developmentally Challenged of Thunder Bay and District, 698,803; Christian Horizons Inc., 1,489,614; Cochrane Temiskaming Resource Centre, 251,900; Community Living Huronia, 1,400,000; Espanola and District Association for Community Living, 253,121; Fort Frances and District Association for Community Living, 300,000; Geraldton and District Association for Community Living, 325,000; Grimsby-Lincoln and District Association for Community Living Inc., 124,541; Guelph-Wellington Association for Community Living, 402,549; Lakehead Association for Community Living, 489,242; Lambton County Association for the Mentally Handicapped, 132,398; Meta Centre for the Developmentally Handicapped, 306,596; Metropolitan Toronto Association for Community Living, 147,426; Norfolk Association for Community Living, 191,836; North Wentworth Association for Mentally Retarded, 136,785; Participation House, 350,000;

	Port Colborne Association for Community Living, 130,561; St. Catharines Association for Community Living, 172,071; Sarnia and District Association for Community Living, 132,280; Sioux Lookout—Hudson Association for Community Living, 336,783; Vita Community Living Services of Toronto Inc., 112,829; Wallaceburg and Sydenham District Association for Community Living, 208,500; Windsor Community Living Support Services, 127,012; York South Association for Community Living, 331,604; Accounts under \$109,000—2,545,050.			
Total Other Payments				
Statutory (\$39,735)				
Minister's Salary (\$30,357)				
Hon. Tony Silipo	April 1, 1993 to March 31, 1994 30,357			
Parliamentary Assistant's Salary (\$9,378)				
Randy Hope	April 1, 1993 to March 31, 1994 9,378			

Summary of Expenditure

Total Expenditure, Ministry of Community and Social Services	\$9,166,886,808
Statutory	9,166,847,073 39,735
Other Payments	9
Travelling Expenses	
Employee Benefits	3
Salaries and Wages 408,554,09	4
Voted	



MINISTRY OF CONSUMER AND COMMERCIAL RELATIONS

Hon. Marilyn Churley, Minister

DETAILS OF EXPENDITURE

Voted

Salaries and Wages (\$84,602,468)

Temporary Help Services (\$4,104,365):

Goodwill Industries of Toronto, 2,209,613; Management Board of Cabinet, 1,372,270; Manpower Temporary Services, 228,369; The People Bank, 180,175; Accounts under \$44,000-113,938.

Payments to Other Ministries (\$1,568,095):

Attorney General, 75,746; Finance, 141,770; Legislative Assembly, 51,052; Solicitor General and Correctional Services, 781,834; Accounts under \$44,000—517,693.

Less: Recoveries from Other Ministries (\$1,186,787):

Education and Training, 66,953; Management Board of Cabinet, 160,684; Ontario Native Affairs Secretariat, 190,000; Accounts under \$44,000—769,150.

Employee Benefits (\$19,988,135)

Payments for: Canada Pension Plan, 1,428,952; Dental Plan, 838,230; Employer Health Tax, 1,709,251; Group Life Insurance, 198,772; Long Term Income Protection, 1,010,303; Public Service Pension Fund, 5,809,932; Supplementary Health and Hospital Plan, 901,215; Unemployment Insurance, 2,664,114; Unfunded Liability—Public Service Pension Fund, 2,572,715.

Other Benefits: Attendance Gratuities, 429,225; Death Benefits, 13,686; Early Retirement Incentive, 171,300; Maternity Leave Allowances, 366,703; Severance Pay, 1,484,636; Accounts under \$44,000-29,376.

Workers' Compensation Board, 251,042.

Payments to Other Ministries (\$442,091): Solicitor General and Correctional Services, 159,820; Accounts under \$44,000–282,271.

Less: Recoveries from Other Ministries (\$333,408): Accounts under \$44,000—333,408.

Travelling Expenses (\$2,350,614)

Hon. M. Churley, 6,370; J. Wolfson, 5,752; D. Aird, 9,914; D. Alfieri, 27,845; F.P. Amo, 8,777; W.P. Antonacci, 8,898; D. Barrette, 9,234; G.J. Bold, 11,549; T. Bolton, 9,702; G. Cahill, 14,906; J.D. Carson, 14,682; A. Caughey, 23,459; J.E. Cox, 11,361; R.E. Croteau, 10,565; J. Deslaunais, 10,086; P.W. Dyson, 10,441; T. Easton, 8,447; L. Ferguson, 8,021; G. Fotia, 21,748; S. Friedrich, 10,389; L. Geisel, 10,012; W.E. Giles, 9,307; C. Gray, 8,707; R. Grubb, 11,418; M.J. Gurevsky, 8,451; M. Halfacree, 8,029; D. Hanrath, 18,185; W. Hicks, 12,326; E.M. Huitema, 15,040; E.J. Kelly, 16,638; M. Lalonde, 25,108; W.H. Lawrence, 17,741; G. LeClair, 9,592; K. Liblik, 10,301; T. Macrae, 8,372; A. Makings, 10,002; W.R. McDonnell, 9,867; R.D. McGee, 18,033; I. McHutchion, 11,209; N. McKnight, 8,808; D. McLellan, 10,714; R. Minler, 10,866; A.J. Oefele, 14,030; S. Oliver, 14,101; J. Pahapill, 10,122; W. Pennington, 13,091; H. Puyda, 9,429; J. Rabeau, 24,247; W.N. Robertson, 9,847; B. Ross, 12,175; T.A. Scott, 8,281; M. Selway, 9,640; M.F. Sharland, 10,667; T.

MINISTRY OF CONSUMER AND COMMERCIAL RELATIONS - Continued

Sharp, 20,848; T.E. Sibley, 9,921; D.W. Skeldingi, 8,920; P.L. Smith, 9,764; R.W. Smith, 9,936; T.G. Smith, 8,708; L. Spencer, 8,401; T. Stone, 9,876; R. Tetreault, 8,046; J. Thatcher, 9,447; B.A. Thorne, 9,153; A. Uppal, 21,317; R. Viola, 16,519; J. Wallage, 10,019; J. Walter, 11,551; F. William, 9,162; C.E. Wood, 13,056; H.S. Wright, 11,896; Accounts under \$8,000—1,497,572.

Other Payments (\$68,375,872)

Materials, Supplies, etc. (\$29,811,880):

J.H. Aitken, 53,082; Allseating Corp., 71,740; Anderson Consulting, 353,080; Association of Racing Commissioners International Inc., 50,674; Azon Canada Inc., 324,172; Babbco Office Services Ltd., 52,506; Bell Canada, 534,850; Bell and Howell Ltd., 820,900; Black and McDonald Ltd., 124,405; Business Data Services Ltd., 86,503; Callpro, 137,451; Canada Post Corp., 1,109,280; Canadian Bank Note Company Ltd., 108,881; Canadian Foundation on Compulsive Gambling (Ontario), 75,000; Canadian Trotting Association, 180,507; Cole Business Furniture, 88,962; Compugen Systems Ltd., 1,043,027; Coopers and Lybrand Ltd., 215,481; Dale Intermediaries Ltd., 58,588; Data Business Forms, 829,630; Data Repro Com Ltd., 72,807; Davies Ward and Beck, 309,951; Directions in Design, 97,606; Dun and Bradstreet Software, 63,799; Elkind, Lipton and Jacobs, 97,622; Enterdata, 118,606; Ernst and Young, 53,372; First Forms Inc., 50,685; First Nevada Group Inc., 57,431; G. Fougere and Associates Inc., 76,020; GE Capital Canada Leasing Inc. (formerly Triathlon Vehicle Leasing). 490,033; Gordon J. Homer Inc., 70,533; Grand and Toy Ltd., 63,479; Hewlett Packard (Canada) Ltd., 1,003,185; Hong Kong Bank of Canada, 239,725; IBM Canada Ltd., 466,682; ITC Systems, 522,613; Innova Envelope, 125,231; Inter-City Papers Ltd., 69,684; Information Systems Management Corp., 141,609; Knoll North America Corp., 133,516; Kodak Canada Inc., 96,536; Konica Business Machines, 92,367; Lancaster Datamark, 81,149; Liguor Control Board of Ontario, 383,981; Lynden Veterinary Services, 60,263; Media Buying Services Ltd., 96,184; Microfilm Equipment Services Ltd., 191,211; Professor John R. Mills, 51,609; Milner Graphics, 122,190; Ministries: Attorney General, 2,999,478; Education and Training 153,196; Finance, 209,771; Management Board of Cabinet, 5,211,610; Solicitor General and Correctional Services, 589,051; Mohawk Data Sciences, 56,675; Motorola Computer Systems, 52,651; NCR Canada Ltd., 57,139; Oldfield Ltd., 150,772; Olivetti Canada Ltd., 62,387; Pitney Bowes of Canada Ltd., 110,511; Price Waterhouse, 135,298; Purolator Courier Ltd., 230.531; Reed Stenhouse Ltd., 47,728; St. Clair College of Applied Arts and Technology, 50,439; Savin Canada Inc., 170,507; Scan Optics Canada Ltd., 70,011; Scott Capital Group Inc., 787,089; Shel/Don Reproduction Centre, 54,221; Somerville National Leasing and Rentals Ltd., 144,560; Supreme Printing, 46,287; Swansea Computer Specialists, 223,829; Tektronix Canada Inc., 75,576; Telecom Computer Products, 53,103; Thunder Bay Telephone, 335,560; Tory Tory Deslauriers and Binnington, 178,558; Triex Computer Solutions, 459,729; Visual Systems Development, 76,148; Windsor, City of, 292,828; Xerox Canada Inc., 638,234; 3M Canada Inc., 69,175; 882759 Ontario Ltd., 110,599; Accounts under \$44,000-4,223,629.

Less: Recoveries from Other Ministries (\$133,398): Accounts under \$44,000—133,398.

Grants, Subsidies, etc. (\$28,563,992):

Barrie Raceway Holdings Ltd., 329,410; Dresden Agricultural Society, 110,343; Equine Research, 215,500; Flamboro Downs Holdings Ltd., 853,146; Hiawatha Horse Park, 225,330; Kawartha Downs Ltd., 177,054; Kingston Park Raceway Ltd., 131,583; Ontario Harness Horse Association, 158,646; Ontario Jockey Club, 13,884,745; Orangeville Racing Association (Ont) Inc., 197,131; Rideau Carleton Raceway, 450,145; Standardbred Improvement Program (Ontario Sires Stakes and Trillium), 5,363,672; Standardbred Publicity and Promotion Program, 380,000; Sudbury Downs Holdings Ltd., 132,796; Thoroughbred Improvement Program, 3,520,983; Western Fair Association, 559,948; Windsor Raceway Inc., 1,200,479; Woolwich Agricultural Society, 231,122; Accounts under \$109,000—441,959.

74


PUBLIC ACCOUNTS, 1993-94

MINISTRY OF CONSUMER AND COMMERCIAL RELATIONS --- Concluded

Other Transactions (\$10,000,000): Teranet Land Information Services Inc., 10,000,000.			
Total Other Payments			
Statutory (\$39,735)			
Minister's Salary (\$30,357)			
Hon. Marilyn Churley			
Parliamentary Assistant's Salary (\$9,378)			
Noel Duignan April 1, 1993 to March 31, 1994 9,378			

Summary of Expenditure

Voted		
Salaries and Wages	84,602,468	
Employee Benefits	19,988,135	
Travelling Expenses	2,350,614	
Other Payments	68,375,872	
Statutory		175,317,089 39,735
Total Expenditure, Ministry of Consumer and Commercial Relations		\$175,356,824



MINISTRY OF CULTURE, TOURISM AND RECREATION

Hon. Anne Swarbrick, Minister Hon. Shirley Coppen, Minister

DETAILS OF EXPENDITURE

Voted

Salaries and Wages (\$52,685,363)

Temporary Help Services (\$157,150): Accounts under \$44,000-157,150.

Payments to Other Ministries (\$595,567): Management Board Secretariat, 595,567.

Less: Recoveries from Other Ministries (\$374,022): Finance, 78,666; Management Board Secretariat, 261,166; Accounts under \$44,000—34,190.

Employee Benefits (\$13,343,576)

Payments for: Canada Pension Plan, 813,320; Dental Plan, 406,681; Employer Health Tax, 962,867; Group Life Insurance, 98,315; Long Term Income Protection, 461,261; Public Service Pension Fund, 4,204,614; Supplementary Health and Hospital Plan, 428,336; Unemployment Insurance, 1,531,042; Unfunded Liability—Public Service Pension Fund, 1,463,973.

Other Benefits: Attendance Gratuities, 70,838; Death Benefits, 13,033; Early Retirement Incentive, 206,758; Maternity Leave Allowances, 196,483; Severance Pay, 2,180,763.

Workers' Compensation Board, 192,979.

Payments to Other Ministries (\$260,629): Accounts under \$44,000-260,629.

Less: Recoveries from Other Ministries (\$148,316): Citizenship, 56,411; Accounts under \$44,000—91,905.

Travelling Expenses (\$1,217,721)

Hon. Anne Swarbrick, 4,525; Hon. Shirley Coppen, 4,958; G. Dadamo, 736; D. Waters, 13,197; Dr. E.M. Todres, 11,338; D.L. Baker, 11,784; M. Blais, 14,389; S. Buonocore, 15,010; D.R. Clarke, 12,210; B. Clubb, 9,644; J. Cole, 11,787; S.C. Courtney, 10,385; J.M. Cruickshank, 12,990; M. Furlong, 10,988; H. Gray, 14,806; E. Halfpenny, 10,371; V. Kameda, 12,542; L. Kaplan, 11,633; C. Lee, 11,460; J. Legal, 16,299; D. Low, 8,003; M. McLaughlin, 10,021; R. Merwin, 10,223; S. Nandkeolyar, 8,521; T. Rankin, 31,667; R.F. Ribout, 15,248; D. Ross, 15,098; J. Ruby, 8,841; M. Ruby, 12,794; J. Shuttleworth, 8,645; D. Vanwagoner, 8,053; Z. Waliji, 12,425; R. Zizman, 24,557; Accounts under \$8,000—925,680.

Less: Recoveries from Other Ministries (\$103,107): Economic Development and Trade, 84,868; Finance, 12,425; Accounts under \$8,000—5,814.

MINISTRY OF CULTURE, TOURISM AND RECREATION - Continued

Other Payments (\$382,155,197)

Materials, Supplies, etc. (\$41,539,279):

ABCO Office Installations, 85,700; Acorn Partners, 49,760; Alltour Marketing Support Services Ltd., 818,968; Ascot Uniforms and Regalia Ltd., 62,528; Bahn Corporation, 63,049; Bell Canada, 1,198,075; Berrot Consulting Inc., 165,783; Blizzard Courier Service, 148,908; Brucbacher Systems Inc., 136,520; Bruce Grant Construction, 44,834; Burns International Security Services, 61,062; Canada Market Research Ltd., 126,600; Canada Post Corporation, 395,911; Canadian Pacific Express and Transport Ltd., 70,285; Canadian Tourism Research Institute, 55,000; Coaching Association of Canada, 170,193; Corrweb Litho Inc., 180,073; Creative Stock Photography Agency Ltd., 160,201; Dale Intermediaries Ltd., 51,613; Dibblee Construction Limited, 78,436; Digital Equipment of Canada Ltd., 349,836; Dyad Systems Inc., 129,820; Ed Diver Construction, 74,049; Edgerton Baker Fuels, 113,979; Fred Lobb Construction, 65,567; Frontier Consulting, 61,311; G.B. Catering Limited, 227,449; GM and A Advertising Ltd., 544,128; GSA Consulting Group Inc., 152,615; Harbourfront Centre, 83,500; Inter-City Papers, 62,357; KPMG Peat Marwick Thorne, 97,922; Kropf Industrial Inc., 51,941; LGS Group Inc., 50,000; Gord Lay-C.P.G.A., 128,246; MFP Technology Services Ltd., 1,992,286; Mallon, Hudolin and Associates, 98,786; Manpower Temporary Services, 81,133; Maxon Security Services Ltd., 60,246; McLaren Press Limited, 127,655; Media Buying Services Limited, 1,945,865; Mediaplus Advertising, 173,665; Mediascan Canada Inc., 116,383; Mental Art and Design, 58,918; Metropolitan Toronto Convention and Visitor Centre, 65.800; Miller Taylor Associates, 97,669; Ministries: Attorney General, 1,131,724; Economic Development and Trade, 454,110; Management Board Secretariat, 6,096,337; Natural Resources, 60,386; Solicitor General and Correctional Services, 62,010; Transportation, 852,475; Moore Data Management Services Division, 49,088; Morrisburg Plumbing Centre. 82,223; Motels Ontario Associations of Ontario Motels, 114,000; North York, Corporation of the City of, 54,755; Ontario Federation of Snowmobile Clubs, 45,573; Ontario Hydro, 291,961; Penetanguishene Hydro-Electric Commission, 66,255; Pitney Bowes, 86,993; Promanad Communications Inc., 526,335; Purolator Courier Ltd., 127,142; RMC Resources Management Consultants Ltd., 89,328; SMW Advertising Ltd., 5,385,471; St. Joseph Printing. 368,664; Savin Canada Inc., 109,093; Taplen Construction (1979) Ltd., 288,499; Tenet Computer Group Inc., 345,614; Thunder Bay Hydro, 88,240; Toshack Brothers (Prescott) Limited, 55,304; Tourism Ontario, 64,998; Triathalon Vehicle Leasing Inc., 75,310; Turf Care-Equipment Ltd., 46,432; Unitel Communictations Inc., 129,596; WorldLinx RMC Telecommunications Inc. Corp., 1,244,898; Xerox Canada Ltd., 228,123; Y.M.C.A. Canada Geneva Park. 50.239: Accounts under \$44.000-12.291.680.

Less: Recoveries from Other Ministries/Agencies (\$558,202): Citizenship, 483,968; Accounts under \$44,000-74,234.

Grants, Subsidies, etc. (\$364,799,351):

- Ajax Public Library Board, 423,394; Alexander Theatre Project of Toronto, 700,000; Algoma Kinninabi Travel Association, 175,798; Algoma Sno-Plan Affiliation, 255,000; Almaquin-Nipissing Travel Association Inc., 179,416; Art Gallery of Ontario, 14,867,525; Association for Native Development in Performing and Visual Arts, 112,323; Association of Community Information Centre, 225,000;
- Barrie, City of, 500,000; Barrie Public Library Board, 290,633; Belleville Public Library Board, 116,155; Blenheim, Town of, 600,000; Blind River, Town of, 111,512; Brampton, City of, 176,622; Brampton Public Library Board, 556,708; Brantford Parks and Recreation, City of, 226,678; Brantford Public Library Board, 246,767; Brighton, Town of, 133,542; Bruce County Public Library, 308,496; Buckhorn Community Centre Athletic Association, 150,000; Burlington, City of, 225,867; Burlington Public Library Board, 369,704;
- CJRT-FM, 1,318,059; Cambridge Public Library and Gallery, 250,296; Canada Publishing Corporation, 120,250; Canadian National Institute for the Blind, 217,000; Canoe Ontario, 255,800; Capitol Theatre and Art Centre Windsor, 2,616,000; Carleton Place Curling Club,

MINISTRY OF CULTURE, TOURISM AND RECREATION — Continued

499,000; Carribean Cultural Committee, 157,900; Centre in the Square, 463,000; Chatham Public Library Board, 133,940; Chiefs of Ontario, 168,600; Chippewas of the Thames First Nation, 185,000; Club Voyageur Club, 125,820; Cobourg, Town of, 516,756; Cochrane Timiskaming Travel Association, 120,000; Community Information Centre of Metro Toronto, 160,904; Cornwall Public Library, 152,305; Cornwall, Township of, 601,507; Corporation of Massey Hall and Roy Thompson Hall, 265,000;

- Diocese of London, 185,000; Dryden Public Library Board, 222,363; Dufferin, County of, 151,507; Dundas Public Library Board, 124,632;
- East York Public Library, 342,186; Eastern Ontario Development Corporation, 1,060,493; Eastern Ontario Travel Association, 286,283; Elgin County Library Board, 201,592; Ernestown, Township of, 335,300; Essex County Public Library Board, 375,631; Essex, Town of, 135,299; Etobicoke Public Library Board, 933,356;
- Famous People Players, 124,196; Federation of Broomball Association, 126,394; Festival Country, 167,000; Field Hockey Ontario, 166,500; Flectcher's Field Ltd., 225,000; Football Ontario, 148,757; Frontenac County Library Board, 296,778;
- Gananoque, Town of, 395,952; Georgian Bay 94 Marine Heritage Festival, 150,000; Gloucester Public Library Board, 483,164; Gravenhurst, Town of, 1,383,282; Guelph, City of, 344,353; Guelph Public Library Board, 263,218;
- Haliburton County Library, 193,371; Hamilton, City of, 294,238; Hamilton Public Library Board, 1,050,170; Hamilton-Wentworth, Region of, 116,663; Hockey Development Centre of Ontario, 642,485; Huntsville, Town of, 137,865; Huron County Library Board, 240,665; Huron Country Playhouse, 576,066; Huronia Tourism Association, 136,611;

Indian Art-I-Crafts of Ontario, 159,300;

- James Bay Frontier Travel Association, 180,306; Jewish Community Centre of Toronto, 255,978; Judo Ontario, 126,167;
- Kenora, Town of, 124,868; Kent County Library Board, 253,806; Key Porter Books Limited, 110,726; Kincardine, Town of, 288,352; Kingston Public Library Board, 213,977; Kitchener Public Library Board, 500,738;
- Lambton County Library Board, 511,776; Lanark, Village of, 185,846; Lansdowne House First Nation, 300,000; Leamington, Town of, 164,000; Lennox and Addington, County of, 178,100; Lennox and Addington County Library, 152,094; London, City of, 3,188,257; London Public Library Board, 1,001,761; London P.U.C. Recreation Department, 215,834; Loughborough, Township of, 219,850;
- Markham Public Library Board, 341,658; Mattawa, Town of, 338,979; McClelland and Stewart Inc., 115,401; McMichael Canadian Art Collection, 4,099,614; Metro Toronto Convention and Visitors Association, 186,018; Metropolitan Toronto Reference Library, 1,950,710; Metropolitan Toronto and Region Conservation Authority, 264,301; Middlesex County Library Board, 185,736; Milton, Town of, 263,835; Milverton, Village of, 745,000; Mississauga Public Library Board, 1,095,826; Mocreebec Housing Association, 500,000; Mohawk Council of Akwesasne, 1,011,000; Multicultural History Society Ontario, 688,812; Mushkegowuk Tribal Council, 200,000; Muskoka Snowmobile Region, 290,000;
- NWO Snowmobile Trails Association, 967,875; National Ballet of Canada, 182,968; National Ballet School, 837,778; National Near North Trails Association, 519,500; Nepean, City of, 405,685; Nepean Public Library Board, 291 167; Newcastle Public Library Board, 120,257; Niagara, City of, 351,543; Niagara Falls Public Library Board, 300,548; Niagara Parks Commission, 580,495; Niagara-on-the-Lake, Town of, 205,266; Norfolk, Township of, 140,000; North Bay,

MINISTRY OF CULTURE, TOURISM AND RECREATION - Continued

City of, 170,487; North Bay Public Library Board, 175,454; North of Superior Travel Association, 171,352; North York Public Library Board, 1,766,766; Northern Ontario Development Corporation, 242,011; Northumberland County Public Library Board, 145,213;

- Oakville Public Library, 284,734; Older Adult Centres Association of Ontario. 129.000: Ontario. Amateur Basketball Association, 192,700; Ontario Amateur Wrestling Association, 200,607; Ontario Arts Council, 43,086,580; Ontario Association of Sports Science, 110,999; Ontario Badminton Association, 137,229; Ontario Baseball Association, 136,500; Ontario Choral Federation, 147,068; Ontario Council of Shooters, 151,063; Ontario Crafts Council, 163,645; Ontario Curling Association, 141,013; Ontario Cycling Association, 128,950; Ontario Development Corporation, 1.660.469; Ontario Equestrian Federation, 267.500; Ontario Federation of School Athletics, 130,000; Ontario Federation of Symphony Orchestras, 112,780; Ontario Figure Skating Association, 339,904; Ontario Film Development Corporation, 26.033.336; Ontario 5 Pin Bowlers Association, 245,639; Ontario Gymnastic Federation, 404,869; Ontario Heritage Foundation, 2,326,435; Ontario Historical Society, 368,114; Ontario Lacrosse Association, 202.361: Ontario Library Association, 116.521: Ontario Library Service-North, 3,783,569; Ontario Museum Association, 179,777; Ontario Physical and Health Education Association, 120,000; Ontario Place Corporation, 5,717,800; Ontario Ringette Association, 137,500; Ontario Rowing Association, 132,869; Ontario Sailing Association, 305,975; Ontario Science Centre, 15,584,196; Ontario Ski Council, 852,875; Ontario Soccer Association, 294,250; Ontario Speed Skating Association, 149,083; Ontario Sports Centre, 4,855,185; Ontario Synchronized Swimming Association, 141,600; Ontario Tennis Association, 226,331: Ontario Tourism Education Council, 379,580: Ontario Track and Field Association, 337,833; Ontario Trillium Foundation, 16,772,936; Ontario Volleyball Association, 184,250; Ontario's Sunset Country Travel Association, 201,233; Orangeville, Town of, 127,635; Oshawa Public Library Board, 360,797; Ottawa, City of, 972,081; Ottawa Congress Centre, 656,912; Ottawa Public Library Board, 1,100,281; Ottawa YM-YWCA, 158,075; Owen Sound and North Grey Union Library Board, 129,268; Owen Sound Family Y.M.C.A., 200,776; Oxford County Library Board, 209,467;
- Participaction Ontario, 300,000; Peel, Regional Municipality of, 125,193; Pembroke, City of, 500,000; Penetanguishene Centennial Museum Board, 146,300; Perth Theatre Project, 270,000; Peterborough Public Library Board, 205,373; Pickering Public Library Board, 159,807; Polar Bear Riders Snowmobile Club, 177,880; Power Plant, 121,000;
- Rainbow Country Travel Association, 227,701; Rayside-Balfour, Town of, 475,638; Richmond Hill Public Library Board, 187,889; Rockcliffe Park Public Library Board, 388,524; Royal Botanical Gardens, 2,941,259; Royal Ontario Museum, 22,563,162;
- St. Catharines Public Library Board, 381,026; St. Clair Parkway Commission, 603,484; St. Thomas, City of, 562,451; Sault Ste. Marie Public Library Board, 415,635; Scarborough Public Library Board, 1,350,921; Science North, 7,837,621; Sharon Temple Museum Society, 141,900; Shedden, Township of, 206,512; Sheffield, Township of, 455,000; Shelburne, Town of, 376,619; Smith Falls Railway Museum, 172,472; Softball Ontario, 206,545; South Western Ontario Travel Association, 145,000; Southern Ontario Library Service, 5,391,989; Sport for Disabled Ontario, 130,000; Squash Ontario, 119,750; Stephen Leacock Memorial Home, 150,041; Stormont, Dundas and Glengarry County Library, 214,090; Sturgeon Falls, Town of, 169,700; Sudbury, City of, 226,369; Sudbury Public Library Board, 325,689; Superior East Regional Snowmobile, 416,250; Swim Ontario, 621,250;
- TV Ontario 60,399,170; Tay, Township of, 198,858; Tecumseh, Town of, 585,000; Theatre Ontario, 302,865; Thessalon, Town of, 316,512; Thornbury, Town of, 405,000; Thunder Bay, City of, 269,281; Thunder Bay Gymnastics Assocation, 152,471; Thunder Bay Public Library Board, 368,855; Thunder Bay Ski Jumps Ltd., 2,034,011; Timmins Public Library Board, 152,203; Timmins Snowmobile Club, 147,749; Toronto, City of, 167,659; Toronto Electric Commissioners, 150,000; Toronto Historical Board, 225,907; Toronto Public Library Board, 2,164,749;

MINISTRY OF CULTURE, TOURISM AND RECREATION - Concluded

Univeristy of Ottawa, 163,750;

Vaughan Public Library Board, 227,415; Victoria County Public Library Board, 224,428; Visual Arts Ontario, 197,779;

Walden, Corporation of the Town of, 333,250; Wasaga Beach Public Library Board, 139,208;
Waterloo Public Library, 202,093; Waterloo Regional Library Board, 178,258; Welland Public Library Board, 270,364; Wellington County Library Board, 175,896; Wentworth County Library Board, 320,792; West Parry Sound Snow Sport Association, 350,884; Whitby Public Library Board, 152,828; Wilmot, Township of, 954,550; Windigo First Nations Council, 149,914; Windsor Public Library Board, 638,194; Woodstock, City of, 1,590,860; Woodstock Industrial Institute JG Taylor Community Centre Inc., 439,800;

York Public Library Board, City of, 446,419;

Accounts under \$109,000-39,224,551.

Less: Recoveries from Other Ministries (\$30,035,799):

Economic Development and Trade, 24,912,042; Environment and Energy, 426,750; Finance, 3,239,309; Management Board Secretariat, 1,450,742; Accounts under \$109,000-6,956.

Loans and Investments (\$5,852,366):

Votod

Eastern Ontario Development Corporation, 1,641,797; Northern Ontario Development Corporation, 3,970,569; Science North, 240,000.

Statutory (\$56,080)

Ministers' Salary (\$45,600)


Hon. A. Swarbrick	April 1, 1993 to March 31,1994	30,357
Hon. S. Coppen	April 1, 1993 to March 31,1994	15,243

Parliamentary Assistants' Salary (\$10,480)

D. Waters April 1, 1993 to March 31, 1994	9,378
G. Dadamo April 1, 1993 to May 11, 1993	1,102

Summary of Expenditure

Total Expenditure, Ministry of Culture, Tourism and Recreation	\$449,457,937
Statutory	449,401,857 <u>56,080</u>
Employee Benefits13,343,Travelling Expenses1,217,Other Payments382,155,	576 721
Salaries and Wages	363



MINISTRY OF ECONOMIC DEVELOPMENT AND TRADE

Hon. Frances Lankin, Minister Hon. Richard Allen, Minister

DETAILS OF EXPENDITURE

Voted

Salaries and Wages (\$32,163,904)

Temporary Help Services (\$438,681): Management Board Secretariat, 354,955; Accounts under \$44,000—83,726.

Less: Recoveries from Other Activities (\$16,657): Accounts under \$44,000—16,657.

Employee Benefits (\$7,108,776)

- Payments for: Canada Pension Plan, 483,074; Dental Plan, 243,498; Employer Health Tax, 715,368; Group Life Insurance, 142,775; Long Term Income Protection, 336,126; Public Service Pension Fund, 2,931,862; Supplementary Health and Hospital Plan, 258,073; Unemployment Insurance, 767,536; Accounts under \$44,000—31,191.
- Other Benefits: Attendance Gratuities, 15,022; Death Benefits, 11,075; Early Retirement Incentive, 74,719; Maternity Leave Allowances, 107,942; Severance Pay, 980,774.

Workers' Compensation Board, 9,741.

Travelling Expenses (\$1,698,664)

Hon. F. Lankin, 15,754; Hon. R. Allen, 45,386; N. Jamison, 2,642; P. Barnes, 24,619; H. Baumann, 12,614; F. Bayer, 16,456; C. Boynton, 21,189; S. Bruce, 8,740; E. Calisi, 19,284; S. Chan, 20,615; K. Charters, 12,862; T. Clark, 8,608; B. Coyne, 14,355; L. Crispino, 35,520; R. Decent, 10,395; J. Downing, 14,103; P. Dutton, 38,079; E. Feu, 11,147; T. Gain, 14,157; G. Gow, 25,612; G. Hanus, 26,834; R.C. Howard, 8,209; P. Howell, 14,491; S. Ing, 10,383; M. Jans, 12,611; F. Johansen, 25,298; W. Long, 15,117; D. Martinovich, 21,526; N. McCallum, 8,332; P. McDonald, 9,640; S. McGrory, 13,566; K. McGuire, 11,472; J. Monahan, 10,818; B. Parker, 8,174; M. Priest, 10,675; N. Prout, 13,371; C. Ramsay, 13,969; S. Ramsay, 15,222; P. Sadlier-Brown, 15,668; R. Sears, 59,924; N. Sentance, 10,110; F. Sheehy, 16,362; S. Singh, 18,669; R. Smart, 12,089; A. Szende, 56,530; P. Tessier, 15,082; J. Thompson, 25,794; J. Tylee, 13,028; Dr. Vedanand, 13,875; M. Vokes, 31,215; R. Wagner, 8,717; A. Wahba, 43,634; P. Walker, 9,263; M. Walmsley, 11,580; P. Wong, 28,931; Accounts under \$8,000—686,348.

Other Payments (\$435,378,511)

Materials, Supplies, etc. (\$26,590,237):

ABS System Consultants Ltd., 49,428; Air Cool Engineering, 48,091; Arthur Anderson and Co., 233,088; Axmith McIntyre Wicht Ltd., 92,346; Bell Canada, 249,493; Brian Rose Consulting Services, 59,571; Brown and Collett Ltd., 102,004; Thomas Brush, 73,686; Business Advisory Centre, 65,584; CPI Computer Partners International Ltd., 113,525; Canada Post Corporation, 74,732; Canadian Consulate General, 58,549; Canadian Embassy—Washington, 286,914; Carpa Lette and Associes, 363,262; Charlez Translation Ltd., 49,703; Chemical Bank, 2,744,572; Chromatic People, 75,400; M. Clement, 47,686; Compugen Systems Ltd., 178,574; Continuous Improvement Services Inc., 104,449; G.T. Cooke, 50,148; DMR Group Inc.,

MINISTRY OF ECONOMIC DEVELOPMENT AND TRADE — Continued

68.696: Datalist, 171.477: FP Electrocomponents, 421.449: Faxon Canada Ltd., 87.123: Flynn McNeil Raheb and Associates Ltd., 65,520; Four L. Graphics, 74,719; Fuller Peiser, 466,610; G.B. Catering Ltd., 58,545; Galer and MacMillan, 186,977; General Printers, 53,909; Goodman and Carr, 235,566; Grenville Printing, 122,707; Hang Lung Ltd., 44,196; Hogan and Hartson, 577,770; Hutchinson Estate Agents Ltd., 77,856; IBM Canada Ltd., 266,647; The Impact Group, 88.350: Information Management and Economics Inc., 49,160; Information Technology Solutions Inc., 61,519; JYL Consulting Services Ltd., 99,174; Joseph P. Day Realty Corp., 778,229; Kestrel Technology Inc., 148,007; Key Learning Group Inc., 59,300; Helen Kohl, 76,000; Kokusai Denshin Denwa Kabushiki Kaisha, 46,707; Lee Hecht Harrison Inc., 91,064; Miren Letemendia, 91,833; The Lurie Company, 151,946; MacDonald Associates, 114.886; Maguire/Thompson Partners, 402,215; Matthews Ingham and Lake Inc.. 58,124; Media Buying Services, 66,318; Medland Printing, 73,510; Ministries: Attorney General, 1,215,831; Culture, Tourism and Recreation, 533,910; Finance, 91,923; Health, 356.378: Management Board Secretariat, 1,418,411; Ottawa-Carleton Economic Development Corporation, 55,525; Parallax Communications, 50,315; Paramount Software Ltd., 49,266; Pilorusso Research and Consulting Inc., 48,500; Pitney Bowes, 58,750; Pro-Art Graphics, 44,893; Promanad Communications Inc., 82,091; R.M. Bradley and Co. Inc., 175,062; RMRS Systems, 80,000; Receiver General for Canada, 195,481; The Royal Bank of Canada, 236,154; Savin Canada Inc., 58,660; Scott Capital Group Inc., 216,121; Bernard Sherwin, 91,220; Simone Hubers and Associates, 45,520; Software Spectrum, 58,519; T.E. Armstrong Consulting, 170,932; Tenet Computer Group Inc., 62,263; Tovo Fudosan Kabushiki Kaisha, 226,286; Unilink, 74,230; University of Waterloo, 152,092; Visual System Development, 46,552; WorldLinx Telecommunications, 177,798; World Trade Center Building K.K., 75,033; Xerox Canada Inc., 180,088; Accounts under \$44,000-9,835,853.

Less: Recoveries from Other Activities (\$130,334): Accounts under \$44,000—130,334.

Foreign Service Allowances (\$962,008):

W. Carradine, 26,305; L. Crispino, 20,767; J. Donoghue, 16,916; D. Grant, 16,735; G. Hanus, 13,093; H. Idler, 38,749; S. MacDonald, 42,349; C. Masters, 48,260; R. McCague, 67,888; P. McDonald, 30,999; B. Ng, 44,031; R. Nixon, 7,244; C.K. Pan, 66,014; K. Rao, 25,751; E. Rigby, 2,506; M. Rigby, 15,292; R. Sears, 316,410; A. Szende, 52,994; Dr. Vedanand, 3,130; R. Wagner, 25,985; A.B. Wilson, 50,925; B.J. Wilson, 29,665.

Grants, Subsidies, etc. (\$407,826,266): Asia Pacific Foundation, 200,000.

Community Action Program (\$43,665,448):

Capital Grants (\$39,209,413):

Harambee Community Development Corporation, 120,000; Town of Napanee, 200,000; Accounts under \$109,000–374,383.

Payments to Other Ministries to administer their Community Action projects (\$38,515,030):

Agriculture, Food and Rural Affairs, 285,000; Citizenship, 1,815,812; Culture, Tourism and Recreation, 21,215,250; Municipal Affairs, 4,149,684; Northern Development and Mines, 11,049,284.

Program Grants (\$4,456,035):

Payments to Other Ministries to administer their Community Action projects (\$4,353,285): Agriculture, Food and Rural Affairs, 328,008; Citizenship, 3,007,945; Culture, Tourism and Recreation, 1,017,332.

Accounts under \$109,000-102,750.

MINISTRY OF ECONOMIC DEVELOPMENT AND TRADE --- Continued

Community Radio Program (\$1,260,937): Accounts under \$109,000-1,260,937.

Eastern Ontario Community Economic Development Program (\$620,754): Capital Grants (\$504,603): City of Brockville, 121,639; Township of Pittsburgh, 296,789; Accounts under \$109,000-86,175.

Program Grants (\$116,151): Accounts under \$109,000-116,151.

Grants in Support of Employee Ownership, 131,842.

Grants in Support of Industry and Technology Development (\$519,908): McLuhan Program in Culture and Technology, 120,000; Accounts under \$109,000—399,908.

Grant to Jiangsu Centre, 42,777.

Manufacturing Recovery Program Grants (\$736,483): Recovery Plan, 84,492.

Management/Marketing Personnel, 651,991.

Grants to Ontario Aerospace Corporation, 106,816,173.

Ontario Innovation and Productivity Service (\$2,253,937): IDMD Manufacturing Inc., 121,750; Accounts under \$109,000-2,132,187.

Ortech Corporation (\$7,882,451): Capital Equipment (\$2,182,451): Ortech International, 2,182,451.

General (\$5,700,000): Ortech International, 5,700,000.

Sector Partnership Fund (\$2,188,103):

Automotive Parts Manufacturers' Association, 279,341; Construction Industry Advisory Council of Ontario, 327,250; Information Technology Association of Canada, 445,946; Ontario Aerospace Council, 386,020; Ontario Furniture Manufacturers Association, 315,000; Society of the Plastics Industry of Canada, 380,000; Accounts under \$109,000-54,546.

Technology Fund Grants (\$68,940,405):

Baden-Wurttemberg Agreement (\$73,651): Accounts under \$109,000-73,651.

Centres of Excellence (\$38,543,771):

Information Technology Research Centre, 6,378,700; Institute for Space and Terrestrial Science, 6,948,520; Manufacturing Research Corporation, 5,818,520; Ontario Centre for Materials Research, 8,251,000; Ontario Laser and Lightwave Research Centre, 4,114,074; Telecommunications Research Institute, 4,942,960; Waterloo Centre for Groundwater Research, 2,089,997.

Industry Research Program (\$17,562,550):

Adcom Electronics Ltd., 121,406; CIBA-Geigy Canada Ltd., 775,898; Canadian Semiconductor Design, 111,435; Connaught Laboratories Ltd., 2,368,312; Formtech Inc., 152,721; General Electric Canada Inc., 625,000; Gennum Corp., 1,208,789;

MINISTRY OF ECONOMIC DEVELOPMENT AND TRADE - Continued

INCO Ltd., 1,167,758; I.S.G. Technologies Inc., 156,272; Imax Corporation, 421,870; Menasco Aerospace Ltd., 604,357; Mitel Corp., 1,388,710; Mosaid Technologies Inc., 558,534; Newbridge Microsystems, 390,870; Ontario Hydro, 920,916; Precarn Associates Inc., 562,997; Royal Building Systems, 1,042,028; Sciex Division of MDS Health Group Inc., 1,165,756; Semex Canada, 983,014: Sunnybrook Health Science Centre, 1,650,000; Unitron Industries Ltd., 359,974; University of Ottawa, 636,292; Accounts under \$109,000—189,641.

Radarsat Program (\$1,582,287): Receiver General for Canada, 1,582,287.

Rhone-Alpes Agreement (\$257,130): Accounts under \$109,000-257,130.

Technical Personnel Program (\$6,050,930): Accounts under \$109,000—6,050,930.

Technology Adjustment Research Program (\$1,154,092): Ontario Federation of Labour, 1,154,092.

Telepresence Project (\$1,115,505): Information Technology Research Centre, 1,115,505.

University Research Incentive Fund (\$2,600,489): Ministry of Education and Training, 2,600,489.

Trade Expansion Fund, 1,650,905.

Grants in Support of Trade and International Activities, 183,820.

Youth Entrepreneurship Fund, 62,374.

Capital Grant for Design Exchange (\$1,228,884): Group for the Creation of Design Exchange in Toronto, 1,228,884.

Capital Grants under Economic Development Fund (\$2,926,100):

Payments to Other Ministries to administer Economic Development Fund projects (\$2,926,100):

Culture, Tourism and Recreation, 2,926,100.

Capital Grants for Industrial Assistance (\$859,852): Payments to Ontario Development Corporation to administer capital grants to Industrial Research Development Institute, 859,852.

Capital Grants under Ontario Network Infrastructure Program (\$235,954): Accounts under \$109,000-235,954.

Eastern Ontario Development Corporation (\$1,748,454): Contribution to Eastern Ontario Development Corporation to finance its operations, 1,023,718; Interest Incentive, 724,561; Accounts under \$109,000–175.

Innovation Ontario Corporation (\$12,261,855):

Contribution to Innovation Ontario Corporation to finance its operations, 1,774,054; Preventure Technology Assistance, 10,487,801.

MINISTRY OF ECONOMIC DEVELOPMENT AND TRADE - Continued

Northern Ontario Development Corporation (\$2,236,511):

Contribution to Northern Ontario Development Corporation to finance its operations, 1,551,917; Guarantees Honoured, 482,026; Guarantee Interest Subsidy, 202,568.

Ontario Development Corporation (\$31,765,946):

Contribution to Ontario Development Corporation to finance its operations, 10,668,565; Guarantees Honoured, 17,611,971; Repayable Grants, 2,197,200; Guarantee Interest Subsidy, 103,175; jobsOntario Capital Program, 1,185,035.

Other Transactions (\$23,359,982):

Guarantees Honoured—Student Venture Program (\$430,450): The Royal Bank of Canada, 430,375; Accounts under \$109,000—75.

Industrial Assistance Capital Repayable Grants (\$21,531,023):

Payments to Ontario Development Corporation to administer capital repayable grants to: Canadian Shipbuilding and Engineering Ltd., 2,375,000; Ford Motor Company of Canada Ltd., 18,992,834, Kaiser Aluminum and Chemical of Canada Ltd., 163,189.

Sector Partnership Fund—Ontario Winery Adjustment Program (\$320,000):

Payment to Ontario Development Corporation to administer assistance to Vinelands Winery Ltd., 320,000.

Trade Expansion Fund Repayable Grants, 1,078,509.

Loans and Investments (\$94,046,411):

Economic Development Fund Loans (\$6,500,000):

Payments to Ontario Development Corporation to administer loan to Dupont Canada Inc., 6,500,000.

Loans for Industrial Assistance (\$87,346,552):

Payments to Ontario Development Corporation to administer loans to: General Electric Canada Inc., 2,652,254; Husky Injection Molding Systems Ltd., 17,459,764; Mitel Corp., 3,378,167; Nicholls-Radtke Group Ltd., 4,356,367; Ontario Bus Industries, 56,500,000; Provincial Papers Inc., 3,000,000.

Ontario Investment Fund (\$199,859): Ontario Lead Investment Corporation, 199,859.

Statutory (\$65,416,388)

Ministers' Salary (\$45,600)

Hon F. Lankin	April 1, 1993 to March 31, 1994	
Hon R. Allen	April 1, 1993 to March 31, 1994	15,243

Parliamentary Assistants' Salary (\$18,756)

N. Jamison April 1, 1993 to March 31, 1994	9,378
P. Johnson April 1, 1993 to March 31, 1994	9,378

PUBLIC ACCOUNTS, 1993-94

MINISTRY OF ECONOMIC DEVELOPMENT AND TRADE - Concluded

Advances to the Ontario Development Program (\$42,186,787)

Loan Program	22,576,736		
Losses on Loans—Direct	11,425,294		
Losses on Loans—Agency	8,184,757		
Advances to the Northern Ontario Development Program (\$13,286,234)			

Loan Program	7,767,557
Losses on Loans—Direct	4,149,625
Losses on Loans—Agency	1,369,052

Advances to the Eastern Ontario Development Program (\$9,879,011)

Loan Program	6,029,002
Losses on Loans-Direct	3,584,624
Losses on Loans—Agency	265,385

Summary of Expenditure

Employee Benefits 7,108,776 Travelling Expenses 1,698,664 Other Payments 435,378,511 Statutory	\$541,766,243
Employee Benefits 7,108,776 Travelling Expenses 1,698,664	476,349,855 65,416,388
Employee Benefits	
Salaries and Wages	

11-1-1

MINISTRY OF EDUCATION AND TRAINING

Hon. Dave Cooke, Minister Hon. Mike Farnan, Minister Hon. Shelley Wark-Martyn, Minister

DETAILS OF EXPENDITURE

Voted

Salaries and Wages (\$121,048,559)

Temporary Help Services (\$1,565,840):

Management Board Secretariat, 1,150,816; Manpower Temporary Services, 77,766; Accounts under \$44,000-337,258.

Payments to Other Ministries (\$62,815): Accounts under \$44,000-62,815.

Less: Recoveries from Other Ministries (\$334,769): Management Board Secretariat, 48,149; Office Responsible for Women's Issues, 169,289; Accounts under \$44,000—117,331.

Employee Benefits (\$30,915,623)

Payments for: Canada Pension Plan, 2,000,929; Dental Plan, 1,004,928; Employer Health Tax, 2,483,981; Group Life Insurance, 262,008; Long Term Income Protection, 1,209,434; Ontario Teachers' Pension Fund, 1,216,644; Public Service Pension Fund, 7,854,535; Supplementary Health and Hospital Plan, 1,169,345; Unemployment Insurance, 3,624,373; Unfunded Liability—Public Service Pension Fund, 3,323,104.

Other Benefits: Attendance Gratuities, 646,283; Death Benefits, 14,678; Early Retirement Incentive, 1,544,772; Maternity Leave Allowances, 373,687; Severence Pay, 3,807,813.

Workers' Compensation Board, 495,796.

- Payments to Other Ministries (\$15,195): Accounts under \$44,000—15,195.
- Less: Recoveries from Other Ministries/Agencies (\$131,882): Accounts under \$44,000—131,882.

Travelling Expenses (\$3,596,103)

Hon. D. Cooke, 7,443; Hon. M. Farnan, 2,357; Hon. S. Wark-Martyn, 1,206; G.L. Malkowski, 1,197; G.
Wilson, 79; C.E. Pascal, 1,735; A.A. Anderson, 13,965; R.J. Arseneault, 20,360; P.C. Bak, 10,909;
P.S. Bartu, 14,803; C. Berube, 9,231; J.E. Best, 8,100; G. Bigras, 8,167; R. Blake, 15,768; M.E.
Boudreau, 10,584; G. Cadieux, 11,797; F. Campagna, 12,700; A.J. Campbell, 15,240; D.W.
Caron, 12,456; M.C. Carrier-Fraser, 23,950; M.L. Chartrand, 9,351; C. Clutterbuck, 11,476; M.L.
Colven, 10,108; J.J. Comtois, 26,480; R. Cote, 16,640; M. Couchie, 12,035; D.M. Crowe, 9,650; E.
De Meulemeester, 10,012; G.M. Diamond, 21,322; D.A. Ditchfield, 12,482; J.M. Dojack, 29,635;
M.S. Ducharme, 11,883; P.J. Emery, 9,345; T. Fortin, 9,521; J. Fortin-Lacoste, 13,748; R.J.
France, 10,165; L.D. Gadoury, 10,029; R.G. Garrett, 13,502; H. Gascon, 13,727; R.R. Gauthier, 15,991; J.Y.K. Girvan, 15,071; A.E. Gouthro, 8,390; C.J. Hodder, 8,890; G. Hurtubise, 11,027;
W.D. Jack, 12,600; T.A. Jouppi, 9,177; J. Kells, 8,019; C. Kerr, 16,003; V.M. Kovacs, 10,131; M.P.
Labbe, 9,689; R. Lavoie, 13,285; G. Lefebvre, 16,810; M.A. Levac, 10,513; C.L. Lindeman, 20,650;

MINISTRY OF EDUCATION AND TRAINING -- Continued

W.G. Lowery, 8,491; K.J. Lowry, 8,564; B.J. Mackay, 24,812; C. Malcolm, 8,417; K.E. Manley, 11,204; D.P. McLeod, 11,078; J. Meilleur-Lamoureux, 8,075; W.J. Moffatt, 14,141; L. Moir, 9,012; M.M. Montpetit, 8,526; J. Morris, 14,982; D.A. Neill, 10,871; R.L. O'Donnell, 10,693; D.H. Pace, 9,230; D.P. Parsons, 11,032; D. Payne Allan, 16,214; R. Pearce, 10,643; M.G. Piovesan, 8,264; C. Pleizier, 17,742; J. Porteous, 8,030; L.T. Presseault, 18,232; J. Rasmussen, 18,967; R. Riley, 11,794; M. Robineau, 20,286; H. Rocque, 18,701; C. Rome-Holloway, 13,816; F.N. Roussy, 12,154; C.B. Searle, 11,915; A. Seez, 8,326; E.J. Shapka, 10,769; G. Simard, 16,584; C. Singzon, 9,001; R.S. Slaght, 9,679; J.M. Smith, 8,957; S.L. Smith, 8,352; G. Spooner, 8,058; J. Stone-Seguin, 15,333; R. Taber, 40,469; D.D. Taylor, 8,757; B. Tremblay-Matte, 11,421; G. Trottier, 17,107; R. Trottier, 10,930; E.C. Tully, 15,551; P. Varpio, 19,639; C. Wales, 9,581; C. Wareham, 12,163; M.L. Watkins, 11,099; M.J. Webb, 8,717; D.J. Wheeler, 9,494; D. Yapps, 11,595; M. Zoccole, 23,690; Accounts under \$8,000—2,285,541.

Other Payments (\$8,178,962,658)

Materials, Supplies, etc. (\$51,143,194):

- A-1 Courier Service, 156,875; Adcom Presentation Group, 110,367; Algonquin College of Applied Arts and Technology, 75,602; Allan Crawford Associates Ltd., 346,823; Attridge Transportation Inc., 68,901; Automated Office Systems Inc., 150,579; Avant Litho Graphics Inc., 428,864;
- Beaverite Products Inc., 53,442; Bell Canada, 306,705; Belleville Utilities Commission, 237,763; Manisha Bharti, 84,330; Brant Dairy Company Ltd., 51,596; Brantford, City of, P.U.C., 177,377; Burgess Wholesale Ltd., 62,848; Burns International Security Services, 64,797; Business Data Services Ltd., 203,897;
- Canada Catering Company Ltd., 334,475; Canada Post Corporation, 772,929; Canadian National Institute for the Blind, 318,072; Carleton Board of Education, 78,479; Centennial College of Applied Arts and Technology, 63,502; Centra Gas, 285,859; Centre franco-ontarien de ressources pédagogiquies, 527,865; Clearlight Inc., 101,929; Community Child Abuse Council/Hamilton-Wentworth, 44,298; Compugen Systems Ltd., 211,422; Conseil des écoles françaises de la communaute urbaine de Toronto, 108,978; Courseware Solutions Inc., 89,979; Crosbie Communications, 135,276; Crowntek Business Centres Inc., 56,475;
- Delta Web Graphics, 81,715; Digital Equipment of Canada Ltd., 132,805; Dryden Board of Education, 85,717; Dryden District R.C.S.S. Board, 69,281; Dufferin-Peel R.C.S.S. Board, 133,151; Dun and Bradstreet Software Services, 51,350;
- East York Board of Education, 131,157; Les Éditions de la Chenelière, 498,999; Les Éditions Multi VP Inc., 52,248; Elgin County Board of Education, 58,530; Environics, 55,000; Espanola Board of Education, 67,403;
- Federation of Women Teachers Association of Ontario, 48,889; Four Star Printing Services Inc., 257,343; Future Grafix Inc., 72,081;
- GB Catering Ltd., 225,801; Genest Murray Desbrisay Lamek, 125,946; George Brown College of Applied Arts and Technology, 93,193; Georgian College of Applied Arts and Technology, 97,449; Gerald Caplan Associates Inc., 106,646; Gilmore and Associates, 50,558; Gogama R.C.S.S. Board, 77,053; Granflume Investments Ltd., 231,660; Grants Mailing Services Inc., 78,684; Guérin Édituer Ltée., 89,800;
- Halton Board of Education, 275,613; Hamilton-Wentworth R.C.S.S. Board, 53,194; The Harlow Service, 262,370; Hastings County Board of Education, 103,506; Hewlett Packard Canada Ltd., 71,407; Hickeson-Langs Supply Co., 63,785; Hitachi Credit Canada Inc., 49,396; Holden Day Wilson, 89,809; Humber College of Applied Arts and Technology, 95,221;

MINISTRY OF EDUCATION AND TRAINING — Continued

- IBM Canada Ltd., 1,841,543; Ideal Printing Company Ltd., 49,841; Infostream Cables and Systems Ltd., 64,318; Innova Envelope Inc., 74,893; Intelligent Access Microware, 48,679; Inter-City Papers, 220,902;
- J.D. Edwards and Company, 62,137; J.F. Moore Lithographers Inc., 88,658;

Kent County Board of Education, 72,345;

- Laidlaw Transit Ltd., 225,253; Lakehead Board of Education, 105,351; Lakehead District R.C.S.S. Board, 64,030; Lancaster Datamark Inc., 55,690; Lanier Canada Inc., 68,247; Laurentian University, 49,049; Levy-Coughlin Partnership Inc., 91,678; Lidec Inc., 86,110; London Board of Education, 347,764; London Floor Service Ltd., 174,944; London Hydro, 159,818;
- Maracle Press Ltd., 431,220; McGraw-Hill Ryerson Ltd., 62,420; McLaren Press Ltd., 94,266;
 Media Buying Services, 693,365; Metro Toronto Separate School Board, 106,636; Metropol Security, 147,038; Milton Hydro-Electric, 428,699; Ministries: Attorney General, 1,120,600;
 Community and Social Services, 66,162; Finance, 818,496; Labour, 312,663; Management Board Secretariat, 6,461,054; Municipal Affairs, 164,577; Transportation, 66,612; Modulo Editeur, 59,218; Mohawk College of Applied Arts and Technology, 70,714; Moore Business Forms, 92,800; Don Morden, 44,891; Multibest Industrial and Manufactoring Inc., 57,989; Dennis Murphy, 78,850;
- National Computer Systems Inc., 57,026; Nelson Canada, 47,812; Nipissing District R.C.S.S. Board, 217,334; Norfolk Board of Education, 79,243; North of Superior District R.C.S.S. Board, 53,033; North Shore Board of Education, 78,862; North York Board of Education, 204,460; Novell Inc., 47,383; Nutritional Management Services Ltd., 143,207;
- Ontario Audio Library Service, 253,574; Ontario Institute for Studies in Education, 99,772; Ontario Training Adjustment Board, 77,478; Optinet Telecommunications, 111,050; Ottawa-Carleton French Language Catholic School Board, 73,517; Ottawa-Carleton French Language Public School Board, 141,998;
- Pal Reading Services Inc., 50,103; Pan Canada Magnetics Ltd., 168,236; Paul Feist Enterprises Ltd., 157,507; Peat Marwick Thorne, 204,852; Peel Board of Education, 190,255; People's Computers Inc., 494,932; Pitney Bowes, 89,569; Postage by Phone, 519,500; Precitexte, 75,306; Prescott and Russell County Board of Education, 51,248; Pronto Reproductions, 163,579; Publication Bisson, 61,372; Purolator Courier Ltd., 207,482;
- RMRS Systems Ltd., 305,783; Recognition Canada Inc., 47,136; Regal Press Canada Ltd., 133,442; Renfrew County Board of Education, 78,547; Shibley Righton, 213,492; Rudy Rockwell, 46,588; Rod Thompson Graphics, 45,353;
- St. Lawrence College of Applied Arts and Technology, 50,000; Scarborough Board of Education, 147,662; Shantz Coach Lines Ltd., 198,529; Sprint Computer Services Canada Ltd., 54,989; Sudbury District R.C.S.S. Board, 131,237;
- TV Ontario, 167,781; Vincent Taschereau, 47,927; Telecom Computer Products, 49,584; Thorn Press Ltd., 90,156; Thunder Bay, City of, 354,404; Toronto Board of Education, 163,332; Toshiba of Canada Ltd., 191,381; Triathlon Leasing Inc., 60,931; Trott Transit Ltd., 218,750;
- Umfreville District School Board, 78,485; Union Gas Ltd., 526,733; University of Ottawa, 4,731,260; University of Toronto, 52,745;

Vickers and Benson Advertising Ltd., 88,452; Voyageur Limo and Van Service, 101,202;

MINISTRY OF EDUCATION AND TRAINING - Continued

Wally's Meats Ltd., 44,663; Waterloo County R.C.S.S. Board, 92,972; Welland County R.C.S.S. Board, 104,034; Wellington County Board of Education, 117,859; West Parry Sound Board of Education, 71,427;

Xerox Canada Inc., 706,169;

- York Region R.C.S.S. Board, 219,044; York Town Printing, 89,697; York University, 186,640; Accounts under \$44,000—19,117,505.
- Less Recoveries from Other Ministries/Agencies (\$7,178,971):

Brant County Board of Education, 127,059; Carleton Board of Education, 353,259; Carleton R.C.S.S. Board, 157,503; Dufferin-Peel R.C.S.S. Board, 394,749; Essex County Board of Education, 118,282; Essex County R.C.S.S. Board, 104,860; Frontenac County Board of Education, 161,055; Frontenac Lennox and Addington County R.C.S.S. Board, 62,632; Grey County Board of Education, 124,893; Halton R.C.S.S. Board, 118,097; Hamilton-Wentworth R.C.S.S. Board, 192,236; Hastings County Board of Education, 89,924; Lakehead Board of Education, 177,226; Lambton County Board of Education, 155,331; Lambton County R.C.S.S. Board, 56,424; Lanark County Board of Education, 75,894; Leeds and Grenville Board of Education, 116,116; Lennox and Addington County Board of Education, 50,980; London Board of Education, 343,444; Ministries: Management Board, 126,907; Office Responsible for Women's Issues, 182,366; Muskoka Board of Education, 70,453; Niagara South Board of Education, 82,517; Nipissing Board of Education, 74,621; Nipissing District R.C.S.S. Board, 76,659; Northumberland and Newcastle Board of Education, 179,488: Ottawa R.C.S.S. Board, 92,072: Ottawa-Carleton French Language School Board, 185,252; Peterborough County Board of Education, 138,205; Prescott and Russell County R.C.S.S. Board, 46,998; Renfrew County Board of Education, 96,091; Renfrew County R.C.S.S. Board, 55,504; Sault Ste. Marie Board of Education, 101,194; Sault Ste. Marie R.C.S.S. Board, 55,976; Simcoe County Board of Education, 351,158; Stormont, Dundas and Glengarry County Board of Education, 79,474; Sudbury Board of Education, 141,736; Sudbury District R.C.S.S. Board, 167,740; Waterloo County Board of Edcuation, 384,723; Waterloo Region R.C.S.S. Board, 137,490; Welland County R.C.S.S. Board, 116,981; Wellington County Board of Education, 62,307; Wellington County R.C.S.S. Board, 51,000; Wentworth County Board of Education, 88,849; Windsor Board of Education, 159,177; Windsor R.C.S.S. Board, 135,403; York Region Board of Education. 175,595; York Region R.C.S.S. Board, 232,661; Accounts under \$44,000-350,410.

Grants, Subsidies, etc. (\$8,127,819,464): Aboriginal Education Council (\$735,000): Accounts under \$109,000-735,000.

Association des universitiés partiellement ou entièrement de langue francaise, 30,000.

Employment Services and Support (\$14,302,868):

Ontario March of Dimes Rehabilitation Foundation for the Disabled, 184,003; Ontario Municipal Social Services Association, 244,400; Account under \$109,000-13,874,465.

Experience '93 Program, 1,138,011.

Less: Recoveries from Other Ministries (\$1,138,011): Management Board Secretariat, 1,138,011.

Grants in Lieu of Municipal Taxation, 63,825.

Help Centres (\$868,500): Accounts under \$109,000-868,500.

MINISTRY OF EDUCATION AND TRAINING — Continued

Labour Adjustment Committees (\$1,579,399):

Algoma Steel Corporation, 125,075; Metro Labour Education Centre, 160,000; Accounts under \$109,000-1,294,324.

Miscellaneous Grants, 367,527.

Named Grants (\$4,856,839):

Canadian Education Association, 190,500; Centre franco-ontarien de ressources pédagogiques, 1,115,642; Council of Ministers of Education Canada, 706,142; Ontario Federation of Student Athletic Association, 62,200; Ontario Institute for Studies in Education, 2,071,200; Ontario Young Travellers Program, 519,055; Society for Educational Visits and Exchanges in Canada, 192,100.

Native Education (\$1,012,116):

Association of Iroquois and Allied Indians, 240,000; Mushkegowuk Council, 243,440; Northern Nishnawbe Education Council, 180,000; Union of Ontario Indians, 237,000; Accounts under \$109,000—111,676.

Less: Recoveries from Other Ministries (\$180,000): Ontario Native Affairs Secretariat, 180,000.

Official Languages Program (\$3,111,983):

Society for Educational Visits and Exchanges in Canada, 427,773; TV Ontario, 2,613,960; Accounts under \$109,000-70,250.

Ontario Educational Leadership Centre, 399,900.

Ontario Training and Adjustment Board, 196,306,568.

Ontario Training Corporation, 1,900,000.

Transitions (\$9,077,519):

Academy of Learning-Cumberland, 2,533,956; Career Development Institute-Ottawa, 431,424; Durham Business Computer College, 226,100; F I C C Inc. - Markham, 193,075; George Brown College of Applied Arts and Technology, 112,167; Humber College of Applied Arts and Technology, 140,215; McGraw Hill Continuing Education, 190,865; National College, 374,553; Ontario Truck Driver School, 158,740; Prime Technical Institute, 271,474; Rodgers School of Truck Driver, 114,695; Sheridan College of Applied Arts and Technology, 176,329; Toronto School of Business, 1,339,779; University of Toronto, 225,917; Accounts under \$109,000–2,588,230.

University Research Incentive Fund (\$2,600,489):

- McMaster University, 557,130; Queen's University, 232,797; University of Guelph, 136,950; University of Toronto, 1,032,343; University of Waterloo, 505,132; Accounts under \$109,000-136,137.
- Less Recoveries from Other Ministries (\$2,600,489): Economic Development and Trade, 2,600,489.

Access Program (\$33,180,864):

Algonquin College of Applied Arts and Technology, 742,378; Cambrian College of Applied Arts and Technology, 1,070,937; Canadore College of Applied Arts and Technology, 367,850; Carleton R.C.S.S. Board, 163,333; Centennial College of Applied Arts and Technology, 407,470; Centre d'alphabétisation de Prescott, 227,345; Centre franco-ontarien de ressources en alphabétisation, 126,820; La Cité Collégiale, 282,191; Conestoga College of Applied Arts and Technology, 734,041; Confederation College of Applied Arts and Technology, 471,814; Durham Board of Education, 145,833; Durham College of Applied

MINISTRY OF EDUCATION AND TRAINING - Continued

Arts and Technology, 575,379; Fanshawe College of Applied Arts and Technology. 750.666: Frontenac County Board of Education, 175.000: George Brown College of Applied Arts and Technology, 1,610,887; Georgian College of Applied Arts and Technology, 1.233.052; Halton Board of Education, 110,715; Hamilton and District Labour Council, 247,922; Hamilton Board of Education, 162,400; Hamilton-Wentworth R.C.S.S. Board, 257,250; Hastings County Board of Education, 233,333; Humber College of Applied Arts and Technology, 792,925; Kingston Literacy, 166,250; Kirkland Lake Board of Education, 113,900; Labour Council of Metro Toronto, 690,009; Lakehead Board of Education, 250,833; Lambton College of Applied Arts and Technology, 158,347; Leeds and Grenville Board of Education, 157,500; London Board of Education, 161,875; Loyalist College of Applied Arts and Technology, 240,709; Metro Labour Education Centre, 124.471: Metro Toronto Movement For Literacy, 878,171; Metro Toronto Reference Library, 300.045; Metro Toronto Separate School Board, 113.750; Mohawk College of Applied Arts and Technology, 930,091; Niagara College of Applied Arts and Technology. 565,439: Niagara South Board of Education, 145,833: Northern College of Applied Arts and Technology, 773,570; Ontario Federation of Labour, 756,304; Ottawa Carleton Coalition for Literacy, 123,800; Ottawa-Carleton French Language School, 288,167; Peel Adult Learning Network, 160,000; Peel Board of Education, 162,370; Peel Literacy Guild Inc., 118,200; Prescott and Russel Roman Catholic French Language School Board, 147.000: Prince Edward County Board of Education, 145.833: Renfrew County Board of Education, 233,333; St. Clair College of Applied Arts and Technology, 894,236; St. Lawrence College of Applied Arts and Technology, 338,184; Sault College of Applied Arts and Technology, 388,094; Sault Ste. Marie Board of Education, 152,833; Seneca College of Applied Arts and Technology, 748,034; Sheridan College of Applied Arts and Technology, 772,779: Simcoe County Board of Education, 209,365: Sir Sandford Fleming College of Applied Arts and Technology, 685,523; Stormont, Dundas and Glengarry County Board, 204,167; Sudbury Board of Education, 129,908; Sudbury District R.C.S.S. Board, 265,708; Superior North Literacy Inc., 132,473; Waterloo County Board of Education, 145,542; Waterloo County R.C.S.S. Board, 136,500; Wellington County Board of Education, 153,125; Accounts under \$109,000-9,029,052.

Apprenticeship Tool Fund (\$282,100).

Apprenticeship Training (\$9,729,421):

Algonquin College of Applied Arts and Technology, 888,029; Cambrian College of Applied Arts and Technology, 113,635; Canadore College of Applied Arts and Technology, 102,865; Centennial College of Applied Arts and Technology, 1,048,470; La Cité Collégiale, 287,644; Conestoga College of Applied Arts and Technology, 477,904; Confederation College of Applied Arts and Technology, 246,617; Durham College of Applied Arts and Technology, 302,664; Fanshawe College of Applied Arts and Technology, 658,924; George Brown College of Applied Arts and Technology, 1,334,466; Humber College of Applied Arts and Technology, 340,223; Lambton College of Applied Arts and Technology, 119,821; Mohawk College of Applied Arts and Technology, 1,245,788; Niagara College of Applied Arts and Technology, 192,625; St. Clair College of Applied Arts and Technology, 310,807; St. Lawrence College of Applied Arts and Technology, 186,449; Sault College of Applied Arts and Technology, 262,599; Sheridan College of Applied Arts and Technology, 131,889; Sir Sandford Fleming College of Applied Arts and Technology, 235,552; Accounts under \$109,000—1,242,450.

Canada/Ontario Labour Force Development Agreement (\$40,309,880):

Algonquin College of Applied Arts and Technology, 3,277,893; Cambrian College of Applied Arts and Technology, 716,810; Canadore College of Applied Arts and Technology, 574,065; Centennial College of Applied Arts and Technology, 2,700,485; La Cité Collégiale, 1,069,936; Conestoga College of Applied Arts and Technology, 2,234,574; Confederation College of Applied Arts and Technology, 1,186,653; Durham College of Applied Arts and Technology, 1,564,059; Fanshawe College of Applied Arts and Technology, 2,799,698; George Brown College of Applied Arts and Technology,

MINISTRY OF EDUCATION AND TRAINING --- Continued

4,744,743; Georgian College of Applied Arts and Technology, 827,221; Humber College of Applied Arts and Technology, 2,021,611; Lambton College of Applied Arts and Technology, 611,065; Loyalist College of Applied Arts and Technology, 669,219; Mohawk College of Applied Arts and Technology, 4,774,366; Niagara College of Applied Arts and Technology, 1,187,213; Northern College of Applied Arts and Technology, 534,535; Ontario Trowel Trades Training Trust Fund, 180,730; St. Clair College of Applied Arts and Technology, 1,253,313; Sault College of Applied Arts and Technology, 1,253,313; Sault College of Applied Arts and Technology, 837,515; Sheridan College of Applied Arts and Technology, 1,666,781; Sir Sandford Fleming College of Applied Arts and Technology, 1,383,256; Workers' Compensation Board, 259,048; Accounts under \$109,000—343,944.

Capital Grants (\$11,798,638):

Public and Secondary Schools—Boards of Education (\$5,907,685):

Brant County, 249,105; Bruce County, 132,380; Carleton, 487,101; Elgin County, 200,071; Grey County, 132,095; Halton, 217,762; Hamilton, 298,275; Hastings County, 156,400; Lakehead, 151,434; Leeds and Grenville, 174,923; Lincoln County, 612,558; London, 166,058; Metro Toronto, 143,898; Niagara South, 157,742; Norfolk, 386,669; Oxford County, 317,781; Peterborough County, 142,236; Renfrew County, 165,310; Waterloo County, 314,325; Accounts under \$109,000—1,301,562.

Separate Schools—Roman Catholic Separate School Boards (\$5,890,953):

- Durham, 1,454,324; Halton, 870,942; Hamilton-Wentworth, 204,146; Lambton County, 206,147; Lincoln County, 658,999; Sudbury District, 513,679; York Region, 1,275,382; Accounts under \$109,000-707,334.
- Grants to Colleges of Applied Arts and Technology to Compensate for Municipal Taxation (\$8,655,975):
 - Algonquin College of Applied Arts and Technology, 614,175; Cambrian College of Applied Arts and Technology, 324,525; Canadore College of Applied Arts and Technology, 220,800; Centennial College of Applied Arts and Technology, 491,550; Conestoga College of Applied Arts and Technology, 279,375; Confederation College of Applied Arts and Technology, 219,975; Durham College of Applied Arts and Technology, 261,675; Fanshawe College of Applied Arts and Technology, 545,175; George Brown College of Applied Arts and Technology, 530,850; Georgian College of Applied Arts and Technology, 348,825; Humber College of Applied Arts and Technology, 784,275; Lambton College of Applied Arts and Technology, 189,825; Loyalist College of Applied Arts and Technology, 222,450; Mohawk College of Applied Arts and Technology, 554,625; Niagara College of Applied Arts and Technology, 313,425; Northern College of Applied Arts and Technology, 120,600; St. Clair College of Applied Arts and Technology, 380,775; St. Lawrence College of Applied Arts and Technology, 350,700, Sault College of Applied Arts and Technology, 193,125; Seneca College of Applied Arts and Technology, 705,375; Sheridan College of Applied Arts and Technology, 626,100; Sir Sandford Fleming College of Applied Arts and Technology, 377,775.
- Grants to Colleges of Applied Arts and Technology and Other Organizations for Operating Costs (\$808,245,900):
 - Algonquin College of Applied Arts and Technology, 58,073,677; Cambrian College of Applied Arts and Technology, 33,507,397; Canadian Hearing Society, 134,791; Canadore College of Applied Arts and Technology, 22,667,443; Centennial College of Applied Arts and Technology, 43,829,799; La Cité Collégiale, 18,686,229; Le Collège du Centre Sud-Ouest, 406,355; Le Collège du Nord, 460,496; Conestoga College of Applied Arts and Technology, 27,796,154; Confederation College of Applied Arts and Technology, 29,533,816; Durham College of Applied Arts and Technology, 20,546,029; Fanshawe College of Applied Arts and Technology, 48,017,607; George Brown College of Applied Arts and Technology, 60,350,623; Georgian College of Applied Arts and Technology, 31,395,925; Humber College of Applied Arts and Technology, 59,835,253; Lambton

MINISTRY OF EDUCATION AND TRAINING - Continued

College of Applied Arts and Technology, 13,801,042; Loyalist College of Applied Arts and Technology, 18,173,800; Mohawk College of Applied Arts and Technology, 50,220,406; Niagara College of Applied Arts and Technology, 24,519,937; Northern College of Applied Arts and Technology, 17,345,196; St. Clair College of Applied Arts and Technology, 29,758,039; St. Lawrence College of Applied Arts and Technology, 33,212,810; Sault College of Applied Arts and Technology, 20,241,073; Seneca College of Applied Arts and Technology, 50,755,986; Sir Sandford Fleming College of Applied Arts and Technology, 28,520,800; TV Ontario, 416,570; Accounts under \$109,000—90,798.

Education Programs-Other (\$75,666,152):

Public and Secondary Schools-Boards of Education (\$37,066,135):

Boreal Laboratories Limited, 230,000; Brant County, 663,232; Canadian Reprography Collective, 2,000,000; Carleton, 929,870; Central Algoma, 165,630; Centre de leadership en éducation, 116,750; Claris Canada Inc., 485,000; Conseil des écoles françaises, 401,709; Dryden, 109,340; Dufferin County, 255,187; Durham, 1,099,571; East Parry Sound, 246,145; Elgin County, 542,223; Espanola, 171,428; Essex County, 447,570; Fort Frances-Rainy River, 145,602; Frontenac County, 467,302; Grey County, 567,416; Haldimand, 137,245; Halton, 125,467; Hamilton, 585,928; Hastings, 867,341; Huron County, 516,554; Interactive Image Technologies, 250,000; Kent County, 375,506; Kirkland Lake, 148,352; Lake Superior, 534,658; Lakehead, 451,817; Lambton County, 292,342; Lanark County, 456,978; Leeds and Grenville, 386,444; Lennox and Addington County, 378,644; Lincoln County, 591,670; Logicus Inc., 175,000; London, 1,014,648; Manitoulin, 139,893; McClelland and Stewart Limited, 375,000; McMaster University 510,000; Metro Toronto School, 1,561,960; Middlesex County, 249,778; Ministry of Community and Social Services, 780,000; Muskoka, 129,863; Niagara South, 788,924; Nipissing, 553,623; Norfolk, 540,047; North Shore, 385,729; Northumberland-Clarington, 1,112,482; Ontario Council-Leadership In Education Administration, 150,000; Ontario Public School Boards Association, 207,500; Ontario Teachers Federation, 1,278,000; Oxford County, 246,777; Peel, 315,499; Perth County, 391,605; Peterborough County, 287,402; Prescott and Russell County, 210,033; Prince Edward County, 153,123; Red Lake, 278,032; Renfrew County, 565,699; Sault Ste. Marie, 319,625; Scarborough, 191,700; Simcoe County, 1,122,283; Society for Educational Visits and Exchange In Canada, 192,400; Software Alternatives, 330,000; Stormont, Dundas and Glengarry, 430,087; Sudbury, 699,343; TV Ontario, 166,000; Timiskaming, 202,061; Timmins, 140,353; Toronto, 118,381; Victoria County, 319,479; Waterloo County, 875,236; Wellington, 760,128; Wentworth County, 407,985; Windsor, 159,517; Workers' Compensation Board, 442,710; York Region, 276,407; Accounts under \$109,000-2.368.902.

Less: Recoveries form Other Ministries/Agencies (\$2,486,032):

Citizenship, 538,090; Community and Social Services, 170,000; Health, 170,000; Office Responsible for Women's Issues, 1,338,942; Accounts under \$109,000-269,000.

Separate Schools-Roman Catholic Separate School Boards (\$41,086,049):

Brant County, 404,206; Bruce County, 529,045; Bruce-Grey County, 328,883; Carleton, 1,333,163; Cochrane-Iroquois Falls District, 166,846; Dufferin-Peel, 4,414,196; Durham Region, 1,346,516; Elgin County, 152,384; Essex County, 1,538,666; Frontenac-Lennox and Addington County, 437,968; Geraldton District, 225,760; Haldimand-Norfolk, 205,544; Halton, 1,118,992; Hamilton-Wentworth, 1,679,918; Hastings-Prince Edward County, 373,055; Hearst District, 185,760; Huron-Perth County, 316,513; Kapuskasing District, 407,206; Kent County, 621,878; Kirkland Lake and Timiskaming District, 621,164; Lakehead District, 770,138; Lambton County, 1,917,483; Lanark, Leeds and Grenville, 489,791; Lincoln County, 556,157; London and Middlesex County, 1,253,014; Metro Toronto Separate, 1,152,379; Nipissing District, 1,117,773; North Shore District, 212,013; Ottawa-Carleton French Language

MINISTRY OF EDUCATION AND TRAINING — Continued

Catholic, 2,662,772; Oxford County, 202,207; Peterborough and Newcastle, 810,273; Prescott and Russell County, 976,044; Renfrew County, 553,979; Sault Ste. Marie District, 548,447; Simcoe County, 970,467; Stormont, Dundas and Glengarry, 907,291; Sudbury District, 2,104,111; Timmins District, 1,008,955; Waterloo County, 1,524,724; Welland County, 903,607; Wellington County, 396,748; Windsor, 1,101,762; York Region, 1,420,249; Accounts under \$109,000—1,118,002.

Employer and Community Support (\$14,087,992):

Algonguin College of Applied Arts and Technology, 665,736; Cambrian College of Applied Arts and Technology, 320,865; Canadore College of Applied Arts and Technology, 273,041; Centennial College of Applied Arts and Technology, 476,940; La Cité Collégiale, 293,866; Conestoga College of Applied Arts and Technology, 603,926; Confederation College of Applied Arts and Technology, 591,287; Durham College of Applied Arts and Technology, 363,067; Fanshawe College of Applied Arts and Technology, 661,325; George Brown College of Applied Arts and Technology, 883,105; Georgian College of Applied Arts and Technology, 586,570; Humber College of Applied Arts and Technology, 354,044; Lambton College of Applied Arts and Technology, 185,432; Loyalist College of Applied Arts and Technology, 260,339; Mohawk College of Applied Arts and Technology, 556,575; Niagara College of Applied Arts and Technology, 459,082; Nishawbe-Aski Nation, 280,000; Northern College of Applied Arts and Technology, 359,083; Renfrew County Industrial Training Committee, 120,980; St. Clair College of Applied Arts and Technology, 500,425; St. Lawrence College of Applied Arts and Technology, 408,207; Sault College of Applied Arts and Technology, 374,336; Seneca College of Applied Arts and Technology, 881,123; Sheridan College of Applied Arts and Technology, 873,106; Sir Sandford Fleming College of Applied Arts and Technology, 288,685; Accounts under \$109,000-2,466,847.

General Legislative Grants (\$4,559,521,370):

Public and Secondary Schools (\$2,460,659,243):

Boards of Education (\$2,446,559,354):

Atikokan, 3,582,167; Brant County, 47,659,052; Bruce County, 33,328,768; Carleton, 112,749,081; Central Algoma, 9,821,007; Chapleau, 2,581,244; Cochrane-Iroquois Falls, 4,451,643; Cochrane-Iroquois Falls Black River Matheson, 3,826,788; Dryden, 13,577,272; Dufferin County, 22,736,154; Durham, 125,169,559; East Parry Sound, 16,398,656; Elgin County, 39,446,746; Espanola, 7,601,158; Essex County, 41,924,136; Essex County Children's Rehabilitation Centre, 623,630; Fort Frances-Rainy River, 12,242,687; Frontenac County, 51,085,751; Geraldton, 4,632,176; Grey County, 41,951,718; Haldimand, 17,451,216; Haliburton County, 3,255,300; Halton, 57,333,907; Hamilton, 80,262,365; Hastings County, 55,820,253; Hearst, 1,125,579; Hornepayne, 1,877,740; Huron County, 30,226,562; Kapuskasing, 3,203,240; Kenora, 9,894,570; Kent County, 39,519,307; Kirkland Lake, 6,910,544; Lake Superior, 9.704.573: Lakehead. 47.559.303: Lambton County. 43.908.250; Lanark County. 30,647,462; Leeds and Grenville, 37,187,938; Lennox and Addington County, 23,441,463; Lincoln County, 63,112,479; London, 109,608,886; Manitoulin, 4,950,217; Metro Toronto School, 1,348,800; Michipicoten, 3,575,039; Middlesex County, 31,146,210; Muskoka, 9,558,141; Niagara Peninsula Crippled Children, 1,050,823; Niagara South, 69,290,160; Nipigon-Red Rock, 3,412,361; Nipissing, 34.718.186: Norfolk. 28.735.134: North Shore. 16.583.476: Northumberland and Newcastle, 58.282.113; Northumberland-Clarington, 3.934.395; Ontario Crippled Children's Centre, 1,670,507; Ottawa, 545,904; Ottawa Children's Treatment Centre, 569,786; Ottawa-Carleton French Language Public, 41,779,431; Oxford County, 38,306,649; Peel, 71,371,472; Perth County, 30,765,695; Peterborough County, 41,916,607; Prescott and Russell County, 16,374,228; Prince Edward County, 11,734,619; Red Lake, 5,873,690; Renfrew County, 40,789,128; Sault Ste. Marie, 34,774,738; Simcoe County, 104,133,382; Simcoe Hall Children's School, 255,822; Stormont, Dundas and Glengarry County, 35,877,089; Sudbury, 63,181,228; Timiskaming, 12,652,254; Timmins, 15,777,226; Victoria County,

MINISTRY OF EDUCATION AND TRAINING - Continued

30,323,717; Waterloo County, 121,877,434; Waterloo North Children's, 575,575; Wellington County, 55,375,426; Wentworth County, 40,938,831; West Parry Sound, 5,521,039; Windsor, 45,329,961; York Region, 43,859,237; Accounts under \$109,000—383,294.

District School Area (D.S.A.) Boards (\$10,939,670):

Airy and Sabine, 165,475; Asquith-Garvey, 405,515; Caramat, 568,666; Collins, 219,806; Connell and Ponsford, 710,395; Foleyet, 480,673; Gogama, 272,251; Missarenda, 226,750; Moose Factory Island, 1,293,424; Moosonee, 2,230,681; Murchison and Lyell, 208,002; Nakina, 858,505; Northern, 2,202,889; Slate Falls, 487,284; Upsala, 609,354.

James Bay Lowlands Secondary School, 2,289,683.

Penetanguishene Protestant Separate School Board, 870,536.

Separate Schools-Roman Catholic Separate School Boards (\$2,098,862,127):

Atikokan, 1,650,465; Brant County, 19,932,917; Bruce-Grey County, 19,212,480; Cardiff-Bicroft, 172,769; Carleton, 77,170,457; Chapleau District, 2,028,845; Cochrane-Iroquois Falls District, 11,408,983; Dryden District, 2,881,108; Dubreuilville, 1,191,588; Dufferin-Peel, 215,204,438; Durham Region, 75,814,975; Elgin County, 9,038,202; Essex County, 53,711,253; Foleyet, 691,320; Fort Frances-Rainy River, 2,954,839; Frontenac-Lennox and Addington County, 29,695,332; Geraldton District. 2,253,745; Gogama, 625,230; Haldimand-Norfolk, 15,557,051; Halton, 54,247,025; Hamilton-Wentworth. 89.861.395; Hastings-Prince Edward County. 21.194.174; Hearst District, 8,735,783; Hornepayne, 3,621,908; Huron-Perth County, 17,030,313; Ignace, 409,606; Kapuskasing District, 14,693,882; Kenora District, 5,076,149; Kent County, 29,125,622; Kirkland Lake and Timiskaming District, 19,857,379; Kirkland Lake District, 403,618; Lakehead District, 35,704,368; Lambton County, 30.717.445: Lanark, Leeds and Grenville, 24.459.636: Lincoln County, 36.587.481: London and Middlesex County, 63,788,278; Metro Toronto Separate, 252,683,772; Michipicoten District, 2,005,591; Moosonee, 1,842,842; Nipissing District, 40,953,119; North Of Superior District, 4,870,300; North Shore District, 9,548,802; Ottawa, 23,821,945; Ottawa-Carleton French Language Catholic, 61,411,093; Oxford County, 12.123.133: Parry Sound. 787.894: Peterborough-Victoria-Northumberland-Newcastle, 45,920,980; Prescott and Russell County, 6,180,369; Prescott and Russell Roman Catholic French Language, 44,865,672; Red Lake Combined, 1,141,208; Renfrew County, 29,090,497; Sault Ste. Marie District, 30,028,879; Simcoe County, 57,698,002; Stormont, Dundas and Glengarry, 50,912,677; Sudbury District. 91.171.673: Timmins District. 25.088.199: Waterloo County. 79.626.365: Welland County, 48,566,935; Wellington County, 22,334,336; Windsor, 54,670,482; York Region, 104,807,303.

Jobs Ontario Training Program (\$229,674,712):

Abatisowin Training Management Group, 1,430,807; Akwesasne Economic Development Agency, 608,743; Algonquin College of Applied Arts and Technology, 3,682,130; Amcan Castings Limited, 442,140; Appanea Learning Centre Inc., 666,559; Brant, Corporation of the County of, 2,986,037; Building and Construction Trades Council, 715,870; Business Advisory Centre of Hamiltion-Wentworth, 211,729; Cambrian College of Applied Arts and Technology, 5,833,190; Canadore College of Applied Arts and Technology, 2,876,548; Cardinal and District Resource Centre, 136,189; Carpenters and Allied Workers Local 27 Training Fund, 123,571; Chatham, City of, 1,031,928; Chrysler Canada, 2,694,650; Community Enterprise Centre (Ottawa-Carleton), 604,815; Community Opportunities Development Association, 386,283; Comtés unis de Prescott et Russell 1,195,805; Conestoga College of Applied Arts and Technology, 3,069,296; Confederation College of Applied Arts and Technology, 3,136,385; Custom Leather Canada Limited, 179,857; Custom Trim Limited, 324,222; District of Parry Sound Welfare Administration, 1,291,823;

MINISTRY OF EDUCATION AND TRAINING — Continued

Dominion Castings Limited, 794,200; Dresden Industrial, 243,438; Dufferin, Corporation of the County of, 265.622; Durham, Regional Municipality of, 6,619,809; Edprin Job Training of Prince Edward County, 534,487; Employment and Education Resource Centre of Cornwall and District, 2,353,613; Employment and Education Resource Service of Georgian Bay Area, 1,555,517; Exeter Machine Products Ltd., 192,352; Family Services Perth-Huron, 749,332; Fanshawe College of Applied Arts and Technology, 1,741,460; First People's Training Corp., 389,910; Frontenac, Corporation of the County of, 2,213,836; George Brown College Foundation, 1,336,336; Gezhtoojig-Sudbury Area Management Board, 716,738; Grand River Employment and Training Inc., 1,434,003; Greater Toronto Aboriginal Management Board, 1,198,801; Guelph Products Textron, 395,309; Haldimand-Norfolk, Regional Municipality of, 1,328,637; Halton, Regional Municipality of, 4,723,730; Hamilton-Wentworth, Regional Municipality of, 9,896,129; Hastings, County of, 1,327,182; Huron, Corporation of the County of, 2,199,467; Huronia Area Aboriginal Assistance Corporation, 1,334,306; International Botherhood of Electrical Workers Local Union 105 Canada, 218,981; Kenora, Town of, 481,844; Kitchi-Gaming Training and Employment Initiatives, 1,474,105; Kriska Holding Ltd., 157,700; Kuntz Electroplating Inc., 248,702; Lambton, Corporation of the County of, 1.679,852; Lear Seating Canada Ltd., 831,153; Lennox and Addington, County of, 504,773; Linamar Machine Limited, 975.323; London Unemployment Help Centre, 5,679,406; MCM/NOR-County Frozen Foods Ltd., 145,579; MGW Hydraulic Installation 1990 Ltd., 148,321; Mama-Wes-Wen North Shore Tribal Council Secretariat, 387,803; Mamo-Wichi-Hetiwin Area Management Board, 1,901,788; Marshall Group Ltd., 409,930; Masland Carpets of Canada Ltd., 406,871; Metropolitan Toronto, Municipality of, 54,166,566; Mnidoo Mnising Manitoulin Area Management Board, 696,236; Mohawks of the Bay of Quinte and Kagita Mikam Area Management Board, 1,046,346; Movel/Marchelino Restaurants Ltd., 175,935; Muskoka-East Parry Sound Business Development Centre, 753,416; NHB Industries Limited, 207,891; Naadmaadwuik Area Management Board, 114,551; Nabisco Brands Limited, 630,000; Niagara College of Applied Arts and Technology, 3,727,291; Northern College of Applied Arts and Technology, 3,910,974; Northumberland, Corporation of the County of, 753,719; Omushkegowuk Training Management Board, 663,594; Ontario Prevention Clearinghse, 646,567; Ontario Worker Co-Op Federation, 555,494; Ottawa-Carleton, Regional Municipality of, 6,207,191; Owen Sound Family Y.M.C.A., 3.200.866; Peel Board of Education, 8,769,092; Penmans, 412,477; Peterborough EPYC Centre, 1,907,327; Red Lake Board of Education, 153,946; Ridgewood Industries, 131,719; St. Clair College of Applied Arts and Technology, 4,283,675; Sault Community Information and Centre Career Inc., 2,915,890; Self-Employment Development Inititative, 298,790; Shooniyaa Biidoong Training and Employment Centre, 363,395; Simcoe County Board of Education, 4,201,153; Sioux Lookout Area Aboriginal Employment and Training Initiatives Organization, 1,167,831; Sir Sandford Fleming College of Applied Arts and Technology, 1.664.497; Skanehionkwaioteh Incorporated, 1,234,791; Southwest Centre For Community Living, 2,481,441; Strudex Fibres Limited, 142,562; Sudbury Vocational Resource Centre, 218,425; Tel-E-Connect Systems Limited, 345,000; Tembec Forest Products Inc., 169,085; Tilley of Canada Limited, 258,078; Trustees International Association Bridge Structure Rehabilitation and Training Centre, 179,207; Trustees of the Labourers' International Union of North America Local 597 Training and Rehabilitation Trust Fund, 269,073; Trustees International Union of Operating Engineers Local 793 Training Fund, 583,104; Trustees of Labourers' Local 183 Members' Training and Rehabilitation Trust Fund, 439,212; Trustees of the IBEW Local 353 Training Fund, 246,917; Trustees of the Labourers' International Union of North America Local 506 Training Fund, 484,252; Trustees of the Labourers' Union of North America Local 837 Training Fund, 251,501; Unemployment Help Centre of Windsor, 285,023; Waterloo, Regional Municipality of, 9,639,517; Westinghouse Railway Canada Ltd., 187,686; Wikwemikong Development Commission, 204,532; York, Regional Municipality of, 7,561,650; Youth Employment Assistance Headquarters, 1,590,114; Accounts under \$109,000-6,352,191.

MINISTRY OF EDUCATION AND TRAINING - Continued

Jobs Ontario Youth Program (\$14,356,828):

African Resource Centre of Ottawa-Carleton, 218.674; African Caribbian Culture Pot Pourri Inc., 351,900; African Community Organization of Windsor, 479,000; Algonguin College of Applied Arts and Technology, 469,200; Alternative Youth Centre for Employment, 422,280: Barbados House Youth Employment Centre, 586,500: Brampton Youth Employment Centre, 351,900; Burlington Y.M.C.A. Youth Employment Services, 234,600; Centennial College of Applied Arts and Technology, 586,500; Centre des ressources pour jeunes, 351,900; Centre for Advancement Work and Living Youth Employment, 234,600; La Cité Collégiale, 469.200; COSTI-IIAS Immigrant Services, 469.200; George Brown College of Applied Arts and Technology, 351,900; Harambee Centres Canada, 814,692; Humber College of Applied Arts and Technology, 351,900; JHS Youth Employment Resource Centre, 351,900; The Jamaican Canadian Association, 481,440; Jane Finch Concerned Citizens' Organization, 114,954; Job Opportunities for Youth Employment Centre, 481,440; Local Youth Network Community Service, 821,100; Parachute Youth Employment Centre, 469,200; St. Christopher House, 328,440; St. Clair College of Applied Arts and Technology, 351,900; St. Stephen's Youth Employment Centre, 469,200; Theatre in the Rough, 358,658; Tropicana Community Services Organization, 469,200; Woodgreen Employment Counselling Centre, 301,920; Y.M.C.A. of Metro Toronto, 2.137,920; Youth Employment Service, 469,200; Accounts under \$109,000-6,410.

Student Support (\$102,986,488):

Student Support Program, 101,413,274; Ontario/Quebec Exchange Fellowship, 88,000; Second Language Programs, 1,485,214.

Training Incentives (16,534,161):

Algonguin College of Applied Arts and Technology, 1,301,085; Cambrian College of Applied Arts and Technology, 347,613; Canadore College of Applied Arts and Technology, 260,160; Centennial College of Applied Arts and Technology, 854,677; La Cité Collégiale, 298,385; Conestoga College of Applied Arts and Technology, 966,765; Confederation College of Applied Arts and Technology, 557,738; Durham College of Applied Arts and Technology, 498,152; Fanshawe College of Applied Arts and Technology, 765,897; George Brown College of Applied Arts and Technology, 1,307,505; Georgian College of Applied Arts and Technology, 608,432; Humber College of Applied Arts and Technology, 632,926; Lambton College of Applied Arts and Technology, 265,905; Loyalist College of Applied Arts and Technology, 262,315; Mohawk College of Applied Arts and Technology, 966,616; Niagara College of Applied Arts and Technology, 473,797; Northern College of Applied Arts and Technology, 406,670; St. Clair College of Applied Arts and Technology, 704,400; St. Lawrence College of Applied Arts and Technology, 692,916; Sault College of Applied Arts and Technology, 256,182; Sectoral Skills Council of CEEMI, 686,538; Seneca College of Applied Arts and Technology, 1,644,470; Sheridan College of Applied Arts and Technology, 1,119,495; Sir Sandford Fleming College of Applied Arts and Technology, 254,685; Accounts under \$109,000-400,837.

Grants to Universities and Related Organizations for Capital Projects (\$4,200,000):

Brock University, 288,000; Carleton University, 336,000; Lakehead University, 113,600;
McMaster University, 323,400; Nipissing University College, 117,600; Queen's University, 129,200; Ryerson Polytechnical Institute, 463,680; University of Guelph, 412,480;
University of Toronto, 752,840; University of Western Ontario, 168,000; University of Windsor, 191,040; Wilfrid Laurier University, 252,000; York University, 652,160.

Grants to Universities and Related Organizations to Compensate for Municipal Taxation (\$17,269,500):

Brock University, 470,700; Carleton University, 1,186,800; Lakehead University, 397,650; Laurentian University, 397,875; McMaster University, 1,004,700; Queen's University, 1,011,225; Ryerson Polytechnical Institute, 701,775; Trent University, 292,875; University of Guelph, 977,325; University of Ottawa, 1,252,425; University of Toronto, 2,844,675; University of Waterloo, 1,365,375; University of Western Ontario, 1,688,250; University of

MINISTRY OF EDUCATION AND TRAINING — Continued

Windsor, 854,325; Wilfrid Laurier University, 450,375; York University, 2,059,125; Accounts under \$109,000—314,025.

Grants for Universities and Related Organizations Operating Costs (\$1,875,972,500):

Algoma University College, 3,820,626; Brock University, 42,363,163; Canadian Institute for Advanced Research, 1,250,000; Carleton University, 93,656,867; College de Hearst, 1,939,345; Council of Ontario Universities, 175,000; Dominicain College, 188,034; Lakehead University, 34,526,236; Laurentian University, 46,972,125; McMaster University, 118,988,387; Nipissing University College, 9,788,753; Ontario College of Art, 10,495,368; Ontario Institute for Studies in Education, 24,024,923; Ontario Municipal Employees Retirement Board, 4,735,236; Quebec Government, 729,430; Queen's University, 128,817,879; Ryerson Polytechnical Institute, 72,418,346; Trent University, 25,194,400; TV Ontario, 1,107,454; University of Guelph, 107,113,665; University of Ottawa, 162,449,071; University of Toronto, 382,701,771; University of Waterloo, 133,256,606; University of Western Ontario, 172,346,842; University, 187,977,287; Accounts under \$109,000—26,527.

Youth Employment and Training (\$70,914,939):

Action Consultation Employment, 594,656; Algonquin College of Applied Arts and Technology, 3,292,525; Alternative Youth Centre for Employment, 574,762; Belleville Youth Employment Counselling Centre (Y.E.C.C.), 141,500; Brampton Youth Employment Centre, 551,952; Brantford and Brant County Y.E.C.C., 296,776; Burlington Y.M.C.A. Youth Employment Services, 410,744; Cambrian College of Applied Arts and Technology, 2,102,152; Canadore College of Applied Arts and Technology, 611,199; Centennial College of Applied Arts and Technology, 1,772,503; Centre de consultation pour l'embauche des jeunes, 358,421; Centre des ressources pour jeunes, 125,000; Centre for Advancement Work and Living Youth Employment, 379,149; Chatham-Kent Y.E.C.C., 132,250; Conestoga College of Applied Arts and Technology, 1,139,356; La Cité Collégiale, 1,098,623; Confederation College of Applied Arts and Technology, 2,408,363; COSTI-LIAS Immigrant Services, 1,288,832; District of Parry Sound Youth Employment Service, 370,070; Durham College of Applied Arts and Technology, 1,014,943; Employment and Education Resource Centre of Cornwall and District, 820,318; Fanshawe College of Applied Arts and Technology, 1,234,968; George Brown College of Applied Arts and Technology, 1,296,863; Georgian College of Applied Arts and Technology, 2,411,134; Humber College of Applied Arts and Technology, 986.770; Job Opportunities for Youth Employment Centre, 1,524,361; John Howard Society-Youth and Community Employment Centre, 839,930; Kingston Youth Employment Service, 827,684; Lambton College of Applied Arts and Technology, 991,783; Loyalist College of Applied Arts and Technology, 1,678,260; Lutherwood Y.E.C.C., 509,224; Markdale and District Youth Employment Counselling Service (Y.E.C.S.), 390,907; Metro Toronto John Howard Society, 451,208; Ministry of Community and Social Services, 947,860; Mohawk College of Applied Arts and Technology, 2,025,107; Niagara College of Applied Arts and Technology, 1,584,851; Niagara Falls Y.C.E.S., 115,000; Nipigon-Red Rock Y.E.C.C., 211,358; Nipissing District Youth Employment Service, 1,423,227; North York Y.M.C.A. Youth Employment Services, 195,294; Northern College of Applied Arts and Technology, 2,161,982; Operation Springboard, 868,834; Oxford Youth Employment Service, 481,501; Parachute Youth Employment Centre, 657,504; Pembroke Y.E.C.S., 547,829; Peterborough Employment Planning Youth Centre, 624,058; Red Lake Y.E.C.C., 194,703; St. Catharines Y.C.E.S., 819,148; St. Christopher House, 969,791; St. Clair College of Applied Arts and Technology, 2,688,682; St. Lawrence College of Arts and Technology, 1,879,573; St. Stephen's Youth Employment Centre, 1,026,166; Sault College of Applied Arts and Technology, 1,788,906; Sault Y.M.C.A. Youth Employment Services, 301,900; Seneca College of Applied Arts and Technology, 981,114; Sheridan College of Applied Arts and Technology, 1,209,930; Sir Sandford Fleming College of Applied Arts and Technology, 2,235,300; Smart Planning for Employment and Career, 225,503; Sudbury Youth Employment Services, 1,097,794; Thunder Bay Youth Employment Services,

MINISTRY OF EDUCATION AND TRAINING - Concluded

252,048; Tracks Youth Employment and Resource Centre, 109,687; Tri-County Youth Employment Services, 330,876; Victoria County Youth County Employment Services Inc., 116,500; Welland Youth and Community Employment Service, 115,000; Woodgreen Employment Counselling Centre, 646,115; Workers' Compensation Board, 148,617; Youth Employment Assistance Headquarters, 525,230; Youth Employment Assistance Program, 623,164; Youth Employment Centre, 604,064; Youth Employment Counselling Centre, 265,055; Youth Employment Services, 1,194,765; Youth Employment Services-Cambridge, 265,908; Youth Employment Teaming Centre, 253,454; Youth Opportunities Unlimited, 452,195; Y.M.C.A. of Metro Toronto, 2,970,066; Y.M.-Y.W.C.A. Employment Services, 1,076,011; Accounts under \$109,000—1,076,083.

Statutory (\$1,033,545,595)

Ministers' Salary (\$45,600)

Hon. D. Cooke	April 1, 1993 to March 31, 1994	30,357
Hon. M. Farnan .	June 17, 1993 to March 31, 1994	11,887
Hon. S. Wark-Mar	tyn	3,356

Parliamentary Assistants' Salary (\$26,086)

G. Malkowski April 1, 1993 to March 31, 1994	9,378
T. Martin April 1, 1993 to March 31, 1994	9,378
G. Wilson April 1, 1993 to October 20, 1993	5,265
M. Farnan April 1, 1993 to June 16, 1993	2,065

Teachers' Pension Fund (\$1,033,473,909)

Government Contributions, the Teachers' Pension Act	1,034,870,691
Less: Recoveries from Other Ministries	1,396,782

Summary of Expenditure

Total Expenditure, Ministry of Education and Training	\$9,368,068,538
Statutory	8,334,522,943 1,033,545,595
Other Payments	58
Travelling Expenses 3,596,1	03
Employee Benefits	23
Salaries and Wages 121,048,5	59
Voted	

MINISTRY OF ENVIRONMENT AND ENERGY

Hon. C.J. (Bud) Wildman, Minister

DETAILS OF EXPENDITURE

Voted

Salaries and Wages (\$142,861,531)

Temporary Help Services (\$1,058,121):

DGS Personnel, 70,813; Kelly Services Ltd., 87,998; Manpower Temporary Services, 66,911; Pinstripe Personnel Inc., 68,452; Management Board Secretariat, 569,881; Accounts under \$44,000—194,066.

Payments to Other Ministries/Agencies (\$359,055):

Attorney General, 116,090; Economic Development and Trade, 130,520; Labour, 48,008; Accounts under \$44,000-64,437.

Less: Recoveries from Other Ministries/Agencies (\$1,378,832):

Citizenship, 56,692; Finance, 423,575; Management Board Secretariat, 92,268; Municipal Affairs, 432,743; Ontario Native Affairs Secretariat, 159,540; Natural Resources, 54,536; Accounts under \$44,000—159,478.

Employee Benefits (\$32,319,862)

- Payments for: Canada Pension Plan, 2,262,252; Dental Plan, 1,248,294; Employer Health Tax, 3,432,042; Group Life Insurance, 323,971; Long Term Income Protection, 1,591,694; Public Service Pension Fund, 10,389,570; Supplementary Health and Hospital Plan, 1,364,102; Unemployment Insurance, 4,326,091; Unfunded Liability—Public Service Pension Fund, 4,037,048.
- Other Benefits: Attendance Gratuities, 660,167; Early Retirement Incentive, 655,203; Maternity Leave Allowances, 284,587; Severance Pay, 1,702,384; Accounts under \$44,000—9,383.

Workers' Compensation Board, 345,208.

- Payments to Other Ministries/Agencies (\$67,934): Accounts under \$44,000—67,934.
- Less: Recoveries from Other Ministries/Agencies (\$380,068): Finance, 124,853; Management Board Secretariat, 76,739; Accounts under \$44,000—178,476.

Travelling Expenses (\$2,932,450)

Hon. C.J. (Bud) Wildman, 1,181; B. Huget, 1,337; W. Lessard, 335; R. Dicerni, 8,212; J.G. Bagshaw, 10,315; J.T. Bassett, 8,005; J. Berkhout, 14,797; M.B. Bienefeld, 12,746; D. Blackwell, 9,005; R.K. Brown, 8,475; A.G. Carpentier, 23,379; J.S. Carter, 8,100; P. Cinanni, 9,950; J.D. Coop, 8,985; W.A. Creighton, 9,761; B. DeFoe, 15,719; R.A. Dunn, 10,161; E. Farley, 14,986; J. Gehrels, 9,531; A. Gibson, 15,143; J.R. Harmar, 16,573; J.G. Herlihy, 19,238; G.M. Hobson, 13,534; R.C. Hore, 8,338; B.D. Howieson, 11,385; P.A. Inch, 11,101; J.F. Janse, 8,888; T.E. Little, 17,258; D.N. MacLean, 10,277; C.A. Manschot, 8,373; D.L. McIntosh, 19,355; L. Menominee-Rice, 9,701; G.B. Mongrain, 9,519; L. Moore, 8,609; P.J. Moran, 8,650; R.D. Mundy, 11,050; W.D. Murray, 11,171; R. Nadarajah, 10,498; D.A. O'Connor, 13,227; F. Quarisa, 9,623; J.C. Ramshaw, 11,278; S. Remmen, 15,152; M.G. Santavy, 14,581; G.W. Scott, 22,396; E.C. Siczkar, 8,636; I.R. Smith, 10,369; A.L. Stortchak, 9,620; J. Taylor, 14,679; M. Thomson, 8,427; J.C. Turchin, 8,971; G.L. Van

Fleet, 37,859; B.R. Ward, 8,659; J. Wesno, 10,682; H.M. Wong, 8,188; R.L. Younger, 8,696; M.T. Zakrewski, 9,446; Accounts under \$8,000-2,288,320.

Other Payments (\$378,297,970)

Materials, Supplies, etc. (\$142,806,016):

- ADI Limited, 61,406; A.J. Robinson and Associates Inc., 91,932; AMKO Systems Inc., 57,907; AWT Air and Water Technologies, 48,000; Acme Building and Construction Ltd., 1,143,424; Acres International Limited, 46,709; Adnet Information System, 114,976; Ainley and Associates Ltd., 98,007; Air-O-Systems, 53,821; Alcan Chemicals, 320,900; Anachemia Chemicals Canada Inc., 169,045; Aquatic Sciences Inc., 90,396; Associated Engineering (Ontario) Ltd., 777,793; The Atikokan Hydro Electric Commission, 58,637;
- BAS Laboratories Ltd., 46,833; Babbco Offices Services Ltd., 99,458; Basic Chemicals Ltd., 208,946; Baxter Corp., 73,424; Bayweb, 49,301; Beak Consultants Ltd., 147,558; Belanger Construction Ltd., 640,908; Bell Canada, 1,110,515; Belleville P.U.C., 186,745; Bennett Mechanical Installations, 429,241; Big Bear Service Inc., 133,555; Biolab Equipment Canada Inc., 46,118; Bird and Hale Ltd., 151,114; Birnam Excavating Ltd., 159,893; Blackstone Corporation, 57,191; Blastco Corporation, 176,994; Bobcaygeon Hydro, 46,267; Bondar-Clegg and Co. Ltd., 126,723; Bonfield Construction Company Ltd., 4,842,723; Bradford West Gwillimbury, 80.846; Brampton, Hydro-Electric and Water Commission, 327,942; Brantford P.U.C., 261,441, Brian Controls, 49,923; Brimley Litho Ltd., 99,259; Bruce, County of, 95,025; Buchan, Lawton, Parent Ltd., 89,522; Bull HN Information Systems Ltd., 101,937;
- C.C. Parker Consultants Ltd., 120,235; CH2M Hill Engineering Ltd., 133,213; C.M. Dipede Group Ltd., 616,966; CW Environmental Consulting Inc., 145,870; Caledon Laboratories Ltd., 91,562; Calgon Canada Inc., 67,659; Cambridge and North Dumfries Hydro Electric Commission, 236,467; Canada Post Corporation, 147,252; Canadian Broadcasting Corporation, 50,085; Canadian Construction Controls Ltd., 46,047; Canadian Council of Ministers of the Environment, 686,125; Canadian Environmental Technology, 89,648; Canadian Institute for Radiation Safety, 57,571; Canadian Institute for Research in Atmospheric Chemistry, 76,025; Canadian International Power, 52,935; Canadian Printco Limited, 88,265; Canebsco Subscription Services Ltd., 198,576; Carmen Contracting, 45,299; Centra Gas Ontario Ltd., 66,312; Chromatographic Specialties Inc., 52,684; Citipol Security Services Inc., 62,317; Colgate-Palmolive Canada Inc., 102,199; Compugen Systems Ltd., 171,199; Computer Talk Technology Inc., 54,660; Confederation College of Applied Arts and Technology, 179,075; Consumers' Gas System, 175,762; Cook Energy Inc., 62,793; Coopers and Lybrand Consulting Group, 85,540; Cornwall, City of, 50,074; Coulson and Associates Limited, 93,718; Cover-All Direct Response, 58,298; Credit Valley Conservation Authority, 75,000; Crisholm Fleming and Associates, 161,752; Crowntek Business Centres, 908,619; Culligan (West Toronto) Limited, 62,703;
- DAR Computer Maintenance, 271,521; D.E. Schmidtmeyer, 54,571; Dale and Company, 190,520;
 Datafile, 109,815; Dawson Engineering Ltd., 48,200; Dayson Sandblasting and Coatings, 140,670; Delta Web, 48,978; Detox Environmental Inc., 251,420; Digital Equipment of Canada Inc., 131,420; Dionex Canada, 54,297; Dresdon P.U.C., 45,657; Dunnville Hydro Electric Commission, 47,301; Durham, Regional Municipality of, 51,955;
- EPCM Services Ltd., 44,000; Eaglebrook Environmental Corp., 1,144,145; Ellis Teichman Communications Ltd., 177,982; Ellis-Don Construction Ltd., 143,981; Ensco Environmental Services, 377,708; Entré Computers, 82,938; Environment Canada, 45,241; Essa Ltd., 65,967; Eugene Craig Septic Service Ltd., 97,623; The Exhibit Store, 126,339;
- F.H. Schaedlich Consulting Ltd., 209,055; FMC of Canada Ltd., 73,845; Fallmont Farms, 133,083; Farr and Associates Reporting Inc., 199,336; Fasken, Campbell and Godfrey, 159,200; Faxon/ SMS Canada, 53,259; Fischer and Porter (Canada) Ltd., 51,204; Fisher Scientific Co. Ltd., 173,085; Fitzsimmons, MacFarlane, Slocum and Harper, 67,634; Flow-Kleen Technology,

104

153,562; Flygt Canada Ltd., 169,660; Fort Erie, Regional Municipality of, 181,185; Frank's Drilling and Blasting, 47,737; Fraser and Beatty, 139,173; Fryston Canada Inc., 46,947;

- General Chemical Canada Ltd., 1,143,056; Geo-Logic Inc., 234,303; Geomatics International, 50,079; Giffels Associates Ltd., 66,852; Goodfellow Consultants Inc., 82,296; Gore and Storrie Ltd., 977,197; Gowling, Strathy and Henderson, 74,812; Grand and Toy Ltd., 98,529; Greenwood Contracting Ltd., 55,323; The Greer Galloway Group Inc., 93,597; Grey, County of, 54,174; Grey-Sauble Conservation Authority, 61,197; Guillevin International Inc., 147,379;
- H and M Trucks, 49,209; H. Wellwood and Sons Ltd., 51,741; HCL Engineering and Construction Ltd., 242,978; Haldimand Hydro Electric Commission, 70,637; Hamilton-Wentworth, Regional Municipality of, 180,618; Hardy Stevenson and Associates, 74,380; Hearst P.U.C., 51,697; Heath and Sherwood Drilling (1896), 44,437; Hewlett Packard Ltd., 131,818; Hickling Corporation, 61,768; Horton CBI Ltd., 1,755,453; Hoskin Scientific Ltd., 88,156; Huron, County of, 80,984;
- Infonet Computer Sciences Canada, 257,188; Infostream Cables and Systems Ltd., 130,111; Ingersoll P.U.C., 50,968; Inofas Integrated Systems Inc., 107,801; Inter-City Papers Ltd., 104,582; Interim Waste Authority Ltd., 33,637,947;
- J. McLaughlin Excavating Ltd., 76,735; J.L. Richards and Associates Ltd., 59,222; Jandersam Enterprises Ltd., 56,842; Jerdar Enterprises, 106,734; Jeschem, 49,114; Joe Regier Painting, 50,504; John Emergy Geotechnical, 85,360; John Hayman and Sons Co., 194,526; Johnston Smith Fromkin McCulloch, 100,000;
- Kapuskasing P.U.C., 49,947; Kenaiden Contracting Ltd., 2,280,032; Kenora, Town of, 91,713; Kilborn Inc., 64,486; Kitchener-Wilmot Hydro Electric Commission, 250,030; Knox Martin Kretch Ltd., 106,021; Kodak Canada Inc., 83,932; Kon Mag Ltd., 1,686,608;
- Lafontaine, Cowie, Buratto and Associates Ltd., 241,359; Laidlaw Environmental Services Ltd., 109,611; Lake Simcoe Region Conservation Authority, 70,476; Lakehead University, 404,375; Lambton, County of, 236,802; The LAN Shoppe, 73,343; Lanark, County of, 96,710; Lederman and Associates Ltd., 44,800; Leeds and Grenville, 89,704; London, Corporation of the City of, 89,345; Lower Thames Valley Conservation Authority, 53,784;
- M.M. Dillon Ltd., 1,290,385; MacIntyre, Brian and MacIntyre, 91,500; MacLaren Engineers Inc., 78,415; Macviro Consultants Inc., 143,450; Maple Engineering and Construction Co. Ltd., 398,448; Maracle Press, 58,030; Marathon Drilling Co. Ltd., 68,798; Mardave Construction (1990) Ltd., 2,753,639; Marie Lawrentiw and Associates, 49,350; Marshall Macklin Monaghan, 216,295; Matthews Contracting Inc., 2,658,884; Maunder Britnell Inc., 91,839; McCaustlin Installation Inc., 270,007; Media Buying Sevices Ltd., 280,906; Mediascan Canada Inc., 72,977; Medigas Limited, 166,240; The Mep Company, 71,459; Merlan Scientific Ltd., 60,195; Metcon Sales and Engineering Ltd., 64,351; Metropol Security, 353,026; Metropolitan Office Electronics Ltd., 61,021; Metropolitan Toronto and Region Conservation Authority, 126,497; Micro Market, 171,684; Microsel, 91,661; Milltronics Ltd., 51,475; Ministries: Attorney General, 3,786,617; Culture, Tourism and Recreation, 359,000; Education and Training, 88,641; Finance, 152,847; Housing, 56,228; Management Board Secretariat, 4,431,711; Municipal Affairs, 168,825; Ontario Native Affairs Secretariat, 227,105; Northern Development and Mines, 71,770; Transportation, 78,245; Mississauga, City of, 46,122; Mississauga Hydro, 4,646,285; Mitchell Construction Limited, 290,938; Mitra Technologies, 56,069; Mobility Canda, 234,232; Mohawk College of Applied Arts and Sciences, 187,934; Muskoka, District Municipality of, 802,570;
- Nadeco Limited, 55,520; Network Construction and Machine, 48,194; Neucom Management Systems, 82,583; New Tecumseth Hydro Electric Commission, 56,977; Nicholson's Waste Haulage, 89,509; Norstan Canada Inc., 80,871; North Bay Hydro Electric Commission, 107,296; Novamann (Ontario) Inc., 52,031; Novell, 79,891; Numatech Canada Inc., 75,870;

- OE Inc., 219,323; Oliver, Mangione, McCalla and Assoc. Ltd., 64,197; Ontario Hydro, 4,405,159; Ontario Water Products, 203,113; Oracle Corporation Canada, 46,624; Orangeville Hydro, 102,877; Ortech International, 180,611;
- Pacific Electronic and Electrical Co., 44,377; Parry Sound P.U.C., 46,673; Peel, Regional Municipality of, 68,098; Pembroke, City of, 70,154; Perkin-Elmer (Canada) Ltd., 65,348; Peterborough, County of, 103,777; Petro-Canada, 75,704; Phyto-Tec Group, 87,377; Pilen Construction of Canada, 1,219,009; Pitney Bowes, 99,164; Price Waterhouse, 48,007; Priestap Electric Ltd., 49,429; Pro-Art Graphics Ltd., 99,594; The Proctor and Redfern Group, 930,641; Pulse Instrumentation Ltd., 84,798; Purolator Courier Ltd., 228,957;

Quantech Electrical Contractors Ltd., 314,299;

- R. Tobias Baumhard Barristers and Solicitors, 62,640; RDP Fulfillment Corporation, 369,034; R.E. Winter and Associates Ltd., 78,103; R.M.R.S. Systems, 160,000; R.V. Anderson Associates Ltd., 356,160; Raisin Region Conservation Authority, 125,756; Raven Beck Environmental Ltd., 107,399; Receiver General for Canada, 779,903; Recycling Development Corporation of Canada, 90,751; Reed Stenhouse Limited, 111,607; Reid and Associates Limited, 154,385; Republic Environmental Systems, 53,963; Resource Integration Systems Ltd., 164,737; Roto-Rooter Sewer Service, 61,515;
- St. Catharines, City of, 212,750; St. Mary's P.U.C., 51,196; Sam Dunford and Sons Ltd., 54,296; Sandwell Inc., 96,440; Sarnia Hydro, 531,632; Sault Ste. Marie P.U.C., 221,006; Savin Canada Inc., 118,567; Shell Canada Products Ltd., 75,257; Silicon Graphics Computer Systems, 87,889; Simcoe, County of, 162,392; Simcoe Equipment and Supplies Ltd., 50,000; Simcoe Hydro Electric Commission, 82,250; Smith's Plumbing Service, 162,537; Soft Probe Computing Services, 65,052; Sprint Computer Services, 119,669; Stanchem, 764,649; State Contractors Inc., 1,157,428; Steven Burgess Architects, 246,773; Stonhard Ltd., 45,315; Stratford P.U.C., 59,422; Sutherland and Schultz, 101,373; Systems Plus, 229,316;
- T.R.E.L. of Sarnia Ltd., 61,762; TV Ontario, 50,040; Taylor Woodrow Canada Ltd., 149,051; Tech-Tra Services Engineering Ltd., 53,924; Tekran Inc., 65,798; Terratec, 65,292; Thomas Environmental Management Inc., 191,896; Thorn Press Ltd., 135,488; Thornbury P.U.C., 126,168; Thunder Bay Chemicals Ltd., 133,372; Timmins, City of, 48,385; Toshiba of Canada Limited, 129,701; Trent University, 101,193; Trenton, Corporation of the City of, 181,097; Triangle Pump Services Ltd., 93,519; Triathlon Vehicle Leasing, 1,408,068; Trow Consulting Engineers Ltd., 135,160;
- Union Gas Ltd., 82,405; Uniroyal Chemical Ltd., 674,801; Unisource Canada Ltd., 112,417; United Messengers, 47,400; University of Guelph, 130,489; University of Toronto, 60,562; University of Waterloo, 389,682; Upper Thames River Conservation Authority, 155,286;
- VWR Scientific Inc., 175,930; Van Waters and Rogers Ltd., 46,615; Van-Con General Contractors Ltd., 418,189; Varian Canada Inc., 92,492; Victor Pierobon Consultants Ltd., 120,775; Victoria, County of, 148,737; Vince Ferro Construction Ltd., 439,667; Viscom Ltd., 54,506; Visual Systems Development Corp., 60,734;
- W.A. Stephenson Mechanical Contractors Ltd, 289,961; Wallace and Tiernan, 106,946; Wallaceburg Hydro Electric Commission, 74,447; Wardrop Engineering Consultants, 181,883; Wasaga Beach Hydro Electric Commission, 78,477; Waterloo North Hydro Electric Commission, 218,910; Welland, City of, 151,661; Wellington Laboratories, 58,428; West Lincoln, Township of, 3,176,482; Westburne Central Supply Ltd., 92,426; Willer Engineering, 48,284; Wye Marsh Wildlife Centre, 142,600;

Xerox of Canada Ltd., 665,874;

York University, 76,043;

799656 Ontario Ltd., 47,160; 953543 Ontario Ltd., 430,880;

Accounts under \$44,000-22,175,556.

Less: Provincial Subsidies to Municipalities Qualifying for Assistance on 1993/94 Disbursements (\$5,101,944): Provincial Subsidies on 1993/94 Disbursements 5 101 944

Provincial Subsidies on 1993/94 Disbursements, 5,101,944.

Grants, Subsidies, etc. (\$235,491,954):

Payments to Health Units under the Environment Protection Act VIII (\$6,265,058):

Algoma, 133,019; Durham, 255,552; Eastern Ontario, 499,167; Haldimand-Norfolk, 317,353;
Haliburton-Kawartha-Pine Ridge, 444,912; Hamilton-Wentworth, 255,889; Hastings and Prince Edward, 357,010; Institute for Social Impact, 597,990; Kingston, Frontenac and Lennox, 263,225; Leeds-Grenville and Lanark, 480,977; Northwestern, 216,971; Perth, 116,093; Peterborough, 176,084; Porcupine, 162,805; Renfrew, 254,240; Simcoe, 343,203; Sudbury, 210,388; Thunder Bay, 245,934; Wellington-Dufferin-Guelph, 170,940; York, 264,865; Accounts under \$109,000—498,441.

Payments to Municipalities Qualifying for Assistance-Municipal Projects (\$80,409,702):

Metropolitan, Regional and District Municipalities (\$14,031,272):

Durham, 234,033; Haldimand-Norfolk, 3,691,152; Metro Toronto, 1,044,044; Muskoka, 1,238,595; Ottawa-Carleton, 4,439,426; Sudbury, 2,841,229; Waterloo, 542,793.

Cities (\$3,007,643):

Thorold, 344,143; Thunder Bay, 1,305,032; Windsor, 1,358,468.

County (\$440,259): Oxford, 440,259.

Towns (\$14,124,989):

Almonte, 133,523; Arnprior, 451,087; Blind River, 863,764; Bruce Mines, 417,841; Clinton, 608,465; Cobalt, 337,228; Espanola, 701,009; Haileybury, 137,904; Hanover, 310,044; Innisfil, 873,202; Kapuskasing, 419,220; Kirkland Lake, 188,178; Latchford, 146,115; Listowel, 1,293,391; Mattawa, 281,792; Meaford, 126,589; New Tecumseth, 305,248; Penetanguishene, 1,071,316; Sioux Lookout, 2,518,292; Smooth Rock Falls, 2,357,068; Stayner, 583,713.

Townships (\$26,793,773):

Alfred, 300,338; Ameliasburgh, 332,069; Anson, Hindon and Minden, 287,179; Armstrong, 1,004,741; Atikokan, 177,130; Bosanquet, 122,304; Bruce, 206,133; Cambridge, 442,110; Carnarvon, 122,225; Cornwall, 739,150; Dover, 909,916; Enniskillen, 837,228; Finch, 1,074,045; Golden, 1,061,544; Gosfield South, 306,491; Haldimand, 116,107; Howland, 1,050,392; James, 1,635,276; London, 1,567,801; Manitouwadge, 719,948; Mariposa, 577,304; Mattice-Val Côté, 885,016; Moore, 224,084; Percy, 162,843; Petawawa, 475,759; Plummer Additional, 113,050; Plympton, 332,624; Roxborough, 166,421; Russell, 111,109; St. Edmonds, 231,809; St. Joseph, 2,477,971; Sarawak, 1,999,724; Schreiber, 261,004; Sidney, 3,452,079; Sombra, 1,491,327; Wellesley, 819,522.

Villages (\$14,200,265):

Ålfred, 494,472; Dutton, 288,551; Elmvale, 3,172,365; Erin, 172,049; Flesherton, 1,454,204; Frankford, 1,290,199; Hilton Beach, 1,880,054; Lakefield, 237,968; Madoc, 550,972; Neustadt, 155,664; Paisley, 351,486; Petawawa, 1,784,000; Ripley, 791,558; Rodney, 298,912; St. Isidore de Prescott, 154,279; Thornloe, 378,712; Wheatley, 744,820.

PUBLIC ACCOUNTS, 1993-94

MINISTRY OF ENVIRONMENT AND ENERGY — Continued

Improvement District (\$806,133): Shedden, 806,133.

Local Service Boards (\$1,433,755): Arkona, 110,720; Bothwell, 159,984; Coldwater, 152,357; Grand Valley, 229,888; Vankleek Hill, 197,072; West Lorne, 583,734.

Ministry (\$828,073): Transportation, 828,073.

Public Utilities Commissions (\$1,863,109): Cochrane, 815,215; Gananoque, 761,795; Stirling, 126,380; Tilbury, 159,719.

Accounts under \$109,000-2,880,431.

Payments to Municipalities Qualifying for Assistance—Provincial Projects (\$6,129,381): Regional Municipalities (\$2,043,934): Peel, 1,774,069; York, 269,865.

City (\$448,031): Belleville, 448,031.

Counties (\$534,368): Elgin, 277,794; Lambton, 256,574.

Town (\$1,024,399): Thornbury, 1,024,399.

Less: Recoveries from Towns (\$471,488): New Tecumseth, 471,488.

Township (\$561,775): Temagami, 561,775.

Village (\$1,665,481): Victoria Harbour, 1,665,481.

Accounts under \$109,000-322,881.

Infrastructure Planning Studies (\$698,464): Cities (\$266,060): Scarborough, 147,150; York, 118,910.

Accounts under \$109,000-432,404.

Infrastructure Rehabilitation (\$930,902): City (\$503,945): Etobicoke, 503,945.

Accounts under \$109,000-426,957.

Regional Priorities (\$6,766,954): Towns (\$3,673,612): Bruce Mines, 136,193; Cobalt, 508,019; Dryden, 269,705; Espanola, 847,101; Kapuskasing, 184,324; New Liskeard, 129,713; Sioux Lookout, 866,900; Smooth Rock Falls, 486,565; Sturgeon Falls, 245,092.

Townships (\$1,439,852):

Chapple, 150,000; James, 448,250; Manitouwadge, 399,781; St. Joseph, 265,458; Val Rita-Harty, 176,363.

Public Utility Commission (\$348,000): Cochrane, 348,000.

Village (\$297,000): Hilton Beach, 297,000.

Accounts under \$109,000-1,008,490.

- Less: Recoveries from Other Ministries (\$6,766,954): Northern Development and Mines, 6,766,954.
- Capital Grants for Waste Treatment/Disposal and 3R's-Reduction, Reuse and Recycling (\$29,642,219):

Corporations (\$8,480,606):

Beaumern Industries, 527,320; Bluewater Recycling Association, 222,570; Essex Region Conservation Authority, 110,433; Fibre Resources Recovery Corporation, 835,196; General Motors Transmission Chart, 130,758; Kingston Area Recycling Corporation, 461,007; Knowaste Technologies Inc., 256,090; MacMillan Bloedell, 1,272,428; Mid-Huron Landfill Board, 121,240; National Rubber Company Inc., 2,081,338; Niagara Municipal Recycling Group, 178,545; Phoenix Fibreglass Inc., 228,671; Recovery Technologies Inc., 1,094,426; Resource Plastics Corp., 576,745; Try Recycling Inc., 127,296; Tyretek Industries, 118,893; Waxman Resources Inc., 137,650.

Metropolitan and Regional Municipalities (\$2,702,390):

Durham, 110,865; Haldimand-Norfolk, 335,614; Halton, 300,942; Hamilton-Wentworth, 150,125; Peel, 266,107; Sudbury, 766,035; Waterloo, 567,301; York, 205,401.

Cities (\$5,959,734):

Barrie, 235,952; Brockville, 196,399; Guelph, 2,709,125; Mississauga, 462,071; Nepean, 109,083; Niagara Falls, 281,553; Peterborough, 175,199; Port Colborne, 867,136; St. Catharines, 492,452; Sault Ste. Marie, 121,892; Thunder Bay, 308,872.

Counties (\$1,485,009):

Essex, 377,284; Grey, 365,490; Lambton, 161,413; Northumberland, 349,462; Wellington, 231,360.

Towns (\$1,656,394):

Bracebridge, 241,025; Fort Frances, 172,490; Grimsby, 528,481; Kincardine, 326,307; Pelham, 122,145; Shelburne, 149,366; Southampton, 116,580.

Townships (\$677,497):

Faraday, 314,965; Hornepayne, 362,532.

Village (\$132,733): Hensall, 132,733.

Local Service Board (\$1,421,824): Simcoe, 1,421,824.

Accounts under \$109,000-7,126,032.

Grants for Municipal Recycling Support (\$42,078,885):

Corporations (\$5,307,469):

Bluewater Recycling Association, 335,874; Bruce County Area Recycling Commission, 160,257; Centre and South Hastings Recycling, 1,076,837; Essex Region Conservation Authority, 661,731; Kingston Area Recycling Corporation, 560,269; Muskoka Recycling Association, 790,155; Ontario Northwest Recycling Association, 396,460; Pembroke and Area Waste Management Board, 234,339; Recycling Together/Recycler Ensemble, 309,982; Renfrew South Recyclers Association, 128,318; Scott's Plains Recycling Inc., 405,318; Victoria Recycling Association, 127,451; Wellington Recycling Group Association, 120,478.

Metropolitan and Regional Municipalities (\$17,106,980):

Durham, 1,663,111; Haldimand-Norfolk, 220,807; Halton, 1,963,488; Hamilton-Wentworth, 1,394,705; Metro Toronto, 8,115,466; Sudbury, 237,227; Waterloo, 3,512,176.

Cities (\$11,997,703):

Barrie, 339,734; Brampton, 589,258; Brantford, 214,053; Cornwall, 157,503; Guelph, 643,441; London, 411,557; Mississauga, 4,985,264; Nepean, 312,329; North Bay, 198,363; Orillia, 267,813; Ottawa, 1,208,222; St. Catharines, 241,444; Sarnia Clearwater, 461,615; Sault Ste. Marie, 246,671; Thorold, 118,262; Toronto, 618,992; Vaughan, 983,182.

Counties (\$1,059,603):

Lanark, 426,203; Northumberland, 256,285; Peterborough, 265,326; Prince Edward, 111,789.

Towns (\$1,803,532):

Alexandria, 250,848; Aurora, 146,944; Caledon, 119,271; Markham, 585,893; Newmarket, 374,134; Richmond Hill, 326,442.

Township (\$318,397): Ignace, 318,397.

Local Service Boards (\$1,378,172): Cumberland, 217,824; Gloucester, 336,918; Simcoe, 823,430.

Accounts under \$109,000-3,107,029.

Municipalities Qualifying for Assistance: Beaches Restoration (\$24,329,000):

Corporations (\$6,553,689):

Ausable-Bayfield Conservation Authority, 835,918; Essex Region Conservation, 142,950; Grand River Conservation Authority, 552,947; Grey-Sauble Conservation Authority, 265,262; Halton Region Conservation Authority, 941,743; Lake Simcoe Conservation Authority, 157,009; Long Point Region Conservation Authority, 203,806; Maitland Conservation Authority, 1,070,000; Metropolitan Toronto and Region Conservation Authority, 184,338; Napanee Region Conservation Authority, 210,420; Niagara Peninsula Conservation Authority, 151,249; Prince Edward Region Conservation Authority, 145,150; Rideau Valley Conservation Authority, 357,425; St. Clair Region Conservation Authority, 169,026; Saugeen River Conservation Authority, 423,483; Upper Thames River Conservation Authority, 549,492; Wye Marsh Wildlife Centre, 193,471.

Metropolitan and Regional Municipalities (\$7,412,909):

Haldimand-Norfolk, 761,779; Hamilton-Wentworth, 369,398; Metro Toronto, 1,162,172; Muskoka, 3,892,191; Niagara, 1,053,019; Ottawa-Carleton, 174,350.

Cities (\$2,580,788):

Chatham, 996,750; St. Catharines, 218,663; Toronto, 252,667; Windsor, 1,112,708.

Towns (\$7,003,680):

Carleton Place, 268,493; Kemptville, 2,972,678; Smith Falls, 3,762,509.

Accounts under \$109,000-777,934.

Grants for Applied Pollution Prevention Research (\$3,259,531):

Aquarobic Ltd., 130,000; Biotech Environmental Inc., 149,460; Grace Dearborne Inc., 109,790; Halozone Recycling Inc., 506,039; Natural Environment Recovery Inc., 170,747; Proctor and Redfern Group, 154,000; Prosep Technologies, 202,180; Questron Canada Inc., 171,512; Receiver General for Canada, 121,500; Tallon Metal Technologies Inc., 225,012; Unisearch Associates Inc., 122,693; University of Waterloo, 144,860; Zenon Environmental Inc., 160,391.

Accounts under \$109,000-891,347.

Grant to the Association of Municipal Recycling Co-ordinators (\$317,215): Association of Municipal Recycling Co-ordinators, 317,215.

Grants for Coal Tar Site Investigation (\$17,668): Accounts under \$109,000—17,668.

- Grants for Compensation Payments under Part IX the *Environmental Act* (\$19,675): Accounts under \$109,000—19,675.
- Grant to the Conservation Council of Ontario (\$21,000): Accounts under \$109,000-21,000.
- Grant to the Dorset Laboratory Daycare and Learning Centre (\$5,000): Accounts under \$109,000—5,000.
- Energy Economics Grants (\$136,874): Accounts under \$109,000—136,874.
- Grants for Environmental and Health Protection Research (\$1,736,955): Universities (\$1,262,623): Guelph, 401,664; McMaster, 162,170; Waterloo, 437,059; York, 261,730.

Accounts under \$109,000-474,332.

Grants to the Environmental Youth Corps. (\$9,655,506): Agriculture, Food and Rural Affairs, 241,637, Culture, Tourism and Recreation, 469,473; Natural Resources, 6,396,988; Northern Development and Mines, 243,877.

Accounts under \$109,000-2,303,531.

Grants for Excellence in Research Awards (\$4,000): Accounts under \$109,000-4,000.

Household Hazardous Waste Collection Grants (\$286,483): Accounts under \$109,000–286,483.

Grants for Industrial 3R's—Reduction, Reuse and Recycling (\$56,922): Accounts under \$109,000—56,922.

- Grants for Intervenor Funding (\$15,000): Accounts under \$109,000-15,000.
- Municipal Reduction/Reuse Grants (\$1,060,311): Metropolitan and Regional Municipalities (\$765,283): Metro Toronto, 572,402; Durham, 192,881.

Accounts under \$109,000-295,028.

- Grants for the Niagara Escarpment (\$2,500,000): The Ontario Heritage Foundation, 2,500,000.
- Grants to the Ninety-Nine Operation Skywatch (\$7,500): Accounts under \$109,000-7,500.
- Grant to Ontario Environmental Network (\$50,000): Accounts under \$109,000—50,000.
- Grants to the Ontario Federation of Anglers and Hunters (\$75,000): Accounts under \$109,000-75,000.
- Grants to the Ontario Municipal Engineers Association (\$65,000): Accounts under \$109,000—65,000.
- Grants to the Ontario Waste Exchange Program (\$110,000): Ortech International, 110,000.
- Transfer Payments—Ontario Waste Management Corporation (\$4,307,000): Ontario Waste Management Corporation, 4,307,000.

Grants for Pesticides Research (\$237,776): University of Guelph, 177,776.

Accounts under \$109,000-60,000.

- Grant to Pollution Probe (\$50,000): Accounts under \$109,000-50,000.
- Grants for Public Environmental Educational Projects and Conferences (\$457,811): Accounts under \$109,000—457,811.
- Grants to the Recycling Council of Ontario (\$363,242): Recycling Council of Ontario, 363,242.
- Grant for Sectoral Partnership (\$300,000): Port Hope Energreen T.E.E.M., 300,000.
- Grants to Universities for Post Doctoral Fellowships (\$156,500): Accounts under \$109,000—156,500.

Operating Energy Research Grants (\$1,839,937):

Dupont Canada Inc., 278,571; Environmental Batteries Systems, 124,371; Fabian Engineering Ltd., 110,000; Faplex Research Inc., 179,625; Imperial Oil Ltd., 120,000; Inverpower Controls Ltd., 191,140; Stackpole Ltd., 185,000.

Operating Conservation Initiatives Grants (\$3,080,650):

Corporations (\$1,554,359):

Canadian Standards Association, 110,000; Energy Educators of Ontario, 200,000; International Council for Local Environmental Initiatives, 132,000; Metropolitan Toronto and Region Conservation Authority, 145,000; Ontario Recreation Facilities Association Inc. (O.R.F.A.), 130,000; Peterborough Green-Up Association, 210,650; Sarnia-Lambton Centre for the Arts and the Entertainment Inc., 281,709; Science North, 110,000; Seneca, 235,000.

Cities (\$249,371): Cornwall, 115,480; Guelph, 133,891.

Accounts under \$109,000-1,276,920.

Operating Industrial Efficiency Grants (\$123,527): Accounts under \$109,000-123,527.

Capital Energy Research Grants (\$5,000): Accounts under \$109,000—5,000.

Capital Conservation Initiatives Grants (\$10,426,183):

Corporations (\$6,932,884):

Atikokan Energy Conservation Corp., 179,137; Carleton University, 490,600; Central Ontario World Issues Association, 178,732; Chrysler Canada Ltd., 300,000; Cornwall Energy Efficiency Team, 287,550; East York Board of Education, 250,000; Essex County Board of Education, 125,000; Lambton County Board of Education, 283,700; McMichael Canadian Art Collection, 250,000; Metropolitan Separate School Board, 510,000; Metropolitan Toronto School Board, 219,363; Mississauga Hospital, 245,203; Mohawk College of Applied Arts, 187,000; North York Board of Education, 250,000; Peterborough Civic Hospital, 196,118; Peterborough County Board of Education, 210,645; St. Mary's General Hospital, 287,886; St. Michael's Hospital, 382,884; St. Vincent's Hospital, 125,000; Sarnia-Lambton Centre for the Arts and the Entertainment Inc., 199,073; Scarborough Board of Education, 250,000; Toronto Board of Education, 250,000; Toronto Hospital, 550,000; University of Ottawa, 193,380; University of Toronto, 156,613; Waterloo County Board of Education, 125,000; York Board of Education, 250,000.

Municipality (\$126,464): Metropolitan Toronto, 126,464.

Cities (\$462,648): Cornwall, 290,567; Guelph, 172,081.

Accounts under \$109,000-2,904,187.

Capital Industrial Efficiency Grants (\$4,261,077):

Canadian Pacific Forest Products Ltd., 138,625; Cormag Inc., 206,138; E.B. Eddy Forest Products Ltd., 112,000; Federal White Cement Ltd., 150,000; Galt Forge Ltd., 158,231; General Motors of Canada Ltd., 170,000; Goodyear Canada Inc., 153,750; Indalloy Division of Indal Ltd., 150,000; The John Forsuth Co. Inc. (Penmans), 300,000; Redpath Sugars, 225,000; Rheem Canada Ltd., 150,000;

Accounts under \$109,000-2,347,333.

 Total Other Payments
 378,297,970

PUBLIC ACCOUNTS, 1993-94

MINISTRY OF ENVIRONMENT AND ENERGY — Concluded

Statutory (\$58,492)

Minister's Salary (\$30,357)

Parliamentary Assistants' Salary (\$28,135)

Bob Huget April 1, 1993 to March 31, 1994	9,378
Wayne Lessard April 1, 1993 to March 31, 1994	
Irene Mathyssen April 1, 1993 to March 31, 1994	9,379

Summary of Expenditure

Total Expenditure, Ministry of Environment and Energy	\$556,470,305
Statutory	556,411,813 58,492
Travelling Expenses 2,932,450 Other Payments 378,297,970	
Salaries and Wages 142,861,531 Employee Benefits 32,319,862	
Voted	

MINISTRY OF FINANCE

Hon. Floyd Laughren, Minister Hon. Brad Ward, Minister

DETAILS OF EXPENDITURE

Voted

Salaries and Wages (\$222,376,966)

Temporary Help Services (\$3,608,504):

Accountemps, 62,621; Management Board Secretariat, 2,655,840; Manpower Temporary Services, 72,352; Personnel Opportunities Ltd., 154,723; Pinstripe Personnel Inc., 115,110; Quest Consultants, 101,052; Templus, 238,289; Yvonne A. Carroll Inc., 45,875; Accounts under \$44,000—162,642.

Payments to Other Ministries/Agencies (\$1,712,739):

Agriculture, Food and Rural Affairs, 61,634; Community and Social Services, 102,159; Office of Francophone Affairs, 52,311; Intergovernmental Affairs, 52,177; Labour, 64,987; Management Board Secretariat, 982,752; Municipal Affairs, 69,192; Workers' Compensation Board, 74,785; Accounts under \$44,000—252,742.

Less: Recoveries from Other Ministries/Agencies (\$959,250):

Canadian Intergovernmental Conference Secretariat, 47,963; Consumer and Commercial Relations, 65,431; Economic Development and Trade, 199,027; Management Board Secretariat, 211,621; Accounts under \$44,000–435,208.

Less: Recoveries from the Motor Vehicle Accident Claims Fund, 1,216,716.

Employee Benefits (\$53,349,585)

Payments for: Canada Pension Plan, 3,567,290; Dental Plan, 2,201,069; Employer Health Tax, 4,660,710; Group Life Insurance, 509,877; Long Term Income Protection, 2,682,404; Public Service Pension Fund, 16,481,415; Supplementary Health and Hospital Plan, 2,339,305; Unemployment Insurance, 7,072,960; Unfunded Liability—Public Service Pension Fund, 6,742,019; Accounts under \$44,000—26,155.

Other Benefits: Attendance Gratuities, 1,182,198; Death Benefits, 51,290; Early Retirement Incentive, 1,379,378; Maternity Leave Allowances, 878,904; Severance Pay, 3,318,819.

Workers' Compensation Board, 491,025.

- Payments to Other Ministries (\$187,630): Management Board Secretariat, 110,222; Accounts under \$44,000-77,408.
- Less: Recoveries from Other Ministries (\$192,860): Accounts under \$44,000—192,860.

Less: Recoveries from Motor Vehicle Accident Claims Fund, 230,003.

Travelling Expenses (\$3,599,828)

Hon. F. Laughren, 21,629; Hon. B. Ward, 9,333; S. Owens, 416; K. Sutherland, 519; J. Kaufman, 3,538; E. Clitheroe, 19,868; D. Palozzi, 2,391; E. Anderson, 20,355; R.C. Andrews, 8,629; S. Ashton, 8,866; P. Babic, 14,508; J. Barretto, 15,035; J. Bellamy, 9,543; J. Bertrand, 12,333; C.

MINISTRY OF FINANCE — Continued

Bott, 8,433; P. Busby, 11,928; G.R. Cameron, 11,845; E. Campbell, 8,827; D.J. Carmichael, 9,020; H. Chan, 9,859; L. Courvoisier, 8,209; W.E. Covert, 14,186; S. Dorey, 9,244; G.G. Dupont, 8,892; B. Eprile, 9,167; D. Gabriel, 15,691; C.G. Harvey, 8,087; A.O. Hogg, 8,462; J. Kareclas, 8,546; D. Kee, 9,002; J. Kee, 8,283; G. LaFrenière, 11,268; A.J. MacDonald, 8,398; D. Maguire, 13,145; B.F. McParland, 17,420; T.L. Mosolf, 12,234; M. O'Hare, 8,606; E.M. Onsiong, 10,428; D. Pagett, 16,413; D. Rahaman, 8,396; H. Rorison, 8,936; L. Samulewski, 11,516; P. Seguin, 12,882; J.C. Smart, 9,382; R. Steffen, 9,742; J.W. Stewart, 15,405; D.E. Stokes, 9,951; D. St. Onge, 10,603; D. Taneja, 15,288; S. Toledano, 12,676; D.W. Trick, 8,026; C. Tsang, 8,628; L.M. Waite, 14,292; T.S. Wang, 18,521; D. Wright, 11,984; D.H. Wrong, 9,338; A.T. Yeo, 11,099; Accounts under \$8,000-2,980,607.

Other Payments (\$171,224,509)

Materials, Supplies etc. (\$70,617,531):

AMS Management Systems Canada Inc., 780,984; AT and T Capital Canada Inc., 180,961; Advocate Placement Ltd., 75,899; Allseating Corp., 60,356; Anixter Canada Inc., 300,025; Ansco Systems Inc., 55,906; Armstrong and Davison, 90,207; Asset Computer Personnel Ltd., 121,429; BASF Canada Inc., 98,730; BGS Systems Inc., 44,153; Banctec (Canada) Inc., 313,946; Bell Canada, 1,437,292; Bellmore and Moore, 69,221; Benson, Percival, Brown, 84,354; Borden and Elliot, 264,016; Brightwork Development, 64,115; Burgard Robinson, 51,980; Burgess Computer Services Inc., 62,534; CCH Canadian Ltd., 94,531; CM Inc., 51,590; Canada Post Corporation, 5,038,739; Canadian Red Book, 51,496; Candle Corp., 105,765; Chernos, Conway, 1,058,283; Client Server Computing, 110,593; Client Server Factory, 158,985; Collectcorp Inc., 74,303; Compu-Redi, 68,331; Compugen Systems Ltd., 124,363; Computer Associates Canada Ltd., 255,490; Computer Partners International, 47,784; Computerland, 2,229,247; Compuware Corp., 49,154; Conference Board of Canada. 58,755; Contractors Network Corp., 50,122; Coopers and Lybrand Consulting Group, 85,337; Crain-Drummond, 50,615; Dale Intermediaries Ltd., 83,378; Dashtech Inc., 127,944; Merilyn Dasil, 54.552; Data Business Forms, 77,067; Data Integrity Inc., 69,227; Data Pro (616815 Ontario Inc.), 59,018; Data Resources Inc., 47,800; Datafile Ltd., 66,914; Datalist, 187,095; Davies Ward and Beck, 426,136; Davis, Webb and Schulze, 476,422; Paul DeSouza, 50,020; Dominion of Canada General, 88,550; Don Ash Consultant, 86,719; John J. Drury, 93,255; Elwood Harrison, 66,142; Emex Systems Inc., 66,735; Environics Research Group Ltd., 51.000: Ernst and Young Consulting, 301.673: Evans Philip, 76.959; Fabco Data Inc., 67.783; Fotis Systems Inc., 53,280; Francis Tan Consultants Co., 85,644; Fujitsu Systems Business of Canada Inc., 119,677; Oscar Futado, 70,286; GD Consultants, 104,321; GP Systems Consultants Ltd., 80,471; GSI International Consulting Group, 164,341; David E. Gibson, 99,854; Gilbertson, Davis, Herceg, Emerson, McCaskill, 81,881; Goldwing Systems Resources Inc., 270,317; Goodman and Goodman, 72,039; Goodwill Vezina French Services Ltd., 95,427; Gowling Strathy and Henderson, 52,403; Hamilton Computer Sales and Rentals. 53,025; Heenan Blaikie, 117,547; Hinds Brian and Associates Ltd., 86,047; Howarth and Smith Typesetting and Printing Ltd., 118,937; Hutchinson Smiley Ltd., 159,406; IBM Canada Ltd., 6,094,771; Imperial Oil Ltd., 128,554; Informatics Search Group, 54,630; Information Builders (Canada) Inc., 46,410; Information Management and Economics Inc., 219,209; Innova Envelope, 257,391; Inter-City Papers Ltd., 264,791; JC Consultants Ltd., 152,160; Alice Janisch, 71,025; John F. Fagan, 65,830; Joseph Kolosky and Assoc., 76,000; Knoll North America Corp., 446,580; Kodak Canada Inc., 135,884; Jonathan Lampe, 102,045; Lang Michener, 387,562; Last Byte Inc., 52,769; Lawson, McGrenere, Wesley, Javis and Rose, 72,809; Lintex Computer Group Inc., 68,308; Lockwood and Associates, 335,314; Logical POS Systems Inc., 162,081; Lori Frendo-Cumbo, 65,097; Lotus Consulting Services, 162,950; MPH Graphics Inc., 49,670; Marka Computer Consultants, 96,528; McCaustlin Installation Inc., 152,260; McKeon, Poss, Halfnight and Corey, 53,489; Media Buying Services Ltd., 543,675; Memorex Telex Inc., 223,374; Metaconcepts Inc., 44,157; Middlefield Enterprises Inc., 148,679; Miller Thompson, 190,566; Milner Graphics, 501,216; Mingay and Assoc., 78,681; Ministries: Attorney General, 4,565,376; Consumer and Commercial Relations, 150,216; Culture, Tourism and Recreation, 124,427; Environment and Energy, 89,200; Management Board Secretariat, 7,212,731; Natural Resources, 6,514,610; Northern

MINISTRY OF FINANCE — Continued

Development and Mines, 3.255,606; Solicitor General and Correctional Services, 295,269; Transportation, 60,981; Mobility Canada, 50,642; Modular Telephone Interface Ltd., 196,143; Morton International Ltd., 196,365; Mothersill Printing Inc., 84,661; NCR Canada Ltd., 204,536; Natco Leasing, 534,009; National Computer Professionals, 80,130; Network Court Reporting Ltd., 53,136; Newcourt Financial, 81,269; Novell Inc., 384,779; Novotel Toronto Centre, 67,230; Thomas James O'Driscoll, 51,858; Ontario Guard Services, 232,656; Ontario Municipal Board, 48,315; Ontario Workers' Compensation Institute Inc., 383,376; Optim Corp., 187,278; Osler, Hoskin, Harcourt, 105,644; PHT Canada Inc., 72,800; KPMG Peat Marwick Thorne, 494,771; Petro Canada Products, 131,972; Phoenix Information Systems Ltd., 141,363; Pitney Bowes of Canada, 110,597; Platinum Technology Inc., 52,669; Postage by Phone, 95,000; Price Waterhouse, 231,283; Printing Corp Inc., 91,043; Procom Professional Computer, 236,200; Purolator Courier Ltd., 185,231; Qualacom Services Ltd., 53,200; Quebecor Printing, 78,098; Receiver General for Canada, 666,326; Reed Stenhouse, Alexander and Alex, 94,567; Richard Che So and Co., 99,297; Ross Clair, 217,337; Robert Paulin, 100.540; Royal Insurance Canada, 59,900; SMR Group, 46,267; Savin Canada Inc., 238,241; Scan-Optics (Canada) Ltd., 230,115; Shell Canada Ltd., 122,638; Shipton McDougall Maude Assoc., 60,300; Shirley Cheung Systems Consulting, 58,670; Smith Lyons Torrance Stevenson and Mayer, 118,625; Starsys Consulting Services, 117,574; Strikeman Elliott, 45,343; Storagetek Canada Inc., 1,505,973; Sutton Place Hotel, 44,442; Swansea Computer Specialists, 131,050; TLW Enterprise Inc., 121,727; TVJ Enterprises, 102,411; Tenet Computer Group Inc., 71,397; Thrifty Canada Ltd., 106,790; Thunder Bay, Corp. of the City of, 48,401; Time Computer Products, 146,379; Tory Tory DesLauriers and Binnington, 79,722; Toshiba of Canada Ltd., 124,164; M. Townson, 83,380; Unique Envelope Inc., 247,194; Unisys Canada Inc., 81,430; University of Toronto, 253,669; University of Waterloo, 318,968; WSC Systems Consulting Inc., 50,077; Walker Interactive Systems, 270,308; Watts Travel Marketing Ltd., 65,232; Webcom Ltd., 100,437; Wigle Simpson, 139,470; Wilfred Laurier University, 69,468; William M. Mercer Ltd., 315,232; Wordperfect Corp., 162,328; Workers' Compensation Board, 93,552; Robert J. Wright, 78,936; Xerox Canada Ltd., 602,651; XYcorp Inc., 159,609; 926209 Ontario Inc., 47,087; Accounts under \$44,000-8.016,757.

Less: Recoveries from Other Ministries (\$302,430):

Citizenship, 71,414; Management Board Secretariat, 48,288; Transportation, 69,156; Accounts under \$44,000—113,572.

Less: Recoveries from Motor Vehicle Accident Claims Fund, 2,112,038.

Grants, Subsidies, etc. (\$100,606,978):

Guaranteed Annual Income System, 89,222,216.

Property Tax Grants, 5,394,474.

Regional Economic Development Grants (\$3,867,809):

Conference Board of Canada, 148,500; Hastings, Corp. of the County of, 275,000; Ministry of Culture, Tourism and Recreation, 3,215,533; Sault Ste. Marie, Corp. of the City of, 180,000; Accounts under \$109,000–48,776.

Sales Tax Grants, 142,800.

Small Business Development Corporations (\$1,942,549):

G. Gardner, 134,100; R.J. Gladden, 263,231; L. Rohatyn, 134,100; D. Wright, 125,000; Accounts under \$109,000—1,286,118.

Accounts under \$109,000-37,130.

Total Other Payments		171,224,509
----------------------	--	-------------

PUBLIC ACCOUNTS, 1993-94

MINISTRY OF FINANCE - Continued

Statutory (\$6,968,902,014)

Ministers' Salary (\$45,600)

Hon. Floyd Laughren	April 1, 1993 to March 31, 1994	30,357
Hon. Brad Ward	April 1, 1993 to March 31, 1994	15,243

Parliamentary Assistants' Salary (\$18,757)

S. Owens April 1, 1993 to March 31, 1994	9,379
K. Sutherland April 1, 1993 to March 31, 1994	9,378

Province of Ontario Savings Office (\$7,519,056)

Salaries and Wages (\$4,271,196): Temporary Help Services (\$1,118,275): Management Board Secretariat, 1,118,275.

Employee Benefits (\$1,104,044):

Payments for: Canada Pension Plan, 117,866; Dental Plan, 72,434; Employer Health Tax, 128,776; Long Term Income Protection, 80,986; Public Service Pension Fund, 429,615; Supplementary Health and Hospital Plan, 82,117; Unemployment Insurance, 217,583; Unfunded Liability—Public Service Pension Fund, 188,634; Accounts under \$44,000—13,804.

Other Benefits: Attendance Gratuities, 95,409; Early Retirement Incentive, 179,897; Severance Pay, 59,605; Accounts under \$44,000—36,187.

Workers' Compensation Board, 10,481.

Less: Recoveries from Other Activities (\$609,350): Treasury Program, 607,233; Accounts under \$44,000-2,117.

Travelling Expenses (\$9,916): Accounts under \$8,000—9,916.

Other Payments (\$2,133,900):

Materials, Supplies, etc. (\$4,227,267):

ISM Information Systems Management Corp., 1,235,741; Ministries: Management Board Secretariat, 1,785,004; Municipal Affairs, 133,911, Receiver General for Canada, 319,811; Accounts under \$44,000–752,800.

Less: Recoveries from Other Ministries (\$2,093,367): Treasury Program, 2,093,367.

Public Service Labour Market and Productivity Commission (\$1,694,018)

Salaries and Wages (\$494,430):

Temporary Help Services (\$144,784):

Management Board Secretariat 87,213; Accounts under \$44,000-57,571.

Employee Benefits (\$66,643):

Payments for Various Benefits: Accounts under \$44,000-1,972.

Payments to Other Ministries: Accounts under \$44,000-64,671.

Travelling Expenses (\$8,659):

Accounts under \$8,000-8,659.

MINISTRY OF FINANCE — Continued

Other Payments (\$1,124,286):

Materials, Supplies, etc. (\$774,817):

Baker and McKenzie, 45,498; Compugen Systems Ltd., 66,398; Computerland, 139,390; Johnston Smith Fromkin McCulloch, 46,515; Knoll North America Corp., 186,666; Accounts under \$44,000–290,350.

Grants, Subsidies, etc. (\$349,469):

Job Security Fund (\$349,469):

Go Transit, 220,000; St. Catharines General Hospital, 67,410; Accounts under \$44,000–62,059.

Office of Social Contract Adjudication (\$500,315)

Salaries and Wages (\$203,690): Temporary Help Services (\$10,800): Accounts under \$44,000-10,800.

Employee Benefits (\$36,212): Payments for Various Benefits: Accounts under \$44,000—11,740.

Payments to Other Ministries: Accounts under \$44,000-24,472.

Travelling Expenses (\$16,017): Accounts under \$8,000-16,017.

Other Payments (\$244,396):

Materials, Supplies, etc. (\$244,396): Compugen Systems Ltd., 53,862; Knoll North America Corp., 45,731; Accounts under \$44,000—144,803.

Interest and Other Expenses on Provincial Debt (\$6,959,124,268)

Interest on Ontario Securities Public Issues		
Provincial Issues to Public	2,734,579,908	
Discount on Treasury Bills	333,293,608	3,067,873,516
Non Public Issues		
Canada Pension Plan Investment Fund	1,489,035,320	
Teacher's Pension Fund	1,699,292,574	
Public Service Pension Fund	686,563,291	
Ontario Municipal Employees Retirement Fund	117,250,593	
Other	44,803,329	4,036,945,107
Internet on The Province of Onterio Could as Office Demosite		100 000 400
Interest on The Province of Ontario Savings Office Deposits		100,923,483

PUBLIC ACCOUNTS, 1993-94

MINISTRY OF FINANCE — Concluded

Other Interest, Exchange, Discount and Commission: Debt Issue Expenses Interest on Special Purpose and Trust Funds General Administration Expenses Bank Service and other related charges	156,257,679 27,994,444 11,933,126 6,920,669	203,105,919
		7,408,848,025
Less: Interest and Other Investment Income Interest on Temporary Investments Interest Revenue on Loans	377,802,251 71,921,506	449,723,757
		6,959,124,268

Summary of Expenditure

Total Expenditure, Ministry of Finance		\$7,419,452,902
Statutory		450,550,888 6,968,902,014
Other Payments	171,224,509	
Travelling Expenses	3,599,828	
Employee Benefits	53,349,585	
Salaries and Wages	222,376,966	
VOICO		

Voted

OFFICE OF FRANCOPHONE AFFAIRS

Hon. Gilles Pouliot, Minister

DETAILS OF EXPENDITURE

Voted

Salaries and Wages (\$1,547,272)

Payments to Other Ministries (\$3,742): Accounts under \$44,000-3,742.

Less: Recoveries from Other Ministries (\$74,378): Finance, 52,311; Accounts under \$44,000—22,067.

Employee Benefits (\$307,193)

Payments for: Public Service Pension Fund, 115,867; Unemployment Insurance, 46,377; Unfunded Liability—Public Service Pension Fund, 51,277; Accounts under \$44,000—99,479.

Other Benefits: Accounts under \$44,000-9,018.

Payments to Other Ministries (\$211): Accounts under \$44,000-211.

Less: Recoveries from Other Ministries (\$15,036): Accounts under \$44,000—15,036.

Travelling Expenses (\$17,450)

Accounts under \$8,000-17,450.

Other Payments (\$1,083,293)

Materials, Supplies, etc. (\$352,598):

Management Board Secretariat, 79,086; Yorkville Press, 47,500; Accounts under \$44,000-254,173.

Less: Recoveries from Other Ministries (\$28,161): Accounts under \$44,000–28,161.

Grants, Subsidies, etc. (\$730,695):

Other (\$936,495):

Association Canadienne-Française de l'Ontario Provinciale, 124,500; Accounts under \$109,000-811,995.

Less: Recoveries from Other Ministries (\$205,800): Office Responsible for Women's Issues, 205,800.

PUBLIC ACCOUNTS, 1993-94

OFFICE OF FRANCOPHONE AFFAIRS — Concluded	
Total Other Payments	,083,293
Statutory (\$Nil)	
Minister's Salary (\$Nil)	
Hon. Gilles Pouliot April 1, 1993 to March 31, 1994	. Nil
Parliamentary Assistant's Salary (\$Nil)	
Gilles Bisson April 1, 1993 to March 31, 1994	. Nil

Summary of Expenditure

Total Expenditure, Office of Francophone Affairs	\$2,955,208
Other Payments	1,083,293
Travelling Expenses	17,450
Employee Benefits	307,193
Salaries and Wages	1,547,272
Voted	

MINISTRY OF HEALTH

Hon. Ruth Grier, Minister Hon. Shelley Wark-Martyn, Minister Hon. Karen Haslam, Minister

DETAILS OF EXPENDITURE

Voted

Salaries and Wages (\$492,113,332)

Temporary Help Services (\$12,808,902):

CDI Temporary Services Ltd., 50,498; CSL Hospital Services Ltd., 187,966; Constant Care Service, 134,662; Kelly Temporary Service Ltd., 99,925; M S Employment Consultants Ltd., 238,631; Management Board Secretariat, 10,585,424; Manpower Services, 50,873; Medical Placement Service, 137,147; Multicon, 60,776; Olsten Personnel, 52,662; Professional Nursing Kimberly Quality, 46,428; Profile Personnel Consultants, 112,913; Accounts under \$44,000—1,050,997.

Payments to Other Ministries/Agencies (\$3,257,576):

- Community and Social Services, 3,045,069; Management Board Secretariat, 206,882; Accounts under \$44,000—5,625.
- Less: Recoveries from Other Ministries/Agencies (\$5,866,465): Community and Social Services, 5,711,703; Ongwanada Hospital, 73,057; Accounts under \$44,000-81,705.

Employee Benefits (\$119,581,567)

- Payments for: Canada Pension Plan, 8,532,870; Dental Plan, 4,608,486; Employer Health Tax, 10,174,687; Group Life Insurance, 998,712; Long Term Income Protection, 5,938,934; Public Service Pension Fund, 34,422,013; Supplementary Health and Hospital Plan, 5,222,211; Unemployment Insurance, 16,525,070; Unfunded Liability—Public Service Pension Fund, 13,701,379.
- Other Benefits: Attendance Gratuities, 1,047,406; Death Benefits, 73,666; Early Retirement Incentive, 1,931,956; Maternity Leave Allowances, 1,798,162; Severance Pay, 6,528,911; Accounts under \$44,000–17,044.

Workers' Compensation Board, 8,196,914.

- Payments to Other Ministries/Agencies (\$1,069,807): Community and Social Services, 1,069,807.
- Less: Recoveries from Other Ministries/Agencies (\$1,206,661): Community and Social Services, 1,174,264; Accounts under \$44,000—32,397.

Travelling Expenses (\$ 7,952,594)

Hon. Ruth Grier, 4,708; Hon. S. Wark-Martyn, 7,810; Hon. K. Haslam, 526; L. O'Connor, 782; P. Wessenger, 1,589; M. Mottershead, 3,417; M. Decter, 6,711; C. A. Alexander, 16,513; J. D. Atcheson, 14,607; J. Bailey, 9,204; S. Beaubien, 17,132; V. Beckett, 13,150; L. Bell, 8,616; G. L. Bernardin, 17,886; W. F. Black, 9,685; L. A. Blande, 10,127; D. E. Bogart, 8,296; L. F. Bottos, 14,654; G. G. Brisson, 8,132; N. Brooks, 24,686; D. Brown, 11,102; P. F. Brown, 30,000; J. Browne, 12,536; P. W. Burgess, 11,574; B. T. Butler, 8,566; F. E. Cahoon, 10,366; D. M.

Campbell, 20,686; M. Carroll, 11,270; R.B. Cavanagh, 8,521; C. Comeau, 12,221; R.E. Cunningham, 10,442; R. M. Daly, 10,397; J. H. Danson, 10,654; M. Dongier, 8,571; H. A. Drouin, 10,790; M. C. Ducharme, 10,503; C. Dunne, 11,209; S. H. Egerton, 8,160; P. Emery, 9,615; L. Fabricius, 14,758; I. Farag, 12,848; D.W. Ferenc, 9,075; D.N. Fortin, 14,682; M.R. Fotherby, 10,181; L. Francis, 8,591; H. Gallinger, 9,773; M. M. Gerrie, 8,438; G. Gharakhanian, 8,569; J. Harmer, 8,493; J. F. H. Harvey, 9,592; C. F. Hayward, 15,294; B. Heath, 8,247; T. S. Horlor, 9,972; L. J. Hutchinson, 13,984; J. Inkster, 10,753; M. T. Irvine, 9,062; T. Jamieson, 9,005; M. J. Kennedy, 20,613; C. J. King, 8,559; P. R. Lachance, 9,574; M. D. Lacroix, 16,470; R. E. Landry, 13.059; S. Lane, 9.767; J. Leclerc, 8.063; E. Lediard, 13.807; M. F. LeFort, 11.551; J. Lemaire, 19,270; F. D. Loucks, 17,915; D. A. Lowry, 8,290; A. C. MacDonald, 13,577; R. MacMillan, 8,114; E. Mahood, 27,746; D. Majury, 11,986; P. E. Malcolmson, 13,393; M. Manji, 20,705; D. C. Margetts, 10,967; L. Massender, 9,683; J. B. McEwen, 11,418; M. C. McEwen, 15,545; C. A. McIntyre, 9,919; M. McKenna, 8,741; M. T. Miller, 10,664; A. Milne, 12,254; G. Monaghan, 19,689; K. A. O'Reilly, 13,085; D. L. O'Toole, 13,230; P. G. Palmer, 13,026; B. Patchett, 10,524; S. Pawlowicz, 9,056; J. Payne, 8,182; G. Peplinskie, 20,799; C. Persaud, 8,153; M. Peters, 19,874; N. B. Pippin, 9,423; J. Porter, 25,539; J. Pothier, 10,444; R. W. Quan, 15,878; G. Renlund, 14,418; J. Restall, 9,238; R. F. Rey, 10,366; W. K. Rowe, 10,394; M. Russell, 9,746; L. Rycai-Guillemette. 9,074; A. G. Schiratti, 11,061; A. Sehgal, 15,987; J. P. Shea, 8,334; M. E. Sinclair, 16,411; T. Skanthavarathan, 8,395; M. Sobota, 10,858; I. Spence, 9,925; D. T. Stuart, 15,213; L. E. Stump, 8,270; A. H. Sudds, 9,130; M. Tanguay, 39,430; R. Therrien, 8,081; D. Thibert, 14,424; B. Thompson, 22,920; M. Tremblay, 13,105; R. D. Tremblay, 8,510; E. J. Vandewall, 16,472; J. Wade, 10,569; W. L. Wells, 10,016; Accounts under \$8,000-6,476,964.

Other Payments (\$16,900,662,227)

Materials, Supplies, etc. (\$188,683,600):

- AD Technologies Inc., 49,730; ADCOM Electronics Limited, 90,498; ADI Diagnostics Inc., 122,520; The AMS Group, 58,149; AMSCO Canada, 386,531; The ARA Consulting Group Inc., 309,033; ASK Computer Systems (Canada) Ltd., 84,000; Abbott Laboratories Ltd., 651,571; Addiction Research Foundation, 88,903; Advanced Computer Technology, 48,861; Aladdin Synergetics Inc., 282,887; F. Ali, 54,368; Alliance Computers Inc., 121,728; Allied Medical Instruments Inc., 255,267; Allseating Corporation, 205,974; Almonte General Hospital, 58,169; Amanda Graphics, 91,193; Anchor Textiles, 57,995; D. Anderson, 73,351; Apex Woodworking Company Inc., 186,911; Astral Scientific, 206,921; Atech Microcomputers, 99,516; J. D. Atcheson, 81,997; Ault Foods Ltd., 561,458;
- Babbco Office Services Ltd., 45,748; J. Bacon, 79,221; A. Bagheri, 47,074; Baker and McKenzie, 625,589; G. Balkansky, 75,495; Bank of Montreal, 52,622; Baxter Corporation, 433,078; M. Bay, 136,239; Beatrice Foods Inc., 458,696; Becton, Dickinson Canada Inc., 170,261; Bell and Howell Ltd., 58,173; Bell Canada, 60,016; Bell Phonecentre, 4,241,610; Belleville General Hospital, 50,000; Bellingham Computer, 97,198; B. Benda, 77,132; E. Berger, 57,815; Bio-Rad Laboratories (Canada) Ltd., 49,305; S. M. Blasing, 52,786; Blue Eyes Productions, 70,719; Bluewater Industrial and Commercial, 52,032; Board of Ophthalmic Dispensers, 53,698; Boarding out Patients Account, 212,933; M. N. Bojkovic, 74,624; Borsa Wholesale, 56,420; Brockville, Corporation of the City of, 46,441; Brockville General Hospital, 76,700; Brockville Medical Associates, 272,936; Brockville P.U.C., 45,407; Bronson Painting and Contracting, 64,750; S. Brook, 64,083; L.S. Brown, 49,083; Browning Ferriss Industries, 96,611; Burgess Computer Services Inc., 126,087; Burgess Wholesale Ltd., 176,644;
- CCS Computer Cable Systems Inc., 275,719; CENTRA Gas Ontario Inc., 481,920; CGI Information Systems and Management Consultants Inc., 51,857; CP Express and Transport 93,480; CRC Communications Limited, 88,789; CSL Hospital Services Ltd., 251, 746; The Cambridge Towel Corporation, 47,113; Canada News Wire, 77,962; Canada Post Corporation, 3,231,569; Canadian Corps of Commissionaires, 436,773; The Canadian Council on Health Facilities, 64,459; Canadian Helicopters; 9,458,777; Canadian Institute for Health Information, 56,583; Canadian Institute of Law and Medicine, 50,590; Canadian Tire Corporation Ltd., 49,188; Canebsco Subscription Services Ltd., 172,495; L. Canella, 44,936;

Cantel Inc., 168,437; Capital Beef Corporation, 108,532; Cardinal Couriers Ltd., 46,354; Cassidy's Ltd., 120,522; Centennial Hospital Linen Services, 313,733; Central Gas Ontario, 304,196; Centre for Evaluation of Medicine, 200,000; C. Chamberlain, 89,378; Charles J. Coon and Associates, 57,200; Children's Hospital of Eastern Ontario, 80,007; Chiropractic Review Committee, 223,246; J. Chmara, 95,746; Chrysler Canada Ltd., 71,891; Chubb Security Systems, 130,485; Clarke Institute of Psychiatry, 572,910; Clearview Turkey Farms (Malton) Ltd., 45,935; D. Cochrane, 65,986; College of Nurses of Ontario, 111,422; College of Physicians and Surgeons of Ontario, 1,090,808; Colourfile, 51,697; Compugen Systems Ltd., 3,537,313; Computer Media Group, 45,403; Computerised Learning Centre of Canada, 52,820; Connaught Laboratories Ltd., 159,525; Consumers Gas System, 1,451,238; J. P. Cooper, 62,340; Coopers and Lybrand Consulting Group, 77,660; Corporate Foods Ltd., 81,440; Corrigan Instrumentation Services Ltd., 66,690; Crang and Boake Inc., 192,861; I. Crawford, 106,783; Crestline Coach Ltd., 2,515,772; Crosbie Leroy Watler, 44,792; Cryston Computer Systems, 52,353;

- D and R Electronics Company Ltd., 50,030; I. Dain, 118,390; Dale Intermediaries Ltd., 653,478; D.
 Damore, 57,761; Data Business Forms, 1,716,436; Data General (Canada) Inc., 86,484;
 Deacon Taws Friend, 48,841; Delta Chelsea Inn, 47,892; Department of Communications, 200,215; Derry Foods Ltd., 421,342; Diagnostic Chemicals Ltd., 70,934; Dictaphone Canada Ltd., 182,081; Digital Equipment of Canada Ltd., 843,158; S. D'Ippoliti, 46,970; Diversey Inc., 140,597; B. J. Dobson, 73,670; Dorey and Crossley Communications, 44,342; Douwe Egberts Food Service Ltd., 137,599; Drug Trading Company Ltd., 453,337; V. Duff, 100,563;
- E.B. Looseleaf Inc., 50,554; EPR Equipment Planning Association Ltd., 100,117; East York Health Unit, 73,118; Eco-Shred Ltd., 58,431; Edgecombe Group Inc., 150,120; Edwards-Phillips-Edwards Consultants Systems, 147,261; R. V. Eliosoff, 89,726; Elizabethtown, Township of, 57,000; Ellis-Teichman Communications Ltd., 327,359; A. El-Zaibak, 46,242; Emmons and Mitchell Construction Ltd., 53,212; Ericsson Communications Canada, 2,552,489; Ernst and Young, 185,016; M. Esquivel, 62,493; European Quality Meats and Sausages, 97,209; Excelcom-Translex, 96,587;
- Farr and Fuss Lincoln-Mercury Sales Ltd., 63,085; Faxon/SMS Canada, 160,348; Fisher Scientific Ltd., 432,974; Fitting Words Inc., 45,775; Fitzsimmons Food Service Ltd., 59,382; Flanagan Sales and Distribution Ltd., 136,321; Fleeting Glimpse Productions Inc., 146,307; Ford Motor Company of Canada, 499,614;
- GB Catering Limited, 140,545; GK Chemical Specialities Company Ltd., 44,860; G. N. Johnston Equipment Company Ltd., 141,843; GSA Consulting Group Inc., 272,376; GSI International Group, 176,322; Galtee Meats Ltd., 56,913; General Electric Canada Ltd., 534,420; General Motors of Canada Ltd., 64,906; George Brown College of Applied Arts and Technology, 186,834; G. Gharakhanian, 169,402; Global Medical Products Inc., 60,992; Global Upholstery Company Ltd., 150,052; Globe Graphic Communications Inc., 112,164; A. Goldwater, 82,395; Gordon Food Service, 88,192; Government Pharmacy Account, 4,004,836; Grand and Toy Ltd., 435,620; Gray Communications Group, 63,800; Green-Eclipse, 55,243; Green Shield Canada, 11,251,461; S. Griffin, 57,443;
- HECO, 60,819; H I R A Ltd., 91,369; A. Hackett, 66,546; Hamilton Hydro Electric System, 475,615;
 Hamilton, Regional Municipality of, 98,436; Harp Ceramics and Gifts, 125,578; K. J. Harrison, 79,475; Harry Linley Inc., 46,192; Y. He, 54,318; Health Care Management Group, 78,545;
 Hewlett-Packard (Canada) Ltd., 261,196; Hickeson-Langs Supply Company, 1,115,380; L. Hicks, 45,527; D. Hiltz, 118,773; Hoechst Roussel Canada Inc., 548,827; Hoffmann-Laroche Ltd., 50,363; Holocene Management Consulting Ltd., 48,305; Honeywell Ltd., 76,292; L. Horak, 47,874; Hosie and Brown Auto Electric Ltd., 73,173; Hospital for Sick Children, 87,125; S. G. Houtman, 79,927; Hurley Brothers Ltd., 49,260; Huronia District Hospital, 307,968; Huronia Office Services Ltd., 49,839; Hutchinson Smiley Limited, 68,058; Hydro Electric Power Commission of Ontario, 473,346;

- IMS America Ltd., 103,175; Imperial Oil, 1,354,979; Infohouse Systems Inc., 52,793; Ingram and Bell Inc., 209,100; Innova Envelope, 57,509; Integral, 324,378; Integrated Systems Engineering, 54,256; Inter-City Papers Limited, 319,675; Inter Medico, 69,865; Intersolv, 45,200; Itsolutions, 57,141;
- J. Jaffary, 48,542; James Apostle Consultants, 90,743; Janssen Pharmaceutical Inc., 779,277; C. Johansen, 47,329; Johns Scientific, 83,806; Johnstone and Adams Graphics, 234,069; C. L. Jones, 85,930; A. Jordan, 44,181;
- KPMG Management Group, 101,834; R. Kakar, 53,514; O. Kassim, 52,360; Kendall Canada, 68,436; L. J. Kennedy, 107,201; Kerzner Papazian MacDermid Tremayne Lloyd, 66,809; Key Direct Marketing Services, 45,955; Key-Tech Data Centres Ltd., 44,101; Kildair Service Ltd., 49,286; Kingston General Hospital, 565,915; Knoll North America Corporation, 832,345; Knowledgeware Inc., 56,678; Kodak Canada Inc., 56,353; D. Krstich, 74,327; Z. Krysl, 54,550; E. Kudryn, 58,521; M. Kugelmass, 56,874;
- L.A. Hamilton and Associates, 47,932; Laidlaw Waste Systems Ltd., 161,575; Lancaster-Datamark, 52,948; Landis and Gyr Powers Ltd., 165,292; Larry's Asphalt Paving Company Ltd., 60,618; Lasersave, 69,153; N. Lee, 88,486; Lighting Dimensions Ltd., 123,861; Lindquist Avey MacDonald Baskerville, 304,655; Linktek Corporation, 92,027; London Hospital Linen Service Inc., 582,090; London Hydro, 360,113; London Intercommunity Health Centre, 82,058; A. Luczak, 48,322;
- MDS Laboratories, 133,623; MFP Technology Services Ltd., 154,440; Manufacturer Finance Programs Ltd., 136,488; Maple Leaf Food Service, 466,387; M. Matsui, 96,348; Maurice Laporte Approved Home, 73,921; J. McCready, 49,700; McCutcheon Business Forms Ltd., 55,050; McElhanney Geosurveys Ltd., 134,188; M. McElwain, 78,643; McMaster University, 2,960,901; Media Buying Services Ltd., 3,529,977; Mediareach Inc., 52,734; Medical Mart Supplies Ltd., 71,467; Medigas Inc., 45,362; Memorex Telex Inc., 150,489; Mercanti Auto Body (Mercanti 1990) Ltd., 49,850; H. Merskey, 95,228; Metal Craft Manufacturing Ltd., 59,662; Metropol Security, 127,963; Michelin, 51,266; The Michener Institute, 159,850; Microage Computer Stores, 121,082; Microbix Biosystems Inc., 103,098; Microfilm Equipment Services Ltd., 98,769; Miles Canada Inc., 80,549; A. Miller, 84,681; Millipore (Canada) Ltd., 238,171; Ministries: Attorney General, 2,827,050; Finance, 369,707; Housing, 45,424; Management Board Secretariat, 14,308,046; Natural Resources, 677,621; Solicitor General and Correctional Services, 778,646; Transportation, 91,457; Mirola Plastics Ltd., 56,662; Mitel Corporation, 130,731; Modular Telephone Interface Ltd., 232,340; L. Monti, 76,849; Morgan Scott Group, 211,457; Motorola Limited, 433,860; L. Moy, 56,640;
- National Computer Systems, 78,620; Nedco Ontario, 68,544; Netcorp System Consulting, 56,804; Newcombe Design Association, 64,407; Niagara Info-Train Systems Ltd., 126,547; Nielsen and Associates, 48,204; Nipissing Area Joint Hospitals Laundry Inc., 402,114; Nipissing Food Services, 75,320; Noack and Hanmer Ltd., 79,560; North Associates Canada Ltd., 46,065; North Bay Civic Hospital, 139,841; North Bay Hydro, 221,083; Northern Telephone Ltd., 50,008; Norwich Packers Ltd., 99,533;
- O-Two Systems International Inc., 323,630; J. J. O'Doherty, 76,917; Oetker Ltd., 50,205; Office Equipment Company of Canada Ltd., 447,701; Olympic Foods, 106,331; Omega Systems Group Inc., 228,730; Ontario College of Pharmacists, 44,773; Ontario Hospital Association, 285,414; Ontario Hydro, 430,768; Ontario March of Dimes, 91,747; Open Visions, 103,509; Optometry Review Committee, 65,670; Orapro Consulting Inc., 96,915; Ortho Diagnostic Systems, 161,988; Ottawa, Regional Municipality of, 181,688; Oxy-Med (Lindsay) Ltd., 120,101;
- PMI Food Equipment, 49,018; Paragon Protection Ltd., 159,796; W. D. Parker, 67,947; Parkview Emergency Services Ltd., 671,320; Parry Sound District General, 78,600; Paterson MacDougall, 91,403; L. Peltz, 57,687; Penetanguishene Water and Light, 315,218; C. Pepin,

106,533; Performer Payroll Services Ltd., 81,844; Petro Canada Products Inc., 190,449; S. Pinnock, 54,455; Pitney-Bowes of Canada Ltd., 291,449; Plunkett Communications Inc., 54,106; Point to Point Communications, 222,888; Polytarp Products, 73,244; Port Arthur Clinic, 54,391; Positron Industries Inc., 138,382; Postage by Phone, 454,690; E. Powell, 177,185; Pre-Eng Contracting Ltd., 943,631; Pro-Install Multisystems Inc., 108,493; Pro-Scan Inc., 57,535; Protek Fibrebodies Ltd., 240,917; J. D. Proud, 63,133; Psychiatry On-Call Group, 310,241; Purolater Courier Ltd., 474,286; Pursuit Consulting Group Inc., 61,341;

- QSI Medical Corporation, 369,649; Quadrants Office Concepts Inc., 507,627; Quality Life Services Inc., 48,139; The Quartex Corporation, 561,443; Quebecor Printing, 93,899; Queen's University, 811,766;
- R and D Group, 133,200; RBJ Health Management Associates, 92,482; RX Research Inc., 59,629;
 Receiver General for Canada, 299,225; Reed Stenhouse Ltd., 428,292; Reginald Bennett International Inc., 80,334; M. Reilly, 49,409; Reliable Data Entry Services, 264,676; Roma Printing Limited, 45,967; G. Romaniuk, 44,665; Joe Rose Service Ltd., 49,045; Roussel Canada Inc., 44,891; Rowland Auto Electric, 360,663; Roxon Medi-Tech Ltd., 130,856; Royal York Hotel, 185,277;
- SCL Imaging Group Ltd., 58,911; SPS Computing Consultants, 111,194; Safety Supply Canada, 49,342; St. Joseph Printing Limited, 72,833; St. Joseph's Health Centre, 280,097; St. Joseph's Hospital, 220,247; St. Thomas P.U.C., 1,429,141; St. Vincent de Paul Hospital, 103,377; Sandoz Canada Inc., 71,264; C. Savage, 47,530; Savin Canada Inc., 606,828; Scarborough Colour Laboratories Ltd., 53,574; K. A. Scott, 200,006; Scott Paper Limited., 51,976; D. G. Scroggie, 60,312; Sealcraft Inc., 113,657; Security Card Systems, 334,540; D. Seevaratnan, 46,471; P. Seymour, 49,927; S. Shaul, 75,071; R. Shaw, 46,488; Shell Canada Products Ltd., 469,592; H. Shuster, 49,405; Sigma Medical Company, 48,402; L. Sipos, 60,011; D. Smith, 71,909; T. Smith, 71,148; O. Snajdr, 89,069; Joseph Sommerfreund, 83,580; L. Soucy, 51,732; A. Spudas, 70,199; Starsoft Inc., 103,655; J. Stastna, 80,873; Strano Food Ltd., 669,826; W. Sulis, 45,563; Summit Food Distributors Inc., 61,679; Sunoco Inc., 204,966; Sunspun Food Services, 180,349; Susan Izumi Consulting Limited, 65,516; J. A. Sutherland, 68,366; Swail Group Inc., 68,019; Swish Maintenance Ltd., 90,014; Synerlogic Inc., 92,702; Syva Canada, 372,334;
- TLW Enterprise Inc., 88,775; Teknion Furniture Systems, 416,372; Telecom Computer Products, 456,119; Therma-Tray Canada Inc., 45,649; Thorn Press Ltd., 294,924; Thunder Bay Communications, 255,580; Thunder Bay, Corporation of the City of, 150,287; Thunder Bay Hydro, 230,829; Tie Communications Canada Inc., 44,138; Timbro Refrigerated Structures Inc., 62,301; Time Group of Companies, 55,328; To The Point Office Consultants Inc., 92,750; Toronto, City of, 892,424; Toronto Hospitals' Postgraduate Payroll Association, 587,584; Toronto Hydro, 949,145; Towne Cartage Ltd., 48,945; Trane Service Agency, 147,000; Transit Windsor, 63,192; Transitional Council of the College of Dietitians of Ontario, 44,096; Z. S. Tretina, 84,791; True Copy Data Systems Ltd., 249,485;
- Ungermann-Bass, 603,670; The Uniform Group, 59,605; Union Gas Company of Canada Ltd., 866,435; Unipath Inc., 160,035; Unique Envelope Inc., 98,787; Unisource Canada Inc., 157,547; Unisys Canada Inc., 138,355; University Hospital, 355,985; University of Manitoba, 47,392; University of Ottawa, 694,950; University of Toronto, 94,825; University of Waterloo, 130,380; University of Western Ontario, 4,771,193;
- VWR Scientific, 173,145; Vickers and Benson Advertising Ltd., 759,436; Vision Systems Inc., 120,902; Vive Communications Ltd., 130,000; Voyageur Airways, 3,225,116;
- WESCO Distribution, 62,434; Wallac Canada Inc., 96,941; Ward Associates, 78,400; Waterloo, Regional Municipality of, 145,425; Westburne Supply, 160,573; Weston Bakeries Ltd., 71,329; Whitby Hydro Electric Commission, 301,654; Whitby Resocialization Program, 250,480; D. M. Wickware, 44,911; Williams Communication Services Ltd., 81,359; J. Wilson, 46,920; Windsor

P.U.C., 45,587; P. C. Wizards, 46,760; G. H. Wood and Wyant Inc., 60,929; Wintclean Air Ltd., 66,690; Winvalley Contracting, 60,888; Woodbine Laundry, 51,794;

Xerox Canada Ltd., 517,017;

1003019 Ontario Corporation, 49,464; 1016827 Ontario Ltd., 73,800; 883860 Ontario Ltd., 4,134,316;

Accounts under \$44,000-31,378,461.

Less: Recoveries from Other Ministries/Agencies (\$1,306,059):

Beechgrove Regional Children's Centre, 89,506; Metro Toronto Forensic Services, 164,173; Ministries: Community and Social Services, 207,417; Economic Development and Trade, 356,378; Management Board Secretariat, 230,986; Ongwanada Hospital, 185,854; Accounts under \$44,000-71,745.

Grants, Subsidies, etc. (\$16,771,978,627):

Clinical, Applied, Operational and Other Health Research (\$14,563,082):

Addiction Research Foundation, 2,526,591; Health Resources Development, 4,365,052; Ontario Cancer Treatment and Research Foundation, 4,692,364; Ontario Mental Health Foundation, 2,979,075.

Health Resources Development Plan and Profesional Relations (\$21,265,231):

Grants (\$19,142,710):

Canadian Co-ordinating Office for Health and Technology, 375,443; College of Mid-wives of Ontario, 153,600; Health Resources Development Fund, 15,942,658; Ministry of Community and Social Services, 410,850; Ontario Prevention Clearing House, 124,342; Transitional Council of the College of Dietitians of Ontario, 333,444; University of Toronto, 465,700; Accounts under \$109,000—1,336,673.

Loans (\$2,122,521):

Transitional Council of the College of Dietitians of Ontario, 2,122,521.

Operations of Hospitals (\$7,348,801,742):

Ajax, Ajax and Pickering General, 25,895,036; Alexandria, Glengarry Memorial, 5,220,960; Alliston, Stevenson Memorial, 8,334,252; Almonte, Almonte General, 5,424,676; Arnprior, Arnprior and District Memorial, 8,335,421; Atikokan, Atikokan General, 3,242,038; Barrie, Royal Victoria, 48,958,908; Barry's Bay, St. Francis Memorial, 4,757,483; Belleville, Belleville General, 52,453,119; Blind River, St. Joseph's General, 5,960,722; Bracebridge, South Muskoka Memorial, 12,785,943; Brampton, Peel Memorial, 84,771,633; Brantford, Brantford General, 46,764,937; St. Joseph's, 16,245,166; Brockville, Brockville General, 19,280,538; St. Vincent de Paul, 10,340,726; Burlington, Joseph Brant Memorial, 52,480,368; Cambridge, Cambridge Memorial, 42,564,716; Campbellford, Campbellford Memorial, 8,168,020; Carleton Place, Carleton Place and District Memorial, 4,537,999; Chapleau, Chapleau General, 3,305,326; Chatham, Public General, 32,458,443; St. Joseph's, 20,420,854; Chesley, Chesley and District Memorial, 2,117,093; Clinton, Clinton Public, 5,686,828; Cobourg, Cobourg District General, 12,048,200; Cochrane, Lady Minto, 7.377,410: Collingwood, General and Marine, 13.125,393; Cornwall, Cornwall General, 21,497,230; Hôtel Dieu, 26,840,385; Deep River, Deep River, 3,862,338; Dryden, Dryden District General, 8,786,937; Dunnville, Haldimand War Memorial, 7,262,419; Durham, Durham Memorial, 3,167,199; Elliot Lake, St. Joseph's General, 11,440,664; Englehart, Englehart and District, 3,296,928; Espanola, Espanola General, 5,350,389; Exeter, South Huron, 3,836,237; Fergus, Groves Memorial Community, 9,166,154; Fort Erie, Douglas Memorial, 8,350,876; Fort Frances, Riverside Health Care Facility, 14,810,323; Geraldton, Geraldton District, 5,686,654; Goderich, Alexandra Marine and General, 11,123,083; Grimsby, West Lincoln Memorial, 10,911,703; Guelph, Guelph General, 29,639,664; St. Joseph's, 26,027,110; Hagersville, West Haldimand General, 6,952,727; Halton Hills,

Georgetown and District Memorial, 11,930,543; Hamilton, Chedoke-McMaster, 151,213,622; Hamilton Civic, 214,120,606; St. Joseph's, 141,335,213; St. Peter's, 22,041,843; Hanover, Hanover and District, 8,857,599; Hawkesbury, Hawkesbury and District General, 11,686,346; Hearst, Notre Dame, 8,490,830; Hornepayne, Hornepayne Community, 2,549,683; Huntsville, Huntsville District Memorial, 13,741,898; Ingersoll, Alexandra, 8,907,700; Iroquois Falls, Anson General, 4,856,294; Kapuskasing, Sensenbrenner, 9,754,294; Kemptville, Kemptville District, 5,391,732; Kenora, Lake-ofthe-Woods, 16,103,139; Kincardine, Kincardine and District General, 6,410,105; Kingston, Hôtel Dieu, 53,199,857; Kingston General, 112,439,781; St. Mary's-of-the-Lake, 20,185,371; Kirkland Lake, Kirkland Lake and District, 13,050,416; Kitchener, Freeport, 26,889,971; Kitchener-Waterloo, 81,661,322; St. Mary's General, 40.570.277: Learnington, Learnington District Memorial, 14.362,027; Lindsay, Ross Memorial, 26,914,908; Listowel, Listowel Memorial, 7,316,860; Little Current, Manitoulin Health Centre, 8,327,185; London, Parkwood, 29,323,373; Parkwood, 1,991,195; St. Joseph's Health Centre, 116,041,256; St. Mary's, 11,961,367; University, 110,951,148; Victoria, 194,065,111; Manitouwadge, Manitouwadge General, 2,515,499; Marathon, Wilson Memorial General, 2,801,255; Markdale, Centre Grey General, 4,326,354; Markham, Markham Stouffville, 40,188,814; Matheson, Bingham Memorial, 3,381,689; Mattawa, Mattawa General, 3,425,464; Meaford, Meaford General, 6,385,604; Midland, Huronia District, 14,580,228; Milton, Milton District, 13,019,945; Mississauga, Credit Valley, 83,018,166; Mississauga, 91,341,810; Moosonee, James Bay General, 6,584,730; Mount Forest, Louise Marshall, 4,461,592; Napanee, Lennox and Addington County General, 8,749,798; New Liskeard, Temiskaming, 12,774,177; Newbury, Four Counties General, 5,176,905; Newcastle, Bowmanville Memorial, 16,357,861; Newmarket, York County, 54,720,873; Niagara Falls, Greater Niagara General, 42,059,765; Niagara-on-the-Lake, Niagara-on-the-Lake General, 3,104,639; Nipigon, Nipigon District Memorial, 3,824,986; North Bay, North Bay Civic, 27,390,731; North Bay, St. Joseph's General, 21,726,493; Oakville. Oakville-Trafalgar Memorial, 47,432,825; Orangeville, Dufferin Area. 17,470,618; Orillia, Orillia Soldiers' Memorial, 32,879,234; Oshawa, Oshawa General, 104,742,683; Ottawa, Childrens' Hospital of Eastern Ontario, 62,751,370; Elisabeth Bruvère Health Centre, 20.758,371; Hôpital Montfort, 31,330,901; Ottawa Civic, 190,458,906; Ottawa General, 110,334,669; Perley, 12,439,123; Queensway-Carleton, 37,231,133; Riverside, 36,919,536; Royal Ottawa Rehabilitation Unit, 17,688,515; Salvation Army Grace General, 24,361,426; St. Vincent, 36,748,444; Owen Sound, Grey Bruce Regional Health Centre, 51,901,234; Palmerston, Palmerston General, 4,655,905; Paris, Willett, 7,387,360; Parry Sound, Parry Sound General, 11,924,615; St. Joseph's, 4,759,271; Pembroke, Pembroke Civic, 12,394,877; Pembroke General, 16,145,555; Penetanguishene, Penetanguishene General, 8,416,801; Perth, Great War Memorial, 8,514,438; Peterborough, Peterborough Civic, 51,687,403; St. Joseph's General, 32,579,060; Petrolia, Charlotte Eleanor Englehart, 7,939,738; Picton, Prince Edward County Memorial, 7,760,376; Port Colborne, Port Colborne General, 10,303,516; Port Hope, Port Hope and District, 5,632,399; Red Lake, Margaret Cochenour Memorial, 4,168,540; Renfrew, Renfrew Victoria, 10,129,762; Richmond Hill, York Central, 43,810,632; St. Catharines, Hotel Dieu, 41,935,796; St. Catharines General, 49,928,794; Shaver Hospital for Chest Diseases, 10,474,180; St. Mary's, St. Mary's Memorial, 5,099,149; St. Thomas, St. Thomas Elgin General, 38,883,192; Sarnia, Sarnia General, 38,915,173; St. Joseph's, 41,536,473; Sault Ste. Marie, Plummer Memorial Public, 40,747,203; Sault Ste. Marie General, 33,201,300; Scugog, Community Memorial, 5,996,335; Seaforth, Seaforth Community, 4,636,517; Simcoe, Norfolk General, 20,892,010; Sioux Lookout, Sioux Lookout General, 4,737,430; Smiths Falls, Smiths Falls Community, 14,385,261; Smooth Rock Falls, Smooth Rock Falls, 2,997,738; Southampton, Saugeen Memorial, 4,590,742; Stratford, Stratford General, 32,955,163; Strathroy, Strathroy Middlesex General, 13,211,919; Sturgeon Falls, West Nipissing General, 10,337,960; Sudbury, Laurentian, 48,938,028; Sudbury General, 47,220,054; Sudbury Memorial, 38,135,035; Terrace Bay, McCausland, 3,283,288; Thornhill, Vaughan Glen, 3,586,200; Thunder Bay, General Hospital of Port Arthur, 31,446,334; Hogarth-Westmount, 14,118,782; McKellar General, 47,243,974; St. Joseph's General,

26,182,875; Tillsonburg, Tillsonburg, District Memorial, 14,738,384; Timmins, Porcupine General, 8,114,471; St. Mary's General, 26,732,781; Timmins District, 2,665,151; Toronto, Baycrest, 34,798,371; Bloorview Children's, 11,055,006; Casey House Hospice, 2.848.939: Central, 17.808.104: Clarke Institute of Psychiatry, 29.936.873; Doctors', 36.316.551: Donwood Institute, 5.525.599; East General, 100.547,930; Etobicoke General, 56,721,476; Hillcrest, 5,959,938; Hospital for Sick Children, 198,981,427; Hugh MacMillan Medical Centre, 14.736,513; Humber Memorial, 43,348,492; Lyndhurst, 9,141,795; Mount Sinai, 116,053,372; North York Branson, 54,196,260; North York General, 78.076.220; Northwestern General, 38.388.883; Orthopaedic and Arthritic, 15,828,916; Princess Margaret, 65,335,146; Providence, 22,740,041; Queen Elizabeth, 48.519.544: Queensway General, 43.699.698; Riverdale, 44.598.043; Runnymede Chronic Care, 7,645,086; St. Bernard's Convalescent, 2,275,384; St. John's Rehabilitation, 12,387,906; St. Joseph's Health Centre, 97,274,191; St. Michael's, 144,913,126; Salvation Army Grace, 10,638,765; Scarborough Centenary, 92,609,392; Scarborough General, 94,682,864; Scarborough Grace General, 50,093,964; Sunnybrook Medical Centre, 198,354,543; Toronto Hospital Corporation, 371,135,957; Wellesley, 109,865,527; West Park, 37,001,459; Women's College, 67,791,988; York Finch General, 44,141,951; Trenton, Trenton Memorial, 17,253,361; Uxbridge, Cottage, 5,450,121; Walkerton, County of Bruce General, 8,436,339; Wallaceburg, Sydenham District, 9,980,321; Wawa, Lady Dunn General, 3,688,402; Welland, Welland County General, 38,977,295; Whitby, Whitby General, 12,254,653; Wiarton, Bruce Peninsula Health Services, 5.038.426; Winchester, Winchester District Memorial, 11.704.499; Windsor, Hôtel Dieu of St. Joseph, 56,103,032; Metropolitan General, 47,168,105; Salvation Army Grace, 39,512,116; Western Hospital Centre, 52,486,753; Wingham, Wingham and District, 8,637,344; Woodstock, Woodstock General, 24,881,664; Accounts under \$109,000-95,665.

Operation of Related Facilites (\$365,819,873):

Belleville, Belleville General Hospital, 530,400; Brampton, Peel Memorial Hospital, 556,000; Brantford, Lansdowne Children's Centre, 858,878; Cambridge, Cambridge Memorial Hospital, 303,200; Chatham, Kent County Children's Treatment, 1,348,825; St. Joseph's Hospital, 151,389; Cobourg, Sidbrook Private Hospital, 1,360,566; Cornwall, Cornwall General Hospital, 513,100; Guelph, Homewood Health Centre, 22,137,282; Hamilton, Chedoke-McMaster Hospital, 284,281; Kapuskasing, Sensenbrenner Hospital, 369,576; Kingston, Institute of Psychotherapy, 674,143; Kingston General Hospital, 383,400; Kitchener, Kitchener-Waterloo Hospital, 296,200; Rotary Children's Centre, 1,946,412; Lakefield, Lakefield Private Hospital, 335,740; London, Grace Villa, 2,443,988; Thames Valley Child Centre, 3,438,574; Victoria Hospital, 1,030,362; Mississauga, Erinoak Children's Treatment Centre, 2,590,110; Mississauga Hospital, 1,041,793; Moosonee, Moose Factory General Hospital, 4,138,699; New Liskeard, Temiskaming Hospital, 109,155; Newmarket, York County Hospital, 376,700; Niagara Falls, Greater Niagara General Hospital, 300,900; North Bay, North Bay Civic Hospital, 179,286; Oshawa, Grandview Children's Treatment Centre, 1,472,553; Oshawa General Hospital, 229,100; Ottawa, Canadian Blood Agency, 91,126,889; Canadian Hospital Association, 316,341; Children's Hospital of Eastern Ontario, 378,086; Elisabeth Bruyère Health Centre, 120,994; Lamontagne and Associates, 209,778; National Defence Medical Centre, 9,077,499; Ottawa Children's Treatment Centre, 2,183,801; Ottawa General Hospital, 640,953; Royal Ottawa Hospital, 24,017,618; St. Vincent Hospital, 133,500; Penetanguishene, Beechwood Private Hospital, 543,083; Penetanguishene General Hospital, 197,680; Perth, Wiseman's Private Hospital, 1,053,939; Peterborough, Five Counties Children's Treament Centre, 1,790,289; Peterborough Civic Hospital, 386,100; Richmond Hill, York Central Hospital, 169,100; St. Catharines, Niagara Peninsula Children's Centre, 1,622,854; Niagara Peninsula Rehabilitation, 3,791,700; Sarnia, Sarnia and District Children's Centre, 1,341,613; Sault Ste. Marie, Plummer Memorial Public Hospital, 244,061; Rotary Children's Centre, 732,378; Sault Ste. Marie General Hospital, 110,548; Sioux Lookout, Nursing Stations, 1,094,899; Sioux Lookout Federal Hospital, 3,633,099; Sudbury, Laurentian Hospital, 302,305; Sudbury Algoma Hospital, 6,493,405;

Thornhill, Shouldice Hospital, 3,102,589; Thorold, Maplehurst Hospital, 1,184,030; Thunder Bay, Accueil Francophone de Thunder Bay, 603,422; George Jeffrey Centre, 1,028,700; Timmins, Cochrane Temiskaming Association, 646,258; Toronto, Bellwood Health Services Incorporated, 1,386,699; Centre Médico-Social Communautaire, 402,434; Dewson Private Hospital, 891,384; Don Mills Surgical Unit Limited, 1,096,110; Hospital for Sick Children, 1,296,640; Hugh MacMillan Medical Centre, 1,873,493; Humber Memorial Hospital, 167,311; J.P.P.C. Secretariat, 400,000; M.O.R.E., 1,529,100; North York General Hospital, 1,033,100; Ontario Cancer Treatment and Research Foundation, 132,558,356; Ontario Hospital Association, 2,724,236; Ontario Prevention Clearinghouse, 165,000; St. Joseph's Infirmary, 1,252,932; Scarborough Centenary Hospital, 258,765; Scarborough General Hospital, 178,000; Sunnybrook Medical Centre, 507,914; Toronto Rehabilitation Centre, 5,447,100; University of Toronto Eye Bank, 392,369; 570081 Ontario Ltd., (Institute of Traumatic Restorative Surgery), 303,368; Welland, Welland County General Hospital, 729,976; Windsor, Children's Rehabilitation Centre of Essex, 993,037; Remedial Speech Children's Treatment Centre, 249,097; Winnipeg, Canadian Organ Replacement Registry, 113,700; Woodstock, Woodstock General Hospital, 250,200; Woodstock Private Hospital, 690,950; Accounts under \$109,000-1,250,479.

Grants to Compensate for Municipal Taxation (\$4,062,600): Toronto Hospital Corporation, 129,500; Accounts under \$109,000—3,933,100.

Clinical Education (\$193,764,189):

Fort Frances, Riverside Health Care, 150, 309; Hamilton, Chedoke-McMaster Hospital, 19,704,394; Hamilton Civic Hospital, 1,356,812; McMaster University, 3,950,692; St. Joseph's Hospital, 1,101,634; Kenora, Lake-of-the-Woods Hospital, 183,957; Kingston, Hôtel Dieu Hospital, 2,752,822; Kingston General Hospital, 13,518,694; Queen's University, 1,058,442; London, St. Joseph's Health Centre, 6,261,121; University Hospital, 6,364,566; University of Western Ontario, 1,269,931; Victoria Hospital, 11,988,497; Mount Brydges, Southwest Middlesex Health Centre, 544,131; North York, North York Branson Hospital, 124,773; North York General Hospital, 360,131; Ottawa, Children's Hospital of Eastern Ontario, 18,345,419; Elisabeth Bruyère Health Centre, 1.002.233; Ottawa Civic Hospital, 2,131,162; Ottawa General Hospital, 2,005,848; Royal Ottawa Rehabilitation Unit, 517,890; University of Ottawa, 2,368,903; Thunder Bay, McKellar General Hospital, 250,082; Toronto, Clarke Institute of Psychiatry, 951,921; College of Nurses of Ontario, 242,700; Doctors' Hospital, 141,631; Hospital for Sick Children, 2,233,453; The Michener Institute, 10,442,174; Mount Sinai Hospital, 1,772,570; Ontario Cancer Treatment and Research Foundation, 1,846,316; Princess Margaret Hospital, 674,214; St. Michael's Hospital, 2,232,402; Sunnybrook Medical Centre, 2,532,686; Toronto Hospital Corporation, 9,206,883; Toronto Hospital Postgraduate Payroll Association, 54,899,573; University of Toronto, 4,814,005; Wellesley Hospital, 1,748,146; Women's College Hospital, 1,062,166; Accounts under \$109,000-1,650,906.

- Grants to Compensate for Municipal Taxation— Psychiatric Hospitals (\$256,125): Accounts under \$109,000—256,125.
- Payments made for services and care provided by physicians and practitioners under the Health Insurance Plan (\$4,829,856,252).

Special Drug Program (\$44,987,187):

Hamilton, Chedoke-McMaster Hospital, 250,365; St. Joseph's Hospital, 2,112,184; Kingston, Kingston General Hospital, 1,199,971; Kitchener, Kitchener-Waterloo Hospital, 682,688; London, St. Joseph's Health Centre, 202,424; University Hospital, 4,026,798; Victoria Hospital, 2,498,048; Mississauga, Credit Valley Hospital, 473,544; North Bay, North Bay Civic Hospital, 117,634; Oshawa, Oshawa General Hospital, 165,761; Ottawa, Children's Hospital of Eastern Ontario, 1,912,080; Ottawa Civic Hospital, 2,696,828; Ottawa General Hospital, 1,384,419; Royal Ottawa Hospital, 2,036,019; St. Catharines, Hôtel Dieu

Hospital, 536,336; Sault Ste. Marie, Plummer Memorial Public Hospital, 124,908; Sudbury, Laurentian Hospital, 1,239,719; Thunder Bay, McKellar General Hospital, 147,361; Toronto, Hospital for Sick Children 3,156,228; Princess Margaret Hospital, 327,369; St. Michael's Hospital, 1,617,550; Sunnybrook Medical Centre, 7,603,668; Toronto Hospital Corporation, 7,877,604; Wellesley Hospital, 2,153,551; Windsor, Salvation Army Grace Hospital, 182,315; Accounts under \$109,000-261,815.

Ontario Drug Benefit Plan (\$915,688,410).

Assistive Devices (\$78,969,555):

ARS Vitalaire, 1,473,887; Aerocare Home Medical Ltd., 222,776; Alpha Medical Supply and Services, 204,713; Amherst Homecare Limited Partnership, 141,639; Audio Dynamic Hearing Aids, 150,273; Barrie Hearing Aid Centre, 128,067; Benford Medical Surgical Supplies Ltd., 130,531; Big V Pharmacies Co. Ltd., 127,520; Bloorview Children's Hospital, 425,205; Brampton Hearing Aid Services Ltd., 310,369; Burrows Medical Oxygen Ltd., 952,158; Calmar Orthopaedics, 292,830; Canada Care Medical Inc., 345,993; Canadian Centre for Prosthetics Inc., 320,694; Canadian Hearing Society. 1,022,139; Canadian Home Therapy Ltd., 142,968; Canadian National Institute for the Blind, 159,607; Cardinal Medical Products Ltd., 120,738; Care-Plus, 754,272; Centre for Sight Enhancement, 1,150,000: Centres Auditifs Robillard Hearing Aid Centres, 207,428: Chedoke-McMaster Hospital/Prosthetics and Orthotics, 1.216.276; Children's Hospital of Eastern Ontario, 386,944; Children's Rehabilitation Centre of Essex County, 253,333; Cims Drug Mart, 113,219; City Hearing Aid Centre, 146,685; Clinical Orthotic Consultants, 241,857; Conval-Aid Inc., 543,149; Cowell Home Health Care and Fitness Supplies Inc., 562.159: Custom Orthotics of London, 404.007: Dale's Pharmacy Ltd., 210.075: Davidson Hearing Aid Centre Ltd., 301,395; Dean Russell Ltd., 256,720; Dell Pharmacy, 210,893; Design Prosthetic Appliance Co., 145,117; Dominion Hearing Aid Clinic, 149,325; Don Mills Hearing Aids, 124,892; Doncaster Home Health Care Centre, 4,315,617; Doncaster Medical, 397,133; Durham Medical (1983) Ltd., 279,982; Ellis Hearing Aid Service, 116.849: Erinoak Serving Young People with Physical Disabilities, 210.917: Five Counties Children's Centre, 184,433; Freeport Hospital, 222,968; Frontier Computing, 137,735; G. A. Ingram Company (Canada) Ltd., 614,452; George Jeffrey Children's Treatment, 125,484; Glen Erin Pharmacy, 131,430; Hamilton Prosthetics and Orthotics of London, 219,700; Handicaps Mobile Supplies and Repair, 412,258; Harold K. Arnold Hearing Aids Ltd., 258,823; Health Care Pharmacy, 116,183; Hearing Aid Centre, 152,962; Hearing Aid Dispensary of Burlington, 127,161; Hearing Care Centre, 177,057; Hearing Clinic, 290.575; Hearing Institute Ltd., 298.532; Hewitt Therapy Services Inc., 261.553; Hitchon's Hearing Centre, 149,804; Hospital for Sick Children, 480,814; Hôtel Dieu Hospital, 153,520; House of Kraft, Orthopaedic Institute Ltd., 261,551; Hugh MacMillan Rehabilitation Centre, 4,198,344; Hunt's Convalescent Equipment Ltd., 455,434; Jobst Service Centre, 122,047; K and H Audiology Services, 138,338; Kawartha Orthopaedic Services, 261,681; Kelly's Drug Store, 129,316; Kingston General Hospital, 801,038; Kingston Oxygen and Medical Supply, 157,560; Kintech Orthopaedics Limited, 249,421; Lakeside Homecare Services Ltd., 577, 166; Laurentian Hospital, 328, 534; Leckie Hearing Services, 119,903; Lewis and Krall Pharmacy Ltd., 241,815; Limestone/Doncaster Home Health Care Centre, 193,690; London Audiology Consultants, 189,979; London Ear Clinic, 191,321; London Prosthetics Co. Ltd., 352,647; McIntyre Hearing Aid Service, 143,279; Med-E-Ox, 113,959; Medical Mart Supplies Ltd., 209,847; Medichair Kitchener/Waterloo, 125,570; Medigas, 1,585,741; Michael's Hearing Centre, 116,924; Miloco, 150,295; Mississauga Hearing Aid Centre, 194,359; Gene Morell, 192,677; Motion Specialties, 2,186,616; Niagara Prosthetics and Orthotics, 458,367; North Eastern Amputee and Orthopaedic Supply Centre, 118,561; North York Audiology Clinic, 156,274; Northern Mobility Inc., 204,966; Ontario Ostomy Supply, 157,065; Orthopaedic Appliance Research Ltd., 178,002; Orthopaedic Services, 358,512; Ortho-Tec Ltd., 123,799; Ottawa Carleton Hearing Aid Dispensary, 236,974; Oxy-Med, 331,839; Parkwood Hospital, 112,324; Preston Medical Pharmacy, 135,094; Professional Hearing Service, 352,209; Professional Mobility and Medical Supplies, 288,919; Professional Respiratory Home Care Service

Corp., 386,269; Prosthetic Arts, 287,519; Prosthetics/Orthotics Ltd., 351,188; Protechnique Orthopaedic Appliance Laboratory, 318,662; Regional Hearing Consultants Inc., 353,587; Rehabilitation Centre for Children Inc., 466,280; Reid's Respiratory Services Co. Ltd., 154,384; Respircare Inc., 759,503; Sarnia and District Children's Treatment Centre, 111,548; Sault Ste. Marie Audiology, 110,872; School of Optometry-Centre for Sight Enhancement, 222,931; Shopper's Drug Mart, 698,473; Shopper's Home Health Care Centre, 975,079; Smith Prosthetic Services Ltd., 129,651; Sound Communication, 176,763; Sound Hearing Inc., 150,853; Specialty Food Shop, 137,338; Spectrum Orthopaedic Services Inc., 247,645; Stephen L. Grundy Co., 133,707; Sunnybrook Centre for Independent Living, 766,501; T. Eaton Co. Ltd., 501,291; Thames Valley Children's Treatment Centre, 412,917; Thanberst Hearing Aid Service, 134,974; Therapist's Choice Medical Supplies Inc., 737,910; Therapy Supplies and Rental Ltd., 1,487,574; Thunder Bay Orthopaedic Inc., 370,108; Toronto Orthopaedic Appliance Services, 327,190; Total Hearing Centre, 109,263; Truppe Health Care Products and Service Ltd., 451,746; Ultramatic Mobility Freedom II Inc., 1,020,282; Union Hearing Aid Centre Ltd., 237,519; University of Waterloo, 184,657; Upper Canada Hearing and Speech Centre, 127,598; Ventor Inc., 177,431; W. Ross MacDonald School, 190,519; Webb Ocular Prosthetics, 434,911; West Park Hospital, 160,645; West Park Prosthetic Manufacturing Ltd., 703,477; Wilder Medical Supply Ltd., 211,160; Zenatone Corporation, 149,794; Accounts under \$109,000-22,812,084.

Laboratory Proficiency Testing—costs and expenses (\$2,273,175): Ontario Medical Association, 2,273,175.

Grants to Health and Long Term Care Facilites—Capital (\$78,998,000):

Community Health Centres (\$3,748,149):

Burk's Falls, Almaguin Community Health Centre, 168,356; Longlac, Longlac and District Community Health Centre, 665,722; Ottawa, Carlington Community Centre, 998,375; Somerset West Community Health Centre, 204,059; Thunder Bay, Ogden East End Community Health Centre, 700,000; Toronto, East End Community Health Centre, 158,932; Lawrence Heights, 243,147; West Central Community Health Centre, 211,291; West Lorne, West Elgin Community Centre, 130,260; Accounts under \$109,000—268,007.

Community Mental Health Centres (\$648,114):

Kitchener, Achievement in Motion, 342,710; Toronto, Sistering Mental Health Centre, 301,652; Accounts under \$109,000—3,752.

Substance Abuse Centres (\$257,944): Toronto Parkdale Addiction Centre, 169,378; Accounts under \$109,000-88,566.

Rehabilitation Centres (\$8,246): Accounts under \$109,000—8,246.

District Health Councils (\$5,342,934):

Chatham, Kent County District Health Council, 142,500; Guelph, Wellington-Dufferin District Health Council, 116,925; Newmarket, York Region District Health Council, 250,000; Ottawa, Ottawa-Carleton Region District Health Council, 308,000; Pembroke, Renfrew County District Health Council, 185,300; Peterborough, Haliburton Kawartha District Health Council, 118,750; Toronto, Metro Toronto District Health Council, 2,483,180; Windsor, Essex District Health Council, 1,191,899; Accounts under \$109,000—546,380.

Long Term Care—Charitable Homes (\$4,112,540):

Clinton, Huronview Clinton, 1,100,000; New Hamburg, Nithview Home for the Aged, 926,000; Orleans, St. Louis Residence, 221,034; Ottawa, Maxville Manor, 1,375,000; Scarborough, Providence Centre, 418,306; Accounts under \$109,000-72,200.

Long Term Care—Community Homes (\$10,186,882):

Cornwall, Cornwall Glen-Stor-Dun Lodge, 4,900,000; Finch, Finch Glen-Stor-Dun Lodge, 226,882; New Hamburg, Tri-County Mennonite, 4,350,000; Sioux Lookout, Sioux Lookout Reside, 270,000; Winchester, Winchester Glen-Stor-Dun Lodge, 400,000; Accounts under \$109,000—40,000.

Long Term Care-Municipal Homes (\$22,696,820):

Barrie, Simcoe Manor, 2,850,000; Brampton, Peel Manor III, 3,594,000; Kingston, Rideau Crest, 700,000; Leamington, Sun-Parlor-Essex, 357,300; Little Current, Manitoulin Manor, 2,400,000; Milton, Halton Centennial, 1,300,000; Petrolia, Twilight Haven, 150,200; Port Colborne, Northlans Manor, 140,000; Renfrew, County of Renfrew, 4,192,035; Scarborough, Bendale Acres, 1,960,000; Thunder Bay, Grandview Lodge, 4,114,000; Willowdale, Carefree Lodge, 830,000; Accounts under \$109,000—109,285.

Long Term Care—Children's Treatment Centres (\$99,334): Accounts under \$109,000—99,334.

General Hospitals (\$31,897,037):

Ajax, Ajax and Pickering General Hospital, 206,975; Arnprior, Arnprior District Memorial Hospital, 144,534; Barrie, Royal Victoria Hospital, 2,091,026; Barry's Bay, St. Joseph's Memorial Hospital, 139,333; Blind River, St. Joseph's Health Centre, 777,135; Bowmanville, Bowmanville Memorial Hospital, 382,325; Brantford, Brantford General Hospital, 435,186; Dryden, Dryden District General Hospital, 146,421; Elliot Lake, St. Joseph's General Hospital, 510,366; Etobicoke, Queensway General Hospital, 126,917; Guelph, Guelph General Hospital, 364,105; St. Joseph's Hospital, 949,155; Hagersville, West Haldimand General Hospital, 409,931; Hamilton, Hamilton Civic Hospital, 1,871,960; Kingston, Kingston General Hospital, 115,115; London, St. Mary's Hospital, 328,906; Victoria Hospital, 833,004; Manitouwadge, Manitouwadge General Hospital, 493,037; Meaford, Meaford General Hospital, 370,221; Moosonee, James Bay General Hospital, 227,527; Napanee, Lennox and Addington County General Hospital, 405.043; Oshawa, Oshawa General Hospital, 810.470; Ottawa, Hôpital Monfort, 699,493; Ottawa General Hospital, 496,192; Perth, Great War Memorial, 1,124,317; Peterborough, Peterborough Civic Hospital, 417,080; St. Joseph's General Hospital, 274,572; Petrolia, Charlotte Eleanor Englehart Hospital, 746,050; St. Catharines, Hôtel Dieu Hospital, 570,400; St. Catharines General Hospital, 1,138,762; Simcoe, Norfolk General Hospital, 265,557; Strathroy, Strathroy Middlesex General Hospital, 208,963; Sudbury, Laurential Hospital, 533,561; Thunder Bay, General Hospital of Port Arthur, 241,469; St. Joseph's General Hospital, 301,162; Timmins, Timmins District Hospital, 1,500,000; Toronto, Doctors Hospital, 972,624; Northwestern General Hospital, 493,372; Orthopaedic and Arthritic Hospital, 180,299; Princess Margaret Hospital, 300,000; Toronto General Hospital, 3,168,154; The Toronto Hospital, 582,000; Welland, Welland County General Hospital, 329,433; Winchester, Winchester District Memorial Hospital, 788,153; Windsor, The Metropolitan General Hospital, 535,588; Salvation Army Grace Hospital, 244,225; Windsor Western Hospital, 1,669,122; Woodstock, Woodstock General Hospital, 157,528; Accounts under \$109,000-1,820,269.

Health Promotion Program (\$14,764,587):

Algoma Child and Youth Services, 150,250; Black Creek Focus Community Coalition, 148,000; Brant County Health Unit, 603,865; Council for a Tobacco Free Ontario, 463,238; Downtown Community Citizens, 122,500; East York Health Unit, 133,825; Health Promotion Program, 338,345; Homewood Health Services, 320,888; Human Services Planning Council, 330,000; Laurentian University, 133,825; London Intercommunity Health Centre, 109,000; The Lung Association, 180,000; North Algoma Health Organization, 406,114; North Bay Halfway House, 136,750; North York Community Credit Union, 122,500; Ontario Prevention Clearing House, 2,180,587; Ontario Public Health

Association, 281,960; Ottawa-Carleton Health Department, 433,825; Parkdale Focus Community Coalition, 155,346; Regent Park Focus Community Coalition, 124,000; Smoking and Health Action Foundation, 295,193; University of Sudbury, 133,825; University of Toronto, 432,608; Vanier Focus Community, 127,000; Accounts under \$109,000-6,901,143.

Underserviced Area Plan (\$14,489,928):

B. Abounasar, 121,788; Geraldton District Hospital, 131,691; Lady Dunn General Hospital, 202,057; Leamington District Memorial Hospital, 126,396; McKellar General Hospital, 130,163; Nipigon District Memorial Hospital, 148,892; Northern Outreach Program, 789,960; Ontario Health Insurance Plan Claims Account, 1,500,000; Parry Sound District General Hospital, 233,848; Rutherford and George Island, Township of, 177,552; J. D. Taylor, 166,531; J.E.H. Von Herbing, 148,913; University of Western Ontario, 117,334; The Wright Clinic, 109,424; Accounts under \$109,000—10,385,379.

Northern Travel Program (\$13,930,305).

Independent Health Facilities (\$7,316,811).

Community Health Centres (\$65,993,700):

Access Alliance, 1,313,229; Anishnawbe Health Toronto, 1,301,061; Association of Ontario Health Centres, 1,039,066; Bank of Montreal, 1,101,715; Barrie Community Health Centre, 1,169,181; Bernard Bethel Centre, 252,374; Better Beginnings, Better Futures, 1,200,000; Black Creek Community Health Centre, 1,004,499; Carlington Community, 1,751,764; Centre Médico, 1,417,146; Centre de Santé communautaire de l'Estrie, 1,701,044; Centretown Community Health Centre, 2,734,503; Davenport Perth Neighbourhood Centre, 1,185,936; East End Health Services, 968,892; East Parry Sound, 801,447; Flemingdon Health Centre, 2,526,610; Four Villages Community Health Centre, 1,265,123; The Health Station Community Health Centre, 421,247; Lamp Health Services, 1,784,829; Lawrence Heights Medical Centre, 1,394,368; London Intercommunity, 1,149,860; Longlac Community Health Centre, 773,703; Mary Berglund Family Clinic, 943,838; Merrickville District Community Health Centre, 687,096; Misiway Eniniwuk Community Health Centre, 697,403; North Hamilton Community Health Centre, 1,988,343; North Kingston Community Health Centre, 1,330,239; North Lanark Community Health Centre, 643,640; Ogden East-End Community Health Centre, 811,305; Parkdale Community Health Centre, 1,569,970; Pinecrest-Queensway Community Health Centre, 1,291,038; Planned Parenthood of Toronto, 1,016,195; Portland District Community Health Centre, 592,510; Regent Park Community Health Centre, 1,951,567; Rexdale Community Health Centre, 976,337; Sandwich Community Health Centre, 1,365,914; Sandy Hill Community Health Centre, 3,913,331; Somerset West Health Centre, 2,578,581; South-East Ottawa Resources Centre, 1,677,175; South Oshawa Community Health Centre, 975,850; South Riverdale Community Health Centre, 1,640,779; Stonegate Community Association, 836,430; Teen Health Centre, 970,302; Tweed and District Community Health Centre, 981,268; West Central Community Health Centre, 1,880,855; West Central Youth Program, 915,736; West Elgin Community Health Centre, 808,513; West Hill Community Health Centre, 843,304; Womens Health in Women's Hands, 1,453,315; Woolwich Community Health Centre, 917,655; York Community Services Centre, 1,477,614.

Northern Diabetes Health Network (\$3,343,140):

Canadian Diabetes Association, 350,623; Northern Health Canadian Diabetes Association, 3,312,517; Accounts under \$109,000—30,000.

Less: Recoveries from Other Ministries/Agencies (\$350,000): Northern Development and Mines, 350,000.

Midwifery (\$2,266,900):

Midwifery Services, 1,236,820; Ontario Hospital Insurance Plan Claims Account, 1,030,080.

Mental Health, Community-Based (\$108,474,843):

- Barrie, Community Awareness Program, 541,721; Royal Victoria Hospital, 195,930; Belleville, Belleville General Hospital, 136,388; Community Mental Health Program Hastings, 569,922; Quinte and Region Community Homes, 195,830; Youth Habilitation (Quinte) Inc., 220,591; Brampton, Friends and Advocates-Peel, 213,323; Peel Activities Rehabilitation, 780,959; Brantford, Alternatives Activity Centre, 472,613; Brantford General Hospital, 124,699; Ethnic Counselling Network, 175,447; Brockville, Brockville Friendship Centre Inc., 475,222; Leeds and Grenville Community Mental Health, 481,337; Leeds Grenville Phased Housing, 793,675; Tri-County Crisis Response Network, 138,134; Burlington, Summit Halfway House Inc., 544,201;
- Cambridge, Cambridge Active Self Help, 160,015; Chatham, Community Mental Health Association, 1,341,712; Cochrane, Minto Counselling Centre, 589,274; Cornwall, Cornwall General Hospital, 194,064;
- Downsview, Community Occuptional Therapy Association, 3,000,088; Youth Clinical Service, 452,888; Dunnville, True Experience Housing, 152,462; True Experience Work Program, 138,090;

Etobicoke, Etobicoke Mental Health Centre, 478,883; Friends and Advocates Centre, 243,042;

- Fonthill, Niagara Housing Program, 580,340; Fort Frances, Anishinabeg Community Counselling, 206,611; Canadian Mental Health Association Club House, 203,469; Opsa Sunset, 144,887;
- Geraldton, North of Superior Community Mental Health Program, 464,216; Guelph, Community Links Program, 475,971; Community Mental Health Clinic, 384,126; Community Mental Health Council, 2,166,762; Homes for Psychiatric Rehabilitation, 297,184;
- Haliburton, Haliburton County Counselling Centre, 135,840; Hamilton, Community Social, Vocational and Rehabilitation Schizophrenia Inc., 1,357,466; Mental Health Promotion, 262,954; PEP (Regional Medical Association), 951,069; Wellington Psychiatric Outreach Program, 398,619;

Inglewood, Peace Ranch, 361,930;

- Kapuskasing, Hearst/Kapuskasing/Smooth Rock Counselling Service, 1,004,684; Kenora, Kenora Community Residential Resources, 514,004; Northland Outreach Program, 250,015; Kingston, Community Activity Centre, 263,070; Community Crisis Service, 397,991; Crescent Group Home, 493,771; Kingston Friendship Homes Inc., 831,486; Psychiatric Survivors of Kingston, 111,251; Kirkland Lake, Community Contact/Community Mental Health Association, 190,379; Timiskaming Mental Health Program, 687,570; Kitchener, Achievement in Motion, 210,405; Aftercare Service Co-Ordinator Program, 984,318; Kitchener-Waterloo Hospital, 259,607; Waterloo Regional Homes, 925,311;
- Lindsay, Canadian Mental Health Association, 325,006; Survivors Psychiatric Advocacy Network, 111,598; London, Men's Mission and Rehabilitation Centre, 144,819; University Hospital, 180,069; Western Ontario Therapeutic Community Hostel Inc., 2,215,946; Lucan, Crest Centre, 535,421;
- Midland, Wendat Community Support Program, 325,463; Mississauga, Credit Valley Hospital, 267,305; Mississauga Hospital, 203,610;

136

- Napanee, Lennox and Addington Community Mental Health Services, 373,279; Newmarket, Co-ordinating Advisory Committee, 194,326; New Directions Self Help Network, 456,475; York County Hospital, 128,987; York Region Mental Health Service, 282,001; York Support Services, 953,321; North Bay, Canadian Mental Health Association, 1,137,868; Community Mental Health Case Management Program, 281,194; North Bay Community Housing Friends and Advocates Centre, 245,832; North York, Friends and Advocacy Centre, 283,481; Seneca College of Applied Arts and Technology, 239,314;
- Oakville, Halton Work Programme, 600,726; North Halton Mental Health Program, 486,947; Oakville Re-entry Homes, 237,420; Oakville-Trafalgar Memorial Hospital, 144,382; Oasis, 316,147; Oshawa, Alzheimer Society of Durham Region, Education and Family Support, 118,711; COPE Mental Health Program, 229,809; Oshawa General Hospital, 332,381; Social Rehabilitation-Hope Community Self Help, 1,588,627; United Survivors, 113,344; Ottawa, Causeway Work Centre Phase II, 378,036; Children's Hospital of Eastern Ontario, 123,389; Community Progress, 328,778; Family Service Centre Social, 221,964; Hôpital Montfort, 146,248; Northern Ontario Francophone, 539,578; Ontario Psychiatric Survivors' Alliance of Ottawa-Carleton, 130,555; Ottawa Civic Hospital, 111,494; Ottawa General Hospital, 296,228; Ottawa Salus Corporation, 1,095,519; Queensway-Carleton Hospital, 123,389; Regional Case Management Program for Ottawa-Carleton, 366,353; Owen Sound, Bruce Primary Counselling, 1,109,468; Union Place, 388,721;
- Pembroke, Renfrew County and District Health Unit, Mental Health Services, 179,813; South Renfrew Mental Health, 204,512; Peterborough, Community Mental Health Association, Peterborough, 436,705; Peterborough Civic Hospital, 156,438;

Richmond Hill, York Central Hospital, 183,335;

- St. Catharines, Niagara Community Mental Health, 420,474; St. Thomas, Community Mental Health Association-Elgin, 228,876; Community Mental Health Support Services, 314,284; Sarnia, Community Mental Health Association/Supportive Housing Options, 152,308; Community Integration Program, 392,074; Lambton Community Mental Health-Adult Services, 177,303; Lambton Health Unit Community Mental Health, 135,360; Sault Ste. Marie, Algoma Community Psychiatric Case Management, 300,506; Canadian Mental Health Association-Club 90, 111,342; Community Mental Health Association-Club 84, 449,082; Plummer Memorial Public Hospital, 110,649; Scarborough, Mental Health Coordinating Group, 202,145; Simcoe, Abel Enterprises, 201,934; Adult Mental Services Haldimand, 710,547; Smiths Falls, Community Mental Health Service (Lanark), 592,199; Southampton, Bruce Shoreline Family, 349,617; Stratford, Perth County Branch Housing, 478,968; Strathroy, S.E.A.R.C.H Community Services, 223,648; Sudbury, Community Mental Health Association, 415,937; Sudbury General Hospital, 194,531;
- Thornhill, The Chaitikvan Foundation, 297,537; Thunder Bay, Alpha Court Non-Profit Housing Corporation, 660,276; Community Mental Health Association—New Directions, 517,924; Dilico Ojibway Child and Family Service, 132,588; P.A.C.E. Thunder Bay Chapter, 115,760; Rehabilitation Action Program, 204,371; Wequedong Lodge Group Home Program, 279,165; Timmins, Community Mental Health Association Housing Program, 725,334; St. Mary's General Hospital, 156,744; Toronto, Adjustment Into Society Inc., 277,498; Adult Mental Health Co-ordination, 172,032; Among Friends Centre, 158,889; Anglican Houses-Whitby, 415,987; Anglican Houses-Wilkinson Housing Program, 617,550; Applause Community Development Corporation, A-Way Express, 330,484; Baycrest Hospital, 275,702; Bayview Community Services, 453,174; Boundless Adventures, 252,995; Community Housing Support Services, 350,385; Community Resources Consultants, 2,018,925; Connect Housing Service, 458,270; Consumer/ Survivor Development Initiative, 216,051; Depressive and Manic Depressive Association, 182,183; East North York Case Management Program, 309,477; East York Mental Health Co-ordination Program, 270,284; Eden Community House, 343,254; Etobicoke General Hospital, 162,028; Etobicoke Mental Health, 387,079; Fresh Start, 220,248; George

Brown College for Youth, 222,568; George Brown College Rehabilitation, 266,888; Gerstein Centre, 1,772,248; Getting in Touch, 154,020; Homeward Mental Health Project, 271,483; Hong Fook Mental Health Service, 587,738; Hospital for Sick Children, 791,417; Houselink Community Homes Inc., 1,130,084; Humber Memorial Hospital, 233,422; Incest Survivor Group, 236,278; Madison Avenue Residence, 1,077,181; Margaret Frazer House, 506,171; Mental Health Ontario Community Development, 1,719,865; Mental Health Program Services, 1.048.335; Mississauga Supportive Housing, 879.197; Mount Sinai Hospital, 121,057; New Dimensions in Community Living, 472,634; New Outlook-Central Toronto, 598,377; North York General Hospital, 420,959; On Our Own, 159,670; Ontario Association of Distress Centres, 197,809; Ontario Federation of Community Mental Health and Addictions, 117,053; Ontario Friends of Schizophrenia, 195.029: Opportunity for Advancement, 183,302; Parkdale Activity and Recreation, 762,918; Progress Place Club House, 1,556,472; Regeneration House, 741,739; St. Christopher House, 272,385; St. Joseph's Health Centre, 143,592; Salvation Army Day Care, 613,138; Scarborough Centenary Hospital, 273,369; Scarborough General Hospital, 239,315; Scarborough Grace Hospital, 243.893; Sistering, 588.075; Street Haven-Joubert House, 121,478; Street Health, 242,413; Supportive Housing Coalition, 270,881; Toronto East General Hospital, 338,014; Toronto Hospital Corporation, 149,513; Toronto-Sound Times, 203,026; Trinity Square Café, 282,082; West Humber Homes, 1,640,804; Women's College Hospital, 263,806; Women's Counselling Referral, 313,184; Woodgreen Community Centre, 124,906; 416 Drop-In Centre, 340,166;

- Vanier, Hébergement Renaissance Inc., 402,774;
- Welland, Gateway Residence of Niagara, 234,884; Whitby, Colborne Residential Service, 1,051,926; Windsor, The Hospice of Windsor Inc., 109,710; Rehabilitation, Residential and Support Services, 2,122,997; Western Hospital Centre (I.O.D.E. Unit), 154,178; Woodstock, Wilson House, 142,818;

Accounts under \$109,000-16,143,476.

Mental Health, Institution-Based (\$35,810,568):

Alliston, Stevenson Memorial Hospital, 308,734; Atikokan, Atikokan General Hospital, 226,163; Barrie, Royal Victoria Hospital, 568,786; Belleville, Belleville General Hospital, 564,236; Bracebridge, Community Mental Health Services, 1,185,691; Brampton, Peel Memorial Hospital, 734,794; Brantford, Brantford Psychiatric Day Therapy, 431,486; Burlington, Joseph Brant Memorial Hospital, 522,449; Cambridge, Cambridge Memorial Hospital, 419,553; Campbellford, Campbellford Memorial Hospital, 218,129; Chatham, Public General Hospital, 718,518; Cobourg, Cobourg District General Hospital, 492,351; Collingwood, General and Marine Hospital, 536,229; Cornwall, Cornwall General Hospital, 1,086,565; Dryden, Dryden District General Hospital, 363,697; Etobicoke, Etobicoke General Hospital, 207,277; Fort Frances, Riverside Health Care Facilities Inc., 741,717; Goderich, Alexandra Marine and General Hospital, 725,002; Hamilton, St. Joseph's Hospital, 1,222,478; Hawkesbury, Hawkesbury and District General Hospital, 676,332; Kenora, Lake-of-the-Woods Hospital, 780,927; Kitchener, Kitchener-Waterloo Hospital, 606,642; Leamington, Leamington District Memorial Hospital, 211,648; Lindsay, Ross Memorial Hospital, 524,629; London, University Hospital, 500,787; Victoria Hospital, 594,991; Mississauga, Mississauga Hospital, 910,606; Moosonee, James Bay General Hospital, 410,326; Niagara Falls, Greater Niagara General Hospital, 193,901; Oakville, Oakville-Trafalgar Memorial Hospital, 287,224; Orillia, Orillia Soldiers' Memorial Hospital, 507,786; Oshawa, Oshawa General Hospital, 722,888; Ottawa, Hopital Montfort, 403,580; Ottawa General Hospital, 838,979; Royal Ottawa (Psychiatric) Hospital, 147,407; Pembroke, Pembroke General Hospital, 626,105; Peterborough, Peterborough Civic Hospital, 631,925; Red Lake, Margaret Cochenour Memorial Hospital, 221,136; Renfrew, Renfrew Victoria Hospital, 196,511; Richmond Hill, York Central Hospital, 321,640; St. Catharines, St. Catharines General Hospital, 218,814; Sarnia, Sarnia General Hospital, 202,847; Sault Ste. Marie, Plummer Memorial Public Hospital, 1,127,615; Scarborough,

Mobile Crisis Program, Scarborough Grace Hospital, 489,430; Scarborough Centenary Hospital, 254,456; Scarborough General Hospital, 393,053; Sioux Lookout, Sioux Lookout General Hospital, 227,823; Stratford, Stratford General Hospital, 481,207; Sturgeon Falls, West Nipissing General Hospital, 284,868; Sudbury, Sudbury Algoma Hospital, 1,852,046; Sudbury General Hospital, 1,460,865; Thunder Bay, McKellar General Hospital, 241,805; Timmins, St. Mary's General Hospital, 284,868 ; Toronto, Baycrest Hospital, 492,276; Clarke Institute of Psychiatry, 248,190; Humber Memorial Hospital, 168,745; Northwestern General Hospital, 300,460; St. Joseph's Health Centre, 261,421; Sunnybrook Medical Centre, 411,488; Toronto East General Hospital, 1,099,729; Toronto Hospital Corporation, 1,408,756; West Park Hospital, 228,220; Women's College Hospital, 357,356; Wallaceburg, Sydenham District Hospital, 157,783; Welland, Oak Centre, 297,382; Wiarton, Bruce Peninsula Co-op Residence, 341,194; Windsor, Western Hospital Centre (I.O.D.E. Unit), 609,159; Accounts under \$109,000—318,887.

Ontario Mental Health Foundation (\$520,909).

Alcohol and Drug Dependency (\$65,828,880):

Aurora, Addiction Services for York Region, 591,014; Barrie, Royal Victoria Hospital, 729,840; Simcoe Outreach Services, 534,693; Belleville, Addictions Training Assessment, 243,314; Blind River, Anishnable Naadmaagi Gamig, 273,393; Bracebridge, Addiction Outreach for Muskoka, 341,408; Brampton, Peel Addiction Referral Centre Inc., 437,019; Brantford, Addiction Assessment Services of Brant, 331,799; Brant Alcove Rehabilitation Services, 191,384; Brockville, Brockville General Hospital, 322,785; Burlington, Halton Alcohol and Drug Addiction, 644,307; Carleton Place, Carleton Place Alwood Recreation, 515,830; Chatham, Kent City Alcohol Day Care, 402,190; Clinton, Huron Addiction Assessment Referral Centre, 224,067; Cornwall, Cornwall General Hospital, 593,241; Eastern Ontario Addictions Program, 273,004; Downsview, Youth Clinical Services, 139,508; Elliot Lake, Addiction Counselling for Family Unit, 242,812; St. Joseph's General Hospital, 1,410,919; Geraldton, North of Superior Assessment Referral Program, 232,465; Guelph, Community, Alcohol and Drug Services, 1,034,207; Stonehenge Therapeutic Community, 542,392; Hamilton, Alternatives for Youth, 326,524; Assessment and Referral Centre, 460,534; Hamilton Civic Hospitals, 622,061; Hamilton Detox Drop-In, 163,806; St. Joseph's Hospital, 617,823; Hearst, La Maison Renaissance Inc., 516,970; Kapuskasing, North Cochrane Addiction Service Centre, 521,464; Kenora, Kenora Assembly of Resources, Youth Addictions Healing Centre, 394,756; Lake-of-the-Woods Hospital, 845,663; Sacred Circle-People Spirit, 373,602; Sacred Circle-Youth Addiction Program, 212,100; Kingston, Alcohol Referral Centre, 362,035; Hôtel Dieu Hospital, 665,005; Options for Change, 269,870; Kirkland Lake, Harmony House Inc., 358,702; Timiskaming Alcohol Assessment Program, 174,473; Kitchener, Alcontrol Homes, 360,171; Kitchener-Waterloo Hospital, 662,972; St. Mary's General Hospital, 302,362; London, Drug and Alcohol Registry of Treatment, 620,758; St. Joseph's Health Centre, 631,929; Thames Valley Addiction Assessment Referral Centre, 321,610; Milton, Hope Place Women's Treatment Centre, 557,556; Muskrat Dam, Revered Tommy Beardy Memorial, 292,821; Napanee, Lennox and Addington Addiction Service, 263,917; North Bay, Nipissing Detox Centre, 651,309; Nipissing District Drug Alcohol, 311,934; St. Joseph's Centre Alcohol, 1,490,651; Opasatika, Maison Arc-en-Ciel, 420,567; Oshawa, Oshawa General Hospital, 632,441; Ottawa, Addiction Assessment Service of Ottawa-Carleton, 427,245; Amethyst Women's Addictions Centre, 462,137; Centretown Community Health, 309,187; Elisabeth Bruyère Health Centre, 819,620; Rideauwood Institute, 727,448; Royal Ottawa Psychiatric Hospital, 961,387; Youth Drug and Alcohol Treatment Centre, 448,460; Owen Sound, Alcohol Assessment and Referral, 644,588; Grey Bruce Regional Health Centre, 1,030,703; Pembroke, Alcohol and Drug Assessment, 222,537; Peterborough, Fourcast Incorporated Substance Abuse, 434,901; Port Colborne, Port Colborne General Hospital, 1,175,630; Red Lake, Alcohol Counselling Service, 132,693; Renfrew, Pathways Alcohol and Drug Counselling, 201,789; St. Catharines, Alcohol and Drug Treatment Centre Niagara, 343,117; Hôtel Dieu Hospital, 1,047,754; Niagara Alcohol and Drug Assessment Service, 479,573; Sarnia, Sarnia General Hospital, 531,027; Sault Ste. Marie, Alcohol

Substance Abuse Rehabilitation, 291,333; Algoma Health Unit, Assessment and Referral, 345,249; Alternatives for Youth, 251,895; Plummer Memorial Public Hospital, 864,071; Simcoe, Addiction Assessment, 433,811; Norfolk General Hospital, 645,090; Sioux Lookout, Sioux Lookout General Hospital, 418,425; Smiths Falls, Tri-County Addictions, 277,153; Smooth Rock Falls, Smooth Rock Falls Hospital, 675,997; Stratford, Perth Addiction Centre Inc., 333,256; Sturgeon Falls, West Nipissing General Hospital, 120,752; Sudbury, Northern Residential Treatment Program, 452,044; Robins Hill Aftercare Service Inc., 152,800: The Salvation Army Addiction and Rehabilitation Centre, 262,702; Sudbury Algoma Hospital, 2,146,184; Thamesville, Westover Treatment Centre, 1,047,205; Thunder Bay, St. Joseph's General Hospital, 2,370,176; Thunder Bay Addiction Assessment Referral and Follow-up Program, 221,731; Weendahmagen Alcohol/Drug Abuse Treatment Centre, 346,842; Timmins, Jubilee Centre, 669,498; South Cochrane Addiction Service, 326,822; Toronto, Aboriginal Friendship Centre Treatmment Program, 449,989; Addiction Research Foundation, 681,893; Community Addictions Outreach Program, 531,599; Community Older Persons Alcohol Program, 231,048; Doctors Hospital, 816,237; Donwood Institute, 703,946; Humber Memorial Hospital, 458,057; Jean Tweed Treatment Centre, 1,185,693; Parkdale Community Health Centre, 407,827; Prevention Education and Information, 111,427; Renascent Fellowship, 2,159,887; St. Joseph's Health Centre, 460,207; St. Michael's Hospital, 654,281; St. Vincent de Paul Ozanam, 139,354; Streethaven-Addictions Case Management, 235,917; Toronto East General Hospital, 872,747; Toronto Hospital Corporation, 741,619; Y.M.C.A. of Metropolitan Toronto Youth Substance Abuse, 738,113; Youth Substance Abuse Program, 264,385; 416 Addiction Case Management Program, 217,240; Vanier, Maison Fraternite, 975,822; Welland, Homes for Reflection (Niagara), 362,653; Weston, Caritas Project, 325,719; Williamstown, Mount Carmel House Treatment Centre, 464,731; Windsor, Brentwood Recovery Home, 834,632; Western Hospital Centre (I.O.D.E. Unit), 1,054,611; Woodbridge, The Vitanova Foundation, 321,397; Woodstock, Maplewood Counselling (Woodstock) Inc., 181,764; Accounts under \$109,000-1,535,276.

Addiction Research Foundation (\$35,348,109).

Offical Local Health Agencies (\$184,057,047):

Belleville, Hastings and Prince Edward, 3,165,152; Bracebridge, Muskoka-Parry Sound Health Unit, 2,443,583; Brampton, Peel Regional Health Unit, 10,696,149; Brantford, Brant County District Health Unit, 2,827,402; Brockville, Leeds, Grenville and Lanark, 3,064,590; Chatham, Kent-Chatham Health Unit, 2,087,835; Clinton, Huron County Health Unit, 1,398,903; Cobourg, Haliburton, Kawartha, Pine Ridge District Health Unit, 3,795,748; Cornwall, Eastern Ontario Health Unit, 3,683,587; Etobicoke, City of Etobicoke Health Unit, 3,192,896; Fergus, Wellington-Dufferin-Guelph Health Unit, 3,355,909; Hamilton, Hamilton-Wentworth Health Unit, 9,184,437; Kenora, Northwestern Health Unit, 3,487,152; Kingston, Kingston Frontenac, Lennox and Health Unit, 3,748,624; Kirkland Lake, Timiskaming Health Unit, 1,282,550; Kitchener, Waterloo Regional Health Unit, 6,544,364; London, Middlesex-London Health Unit, 6,934,390; Midhurst, Simcoe County Health Unit, 5,995,240; Newmarket, York Regional Health Unit, 7,143,021; North Bay, North Bay and District Health Unit, 2,483,083; Oakville, Halton Regional Health Unit, 4,711,122; Oshawa, Durham Regional Health Unit, 5,477,120; Ottawa, Ottawa-Carleton Regional Health Unit, 12,291,829; Owen Sound, Bruce-Grey Owen Sound Health Unit, 2,820,591; Pembroke, Renfrew County Health Unit, 2,832,706; Peterborough, Peterborough County Health Unit, 2,118,589; St. Catharines, Niagara Region Health Unit, 6,131,906; St. Thomas, Elgin-St. Thomas Health Unit, 2,056,361; Sarnia, Lambton Health Unit, 2,214.626; Sault Ste. Marie, Algoma Health Unit, 2,646,171; Scarborough, City of Scarborough Health Unit, 5,142,974; Simcoe, Haldimand-Norfolk Health Unit, 2,030,698; Stratford, Perth District Health Unit, 1,506,801; Sudbury, Sudbury and District Health Unit, 5,375,562; Thunder Bay, Thunder Bay District Health Unit, 3,535,047; Timmins, Porcupine Health Unit, 3,498,537; Toronto, Borough of East York Health Unit, 1,942,391; Toronto City Health Department, 12,067,418; Willowdale, North York Health Department, 6,841,681; Windsor, Metro Windsor Essex-Health Unit, 5,511,369; Woodstock, Oxford

County Health Unit, 1,795,734; York, York Health Department, 1,368,445; Accounts under \$109,000—3,624,754.

Family Planning (\$18,535,550):

Belleville, Hastings and Prince Edward, 410,951; Bracebridge, Muskoka-Parry Sound Health Unit, 241,858; Brampton, Peel Regional Health Unit, 1,247,625; Brantford, Brant County District Health Unit, 353,165; Brockville, Leeds Grenville and Lanark Health Unit, 353,143; Chatham, Kent-Chatham Health Unit, 222,861; Cobourg, Haliburton, Kawartha, Pine Health Unit, 334,001; Cornwall, Eastern Ontario Health Unit, 349,971; Etobicoke, City of Etobicoke Health Unit, 379,492; Fergus, Wellington-Dufferin-Guelph Health Unit, 409,235; Hamilton, Hamilton-Wentworth Health Unit, 681,189; Kenora, Northwestern Health Unit, 294,878; Kingston, Kingston Frontenac and Lennox Health Unit, 284,760; Kirkland Lake, Timiskaming Health Unit, 149,230; Kitchener, Waterloo Region Health Unit, 493,846; London, Middlesex-London Health Unit, 444,907; Midhurst, Simcoe County Health Unit, 583,251; Newmarket, York Regional Health Unit, 519,739; North Bay, North Bay and District Health Unit, 228,394; Oakville, Halton Regional Health Unit, 310,162; Oshawa, Durham Regional Health Unit, 474,243; Ottawa, Ottawa-Carleton Regional Health Unit, 631,150; Owen Sound, Bruce-Grey Owen Sound Health Unit, 251,225; Pembroke, Renfrew County Health Unit, 141,376; Peterborough, Peterborough County Health Unit, 214,193; St. Catharines, Niagara Regional Area Health Unit, 715,198; St. Thomas, Elgin-St. Thomas Health Unit, 154,894; Sarnia, Lambton Health Unit, 305,147; Sault Ste. Marie, Algoma Health Unit, 279,857; Scarborough, City of Scarborough Health Unit, 739,483; Simcoe, Haldimand-Norfolk Health Unit, 219,551; Stratford, Perth District Health Unit, 155,499; Sudbury, Sudbury and District Health Unit, 447,365; Thunder Bay, Thunder Bay District Health Unit, 369,513; Timmins, Porcupine Health Unit, 232,289; Toronto, Borough of East York Health Unit, 533,796; Toronto City Health Department, 2,105,359; Willowdale, North York Health Department, 745,000; Windsor, Metropolitan Windsor-Essex Health Unit, 494,878; Woodstock, Oxford County Health Unit, 211,466; City of York Health Department, 309,259; Accounts under \$109,000-511,961.

Speech Pathology and Audiology Programs (\$3,775,241):

Bracebridge, 243,280; Cornwall, Eastern Ontario, 154,507; Kenora, Northwestern Health Unit, 290,389; Kingston, Kingston Frontenac, Lennox and Addington Health Unit, 165,300; Kirkland Lake, Timiskaming Health Unit, 246,584; North York, The Aphasia Centre, 485,123; Sault Ste. Marie, Algoma, 183,440; Stouffville, York-Durham Aphasia Centre, 110,315; Thunder Bay, Thunder Bay District Health Unit, 246,210; Timmins, Porcupine Health, 228,374; Toronto, Canadian Hearing Society, 626,327; Speech Foundation of Ontario, 554,457; Accounts under \$109,000—240,935.

Outbreaks of Diseases-costs and expenses (\$26,639,874):

Government Pharmacy Account, 25,877,291; National Food Distribution Centre for the Treatment of Hereditary Metabolic Diseases Inc., 543,949; Accounts under \$109,000-218,634.

AIDS Prevention and Control (\$17,596,371):

Belleville, Hastings and Prince Edward, 159,304; Brampton, Peel Regional Health Unit, 568,989; Brantford, Brant County District Health Unit, 119,700; Brockville, Leeds Grenville and Lanark Health Unit, 119,695; Chatham, Kent-Chatham Health Unit, 151,134; Etobicoke, City of Etobicoke Health Unit, 232,926; Guelph, AIDS Committee of Guelph and Wellington, 154,922; Hagersville, Chiefs of Ontario, 348,560; Hamilton, Hamilton-Wentworth Regional Department of Public Health Services, 658,142; Kingston, Kingston AIDS Project, 153,918; Kingston, Frontenac, Lennox and Addington Health Unit, 210,768; Kitchener, AIDS Committee Cambridge, 203,632; Waterloo Regional Health Unit, 504,839; London, AIDS Committee of London, 347,488; Middlesex-London Health Unit, 228,591; Midhurst, Simcoe County District Health Unit, 285,483; Newmarket, York Regional Health Department, 362,417; North Bay, AIDS Committee of North Bay, 140,397; North Bay and District, 185,681; Oakville, Halton Regional Health Department,

201,963; Oshawa, Durham Region, 157,396; Ottawa, AIDS Committee of Ottawa, 376,744; Ottawa-Carleton Health Department, 436,264; Owen Sound, Bruce-Grey-Owen Sound Health Unit, 148,767; Peterborough, Peterborough AIDS Resource Network, 172,202: Peterborough County, 127,361; St. Catharines, AIDS Committee of Niagara. 186,578; Niagara Regional Health Unit, 360,406; St. Thomas, Elgin-St. Thomas, 120,858; Scarborough, City of Scarborough Health Unit, 192,582; Sudbury, AIDS Committee of Sudbury, 291,700; Sudbury and District Health Unit, 275,205; Thunder Bay, AIDS Committee of Thunder Bay, 291,151; Thunder Bay District Health Unit, 116,769; Toronto, Act Deaf Outreach, 186.268: Addiction Research Foundation, 663.472: AIDS Committee of Toronto, 368,534; Alliance for South Asian AIDS Prevention, 127,399; Black Coalition of AIDS Prevention, 227,461; Committee AIDS Treatment Information Exchange, 109,600; Fife House Foundation Inc., 133,315; Gay Asian AIDS Project, 112,400; Hassle Free Clinic, 125,939; Hemophilia Ontario, 377,075; Maggie's: Prostitutes Safe Sex Project, 149,338; The Teresa Group, 131,770; Toronto City Health Department, 1,389,970; Toronto People with AIDS Foundation, 368,103; Two-Spirited People of the First Nation, 124.958: Wellesley Hospital, 270.152: Willowdale, City of North York Health Unit, 471.668; Windsor, AIDS Committee of Windsor, 269,709; Metropolitan Windsor Essex, 211, 261; Accounts under \$109,000-3,185,447.

Tuberculosis Prevention—costs and expenses (\$1,365,475): Government Pharmacy Account, 1,206,834; Accounts under \$109,000—158,641.

Venereal Disease Control (\$498,301):

City of Toronto, 300,000; Accounts under \$109,000-198,301.

Association of Local Official Health Agencies (\$193,990).

Ontario Council on Community Health Accreditation (\$74,464).

Ontario Public Health Association (\$60,000).

Miscellaneous Grants (\$22,500).

Payments to Ambulance Service Local Government (\$37,438,446):

Longlac, Longlac Volunteer Ambulance Service, 139,027; Noelville, Noelville Ambulance Service, 241,154; Sioux Narrows, Township of Sioux Narrows, 111,161; South River, South River Ambulance Service, 308,156; Temagami, Temagami Ambulance Service, 229,428; Timmins, Corporation of the City of Timmins, 265,002; Tobermory, St. Edmunds Volunteer Ambulance Service, 126,134; Toronto, Municipality of Metropolitan Toronto Ambulance, 35,088,175; Wasaga Beach, Town of Wasaga Beach, 518,046; White River, White River Ambulance, 153,912; Accounts under \$109,000—258,251.

Payments for Ambulance and Related Emergency Services (\$168,144,011):

Public Hospitals and Private Operators:

Ajax, Ajax and Pickering General Hospital, 1,696,712; Alexandria, Alexandria and District Ambulance, 352,411; Alfred, Alfred and District Ambulance Service, 262,219; Alliston, Stevenson Memorial Hospital, 673,196; Almonte, Almonte General Hospital, 394,030; Amherstburg, Amherstburg Anderson Ambulance Service, 381,388; Ancaster, Town of Ancaster Ambulance Service, 448,215; Atikokan, Atikokan General Hospital, 221,489; Bancroft, 674109 Ontario Inc., 600,555; Barrie, Royal Victoria Hospital, 2,781,314; Barry's Bay, St. Francis Memorial Hopital, 527,986; Beaverton, Beaverton Ambulance Service, 2,795,909; Belleville, Belleville General Hospital, 429,521; City Ambulance of Quinte Limited, 1,779,858; Lasalle Ambulance Service, 481,770; Blind River, St. Joseph's General, 410,523; Bobcaygeon, Bobcaygeon Ambulance Service, 471,446; Bolton, Bolton and District Ambulance, 268,764; Bracebridge, Muskoka Ambulance Service, 1,593,015; Bradford, Lewis Ambulance Service, 510,095; Brampton, Peel Memorial Hospital, 143,612; Brantford, Brant County Ambulance, 2,149,202; Brigden, Parkway Ambulance

Service, 251,586; S.B. Brigden and District Ambulance Ltd., 254,418; Brockville, Brockville General Hospital, 688,606; Burlington, Joseph Brant Memorial Hospital, 197,638; Cambridge, Cambridge Memorial Hospital, 1,244,757; Campbellford, Campbellford Memorial Hospital, 706,921; Carleton Place, Carleton Place/Richmond Ambulance Service, 852,229; Chapleau, Chapleau General Hospital, 223,279; Chatham, Chatham and District Ambulance, 2,371,490; Cobourg, Lakeshore Emergency Service, 1,330,343; Cochrane, Lady Minto Hospital, 356,959; Colborne, Rutherford's Ambulance Service, 257,977; Collingwood, McKechnie Ambulance Service, 999,393; Dashwood, Hoffman's Ambulance Service, 389,662; Deep River, Deep River Hospital, 325,122; Delhi, Murphy Ambulance Service, 293,129; Dryden, Dryden District General Hospital, 283,154; Dunnville, Haldimand War Memorial Hospital, 403,030; Elliot Lake, Elliot Lake Ambulance Services, 731,907; Englehart, Englehart and District Hopsital, 283,398; Espanola, Espanola Ambulance Service, 530,266; Forest, Forest District Ambulance Service, 505,548; Fort Frances, Riverside Health Care Facilites Inc., 1,103,386; Gananogue, Gananoque Provincial Service, 524,210; Georgetown, Georgetown Volunteer Ambulance, 273,293; Geraldton, Fawcett Ambulance Service, 357,484; Glencoe, Lambton Middlesex/ Glencoe, 656,465; Goderich, Alexandra Marine and General Hospital, 543,068; Grimsby, West Lincoln Ambulance Service, 620,659; Guelph, Royal City Ambulance, 1,751,857; Hagersville, West Haldimand General Hospital, 568,126; Haileybury, Buffam Ambulance Service, 745,112; Hamilton, Chedoke-McMaster Hospital, 495,649; Fleetwood Ambulance Service, 2,759,063; Hamilton Civic Hospital, 775,978; Hamilton Wentworth District Health Centre, 150,439; Superior Ambulance Service, 3,884,557; 501781 Ontario Ltd., 127,950; Hanover, Hanover and District Hospital, 471,458; Harrow, Harrow Ambulance Service Ltd., 494,342; Hawkesbury, Noel Ambulance Service, 829,405; Hearst, Notre Dame Hospital, 361,043; Hornepayne, Hornepayne Community Hospital, 231,540; Huntsville, Huntsville District Memorial Hospital, 1,015,996; Ignace, Mary Berglund Community Health Centre, 166,005; Iroquois Falls, Anson General Hospital, 382,764; Kanata, Arnprior and Kanata Ambulance, 1,063,755; Kapuskasing, Sensenbrenner Hospital, 540,769; Kenora, Lake-of-the-Woods Hospital, 1,152,432; Killarney, Killarney Volunteer Ambulance Service, 126,864; Kingston, Hôtel Dieu Hospital, 3,241,336; Kingston, Frontenac, Lennox and Addington, 165,601; Kirkland Lake, Kirkland Lake and District Hospital, 726,157; Kitchener, Kitchener-Waterloo Regional Ambulance (1987), 2,561,320; Langton, Verhoeve Ambulance Service, 175,221; Leamington, Sun Parlour Ambulance Service, 123,751; Sun Parlour Emergency Service Inc., 2,456,386; Lindsay, Lindsay and District Ambulance, 1,710,728; Listowel, Listowel Memorial Hospital, 355,499; Little Current, Manitoulin Ambulance Service, 1,214,210; London, Thames Valley Ambulance Service, 3,359,895; Thames Valley Medic-Aid Ltd., 127,950; Victoria Hospital, 189,115; Lucan, Lucan Ambulance Service Limited, 228,433; Lyndhurst, North Leeds Ambulance Service, 248,943; Mactier, Jordan's Ambulance Service, 259,780; Manitouwadge, Manitouwadge General Hospital, 306,312; Marathon, Wilson Memorial General Hospital, 333,289; Markdale, Centre Grey General Hospital, 420,686; Markham, Markham Stouffville Hospital, 135,500; Matheson Bingham Memorial Hospital, 197,613; Mattawa, Mattawa General Hospital, 162,069; Meaford, Meaford General Hospital, 461,751; Midland, Midland and District Ambulance, 1,007,464; Moosonee, James Bay General Hospital, 811,410; Mount Forest, Mount Forest Ambulance Service Ltd., 666.851; Newmarket, York County Hospital, 1,158,935; Niagara Falls, Greater Niagara General Hospital, 225,138; Niagara-on-the-Lake, Niagara-on-the-Lake General Hospital, 377,441; Nipigon, Nipigon District Memorial Hospital, 2,888,371; Nobleton, Nobleton Ambulance Association, 393,518; North Bay, North Bay Civic Hospital, 2,514,933; Northbrook, Northbrook Area Volunteer Ambulance Service, 130,939; Oakville, District of Halton and Mississauga, 6,590,052; Orangeville, Dufferin-Caledon Health Care Corporation, 1,247,232; Oshawa, Oshawa General Hospital, 206,690; Ottawa, Elisabeth Bruyère Health Centre, 1,559,510; Ottawa Civic Hospital, 242,521; Ottawa General Hospital, 682,920; Parham Ambulance Service, 345,680; Owen Sound, Grey Bruce District Health Council, 228,278; Grey Bruce Regional Health Centre, 137,978; Owen Sound Emergency, 2,164,326; Palmerston, Palmerston General Hospital, 432,885; Parkhill, North Middlesex Ambulance Ltd., 270,581; Parry Sound, Parry Sound General Hospital, 1,212,543;

Pembroke, Pembroke General Hospital, 1,312,977; Upper Ottawa Valley Ambulance, 337,179; Perth, Great War Memorial Hospital, 623,910; Peterborough, Peterborough Civic Hospital, 1,746,473; Petrolia, Petrolia and District Ambulance Service, 255,260; Pickle Lake, Pickle Lake Volunteer Ambulance, 116,750; Port Colborne, Port Colborne Ambulance Service, 818,148; Port Rowan, Medical Centre Management Board Ambulance, 192,383; Prescott, Osgoode and District Ambulance Service, 346,490; St. Lawrence and District Ambulance, 4,290,164; Red Lake, Margaret Cochenour Memorial Hospital, 385,324; Rockland, Rockland and Orleans Ambulance Service, 1,278,317; Rodney, Rodney Ambulance Service Limited, 483,830; St. Catharines, Hôtel Dieu Hospital, 1,772,532; St. Mary's, St. Mary's Memorial Hospital, 266,102; St. Thomas, St. Thomas Elgin General Hospital, 1,099,496; Sarnia, Sarnia General Hospital, 1,332,959; Sault Ste, Marie, Plummer Memorial Public Hospital, 2,204,435; Schreiber, North Shore Ambulance Service, 161,116; Seaforth, Seaforth and Clinton Ambulance Service Ltd., 610,543; Simcoe, Greens Ambulance Service, 1,436,676; Sioux Lookout, Sioux Lookout General Hospital, 619.930; Smithville Book Ambulance Ltd., 277.984; Smooth Rock Falls, Smooth Rock Falls Hospital, 149,468; Stratford, Stratford Ambulance Service, 460,178; Stratford General Hospital, 483,784; Strathroy, Denning Brothers Ambulance Service, 664,064; Streetsville, Lee Ambulance Service Limited, 1,095,018; Sturgeon Falls, West Nipissing General Hospital, 555,609; Sudbury, Manatoulin-Sudbury District Health Centre, 165,934: Sudbury and District Ambulance Service, 3,794,229: Sudbury General Hospital. 254,334; 900378 Ontario Ltd., 145,147; Terrace Bay, McCausland Hospital, 283,645; Thedford-Gilpin, 696233 Ontario Ltd., 204,653; Thunder Bay, McKellar General Hospital, 316,971; Tillsonburg, Tillsonburg District Memorial Hospital, 717,297; Timmins, Porcupine Area Ambulance, 1,315,560; St. Mary's General Hospital 237,478; Toronto, Canadian Institute for Health. 278.983: Ontario Council of the Order of St. John. 352.036: Sunnybrook Medical Centre, 1.090,134; Toronto Air and Out-of-province Ambulance. 22,231,180; Trenton, Rushnell Ambulance Service, 766,194; Uxbridge, Uxbridge/ Stouffville Ambulance Service, 1,105,771; Walkerton, County of Bruce General Hospital, 686,273; Wallaceburg, Sydenham District, 802,337; Waterdown, Danver Ambulance Service Inc., 987,129; Wawa, Lady Dunn General Hospital, 254,631; Whitby, Whitby Ambulance Service, 1,591,138; Wiarton, Bruce Peninsula Health Services, 424,883; Windsor, Salvation Army Grace Hospital, 307,249; Wingham, Wingham and District Hospital, 489,917; Woodstock, Woodstock Ambulance Operating, 1,574,916; Zurich, Zurich Ambulance Service, 269,414; Accounts under \$109,000-2,434,027.

District Health Councils (\$14,491,223):

Algoma District Health Council, 422,607; Brant County District Health Council, 358,772; Cochrane District Health Council, 484,915; Durham Regional District Health Council, 385,143; Eastern Ontario District Health Council, 471,076; Essex County District Health Council, 470,789; Grey Bruce District Health Council, 405,435; Haldimand-Norfolk District Health Council, 372,796; Haliburton-Kawartha District Health Council, 426,626; Halton District Health Council, 403,533; Hamilton-Wentworth District Health Council, 571,872; Hastings and Prince Edward County District Health Council, 306,319; Kenora Rainy River District Health Council, 436,121; Kent County District Health Council, 338,888; Kingston Frontenac Lennox and Addington, 605,643; Lambton District Health Council, 340,468; Manitoulin-Sudbury District Health Council, 408,862; Metropolitan Toronto District Health Council, 1,570,637; Niagara District Health Council, 412,199; Nipissing District Health Council, 315,307; Ottawa-Carleton District Health Council, 726,754; Peel District Health Council, 461,249; Renfrew County District Health Council, 365,316; Rideau Valley District Health Council, 401,630; Simcoe County District Health Council, 366,140; Thames Valley District Health Council, 665,099; Thunder Bay District Health Council, 389,589; Waterloo District Health Council, 382,288; Wellington-Dufferin District Health Council, 372,039; West Muskoka-Parry Sound District Health Council, 465,964; York Region District Health Council, 387,147.

Health Innovation Fund (\$5,733,307):

Halton Hospital in the Home, 1,450,240; Huron County Hospital in the Home, 327,000; Peel Hospital in the Home, 2,064,286; Prescott County Hospital in the Home, 833,000; Accounts under \$109,000—1,058,781.

Long Term Care (\$1,965,958,726):

- ALPHA, 591,120; Access Apartments Toronto, 672,284; Access Better Living Inc., 390,786; Access Muskoka, 435,501; Acton Social Services and Information Centre, 149,974; Albright Garden Homes Inc., 3,220,809; Algoma, District of, 798,659; Algonquin Nursing Home, 1,534,847; Almaguin Health Centre, 135,732; Al-Mar Nursing Home, 749,537; Almonte Nursing Home, 1,781,012; Altamont Nursing Home, 2,995,739; Alzheimers Society, 2,162,451; Anglican Houses, 497,335; Anson House Corporation, 483,436; Arbor Living Centre North York, 480,338; Arbor Newmarket, 1,743,810; Arthritis Society-Ontario Division, 3,638,826; Arts with the Handicapped Foundation Canada, 273,277; Association for Persons with Physical Disabilities of Windsor Essex County, 1,594,172; Aurora Resthaven Centre, 3,344,072; R. Austin, 246,223; Avalon Care Centre, 2,623,522;
- Babcock Nursing Home, 1,139,948; Ballycliffe Lodge Nursing Home, 2,065,454; Balmoral Lodge Nursing Home, 826,815; L. Barton, 207,546; Barton Place Nursing Home, 5,069,880; Barton's Residential Home, 122,133; Bay Haven Nursing Home, 1,127,117; Baycrest Centre for Geriatric Care, 15,130,718; Bayfield Manor Nursing Home, 1,271,527; Beacon Hill Lodge, 20,856,348; Belcrest Nursing Home, 1,132,824; Belle River Community Council, 128,919; Bellwoods Centre for Community Living Inc., 2,682,968; Belvedere Heights District Parry Sound Municipal Home for the Aged, 1,858,372; Bernard Betel Centre for Creative Living, 213,440; Bestview Health Care Centre, 16,762,635; Bethammi, 2,104,666; Bethany Lodge, 1,374,135; K. Bettie, 150,499; Birchwood Terrace Nursing Home, 1,877,491; Blackadar Nursing Home, 1,510,457; Blenheim Health Care Centre, 1,042,106; Bluewater Rest Home Inc., 983,543; Board of District of Thunder Bay, 2,669,146; Bob Rumball Associates for the Deaf, 171,500; Bob Rumball Centre for the Deaf, 819,134; Bobier Convalescent Home, 843,608; Bon Air Nursing Home, 1,002,598; Bonnie Brae Health Care Centre, 1,609,347; Bourget Nursing Home, 1,008,145; Braemar Retirement Centre, 1,407,130; Brain Injury Community Re-entry (Niagara) Inc., 723,598; Brain Injury Services of Hamilton, 675,371; Brampton Meals on Wheels, 152,382; Branch 133 Legion Village Inc., 368,854; Brantwood Manor Nursing Home, 2,721,827; Brent County Home Care, 126,297; Broadview Foundation, 1,617,439; Brotherhood Foundation, 1,312,374; Brouilette Manor Nursing Home, 889,707; Barbara Brown, 111,899; Bruce, Corporation of the County of, 4,341,687; Brucefield Manor Nursing Home, 1,159,223; Lucille Brunelle, 127,433; Brunner Nursing Home, 502,319;
- Caledon Information and Community Services, 253,679; Call-A-Service Inc., 158,671; Cama Woodlands Nursing Home, 1,081,795; Cambridge, Corporation of the City of, 110,653; Cambridge Country Manor, 1,450,952; Canadian Deaf-Blind and Rubella Association, 115,342; Canadian Hearing Society-London, 639,543; Canadian Mental Health Association (Ontario Division Library), 315,267; Canadian National Institute for the Blind, 2,407,810; Canadian Paraplegic Association, 558,528; Canadian Red Cross Society, 11,801,017; Canadiana Nursing Homes Ltd., 2,955,103; Caressant Care Nursing Homes, 10,609,248; Carewell West Lake Nursing Home, 9,455,008; Carleton Place Health Centre, 1,212,432; Carleton University, 173,200; Carveth Nursing Home, 1,762,318; Casa Verde Health Centre, 4,071,212; Case Manor Nursing Home, 1,573,718; Catholic Family Services of Hamilton-Wentworth, 134,207; Cedarvale Lodge, 1,160,098; Cedarwood Village Nursing Home, 1,850,150; Central and Northern Etobicoke Home Support Services, 525,456; Central Neighborhood House, 192,154; Central Park Lodge, 12,667,847; Centre d'accueil Roger Seguin, 1,415,538; Centre de Jour Polyvalent, 244,810; Centre for Independent Living Toronto, 235,852; Centres des Pionniers, 310,694; Cerebral Palsy Parent Council of Toronto, 708,392; Chapleau Senior Services Inc., 161,802; Chateau Gardens Nursing Homes, 8,190,415; Chateau Park Nursing Home, 1,211,535; Chatelaine Villa Convelescent and Nursing Centre, 2,437,965;

Chatham, City of, 1,710,959; Chatsworth Health Care Centre, 747,457; Chelsey Park -The Store, 11,085,738; Chelsey Park (Streetsville), 412,223; Cheltenham Nursing Home. 3.260.460: Cheshire Homes Inc., 4.046.898: Chiefs of Ontario, 182,090: Chinese Seniors Support Services Association, 137,381; Chippewas of Kettle and Stony Point, 1,043,565; Chippewas of Nawash Band, 111,667; Chippewas of Rama First Nation, 115,319; Chippewas of Sarnia Indian Band, 272,325; Chippewas of the Thames First Nation. 704,334; Christie Gardens Nursing Home, 1,655,465; Christie Park Nursing Home, 3.260.241; Clarendon Foundation Inc., 1,672,380; Clarion Nursing Home, 1,974,950; Classis Hamilton Home for the Aged, 1,616,482; Cochrane District Homes for the Aged, 3,445,324; Coleman Health Care Centre, 2,755,221; Collingwood Nursing Home Ltd., 1,393,789; Community Care East York Inc., 1,162,797; Community Head Injury Rehabilitation Services of Metropolitan Toronto, 1,634,939; Community Home Assistance to Seniors, 1,660,958; Community Lifecare Inc., 1,447,676; Community Nursing Home, 7,648,554; Community Occupational Therapists and Associates, 462,604; Community Service to Jewish Elderly, 1,752,611; Conway Opportunity Homes Inc., 296,377; Copernicus Lodge Inc., 1,403,391; Cordi li Carleton Ottawa Residence, 676,627; Corwall, City of, 4,543,229; Cornwall Home Assistance Services to Seniors Inc., 186,887; Corporation of St. Luke's Place, 1,659,261; Council on Aging (Le Conseil sur le vieillissement) Ottawa-Carleton, 322,584; Council on Aging Windsor-Essex County, 109,508; Country Terrace, 2,805,353; Country Village Health Care Centre, 2,099,306; Craigholme Nursing Home, 1,477,577; Craiglee Nursing Home, 2,004,639; Creedon Valley Nursing Home Ltd., 1,730,194; Crescent Park Lodge, 1,440,886; Crown Ridge Place, 1.522.668; Cumberland, Township of, 137,716; Curve Lake First Nation Indian Reserve, 132,442;

- Dale Head Injury Services Inc., 1,543,542; Daly Support Services Corporation, 724,948; Day Centres and Visiting Services for Seniors of Etobicoke, 384,029; Deer Lake Indian Band, 115,974; Deer Park Villa, 715,404; Delhi Nursing Home, 1,184,508; Derbeckers Heritage House Nursing Home, 1,308,939; Anne Dever, 122,551; Disabled Persons Community Resource Integrated Housing Project, 921,687; District of Kenora Home for the Aged, 186,235; Dixon Hall, 155,182; Doctors Paul and John Rekai Centre, 2,214,484; Dom Lipa Nursing Home, 512,312; Don Mills Foundation Senior Citizens Inc., 2,871,203; Catherine Dowling, 252,403; Downsview Services to Seniors, 635,345; Dufferin, County of, 2,560,067; Dundas Manor Ltd., 1,852,337; Durham Region Attendant Care Inc., 1,144,498; Durham Region Home Care, 183,856; Durham Regional Community Care Association, 1,056,968; Durham, Regional Municipality of, 19,293,798;
- E. J. McQuigge Lodge, 1,060,144; Eabametoong First Nation, 115,283; East York Meals on Wheels Inc., 151,334; Eastern Ontario Home Care, 266,729; Daphne Eastmond, 119,781; Eden House Nursing Home, 1,125,878; Edward Street Manor Nursing Home, 302,930; Mr. and Mrs. Earl Edwards, 156,915; Mary Doreen Eide, 375,822; Elgin Abbey, 500,412; Elgin, County of, 2,383,906; Elliot Lake, City of, 207,312; Elliott Charitable Home for the Aged, 1,120,231; Elmwood Place Retirement Community, 1,146,661; Erie Shores Community Transit, 113,620; Erin Mills Lodge, 1,467,961; Errinrung Nursing Home, 772,176; Essex, Corporation of the County of, 6,739,348; Essex Health Care Centre, 2,535,396; C. Evans, 154,219; Exeter Villa, 929,753; Extendicare Health Services Inc., 75,043,082;
- F. J. Davey Home District of Algoma, 6,369,902; Jane Facey, 361,643; Fairhaven Home for Senior Citizens, 3,922,526; Fairvern Nursing Home, 1,388,351; Fairview Mennonite Home, 1,116,564; Fairview Nursing Home, 2,146,139; Faith Manor Nursing Home, 1,142,403; Family Counselling Services of Peterborough, 282,382; Family Service Kent, 239,022; Family Services Association of Metropolitan Toronto, 177,881; Fanshawe College, 159,250; Fiddick's Nursing Home Ltd., 1,130,538; Finch District Seniors Housing Corporation, 262,145; Fordwich Village Nursing Home, 754,350; Foyer Richelieu Welland Inc., 804,891; Foyer St. Viateur, 1,000,074; Fred Victor Mission of the United Church of Canada, 534,363; French's Residential Home, 178,806; Friuli Benevolent Corporation,

158,579; Frontenac, County of, 2,362,736; Frost Manor Nursing Home, 1,413,178; Fulford Home, 331,987;

- Garden Court Nursing Home, 769,184; Garson Manor Nursing Home Inc., 1,532,136; John Gaspar, 134,138; George Brown College, 976,749; Gericare Nursing Home, 1,675,497; Glebe Centre Inc., 1,749,638; Glengarry Outreach Services, 131,638; Golden Dawn Nursing Home, 865,872; Golden Years Nursing Home, 1,736,626; Good Companions' Seniors Centre, 518,772; Good Neighbours Club, 161,883; Good Samaritan Nursing Home, 1,100,156; Margaret Goodfellow, 114,851; Mary Ellen Gordon, 244,179; Grace Villa (Hamilton), 3,571,938; Grand Council Treaty # 3, 155,165; Greater Windsor Senior Citizens' Centres' Association, 182,098; Green Gables Manor Nursing Home, 781,450; Mr. and Mrs. R. Gregoire, 180,018; Grey Bruce County Home Care, 236,662; Grey, Corporation of the County of, 1,867,664; Grey Sisters of the Immaculate Conception, 5,004,156; Grimsby/Lincoln and District Association, 152,000; Groupe Action pour l'enfant, 229,486; Grove Arnprior and District Nursing Home, 1,243,894; Grove Park Home for Senior Citizens, 1,076,296; Grove Park Lodge, 1,377,857; Guelph Services for the Physically Disabled, 979,767;
- Haarer R. Residence, 143,248; Hagi's Independent Living Services of Thunder Bay, 1,828,594; Haldimand-Norfolk Community Support Home, 564,238; Haldimand-Norfolk, Regional Municipality of, 8,149,499; Haliburton, Corporation of the County of, 1,595,004; Haliburton County Home Support Services, 255,726; Haliburton Kawartha and Pine Ridge District Health Council, 215,017; Halibuton Kawartha Pine Ridge Health Unit, 169,430; Hallowell Nursing Home, 1,913,451; Halton Helping Hands, 720,158; Halton, Regional Municipality of, 8,601,776; Hamilton Convalescent Centre, 1,348,259; Hamilton East Community Services Corporation, 110,619; Hamilton Integrated Living Project, 535,748; Hamilton Jewish Home for the Aged, 220,276; R. Hamilton, 157,503; Hamilton-Wentworth Home Care, 248,447; Hamilton-Wentworth, Regional Municipality of, 13,468,968; Hanover Care Centre, 782,775; Harold and Grace Baker Centre, 2,060,948; Hasting and Prince Edward Counties, 128,401; Hastings, County of, 6,895,644; Heidehof Home for the Aged, 1,434,382; Heidehof Home Support Program, 200,522; Helen Henderson Nursing Home, 829,943; Helping Hands Orillia, 752,766; Heritage Green Nursing Home, 1,640,617; Heritage Nursing Home, 3,740,435; Hiawatha First Nation, 135,607; Highbourne Lifecare Centre, 5,360,422; Hildegard Day Centre, 111,621; Hillside Nursing Home, 1,799,860; Hilltop Manor Nursing Home, 2,941,540; Holland Christian Homes Inc., 217,620; Home and Community Support Services of Grey-Bruce, 467,342; Home for the Aged of West Nipissing, 2,958,357; Honourable R. and H. Lawson Eventide Home, 911,535; Hospice of Windsor Inc., 399,605; Hôtel Dieu of St. Joseph Hospital, 844,022; Huron Adult Day Centre, 269,721; Huron, County of, 4,932,761; Huron County Health Unit, 112,174; Huron Lodge, 200,000;
- I. O. O. F. Senior Citizen Homes Inc., 1,831,184; Idlewyld Manor, 936,164; Ina Grafton Gage Home, 1,457,750; Independent Living Centre of Waterloo Region, 1,841,818; Information London, 140,750; Iroquois Lodge Nursing Home, 940,684; Italian Canadian Benevolent Corporation, 6,396,197;
- James Arnott Nursing Home, 3,023,565; Y. James, 116,035; Jewish Social Services, 154,913; John Noble Home, 8,237,042;
- Kawartha Participation Projects, 1,240,566; Marie Keast, 124,039; Kennedy Lodge Nursing Home, 5,484,627; Kenora District Home for the Aged, 3,739,974; Kensington Village Nursing Home, 2,137,537; Kent, County of, 4,095,569; Kilean Lodge, 978,170; King City Lodge, 624,873; King Nursing Home, 1,544,738; King's Daughters Dinner Wagon, 199,995; Kingston and District Attendant Care, 144,704; City of Kingston Home for the Aged, 6,252,122; Kingston Frontenac Home Care, 264,812; Kingston General Hospital, 919,679; Kingsway Lodge St. Mary's Ltd., 708,370; Kirkland Lake, Town of, 1,518,096; Kistemaker Residential Home, 186,880; Kitchener, Corporation of the City of, 222,881;

Knollcrest Lodge Limited, 1,182,509; Gertrude Kobialko, 194,664; Kristus Darzs Home for the Aged, 1,673,921; J. Kyte, 114,682;

- R. Labelle, 139,632; Lac Seul Band, 138,832; S. Ladanyi, 233,661; Lady Isabelle Nursing Home, 1,284,908; R. Laguisma, 122,942; Lakeview Nursing Home Ltd. 1,206,212; Lamarquette Nursing Home (Can) Ltd., 636,679; Lambton, Corporation of the County of, 8,294,131; Lambton Elderly Outreach Inc., 561,890; Lanark, County of, 4,937,092; Land O'lakes Community Services Corporation, 120,521; Lapalme Nursing Home 2,711,273; Lapointe-Fisher Nursing Home, 3,559,151; Carmen Lawrence, 257,309; Leamington Nursing Home, 2,278,723; Leamington United Mennonite Home and Apartments, 1,172,532; Leeds-Grenville Home Care, 140,853; Leeds-Grenville, United Counties of, 4,364,989; R. Legault, 236,107; Leisureworld Inc., 15,646,958; Lennox and Addington, County of, 2,596,537; Lennox and Addington Senior Outreach Services Inc., 109,738; Lincoln Place, 5,068,020; London, Corporation of the City of, 6,161,983; R. Lowndes, 134,138; Lutheran Nursing Home, 491,777;
- Marguerite MacDonald, 205,115; Madonna Nursing Home, 1,517,680; Maitland Manor Nursing Home, 1,752,404; Manitoulin Centennial Manor, 121,562; Manitoulin, District of, 4,036,991; Manitoulin Lodge, 1,096,954; Maple Manor Nursing Home, 2,063,308; Maple Nursing Home, 182,051; Maple Villa Nursing Home, 1,736,271; The Maples Home for Seniors, 776,864; Marianhill Nursing Home, 649,642; Mariann Home, 655,563; Markhaven Inc., 1,008,036; Marnwood Lifecare Centre, 1,262,518; Maryhill Extended Care Centre Ltd., 640,491; Mauno Kaihla Koti Nursing Home, 1,168,894; Maxville Manor, 3,690,785; Maycourt Convalescent Home, 675,062; Maynard Nursing Home, 1,448,631; McLeod House-Cheshire Homes, 144,305; Meadow Park Inc., 4,492,311; Meaford Nursing Home, 1,354,477; Meals Here and There, East Toronto Branch, 137,289; Meals on Wheels, Dresden Inc., 547,444; R. Meloche, 223,194; Memorial Boys and Girls Club, 131,780; Mennonite Home Association of York County Inc., 1,486,559; Men's Support Services, 125,835; Mercare Homes Inc., 217,209; Metropolitan Toronto Home Care, 1,405,728; Metropolitan Toronto Legion Village, 747,182; Metropolitan Toronto, Municipality of, 82,580,570; Michipicoten, Township of, 126,381; Middlesex County Home for the Aged, 3,553,293; Middlesex London Home Care, 714,522; Middlesex Terrace, 2,043,949; Mid-Toronto Community Services, 856,492; Milverton Nursing Home, 349,714; Mississauga, City of, 152,756; Mississaga Lifecare Centre, 3,976,662; Mississauga Nursing Home, 1,121,036; Mitchell Nursing Home, 863,373; Mohawks of the Bay of Quinte, 216,710; Momiji Health Care Society Inc., 265,901; Mon Sheong Foundation Home, 932,922; Montgomery Lodge, 1,093,983; Moravian of the Thames Indian Band, 303,426; Morrison Residence - Cheshire House Foundation, 602,430; Morriston Park Nursing Home, 526,368; Irene Moskaluk, 133,807; Mount Forest Nursing Home, 534,269; Mount Nemo Lodge, 1,104,208; Munseel Delaware Nation, 158,531; Muskoka, District Municipality of, 2,100,774; Muskoka Nursing Home, 1,357,726;
- National Council of Jewish Women, Toronto Section Foundation, 402,118; Neighbours Allied for Better Opportunities in Residence Support, 297,507; D. Nelson, 174,366; Nepean Seniors Home Support, 221,175; Newcastle Health Care Centre, 1,773,738; Newmarket Extended Care 1,883,920; Niagara District Home Committee for the Physically Disabled, 663,860; Niagara Ina Grafton Gage Home of the United Church of Canada, 562,749; Niagara Integrated Homemakers Program, 128,428; Niagara Regional Home Care, 317,413; Niagara, Regional Municipality of, 19,174,060; Nipissing Band of Ojibways #1, 125,347; Nipissing District East, 5,553,660; Nipissing Manor Nursing Home, 2,920,981; Nipponia Home, 142,820; Nisbet Lodge, 879,560; Nishnawbe-Aski Nation, 324,408; Norcliffe Lifecare Centre, 1,324,276; Norfolk General Hospital, 1,542,046; North Caribou Lake Indian Band, 153,832; North Frontenac Community Services Corporation, 141,303; North Hastings Volunteer Community Services, 184,409; North Park Nursing Home, 1,456,205; North Renfrew Health and Social Planning Committee, 307,072; North York Central Meals on Wheels, 138,071; North York Senior Citizens Centre, 403,847; North Yorkers for Disabled Persons Inc., 525,682; Northdale Manor, 737,146; Northern

Education Centre for Aging-Palliative Care and Health, 151,708; Northumberland, Corporation of the County of, 3,216,533; Northumberland County Community Care Services, 402,061; Northview Nursing Home, 870,757; Northwestern Independent Living Services Inc., 343,120; Norvilla Nursing Home, 797,568; Norwood Nursing Home, 954,127; Nucleus Housing Inc., 1,113,571;

- Oakville Lifecare Centre, 3,499,708; Oakville Senior Citizens Residence, 557,942; Oakwood Park Lodge, 3,445,369; Ojibways of the Garden River Band, 284,062; Ojibways of the Serpent River Indian Band, 269,611; Oliver House Residential Home, 191,227; Ontario Association of Non-Profit Homes and Services for Seniors, 112,746; Ontario Community Support Association, 111,275; Ontario Conference of Mennonite Churches, 1,251,650; Ontario Federation of Indian Friendship Centres, 119,819; Ontario March of Dimes, 12,604,191; Ontario Native Women's Association, 153,925; Onyota'aka Homemakers and Nurses, 335,537; Margaret Onyszkiewicz, 153,576; Organization for Multi-Disabled Inc., 965,144; B. Orpel, 223,581; Township of Osgoode Care Centre, 1,341,436; Ottawa-Carleton Home Care, 1,258,612; Ottawa-Carleton Regional Municipality of, 17,526,095; Ottawa Centre Nursing Home, 1,511,967; Ottawa Jewish Home for the Aged, 868,346; Ottawa West Senior Citizens Support Services, 350,959; Owen Sound, Corporation of the City of, 2,010,851; Owen Sound Health Care Centre, 910,547; Oxford County Home Care, 1,634,201;
- Palliative Care Services for York Region, 154,088; Parents of Technologically Dependent Children of Ontario, 275,000; Parisien Manor Nursing Home 1,302,235; Park Lane Terrace Nursing Home, 1,188,854; Parkdale Golden Age Foundation, 228,246; Parkdale Nursing Home, 2,482,441; Parkhill Residential Home, 150,328; Parkview Manor Nursing Home, 594,114; Parkview Nursing Centre, 2,385,589; Parkview Transit, 158,567; Parkway House, 439,820; Parkwood Manor, 761,159; Parry Sound, District of, 1,626,714; Parry Sound Friends of the Physically Handicapped, 437,694; Participation Apartments-Metropolitan Toronto, 2,324,598; Participation Lodge, Grev-Bruce, 752,675; Participation Projects, 8,466,412; Patricia Region Senior Services Inc., 578,657; Peel and Halton Community Access Services, 828,211; Peel Cheshire Homes (Brampton) Inc., 680,218; Peel Non-Profit Housing Corporation, 296,760; Peel Regional Home Care, 109,548; Peel, Regional Municipality of, 15,160,386; Pentecostal Benevolent Association, of Ontario, 2,752,979; People Care Centre, 1,497,342; People Care Tavistock Inc., 1,736,757; Peterborough, County of, 226,281; Peterborough Home Care, 120,982; A. Petrovich, 131.218; Physically Handicapped Adult Residence of Nipissing and Parry Sound. 816,718; Picton Manor Nursing Home, 253,705; Pine Meadow Nursing Home, 982,569; Pine Villa Nursing Home, 693,693; Pinecrest Manor Nursing Home, 1,191,703; Pinecrest Nursing Home, 1,998,672; Pinehaven Nursing Home, 1,688,376; Pleasant Meadow Manor, 1,218,463; Pleasant Rest Nursing Home, 1,975,878; E. Pollard, 334,611; Port Dover Health Care Centre, 1,359,663; John Pressick, 127,078; Prince Edward, County of, 1,193,204; Prince Edward County Community Care for Seniors, 181,170;

Queensway Nursing Home, 872,423;

RAISE Home Support Services for the Elderly, 170,355; Rainy River, District of, 4,186,266; William Ram, 119,465; Regency Manor Nursing Home, 948,724; Regency Park Place, 1,410,575; Religious Hospitallers of St. Joseph Villa of Cornwall, 4,037,536; Renfrew, County of, 9,297,693; Renfrew County Home Care, 189,620; Rest Haven Nursing Home, 1,060,231; Richmond Terrace, 2,306,762; Ridgetown Village, 774,643; Ritz Lutheran Villa, 923,557; River Glen Haven Nursing Home, 1,866,719; Riverbend Place, 1,007,638; Riverside Health Care Centre, 1,207,099; Riverview Manor Nursing Home, 2,397,310; Riverview Nursing Home (1984) Ltd., 1,379,985; L. Robbins, 151,780; Rockcliffe Nursing Home, 4,032,059; Katie Ross, 209,859; Rotary Laughlen Centre, 2,369,411; Royal Terrace, 1,235,606; Manda Rukavina, 124,051; C. Edwin Russon, 134,391;

- Sagamok Anishnawbek, 121,503; St. Andrew's Centennial Manor, 2.205.186; St. Andrew's Residence, 508,998; St. Christopher House, 783,536; St. Clair O'Connor Nursing Home, 592,398; St. Clair West Meals-On-Wheels Inc., 513,041; St. Elizabeth Visiting Nurses' Association of the Diocese of Hamilton, 169,364; St. Hilda's Towers Inc., 168,017; St. Jacque's Nursing Home, 1,070,531; St. John's Retirement Homes Inc., 166,456; St. Joseph Nursing Home, 1,734,674; St. Joseph's Health Centre of London, 3,748,138; St. Joseph's Heritage, 384,347; St. Luke's Place, 271,152; St. Mark's Support Services for the Physically Challenged Inc., 574,067; St. Olga's Nursing Home, 2,104,369; St. Paul's l'Amoreaux Centre, 874,097; St. Raphael's Nursing Homes Limited, 7,782,964; St. Stephen's Community House, 123,775; St. Thomas, City of, 2,602,615; St. Viateur Nursing Home, 317,362; Salvation Army, 1,475,246; Sandfield Place, 1,030,743; Sandy Lake Band, 150,582; Sara Vista Nursing Centre, 1,123,523; Sarsfield Nursing Home, 896.593; Saugeen Villa Nursing Home, 2,439,148; Scarborough Support Services for the Elderly, 840,746; Sceptre Lifecare Centre, 339,104; Sybil Scott, 113,924; Seaforth Health Care Facility, 325,202; Seaforth Manor, 926,884; Second Mile Club of Toronto, 202,808; Adele Sedore, 209,168; Eefje Sedore, 134,529; Loretta Sedore, 261,512; Senior Activation Maintenance, 207,338; Senior Citizens Centre Inc., St. Joseph's Villa, 220,315; Senior People's Resources in North Toronto, 807,961; Seniors Health Centre Nursing 3,342,746; Service d'entraide Communautaire, 237,563; Home. Services Communautaires de Prescott-Russell, 260.608; Shalom Manor, 157,792; Shalom Village Nursing Home, 1,089,441; Katharine Sharpe, 190,465; Shelburne Residence, 1,247,324; Sherwood Park Manor, 1,342,097; Silvert's Stores Ltd., 508,792; Simcoe, County of, 11,115,982; Simcoe County Association for the Physically Disabled, 1,175,118; Sisters of Charity at Ottawa, 2,662,970; Sisters of Providence of St. Vincent de Paul, 5,205,002; Sisters of St. Joseph, St. Joseph's Hospital, 16,887,316; Six Nations Indian Reserve, 165,285; Society of the Sacred Heart of Jesus, 762,190; Soeurs de la Charité d'Ottawa. 186,964; D. Soulliere, 123,088; South Essex Community Council, 261,255; Southampton Nursing Home, 1,510,213; Southeast Ottawa Community Resource Centre, 129,217; Southrim Enterprises Continuing Care Services, 111,130; Spencer House Inc., 1,312,784; Springdale Nursing Home, 1,370,546; Spruce Lodge, 2,274,289; Stayner Nursing Home, 954,656; Stirling Manor Nursing Home, 1,077,199; Stoney Creek Lifecare Centre, 759,294; Storefront/Humber Inc., 449,507; Stormont, Dundas and Glengarry, United Counties of, 3,927,951; Strathaven Lifecare Centre, 3,789,732; Strathroy Nursing Home, 1,236,246; Strathroy Residential Home, 394,364; Sudbury, District of, 198,000; Sudbury and District Home Care, 317,512; Sudbury Finnish Resthome Society Inc., 256,203; Sudbury, Regional Municipality of, 4,879,925; Summit Place, 2,250,168; Sun Haven Nursing Home, 3,154,245; Sunnycrest Nursing Home Ltd., 2,424,957; Sunnyside Seniors' Day Program, 135,711; Suomi-Koti Nursing Home, 645,280; Sweetbriar Lodge Nursing Home, 1,328,845; Sybil Lodge, 282,367;
- TLC Manor Nursing Center, 821,538; TLC Villa Nursing Home, 1,242,344; Tara Bilgee S., Lodge Residence, 142,431; Sherif Taylor, 282,319; Tayview Nursing Home, 1,876,567; Tecumseh Health Care Centre, 2,541,889; Telfer Place 'Extended Care' Nursing Home, 906,133; Temiskeming Lodge, 1,424,175; Tendercare Nursing Home, 2,271,243; Terrace Lodge 979,773; Therapeutic and Educational Living Centre Inc., 465,990; Three Trilliums Community Place Inc., 880,294; Thunder Bay, Corporation of the City of, 16,313,955; Tilbury Manor Nursing Home, 1,639,795; Tillsonburg and District Multi-Service Centre, 231,562; Timmins, City of, 4,467,775; Tobias House of Toronto, 691,368; Toronto Aged Mens and Womens Home, 3,018,349; Town and Country Homemakers, 695,478; Town of Sioux Lookout, Non-Profit Housing, 512,461; Townsview Lifecare Centre, 4,634,127; Trent Valley Lodge, 1,275,291; Tri-County Mennonite Home Association, 2,407,928; Tri-County Mennonite Homes, 4,300,000; Trillium Court, 790,772; Trillium Ridge, 1,634,748; Trillium Villa Nursing Home, 2,882,495; Trinity Village Care Centre, 432,615; Marlene Tucker, 113,963; Tufford Nursing Home, 1,225,662; Tullamore Nursing Home, 3,024,366; Tyndall Nursing Home, 2,821,730;

- Ukrainian Home for the Aged, 1,444,991; Wayne Underhill, 119,575; Union Culturelle des Franco-Ontariennes, 138,208; Union of Ontario Indians, Nipissing First Nation, 219,908; Unionville Home Society, 2,065,953; United Mennonite Home for the Aged, 1,563,361; United Way of Peel Region, 182,411; Uxbridge Health Care Centre, 2,105,946;
- Valley Manor Nursing Home, 1,396,333; Valley Park Lodge, 1,541,584; Van Daele Manor, 673,512; Van Del Manor Nursing Home, 1,107,385; Vera M. Davis Community Care Centre, 745,017; Versa-Care Ltd., 1,493,604; Victoria County Community Care, 523,135; Victoria Manor Home for the Aged, 3,023,523; Victoria Nursing Home, 1,170,433; Victorian Order of Nurses, 5,727,643; Victorian Order of Nurses, Hamilton-Wentworth, 749,714; Villa Community Care Centre, 2,014,701; Villa Marguerita Nursing Home, 1,311,085; Village Green Nursing Home, 1,394,134; Vision Nursing Home, 1,049,291; Visiting Homemakers Association, 3,997,051; Vista Centre, 274,250; Volunteer Centre of Metropolitan Toronto, 207,672;
- Wabaseemoong Independent Nation, 166,165; Jeanette Wallis, 155,988; Walpole Island First Nation, 437,768; Ward Nine Senior Link, 796,218; Warden Woods Church and Community Centre, 335,522; Waterloo, City of, 209,404; Waterloo Regional Home Care, 363,864; Waterloo, Regional Municipality of, 5,983,069; Watford Nursing Home, 1,141,667; Gary Webb, 174,406; Welland County General Hospital, 1,351,684; Wellington, Corporation of the County of, 3,924,972; Wellington House Nursing Home, 1,126,425; Wellington Nursing Home, 1,952,271; West Hill Community Services, 190,918; West Park Hospital, 443,101; West Toronto Support Services for Senior Citizens and Disabled Inc., 481,696; Westgate Nursing Home, 1,233,994; White Eagle Nursing Home, 1,456,623; Wikwemikong Nursing Home, 852,836; Wildwood Nursing Home, 613,719; Williamsburg, Township of, Non-Profit Housing Corporation, 111,774: Willows Estate Nursing Home, 1,757,803; Windsor, City of, 5,126,783; Windsor Essex Home Care, 416,119; Windsor Western Hospital Centre Inc., 131,302; Wingham Day Centre for the Homebound, 166,531; Winston Hall Nursing Home, 1,900,076; Women's Christian Association of London, 1,689,912; Woodgreen Community Centre, 812,836; Woodland Villa Nursing Home, 2,535,538; Edna Woolger, 117,290; Woolwich Home Support Services Group Inc., 142,339; Wunnumin Lake Band, 119,985;
- Yonge Eglinton Health Centre, 535,780; York Regional Home Care, 162,401; York, Regional Municipality of, 9,501,501; York West Meals on Wheels Inc., 415,458; Yorkview Lifeview Centre, 5,438,550;

Joan Zilinski, 119,836;

Accounts under \$109,000-644,028,038.

Statutory (\$959,647)

Ministers' Salary (\$45,476)

Hon. Ruth Grier April 1, 1993 to March 31, 1994	30,357
Hon. Shelley Wark-Martyn June 17, 1993 to March 31, 1994	11,887
Hon. Karen Haslam April 1, 1993 to June 13, 1993	3,232

Parliamentary Assistants' Salary (\$18,757)

Paul Wessenger	April 1, 1993 to March 31, 1994	9,378
Larry O'Connor	April 1, 1993 to March 31, 1994	9,379

MINISTRY OF HEALTH — Concluded

Government Pharmacy Account (\$895,414)

Abbott Laboratories Ltd., 527,986; Alcon Canada Inc., 60,546; Allied Medical Instruments Inc., 316,849; Apotex Inc., 444,120; Arjo-North Inc., 107,230; Astra Pharma Inc., 161,302; Baxter Corporation, 176.853; Becton Dickinson Canada Inc., 151.053; Berlex Canada Inc., 67.075; Bio Nuclear Diagnostics Inc., 218,153; Bristol Laboratories of Canada, 511,585; Ciba-Geigy Canada Ltd., 241,104; Colgate-Palmolive Canada Inc., 312,071; Connaught Laboratories Ltd., 15,250,820; Cyanamid Canada Inc., 4,947,097; Druggists' Corporation Ltd., 62,297; Eli Lilly Canada Inc., 227,435; Gallimore Enterprises Inc., 159,565; Hoffmann-La Roche Ltd., 165,744; IAF Biovac Inc., 3.211,519; ICN Canada Ltd., 152,809; Ingram and Bell Inc., 343,118; Instrument Service Laboratories, 91,890; Janssen Pharmaceuticals (Canada) Inc., 111,918; Lander Company Canada Ltd., 630,504; Lilo Products, 66,784; Maxill Inc., 79,909; Medical Mart Supplies Ltd., 127,435; Merck Frosst Canada Inc., 2,803,672; Merrell Dow Pharmaceuticals (Canada) Inc., 66,870; Miles Canada Inc., 90,611; Nordic Laboratories Inc., 516,371; Novopharm Ltd., 360,273; Ortho-McNeil Inc., 365,500; Page Products Ltd., 54,930; Parke-Davis Canada Inc., 76,777; Pfizer Canada Inc., 251,094; Pharmascience Inc., 292,695; Procter and Gamble Inc., 82,312; Purdue Frederick Inc., 133,034; Respan Products Inc., 93,963; Rhone-Poulenc Rorer Canada Inc., 650,999; Rougier Inc., 111,197; Sandoz Canada Inc., 79,682; Schering Canada Inc., 52,339; Smith and Nephew Inc., 119,588; Smithkline Beecham Pharma Inc., 1,535,871; Solvay Kingswood Inc., 80,614; Stanley Pharmaceuticals Ltd., 52,545; Starkman Surgical Supply Ltd., 130,922; Taro Pharmaceuticals Inc., 120,105; Technilab Inc., 110,032; Warner-Lambert Canada Inc., 76,705; Wyeth-Averst Canada Inc., 148,024; Accounts under \$44,000-1,589,154.

Government Pharmacy Account	
Transferred to Expenditure: Excess of purchase over distribution and cash sales	895,414

Summary of Expenditure

Salaries and Wages	492,113,332	
Employee Benefits	119,581,567	
Travelling Expenses	7,952,594	
Other Payments	16,900,662,227	
		17,520,309,720
Statutory		959,647
Total Expenditure, Ministry of Health		\$17,521,269,367

MINISTRY OF HOUSING

Hon. Evelyn Gigantes, Minister

DETAILS OF EXPENDITURE

Voted

Salaries and Wages (\$66,774,351)

Temporary Help Services (\$2,081,698):

Accountemps, 71,829; Andrew Chan, 46,538; Contact Human Resources, 53,965; Management Board Secretariat, 1,396,607; Accounts under \$44,000—512,759.

Employee Benefits (\$14,217,522)

- Payments for: Canada Pension Plan, 1,062,248; Dental Plan, 545,372; Employer Health Tax, 1,384,036; Group Life Insurance, 139,751; Long Term Income Protection, 679,531; Public Service Pension Fund, 4,505,849; Supplementary Health and Hospital Plan, 587,002; Unemployment Insurance, 2,079,198; Unfunded Liability—Public Service Pension Fund, 1,792,380; Accounts under \$44,000—7,743.
- Other Benefits: Attendance Gratuities, 104,474; Maternity Leave Allowances, 437,183; Severance Pay, 916,799; Accounts under \$44,00—5,039.

Workers' Compensation Board, 64,264.

Less: Recoveries from Other Ministries (\$93,347): Accounts under \$44,000—93,347.

Travelling Expenses (\$1,817,408)

Hon. E. Gigantes, 3,223; D. Burns, 3,319; W. Anderson-Butcher, 10,615; C. Ballanger-Michaud, 22,030; A.R. Barnes, 9,482; F. Beard, 8,918; T.B. Beernink, 10,046; M. Catahan, 9,970; J. Childs, 8,884; K. Chislett, 13,505; A. Cox, 49,140; A.J. Durbacz, 12,006; D. Forester, 26,265; R. Foster, 10,925; M. Hagerman, 9,056; K. Hamilton, 19,380; S.E. Humphrey, 8,007; H. Kamphof, 22,744; E. King, 12,204; M. Komendat, 8,875; G.H. Lichty, 9,833; J. MacIsaac, 8,033; R. Marsden, 9,274; C.H. Martin, 33,822; H. Martin, 9,713; M.J. Matiasek, 13,484; J. McKinstry, 37,406; R. Metzger, 14,693; M. Nock, 10,237; D. Pianosi, 11,082; C. Pohler, 10,055; D. Prosia, 10,193; M. Riopelle, 13,231; B. Schaab, 13,550; P. Schafft, 26,693; M. Simonato, 12,833; V. St. Pierre, 12,420; J. Steele, 8,935; B.J. Sutherland, 16,105; N. Trudel, 16,286; R.G. Warner, 15,330; A. Wright, 8,346; Accounts under \$8,000—1,217,260.

Other Payments (\$1,047,742,198)

Materials, Supplies, etc. (\$20,205,964):

Amanda Graphics Ltd., 68,608; Attachmate Corp., 111,432; Avebury Research and Consulting Ltd., 189,423; Bell Canada, 446,735; Cadcorp Inc., 73,865; Canada Post Corp., 430,022; Carlos Matus Consulting, 51,660; College Park Management Office, 94,630; Compugen Systems Ltd., 2,370,763; Computer Associates Canada Ltd., 68,487; Computer Corp. of America, 100,013; Computerland, 674,443; Dale Intermediaries Ltd., 50,000; Dun and Bradstreet, 578,954; Entre Computer Centre, 77,705; Evelyn Brown Barrister and Solicitor, 97,360; GSA Consulting Group Inc., 64,324; Harris Adacom Inc., 160,490; Hydra Systems, 63,750; ISM Information Systems, 1,848,456; Inter-City Papers Ltd., 212,559; J.F. Moore Lithographers Inc., 48,581; Karin Caue, 48,180; Kodak Canada Ltd., 124,511; Kristina Genjaga Barrister and Solicitor, 63,364; Bonnie Laing, 48,132; Leipciger Kaminker Mitleman

and Partners Inc., 51,200; Maracle Press Ltd., 68,885; Megalith Technologies, 49,000; Michael S. Panning Computer Consulting, 107,120; Ministries: Attorney General, 2,569,831; Management Board Secretariat, 2,360,934; N. Dean Meyer and Associates Inc., 48,538; Novell Inc. Lan Times, 76,653; Ontario Building Officials Association, 87,095; Ontario Federation of Indian Friendship Centres, 62,500; Ontario New Home Warranty Program, 47,588; Ontario Non-Profit Housing Association, 197,891; PM Computer Services, 81,717; Perfect Printing Co. Ltd., 108,486; Pitney Bowes, 52,492; Postage By Phone, 174,578; Purolator Courier Ltd., 168,486; Ronald Jefferies Barrister and Solicitor, 87,998; Savin Canada Inc., 149,506; Standard Electric (Toronto, 1985) Ltd., 77,652; Telecompute Integrated Systems, 44,447; Toronto College Park Ltd., 76,853; World Business Systems Inc., 69,619; Xerox Canada Inc., 523,196; Paulette N. Zulianello, 49,275; Accounts under \$44,000—4,863,977.

Less: Recoveries from Other Ministries (\$216,000): Municipal Affairs, 63,071; Skills Development, 152,929.

Grants, Subsidies, etc. (\$748,616,531):

ACLI Etobicoke Community Homes Inc., 2,862,759; Abbeyfield Houses Society of Toronto, 119,908; Adam Oliver Housing Co-Op, 803,760; Adjustment Into Society Inc., 182,747; Affordable Housing Now for Parry Sound, 209,736; Agnes MacPhail Women's Co-Op Homes Inc., 1,113,207; Ahmadiyya Abode of Peace, 1,259,952; Ahneen Co-Op Homes Inc., 689,715; Ajax Municipal Housing Corp., 2,020,173; Aldebrain Attendant Care Services of Toronto, 2,379,807; Aldersgate Homes Inc., 423,444; Alexandria Non-Profit Housing Corp., 417,765; Algoma District Housing Authority, 173,800; Algoma Residential Co-Op Inc., 149,594; All Saints Homes for Tomorrows Society, 509,557; Almise Co-Op Homes Inc., 1,613,055; Almonte Community Development Corp., 565,401; Alpha-Court Non-Profit Housing Corp., 641,985; Ambassador-Huron Non-Profit Housing Corp., 704,572; Ambassador Place Watford Optimist Non-Profit Housing, 276,132; Amherstburg Non-Profit Seniors Housing Corp., 148,555; Anchorage Homes Services and Initiative Inc., 242,928; Andes Heritage Housing Co-Op, 402,071; Anglican Houses, 1,941,211; Angus Legion Gardens Senior Citizen Complex, 369,514; Anselma House, 231,236; Appanea Wynds Non-Profit Housing, 213,200; Arbour Village Co-Op Homes Inc., 648,564; Armagh House, 152,598; Artisan Co-Op Homes Inc., 411,746; Ascot Co-Op Homes, 757,794; Asher Christian Seniors Inc., 364,896; Ashwood Co-Op Homes Inc., 319,388; Atahvalpa Co-Op Homes (1987) Inc., 1,463,996; Atikokan Crisis Centre, 166,094; Atikokan Municipal Non-Profit Housing Corp., 181,566; Avenel Non-Profit Housing Corp., 1.617,096; Azilda Senior Citizens Non-Profit Housing Corp., 162,743;

B'nai Brith of Canada, 1,990,446; Banbury Cross Housing Co-Op, 146,266; Bancroft Bible Chapel Non-Profit Housing, 306,470; The Bank of Nova Scotia, 3,060,813; Barbertown Co-Op, 1,944,239; Barrhaven Non-Profit Housing Inc., 431,316; Barrie and District Association for People With Special Needs, 185,844; Barrie Municipal Non-Profit Housing Corp., 5,687,577; Barsa Kelly/Carican Co-Op Homes, 938,231; Bastard and South Burgess Non-Profit Housing Corp., 117,513; Beek Lindsay Seniors Residences Cornwall Inc., 329,864; Beendigan Inc., 335,233; Bellamy Housing Co-Op Inc., 285,240; Belle River Co-Op Homes Inc., 286,733; Belleville Emmanuel Residence for Senior Citizens Corp., 327,969; Belleville Non-Profit Housing Corp., 967,425; Belwoods Centres for Community Living, 172,213; Beth-Zuriel Non-Profit Housing Corp., 608,424; Bethany Christian Residences of London, 246,893; Bethany Co-Op Homes Inc., 708,018; Bethel Seniors Apartments Sarnia Inc., 165,465; Bethlehem Housing Project of Niagara, 324,610; Bethune Housing Co-Op Inc., 195,867; Better Canada Homes Non-Profit Corp., 438,511; Better Living Residential Co-Op, 419,274; Birch Glen Co-Op Homes Inc., 664,560; Birmingham Homes Co-Op Inc., 440,688; Blind River, Town of, Non-Profit, 200,275; Bogart Creek Co-Op, 433,862; Bonar Parkdale Place, 411,362; Bonaventure Place Housing Co-Op, 311,665; Border Towne Co-Op, 451,500; Borelia Co-Op Homes Inc., 650,901; Bowmanville Valley Co-Op Homes Inc., 270,570; Bracebridge Municipal Non-Profit Housing Corp., 365,506; Brant and Brantford Housing Authority, 376,100; Brantford Municipal Non-Profit Housing Corp., 161,424; Brantford Y.M./Y.W.C.A. Non-Profit Homes Association, 520,546; Briar Rose Co-Op Homes Inc., 257,537; Bridge End Housing Co-Op Inc., 259,425;

154

Bristol Road Labourers Local 183, 1,346,696; Britannia Glen Co-Op Homes, 1,068,135; Brock Non-Profit Housing Corp., 173,745; Brockville Municipal Non-Profit Housing Corp., 302,472; Brockville Supportive Non-Profit Housing, 176,246; Brookside Village Co-Op Homes Inc., 595,261; Bruce County Non-Profit Housing Corp., 210,995;

- CRC Self Help Inc., 1,516,917; Calvary House (Markham) Corp., 1,006,176; Calvary Seniors Non-Profit Housing Corp., 207,655; Cambridge Kiwanis Village Non-Profit Housing Corp., 2,955,723; Cambridge Non-Profit Housing Corp., 2,620,234; Canadian Imperial Bank of Commerce, 788,912; Canadian Imperial Bank of Commerce Mortgage Corp., 1,572,911; Canadian Martyrs Seniors Residence East York Inc., 354,242; Canadian Mental Health Association Oxford County Branch, 145,714; Canadian Mental Health Association-Peterborough, 1,594,713; Cara Community Corp., 783,797; Cardinus Housing Co-Op, 687,121; Carleton Place Non-Profit Housing Corp, 320,942; Casa Bella Senior Citizen Apartment Inc., 301,824; Castle Arms Non-Profit Housing Corp., 3,094,599; Cencourse Project Inc., 386,063; Central Gospel Community Homes Inc., 628,398; Centre for Equality Right in Accomodation, 183,735; Centre Ste-Therese, 197,809; Centretown Citizens (Ottawa) Corp., 4,799,914; Centreville '1' Non-Profit Housing Corp., 618,908; Chapleau Association for Community Living-Housing, 136,902; Charles Darrow Housing Co-Op, 967,209; Chartwell Baptist Community Homes, 693,277; Chatham Hope Non-Profit Housing Corp. (Phase IV), 898,272; Chatham Hope Non-Profit Housing Inc., 397,145; Chelsea Green Home Society, 924,075; Cheshire Homes of London Inc., 128,294; Christian Horizons, 125,124; Church of the Atonement (Alderwood) Senior Citizens Project, 163,043; Church of the Master Homes Corp., 824,856; City Park Co-Op Apartments Inc., 1,490,373; Clairvue Housing Co-Op Inc., 699,828; Clarion Co-Op Homes Inc., 674,732; Cobourg Non-Profit Housing Corp., 710,512; Cochrane Housing Support Services Inc., 264,809; College Green Co-Op Homes Inc., 346,234; Collingwood Municipal Non-Profit Housing, 432,585; Columbus Club of Sault Ste. Marie Housing Corp. (Phase I), 407,670; Columbus Estates of Chatham Inc., 844,485; Columbus Non-Profit Housing of Strathroy, 216,168; Columbus Place for Seniors of Fort Frances Inc., 357,315; Commission de Logment de Vanier, 282,992; Commonwealth Co-Op Homes, 275,790; Community Housing Project, 109,575; Community Living Alternatives-Scarborough, 136,728; Community Living Association for South Simcoe, 119,409; Community Living Huronia, 187,240; Community Living Timmins/Integration Communautaire, 145,380; Community Works Non-Profit Housing, 1,699,655; Consideration Co-Op Homes Inc., 1,332,584; Constance Hamilton Housing Co-Op, 109,673; Coop d'habitation La Chaumière Inc., 172,780; Coop d'habitation Desloges Inc., 1,101,876; Coop d'habitation St. Georges Housing, 698,918; Coop d'habitation Voisins Inc., 619,677; Co-Op Homes of Prosperty and Equality, 252,174; Copernicus Lodge and CMHC, 149,532; Coral Non-Profit Homes (Barrie) Inc., 1,172,587; Corktown Co-Op Homes Inc., 519,894; Cornwall and Area Housing Authority, 148,426; Cornwall Municipal Non-Profit Housing Corp., 569,845; Cornwall Non-Profit Housing Corp. Phase III, 950,493; Country Spirit Co-Op Homes Inc., 725,162; Credit River Municipal Non-Profit Housing Corp.-Quarry Gates, 404,695; Cypriot Homes of the Kitchener-Waterloo Area, 550,783;
- Dalhousie Non-Profit Housing Co-Op, 216,243; Dan Benedict Housing Co-Op, 1,891,916; Davis Drive Non-Profit Homes Corp., 1,032,339; Daystar Community Homes, 339,208; Deep Quong Non-Profit Homes Inc., 767,280; Demetrius Residence, 225,981; Dereham Forge Housing Co-Op, 421,886; Deseronto Non-Profit Housing Corp., 225,130; Dixon Neighbourhood Homes Inc., 115,686; Dobbin Housing Co-Op Inc., 459,720; Dorothy Klein Seniors Housing, 1,369,734; Dove Co-Op Homes Inc., 227,265; Drouillard Place Non-Profit Housing Inc., 373,890; Drumbo and District Housing Corp., 162,427; Dryden Municipal Non-Profit Housing Corp., 667,558; Dufferin Association for Community Living, 142,413; Dufferin County Housing Authority, 118,220; Dufferin Gardens Co-Op Homes Inc., 290,198; Duffin's Creek Co-Op Homes, 746,658; Duncan Mill Labourers' Local 183 Co-Op Homes Inc., 1,577,808; Dundas Valley Non-Profit Housing Corp., 483,239; Dunnville Non-Profit Housing Corp., 604,857; Durham Christian Homes, 525,608; Durham Region Non-Profit Housing, 6,923,928; Dutton and District Lions Non-Profit Housing, 110,057;

- EFBC Non-Profit Housing Corp., 342,595; Eagleson Co-Op Homes, 391,536; East Niagara Housing Authority, 132,104; Ebony Group Community Homes of Hamilton, 552,570; Ecuhome Corp., 1,242,049; Edenwood Seniors Village Inc., 996,083; Eileen Tallman Co-Op Homes of Ottawa-Carleton, 124,307; Elizabeth Overend Non-Profit Housing Orillia Inc., 515,625; Elkview Gardens, 438,761; Ellwood House Inc., 228,560; Elmview Estates Housing Co-Op, 442,228; Embro and Area Seniors Housing Corp., 163,867; Emily Murphy Non-Profit Housing Corp., 480,956; Emily Murphy Second Stage Residences, 259,501; Emmanuel Lutheran Manor Victoria Village, 542,850; Erin Court Co-Op Homes Inc., 2,620,980; Espanola Non-Profit Housing Corp., 282,444; Evangel Hall Non-Profit Housing Corp., 740,694; Exandarea Meadows Housing Co-Op, 261,376;
- FCCP Non-Profit Housing Corp., 680,598; Faith Lutheran Social Services, 346,872; Faith Non-Profit Housing Corp. (Fort Frances) Inc., 339,757; Family Transition Place, 118,186; Federation of Metro Tenants' Association, 115,982; Fenelon Area Independent Living Association, 199,903; Fiddleville (Shelburne) Non-Profit Housing Corp., 110,026; Fifty Plus Housing Co-Op, 174,952; First Erdelyi Non-Profit Housing Corp., 1,236,681; First Place Hamilton Housing Corp., 926,422; First Step Non-Profit Homes of Toronto, 490,819; Five Arches Non-Profit Housing Corp., 265,115; Forest Quarter Family Residence Inc., 446,203; Formosa Seniors Non-Profit Housing Corp., 179,845; Fort Erie Municipal Non-Profit Housing Corp., 754,397; Fort William Legion Branch # 6 Housing, 298,432; Forum Italia Non-Profit Housing Corp., 2,479,949; Foyer Richelieu, 215,743; Frank Long Co-Op Homes Inc., 304,413; Fred Victor Mission, 805,106; Freelton Lions Villa, 247,572; Friendship Place d'amitie Residence Rayside Balfour, 276,412; Friuli Benevolent Corp., 653,954; Frontenac, County of, Non-Profit Residental Corp., 409,008; Frontier's Foundation (Operation Beaver), 500,000;
- GT Senior Apartment of Arnprior Inc., 195,094; Gananoque Family Housing Inc., 205,024; Garafraxa Non-Profit Homes Inc., 192,776; Gateway Community Homes (Durham) Inc., 211,706; Genesis (London) Housing Co-Op Inc., 323,121; George Jeffrey Childrens Treatment Centre, 270,023; Geraldton Municipal Non-Profit Corp., 149,589; Ghegoggin Co-Op Homes Inc., 1,570,327; Gilzean's Creek Housing Co-Op Inc., 141,706; Glen Davis Equities Ltd., 744,334; Glen Gardens Housing Co-Op Inc., 851,544; Glenn Haddrell Housing Co-Op Inc., 512,960; Glencoe District Lions Non-Profit Housing, 154,533; Gloucester Non-Profit Housing Co-Op, 1,168,518; Golden Age Manor (Emo) Inc., 109,253; Golden Sunshine Municipal Non-Profit Housing Corp., 132,503; Goldlist Property Management, 150,500; Good News Community Homes, 320,483; Good Shepherd Non-Profit Homes Inc., 1,078,278; Gore Bay Non-Profit Housing Corp., 225,966; Grace Hartman Housing Corp., 1,170,348; Grachanica Non-Profit Housing Corp., 407,724; Gran Columbia Hiscan Non-Profit Housing Corp., 907,181; Grand River Non-Profit Housing Corp., 262,019; Gravenhurst Non-Profit Housing Corp., 301,244; Greek Orthodox Community of the Holy Trinity Church Non-Profit Housing Corp., 589,936; Greenvale Co-Op Homes Inc., 407,664; Grey Bruce Community Health Corp., 141,853; Guelph Non-Profit Housing Corp., 3,848,580; Guelph Wellington Women in Crisis, 254,168;
- Habitat Boreal Inc., 472,180; Haldimand, Town of, Non-Profit Housing Corp., 187,421; Half Way House, 123,056; Haliburton Community Housing Corp., 172,465; Halton Adolescent Support Services, 247,111; Halton Development and Non-Profit Housing Accomodation Corp., 4,677,025; Halton Housing Authority, 335,550; Hamilton Baptist Non-Profit Homes, 1,539,379; Hamilton, City of, 477,868; Hamilton, City of, Municipal Non-Profit Housing Corp., 3,360,048; Hamilton East Kiwanis, 3,591,650; Hamilton Portuguese Community Homes Inc., 898,778; Hamilton-Wentworth Housing Authority, 113,230; Harbour Channel Housing Co-Op, 1,226,344; Harmony Non-Profit Housing Corp. of Western Ontario, 871,740; Harmony-King Co-Op Homes Inc., 336,492; Harry Sherman Crowe Housing Co-Op, 1,424,430; Hawkesbury Non-Profit Housing Corp., 672,005; Hazeldean Housing Co-Op, 848,280; Hearst Kapuskasing and Smooth Rock Falls Counselling Services, 115,080; Hearst, Town of, Non-Profit Housing Corp., 629,040; Heathercross Charitable Foundation, 279,289; Heimathof Retirement Home Inc., 331,693; Hellenic Home for the Aged Inc., 540,922; Heritage Community Housing Corp., 745,351; Heritage Green Senior Centre, 110,735; Hesperus Fellowship Community of Ontario,

228,398; Hiatus House, 293,419; Highland Homes Co-Op Inc., 124,305; Hillside Place-Peel Non-Profit Housing Corp., 115,053; Holcro Non-Profit Housing Corp., 1,005,774; Holy Cross Villa Non-Profit Housing Corp., 251,934; Holy Name Community Non-Profit Housing Corp., 395,094; Holy Trinity Non-Profit Residences York, 1,255,085; Home Starts Inc., 122,829; Homeland Non-Profit Housing Complex Inc., 146,781; Homes First Society, 2,748,081; Homeward Family Shelter, 383,072; Hope Seniors Centre—Danforth, 369,974; Horizon Co-Op Homes Inc., 467,396; Hostel Services (Durham Region) Inc., 324,804; Hotinohsioni Inc., 161,000; House of Compassion, 150,516; House of Friendship of Kitchener, 624,001; Houselink Community Homes, 1,506,302; Houses Opening Today Toronto Inc., 412,507; Housing Help Centre of Hamilton, 139,750; Housing Help/Aide Logement, 149,324; Housing Our People Economically (Hope/Hamilton) Inc., 301,763; Huntsville Municipal Non-Profit Housing Corp., 373,241; Huron County Housing Authority, 149,473;

- ITCA Community Involvement Inc., 614,861; Ibercan Homes Non-Profit Corp., 900,045; Indo Canadian Non-Profit Housing Corp. of Peel, 756,451; Ingamo Family Homes, 283,947; Innstead Co-Op Inc., 192,522; Integrative Housing, 239,581; Inter-Faith Homes Corp., 1,178,704; Interchurch Community Development Corp., 210,432; Interim Place, 290,664; Isles of Innisfree Non-Profit Homes Inc., 541,776; Italian Canadian Benevolent Seniors Apartments Corp., 1,616,098; Italian Housing Corp. of Sault Ste. Marie, 475,253;
- Ja'fari Islamic Housing Corp., 260,030; Jack Goodlad Senior Citizens Residence Corp., 1,526,028; Jaycees Brantford Non-Profit Homes Corp., 219,682; Jessie's Housing, 489,823; John Fitzpatrick Steelworkers Housing Co-Op Inc., 2,259,002; John Moynahan Co-Op Homes Inc., 331,466; Jubilee Gardens Non-Profit Housing Corp., 1,551,506;
- K-W Habilitation Services, 177,071; Kairos Non-Profit Housing of Peterborough, 112,837; Kaleidoscope Co-Op Homes Inc., 651,159; Kancro Non-Profit Homes Corp., 1,896,180; Kashadaying Residence Inc., 187,278; Kawartha Participation Project, 1,155,142; Kay Bee Seniors Non-Profit Housing, 169,497; Keith Whitney Homes Society, 1,374,346; Kenneth Crescent Non-Profit Homes Inc., 602,937; Kenogamisis Non-Profit Housing Corp., 116,858; Kenora Assembly of Resources, 162,810; Kenora Municipal Non-Profit Housing Corp., 1,144,282; Kent Park Community Homes Simcoe, 624,866; Kingston Co-Op Homes Inc., 137,440; Kingston Friendship Homes Inc., 157,988; Kingston Homebase Non-Profit Housing, 160,619; Kingston Municipal Non-Profit Housing Corp., 1,372,099; Kingsway Lambton Home for Seniors Inc., 1,307,256; Kinsmen Court Home for Men and Women, 213,223; Kinwell Place Non-Profit Housing Corp., 160,834; Kirkland Lake Non-Profit Housing Corp., 870,877; Kitchener Alliance Community Homes Inc., 1,985,319; Kitchener, City of, Finance Department, 5,720,593; Kitchener Waterloo YWCA, 484,376; Kiwanis Club of Scott's Plains (Peterborough) Housing Inc., 351,349; Kiwanis Non-Profit Homes of Rodney Inc., 147,336; Knights Village Non-Profit Housing, 1,968,836;
- LIUNA (Hamilton) Association, 4,317,021; La Paz Co-Op Homes Inc., 880,116; Labour Community Service Centre Family, 451,580; Labourview Co-Op Homes Inc., 243,736; Lakehead Christian Senior Citizen Apartment Inc., 250,313; Lakeshore Gardens Co-Op Homes Inc., 1,222,408; Lakeshore Village Artists' Co-Op Housing Federation of Toronto, 912,144; Lancaster and District Non-Profit Housing Inc., 192,856; Las Americas Co-Op Homes, 721,944; Latin American/Canadian Non-Profit Housing (London), 160,181; Le Foyer des Aines Francophones de Timmins Inc., 229,653; Leeds and Brockville Housing Authority, 181,703; Legion Senior Housing Inc. Kingsville, 200,156; Legion Village-96 Seniors Residence Brockville, 460,802; Leta Brownscombe Co-Op Homes Inc., 603,360; Life Centre Non-Profit Housing Corp., 1,348,358; Lindsay Non-Profit Housing Corp., 1,010,728; Lions' Club of Sault Ste. Marie Housing Corp., 401,950; Lions Douglas Heights Seniors Residence, 426,832; Little Current Place Non-Profit Housing and Elderly Citizens Centre Corp., 171,624; Logement à but non lucratif de la Corp. du Village d'Alfred, 344,534; Logement la Nativité, 414,075; Lois Miller Co-Op Housing, 485,112; Lom Nava Housing Co-Op Inc., 635,336; London Housing Registry, 115,249; London Innercity Faith Team, 122,991; London Non-Profit Multicultural Residences,

515,788; London Polonia Towers Inc., 441,984; London Second Stage Housing Committee, 371,767; London Town Co-Op Homes Inc., 426,584; Long Point Area Non-Profit Housing Corp., 304,261; Los Andes of Hamilton Co-Op Inc., 634,869; Loughborough Housing Corp., 292,447; Loyola Arrupe Corp., 1,467,180; Lucan Community Non-Profit Apartment Corp.— Lions Parkview Place, 202,406; Lutheran Community Housing Corp., 793,215; Lutheran Homes Niagara, 526,080; Lutheran Independent Living London St. Ansgar Place, 197,100; Lutheran Social Service (Owen Sound) Inc., 387,177;

Machell's Corners Housing Co-Op, 784,945; Machin Municipal Non-Profit Housing Corp., 238,920; Mactier and District Community Housing, 200,046; Madison Avenue Residences for Psychiatric Patients, 192,053; Main Stream, 152,464; Les Maisons Co-Op Val Caron Inc., 214,566; Maison Fraternite (Cantin St), 131,297; Maisons Coop St. Jacques Inc., 448,719; Manitoulin Mental Health Clinic, 157,764; Manitouwadge Municipal Housing Corp., 482,831; Manitouwadge Municipal Non-Profit Housing Corp., 281,756; Maple Glen Housing Co-Op Inc., 481,958; Maple Heights Non-Profit Housing Corp., 164,810; Maple Leaf Drive Seniors Non-Profit Residential Corp., 540,255; Marathon Municipal Non-Profit Housing, 712,250; Marconi Non-Profit Housing Corp., 1,188,343; Margaret Laurence Housing Co-Op Inc., 354,846; Maria Fernanda Non-Profit Housing of Ontario, 746,706; Marigold Co-Op Homes Inc., 767,775; Mariner's Co-Op Homes Inc., 293,634; Mario De Giovanni Co-Op, 1,203,621; Mariposa Co-Op Homes Inc., 369,702; Marmora District Non-Profit Housing Corp., 208,498; Marwick Property Management, 2,481,895; Mary Centre of the Archdiocese of Toronto, 260,057; Masaryktown Non-Profit Residences Inc., 2,083,308; Mascot Place Housing Co-Op, 700,835; Mason's Landing-Peel Non-Profit Housing Corp., 142,110; Massey Centre for Women, 689,426; Matrix Affordable Home for the Disadvantaged, 774,754; Matthew Co-Op Housing Inc., 617,144; Maurice Coulter Housing Co-Op, 1,295,604; Max Saltsman Community Co-Op Homes Inc., 1,205,035; McClure Community Homes Inc., 2,306,257; McGivney Community Homes Inc., 370,160; Meadowdale Community Housing Co-Op, 381,175; Meadowgreen Co-Op Homes Inc., 899,456; Meadows Peel Non-Profit Housing Corp., 308,334; Mel Swart Co-Op Homes Inc., 138,987; Melbourne Housing Corp., 135,174; Men's Support Services of York Region, 245,570; Menno Lodge of Aylmer Inc. Housing Committee, 181,366; Metro Toronto Housing Co. Ltd., 33,710,662; Metropolitan Toronto Association for Community Living, 898,415; Metropolitan Toronto Housing Authority, 1,261,080; Metta Housing Co-Op Inc., 300,498; Micah Homes Non-Profit Housing Corp., 1,459,884; Michipicoten Non-Profit Housing Corp., 352,042; Milton Community Homes Inc., 249,072; Mimico Co-Op Homes, 2,360,525; Mississippi Community Ventures, 156,371; Momiji Seniors Residence, 151,866; Moonstone Co-Op Homes Inc., 342,336; Moosonee Non-Profit Housing Corp., 988,471; Morley Municipal Housing Corp., 136,665; Mount Forest Non-Profit Housing Corp., 340,626; Mount Lakeview Non-Profit Housing Corp., 1,083,520; Muki Baum Association, 137,660; Muslim Non-Profit Housing Corp., 611,688; Mutually Assisting Residential Community, 253,681;

Nainstay Non-Profit Buildings Inc., 193,606; Nakiska Co-Op Homes Inc., 1,149,950; National Capital Region Vietnamese-Canadian Non-Profit Housing Corp., 233,221; National Council of Jewish Women of Canada, 457,599; Needlewood Glen Housing Co-Operative Inc., 310,294; Nelson Co-Op Homes Inc., 1,105,560; Nepean Housing Corp., 2,510,363; New Beginnings Housing Project of Chatham, 307,777; New Generation Co-Op Homes, 309,762; New Haven Manor-Peel Non-Profit Housing Corp., 287,625; New Hope Housing Community Centre, 306,402; New Leaf Living and Learning Together Inc., 629,939; New Liskeard Non-Profit Housing Corp., 329,906; Niagara Falls, City of, Non-Profit Housing Corp., 952,477; Niagara Ina Grafton Gage Home, 682,194; Niagara Neighbourhood Housing Co-Op Inc., 882,892; Nisbet Lodge-McClintock Manor, 149,567; Niska Non-Profit Homes Inc., 179,940; North Bay Community Housing Initiatives, 453,022; North Bay Municipal Non-Profit Housing Corp., 818,025; North Hasting Non-Profit Housing, 262,631; North Pickering Development Corp., 666,839; North Waterloo Housing Authority, 138,000; Northminster Residences of Toronto, 1,667,271; Northtown Co-Op Homes Inc., 492,406; Northview Meadow Co-Op Homes Inc., 2,933,724; Northwood Park Co-Op Homes Inc., 324,720; Nottawasaga Co-Op Homes Inc., 617,651;

- Oakville Re-entry Homes Inc., 128,552; Oakwil Non-Profit Homes Corp., 158,940; Odell-Jalna Residences of London, 1,062,823; Odessa Non-Profit Housing Corp., 232,820; Ontario Housing Corp., 120,787,543; Ontario Mortgage Corp., 2,135,257; Ontario Non-Profit Housing Association, 490,000; Open Door Concepts Welland Inc.-Canal View Homes, 528,214; Opeongo Non-Profit Community Residential Development Inc., 298,411; Operating Engineers Local 793 Non-Profit Inc., 1,259,304; Operation Springboard, 625,524; Orchard Grove Housing Co-Op Inc., 1,715,268; Organization for the Multi-Disabled (Thunder Bay) Inc., 137,103; Orillia Association for the Handicapped, 123,843; Orillia Christian Fellowship Non-Profit Housing Corp., 1,144,039; Orillia, City of, Municipal Non-Profit Housing Corp., 912,795; Orion Co-Op Housing Corp., 405,048; Oshawa and District Association for Community Living, 310,446; Oshawa Branch #43 Legion Senior Citizen Manor Corp., 402,927; Oshawa Y.W.C.A., 410,942; Ottawa Carleton Regional Housing Authority, 334,885; Ottawa, City of, 1,512,278; Ottawa, City of, Non-Profit Housing Corp., 20,592,492; Ottawa Vietnamese Non-Profit Residence Corp., 674,355; Ottawaska Housing Corp., 400,546; Our Lady of Smolensk Russian Orthodox Retirement Centre, 403.324; Our Lady of Victory Senior Citizens Residence York Inc., 1,300,476; Our Saviour Thistletown Lutheran Lodge, 719,950; Owen Sound Branch #6 Legion Non-Profit Housing Corp., 186,934; Owen Sound Municipal Non-Profit Housing Corp., 1,634,601:
- PAM Gardens Non-Profit Housing Inc., 993,566; Pablo Neruda Non-Profit Housing Corp., 1,224,234; Paderewski Society Home Niagara, 247,109; Palace Place Co-Op Homes Inc., 524,996; Parkview House Co-Op, 136,740; Parkview Village Retirement Community, 208,328; Parkwood Manor, 145,966; Parry Sound Friends of the Physically Handicapped, 274,153; Parry Sound Municipal Non-Profit Housing Corp., 188,988; Participation House-Toronto Parent Association, 173,285; Participation Lodge/Grey Bruce, 155,862; Pawating Co-Op Homes Inc., 219,414; Peace Ranch Inc., 151,730; Peel Non-Profit Housing Corp., 33,932,391; Peel Regional Housing Authority, 871,083; People's Choice Co-Op Homes Inc., 761,242; Percy Heights Housing Co-Op, 322,144; Percy Township Non-Profit Housing Corp., 167,475; Performing Arts Lodges of Canada, 2,111,450; Perth and Stratford Housing Authority, 114,100; Phoenix Rising Non-Profit Housing Inc., 269,023; Phoenix Stage 2 Housing of Huron County, 311,313; Physically Handicapped Adults' Rehabilitation Association, 779,830; Picton Seniors Non-Profit Housing, 283,117; Pillette Green Housing Corp., 198,990; Pinafore Station Co-Op Homes, 208,269; Pinecroft Co-Op Homes Inc., 720,111; Pinefield Non-Profit Homes of Ontario, 556,758; Place Saint-Laurent, 394,446; Port Burwell Family Residences, 138,634; Port Burwell Non-Profit Housing Corp., 132,675; Port Colborne Co-Op Homes, 444,130; Port Elgin Rotary Non-Profit Accommodations, 113,184; Port Hope Non-Profit Housing Corp., 261,641; Porto Village Non-Profit Housing Inc., 283,662; Priory Square Co-Op Homes, 722,301; Prism Co-Op Homes Inc., 743,600; Prisma Non-Profit Housing Corp., 1,161,120; Projet Esperance/Project Hope Non-Profit Housing, 1,645,524; Project 441 Non-Profit Homes Corp., 380,974;

Quinte's Isle Non-Profit Housing Corp., 241,440;

Rakoczi Villa Non-Profit Housing Corp., 1,505,069; Red Rock Municipal Non-Profit, 117,195;
Redlake Municipal Non-Profit, 516,893; Reena Foundation, 1,219,243; Regatta Place Co-Op Homes Inc., 243,362; Regeneration House Inc., 201,546; Region of York Housing Corp., 3,644,620; Religious Hospitallers of Saint Josephs Housing Corp., 290,898; Renfrew County and Pembroke Housing Authority, 120,902; Résidence la Joie à but non-Lucracis de Ste Albert Inc., 152,182; Résidence Richelieu Windsor Inc., 367,068; Residences Mutuelles (Legion #225), 126,810; Richmond Hill Co-Op Homes Inc., 1,165,651; Richmond Hill Ecumenical Homes Corp., 24,959,437; Richview Baptist Foundation, 1,853,817; Rideaucrest Non-Profit Housing Corp., 281,540; Ridelle Co-Op Homes Inc., 207,101; Ridgetown Community Estates (Non-Profit) Inc., 198,180; Ridley Terrace Non-Profit Homes, 558,756; River Park Non-Profit Housing Corp., 242,273; Robert Cooke Co-Op Homes, 1,065,701; Rockland Housing Corp., 162,090; Rockview Seniors Co-Op Homes Inc., 394,479; Rosetown Municipal Non-Profit, 523,814; Rotary (Don Valley) Cheshire Homes Inc., 469,668; Roxborough, Township of, Non-

Profit Housing Corp., 129,965; Royal Canadian Legion Senior Citizens Complex (Phase II), Branch #393, 311,962; Royal Canadian Legion Veteran Homes Corp., 206,438; Royal Canadian Legion Villa Kingston, 321,088; Royal Canadian Legion Village, Branch #133, 177,367; Royal Canadian Legion Village, Branch #414, Non-Profit Housing Corp., 210,259; Royal City Housing Co-Op Inc., 245,884; Royal Oaks Housing Co-Op, 670,284; Rupert Hotel Coalition, 118,850; Russell Meadows Accomodations Inc., 239,111; Rye Gate (Tecumseh) Co-Op Homes, 373,968;

St. Andrew Thomas Senior Citizens Residence, 288,456; St. Andrews Non-Profit Housing Corp., 121,674; St. Catharines Senior Citizens Residence, 273,386; St. Charles Co-Op Homes Inc., 241,830; St. Clair O'Connor Community Inc., 369,162; St. Isidore Non-Profit Housing Corp., 175.807: St. John's Retirement Homes, 312.235: St. John's Senior Citizen's Home, 279.733: St. Joseph's Non-Profit Housing Corp., 1,192,361; St. Joseph, Township of, Municipal Non-Profit Housing Corp., 122,330; St. Jude Community Homes, 575,895; St. Luke's Close of Burlington Inc. Corp., 368,388; Saint Luke's Dixie Senior Residence Corp., 225,827; St. Margaret's Towers Inc., 303,690; St. Mark's Non-Profit Housing Corp., 1,063,907; St. Martins Co-Op Homes Inc., 553,349; St. Mary's Senior Residence Barrie Inc., 426,756; St. Mary's Senior Residence Brampton, 1,402,248; St. Matthew's (Richmond Hill) Homes, 394,863; St. Matthew's Bracondale House, 408,278; St. Michael's Halfway Homes, 365,340; Saint Monica House, 197,239; St. Paul's Court, 133,883; St. Paul's United Church Non-Profit, 378,083; St. Thomas-Elgin Association for Community Living, 131,473; St. Vladimir's Russian Residence in Ottawa Inc., 469,115; Sts. Peter and Paul Ukrainian Community Homes, 411,102; Salvador Del Mundo Co-Op, 786,954; Salvation Army Community Living, 156,257; Salvation Army Housing Services, 128,203; Salvation Army-Mens Hostel, 249,795; Sampaguita Fillipino Village of Mississauga, 218,315; Sandhills Co-Op Homes Inc., 740,259; Saorsie Co-Op Homes Inc., 1.048.821; Sarnia and Lambton Housing College Park Plaza, 201.404; Sarnia-Lambton Berean Community Housing, 619,621; Sault Moose Lodge Housing Corp., 359.087; Scarborough Heights Co-Op, 1,832,824; Scarborough Housing Help Centre, 111,397; Schomberg Lions Club Non-Profit Housing Corp., 290,616; Scotia Mortgage Corp., 1,088,514; Secord Avenue Co-Op Homes Inc., 323,136; Serson Clarke Non-Profit Housing Corp., 424,907; Settlers Non-Profit Housing Inc. (Parkland Court), 415,480; Shamrock Co-Op Homes. 1.232,319; Shamrock Non-Profit Homes Inc., 481,596; Shefford Heritage Housing Co-Op Inc., 262,108; Shehrazad Non-Profit Homes Inc., 865,971; Sheppard's Green Co-Op Homes Inc., 233,676; Simcoe, Town of, Non-Profit Housing, 295,149; Sionito Community Development Corp., 147.831; Sioux Lookout, Town of, Non-Profit Housing Corp., 772,155; Skyline Co-Op Homes Inc., 694,074; Slavonia-Croatian Non-Profit Homes Inc., 794,061; Slovenian Society of St. Joseph, 224,954; Société des Bon Amis-Vallee Inc., 167,276; Société Nolin de Sudbury Inc., 367,226; Society of St. Vincent de Paul, 157,289; Solidarity Lodge Senior's Apartment (Sudbury) Inc., 242,956; Sons of Italy (Hamilton), 562,939; South and Metcalf Developments Inc., 348,395; South Crosby Non-Profit Housing Corp., 306,309; South East Grey Non-Profit Housing Corp., 115,941; South Hastings Non-Profit Housing Corp., 698,472: South Niagara Gateway Family Homes, 555,992; South Simcoe and Barrie Housing Authority, 120,948; Spirit of 1919 Housing Co-Op, 536,002; Spruce Lodge Municipal Non-Profit Housing Corp., 424,557; Staanworth Non-Profit Housing Corp., 526,603; Stamford Kiwanis Non-Profit Homes, 192,972; Start 103, 158,971; Stephen Washington Foundation, 204,012; Stephenson Senior Link Homes, 2,206,179; Stoneworth Co-Op Homes Inc., 719,448; Stoney Creek Non-Profit Housing Corp., 1,715,435; Strathroy Housing for the Handicapp, 117,796; Street Haven at the Crossroads, 361,694; Sturgeon Falls Municipal Non-Profit Housing Corp., 1,046,993; Sudbury Finnish Rest Homes-#2, 158,355; Sudbury Y.W.C.A., 158,757; Sunrise Place Non-Profit Housing Co-Op, 424,470; Sunrise Seniors Place (Oshawa-Durham) Inc., 829,994; Sunshine Homes Non-Profit Inc., 1,401,209; Suomi Koti of Thunder Bay Inc., 417,136; Supportive Housing Coalition (Moss Park), 7,154,088; Supreme Habitats for Seniors and Families in Nipissing, 262,105; Sutherland Place Co-Op Homes Inc., 390,153; Swansea Town Hall Residences, 587,205;

Taiga Non-Profit Housing Corp., 219,004; Tamil Co-Op Homes Inc., 1,071,780; Tannenhof Co-Op Homes, 346,141; Tansley Park Community Homes Inc., 157,430; Tay Valley Non-Profit

Housing Corp., 186,957; Tayside Community Support Option, 153,930; Terra Bella Non-Profit Housing Corp., 3,280,318; Terrace Housing Co-Op, 284,610; Thedford Non-Profit Housing (Family), 144,648; Thorne View Co-Op Homes Inc., 232,892; Thornhill Green Co-Op Homes Inc., 404,635; Thornhill St. Lukes Seniors Home Inc. Corp., 315,429; Thorold Municipal Non-Profit Housing Corp., 565,040; Thunder Bay, City of, Municipal Non-Profit Program, 286,360; Thunder Bay, City of, Non-Profit Housing Corp., 3,225,502; Thunder Bay Deaf Housing Inc.. 124,423; Thunder Bay District Housing Authority, 411,141; Thunder Bay Seaway, 162,296; Tillsonburg, Town of, Non-Profit Housing Corp., 325,227; Timmins, City of, Non-Profit Housing Corp., 623,934; Timmins Housing Authority, 287,665; Tinimint Housing Non-Profit Inc., 1,020,432; Tolpuddle Housing Co-Op Inc., 1,005,873; Tomken Grove Non-Profit Homes, 882,606; Toronto Cervantes Lions Club Non-Profit Housing Corp., 1,755,710; Toronto, City of, 205,224; Toronto, City of, Non-Profit Housing Corp., 20,211,818; Toronto Dominion Bank, 594,767; Toronto Lithuanian Senior Citizens Inc., 227,878; Toronto Refugee Community Non-Profit Homes and Services, 159,970; Trent-Moira Co-Op Estates Inc., 268,004; Trenton Memorial Lodge, 512,102; Trenton Non-Profit Housing Corp., 1,017,719; Trillium Village-Phase 2 Retirement Association, 117,131; Trinity Housing of Coburg Corp., 231,276; Trinity (Huntsville) Non-Profit Housing Corp., 115,643; Triple Link Housing, 310,183; Troy Village Housing Co-Op, 301,364;

- Ukrainian Non-Profit Homes Corp. of Niagara, 314,037; Ukrainian Senior Citizens Complex of Sudbury Inc., 317,496; Union Housing Opportunities, 1,986,201; United Achievers Non-Profit Housing Corp., 1,709,504; United Tenants of Ontario, 237,615; Upbuilding Non-Profit Homes (Guelph) Inc., 935,635; Upper Canada Lodge B'nai Brith Senior Citizens Foundation, 259,207; Upwood Park Housing Co-Op, 786,954;
- Van Kleek Senior Citizens Manor Hill, 266,607; Velleman Non-Profit Housing Corp., 148,410;
 Véréndrye Non-Profit Housing Corp. Inc., 358,421; Vesta Co-Op Housing Inc., 401,726;
 Victoria Park Community Homes Inc., 6,451,707; Victoria Park In Trust for Village Lifestyle
 Non-Profit Homes Inc., 384,785; Vila Gaspar Corte Real Inc., 111,727; Villa Ciociara Senior
 Citizens Apartments Corp., 215,136; Villa Concordia Senioren Haus Concordia Inc., 198,392;
 Villa Kiev, 493,319; Villa Luso Non-Profit Housing Corp., 414,368; Villa Otthan, 2,430,444;
 Vineyard Co-Op Homes Inc., 303,859; Vineyard Village Non-Profit Homes of Stratford, 386,456; Volunteers and Information Peterborough, 146,329;
- Walden Municipal Non-Profit Housing Corp., 228,930; Wallaceburg Municipal Non-Profit Housing Corp., 739,178; Walton Place (Scarborough) Inc., 1,651,038; Waterloo Region Non-Profit Housing Corp., 426,771; Waterloo Regional Homes for Mental Health, 173,032; Waterloo Regional Homes Inc., 589,897; Watermark Co-Op Homes Inc., 233,730; We Care Non-Profit Homes (Barrie) Inc., 263,032; Weller Arms Non-Profit Homes, 274,040; Wesley Community Homes Inc., 132,156; West Carleton Non-Profit Housing Corp., 169,018; West Nipissing Municipal Non-Profit Housing Corp., 705,706; West Nipissing Non-Profit Housing Corp., 325,272; Westglen Co-Op Homes of Brantford, 391,702; Westwood Place Co-Op Homes Inc., 438,665; Whitby All Saints Residence Corp., 146,817; Whitby Christian Non-Profit Housing Corp., 1,050,016; White River, Township of, Municipal Housing Corp., 183,564; Whiteoak Heritage Housing Co-Op, 186,352; Whitewater Residence (Legion #553) Inc., 148,146; Widworthy Charitable Foundation, 319,570; Wigwamen Inc., 187,142; Wilcox Creek Co-Op Homes Inc., 858,659; Willow Park Co-Op Homes Inc., 1,074,323; Willowside Housing Co-Op Inc., 437,964; Windsor Coalition for Development, 365,738; Windsor Housing Authority, 184,014; Windsor Municipal Non-Profit Housing Corp., 4,081,370; Windsor Y Residence, 511,535; Winona Housing Co-Op, 129,103; Wisma Santa Maria Inc., 500,892; Woburn Village Co-Op, 1,490,052; Women in Crisis (Algoma Inc.), 199,914; Women In Transition, 151,171; Women's Centre Grey and Bruce Inc., 160,856; Women's Community Co-Op, 547,367; Women's Emergency Centre, 124.829; Wonderland Non-Profit Housing Corp., 172.468; Wood Tree Co-Op Inc., 187,690; Woodgreen Community Housing Inc., 1,093,088; Woodrose Co-Op Homes, 353,346; Woodstock and District Developmental Services, 129,549; Wotch Permanent Housing, 317,019; Wyndham Hill Co-Op Homes Inc., 492,745;

Xeorixs Homes, 245,533;

YSM Genesis Place Homes Inc., 578,028; Y.M.C.A. of Hamilton/Burlington, 136,458; Y.W.C.A. Bongard House, 1,098,842; Y.W.C.A. of Metropolitan Toronto, 406,244; Y.W.C.A. of Peterborough, Victoria and Haliburton, 665,273; Youth Habilitation Quinte Inc., 453,837; Youth Services Bureau of Ottawa Carleton, 174,380; Yule Manor Co-Op Homes Inc., 590,624;

Zahev Charitable Foundation, 234,868;

15 Thorncliffe Park Co-Op, 129,300; 55 Howard Park Ave. Co-Op Homes Inc., 274,677; 91 Spencer Ave. Co-Op Homes Inc., 603,383; 127 Isabella Non-Profit Residence Inc., 144,000; 1630 Lawrence Ave. West Residences Inc., 553,014; 442534 Ontario Inc., 239,021;

Accounts under \$109,000-15,380,131.

Others (\$19,425,706):

- Development Assistance—Social Housing Loans, 5,370,467; Ontario Home Renewal Program, 11,786,558; Ontario Low Rise Rehabilitation Program, 2,055,410; Ontario Rental Conversion Loans, 208,071; Ontario Rental Supply Program, 5,200.
- Less: Recoveries from Ontario Housing Corporation (\$21,168,661): Financial and Administrative Services, 11,482,061; Social Housing Programs Administrative Services, 9,686,600.
- Less: Recoveries from Other Activities (\$685,123): North Pickering Development Corporation, 685,123.

Ontario Housing Corporation (\$280,166,200):

Subsidies in the form of contributions to Ontario Housing Corporation to finance its operations, \$280,166,200.

North Pickering Development Corporation (\$1,181,581): Advances to North Pickering Development Corporation to finance its operations, 1,181,581.

Statutory (\$39,151)

Minister's Salary (\$30,357)

Hon. E. Gigantes 30,357 April 1, 1993 to March 31, 1994

Parliamentary Assistants' Salary (\$8,794)

G. Wilson October 22, 1993 to March 31, 1994	4,088
M. Harrington April 1, 1993 to September 28, 1993	4,706

162

Summary of Expenditure

. . .

Total Expenditure, Ministry of Housing		\$1,130,590,630
Statutory		1,130,551,479 39,151
Other Payments	1,047,742,198	
Travelling Expenses	1,817,408	
Employee Benefits	14,217,522	
Salaries and Wages	66,774,351	
Voted		

MINISTRY OF INTERGOVERNMENTAL AFFAIRS

Hon. Bob Rae, Minister

DETAILS OF EXPENDITURE

Voted

Salaries and Wages (\$3,905,650)

Temporary Help Services (\$111,353): Management Board Secretariat, 53,644; Accounts under \$44,000—57,709.

Payments to Other Ministries (\$104,260): Health, 52,102; Accounts under \$44,000—52,158.

Less: Recoveries from Other Ministries (\$189,804): Citizenship, 120,715; Finance, 53,931; Accounts under \$44,000—15,158.

Employee Benefits (\$755,587)

Payments for: Canada Pension Plan, 53,462; Employer Health Tax, 83,013; Public Service Pension Fund, 305,159; Unemployment Insurance, 103,319; Unfunded Liability—Public Service Pension Fund, 93,294; Accounts under \$44,000—96,509.

Other Benefits: Accounts under \$44,000-36,347.

Workers' Compensation Board, 194.

Payments to Other Ministries (\$19,459): Accounts under \$44,000—19,459.

Less: Recoveries from Other Ministries (\$35,169): Accounts under \$44,000—35,169.

Travelling Expenses (\$134,202)

Hon. Bob Rae, 811; J. Rose, 15,252; S. Bornstein, 50,136; F. Longo, 10,673; Accounts under \$8,000-57,330.

Other Payments (\$2,164,579)

Materials, Supplies, etc. (\$1,487,368):

Alpha Consultants Inc., 46,274; Arvay, Finlay Barristers, 135,882; Compugen Systems Ltd., 48,679; Informetrica Ltd., 162,185; Kodak Canada Inc., 44,452; Management Board Secretariat, 182,690; Skyworks Charitable Foundation, 51,334; Accounts under \$44,000–820,546.

Less: Recoveries from Other Ministries (\$4,674): Accounts under \$44,000—4,674.

Grants, Subsidies, etc. (\$677,211):

Canadian Intergovernmental Conference Secretariat, 409,600; Confederation Centre for the Arts, 200,000; Accounts under \$109,000—67,611.

 Total Other Payments
 2,164,579

166

PUBLIC ACCOUNTS, 1993-94

MINISTRY OF INTERGOVERNMENTAL AFFAIRS — Concluded

Statutory (\$9,378)

Minister's Salary (\$Nil)

Hon. Bob Rae April 1, 1993 to March 31, 1994	Nil
Parliamentary Assistant's Salary (\$9,378)	
Rosario Marchese April 1, 1993 to March 31, 1994	9,378

Summary of Expenditure

Total Expenditure, Ministry of Intergovernmental Affairs		\$6,969,396
Statutory		6,960,018 9,378
Travelling Expenses	134,202 2,164,579	
Salaries and Wages	3,905,650 755,587	

MINISTRY OF LABOUR

Hon. Bob Mackenzie, Minister

DETAILS OF EXPENDITURE

Voted

Salaries and Wages (\$95,249,122)

Temporary Help Services (\$1,020,010):

Creative Personnel Inc., 50,015; Management Board Secretariat, 561,755; Manpower Temporary Services, 107,783; Pinstripe Personnel, 62,056; Société Financière Internationale Mercantile Ltée, 51,476; Accounts under \$44,000—186,925.

Payments to Other Ministries/Agencies (\$103,386): Accounts under \$44,000—103,386.

Less: Recoveries from Other Ministries/Agencies (\$1,941,178):

Cabinet Office, 61,526; Citizenship, 400,275; Culture, Tourism and Recreation, 48,497; Education and Training, 434,233; Environment and Energy, 48,528; Finance, 156,778; Management Board Secretariat, 608,687; Accounts under \$44,000—182,654.

Less: Recoveries from Parties Outside the Consolidated Revenue Fund (\$149,298): Government of Malta, 89,326; Accounts under \$44,000—59,972.

Employee Benefits (\$21,396,856)

- Payments for: Canada Pension Plan, 1,460,613; Dental Plan, 818,086; Employer Health Tax, 2,041,960; Group Life Insurance, 216,416; Long Term Income Protection, 1,040,992; Public Service Pension Fund, 6,977,266; Supplementary Health and Hospital Plan, 886,430; Unemployment Insurance, 2,955,396; Unfunded Liability—Public Service Pension Fund, 2,740,399.
- Other Benefits: Attendance Gratuities, 91,666; Early Retirement Incentive, 746,161; Maternity Leave Allowances, 447,330; Severance Pay, 928,650; Accounts under \$44,000—44,799.
- Workers' Compensation Board, 300,470.
- Payments to Other Ministries/Agencies (\$62,662): Accounts under \$44,000—62,662.
- Less: Recoveries from Other Ministries/Agencies (\$341,974): Citizenship, 85,272; Education and Training, 62,844; Management Board Secretariat, 83,253; Accounts under \$44,000-110,605.
- Less: Recoveries from Parties Outside the Consolidated Revenue Fund (\$20,466): Accounts under \$44,000—20,466.

Travelling Expenses (\$4,032,717)

Hon. B. Mackenzie, 2,738; S. Murdock, 748; J.R. Thomas, 5,622; L.V. Pathe, 8,801; L. Alter, 9,873; M. Archambault, 12,438; B. Arnott, 17,370; M. Assels, 8,027; R. Balbaa, 9,056; V. Bates, 9,325; J. Bauch, 9,991; T. Beaulieu, 13,568; D. Bechard, 13,668; A. Bennett, 12,959; J. Berger, 14,327; R. Bertrand, 13,689; B. Bowen, 8,917; J. Bowman, 25,528; D. Brown, 8,142; P. Bucik, 8,308; J. Caldwell, 10,269; D. Chorney, 9,795; G. Clark, 12,287; J.W. Cormier, 18,204; G. Crossman,

PUBLIC ACCOUNTS, 1993-94

MINISTRY OF LABOUR - Continued

10,171; F. DaSilva, 25,494; W. Davis, 22,053; W.K. Davis, 26,666; B. Deck, 14,144; J. DeWinter, 10,616; B. El-Nasrallah, 13,092; D. Farraway, 10,463; P. Faustino, 9,312; J.C. Fleming, 8,851; L. Forestier, 19,872; M. Furanna, 15,818; J. Gardner, 9,067; J. Garrie, 8,637; G. Giasson, 14,815; J. Greenberg, 20,132; T. Gregor, 11,133; M. Grimaldi, 8,925; A. Gryska, 8,344; R. Gurevitch, 23,078; J. Halonen, 14,937; A. Harte, 21,679; M. Hassan, 10,746; C. Hebert, 11,789; A. Heritage, 31,164; D. Howe, 20,703; E. Hunt, 10,588; W. Jackson, 27,627; B. Janisse, 11,989; D. Jardine, 8,052; C. Jones, 8,119; I. Joseph-Richards, 10,040; H. Jurchuk, 10,775; P. Kinnunen, 9,572; V. Knap, 16,674; H. Kole, 9,805; J.R. LaFlamme, 9,167; R. Laframboise, 11,345; B. Landon, 25,655; P. Lang, 11,102; M. Lapointe, 10,402; J. Leonard, 17,445; R. Leray, 8,922; W. Lloyd, 14,898; F. Long, 8.993: G. Luker, 13.614: B. Martin, 8.943: J. Mather, 17,544: G. Mckerral, 18.692: B. McMurray, 12,451; D. McPhail, 22,216; J.E. McVeigh, 12,868; P. Metcalf, 16,909; J. Miller, 23,294; J. Mitchell, 16,277; D. Mittelstaedt, 9,511; D. Muir, 8,229; A. Naples, 13,855; D. Nelson, 18,742; S. Netherton, 8,568; W. Neubert, 9,789; C. Nichols, 11,241; S. Nicholson, 12,964; S. Novick, 8,942; B. O'Brien, 10,422; I.E. O'Hara, 10,955; M. O'Keeffe, 10,486; R. Onyschuk, 10,818; P. Ostrom, 19,191; V. Pakalnis, 17,092; T. Parker, 14,844; R. Pearson, 9,437; G. Phillips, 10,077; T. Phillips, 20,068; I.M. Plummer, 8,951; B. Powers, 18,693; R. Pryor, 17,386; D. Randall, 8,638; G. Reeds, 22,483; F. Reilly, 11,637; F. Rutland, 8,660; M. Ryan, 22,853; F. Sampson, 18,910; W. Sanginesi, 23,592; D. Sheppard, 20,051; M. Simon, 20,891; A. Steers, 8,782; T. Stevenson, 22,055; H. Stewart, 15,587; T. Stull, 10,967; E. Sullivan, 11,767; D. Talbot, 9,848; G. Tanner, 24,995; A. Thibert, 13,627; B. Thomson, 8,583; J. Tonellato, 17,460; M. Trudeau, 9,069; G. Udasco, 19,889; R. Unger, 8,483; A. Vigar, 11,552; H. Voqt, 8,663; L. Walker, 8,747; D. Walli, 10,480; D. Watson, 11,560; G. Whalen, 11,200; P. Whyte, 9,185; B. Wild, 14,000; J. Wilkinson, 9,258; J.M. Witherow, 8,352; P. Wolters, 10,211; D. Wood, 9,199; R. Wright, 8,758; Accounts under \$8,000-2,213,135.

Other Payments (\$59,014,351)

Materials, Supplies, etc. (\$20,691,975):

Adjudication Services Ltd., 64,663; Anne Barrett, 65,338; Bell Canada, 903,785; Canada Law Book Ltd., 44,025; Canada Post Corp., 143,917; Canebsco Subscription Services Ltd., 103,567; Cellnet Canada, 166,323; Computer Partners International Corp., 67,859; Dale Intermediaries Ltd., 75,364; Datatech Systems Ltd., 153,976; Dell Computer Corporation, 67,707; Digital Equipment of Canada Ltd., 260,424; Dispute Services, 76,856; N.V. Dissanayake, 83,037; Ernst and Young, 47,113; F.I.R.M. Services Ltd., 61,233; F.T. Collict and Associates Inc., 61,003; Galer and MacMillan, 125,824; Gorsky Arbitration Services Ltd., 118,623; Grand and Toy Ltd., 68,375; Hamilton Computer Sales, 77,336; H. Hawthorn, 50,996; Holiday Inn, 71,294; Howarth and Smith Limited, 98,877; Imperial Press, 96,657; Inter-City Papers Limited, 169,082; W. Kaplan, 121,610; Kirkwood Arbitration Services Ltd., 45,049; Laser Cartridge Services, 47,797; C.K. Leafloor, 47,500; Learning Communications Inc., 47,000; Leasetec International, 449,796; M.F.P. Technology Services Ltd., 1,722,318; Metropol Security, 51,634; Metropolitan Toronto Police, 87,560; Ministries: Attorney General, 2,773,830; Management Board Secretariat, 3,011,699; Transportation, 51,155; Mutal Press Ltd., 83,304; Northern Telephone Ltd., 48,085; Onyx Computers Inc., 59,672; Orapro Consulting Inc., 56,406; M.F. O'Toole, 63,026; Perkin-Elmer Canada Ltd., 81,971; Polestar Human Resource Consultants, 58,000; Postage By Phone Systems, 267,432; Purolator Courier Ltd., 155,122; Queue Systems, 56,550; SQL Power Systems Inc., 140,613; Savin Canada Inc., 207,987; D.C. Stanley, 52,722; Strider Resources Agency, 49,394; TLW Enterprise Inc., 67,485; Telecom Computer Products, 50,265; To The Point Office Consultants Inc., 51,975; Triathlon Vehicle Leasing, 534,255; Union Consulting Services, 71,965; Richard L. Verity, 50,458; Workers' Compensation Board, 261,454; The Wyatt Company, 108,425; Xerox Canada, 332,717; 993722 Ontario Inc., 45,000; Accounts under \$44,000-6,508,522.

Less: Recoveries from Other Ministries (\$551,032):

Education and Training, 118,254; Management Board Secretariat, 423,529; Accounts under \$44,000—9,249.

MINISTRY OF LABOUR — Continued

Grants, Subsidies, etc. (\$38,322,376): Grants for Experience 1993 (\$34,010): Accounts under \$109,000—34,010.
Grants for Health and Safety and Policy and Regulation Development (\$181,150): Accounts under \$109,000—181,150.
Grants for Improved Labour Relations Practices, and Other (\$685,627): Law Society of Upper Canada, 500,000; Accounts under \$109,000—185,627.
Grants for Income Supplement Program for Older Workers (\$5,057,479): Assurance-Vie Desjardins (Administrator), 3,537,362; Industrial Alliance Life Insurance Co. (Administrator), 1,520,117.
Grants for Injured Workers (\$450,000): Accounts under \$109,000—450,000.
Grants for Program for Older Worker Adjustment (\$7,253,800): Assurance-Vie Desjardins (Administrator), 4,235,535; Industrial Alliance Life Insurance Co. (Administrator), 3,018,265.
Grants for Wage Protection Fund (\$38,424,972): Accounts under \$109,000—38,424,972.
Grants for Workers' Compensation Board Training Initiatives (\$700,000): Ontario Federation of Labour (Administrator), 700,000.
Less: Recoveries from Other Ministries (\$193,445): Management Board Secretariat, 193,445.
Less: Recoveries from Parties Outside the Consolidated Revenue Fund (\$14,271,217): Workers' Compensation Board, 14,271,217.
Total Other Payments
Statutory (\$49,114)
Minister's Salary (\$30,357)
Hon. B. Mackenzie
Parliamentary Assistants' Salary (\$18,757)
M. Cooper April 1, 1993 to March 31, 1994 9,378 S. Murdock April 1, 1993 to March 31, 1994 9,379
Mine Rescue Training (\$0)
Salaries and Wages (\$592,255).
Employee Benefits (\$130,483): Payments For: Canada Pension Plan, 8,061; Dental Plan, 5,175; Employer Health Tax, 12,375; Group Life Insurance, 1,059; Long Term Income Protection, 7,294; Public Service Pension Fund, 35,300; Supplementary Health and Hospital Plan, 6,290; Unemployment Insurance

Fund, 35,300; Supplementary Health and Hospital Plan, 6,290; Unemployment Insurance, 16,172; Unfunded Liability—Public Service Pension Fund, 12,805.

PUBLIC ACCOUNTS, 1993-94

MINISTRY OF LABOUR - Concluded

Other Benefits (\$24,540): Accounts under \$44,000-24,540.

Workers' Compensation Board, 1,412.

Travelling Expenses (\$71,977): J. Hagen, 13,082; P. Lefebvre, 8,803; M. Smith, 8,366; Accounts under \$8,000-41,726.

Other Payments (\$494,936):

Materials, Supplies, etc.(\$494,936):

Draeger Canada Limited, 143,609; National Mine Service Canada Limited, 53,752; Accounts under \$44,000—297,575.

Other Transactions (\$8,627): Accounts under \$44,000-8,627.

Less: Recoveries from Parties Outside the Consolidated Revenue Fund (\$1,298,278): Workers' Compensation Board, 1,298,278.

Summary of Expenditure

179,693,046 49,114
170 000 040
032,717 014,351
249,122 396,856

170

OFFICE OF THE LIEUTENANT GOVERNOR

Hon. Henry N.R. Jackman, Lieutenant Governor

DETAILS OF EXPENDITURE

Voted

Salaries and Wages (\$394,977)

Employee Benefits (\$83,302)

Payments for: Canada Pension Plan, 7,840; Dental Plan, 5,718; Employer Health Tax, 8,279; Group Life Insurance, 1,195; Long Term Income Protection, 2,516; Public Service Pension Fund, 9,143; Supplementary Health and Hospital Plan, 4,921; Unemployment Insurance, 13,934; Unfunded Liability—Public Service Pension Fund, 6,554; Accounts under \$44,000—1,827.

Other Benefits: Maternity Leave Allowances, 7,249; Severance Pay, 14,126.

Other Payments (\$150,142)

Materials, Supplies, etc. (\$38,142): Accounts under \$44,000-38,142.

11.1

Expenses (\$112,000): His Honour Henry N.R. Jackman, discretionary allowance, 112,000.

Total Other Payments	s 1	50,142
----------------------	-----	--------

Summary of Expenditure

Other Payments Total Expenditure, Office of the Lieutenant Governor	
Employee Benefits	83,302 150,142
Salaries and Wages	394,

MANAGEMENT BOARD SECRETARIAT

Hon. Brian Charlton, Minister Hon. Fred Wilson, Minister

DETAILS OF EXPENDITURE

Voted

Salaries and Wages (\$182,818,054)

Temporary Help Services (\$2,882,473):

Management Board of Cabinet, 2,519,682; P.M.J. and Associates, 51,979; Société Financière, 70,454; Y and R Personnel Services Inc., 61,565; Accounts under \$44,000-178,793.

Payments to Other Ministries/Agencies (\$10,650,522):

Agriculture, Food and Rural Affairs, 163,401; Attorney General, 608,254; Cabinet Office, 86,287; Citizenship, 910,822; Community and Social Services, 778,521; Consumer and Commercial Relations, 254,805; Culture, Tourism and Recreation, 677,253; Education and Training, 480,513; Environment and Energy, 567,024; Finance, 1,049,761; Health, 687,111; Housing, 506,752; Labour, 604,028; Municipal Affairs, 49,946; Natural Resources, 250,829; Northern Development and Mines, 437,490; Office of the Premier, 159,142; Solicitor General and Correctional Services, 1,171,820; Transportation, 871,817; Office Responsible for Women's Issues, 99,450; Ontario Development Corporation, 100,466; Ryerson Polytechnic University, 100,976; Accounts under \$44,000—34,054.

Less: Recoveries from Other Ministries/Agencies (\$3,346,805):

Agriculture, Food and Rural Affairs, 44,329; Attorney General, 278,366; Cabinet Office, 44,706; Citizenship, 764,256; Community and Social Services, 75,500; Culture, Tourism and Recreation, 93,220; Education and Training, 151,028; Environment and Energy, 61,956; Finance, 842,940; Health, 329,078; Housing, 96,241; Labour, 65,212; Natural Resources, 76,221; Solicitor General and Correctional Services, 177,765; Transportation, 61,229; Accounts under \$44,000—184,758.

Employee Benefits (\$39,148,637)

Payments for: Canada Pension Plan, 2,959,212; Dental Plan, 1,331,637; Employer Health Tax, 3,665,700; Group Life Insurance, 323,928; Long Term Income Protection, 1,570,673; Public Service Pension Fund, 10,634,865; Supplementary Health and Hospital Plan, 1,448,024; Unemployment Insurance, 5,713,832; Unfunded Liability—Public Service Pension Fund, 4,477,347; Accounts under \$44,000—1,302,772.

Other Benefits: Attendance Gratuities, 508,010; Death Benefits, 17,414; Maternity Leave Allowances, 303,502; Severance Pay, 2,633,790.

Workers' Compensation Board, 1,206,890.

Payments to Other Ministries/Agencies (\$1,669,169):

Attorney General, 71,963; Citizenship, 147,624; Community and Social Services, 123,181; Culture, Tourism and Recreation, 101,559; Education and Training, 53,806; Environment and Energy, 81,366; Finance, 137,356; Health, 95,800; Housing, 67,012; Labour, 81,950; Natural Resources, 161,768; Northern Development and Mines, 69,244; Solicitor General and Correctional Services, 190,562; Transportation, 102,481; Accounts under \$44,000—183,497.

MANAGEMENT BOARD SECRETARIAT - Continued

Less: Recoveries from Other Ministries/Agencies (\$618,128):

Attorney General, 50,347; Citizenship, 161,988; Finance, 119,348; Health, 69,211; Accounts under \$44,000-217,234.

Travelling Expenses (\$3,131,025)

Hon. B. Charlton, 1,612; Hon. F. Wilson, 2,833; V.A. Gibbons, 3,326; R. Allard, 10,116; B. Andersen, 18,259; G. Aspin, 9,267; B. Bellinger, 11,551; D. Brown, 10,502; C.J. Cannon, 9,800; J. M. Charbonneau, 16,013; J. Clarke, 15,768; S. Davey, 10,066; K. Dhiman, 9,055; G. Doyle, 8,501; A.J. Fingernagel, 15,708; M. Fitzgerald, 14,914; J. Gisborn, 14,214; G. Gouveia, 10,066; W.S. Gray, 8,141; S. Hayduk, 19,062; D. Hibbert, 8,389; V. Hrdlicka, 17,336; K. Insley-Brohart, 8,014; M.J. Irvine, 26,731; S. Jarvis, 8,955; H. Kranz, 12,586; R.W. Kwok, 10,095; P. Kytayko, 8,942; G. Laivenicks, 11,273; B. Lawrence, 9,598; J. Lefevre, 18,194; N. Leitch, 9,914; H. Li, 8,856; W. MacNeil, 21,574; G.E. Martin, 11,019; W. Minion, 10,604; B. K. Nayyar, 15,855; R.J. Noel, 9,267; E. Olson, 10,564; D.L. Plamondon, 8,074; L. Quan, 13,675; T.B. Roach, 11,597; J.F. Smegal, 8,061; G.R. Spring, 10,384; A. Sterescu, 17,416; A. Thornton, 10,018; C. Westerback, 11,802; P. Zapp, 16,571; Accounts under \$8,000-2,566,887.

Other Payments (\$615,923,246)

Materials, Supplies, etc., (\$451,772,365):

- A.A.F. Canada, 109,796; A.G.A. Construction Ltd., 702,663; A.J. Property Management and Consultants Inc., 69,387; A.K. Contracting Ltd., 100,501; A.M.S. Group Sudbury, 60,846; A-One Filter and Supply, 52,085; Aarmic Investments Ltd., 101,420; Acco Canada Inc., 68,792; Accord Communications Inc., 63,886; Acorn Partners, 85,491; Adco Elevator Services Ltd., 567,085; Addiscott Investments Ltd., 1,266,331; Advanced Knowledge Innovations Inc., 152,911; Aggett Ltd., 61,647; Aiden Tuite and Tuite, 50,905; Al's Natural Gas and Heating Systems Ltd., 57,157; Aladdin Janitorial Company Ltd., 53,176; Aldgate Construction, 300,696; Alexis Nihon Developments Inc., 47,458; Algarr Capital Corp., 147,750; Algoma Central Properties Inc., 164,320; Alia Contract Management, 693,218; Allseating Corporation, 47,534; Alma Hurst Holdings Ltd., 313,660; Alpine Janitorial, 78,387; Altoba Development Ltd., 48,214; Altone Investments Limited, 124,672; Alumicor Ltd., 245,831; Alwind Industries Ltd., 265,879; Amdahl Canada Ltd., 1,559,451; Ames Electric, 95,223; Amherst Roofing and Sheetmetal, 52,182; Ancaster Agricultural Society, 48,950; Andaman Construction Ltd., 74,015; Andotte Investments Ltd., 364,236; Andrew Paving and Engineering, 84,000; Angus Reid Associates Inc., 98,450; Annmor Building Maintenance Inc., 244,618; Ansco Systems Inc., 51,442; Anson Limited Partnership, 126,329; Anthes Universal Ltd., 78,733; Antonio Ciccone Enterprises, 82,508; Antrim Mechanical Ltd., 334,917; Aon Inc., 1,067,330; Arnon Development Corp. Ltd., 235,954; Arosan Enterprises Ltd., 1,149,143; Art Blake Refrigeration Ltd., 124,355; Arthur and Doris Lalonde and Bob and Lisa Allen, 51,558; Arthur L. Weaver Flooring Ltd., 50,738; Aselford Martin Shopping Centre Ltd., 87,516; Asgo Management Ltd., 430,080; Atlantic Packaging Co., 64,360; Atlantis Real Estate Corp., 4,767,802; Atlas Janitorial Services Co. Ltd., 183,834; Atomic Energy of Canada Ltd., 1,546,681; Auro Management Ltd., 73,686; Aurora Hydro Electric Commission, 169,388; Austin Company Limited, 57,000; Avant Litho Graphics Inc., 60,358; Howard Avery, 75,182; Avila Investments Ltd., 179,262; Avison Property Management Services Ltd., 71,700; Avro Management Ltd., 2,408,730; Axion Development Corporation Ltd., 616,930;
- B and H Paper Products Inc., 96,978; B. Goldberger Holdings Ltd., 68,641; B.M.C. Software Inc., 312,525; B.W.K. Construction, 674,119; Babbco Office Services Ltd., 192,019; Badenhurst Properties Ltd., 113,022; Balaji Apartments Ltd., 309,526; Bancroft P.U.C., 75,141; Bank of Montreal, 56,155; Bar Ron Heating and Air Conditioning Ltd., 201,334; Barber-Colman of Canada Ltd., 731,403; Bardis Enterprises Ltd., 178,011; Barne Builders, 466,071; Barnes Security Services Ltd., 415,539; Barr's, 239,202; Barrie P.U.C., 308,859; Barrydowne Investments Ltd., 65,607; Bay City Contractors, 192,101; Bay Street Atria Ltd., 1,483,274; Bay Walsh Ltd., 50,343; Bay Web Limited, 136,202; Beagle Construction Inc., 2,460,790; Bearss Grounds Maintenance, 99,449; Jean-Pierre Belanger, 61,293; Belisle Builders, 52,716; Bell

MANAGEMENT BOARD SECRETARIAT --- Continued

Canada, 46.362,761; Belle Bridge Developments Ltd., 146,166; Belleville Plaza, 46,245; Belmont Property Management, 99,327; Bennett and Wright Ltd., 86,201; Benson, Percival, Brown and Walsh, 75,000; Best Cleaning, 57,550; Beta-Tronic Industrial, 129,381; Better and Brighter Cleaning Services Inc., 111,421; Bickle Mechanical Services Inc., 45,903; Binkley Lawn and Garden Care and Snowblowing, 81,617; Birchstock Developments Ltd., 106,640; Black and McDonald Ltd., 1,212,410; Blue Diamond Window Cleaning, 59,280; Bluewater Industrial and Commercial Roofing Ltd., 206,588; Bockstael Construction Ltd., 1,570,121; Boman Construction, 123,927; Bono General Construction Ltd., 101,384; Boole and Babbage, 95,231: Borden and Elliot In Trust, 248,958; Borins and Associates Property Management Ltd., 219,325; Pauline Borsos, 53,115; Bowne of Toronto, 65,602; Bracebridge P.U.C., 46,878; Bradsil Ltd., 244,935; Bram-K Enterprises, 148,533; Bramalea Limited, 927,333; Bramclaire Management Co. Ltd., 44,348; Brampton Hydro Electric Commission, 450,651; Branair Ltd., 243,066; Brant Village Developments Ltd., 298,924; Brantford, City of, 161,642; Broadview Incorporated, 50,538; Broadworth Construction Ltd., 81,303; Brock Elevator Niagara Limited, 53,957; Bronson Electric Co. Ltd., 58,555; Bronson Painting and Contracting, 686,649; Browen Electrical Contractors Ltd., 135,000; Brown and Collett Ltd., 62,441; Brown and Houston Contractors Ltd., 187, 194; Browning-Ferris Industries, 63, 594; Bruce, County of, 51,374; Bruce S. Evans Ltd., 520,587; Bryker Data Systems Ltd., 1,001,917; Build North Construction Inc., 44,378; Builtron Ltd., 133,660; Allan Ross Bumstead, 45,627; Burns International Security Services Ltd., 177,222;

C.A.I. Commercial Administrators Inc., 198,300; C.A.S.C., 96,810; C.C. Parker Consultants Ltd., 177,798; CCF Property Management, 176,151; C.G.I. Group, 125,160; C.L. Martin and Co. Limited, 79.272; C.M. Inc., 53,125; CMS In Trust, 92,717; CP Express and Transport, 80,546; C.T. Technologies Inc., 91,539; Cable Design Systems Inc., 47,578; Cadillac Fairview Corp. Ltd., 9,515,988; Caligo, 433,845; Caltec Scientific Ltd., 100,576; Camanor Holdings Ltd., 250,294; Cambridge Shopping Centres, 75,847; Camdev Properties Inc., 381,796; Camphor Holdings Limited, 1,013,249; Canada Health Monitor, 52,000; Canada Post Corporation, 9,403,686; Canada Press Ltd., 57,397; Canada Square Management Ltd., 4,339,624; Canada Trust, 4,415,308; Canada's Capital Building Services Ltd., 200,663; Canadian Corps of Commissionaires, 179,744; Canadian Escalator and Elevator Service Co. Ltd., 286,063; Canadian Exhaust Maintenance, 47,670; Canadian Imperial Bank of Commerce, 4,670,214; Canadian Premier Property Investment Ltd., 1,159,804; Canadian Tech Air Systems, 2,550,970; Canadian Tire, 74,644; Cancam Co-Ownership, 221,467; Candle Corporation, 156,047; Canic Developments Inc., 75,360; Canpar, 58,744; Cantel Inc., 48,715; Capital Construction Northern Inc., 80,144; Capital Paving Inc., 146,912; Car Park Management Services Ltd., 148,067; Carbon Contracting Ltd., 96,850; Carlton Tower Ltd., 774,934; Carrier Canada Ltd., 312,763; Carruthers Shaw and Partners Ltd., 99,220; Cartareal Corporation N.V., 1,009,324; Cartwellirm Inc., 96,006; Castlerigg Investments Inc., 117,687; Catherine Holdings Ltd. and Legoyeau Holdings Ltd., 163,930; Catholic Cemetaries Archdiocese of Toronto, 1,175,024; Caves Mechanical Systems, 116,798; Cecchetto and Sons Ltd., 59,844; Cecil H. Graff and Associates, 684,587; Cellnet Canada, 206,471; Cencourse Project Inc., 60,953; Centra Gas Ontario Inc., 1,910,124; Central Ontario Appraisal, 47,550; Centreview Properties Ltd., 52,395; Chamberlain Construction Services Ltd., 1,127,016; Champlain-Thickson Centre Corp., 613,943; Chapleau Hydro Electric Commission, 55,016; Charlez Translations Ltd., 70,759; Chatham Hydro Electric Commission, 125,398; Cherrigold Ltd., 164,988; Chickadee Investments Ltd., 143,457; Circle B Builders Inc., 156,745; Circle Computer Services Inc., 350,378; Cisco Systems Canada Inc., 527,037; Cities Heating Co. Ltd., 74,510; Citipark, 78,470; Citipol Security Services Inc., 736,351; City Centre Management Inc., 557,447; City Cleaning Services, 188,910; Civil Underground and Excavation Co. Ltd., 146,294; Claridge Executive Centre, 70,839; Clarke and Wright In Trust, 70,223; Classic Fire Protection Inc., 78,046; Claude Caron Trucking and Equipment Rental, 106,967; Clifford Masonry Ltd., 68,715; Clow-Darling Ltd., 133,260; Coachlight Realty Ltd., 124,021; Cochrane P.U.C., 45,712; Cochrane Temiskaming Resource Centre, 101,808; Cogent Construction Inc., 86,846; Cole Sherman and Associates, 44,790; College Commercial Centre Ltd., 52,697; College of Physicians and Surgeons, 690,392; College Park, 10,840,587; Colonial Building Restoration, 46,629; Colonnade Development, 220,325; Comdisco Canada

MANAGEMENT BOARD SECRETARIAT — Continued

Ltd., 66,711; Commcorp Financial Services, 511,270; Commercial Mechanical Services, 73,382; Compugen Systems Ltd., 460,288; Computer Action Inc., 77,240; Computer Associates Canada Ltd., 601,172; Computer Media Group, 305,569; Compuware Corporation, 114,229: Comro Developments, 1,049,581; Comstock Canada, 585,466; Concorde Maintenance Ltd., 481,273; Concordia Project Management Ltd., 246,798; Consolidated Canadian Contractors Inc., 1,446,705; Construction Control Ltd., 146,909; Consumer's Gas, 2.662.303: Cooksville Interiors Ltd., 127.067: Cooling Tower Maintenance Inc., 179.023: The Co-operators General Insurance, 134,825; Cooper Corporation, 840,316; Coopers and Lybrand Ltd., 222,996; Copeland's Cleaning Services, 62,964; Cornerstone Builders Ltd., 1,453,901; Cornwall Coach and Tour Ltd., 45,960; Cornwall Professional Centre Ltd., 89,603; Corporate National Construction Ltd., 1,468,075; Cottingham Place Properties, 188,376; Country Lane Builders, 65,563; Court House Bloc Inc., 440,673; Courtland-Sterling Investments, 45,287; Covertite Eastern Ltd., 73,740; Crang and Boake-Cannon-Moffat, 1,397,117; Criffel Corp., 106,950; Crothers Ltd., 303,335; Crown Security Services, 181,732; Crystal Building Services, 821,221; Culligan Water Conditioning, 85,102; Culliton Brothers Ltd., 51,275; Cumming Cockburn Limited, 115,568;

- D and A Carter Property Management Inc., 729,760; D and D Building Ltd., 91,210; DM and M Realty Ltd. and 3M Construction Ltd., 82,476; DB Mechanical Ltd., 612,105; D.C.G. Developments, 61,288; DCR Realty Investments Ltd., 118,063; DFC Mechanical Contractors Ltd., 109,414; Dacon Corporation Ltd., 225,996; Daily Commercial News Ltd., 45,581; Dale Intermediaries Ltd., 186,045; Dalla Bona Construction Inc., 72,038; Dames and Moore Canada, 54,173; Dareff Developments Ltd., 967,477; Darling Court Development Inc., 352.217: Data Business Forms, 135,436; David K. Hill and Co. Ltd., 151,792; David Zifkin In Trust, 383,144; Davlaur Holdings Ltd., 51,327; Dawning Cleaning Services, 57,933; Mary Dawson, 49,223; Day Advertising Group Inc., 170,218; Decima Research Limited, 66,000; Delcan Corporation, 154,551; Dell Computer Corporation, 582,256; Dellaire's General Contracting, 121,938; Deloitte and Touche Chartered Accountants, 2,725,000; De Lorenzis Development Corp., 91,711; Delsan Demolition Ltd., 180,431; Delta Trust Ltd., 158,471; Dennis Taylor, In Trust, 44,028; Derry Business Centre Inc., 653,647; Dial One-Metro Central Inc., 109,004; Joe Dicarmine, 123,360; Dicecco Jones In Trust, Barristers and Solicitors, 1,304,320; John Dick, 72,020; Digital Equipment of Canada Ltd., 352,385; Dingle Charlebois and Suybrous In Trust, 46,557; Director Industrial Holdings Ltd., 76,405; Dixin Construction Limited, 238,483; Dixon Ticonderoga Inc., 53,909; Doane Raymond Pannell Ltd., 739,201; Dodge Developments Ltd., 61,704; Doggett and Kowalchuk Appraisals Inc., 56,547; Dominion Blueline Inc., 91,747; Dominion Soil Investigation, 139,323; Donegan Consulting, 115,641; Donosti Investments Inc., 48,921; Double 'M and M' Inc., 606,588; Douro Roofing and Sheet Metal Contractors Ltd., 49,000; Dover Corporation Ltd., 1,094,759; Dowrich Management Services, 58,963; Drake Beam Morin-Canada Inc., 258,045; Drew Chemical Ltd., 98,961; Drivers Jonas Ltd., 422,428; Dryden, Town of, 170,847; Dryden Construction Services, 50,624; Victor Dubois, 52,364; Dubois Plumb/Carruthers Shaw, 1,356,799; Dufferin Cartage and Warehousing, 49,437; Dun and Bradstreet Software Services, 562,339; Dundas Edward Centre Inc., 1,818,594; Mary Isabel Dunlop, 313,053; Dunlop Farrow Inc. Architects, 2,151,194; Durham, Municipality of, 242,836; Duron Ontario Ltd., 142,592; Marilyn Dyczkowski, 45,612;
- E and S Mechanical Ltd., 47,480; E. Radam Enterprises, 81,023; E B Loose Leaf Inc., 72,929; ED-Way Contractors Ltd., 87,078; E.G.M. Cape and Company Ltd., 114,703; E.S. Fox Ltd., 1,318,795; Earl E. Covell General Contracting Ltd., 867,318; East Hill Construction, 76,438; East York Hydro Electric Commission, 907,767; Easynet Services Ltd., 108,000; Edgecombe Group Inc., 96,239; Edifax Development Co. Ltd., 550,177; Edison, 422,334; Edward Makauskas Architect Inc., 327,194; Edwards, 411,879; Effort Trust Co., 207,573; Eldomar Investments Ltd., 1,051,724; Eldon-Rubbermaid, 52,173; Elena Delkus Lydia Hirsch, 48,204; Elite Building Services, 109,317; Elizabethtown, Township of, 57,286; Ellis-Don Construction Ltd., 3,567,299; Elvi Fielding, 52,934; Emergency Power Service Inc., 54,772; Emmons and Mitchell Construction Ltd., 102,147; Ennio Micacchi In Trust, 90,380; Ensign Security Services Ltd., 69,792; Enterprise Property Group Ltd., 3,426,584; Entre Computer Centre, 73,855;

MANAGEMENT BOARD SECRETARIAT — Continued

Enviro Air Conditioning Inc., 80,482; Environics Research Group Ltd., 298,214; Environmental Abatement Services Inc., 83,001; Equity Management International Ltd., 245,946; Erika Cleaning Service Co. Ltd., 61,824; Errands Unlimited, 44,547; Esselte Pendaflex Canada, 323,482; Esso Petroleum Canada, 45,154; Etobicoke, City of, 302,924; Etobicoke Board of Education, 136,153; Etobicoke Hydro Electric Commission, 1,711,437; Eugene Boccia Holdings Ltd., 141,654; Evergreen Labels, 59,016; Excelcom Translex, 97,934; Executive Court Buildings, 75,084; Exeter Masonic Hall, 46,186; Exide Electronics, 296,360;

- F.H.R. Construction Ltd., 114,495; Fabercastell Canada Inc., 85,165; Fairliee Investments Corp., 91,869; Falls Construction Ltd., 549,402; Falom Incorporated, 125,528; Family and Children's Services of Renfrew County, 46,790; FarPac Holdings Corporation, 70,425; Leonard J. Farr, 57,165; Federal Business Development Bank, 85,900; Federal Electric Ltd., 60,165; Ferdom Construction, 118,255; Ferguson Neudorf Glass Inc., 80,886; Field Aviation East Ltd., 122,244; Filion Wakeley and Thorup, 85,634; Fin-Par Enterprises Inc., 291,700; Finspan Construction Ltd., 125,900; Fire Pit Inc., 84,349; First Choice Janitorial Services, 51,412; First City Trust Co., 414,540; First Phase Civic Square Ltd., 101,868; Fleming and Smith Ltd. In Trust, 312,345; Flynn McNeil Raheb and Associates Limited, 70,000; Flynn Roofing Ltd., 72,289; Fogler Rubinoff In Trust, 81,198; Forcro Ltd., 130,480; Fort Erie, Town of, 87,562; Fort Frances and District Association for Community Living, 58,490; Fourth Phase Civic Square Ltd., 259,299; Fraser and Beatty, 52,939; Frecon Construction Limited, 215,986; French Brothers Roofing Ltd., 208,230; Frey Bros. Ltd., 112,658; Frontenac, County of, 314,150;
- G and B Mahony Investments Ltd., 129,384; G and G Sheet Metal Limited, 91,293; G. Tackaberry and Sons Construction, 62,856; G.A.L. Power Systems Ltd., 86,574; G.B. Catering Ltd., 116,893; G.E. Capital Canada, 670,701; G.E. Hamilton Technology Service Inc., 325,245; GEAC Services Ltd., 48,853; G.R. Belanger Enterprises Ltd., 1,012,860; G.R. Hart and Sons Well Drillers, 44,658; Garden State Holdings Ltd., 456,300; Garritano Bros. Ltd., 493,227; Garth Aselford Ltd. and J. Walton Martin Ltd., 72,596; Gartner Group Research, 211,697; Garton Redi Mix Ltd., 96,871; Dante Gasparotto, 89,437; Gateway Building and Supply Ltd., 1,624,814; Gauge Welding and Sheet Metal Fabricating, 108,168; Ged-Ven Fabricating and Erection, 119,504; Geertsma Construction Ltd., 1,574,512; Gencare Services Ltd., 72,625; General Leasehold Ltd., 2,797,876; Genesis, 96,063; Genest Murray Desbrisay Lamek, 134,012; Geo A. Kelson Company Ltd., 933,555; Geo A. Kennedy and Son Construction Ltd., 87,328; John B. Gibson, 104,376; Giffels Associates Ltd., 86,742; Gillette Canada Inc., 47,901; Glenn Crain, David James and Michael Quigley In Trust, 106,588; Globe Realty Management Ltd., 92,408; Gloucester Hydro Electric Commission, 168,817; Goetz Properties Ltd., 85,351; Golfside Construction, 412,676; Gordon H. Usher In Trust, 1,596,136; The Gore Building Ltd., 125,724; Grand and Toy Ltd., 76,326; Great Lakes Fire Protection, 52,470; Sonja Greckol, 51,490; Green Forest Investments Ltd., 83,930; Green Shield Canada, 1,219,911; Greenspoon Brothers Ltd., 215,421; Greg Penner Management Ltd., 735,147; Group 4 C.P.S. Ltd., 68,931; Guardian Security Ltd., 63,349; Guelph Hydro Electric Commission, 504,004; Guillevin International Inc., 54,580;
- H and H Cherney Realty, 44,870; H and R Developments, 9,434,149; H. Bye Construction Ltd., 49,810; H.B.T. Agra Ltd., 78,226; H.H. Angus and Association Ltd., 98,618; H.I.R.A. Ltd., 554,356; H.K. Construction, 67,549; H.N. Construction Ltd., 312,187; H.S. St. Amant and Sons Ltd., 45,942; Haldimand-Norfolk, Municipality of, 3,623,321; Hallmark Hotels Ltd., 265,501; Hamilton, City of, 1,692,780; Hamilton Computer Sales and Rentals, 171,355; Hamilton Hydro Electric Commission, 204,357; Hamilton One Jarvis Ltd., 550,480; Hammerson Properties Inc., 2,147,477; Hanscomb Consultants Inc., 76,300; Hantec Controls, 138,336; Harjo Management Services Canada Ltd., 96,466; Hastings, County of, 205,837; Heco Ltd., 49,963; Heddington Holdings Ltd., 44,230; Hembruff and Dambrowitz Ltd., 250,788; Henderson Metal Fabricating Co. Ltd., 98,011; Heritage Restoration, 59,233; Hewlett Packard Canada Ltd., 66,503; Hicks Morley Hamilton Stewart Storie, 264,666; Hidden Lanes Development Inc., 178,010; Highmark Properties, 116,522; Hilre Investments Limited, 74,195; Hitachi Data Systems, 2,763,030; Holland and Neil Ltd., 84,395; Honeywell Limited, 2,935,084; Horizon General Contracting Inc., 3,188,020; Hotline Express Delivery Service Inc., 71,439; Howard S.

MANAGEMENT BOARD SECRETARIAT - Continued

Clark General Construction, 80,669; Howarth and Smith Ltd., 124,094; Humber College of Applied Arts and Technology, 1,217,228; Huron, County of, 342,554; Hyndman Contracting, 72,417;

- I and I Construction Services, 79,061; I.C.G. Propane Inc., 59,166; I.C.I. Canada Inc., 2,805,937;
 ICI Milton Electric, 53,535; Imagineering Ltd., 71,916; Indulex Realty Management Inc., 246,717; Industrial Electrical Contractors Ltd., 68,329; Infobuild Inc., 73,263; Information Systems Management Corporation, 50,779; Innova Envelope, 194,823; Inscan Contractors Inc., 188,467; Integral Systems Inc., 338,562; Integrated Cable Systems Inc., 90,978; Integrated Protection Inc., 105,854; Inter-City Papers Ltd., 1,362,360; Inter-Provincial Janitorial, 54,179; Interior Design and Associates, 1,039,638; International Business Machines (IBM) Ltd., 4,875,425; Interprovincial Insulation Inc., 243,203; Ivanhoe Inc., 240,514;
- J and D Systems Inc., 207,711; J and J Contracting Ltd., 126,670; J.D. Strachan Construction Ltd., 467,144; J.D.S. Investments Limited, 318,194; J.G. Transportation, 355,967; J.G. Warehousing and Distribution Systems Ltd., 231,801; J.I. Maintenance Services, 54,829; J.L. Richards and Associates Ltd., 91,000; J.M.R. Electric Ltd., 532,663; J.N. Construction Ltd., 571,122; JSI, 49,340; J.S.M. Corporation Ltd., 680,200; J.T. Bangs Construction Ltd., 67,941; Jack Bird Plumbing and Heating Ltd., 247,647; James Bay Frontier Sheet Metal Works Ltd., 140,772; Jesuit Fathers of Upper Canada Holding Corporation, 293,004; Joe Spina and Sons Enterprises Ltd., 68,367; John Clark Building Enterprises Ltd., 53,213; John Deyell Ltd., 79,127; John E. Dodge Holdings Ltd., 122,696; Johnson and Higgins Willis Faber Ltd., 859,022; Johnson Controls Ltd., 2,184,011; Johnson, Smith, Fromkin, McCulloch, 258,153; Jopal Group Inc., 90,603; Jordache Construction Services, 231,957; Jorden and Cook Architects, 77,292;
- K and L Construction Ltd., 101,421; K and Son Maintenance Co. Inc., 711,711; K.A.C. Mechanical, 76,420; KAGR Corporation, 732,965; K.C. Nelson Holdings Ltd., 124,058; K-Tek Electro-Services Ltd., 47,202; Kaneff Properties Ltd., 535,925; Kara Consultants Inc., 264,533; Karena Contracting Company, 282,367; Karl Julius Stefan, 286,788; Kast Engineering and Construction Ltd., 1,825,927; Kayal Construction, 402,997; Kellough Pestl Singh Assoc. Inc., 74,037; Kemp Holdings Ltd., 238,283; Kemptville Hydro Electric Commission, 193,258; William Stanley Kendall, 44,388; Kennedy Electric Ltd., 156,834; Kenora, Town of, 680,068; Kent, County of, 634,568; Kershaw Travers Gillespie Architects, 120,446; Kimar Roofing and Sheet Metal, 113,708; King Koating Solutions Inc., 220,353; Kingston, Township of, 128,321; Kitchener, City of, 121,946; Kitchener-Wilmot Hydro Electric Commission, 472,100; Kleinfeld Mychajlowycz Architects, 129,830; Kleinfeldt Consultants Ltd., 92,250; Joachim and Hildgarde Klinke, 214,161; Knoll North America Corp., 158,711; Knowlton Realty Ltd., 172,409; Koch Construction, 89,688; Peter Kolovos, 53,087; Kroma Management Ltd., 224,982; Krugarand Corporation, 178,245; Kudlak-Baird Ltd., 1,547,584;
- L.B. Project and Construction Management, 44,567; L.F. Drummond Ltd., 61,299; LGS Data Processing Consultants Inc., 415,000; L.R.E. Weismiller and James Tilly, 53,750; Lafontain Cowie Buratto and Associates Ltd., 83,475; Richard Lafrenière and Pauline Lafrenière, 65,829; Laing Property Corporation, 139,887; Lake Vernon Realty Ltd., 80,136; Lakehead University, 114,099; Lalonde Real Estate Ltd., 89,324; Landers Investments, 48,824; Landis and Gyr Powers Ltd., 202,163; Landmark Holdings, 217,193; Landmark Mechanical Ltd., 74,250; Langerin Property Inc., 399,730; Laurentian Bank of Canada, 1,490,806; Law Society of Upper Canada, 70,927; Learn Inc., 160,891; Leaside Sheet Metal Inc., 73,681; Lee Mar Developments Ltd., 104,974; Legent Corporation, 333,056; Len Cole Ltd., 311,865; Lendorff Property Management Ltd., 2,046,161; Lennox-Addington, County of, 286,794; Milan Lesic, 263,518; Lew's Generator Service, 54,654; Lincoln, Town of, 90,791; Lindsay Hydro Electric Commission, 114,103; Linktek Corporation, 82,828; Linmac Inc., 282,888; Liquor Control Board of Ontario, 163,000; Brian Logan, 47,185; London Hydro Electric Commission, 356,549; London Life Insurance Co., 102,402; London P.U.C., 261,291; Longyear Canada Inc., 228,000; Lorne Investments Ltd., 52,438; Lounsbury Management Sevices, 84,288; Lucliff

MANAGEMENT BOARD SECRETARIAT — Continued

Company, 1,009,611; Lutheran Life Insurance Society of Canada, 60,499; Lyons Fire Protection Services Inc., 74,738;

- M and M Systems, 65,710; M. Jerry Springer and Norman C. Springer, 772,797; M. Tucci Construction Ltd., 62,654; METI Telecommunications Installations Inc., 196,561; M.F. Arnsby Property Management Ltd., 561,120; M.F. Jones Acoustics, 49,032; M.F.P. Technology Services Ltd., 859,987; MGM Mechanical Ltd., 153,900; M.H. Media Monitoring Ltd., 197,444; M.M. Cleaning, 46,276; Macanric Limited, 63,504; Gordon A. Maceachern, 153,451; MacGregor Electric Cobourg Ltd., 83,744; Mady Development Corporation, 82,382; Magnum Elevator Co. Ltd., 57,604; Main Mechanical Ltd., 50,945; Mallette-Goring and Associates Ltd., 110,778; Manager Software Products, 49,275; Manninger Management Inc., 142,281; Manorcore Construction Inc., 52,781; Manufacturer Finance Programs Ltd., 5,326,624; Maple Security Services, 63,665; Maplegrove Building Specialites Ltd., 477,111; Marathon Building Group, 3,797,096; Marina Park Towers Inc., 99,100; Markborough Properties Inc., 93,940; Markham General Maintenance, 1,193,636; Markham, Town of, 773,080; Marlow Engineering Co. Ltd., 49,704; Jim Marmino, 56,550; Maron Land Developments Inc., 754,122; Marowen Realty Ltd., 132,491; Marshall, Mackein, Monaghan Ltd., 135,191; Martin and Martin Construction, 114,309; The Martin Group, 191,640; Martinway Contracting Ltd., 149,051; Marty's Enterprises Ltd., 50,994; Massicotte Brothers Construction Ltd., 1,250,263; Mattawa First Nation Property Inc., 47,850; McAdoo Group Inc., 65,358; McBride Group Inc., 56,610; Meadowvale Security Guard Services, 81,554; Media Buying Services Ltd., 869,273; Mediplex Corporation, 98,566; Mekinda Snyder Partnership, 250,005; Memorex Telex, 66,466; Eugene Merikallio, 200,483; Merit Property Management Ltd., 168,340; Metcalfe Realty Co. Ltd., 452,653; Metro-East Corporate Centre Inc., 67,888; Metro-Gold Structures Ltd., 3,811,000; Metropolitan Maintenance, 418,077; Metropolitan Toronto, Municipality of, 3,728,103; Meyer Wassenaar and Banach, 442,506; Michael Frances Painting, 60,283; Mid-Airport Developments Ltd., 457,694; Midland Heating and Ventilating Co., 89,555; Midtown Reproduction Services Ltd., 224,121; Stanley Mika, 49,027; Mike's Grading Ltd., 52,247; Miller Naylor Associates, 76,559; Miller Waste Systems, 55,037; Millway Electric Co. Ltd., 346,723; Milton Hydro Electric Commission, 110,378; Minaki and Vermillion Investment, 98,652; Mindszenthy and Roberts Communications Counsel, 63,167; Mingay and Vereshchak In Trust, 1,315,805; Ministries: Agriculture, Food and Rural Affairs, 168,804; Attorney General, 4,282,217; Citizenship, 290,526; Community and Social Services, 829,401; Consumer and Commercial Relations, 236,863; Education and Training, 175,924; Environment and Energy, 482,674; Finance, 166,806; Health, 1,591,597; Housing, 73,689; Labour, 542,517; Natural Resources, 550,948; Northern Development and Mines, 291,395; Solicitor General and Correctional Services, 1,007,775; Transportation, 1,091,063; Minnesota Mining and Manufacturing of Canada Ltd., 129,622; Minuk Construction and Engineering Company, 657,822; Mississauga, City of, 89,368; Mitamar Financial Limited, 108,235; Mitel Corporation 69,047; Mobility Canada, 56,660; Modern Building Cleaning Inc., 578,543; Modular Telephone Interface, 761,912; Moffatt Siding and Contracting, 47,154; Terry Allan Mole and Barbara Joan Mole, 67,428; Monarch Construction Limited, 522,213; Monogram Place Investments Ltd., 48,186; Montgomery Kone Elevator Co., 516,404; Montreal Trust Co. of Canada, 2,098,399; Moon-Matz Ltd., 58,333; Moore Data Management Services, 305,883; Morassutti Group, 66,497; Morehouse Construction Consultant, 69,947; Moreland Properties Inc., 124,574; Morgan Construction, 168,993; Moriyama and Teshima Architects, 90,036; Morningview Properties Inc., 94,923; Morrison Financial Services, 357,875; Morton, Cooney, McKeowan and Morton, 69,579; Motorola Information Systems Ltd., 733,550; Mount-Batten Properties Ltd., 400,162; Mountainview Homes Ltd., 88,551; Multisource Systems, 177,372; Murray Duff Enterprises Ltd., 66,441; Murrayfield Property Management Inc., 107,467;
- N. Lacroix Plumbing and Heating Ltd., 82,964; NEDCO Ontario, 62,132; Nanticoke, City of, 201,002; Napanee Water Supply, 64,509; National Bank, 384,654; National Education Co., Training Group, 160,998; National Trust Co., 1,516,779; Natural Resource Gas Ltd., 279,791; Net Electric Ltd., 209,906; Newcarl Co. Ltd., 146,419; Newcourt Financial, 219,571; Newmarket Hydro Electric Commission, 203,539; Newmarket, Town of, 187,699; Nick Altieri Excavating Ltd., 146,652; Nick Kladisand In Trust, 91,767; Nicolini Construction, 624,773;

MANAGEMENT BOARD SECRETARIAT - Continued

Night Owls Janitorial Services, 61,302; Nijjar Maintenance, 89,197; Nim Disposals Ltd., 46,177; Norr Partnership Ltd., 1,472,638; Nor-West Elevator Co. Ltd., 76,620; Nortex Roofing Ltd., 107,562; North American Protection, 84,817; North Bay Hydro Electric Commission, 726,705; North Bay Plaza Ltd., 209,656; North Bay Refrigeration Services Ltd., 44,835; North South Heating 92,059; North York, City of, 268,259; North York Hydro Electric Commission, 3,163,875; North York Maintenance Ltd., 83,202; Northern Elevator Service Ltd., 1,092,762; Northern Engineering and Supply Co. Ltd., 444,167; Northern Telephone Ltd., 214,309; Northshore Contracting, 168,714; Northumberland, County of, 476,181; Northwest Freehold Ltd., 268,823; Novadigm, 265,884; Novell, 75,276; Simeon and Vasiliki (Bessie) Nparoutoglou, 111,060; Nubase Technologies Inc., 52,998; Nutemp Mechanical Systems Ltd., 304,103;

- ODGI In Trust For Truscan, 59,970; Oakland (E.L.) Management, 107,991; Oakport Development Ltd., 80,600; Oakville, Town of, 187,349; Oban Electric Ltd., 175,304; Ogden Allied Services, 207,078; Old Colony Properties Inc., 448,015; Old Oak Properties Inc., 710,365; Oldfield Ltd., 510,490; Oldfieldsmith General Contractors Ltd., 1,010,609; Olronics Inc., 211,266; Olympia and York Developments Ltd., 1,415,983; Olympus Maintenance Ltd., 109,348; Omers Realty Corporation, 253,387; One Queen Street Inc., 302,300; Ontario Development Corp., 535,935; Ontario Hospital Association, 175.082; Ontario Hydro Electric Commission, 4.221.261; Ontario Institute for Studies in Education, 85,234; The Ontario Jockey Club, 511,980; Ontario Pension Board, 130,244; Ontario Realty Corporation, 3,345,003; Ordex Developments Ltd., 1,270,185; Oric Holdings Limited, 51,443; Orlando Corp. Select Management, 45,598; Orser Electric Ltd., 76,758; Osburn Cotnam Associates, 52,423; Oscar Construction Co. Ltd., 84,410; Oshawa Centre Holdings, 341,088; Oshawa, City of, 587,740; Oshawa P.U.C., 566,672; Otis Canada Inc., 93,899; Ottavia Properties Ltd., 197,088; Ottawa Hydro Electric Commission, 738,009; Overhead Crane Services and Supply Co. Ltd., 51,480; Owen R. Davis and Co. Ltd. and Danske Industries Ltd., 140,695; Owen Sound Professional Centre, 86,400; Oxford, County of, 339,909; Oxford Development Group Inc., 1,246,420;
- P. Dangerfield Construction, 57,304; PC Canada Networks, 143,381; P.C.L. Construction Eastern Inc., 24,395,959; PHH Homequity Inc., 5,837,872; P.J.L. Management Inc., 87,152; PNI Contracting Ltd., 94,750; P.R.P. Investments, 54,012; Pacific Building Maintenance, 2,801,757; Paolicelli Drafting Services, 67,874; Paragon Engineering Ltd., 46,930; Paragon Homes Limited, 58,131; Paramet Corporation Ltd., 890,638; Park Home Property Management Ltd., 2,248,386; Parry Sound P.U.C., 76,348; Parstreet Enterprises Inc., 46,604; Partak Limited, 256,951; Patrick Mechanical Ltd., 144,819; Paul Wisner and Continued Associates, 99,218; Paul Ziebarth Electrical Contractors Ltd., 129,944; Peat Marwick Thorne Chartered Accountants, 214,651; Peelcom Developments Inc., 96,075; Pegdon Construction Ltd., 1,387,941; Pembroke Hydro Electric Commission, 82,718; Pensionfund Realty Ltd., 99,687; Perth. County of, 164,973; Peterborough, County of, 1,384,822; Peterborough P.U.C., 81,081; Petomaccallum Ltd., 159,527; Philip Enterprises, 341,781; Pickering, Town of, 1,177,851; Pickfords Records Management, 634,993; Picton P.U.C., 227,850; Pidutti Investment Corporation, 111,035; Pinchin and Associates Ltd., 75,775; Pinkerton's of Canada Ltd., 487,394; Pioneer Asset Management Group, 45,400; Pioneer Mechanical Ltd., 111,885; Pitney-Bowes of Canada Ltd., 194,223; Place Laurier Ltd., 202,196; Plaingrove Construction Ltd., 88,411; Plan Electric Co., 2,349,904; Platinum Technology Inc., 281,058; Playfair Developments Ltd., 145,164; Polar Select Holdings Ltd., 65,010; Polysar Rubber Corp., 106,274; Porta-Room Manufacturing Ltd., 130,701; Pre-Eng Contracting Ltd., 266,722; Prescott and Russell, United County of, 243,988; Press News Ltd., 44,568; Presstown Investments Ltd., 152,775; Prestige Pavingstone Installations Ltd., 101,296; Prestonia Office Products Ltd., 53,822; Print Three, 133,916; Proctor and Redfern Group Ltd., 407,064; Progress City Centre Ltd., 238,717; Provincial Industrial Roofing and Sheet Metal Co. Ltd., 241,143; Prudential Securities Group, 74,830; Purolator Courier Ltd., 470,152;
- Quality Contracting Inc., 79,061; Quality Fabricating, 61,574; Quanza Roofing Ltd., 209,877; Quartex Corporation, 106,800; Quinte Home and Design Centre Ltd., 44,009;

MANAGEMENT BOARD SECRETARIAT — Continued

- R and K Investments (Blenheim) Ltd., 62,195; R. Byford Construction, 100,776; R.E. Winter and Associates Ltd., 93,031; R.F. Contracting, 135,813; R.F. Real Estate Investments Inc., 1,828,909; R.J. Burnside and Associates Ltd., 51,120; Rainbow Construction 86 Ltd., 1,419,556; Rainone Construction Limited, 400,127; Ranscombe and Co. Advertising, 64,013; Ray Cyr Roofing and Sheet Metal Work Co. Ltd., 632,673; Receiver General for Canada, 2,157,740; Red Lake Construction Co. Ltd., 756,990; Reed Stenhouse Ltd., 178,414; Reg Martin and Sar-Gin, 175,644; Regal Constellation Hotel, 78,022; Regal Property Management Inc., 248,694; Regent Construction Co. Ltd., 1,212,413; Regional Envelope Ltd., 70,434; Regional Sewer and Watermain Ltd., 1,521,116; Reich and Petch Architects Inc., 62,796; Reisgeorge Management Limited, 67,324; Reliable Cleaning Services, 108,367; Reliable Window Cleaners Co. Ltd., 124,782; Retirement Counsel of Canada, 49,505; Rex Renovation Construction Ltd., 255,678; Rhyl Industrial Leaseholds Ltd., 57,315; Richard and B.A. Ryan Limited, 156,382; Richard Altvater and Sons Ltd., 162,682; Richard Ellis Inc., 223,027; Rideau Centre, 54,453; Right Associates, 253,233; Ridgetown P.U.C., 242,795; Riverside Acres Ltd., 299,742; Robert Bice Construction Inc., 285,884; Aline Robinson, 60,413; Ron Leuschner Spraying Ltd., 52,840; Ronalbin Inc., 233,138; Rondar Inc., 174,401; Ross-Clair, 1,884,278; Rossdale Renovations Ltd., 424,780; Rossland Real Estate Ltd., 365,233; Roxton Contraction Co., 138,640; Roy Edward Johnson, 122,487; Royal Lepage Real Estate, 1,712,588; Royal Trust Co., 102,466; Roycom Realty Ltd., 68,950; Roycroft Carpentry, 114,523; Benoit Royer and Gerard Royer, 48,898; Rumsey Construction Ltd., 140,622; Ruscio Masionary and Construction, 80,784; Rutherford Contracting Ltd., 69,264; Rymall Construction Inc., 54,455;
- S and E Mechanical, 308,522; S and H Construction Ltd., 742,868; S.A.B. Realty Limited, 71,547; SABB Leasing Inc., 93,923; SAS Institute Inc., 292,250; S.B.I. Management Limited, 55,284; S.D.M.S. Communications Ltd., 86,851; S.O.S. Ltd., 58,825; S.V. Promotion Consultants Inc., 375,898; Barry Sadler, 47,704; St. Catherines, City of, 2,110,674; St. Thomas, City of, 118,739; St. Thomas, Municipality of, 132,260; Salpalm Investments Ltd., 7,224,813; Samuel Sarick Ltd., 3,121,360; Sanitary Maintenance System, 68,593; Sanitation Cleaning Maintenance Co., 49,304; Sankey Associates, 431,911; Sanmal Investments Ltd., 56,813; Sarnia, City of, 506,870; Sarnia Hydro Electric Commission, 141,610; Satellite Communications Inc., 52,420; Savin Canada Inc., 282,338; Sault Ste. Marie P.U.C., 1,163,612; Scarborough, City of, 258,896; Scarborough Public Utilities Commission, 1,026,334; Schindler Elevator Corp., 630,239; Scotia Fabricating Inc., 111,073; Scotpage Corporation Ltd., 49,991; Scott D. Avery Ltd., 123,207; Sealpoint Properties Inc., 105,995; Second Phase Civic Square Ltd., 79,861; Security Information Systems, 54,705; Seeback and Sons Inc., 658,220; Robert Seguin and Gerald Seguin, 77,635; Semple-Gooder Northern Ltd., 54,282; Shantallow Properties Inc., 44,335; Sheard Construction Limited, 67,485; Shell Canada Limited, 364,988; Shertine Construction Ltd., 63,890; Shipman Electric, 96,578; Shipp Corporation Ltd., 1,583,323; Pauline Shirt, 61,937; Sienna Homes and William A. Batson, 87,467; Sifton Properties Ltd., 380,072; Simcoe P.U.C., 91,710; Simetra, 57,408; Simluc Contractors Ltd., 116,376; Sinclair and Meddick Holdings, 79,393; Sioux Lookout Public Utilities Commission, 80,901; Skarlan Enterprises Ltd., 284,572; Robert D. Skelly, 98,656; Skyline Elevator Inc., 80,421; Slough Estates Canada Ltd., 89,308; William Anthony Smith, 53,196; Smith Falls Square, 48,166; Smith Peat Roofing and Sheet Metal, 48,006; Smith-Jackson General Contractors Inc., 422,550; Snyder Construction, 264,760; Softchoice, 59,252; Software Spectrum, 151,890; Samuel Sokoloff, 271,768; Solness Inc., 986,212; Sona Construction Limited, 905,752; Sons of Italy Foundation, 71,253; Soo Centre Limited, 200,856; Southham Business Communications Inc., 110,213; Special Edition Builders Ltd., 67,667; Spencer Francey Peters Inc., 92,490; Standard Paving Co., 187,369; Standard Trust, 90,080; Stanley Top, 68,367; Star Tile Centre Ltd., 144,491; Harold Stark, 551,230; State Developments Corp., 49,414; State Group Ltd., 70,842; Steds Limited, 77,203; Steele Electric Inc., 66,987; Steelgate Security Products Ltd., 51,423; Stephen G. Mclaughlin Consultants Inc., 59,081; Sterling Software International Inc., 79,842; Stevens Burgess Architects Ltd., 174,834; Stonehouse and Company, 108,508; Stoney Creek, City of, 200,023; Stoney Creek Hydro Electric Commission, 210,217; Storage Technology of Canada, 222,399; Stormont, Dundas, and Glengarry, United County of, 570,108; William Strano Sr., 91,640; Stratford, City of, 95,238; Stratus Computer Corp., 538,032; Stringer Brisbin Humphrey, 58,565; Strong

MANAGEMENT BOARD SECRETARIAT - Continued

Brothers Heating and Air Conditioning, 81,782; Strongbar Industries Inc., 45,615; Sudbury, City of, 58,164; Sudbury Hydro Electric Commission, 1,085,317; Summit Restoration Ltd., 268,856; Sun Life Assurance Co., 3,469,503; Sunnyside Medical Arts Developments, 53,398; Superior Maintenance Service, 52,014; Sutherland-Schultz Inc., 674,650; Sylva Energy Systems Inc., 64,454;

- T.E.C. Leaseholds Ltd., 4.672,605; TGM Construction Co., 344,028; T.H.M. Interlocking Ltd., 335,641; T.J. MacLeod Ltd., 47,158; T.K. Contracting, 48,800; TLP General Contractors Ltd., 355,245; T.M.D. Investments, 51,210; T.R. Hinan Contractors Inc., 157,653; Talon Management Services, 69.396; Tanco Engineering Ltd., 60.291; Taplen Construction Ltd., 239,577; Team Effort Services Ltd., 113,340; Technology Transfer Limited, 178,715; Telesat Canada, 159,991; Tenet Computer Group Inc., 1,815,993; Tenex Data Corporation, 1,227,821; Teperman and Sons Inc., 158,857; Term Communication Services Inc., 147,196; Terradyne Construction Ltd., 1,584,014; Texas Instruments Incorporated, 563,337; Thomas Fuller Construction Ltd., 489,209; Thomas N. Hammond and Associates Ltd., 620,549; Thornmark Capital Corp., 12,000,000; Thornton Centre Incorporated, 239,542; Thunder Bay, City of, 224,451; Thunder Bay Hydro Electric Commission, 866,396; Tillyard and Partners Inc., 735,872; Time Trek Courier Services, 102,356; Tippet-Richardson Ltd., 63,188; Tom Jones Construction Inc., 1,132,886; Top Guards, 749,840; Top-Line Roofing and Sheet Metal Ltd., 132,360; Topsail Island Developments Ltd., 139,582; Torkon Group, 56,642; Toronto, City of, 768,035; Toronto District Heating Corporation, 2,738,904; Toronto Hydro Electric Commission, 9,100,448; Toronto Mutual Life Insurance Co., 98,698; Toshiba of Canada Ltd., 141,755; Totten Sims Hubicki Associates, 177,941; Trane D'Arcy Sweeney Ltd., 359,609; Triathlon Vehicle Leasing, 491,691; Tricount Investments Limited, 130,403; Trigen-London, 141,626; Tri-Graphic Printing Ltd., 68.222; Trimerika Investments, 49,000; Trio Roofing Ltd., 274,281; Trojan Security and Investigation Services Ltd., 56,027; Trow Consulting Engineers Ltd., 217,827; Truscan Realty Ltd., 56,028; Tuckahoe Leasing, 663,015; Tuite Construction Ltd., 73,953; Peter Turner, 76,156; Tweed, Village of, 231,502; Twin City Investments Co., 173,677;
- U.M.A. Resource Engineering, 52,632; Union Gas Limited, 845,757; Unisource Canada Inc., 49,418; United Co-operatives of Ontario, 68,652; Unitel, 5,383,753; University of Toronto Press Inc., 1,243,252;
- V and A Properties Inc., 175,813; V.K. Mason Construction Ltd., 1,265,291; Valley Water Supply, 90,915; Vaughan, City of, 53,554; Vaughan Hydro Electric Commission, 90,651; Vaughan Masonry Inc., 938,508; Veeda Gas Plumbing and Heating, 85,105; Veldare Investments Ltd., 81,235; Viana Roofing and Sheet Metal, 243,000; Victoria Hill Properties Inc., 47,086; Victoria Square Ltd., 49,944; Victorian Order of Nurses, 46,203; Viewpoints Research Ltd., 166,594; Viking Rideau Corp., 854,716; Vindella Enterprise Inc., 84,078; Virg Hotel Ltd., 72,890;
- W. Argue and J.F. O'Brien and P.J. Wright and D.E. Deduke, 435,123; W. Justein Holdings, 280,510; WM Duffy Electrical, 207,879; W.S. Morgan Construction Ltd., 433,737; Wackenhut of Canada Ltd., 80,259; Waterloo Manufacturing Co., Ltd., 106,881; Wayne and Blaine Patry, 66,500; Wayne H. Holbrook, 111,568; Webb Zerafa Menkes Housden Partnership, 643,581; Weinstein Leeming Hinde and Associates Ltd., 137,290; Wellington, United County of, 528,930; West Arthur Place Ltd., 143,032; West Carleton, Township of, 205,158; Westboro Carpet and Drapery, 96,713; Westburne Supply Ontario, 223,649; Western Management Consultants, 69,262; Westhoek Construction Ltd., 225,066; Westinghouse Canada Inc., 363,319; Westor Plumbing and Heating, 324,622; Whitby Hydro Electric Commission, 139,101; Whitby, Town of, 744,382; Willoak Holdings Ltd., 54,093; Wilson and Associates, 90,652; Wimpey Construction Ltd., 180,267; Wimpey Minerals Canada, 136,622; Winkler Filion and Wakely, 83,290; Woku Investments, 64,065; Women's College Hospital, 710,442; Woodstock, City of, 1,733,179; Woodview Cleaners Ltd., 71,012; Workers' Compensation Board, 205,424; World Exchange Plaza Inc., 186,357; Worldwide Electric Inc., 117,937;

MANAGEMENT BOARD SECRETARIAT — Continued

- Yonge-Delisle Developments, 1,176,246; Yonge-Eglinton Centre, 2,224,659; York Air Conditioning Limited, 153,444; York University, 81,474; Roderick Young, 58,055;
- Zacko Holdings Limited, 44,478; Thomas J. Zakos, 140,790; Zaroukian Holdings Ltd., 235,500; Zeenat Systems, 79,060; Peter and Geo Zegouris, 140,400; Zerofibre Systems Ltd., 58,506; Zondervan Mechanical Inc., 56,704; Zurich Canadian Holdings Ltd., 6,202,075;
- 1st Forms Inc., 99,073; 5 Fairview Mall Drive Ltd., 161,225; 10 Alcorn Limited, 368,729; 15 Church St. (St. Catharines) Holdings Ltd., 50,064; 36 Toronto Street Holdings Ltd., 330,581; 45, 51 and 55 Esander Dr. East, 306,247; 65 St. Clair Investments Ltd., 357,661; 101 Bloor St. W. Limited, 3,627,706; The 101 Mall Ltd., 227,113; 121 Kennedy Management, 178,797; 132 Second Street East Ltd., 113,400; 243 Hemlock Investments, 260,111; 450 Notre Dame Inc., 55,417; 545 Ouellette Avenue Inc., 83,809; 747 Queen Street Development Inc., 335,552; 815 Danforth Avenue Investments Ltd., 249,977; 890 Yonge Street Ltd., 103,513; 2161 Yonge Street Ltd., 212,221; 2265-2275 Midland Ltd., 479,812; 3209 Danforth Avenue Holdings, 140,000; 28716 Ontario Ltd., 179,452; 151516 Canada Inc., 260,564; 256392 Developments Ltd., 173,630; 261075 Investments Limited, 52,014; 355186 Ontario Ltd., 160,823; 356240 Ontario Ltd., 55,160; 377521 Ontario Limited, 211,545; 477772 Ontario Ltd., and Claude Foztier, 60,966; 509002 Ontario Ltd., 548,881; 518391 Ontario Inc., 158,817; 521971 Ontario Limited, 482,148; 547495 Ontario Ltd., 408,102; 567302 Ontario Limited, 214,470; 585199 Ontario Limited, 65.933; 637016 Ontario Inc., 49,755; 637613 Ontario Ltd., 62,580; 638230 Ontario Ltd., 210,800; 658145 Ontario Ltd., 156,311; 675553 Ontario Limited, 68,692; 716652 Ontario Ltd., 93,188; 721380 Ontario Ltd. and Irving Posen as Trustee, 105,105; 722688 Ontario Ltd., 157,605; 731549 Ontario Ltd., 113,566; 767954 Ontario Inc., 67,122; 785610 Ontario Ltd., 97,335; 791217 Ontario Ltd., 259,182; 791672 Ontario Inc., 67,242; 815437 Ontario Ltd., 113,750; 823724 Ontario Ltd., 58,035; 836521 Ontario Limited, 93,609; 848866 Ontario Limited, 46,356; 857481 Ontario Ltd., In Trust, 1,839,654; 904526 Ontario Ltd., 409,625; 915643 Ontario Inc., 64,242; 954100 Ontario Inc., 133,308; 991234 Ontario Inc., 79,968; 995573 Ontario Ltd., 289,939; 1002850 Ontario Inc., 54,399; 1003019 Ontario Corp., 247,824; 1003960 Ontario Limited, 617,374; 1015687 Ontario Ltd., 46,512; 1016864 Ontario Inc., 49,099; 1048167 Ontario Ltd., 45,126; 1065770 Ontario Ltd., 137,730; Accounts under \$44,000-49,089,703.
- Less: Recoveries from Ministries/Agencies and Others (\$200,059,204):
 - Carswell, 52,445; Clarke Institute, 72,647; Greater Toronto Area, 52,577; Ministries: Agriculture, Food and Rural Affairs, 4,803,612; Office of the Assembly, 8,190,667; Attorney General, 17,100,263; Cabinet Office, 218,919; Citizenship, 3,507,387; Community and Social Services, 16,548,086; Consumer and Commercial Relations, 4,745,214; Culture, Tourism and Recreation, 5,801,514; Economic Development and Trade, 1,746,226; Education and Training, 5,163,470; Environment and Energy, 4,714,013; Finance, 8,746,381; Office of Francophone Affairs, 139,893; Health, 14,429,869; Housing, 3,632,109; Intergovernmental Affairs, 170,643; Labour, 3,154,445; Municipal Affairs, 439.961; Ontario Native Affairs Secretariat, 302.692; Natural Resources, 8,073,323; Northern Development and Mines, 1,508,587; Office of the Premier, 71,380; Office of the Provincial Auditor, 83,150; Solicitor General and Correctional Services, 19,811,067; Transportation, 37,286,660; Office Responsible for Women's Issues, 201,448; Ontario Development Corporation, 238,057; Ontario Gazzette Advertising, 95,171; Ontario Lottery Corporation, 1,044,105; Ontario Realty Corporation, 10,116,985; Ontario Science Centre, 593,766; Ontario Teachers' Pension Plan Board, 106,013; Surrey Place Centre, 84,854; Accounts under \$44,000—17,011,605.

Grants, Subsidies, etc. (\$41,311,260):

Summer Experience Program (\$9,211,301):

Ministries: Agriculture, Food and Rural Affairs, 885,791; Attorney General, 132,951; Citizenship, 595,019; Community and Social Services, 347,885; Culture, Tourism and Recreation, 1,746,702; Education and Training, 1,511,948; Environment and Energy, 117,322; Finance, 372,561; Health, 239,798; Housing, 152,929; Labour, 193,445;

MANAGEMENT BOARD SECRETARIAT — Continued

Management Board Secretariat, 137,711; Municipal Affairs, 141,256; Natural Resources, 2,069,962; Northern Development and Mines, 153,028; Solicitor General and Correctional Services, 286,974; Accounts under \$109,000—126,019.

Redeployment and Retraining Program (\$9,141,335):

Ministries: Agriculture, Food and Rural Affairs, 251,054; Attorney General, 311,200; Community and Social Services, 3,057,643; Consumer and Commercial Relations, 212,007; Culture, Tourism and Recreation, 226,632; Finance, 174,976; Health, 661,465; Housing, 197,024; Labour, 446,173; Management Board of Cabinet, 222,649; Natural Resources, 1,206,749; Northern Development and Mines, 526,429; Solicitor General and Correctional Services, 337,028; Transportation, 1,045,964; Accounts under \$109,000-264,342.

Others (\$22,958,624):

Institute of Public Administration of Canada, 136,100; Ontario Realty Corporation, 22,676,985; Accounts under \$109,000—145,539.

Supplementary Retirement Benefits, Allowances, etc. (\$34,282,357):

Insurance Premiums for retired employees and/or their dependents and employer's contributions for agencies where recoveries are credited to Revenue, 34,071,789; The Travel Accident Insurance coverage for accidental death or injury to employees who are travelling on Government of Ontario business, 210,568.

Employee Benefits (Government Contributions) (\$88,557,264):

Expenditures (\$1,102,251,794):

Confederation Life Insurance Company, 77,432,333; Great-West Life Assurance Company, 109,582,943; Ministry of Revenue, 81,205,709; Deputy Minister's Pension Fund, 1,920,000; Provincial Judges Benefit Fund, 12,369,000; Public Service Pension Fund, 355,795,570; Receiver General for Canada, 346,886,239; Unfunded Liability—Public Service Pension Fund, 117,060,000.

Less: Expenditure Refunds (\$214,100,230):

Employee Payroll Deduction, 179,817,873; Retired Employee Benefits, Revenue Items and Travel Accidental Insurance Premiums, 34,282,357.

Less: Recoveries from Other Ministries/Agencies (\$799,594,300):

Addiction Research Foundation, 46, 194; Go Transit Inter-regional System, 1, 291, 745; Liguor Control Board of Ontario, 5,859,644; Ministries: Agriculture, Food and Rural Affairs, 34,875,201; Office of the Assembly, 274,381; Attorney General, 62,640,531; Cabinet Office, 949,879; Citizenship, 4,876,398; Community and Social Services, 78,959,871; Consumer and Commercial Relations, 15,219,752; Culture, Tourism and Recreation, 6,424,355; Economic Development and Trade, 5,454,600; Education and Training, 24,070,392; Environment and Energy, 31,344,641; Finance, 46,718,698; Office of Francophone Affairs, 311,797; Health, 99,760,334; Housing. 12.320.337: Intergovernmental Affairs, 673,708; Labour, 19,245,957; Office of the Lieutenant Governor, 62,317; Management Board Secretariat, 29,926,145; Municipal Affairs, 5,218,023; Ontario Native Affairs Secretariat, 416,937; Natural Resources, 49,731,314; Northern Development and Mines, 5,878,577; Ombudsman Ontario, 166,193; Office of the Premier, 322,387; Office of the Provincial Auditor, 850,785; Solicitor General and Correctional Services, 150,205,493; Transportation, 76,343,166; Office Responsible for Women's Issues, 866,213; The Niagara Parks Commission, 448,424; Ontario Arts Council, 138,012; Ontario Development Corporation, 1,877,234; Ontario Housing Corporation, 3,059,503; Ontario Lottery Corporation, 5,172,272; Ontario Place Corporation, 1,060,996; Ontario Teachers' Pension Plan Board, 109,781; Ontario Waste Management Corporation, 83,296; Workers' Compensation Appeals Tribunal, 303,513; Accounts under \$44,000-16,035,304.

Total C	Other Paym	nents			615,923,246
---------	------------	-------	--	--	-------------

MANAGEMENT BOARD SECRETARIAT — Concluded

Recoveries from Other Ministries and Agencies (\$34,864,848)

Metro Toronto Housing Authority, 164,790; Ministries: Agriculture, Food and Rural Affairs, 1,004,591; Office of the Assembly, 119,345; Attorney General, 2,081,782; Cabinet Office, 73,868; Office of the Chief Election Officer, 234,954; Citizenship, 984,018; Community and Social Services, 1,591,433; Consumer and Commercial Relations, 1,372,270; Culture, Tourism and Recreation, 587,292; Economic Development and Trade, 477,441; Education and Training, 1,505,535; Environment and Energy, 717,056; Finance, 4,098,767; Health, 10,612,522; Housing, 1,388,859; Intergovernmental Affairs, 53,644; Labour, 563,776; Municipal Affairs, 361,711; Ontario Native Affairs Secretariat, 172,803; Natural Resources, 502,732; Northern Development and Mines, 47,569; Solicitor General and Correctional Sevices, 2,422,975; Transportation, 151,246; Office Responsible for Women's Issues, 63,616; Ontario Development Corporation, 64,295; Ontario Heritage Foundation, 604,870; Ontario Science Centre, 50,659; Ontario Training and Adjusting Board, 123,804; Accounts under \$44,000—2,666,625.

Statutory (\$64,356)

Ministers' Salary (\$45,600)

Hon. Brian Charlton	April 1, 1993 to March 31, 1994	
	April 1, 1993 to March 31, 1994	

Parliamentary Assistants' Salary (\$18,756)

Anthony Perruzza	April 1, 1993 to March 31, 1994	9,378
Jim Wiseman	April 1, 1993 to March 31, 1994	9,378

Summary of Expenditure

Total Expenditure, Management Board Secretariat		\$806,220,470
Statutory		806,156,114 64,356
Less: Recoveries from Other Ministries and Agencies		841,020,962 34,864,848
Employee Benefits Travelling Expenses	39,148,637 3,131,025 515,923,246	
Salaries and Wages 1	82,818,054	



MINISTRY OF MUNICIPAL AFFAIRS

Hon. Ed Philip, Minister Hon. Allan Pilkey, Minister

DETAILS OF EXPENDITURE

Voted

Salaries and Wages (\$30,741,062)

Temporary Help Services (\$514,649):

Management Board of Cabinet, 359,488; Mississauga, City of, 52,665; Accounts under \$44,000-102,496.

Employee Benefits (\$6,755,264)

Payments for: Canada Pension Plan, 420,976; Dental Plan, 238,823; Employer Health Tax, 610,637; Group Life Insurance, 67,271; Long Term Income Protection, 268,344; Public Service Pension Fund, 2,096,948; Supplementary Health and Hospital Plan, 244,581; Unemployment Insurance, 846,309; Unfunded Liability—Public Service Pension Fund, 717,230; Accounts under \$44,000— 11,888.

Other Benefits: Attendance Gratuities, 148,079; Maternity Leave Allowances, 94,616; Severance Pay, 935,999.

Workers' Compensation Board, 7,911.

Payments to Other Ministries (\$45,652): Accounts under \$44,000-45,652.

Travelling Expenses (\$992,118)

Hon. E. Philip, 4,075; Hon. A. Pilkey, 696; P. Hayes, 936; D. White, 542; S. Lal, 2,218; R. Bailey, 8,947;
R.J. Bart, 11,832; P.W. Boles, 9,679; D.A. Carter, 9,662; H. Cooper, 13,566; D. Crombie, 10,083;
E.F. Crossland, 12,451; A. Delfino, 9,339; M. Dhar, 9,443; R.B. Eisen, 9,704; J. Gagnon-Gravelle, 13,112; G.A. Harron, 28,251; B.A. Heidenreich, 9,016; G.D. Heroux, 22,912; P. Jackson, 11,504;
M.E. Johnson, 9,536; N.M. Katary, 29,628; B.W. Krushelnicki, 13,089; B. Lo, 10,725; J.A. Mascarenhas, 11,085; J.N. McDiarmid, 10,949; B.W. McLoughlin, 10,290; C.M. Millar, 9,776; J.R. Mills, 10,067; G.E. Morris, 11,102; R.D.M. Owen, 8,478; D.B. Riddell, 13,625; R.W. Rodman, 16,113; J. Smith, 11,396; W.R.F. Watty, 10,869; J.A. Wheler, 10,536; P.G. Wilkes, 10,891; T. Yao, 12,623; Accounts under \$8,000—573,372.

Other Payments (\$804,335,134)

Materials, Supplies, etc. (\$10,894,275):

Amanda Graphics Ltd., 62,206; The Ash Group, 46,214; BA Consulting Group Ltd., 99,551; Beak Consultants, 158,220; Bell Canada, 170,924; Elizabeth A. Benson, 82,962; Berridge Lewinberg Greenberg, 55,636; Bobolink Enterprise, 61,396; Canada Post Corporation, 92,167; Cansult Group Ltd., 182,059; College Park Management Office, 96,328; Compugen Systems Ltd., 161,375; Tony Coombes, 74,270; Ernest F. Crossland, 65,448; Crowntek Business Centres Inc., 58,462; The D F Group F Mills Management, 50,572; Dell Computer Corporation, 185,432; Dutoit Allsopp Hillier, 62,889; Economic Planning Group of Canada, 53,150; Federal Business Development Bank, 64,418; Gartner Lee Ltd., 129,698; General Motors of Canada Ltd., 44,702; Georgian College of Applied Arts and Technology, 57,317; Hough Stansbury Woodland Ltd., 131,870; I.B.I. Group, 329,481; Infonet Computer Sciences,

MINISTRY OF MUNICIPAL AFFAIRS — Continued

1,119,621; The Kirkland Partnership, 129,189; T. Rosaire Leger, 153,941; Lord Cultural Resources Planning and Management Inc., 48,418; Marshall Macklin Monaghan Ltd., 57,664; McCormick Rankin, 195,786; Metropolitan Toronto Planning Department, 75,000; Ministries: Attorney General, 1,499,554; Housing, 454,383; Management Board Secretariat, 441,113; Mississauga, City of, 70,000; Muir Office Equipment Ltd., 57,682; N. Barry Lyon Consultants Ltd., 63,709; Nd-Lea International Ltd., 101,322; Oldfield Ltd. General Contractors, 108,113; Ontario Hydro, 101,982; Oracle Corporation Canada Inc., 46,432; R.F. Real Estate Investments Inc., 144,609; Red Electronic Ltd., 197,989; Spearn Management, 48,367; Standard Electric (Toronto) Ltd., 78,660; Susan Fish Associates, 54,689; Triathlon Vehicle Leasing, 69,043; Western Management Consultants, 74,500; Accounts under \$44,000—3,067,018.

Less: Recoveries from Other Ministries (\$141,256): Management Board Secretariat, 141,256.

Grants, Subsidies, etc. (\$799,188,757): Borough (\$2,119,754): East York, 2,119,754.

Cities (\$307,000,648):

Barrie, 3,373,939; Belleville, 3,941,438; Brampton, 2,378,698; Brantford, 7,468,596; Brockville, 2,274,691; Burlington, 2,383,632; Cambridge, 3,355,128; Chatham, 4,204,138; Elliot Lake, 5,128,621; Etobicoke, 4,407,237; Gloucester, 3,938,027; Guelph, 4,499,810; Hamilton, 9,840,925; Kanata, 1,086,982; Kingston, 6,528,821; Kitchener, 4,331,043; London, 25,261,888; Mississauga, 4,969,067; Nanticoke, 524,365; Nepean, 3,211,594; Niagara Falls, 1,379,002; North Bay, 11,690,729; North York, 7,540,181; Orillia, 2,800,952; Oshawa, 4,474,071; Ottawa, 14,314,607; Owen Sound, 1,975,459; Pembroke, 1,851,899; Peterborough, 5,428,335; Port Colborne, 1,178,733; St. Catharines, 5,078,847; St. Thomas, 3,490,004; Sarnia, 4,344,991; Sault Ste. Marie, 16,745,770; Scarborough, 7,289,127; Stoney Creek, 690,983; Stratford, 2,491,123; Sudbury, 8,481,025; Thorold, 497,298; Thunder Bay, 26,631,633; Timmins, 10,032,978; Toronto, 30,812,283; Trenton, 2,100,666; Vanier, 2,500,613; Vaughan, 1,435,115; Waterloo, 994,032; Welland, 1,730,690; Windsor, 19,272,817; Woodstock, 1,546,847; York, 5,091,198.

Counties (\$17,756,122):

Brant, 177,600; Bruce, 929,893; Dufferin, 210,474; Elgin, 338,253; Essex, 864,533; Frontenac, 342,046; Grey, 643,687; Haliburton, 245,796; Hastings, 733,745; Huron, 797,998; Kent, 715,412; Lambton, 924,243; Lanark, 559,991; Leeds and Grenville, 379,681; Lennox and Addington, 357,803; Middlesex, 838,645; Northumberland, 456,470; Oxford, 1,990,610; Perth, 267,017; Peterborough, 504,134; Prescott and Russell, 892,678; Prince Edward, 411,673; Renfrew, 727,977; Simcoe, 2,346,416; Victoria, 624,031; Wellington, 475,316.

District Municipality of Muskoka, 1,817,215.

Improvement District of Matachewan, 115,812.

Municipality of Metropolitan Toronto, 88,546,357.

Regional Municipalities (\$168,249,591):

Durham, 14,357,500; Haldimand-Norfolk, 4,085,658; Halton, 12,348,738; Hamilton-Wentworth, 22,832,070; Niagara, 19,315,379; Ottawa-Carleton, 18,919,793; Peel, 25,074,379; Sudbury, 22,114,033; Waterloo, 14,066,580; York, 15,135,461.

MINISTRY OF MUNICIPAL AFFAIRS — Continued

Towns (\$108,370,325):

Ajax, 428,512; Alexandria, 339,466; Almonte, 660,582; Amherstburg, 492,025; Ancaster, 260,261; Aurora, 426,730; Aylmer, 466,728; Belle River, 323,312; Blenheim, 447,068; Blind River, 2,634,075; Bracebridge, 457,155; Bradford West Gwillimbury, 986,511; Brighton, 289,020; Bruce Mines, 189,360; Cache Bay, 127,757; Caledon, 480,278; Campbellford, 392,439; Capreol, 390,806; Carleton Place, 807,761; Chesley, 228,664; Clinton, 711,966; Cobalt, 438,099; Cobourg, 1,088,820; Cochrane, 1,171,359; Collingwood, 1,121,609; Deep River, 234,713; Deseronto, 318,437; Dresden, 447,925; Dryden, 1,529,431; Dundas, 671,973; Dunnville, 702,391; Durham, 338,287; East Gwillimbury, 325,836; Englehart, 358,485; Espanola, 1,005,405; Essex, 585,982; Exeter, 562,668; Fergus, 533,611; Flamborough, 422,678; Forest, 363,295; Fort Erie, 1,418,101; Fort Frances, 2,794,427; Gananoque (Separated), 581,279; Georgina, 958,584; Geraldton, 1,104,065; Goderich, 629,796; Gore Bay, 158,898; Gravenhurst, 395,274; Grimsby, 526,179; Haileybury, 1,600,327; Haldimand, 487,661; Halton Hills, 837,530; Hanover, 610,303; Harriston, 335,499; Harrow, 184,206; Hawkesbury, 947,287; Hearst, 1,645,960; Huntsville, 368,009; Ingersoll, 1,098,244; Innisfil, 1,232,292; Iroquois Falls, 1,441,622; Jaffray Melick, 374,846; Kapuskasing, 2,266,884; Kearney, 153,170; Keewatin, 542,718; Kemptville, 279,399; Kenora, 2,668,255; Kincardine, 854,642; Kingsville, 516,688; Kirkland Lake, 4,826,238; Lasalle, 824,000; Learnington, 921,059; Lincoln, 489,492; Lindsay, 1,401,002; Listowel, 349,554; Little Current, 373,167; Longlac, 609.675; Marathon, 962,124; Markham, 1,157,851; Massey, 209,499; Mattawa, 649,733; Meaford, 662,174; Midland, 999,493; Milton, 841,519; Mitchell, 370,604; Mount Forest, 356,615; Napanee, 718,156; New Liskeard, 1,575,698; New Tecumseth, 1.545.689; Newcastle, 643,948; Newmarket, 870,757; Niagara-on-the-Lake, 291,429; Nickel Centre, 1,103,166; Oakville, 1,571,376; Onaping Falls, 699,260; Orangeville, 1,079,563; Palmerston, 639,750; Paris, 751,924; Parkhill, 151,825; Parry Sound, 1,790,384; Pelham, 430,369; Penetanguishene, 640,717; Perth, 610,632; Petrolia, 735,428; Pickering, 913,031; Picton, 653,806; Port Elgin, 775,030; Port Hope, 713,164; Powassan, 204,122; Prescott, 561,143; Rainy River, 320,983; Rayside-Balfour, 1,447,857; Renfrew, 1,204,963; Richmond Hill, 907,274; Ridgetown, 424,441; Rockland, 447,571; St. Marys (Separated), 450,030; Seaforth, 322,366; Shelburne, 447,201; Simcoe, 365,040; Sioux Lookout, 909,866; Smiths Falls, 1,093,974; Smooth Rock Falls, 363,260; Southampton, 570,750; Stayner, 238,189; Strathroy, 910,883; Sturgeon Falls, 1,719,442; Tecumseh, 471,602; Thessalon, 361,787; Thornbury, 183,256; Tilbury, 414,924; Tillsonburg, 686,549; Valley East, 1,861,101; Vankleek Hill, 234,470; Walden, 925,571; Walkerton, 519,768; Wallaceburg, 1,690,055; Wasaga Beach, 713,467; Whitby, 642,393; Whitchurch-Stouffville, 223, 129; Wiarton, 469, 490; Wingham, 380, 882.

Townships (\$66,804,069):

- Adjala-Tosorontio, 125,466; Airy, 121,131; Aldborough, 299,461; Alice and Fraser, 135,672; Amabel, 280,165; Ameliasburg, 191,238; Anderdon, 259,408; Anson, Hindon and Minden, 248,011; The Archipelago, 538,474; Armour, 182,304; Armstrong, 244,133; Assiginack, 266,593; Atikokan, 1,529,441; Augusta, 139,514;
 - Bagot and Blythfield, 114,008; Bangor, Wicklow and McClure, 109,768; Bastard and South Burgess, 168,066; Bayham, 134,930; Beardmore, 229,519; Beckwith, 177,230; Bedford, 122,675; Belmont and Methuen, 153,993; Biddulph, 115,407; Billings, 131,614; Black-River-Matheson, 699,055; Blandford-Blenheim, 127,328; Bonfield, 195,321; Bosanquet, 301,300; Brant, 166,176; Brantford, 151,868; Brock, 354,783; Burford, 119,252; Burleigh and Anstruther, 140,110;
 - Caldwell, 370,250; Cambridge, 228,715; Camden East, 182,011; Caradoc, 138,399; Carling, 233,367; Carnarvon, 222,967; Carrick, 111,885; Casimir, Jennings and Appleby, 265,994; Cavan, 125,300; Chapleau, 1,056,422; Chapple, 115,048; Charlottenburgh, 312,668; Chatham, 182,348; Chisholm, 144,807; Christie, 143,785; Clarence, 504,891; Colchester North, 113,865; Colchester South, 329,291; Collingwood, 255,890; Cornwall, 275,404; Cosby, Mason and Martland, 259,688; Crosby South, 115,317; Cumberland, 932,578;

MINISTRY OF MUNICIPAL AFFAIRS — Continued

- Delhi, 271,696; Douro, 122,039; Dover, 125,715; Drummond, 127,741; Dubreuilville, 212,597; Dunwich, 139,313; Dymond, 200,073; Dysart Et Al, 410,488;
- Ear Falls, 606,931; East Ferris, 346,220; East Zorra-Tavistock, 382,386; Edwardsburgh, 197,246; Elizabethtown, 247,176; Ellice, 149,379; Elma, 149,090; Emily, 188,632; Emo, 239,516; Ennismore, 125,649; Eramosa, 125,914; Erin, 170,636; Ernestown, 444,736; Essa, 461,184;
- Fauquier-Strickland, 188,878; Fenelon, 191,872; Field, 123,878; Finch, 142,603; Foley, 235,933; Front of Leeds and Lansdowne, 185,170; Front of Yonge, 189,906;
- Galway and Cavendish, 117,299; Georgian Bay, 183,092; Glackmeyer, 114,998; Glanbrook, 231,988; Golden, 502,381; Gosfield North, 109,810; Gosfield South, 385,798; Goulbourn, 365,047; Grey, 124,818; Guelph, 171,347;
- Hagar, 136,451; Hagarty and Richards, 112,552; Haldimand, 324,590; Hallowell, 310,539; Hamilton, 299,872; Harvey, 185,161; Harwich, 420,633; Hawkesbury East, 383,491; Hawkesbury West, 119,911; Hay, 127,180; Himsworth North, 388,463; Himsworth South, 151,708; Hope, 111,686; Hornepayne, 704,222; Howick, 235,412; Howland, 216,318; Hullett, 135,944; Humphrey, 227,290; Hungerford, 126,203; Huron, 217,298;

Ignace, 729,560;

James, 126,355; Johnson, 175,991;

- Kaladar, Anglesea and Effingham, 113,554; Kenyon, 152,050; Keppel, 130,802; Kincardine, 168,483; King, 195,055; Kingston, 1,518,417;
- Laird, 110,720; Lake of Bays, 118,621; Lancaster, 285,656; Larder Lake, 347,421; Lobo, 109,703; Lochiel, 199,528; London, 370,864; Loughborough, 196,559;
- MacDonald Et Al, 274,714; Machin, 169,035; Maidstone, 507,835; Malahide, 679,993; Malden, 190,405; Manitouwadge, 824,699; Manvers, 122,943; Mara, 219,294; Marathon, 850,551; Mariposa, 214,497; Marmora and Lake, 113,551; Maryborough, 113,083; Matilda, 166,779; Mattice-Val Côté, 191,290; McDougall, 256,217; McGarry, 312,329; McKellar, 198,334; McNab, 204,578; Medonte, 155,510; Mersea, 378,985; Michipicoten, 1,517,179; Minto, 146,622; Mono, 118,807; Montague, 166,435; Moonbeam, 272,464; Moore, 433,647; Mountain, 135,886; Murray, 239,573; Muskoka Lakes, 327,760;
- Nakina, 364,117; Neebing, 116,942; Nichol, 113,211; Nipigon, 483,089; Nipissing, 176,125; Norfolk, 191,962; North Dorchester, 402,366; North Fredericksburgh, 147,459; North Plantagenet, 213,870; The North Shore, 519,348; Norwich, 354,465; Nottawasaga, 151,261;
- Oliver, 207,005; Opasatika, 145,392; Orillia, 217,051; Oro, 223,461; Osgoode, 355,651; Osnabruck, 277,210; Otonabee, 131,332; Oxford-on-Rideau, 174,754;
- Paipoonge, 268,356; Percy, 132,420; Perry, 225,882; Petawawa, 219,227; Pickle Lake, 504,217; Pittsburgh, 285,044; Plympton, 201,547; Portland, 212,285; Puslinch, 139,240;
- Raleigh, 207,877; Ratter and Dunnet, 202,848; Rear of Leeds and Lansdowne, 160,964; Red Lake, 880,371; Red Rock, 384,530; Richmond, 174,057; Rideau, 302,091; Roxborough, 186,112; Russell, 475,056; Rutherford and George Island, 111,844; Ryerson, 156,939;
- St. Joseph, 176,053; Sandwich South, 161,496; Schreiber, 599,292; Scugog, 306,422; Severn, 204,770; Seymour, 194,142; Shedden, 323,090; Sherborne Et Al, 308,450; Sherwood, Jones and Burns, 133,296; Shuniah, 287,568; Sidney, 389,545; Smith,

MINISTRY OF MUNICIPAL AFFAIRS — Continued

269,200; Sombra, 155,097; Somerville, 113,232; South Elmsley, 122,839; South Plantagenet, 125,694; South-West Oxford, 289,121; Southwold, 125,673; The Spanish River, 225,386; Springer, 300,191; Stafford, 184,193; Stanhope, 120,085; Stephen, 360,443; Storrington, 175,082; Strong, 134,706;

Tay, 383,004; Tehkummah, 137,887; Temagami, 337,805; Terrace Bay, 603,860; Thessalon, 116,500; Thurlow, 138,078; Tilbury East, 160,090; Tilbury West, 139,852; Tiny, 502,416; Tuckersmith, 248,833; Turnberry, 109,858;

Uxbridge, 635,950;

Val Rita-Harty, 205,284; Verulam, 124,447; Vespra, 305,602;

Wainfleet, 221,790; Wellesley, 218,525; West Carleton, 349,428; West Lincoln, 270,538; West Nissouri, 185,202; Westmeath, 130,114; White River, 240,324; Williamsburgh, 209,702; Wilmot, 203,370; Winchester, 177,984; Woolwich, 333,677;

Yarmouth, 423,897;

Zorra, 117,271;

United Counties (\$905,653):

Stormont, Dundas and Glengarry, 905,653.

Villages (\$9,808,235):

Alfred, 142,965; Arthur, 166,912; Bancroft, 213,283; Barry's Bay, 166,439; Blyth, 183,061; Bobcaygeon, 207,981; Burk's Falls, 197,154; Cardinal, 138,802; Casselman, 149,739; Chalk River, 126,162; Chesterville, 113,956; Colborne, 338,957; Dundalk, 151,648; Eganville, 172,010; Elora, 447,276; Erin, 211,262; Fenelon Falls, 151,513; Frankford, 196,422; Glencoe, 205,326; Hastings, 172,228; Havelock, 145,122; Iron Bridge, 132,992; Lakefield, 672,401; Lucan, 190,122; Madoc, 137,467; Markdale, 164,376; Marmora, 157,652; Merrickville, 138,922; Millbrook, 114,819; Milverton, 211,184; Morrisburg, 134,421; Norwood, 168,113; L'Orignal, 149,269; Paisley, 168,056; Petawawa, 372,969; Point Edward, 264,547; Port Burwell, 118,365; Port McNicoll, 218,244; Port Stanley, 165,998; Rockcliffe Park, 128,074; St. Clair Beach, 161,370; South River, 176,809; Stirling, 206,045; Sundridge, 150,675; Thamesville, 109,892; Tweed, 303,810; Victoria Harbour, 187,212; Wellington, 163,135; Wheatley, 219,642; Winchester, 200,852; Wyoming, 122,584.

Others (\$20,711,014):

Association of Municipalities of Ontario, 120,000; Black Business Resource Centre, 390,000; The Carribbean Canadian African (Ontario) Credit Union Ltd., 365,000; Cochrane Iroquois Falls Board of Education, 121,521; Conservation Land Program, 2,718,276; Cornwall, Corp. of the City of, 5,122,853; Grand River Conservation Authority, 144,326; Inter-Governmental Committee on Urban and Regional Research, 125,283; Lake Superior Board of Education, 139,490; Lakehead Board of Education, 201,862; Managed Forest Tax Rebate Program, 1,989,844; Metropolitan Toronto Region Conservation Authority, 271,593; Ministry of Finance, 1,231,039; Moosonee Development Area Board, 1,257,741; Ottawaska Housing Corp., 484,688; Sault Ste. Marie Board of Education, 400,158; Sault Ste. Marie North Planning Board, 230,000; Sudbury East Planning Board, 127,884; Talking Drum Communications Co-Op, 145,000; West Nipissing Planning Board, 109,115; Accounts under \$109,000—5,015,341.

Other Transactions (\$6,983,962):

Commercial Area Improvement Program (Net Interest), 194,936; Property Tax Rebates, 5,548,051; Regional Infrastructure Loans—Ontario Housing Action Program (Net Interest), 1,124,300; Accounts under \$109,000—116,675.

PUBLIC ACCOUNTS, 1993-94

MINISTRY OF MUNICIPAL AFFAIRS — Concluded

Less: Recoveries from Other Ministries (\$5,747,898): Natural Resources, 5,547,898; Accounts under \$109,000-200,000.

Total Other Payments	804,335,134
----------------------	-------------

Statutory (\$63,095)

Ministers' Salary (\$45,600)

Hon. E. Philip .	April 1, 1993 to March 31, 1994	 30,357
Hon. A. Pilkey	April 1, 1993 to March 31, 1994	 15,243

Parliamentary Assistants' Salary (\$17,495)

P. Hayes April 1, 1993 to March 31, 1994	9,378
D. White	51
D. White	8,066

Voted		
Salaries and Wages	30,741,062	
Employee Benefits	6,755,264	
Travelling Expenses	992,118	
Other Payments	804,335,134	
Statutory		842,823,578 63,095
Total Expenditure, Ministry of Municipal Affairs		\$842,886,673

ONTARIO NATIVE AFFAIRS SECRETARIAT

Hon. C.J. (Bud) Wildman, Minister

DETAILS OF EXPENDITURE

Voted

Salaries and Wages (\$3,129,898)

Temporary Help Services (\$33,732): Accounts under \$44,000-33,732.

Employee Benefits (\$568,004)

- Payments for: Canada Pension Plan, 34,422; Dental Plan, 17,346; Employer Health Tax, 49,253; Group Insurance, 5,686; Long Term Income Protection, 16,691; Public Service Pension Fund, 198,404; Supplemental Health and Hospital Plan, 16,295; Unemployment Insurance, 65,476; Unfunded Liability—Public Service Pension Fund, 64,815.
- Other Benefits: Maternity Leave Allowances, 1,425; Severance Pay, 15,589, Miscellaneous Benefits, 20,168.

Payments to Other Ministries (\$62,434): Accounts under \$44,000-62,434.

Travelling Expenses (\$273,089)

Hon. C.J. (Bud) Wildman, 2,792; D. Winninger, 6,513; M. Coolican, 9,797; M.H. Adams, 20,971; G.C. Jones, 16,210; C.L. Lachapelle, 12,238; B. Oden, 8,351; M.M. Podlog, 9,037; W.C. Seitz, 9,876; W.D. Taylor, 12,826; K.A. Wakeford, 10,615; R.B. Watts, 21,903; G. Wedge, 17,853; M. Wilson, 12,819; Accounts under \$8,000—101,288.

Other Payments (\$25,068,623)

Materials, Supplies, etc. (\$2,990,219):

Ariontha Inc., 74,979; Doggett and Kowalchuk Appraisals, 83,937; Ministries: Attorney General, 406,521; Consumer and Commercial Relations, 244,500; Management Board Secretariat, 310,919; Natural Resources, 270,562; Northern Insights, 45,718; Olivetti Systems and Networks Canada Ltd., 197,086; Ontario Public Service Employees' Union, 130,257; Paterson, MacDougal Barrister and Solicitors, 114,019; Pope Allan, 54,297; Sack Goldblatt Mitchell, 142,705; J.R. Wee, 113,509; Accounts under \$44,000—801,210.

Grants, Subsidies, etc. (\$7,334,916):

- Support for Tripartite, Self-Government, and Constitutional Negotiations between Governments and Native Groups (\$1,186,820):
 - Grand Council Treaty #3, 113,674; Indian Commission of Ontario, 435,546; Ontario Native Women's Association, 125,000; Union of Ontario Indians, 127,217; Accounts under \$109,000—385,383.

Support for Community Negotiations (\$4,020,331):

Algonquins of Golden Lake, 450,000; Grand Council Treaty #3, 190,000; Grassy Narrows
First Nation, 140,700; Indian Commission of Ontario, 691,276; Iskutewisakaygum #39, 165,600; Nishnawbe Aski Nation, 515,000; North Shore Tribal Council, 200,000; Osnaburgh First Nation, 137,000; Stanjikoming First Nation, 130,000; United Indian Councils of the Mississauga and Chippewa Nations, 425,000; Wabaseemoong

PUBLIC ACCOUNTS, 1993-94

ONTARIO NATIVE AFFAIRS SECRETARIAT — Concluded

Independent Nations, 258,900; Whitefish Bay First Nation, 139,890; Accounts under \$109,000-1,187,465.

Less: Recoveries from Other Ministries (\$610,500): Accounts under \$109,000—610,500.

Chiefs of Ontario, 286,004.

Ontario Native Women's Association, 434,847.

Ontario Federation of Indian Friendship Centres, 521,709.

Ontario Native Council on Justice (\$61,790): Ontario Native Council on Justice, 265,304.

Less: Recoveries from Other Ministries(\$203,514): Accounts under \$109,000-203,514.

Community Agreements (\$823,415):

Teme-Augama Anishnabai, 556,000; Wendaban Stewardship Authority, 237,415; Accounts under \$109,000—30,000.

Capital (\$14,743,488):

Provincial Projects (\$14,743,488):

Ministries: Education and Training, 180,000; Northern Development and Mines, 14,235,712; Mohawks of the Bay of Quinte, 250,000; Accounts under \$109,000-77,776.

Statutory (\$Nil)

Minister's Salary (\$Nil)

Hon. C.J.(Bud) Wildman	April 1, 1993 to March 31, 1994	•••••	Nil
Parliamentary	Assistant's Salary (\$Nil)		

D. Winninger	• • • • • • • • • • • • • • • • • •	April 1	, 1993 to March 31, 1994	• • • • • • • • • • • • • • • •	Nil
--------------	-------------------------------------	---------	--------------------------	---------------------------------	-----

Summary of Expenditure

1.1				1.1	
V	\cap	r	ρ	а	

Salaries and Wages Employee Benefits	3,129,898 568,004
Travelling Expenses	273,089 25,068,623
Total Expenditure, Ontario Native Affairs Secretariat	\$29,039,614

194

MINISTRY OF NATURAL RESOURCES

Hon. Howard Hampton, Minister

DETAILS OF EXPENDITURE

Voted

Salaries and Wages (\$265,684,193)

Temporary Help Services (\$627,214):

Management Board Secretariat, 427,466; Accounts under \$44,000-199,748.

Employee Benefits (\$66,678,551)

- Payments for: Canada Pension Plan, 4,583,962; Dental Plan, 2,628,938; Employer Health Tax, 5,489,297; Group Life Insurance, 551,339; Long Term Income Protection, 2,905,092; Public Service Pension Fund, 17,658,716; Supplementary Health and Hospital Plan, 2,990,856; Unemployment Insurance, 9,050,626; Unfunded Liability—Public Service Pension Fund, 6,972,446.
- Other Benefits: Attendance Gratuities, 2,130,517; Early Retirement Incentive, 2,812,656; Maternity Leave Allowances, 460,171; Severance Pay, 5,269,192; Accounts under \$44,000—137,353.

Workers' Compensation Board, 3,037,390.

Travelling Expenses (\$12,389,412)

Hon. Howard Hampton, 29,638; L.C. Wood, 5,593; R.L. Mitton, 6,729; K. Aquino, 12,951;

- B.W. Baker, 12,732; V.N. Ball, 8,567; S.R. Banducci, 8,718; A.C. Bayliss, 13,222; J. Beardy, 11,863;
 A.L. Beebe, 10,520; J.E. Bell, 22,428; W.W. Bell, 11,764; G.E. Biggs, 9,644; A.R. Bisset, 14,071;
 J.L. Blaney, 25,760; C.L. Bowling, 13,162; J. Breckenridge, 24,109; J.R. Brisbane, 14,817; G. Bruemmer, 13,230; M.M. Buck, 9,095;
- R.T. Calhoun, 8,456; B. Callaghan, 8,021; R.F. Calvert, 12,241; B.A. Campbell, 13,413; M.S. Campbell, 21,426; T.E. Campbell, 10,949; R.B. Chang, 8,750; J.R. Chevalier, 21,066; J.F. Christian, 9,546; L. Christl, 10,894; J.J. Churcher, 14,424; A. Citro, 9,222; C.D. Clark, 21,920; K.E. Cleary, 17,919; A.M. Coke, 9,233; W. Cole, 9,675; M.K. Connolly, 10,538; D. Cooligan, 8,667; R.L. Crowell, 14,545; K.I. Cullis, 8,810; A.W. Currie, 8,275;
- D.A. Dasti, 14,335; J.C. Davies, 8,038; A.J. Denys, 13,841; R.F. Deutsch, 9,708; D. Dey, 9,531; D.R. Deyoe, 18,635; C.K. Dikland, 11,641; D.P. Dodge, 16,347; N. Donat, 8,694; F.N. Dunn, 14,757; C.L. Dwyer-Smith, 9,541;
- R.G. Elliott, 12,145; D.L. Euler, 14,390; W.E. Everall, 9,742; R.W. Evers, 9,177; W. Evershed, 8,472;
- D.M. Filliter, 14,820; M. Fleming, 8,140; S. Forcellini, 9,666; S.M. Forsyth, 13,820; R.A. Fox, 9,101; P.A. Freistatter, 9,704;
- P.R. Gagnon, 12,191; R.L. Galloway, 12,778; L. Gannon, 9,154; J.L. Gaudry, 8,193; R.C. Gibson, 8,786; B.J. Graham-Wood, 8,924; C.M. Graham, 10,188; L.A. Gravelines, 25,178; C.J. Greenwood, 11,509; R.B. Greenwood, 13,399; R.W. Groves, 15,470;
- D.A. Hagan, 11,504; B.W. Hall, 9,509; F.S. Hall, 19,369; R.H. Hanlan, 8,850; D.A. Harasymiw, 10,983; A.L. Harris, 9,466; M.L. Hart, 8,419; M.J. Healey, 10,059; W.G. Helson, 9,416; R.K. Hilton, 15,903;

A.S. Holder, 9,126; C. Holmes, 11,095; D. Howell, 11,069; J.D. Humeniuk, 8,062; R.D. Hunter, 8,896;

- N.C. Iles, 11,890; T.R. Isherwood, 28,590;
- R.N. Jones, 12,600; D.G. Joyce, 12,628;
- J.S. Kapron, 14,285; R.D. Kellar, 13,808; F.D. Kennedy, 16,431; J.R. Kenrick, 11,963; G.W. Kerton, 16,461; G. Ketola, 8,382; I. Kirkham, 10,148; R.C. Kirkland, 12,982; W.J. Kissick, 20,747; H. Kling III, 9,098; P.C. Klockars, 10,111; H.L. Knight, 10,620; D.J. Koroschetz, 10,202;
- W.R. Lannin, 15,703; Y. LaValley, 15,335; M.N. Law, 10,044; J.B. Leather, 11,672; K.P. LeClaire, 11,814; S. Lee, 8,904; W.A. Lewis, 11,222; J.J. Lexmond, 11,932; L.H. Lingenfelter, 15,178; M.S. Litchfield, 23,943; B. Lloyd, 47,142; J.J. Lorbetskie, 10,743; M.E. Lucyk, 11,437; D.D. Lynch, 8,990;
- J.F. MacDonald, 24,416; W.D. Mansell, 12,990; G.J. Martin, 13,620; L. Mason, 8,268; A.G. Mathews, 19,532; W. Mazurski, 15,528; M.D. McCord, 8,537; T.M. McDonough, 8,372; D. McGowan, 8,802; P.L. McKeen, 15,642; V.J. McQueen, 12,803; T.M. McWhirter, 11,080; I.D. Mettam, 10,702; T.R. Meyer, 9,768; T. Mill, 14,735; R.K. Milling, 11,596; P.G. Mongraw, 10,510; R.W. Morrison, 12,178; G.P. Munro, 20,384;
- J.D. Murray, 8,398;
- N.W.N. Nakamura, 27,843; P.A. Neice, 8,676; C.L. Nelson, 8,155;
- J.E. Osborn, 16,478;
- J.R. Park, 22,025; R.B. Parry, 9,057; A.H. Perera, 23,513;
- L. Peters, 9,919; S.M. Pickering, 8,227; D.I. Poletto, 8,967; G.G. Pyzer, 16,462;
- T.J. Reece, 8,906; N.R. Renaud, 11,136; T.M. Richardson, 13,168; R.A. Riley, 19,503; M. Roach, 10,600; B.A. Robson, 18,515; A.A. Ross, 9,113; M.S. Rothman, 17,931; J.T. Rudolph, 15,718; R.A. Ryder, 9,980;
- B.A. Sandilands, 8,757; J.E. Sargent, 12,297; B.E. Sault, 17,372; C. Sawchyn, 43,085; R.P. Seguin, 9,408; D.E. Shewen, 11,378; B.W. Smith, 12,620; G.B. Smith, 8,285; J.D. Steele, 18,528; A.J. Stewart, 10,528; W.J. Straight, 9,504; P.A. Strassburger, 12,088;
- H.W. Taylor, 9,809; K.C. Taylor, 8,145; T. Taylor, 9,669; W.C. Tensen, 9,790; W.H. Therriault, 16,385;
 D.A. Thomson, 9,027; W.R. Thornton, 21,428; S.J. Toole, 20,211; F.J. Travers, 10,054; P.A. Tremblay, 11,926; C.V. Turnpenney, 12,205;

P.W. Uhlig, 12,260;

- B. Van Staalduinen, 11,980; G.M. Vaughan, 15,112;
- R.G. Wagner, 9,120; L.A. Walton, 8,535; N.J. Ward, 11,033; P.C. Ward, 10,503; I.G. Watson, 17,419;
 S.R. Watson, 8,026; R.R. Watt, 9,528; V.H. Wearn, 15,774; K. Wharram, 14,212; R.E. Wheeler, 12,153; R.A. White, 12,679; G.R. Whitney, 43,945; A.J. Willcocks, 15,489; M.L. Willick, 33,134;
 D.D. Wilson, 18,664; D.J. Wilson, 8,427; F.J. Wilson, 11,052; G.K. Winterton, 35,558; B.M. Wires, 8,833; T.G. Woods, 13,072; A.C. Wurm, 59,196;

A. Yeung, 9,083;

W. Zagrobelny, 12,356; W. Zakrzewski, 8,125; Accounts under \$8,000-9,546,543.

196

Other Payments (\$255,244,225)

Materials, Supplies, etc. (\$191,584,850):

- A and M Enterprises, 63,519; A and R Contracting, 66,860; A and R Greenhouses Limited. 549,386; A. Tremblay Contracting Limited, 328,268; AOG Heliservices Inc., 125,264; A-1 Lumberjacks, 62,340; Abitibi-Price Inc., 4,687,486; Ace Auto Leasing Ltd., 72,544; Acklands Limited, 63,294; Ackron Enterprises Ltd., 141,226; Acme Planning Mills (1979) Ltd., 51,182; Action Trailer Sales and Leasing Inc., 55,558; Aero Mode Uniforms Sales, 59,059; AGA-MA-KI-MI-SA-BAI Greenhouses Ltd., 757,610; Aidie Creek Gardens Inc., 81,135; Llovd Aikens. 47,000; Air Creebec Inc., 84,392; Alex MacIntyre and Assoicates, 160,315; Algoma Business Computers, 95,836; Algoma Telephone Systems, 54,647; Algonquin College, 94,969; Algonquin Forest Authority, 938,599; Algonquins of Golden Lake, 104,536; Greg Allan, 59,697; Alltrim, 128,480; Amtelecom Inc., 52,198; Anchor Textiles, 199,031; Animal Disease Research Institute, 159,000; Anixter Canada Inc., 136,943; Apple Canada Inc., 194,485; Aquanorth Forest Nurseries, 49,617; Arbor International Inc., 1,501,329; Archipel Du Bic Products Inc., 62,935; Armstrong Resources Development, 154,467; Armstrong Van and Storage Leasing Ltd., 77,274; Armtec Inc., 113,486; Art's Repair Centre, 60,601; Arthur Chrysler Plymouth, 251,861; Atikokan Forest Products, 157,696; Atria Engineering Hydraulics, 61,650; Aurora Database Consulting, 62,470; Avant Litho Graphics Inc., 286,636; Avery Construction, 87,497; Aviall, 124,134; Awood Air Ltd., 54,589;
- B and C Timber Co. Ltd., 365,200; B and M Trucking, 50,652; Bak, Stenlund and Fortier, 75,600; Bank of Montreal, 182,295; Bartram Reforestation, 69,938; Bay City Contractors (Thunder Bay), 255,776; Bearskin Lake Air Services Ltd., 468,746; Beaver Lumber Co. Ltd., 124,113; Beaver Plastics Limited, 60,840; Bedford Computing, 49,730; Bell Canada, 3,393,679; Bell Mobility Cellular, 84,462; Belleville Sport and Lawn, 51,519; Belleville Tree Service, 50,082; Big Island First Nation Bank, 50,000; Binkley Lawn and Garden Care Inc., 413,496; Bio Consulting, 49,722; Biogenetica Inc., 61,875; Bisco, 93,547; Blazecka's Greenhouses Inc., 93,408; Boise Cascade Canada Limited, 4,978,872; Bombardier Inc., 280,620; Bonar Inc., 117,084; Branching Out Forest Contractors, 557,365; Bridgemark Aerospace, 63,941; Brinkman and Associates Forest Renewal, 209,080; Brooklin Concrete Products Ltd., 50,320; Susan A. Bryson, 54,225; Buchanan Forest Products Ltd., 227,114; Kent Butler, 76,746;
- C. D'amours Contracting Ltd., 66,677; C.A. Sellers Cleaning Services, 52,629; Cambrian College, 51,043; Cambrian Motors (1989) Limited, 115,760; Campbell Helicopters Limited, 93,347; Campbell Scientific Canada Corp., 188,430; Canada Post Corporation, 403,458; Canadian Forestry Equipment, 107,353; Canadian Gas Turbines, 110,514; Canadian Helicopters Limited, 80,439; Canadian Interagency Forestry, 55,145; Canadian Mat Rentals and Janitorial, 98,960; Canadian Pacific Forest Products, 9,646,765; Canadian Territorial Helicopters, 560,088; Canadian Tire Associate Stores, 222,823; Canebsco Subscription Services Ltd., 87,655; Cantel Inc., 182,063; Cashway Building Centres, 55,665; Centennial Chrysler, 54,629; Centra Gas Ontario Inc., 89,486; The Centre For High Performance, 113,371; Checker Flag Leasing, 65,855; Circle "B" Builders Inc., 305,507; Clark Reforestation Inc., 102,431; Clarm-Aire Ltd., 117,344; Clearwater Inc., 100,136; Cliffe Printing (1979) Limited, 270,427; Clow Darling Ltd., 45,282; Cochrane Public Utilities Commission, 114,321; The Cochrane-Iroquois Falls Black River-Matheson Board, 66,075; Cole Business Furniture, 57,693; Collins Home Hardware, 50,565; Commcorp Financial Services, 86,954; Comnetix Computer Systems, 59,300; Compugen Systems Ltd., 295,967; Compuserve Data Technology, 77,584; Computerland, 102,864; Comstock Canada Construction Ltd., 89,452; Constance Lake First Nation, 48,000; Cook Lake Nurseries Ltd., 280,102; Cooper's Crane Rental Ltd., 83,800; Couchiching First Nations, 196,294; Crains' Construction Ltd, 45,111; Credit Valley Conservation Authority, 75,650; Creekside Nursery Limited, 145,472; Cyanamid Canada Inc., 1,353,563;
- D.M. Dumphy Backhoe, 48,753; Dale Intermediaries Ltd., 607,941; Data Business Forms, 140,269; Dave Burt General Contracting, 50,000; Decity Systems Inc., 50,747; John Deeg, 50,000; Deloitte and Touche, 79,450; Dendron Resource Surveys Ltd., 311,921; Devlin

Consulting Services, 66,200; Devlin Timber Co. (1992) Ltd., 84,516; William O. Devoe, 47,000; Digital Equipment of Canada Ltd., 1,476,103; Diversified Business Communications Ltd., 64,855; Domtar Forest Products Inc., 3,049,962; Drain Brothers Excavating Ltd., 252,687; Dubreuil Forest Products Ltd., 1,770,794; Duncanson Investment Research Inc., 89,200;

- E and G Custom Sawing Ltd., 66,000; E.B. Eddy Forest Products Ltd., 2,862,117; ECD Electronic Communications Distributors, 146,265; E.G. Penner Homes Ltd., 210,218; Earl E. Covell General Contracting, 157,288; Ecological Services for Planning, 242,170; Ecologistics Limited Planning, 89,895; Econometric Research Ltd., 142,700; Ecotones Environmental Co. Ltd., 80,289; Ed Wunsch Forest Products Ltd., 197,045; Ekohawk Group, 50,000; Energie Verte Inc., 213,507; Energreen Enterprises Inc., 337,310; Envirosphere Ltd., 50,408; Enviro-Tex Products Inc., 184,315; Ernst and Young Chartered Accountants, 260,338; Esri Canada Ltd., 311,999; Esso Petroleum Canada Ltd., 849,722; Eurocopter Canada, 1,183,230; Evald Carlson, Phillip, Carlson, 400,000; Evergreen Farms, 616,148; Executive Helicopter, 171,319;
- F.H. Schaedlich Consulting Ltd., 89,901; Federation of Ontario Naturalists, 65,103; Field Aviation, 117,943; Fisher Scientific Ltd., 58,533; Fleet-Chrysler Canada Ltd., 280,800; Flight Safety Canada Ltd., 60,010; Flight Safety International, 71,975; Ford Motor Company of Canada Ltd., 80,747; Lynn Fordham, 600,000; Forefront Forestry, 150,797; Fort Ignition Limited, 75,969; Four K's Logging, 87,840; Fowler Construction Company, 325,304; The Friends of Algonquin Park, 68,458; Frontier Helicopters Ltd., 1,017,524;
- G.E. Hamilton Technology Inc., 540,381; G.R. Belanger Enterprises Ltd., 77,453; Galaxie Helicopters, 86,906; Gear Up for Outdoors Ltd., 47,942; General Chemical Canada Ltd., 83,347; General Motors of Canada Ltd., 466,269; Geomatics International Inc., 386,183; Georgian Pontiac Asuna Buick GMC, 77,496; Geraldton Community Forest Corp., 104,228; Girard Woodworks, 55,295; Girman and Associates, 106,428; Goodyear Canada Inc., 93,430; Gordon Trailer Sales and Rentals, 65,371; Goulais Disposals Ltd., 60,106; Goulard Lumber (1971) Ltd., 214,224; Graham Bros. Construction, 45,750; Grand and Toy Ltd., 139,089; Grand Council Treaty 3, 74,272; Grand River Conservation Authority, 51,628; Grant Forest Products, 256,626; Great West Timber Limited, 803,703; Greentek Contracting Ltd., 130,224; Greenwood Maintenance, 114,696; Grey Sauble Conservation Authority, 46,323; Guillevin International Inc., 49,394; Gull Bay First Nation, 47,310;
- H. Clouthier and Sons Inc., 84,643; Hamilton-Wentworth Protection Services, 52,874; Hampel-Gibson Forest Products, 132,235; Hardy Stevenson and Associates, 154,704; Harris Movers and Storage, 64,725; Haveman Bros. Forest Ltd., 174,521; Hearst Forest Management Inc., 4,355,364; Heikki Lampi Sand and Gravel, 94,647; Henderson, Paddon and Associates, 75,202; Henderson Recreation Equipment, 59,726; Heritage Ford Sales Ltd., 140,798; Hickeson-Langs Supply Company, 50,344; Hicks and Lawrence Ltd., 879,560; Hike Metal Products Ltd., 51,297; Hill's Greenhouses Limited, 282,747; Hodwitz Enterprises Ltd., 62,158; Hoey and McMillan Ltd., 374,750; Holiday Inn, 53,250; Hotchkiss Forestry Enterprises, 5,646; Annette Hoytema, 124,278; Huisson Aviation (1989) Ltd., 387,441; Leith Hunter, 61,763; Hurley Corporation, 54,206; Huron Construction Co. Ltd., 108,154; Hurontario Telephones Limited, 56,302; Husky Oil Marketing Company, 53,190;
- I C G Propane Ltd., 191,933; Icom Canada, 80,555; Ideal Printing Company Limited, 296,265; Imperial Oil Ltd., 614,302; Information Management and Economics Inc., 121,160; Inland Sea Products, 82,323; Inmac Inc., 47,465; Innova Envelope, 62,924; Intelligent Marketing Systems Inc., 120,000; Inter-City Papers, 68,402; Intercity Ford Sales Limited, 87,416; Islington Band Logging, 365,304;
- J. Henri Poulin Ltd., 73,766; J.D. Barnes Ltd., 1,354,732; J.E. Martel and Sons Lumber Ltd., 453,305; J.F. Fitzpatrick Industries, 74,035; J.S. Sigfusson and Sons Ltd., 190,645; Jack Van Klaveren Ltd., 86,961; Jensen Building Ltd., 137,053; Jim Wilson Chevrolet Oldsmobile Ltd.,

256,729; Johnson Diversified Canada Ltd., 110,737; Robert G. Johnston, 285,345; Jones Direct Mail Service, 110,359; Journal Printing, 99,128;

- KBM Forestry Consultants Inc., 136,560; K.G. Baird General Contractors, 87,454; Kam Motors Limited, 107,608; Kestrel Technology Inc., 1,669,727; Kiashke River Native Development, 116,558; Kimberly-Clark of Canada Inc., 3,331,298; Kitchener Forging Ltd., 109,381; Klean Auto Leasing, 266,500; Klohn-Crippen Consultants, 179,794; Fred Klug Ltd., 74,651; Knight Security and Investigations, 84,824; Knoll North America Corp., 236,606; Kodak Canada Inc., 276,005; Kona Builders Limited, 167,908;
- L.S. Silviculture Inc., 254,976; Albert and Michael LaBlance, 45,794; Daniel Lafond, 63,190; Lac La Croix First Nation, 354,967; Lafleur Gardens Limited, 111,220; Theo Lafond, 80,069; Lajambe Forest Products Ltd., 201,387; Lake Abitibi Model Forest, 150,000; Lake Erie Fish Packers and Processors, 366,692; Lake Nipigon West Zonal Tree Improvement, 54,600; Lake Simcoe Region Conservation Authority, 95,810; Lakehead Motors Limited, 72,142; Lakehead University, 1,059,379; Lambert Trucking and Cartage, 186,176; Lancaster Business Forms, 93,118; Lancaster Datamark Inc., 104,474; Stephen Lang, 110,000; Langford Inc., 507,624; Laughlin's Custom Carpentry, 55,019; Laurentian University, 607,971; Lawrence's Springwater Farms Inc., 116,751; Leica Canada Inc., 44,241; Leo Alarie and Sons Ltd., 179,063; Leon Degagne Ltd., 103,409; Les Bertram and Sons (1985) Ltd., 153,231; Li-Cor Ltd., 130,614; Lightning Location and Protection Inc., 53,895; Liskeard Lumber Ltd., 137,500; Logicsys Technologies Inc., 183,745; Long Point Bird Observatory, 82,654; Lotek Engineering Inc., 218,148; Louis A. Low, 64,510; Lynval Contracting Ltd., 46,022;
- M. Michaud and Sons Co. Ltd., 162,241; MFP Technology Services Ltd., 4,957,974; M.J. Labelle Co. Ltd., 330,372; M.L. Judson Trucking Ltd., 47,170; M.M. Dillon Limited, 57,792; Maison Verte, 112,782; Malette Inc., 1,796,944; Manitoulin Transport Inc., 56,111; Manta Industries Ltd., 70,246; Marshall Macklin Monaghan Limited, 848,903; Martin Mills Inc., 206,192; Matlow Miller Harris Thrasher In Trust, 118,000; McKenzie Forest Products Ltd., 1,055,419; McLaren Press, 66,871; McLay Marine Enterprises, 46,139; McWilliams Moving and Storage, 56,372; Media Buying Services Limited, 252,551; Barbara Merchant, 84,900; Mert's Enterprises, 671,055; Metropolitan Toronto and Region Conservation Authority, 149,293; Michelin Tires (Canada) Ltd., 86,889; Micro Age Computer Centres, 124,857; Mid North Motors, 138,274; Midwest Helicopters Ltd., 353,089; Mike Prprich Logging, 125,663; Mikro-Tek Laboratories., 95,261; Miller Paving Ltd., 64,350; Millson Forestry Service, 54,584; Ministries: Attorney General, 1,708,325; Health, 79,829; Management Board Secretariat, 8,616,172; Ontario Native Affairs Secretariat, 100,000; Northern Development and Mines, 228,430; Solicitor General and Correctional Services, 350,276; Transportation, 710,761; Minuteman Press, 78,522; Mirtren Contractors Ltd., 95,032; Mitig Forestry Services Ltd., 150,558; Mitigonaabe Forestry Resourses, 45,310; Mizhinawae Economic Development, 168,341; Monsanto Canada Inc., 593,516; Moore Business Forms and Systems, 64,362; Morven Construction Ltd., 155,011; Motorola Canada Limited, 526,892; Mushkegowuk Council, 120,000; Muskoka Containerized Services Ltd., 94,573;
- Namrac and Associates Ltd., 137,185; National Equipment Ltd., 64,612; National Helicopters Inc., 186,883; National Information Systems, 282,272; Natural Resources Canada, 630,040; Natural Water Supply, 162,420; Nature Conservancy, 111,943; The Nature Conservancy of Canada, 55,000; Nelson Paint Company, 46,411; Netland Computer Services Ltd., 66,463; New Forest Contractors Inc., 410,145; New Generation II, 46,990; New North Greenhouses Inc., 137,326; Government of Newfoundland, 117,943; Niedner Limited, 60,980; Nishnawbe-Aski Nation, 334,604; Norman Wade Company Ltd., 80,092; Normick Perron Inc., 121,599; North East Air Services, 51,021; North Gro Development Ltd., 81,803; North Shore Air, 1,023,222; North Star Computer Ltd., 161,895; North-East Microcomputer Ltd., 92,680; Northern Clonal Forestry Centre, 653,939; Northern Greenhouse Farms Ltd., 444,963; Northern Telephone Limited, 500,392; Northway Map Technology Ltd., 669,817; Northwest Marine Technology Inc., 67,970; Nottawasaga Valley Conservation Authority, 60,569; Bryan Nyman, 310,000;

PUBLIC ACCOUNTS, 1993-94

MINISTRY OF NATURAL RESOURCES — Continued

- OCL Trucking and Excavating, 96,612; OE Leasing, 105,989; Oakville Hydro Electric Commission, 94,510; Ogilvie and Ogilvie, 48,066; Ontario Federation of Anglers and Hunters, 158,503; Ontario Fish Producer's Association., 266,679; Ontario Forestry Association, 88,481; Ontario Fur Managers Corp., 100,000; Ontario Hydro, 1,735,096; Ontario Northland Telecommunicatons, 204,195; Ontario Public Service Employees Union, 52,676; Oracle Corporation Canada Inc., 1,465,869; Oscar Temple and Sons Construction, 71,738; Ottawa River Committee Inc., 48,658; Outboard Marine Corporation of Canada Ltd., 56,878; Outland Reforestation Inc., 54,726;
- PH Armstrong Motors Limited, 226,061; PHH Home Equity Inc., 144,610; P N I Contracting Ltd., 60,290; Paper Tree Planters, 189,781; Peace Helicopters Limited, 128,207; Peak Engineering and Contracting, 187,412; Peat Marwick Stevenson and Kellogg, 69,064; Peawanuck Petroleum, 169,876; Pedersen Construction Inc., 266,623; Petawawa National Forestry, 51,508; Peter Aitken Trucking, 62,740; Petro-Canada Products, 1,001,769; Phoenix Reforestation Co., 44,312; Photomap Air Surveys Limited, 331,151; Pineland Timber Company Limited, 1,524,737; Pitney Bowes, 309,805; Porcupine Forestry Products, 70,612; Port Stanley, Corporation of the Village of, 46,026; Postage By Phone, 154,480; Poulin-Joly Trucking Ltd., 52,940; Practical Mining (Division), 91,573; Pro Pavement Services Ltd., 45,588; Proctor and Redfern Ltd., 207,717; Purolator Courier Ltd., 413,124;

QSP Geographics, 172,734; Queen's University, 75,620; Quno Corporation, 3,435,406;

- R and B Cormier Enterprises, 105,465; R and J Barrett Holdings Ltd., 139,000; R and M Construction, 52,069; R-Home Security Ltd., 44,441; R. Nicholls Distributors Inc., 380,832; Rainone Construction Limited, 284,796; Raisin Region Conservation Authority, 123,210; Reboisement Clark Inc., 71,411; Receiver General for Canada, 1,000,310; Red Rock Indian Band, 79,989; Reed Stenhouse Ltd., 633,901; Relational Solutions, 116,251; Remote Helicopters Ltd., 298,499; Renaud Bros. Contracting Ltd., 68,458; Reserve Forestry and Guiding, 70,816; Resource Information Systems Inc., 105,528; Reybold Reforestation, 44,044; Rideau Valley Conservation Authority, 148,754; Riverside Nursery, 61,289; The Robert Carman Company, 58,779; Robert Charuk and Association, 87,950; Ron James and Sons Sand Gravel, 209,765; Ro-Von Construction Ltd., 54,663; Roxas Economic Services, 47,000; Royal LePage Real Estate, 49,846; E. Ruzylo (881895 Ontario Ltd.), 57,043;
- Saugeen Road Spraying Co. Ltd., 62,333; Sault College of Applied Arts, 766,175; Sault Ste. Marie Public Utilities Commission, 77,999; Savin Canada Inc., 102,148; Scarboro Colour Labs Ltd., 93,274; Nicol G. Seguin, 132,145; Service Master of Muskoka, 59,352; Settlement Surveys Limited, 46,975; Shell Canada Products Limited, 3,043,643; Sherwood Forestry, 118,601; R.B. Sinclair, 47,547; Smith, Byck and Grant, 70,644; Smith-Root Incorporated, 63,768; Solarquip Heating Systems, 45,622; Sommerville National Leasing and Rentals Ltd., 232,698; Soo Van and Storage, 53,779; Spectranalysis Inc., 310,644; Spruce Falls Inc., 5,046,208; Standard Aero Limited, 771,760; Standard Auto Glass Canada Limited, 54,838; Stratton Equipment Sales and Service, 611,301; Sturgeon Falls Brush Spraying and Cutting Ltd., 71,178; Sunex Aero Engines Ltd., 188,390; Sunoco Inc., 143,172; Super Sport Manufacturing, 66,839; Superior Forest Management Ltd., 2,755,263; Superior Propane Inc., 298,951; Superior Safety Inc., 367,726; Supermarine Aircraft Inc., 136,593; Swish Maintenance Ltd., 81,992;
- Taiga Resource Management, 183,379; Tamarac Nurseries Ltd., 252,263; Tarasick Carpentry, 104,180; Telecompute Business Centre, 92,074; Temagami Transport Ltd., 47,225; Tembec Forest Products 1990 Inc., 338,293; Terra Surveys Limited, 1,741,088; Thaw Computer Technology Inc., 121,798; Thorn Press Limited, 51,415; Thunder Bay, City of, 204,470; Time Computer Products, 129,765; Tomahawk Live Trap Co., 59,245; Tompkins' Hardware Limited, 63,217; Torgan, 133,743; Toshiba of Canada Ltd., 62,897; Towland-Hewitson Construction Ltd., 44,800; Track-Corp. Equipment Ltd., 107,852; Treeline Reforestation, 178,260; Trow Consulting Engineers Ltd., 68,361; Tulloch Trucking Limited, 87,138; Turffer Inc., 47,057; Typo-Press Printers, 58,721;

- Ultramar Canada Inc., 250,713; The Uniform Group Inc., 47,130; Union of Ontario Indians, 180,224; University of Guelph, 1,040,165; University of Toronto, 307,691; University of Waterloo, 47,620; Upper Canada Forestry Consulting Ltd., 92,796; Uscan Aviation Sales Ltd., 111,443;
- Rod Valley, 82,926; Vaughan Hydro-Electric Commission, 139,315; Via Computer, 44,236; Videoscope Ltd., 111,614; Volume Tank Transport, 68,924; Voyageur Airways Ltd., 94,325;
- W.S. Morgan Construction Ltd., 80,000; Wainmann and Kydd, 50,324; Wajax Industries Limited, 177,060; Wasaya Airways Limited, 273,834; Watershed Solutions, 69,934; Webb's Greenhouses, 124,341; Weeks Construction Inc., 53,897; Weir and Foulds, 528,875; Wellair Concepts Inc., 369,896; Wellington Construction Ltd., 164,780; Wemp and Smith Construction, 142,625; West End Motors (Fort Frances) Inc., 104,928; Westburne Supply Ontario, 75,928; Whitfield's Pro Hardware, 147,995; G.R. Whitney, 1,290,430; Wilderness Reforestation, 192,453; Wildlife Habitat Canada, 178,340; Wildwood Reforestation, 63,708; William McKinstry Limited, 99,257; Wills Transfer Limited, 154,395; Wilson's Stationery and Office Equipment, 79,204; Wilson's Water Wells Ltd., 55,930; Wimpey Minerals Canada, 136,189; Winkler, Filion and Wakely, 128,827; Wolverton Graphics, 46,553; Wye Marsh Wildlife Centre, 47,341;

Xerox Canada Ltd., 1,129,867;

York University, 75,675;

- Zetron Inc., 122,833; Zimmer Air Services Inc., 62,137; Zone 4 Tree Improvement Association, 297,000;
- 626523 Ontario Inc., 286,612; 680089 Ontario Inc., 69,506; 686860 Ontario Ltd., 495,415; Accounts under \$44,000-40,717,860.

Less: Recoveries from Other Ministries (\$24,200,444):

Attorney General, 60,229; Culture, Tourism and Recreation, 52,583; Environment and Energy, 4,827,615; Finance, 6,548,511; Health, 86,796; Management Board Secretariat, 3,798,557; Northern Development and Mines, 7,690,827; Solicitor General and Correctional Services, 749,739; Transportation, 204,056; Accounts under \$44,000–181,531.

Grants, Subsidies, etc., (\$63,659,375):

Conservation Authorities (\$52,516,081):

Ausable-Bayfield, 932,585; Cataraqui Region, 701,538; Catfish Creek, 331,257; Central Lake Ontario, 643,787; Credit Valley, 1,660,430; Crowe Valley, 302,172; Essex Region, 1,252,988; Ganaraska Region, 538,458; Grand River, 4,166,471; Grey Sauble, 982,069; Halton Region, 2,212,524; Hamilton Region, 1,429,749; Kawartha Region, 346,336; Kettle Creek, 377,449; Lake Simcoe Region, 1,036,661; Lakehead Region, 527,373; Long Point Region, 537,699; Lower Thames Valley, 1,712,399; Lower Trent Region, 455,377; Maitland Valley, 1,602,947; Mattagami Region, 700,746; Metropolitan Toronto and Region, 15,862,201; Mississippi Valley, 637,624; Moira River, 568,513; Napanee Region, 283,313; Niagara Peninsula, 996,991; Nickel District, 511,961; North Bay—Mattawa, 1,178,222; Nottawasaga Valley, 662,654; Otonabee Region, 583,888; Prince Edward Region, 236,790; Raisin Region, 2,429,590; Rideau Valley, 1,046,133; St. Clair Region, 1,208,631; Saugeen Valley, 969,444; Sault Ste. Marie Region, 460,928; South Nation River, 856,121; Upper Thames River, 1,572,062.

PUBLIC ACCOUNTS, 1993-94

MINISTRY OF NATURAL RESOURCES — Concluded

Other (\$11,143,294): Community Forest Management Pilot Project (\$1,325,000); Elk Lake Community Forest, 397,100; Geraldton, Town of, 131,900; James, Corporation of the Township of, 307,700; Wikwemikong Development Commission, 270,400; 6/70 Area Economic Diversification Committee, 217,900; Conservation Land Tax Rebates, 3,548,075.
Managed Forest Tax Reduction Program, 1,999,823.
Ontario Federation of Anglers and Hunters, 137,017.
University of Toronto, 139,887.
VMAP Competitive Research Fund, 200,000.
Accounts under \$109,000-3,793,492.
Total Other Payments
Statutory (\$39,735)
Minister's Salary (\$30,735)
Hon. Howard Hampton
Parliamentary Assistant's Salary (\$9,378)

Len Wood April	, 1993 to March 31, 1994	9,378
----------------	--------------------------	-------

Total Expenditure, Ministry of Natural Resources		\$600,036,116
Statutory		599,996,381 39,735
Other Payments	255,244,225	
Travelling Expenses	12,389,412	
Employee Benefits	66,678,551	
Salaries and Wages	265,684,193	
Voted		

MINISTRY OF NORTHERN DEVELOPMENT AND MINES

Hon. Shelley Martel, Minister

DETAILS OF EXPENDITURE

Voted

Salaries and Wages (\$27,499,776)

Temporary Help (49,669): Management Board Secretariat, 47,569; Accounts under \$44,000-2,100.

Less: Recoveries from Other Ministries (\$1,359,790): Finance, 1,359,790.

Employee Benefits (\$7,095,384)

- Payments for: Canada Pension Plan, 465,503; Dental Plan, 256,300; Employer Health Tax, 619,682; Group Life Insurance, 62,705; Long Term Income Protection, 329,467; Public Service Pension Fund, 2,122,721; Supplementary Health and Hospital Plan, 283,615; Unemployment Insurance, 886,950; Unfunded Liability—Public Service Pension Fund, 806,661.
- Other Benefits: Attendance Gratuities, 191,286; Early Retirement Incentive Benefits, 295,774; Maternity Leave Allowances, 166,224; Severance Pay, 657,472; Accounts under \$44,000-8,563.

Workers' Compensation Board, 67,396.

Less: Recoveries from Other Ministries (\$124,935): Finance, 124,935.

Travelling Expenses (\$1,502,505)

Hon. S. Martel, 15,867; G. Bisson, 3,160; D. Obonsawin, 7,560; B. Smith, 13,677; C. Baker, 14,386;
R.C. Beard, 9,536; R. Beaulieu, 10,013; R.C. Burns, 13,768; M. Couse, 19,411; J. Ernsting, 9,996;
J. Forbes, 9,431; J.B. Gammon, 30,941; R.C. Gashinski, 8,698; P. Giblin, 13,920; K. Heikkinen, 10,487; D. Ignacy, 9,135; J.N. Jarvis, 8,419; J. Kantovaara, 8,766; J. Kennedy, 15,591; D. Kochanowski, 29,939; D. Little, 13,120; W.O. MacKasey, 10,976; A. Malo, 9,007; T. Marcolini, 9,104; J. Mason, 8,044; J. McClure, 29,506; C. McDonald, 9,410; B. McIlwaine, 9,209; J.A. McIntosh, 9,282; G. Merlino, 9,347; B. Morrison, 9,392; E. Nabigon, 9,405; L. Paquette, 15,566; C. Ravnaas, 11,409; S. Reitzel, 10,427; H. Robertson, 20,103; J.G. Robertson, 11,101; P. Samson, 11,481; P. Sarvas, 8,180; R. Sawchuk, 18,150; J. Wood, 12,235; R. Wraight, 9,484; Accounts under \$8,000—975,866.

Other Payments (\$254,393,014)

Materials, Supplies, etc. (\$148,906,364):

AMS Management Systems Canada, 67,896; Acme Printers Limited, 73,856; Apple Canada, 119,752; Astley-Gilbert Reproductions, 78,408; Aurora Micro Systems, 122,347; Bell Canada, 191,412; Brak Systems Inc., 104,760; Burns International Security Services Ltd., 49,091; CGI Group, 71,500; Canada Post Corporation, 60,922; Canebsco Subscription Services, 72,645; Carman Construction Inc., 44,378; Gerald J. Charney, 99,550; Chartwell, 62,160; Cognos Incorporated, 68,540; Digital Equipment of Canada Ltd., 92,358; Dominion Soil Investigation Inc., 107,100; Dominion Soil Thunder Bay Ltd., 139,100; Electronic Document Imaging Technology Inc., 100,400; Engelhard Canada Limited, 72,685; Erocon (1986) Ltd., 376,591; Geomatics International Inc., 171,534; Golder Associates Limited, 77,711; Granitic Contacts

MINISTRY OF NORTHERN DEVELOPMENT AND MINES - Continued

Ltd., 104,766; Groundation Engineering Contractors Incorporated, 127,600; Honeywell Limited, 646,501; Inco Limited, 120,000; Intergraph Canada Ltd., 125,396; J.R. Drilling Ltd., 63,881; KPMG Peat Marwick Thorne, 73,069; Kilborn Inc., 180,000; LBMS Inc., 186,466; Laboratory Micro Systems Inc., 104,061; Lakefield Research, 104,794; Laurentian University, 260,421; Leo Alarie and Sons Ltd., 243,058; MFP Technology Services Ltd., 710,000; M.J. Labelle Co. Ltd., 433,233; Maracle Press Ltd., 68,687; McElhanney Geosurveys Ltd., 736,794; Media Buying Services, 71,870; Microage Computer Centre, 94,503; Micropublishing Services, 272,328; Mindecom Industrial Construction, 323,577; Mining Industry Technology, 62,990; Mining Research Directorate, 400,000; Ministries: Attorney General, 463,273: Economic Development and Trade, 54,572; Environment and Energy, 330,390; Management Board Secretariat, 829,882; Natural Resources, 3,079,840; Transportation, 124,082,183; Monenco Inc., 1,641,299; Northern Telephone Limited, 111,688; PG Advertising and Design Inc., 71,814; Patrick Chance and Associates, 568,501; Pearson, Hofman and Associates, 45,000; Philips Electronics Ltd., 61,857; Pitney Bowes Canada Ltd., 108,005; Powersoft Corporation, 58,667; Prior Associates Ltd., 65,521; Proctor and Redfern Limited, 154,928; Purolator Courier Ltd., 56,723; RLP Machine and Steel Fabricating Inc., 45,270; Raven Beck Environmental Ltd., 182,846; Raxco Inc., 55,166; Receiver General for Canada, 140,218; The Research and Traffic Group, 45,155; Robinson Consultants Inc., 174,000; Royal Oak Mines Inc., 51,555; S.L.B. Management Services, 51,764; Savin Canada Limited, 49,334; Technicom Inc., 120,619; Thorn, 46,091; Torgan Contracting, 163,689; Triathlon Vehicle Leasing, 274,653; Trow Consulting Engineers Ltd., 64,357; UMA Engineering Ltd., 84,960; Unitel. 358,750; VB Cook Co. Limited, 177,510; VIA Computer, 51,903; Xerox Canada Ltd., 120,797; Accounts under \$44.000-8.695.774.

Less: Recoveries from Other Ministries/Agencies (\$1,770,881): Finance, 1,770,881.

Grants, Subsidies, etc. (\$132,590,895):

Algoma Central Railway, 3,700,000; Applied Carbon Technology Inc., 249,719; Aroland First Nation, 110,458; Atikokan, Township of, 117,800; Atikokan Economic Development Corporation, 140,890; Attawapiskat First Nation, 1,408,492; Batchewana First Nation, 117,913; Bearskin Lake First Nation, 850,000; Big Trout Lake First Nation, 1,173,737; Black River, Township of, 123,677; Blind River, Town of, 250,000; Bruce Mines, Town of, 155,820; Cambrian College of Applied Arts and Technology, 351,205; Canadian Centre for Mineral and Energy, 115,000; Canadian National Institute for the Blind, 225,000; Canadore College of Applied Arts and Technology, 161,684; Cat Lake First Nation, 623,745; Challenger Minerals Limited, 129,465; Chapleau Cree First Nation, 121,310; Cobalt, Town of, 272,064; Coleman, Township of, 301,286; Confederation College of Applied Arts and Technology, 405,430; Deer Lake First Nation, 261.638; Dryden, Town of, 199,714; Dubreuilville, Township of, 132,964; E.B. Eddy Forest Products Ltd., 477,269; Eabametoong First Nation, 427,656; Ear Falls, Township of, 121,567; Elliot Lake, City of, 557,880; Emo, Township of, 199,711; Englehart and District Hospital Inc., 137,017; Forintek Canada Corp., 534,600; Fort Albany First Nation, 229,391; Fort Frances, Town of, 343,500; Fort Severn First Nation, 291,155; Friends of White Otter Castle, 400,000; Frontiers Foundation Inc., 155,240; Garden River First Nation, 345,366; Haileybury, Town of, 239,500; Hearst, Town of, 165,387; Ignace, Township of, 160,770; Iroquois Falls, Town of, 234,575; James, Township of, 250,000; Kapuskasing, Town of, 137,500; Kasabonika Lake First Nation, 126,200; Kashechewan First Nation, 624,339; Kenora, Town of, 462,250; Kettle and Stony Point First Nation, 140,000; Kingfisher Lake First Nation, 755,100; Kirkland Lake, Town of, 310,600; Lac Des Iles Mines Ltd., 400,000; Lakehead University, 203,437; Lansdowne House First Nation, 390,000; Laurentian University, 224,770; Lions Resource Centre for the Deaf, 946,376; Little Current, Town of, 121,125; Long Lake Band #58 First Nation, 180,000; Longlac, Town of, 233,820; Magnetawan First Nation, 130,000; Mamow Community Services Corporation, 3,567,284; Manitouwadge, Township of, 631,442; Marathon, Town of, 133,078; Matachewan First Nation, 180,000; Matawa First Nations Economic Development Corporation, 511,025; Mattagami First Nation, 139,500; Mattawa, Town of, 226,400; McKenzie Forest Products Inc., 286,180; Don McKinnon, 111,217; Ministries: Community and Social Services, 287,749; Environment and

MINISTRY OF NORTHERN DEVELOPMENT AND MINES — Continued

Energy, 7,010,831; Health, 1,973,875; Ontario Native Affairs Secretariat, 150,000; Natural Resources, 2,478,639; Transportation, 4,133,507; Mississauga First Nation, 117,931; Mocreebec Association, 244,434; Mushkegowuk Council, 188,144; Muskrat Dam First Nation, 620,400; Nakina, Township of, 131,361; New Liskeard, Town of, 130,500; North Bay, City of, 188,100; North Caribou Lake First Nation, 211,260; North Shore Tribal Council, 225,000; North Spirit Lake First Nation, 224,370; Northeastern Ontario Oncology Program, 224,127; Northern Nishnawbe Education Council, 114,654; Northern Ontario Heritage Fund Corporation, 30,000,000; Northscape Development Co-operative Inc., 200,000; Northwestern Ontario Technical Training Centre, 113,727; Ojibway 1850 Treaty Council, 448,506; Ontario Camp of the Deaf, 280,000; Ontario Hydro, 773,106; Ontario Native Women's Association, 520,000; Ontario Northland Transportation Commission, 16,376,049; Ontario Quarries Inc., 305,181; Parry Sound, Town of, 339,000; Pasico Development Corporation, 153,610; Pickle Lake, Township of, 208,592; Pikangikum First Nation, 2,719,655; Poplar Hill First Nation, 524,101; Pwi-di-goo-zing-ne-yaa-zhing Advisory Services, 900,000; Rayside Balfour, Town of, 423,000; Red Lake and Golden Economic Development Corporation, 109,078; Red Lake, Township of, 163,531; Resources Kwg Inc., 201,925; Rocky Bay First Nation, 165,000; Royal Oak Mines Inc, 398,530; Royal Ontario Museum, 175,760; Sachigo Lake First Nation, 195,843; Sagamok Anishnawbek, 125,715; St. Andrews Goldfields Ltd., 300,000; Sandy Lake First Nation, 1,110,363; Sault Ste. Marie, City of, 526,834; Schreiber, Township of, 625,000; Science North, 453,167; Shedden, Township of, 115,435; Shibogama First Nation, 201,769; Shoal Lake #39 First Nation, 110,000; Shoal Lake #40 First Nation, 290,000; Sioux Lookout, Town of, 1,330,388; Stanjikoming First Nation, 172,149; Sturgeon Falls, Town of, 500,000; Sudbury Contact Mines Ltd, 300,000; Sudbury, City of, 170,000; Sudbury Regional Development Corporation, 128,388; Temagami, Township of, 156,190; Thunder Bay, City of, 769,108; Thunder Bay Gymnastics Association, 150,000; Thunder Bay Historical Museum Society, 399.890; University of Toronto, 149,416; Wahnapitae First Nation, 161,192; Walden, Town of, 253,218; Webequie First Nation, 362,716; Weenusk First Nation, 113,650; West Nipissing Economic Development Corporation, 161,006; Western Troy Capital, 145,074; White River, Township of, 270,041; Windigo First Nations' Council, 343,308; Wunnumin Lake First Nation, 152,550; Accounts under \$109,000-20,054,014.

Less: Recoveries from Other Ministries/Agencies (\$27,104,245):

Community and Social Services, 593,000; Economic Development and Trade, 11,043,795; Environment and Energy, 335,249; Natural Resources, 225,020; Ontario Native Affairs Secretariat, 14,327,085; Office Responsible for Women's Issues, 470,946; Accounts under \$109,000-109,150.

Statutory (\$39,735)

Minister's Salary (\$30,357)

Parliamentary Assistant's Salary (\$9,378)

3. Bisson	April 1, 1993 to March 31, 1994	9,378
-----------	---------------------------------	-------

PUBLIC ACCOUNTS, 1993-94

MINISTRY OF NORTHERN DEVELOPMENT AND MINES - Concluded

Total Expenditure, Ministry of Northern Development and Mines		\$290,530,414
Statutory		290,490,679 39,735
Other Payments		
Travelling Expenses	1,502,505	
Employee Benefits	7,095,384	
Salaries and Wages	27,499,776	
Voted	07 400 770	

OMBUDSMAN ONTARIO

Roberta Jamieson, Ombudsman

DETAILS OF EXPENDITURE

Voted

Salaries and Wages (\$5,824,221)

Temporary Help Services (\$68,584): Accounts under \$44,000-68,584.

Less: Recoveries from Other Ministries (\$33,039): Accounts under \$44,000—33,039.

Employee Benefits (\$1,207,883)

Payments for: Canada Pension Plan, 95,958; Dental Plan, 55,794; Employer Health Tax, 111,524; Group Life Insurance, 15,289; Legislative Assembly Retirement Allowances, 11,905; Long Term Income Protection, 32,089; Public Service Pension Fund, 416,023; Supplementary Health and Hospital Plan, 47,940; Unemployment Insurance, 179,496; Unfunded Liability—Public Service Pension Fund, 141,563.

Other Benefits: Maternity Leave Allowances, 17,732; Severance Pay, 88,133.

Workers' Compensation Board, 27.

Less: Recoveries from Other Ministries (\$5,590): Accounts under \$44,000-5,590.

Travelling Expenses (\$179,514)

Roberta Jamieson, 16,466; P. Eyler, 9,327; I.R. Gelaude, 12,170; Accounts under \$8,000-141,551.

Other Payments (\$2,480,960)

Materials, Supplies, etc. (\$2,480,960):

Votod

Bell Canada, 215,804; Commcorp Financial Services, 143,894; Maynard Design Associates Inc., 64,568; Solicitor General and Correctional Services, 69,448; Victoria University, 990,904; Accounts under \$44,000—996,342.

Total Expenditure, Ombudsman Ontario	\$9,692,578
Other Payments	2,480,960
Travelling Expenses	179,514
Employee Benefits	1,207,883
Salaries and Wages	5,824,221
Voled	

OFFICE OF THE PREMIER

Hon. Bob Rae, Premier and President of the Council

DETAILS OF EXPENDITURE

Voted

Salaries and Wages (\$1,560,469)

Temporary Help Services (\$5,786): Accounts under \$44,000—5,786.

Payments to Other Ministries (\$6,419): Accounts under \$44,000-6,419.

Less: Recoveries from Other Ministries (\$387,760): Cabinet Office, 60,783; Management Board Secretariat, 160,932; Municipal Affairs, 48,396; Accounts under \$44,000—117,649.

Employee Benefits (\$272,963)

Payments for: Public Service Pension Fund, 138,488; Unemployment Insurance, 47,759; Accounts under \$44,000—121,972.

Other Benefits: Accounts under \$44,000-1,604.

Payments to Other Ministries (\$27,399): Accounts under \$44,000-27,399.

Less: Recoveries from Other Ministries (\$64,259): Accounts under \$44,000—64,259.

Travelling Expenses (\$44,816)

Hon. Bob Rae, 8,862; Zanana Akande, 909; Melody Morrison, 4,015; Accounts under \$8,000-31,030.

Other Payments (\$329,921)

Materials, Supplies, etc. (\$329,921): Management Board Secretariat, 105,973; Accounts under \$44,000-265,623.

Less: Recoveries from Other Ministries (\$41,675): Accounts under \$44,000—41,675.

Statutory (\$52,635)

Premier's Salary (\$43,257)

Parliamentary Assistant's Salary (\$9,378)

Zanana Akande	Zanana Akande	April 1, 1993 to March 31, 1994	
---------------	---------------	---------------------------------	--

PUBLIC ACCOUNTS, 1993-94

OFFICE OF THE PREMIER — Concluded

60.804
08,169

OFFICE OF THE PROVINCIAL AUDITOR

Erik Peters, Provincial Auditor

DETAILS OF EXPENDITURE

Voted

Salaries and Wages (\$5,000,606)

Temporary Help Services (\$24,388): Accounts under \$44,000-24,388.

Less: Recoveries from Other Ministries/Agencies (\$27,546): Accounts under \$44,000-27,546.

Employee Benefits (\$1,074,379)

Payments for: Canada Pension Plan, 73,448; Employer Health Tax, 108,669; Public Service Pension Fund, 375,993; Unemployment Insurance, 139,273; Unfunded Liability—Public Service Pension Fund, 130,216.

Other Benefits: Severance Pay, 65,714; Accounts under \$44,000-185,660.

Less: Recoveries from Other Ministries/Agencies (\$4,594): Accounts under \$44,000—4,594.

Travelling Expenses (\$145,615)

Erik Peters, 1,307; Jeff Loncke, 8,410; David Luk, 8,372; Accounts under \$8,000-127,526.

Other Payments (\$1,542,270)

Materials, Supplies, etc. (\$1,492,270):

BDO Dunwoody Ward Mallette, 79,952; Bay Street Atria, 662,638; CIBC Development Corporation, 199,965; Coopers and Lybrand, 62,435; Doane Raymond Pannell, 54,565; Accounts under \$44,000-432,715.

Grants, Subsidies, etc. (\$50,000): Accounts under \$109,000-50,000.

Votod

Statutory (\$156,209)

Travelling Expenses Other Payments	145,615 1,542,270	
- Statutory		7,762,870 156,209
Total Expenditure, Office of the Provincial Auditor		\$7,919,079

MINISTRY OF THE SOLICITOR GENERAL AND CORRECTIONAL SERVICES

Hon. David Christopherson, Minister

DETAILS OF EXPENDITURE

Voted

Salaries and Wages (\$720,655,969)

Temporary Help Services (\$879,939):

Armor Personnel, 53,479; Kelly Services Ltd., 68,500; MacDonald Brisson Personnel Services Ltd., 57,946; Manpower Hamilton, 150,626; Office Overload, 57,167; Tosi Placement Services Inc., 52,529; Accounts under \$44,000—439,692.

Less: Recoveries from Other Ministries (\$179,054): Office of the Assembly, 179,054.

Employee Benefits (\$174,053,714)

Payments for: Canada Pension Plan, 11,152,575; Dental Plan, 6,502,135; Employer Health Tax, 15,083,789; Group Life Insurance, 1,637,803; Long Term Income Protection, 8,212,834; Ontario Teachers' Pension Fund, 178,339; Public Service Pension Fund, 52,156,913; Supplementary Health and Hospital Plan, 7,928,020; Unemployment Insurance, 22,918,868; Unfunded Liability—Public Service Pension Fund, 19,289,714.

Other Benefits: Attendance Gratuities, 4,649,388; Death Benefits, 97,098; Early Retirement Incentive, 4,244,049; Maternity Leave Allowances, 1,690,283; Severance Pay, 9,294,817.

Workers' Compensation Board, 9,050,131.

Less: Recoveries from Other Ministries (\$33,042): Accounts under \$44,000—33,042.

Travelling Expenses (\$11,708,789)

Hon. David Christopherson, 8,268; G. Mammoliti, 3,249; M. Noble, 4,750; K. Acheson, 12,030; J.D. Adams, 8,588; K.P. Allen, 9,360; W.I. Arbing, 14,720; J.L. Armstrong, 11,144; G. Arnold, 13,429; M.D. Atkins, 8,313; W.E. Baker, 17,053; R. Baks, 17,213; A. Ball, 8,509; J.A. Bannon, 9,758; B.J. Barclay, 14,717; S.P. Barker, 23,564; H. Bartz, 13,159; J.R. Bean, 16,467; J.N. Bell, 15,091; W. Bell, 8,813; M.J. Benn, 8,079; G.D. Bihun, 13,485; G.A. Black, 9,025; K. Blais, 14,654; D.W. Bolen, 14,778; G.M. Boniface, 11,725; B.T. Boothe, 26,944; L. Boulet, 15,426; N.E. Box, 13,886; J.M. Braney, 21,456; T.W. Brennen, 8,231; M. Briks, 18,582; E.B. Burkeholder, 14,224; P.E. Burns, 10,951; R.R. Burton, 15,784; D. Bussotti, 8,898; M. Campbell, 21,675; W.E. Campbell, 8,486; T. Cane, 13,697; M. Cann, 10,594; R.R. Carbone, 8,690; E. Carter, 9,023; B.E. Carty, 9,230; J.A. Cassidy, 8,509; J.S. Cavanaugh, 13,458; W.G. Chapman, 16,265; F.P. Charlebois, 15,622; A. Ciampini, 11,563; P.A. Clark, 8,230; M.A. Clarke, 13,914; G.M. Cote, 8,379; M.S. Coughlin, 13,453; J.P. Crozier, 18,790; R.G. Curran, 10,783; W.H. Currie, 13,576; R.A. Dalton, 11,947; R.H. Davis, 12,869; J. Day, 14,470; D.J. Denver, 10,125; D.G. Douglass, 12,664; G.S. Edwards, 11,359; P.L. Edwards, 13,087; F.T. Elbers, 9,577; L. Ellis, 9,343; P. Eriksen, 12,435; D.G. Evans, 11,519; D.A. Evetts, 13,691; T.W. Ferri, 21,957; P.J. Fleury, 17,769; M.R. Forster, 12,223; B.A. Francis, 24,895; R.W. Frazer, 8,124; R.J. Gagnon, 8,154; J.R. Gauthier, 16,767; G. Gavrel, 14,789; R.J. Gentle, 10,707; L.L. Gerow, 8,177; R. Goodall, 13,367; R.W. Goodfellow, 8,959; J.F. Goodlett, 11,950; R. Gordon, 12,423; J.R. Gralewicz, 12,692; K. Grasman, 10,215; W.D. Gray, 14,227; M. Griffiths, 16,616; H.C. Guillemette, 17,646; R. Guillemette, 11,538; N.E. Guppy, 14,858;

A.E. Hahkala, 8,056; T.L. Hall, 14,080; D. Hamel, 12,948; F.C. Hamelink, 21,481; B.M. Harris, 19.183; H.R. Hawkins, 8.391; D.R. Hefkey, 9.747; R.S. Higaki, 8.589; M.W. Hodgson, 8.550; K. Hogg, 14.804; J.E. Houghton, 13.957; M. Hughes, 8,526; J.F. Hutton, 10,790; G.D. Irving, 9,927; G.R. Jamison, 12,634; K. Jenson, 18,483; W. Jergen, 10,657; P.J. Jobe, 9,931; B. Johnston, 10.092; M. Jordan, 20.984; H. Josiah, 10,943; M. Kaija, 12,815; R.W. Kollee, 8,499; V. Kopinak, 13,237; D. Koroscil, 9,410; B.C. Kruger, 12,327; G. Lacey, 11,189; A. Lamothe, 8,259; K. Lee, 12.783; M.E. Lees, 9,991; P.A. Lennon, 10,065; S.D. Lentini, 12,982; J.M. Lesage, 9,692; C.D. Lewis, 16,842; R. Lock, 8,921; I. MacDiarmid, 15,487; P. MacDonald, 9,620; P.J. MacDonald, 8,569; J.F. Mackenzie, 9,715; B.K. MacKinnon, 12,415; D.J. MacNeil, 17,361; B.G. Mailloux, 9,904; C.D. Marcotte, 8,228; S.E. Martyn, 10,027; J. May, 16,856; A.M. McComb, 14,741; R. McEwen, 19,990; F.M. McKeaque, 11,129; B.C. McKenzie, 12,092; J.R. Mckenzie, 9,183; N.T. McKerrell, 12.345; B. McKinnon, 12.955; R.T. Meekis, 9.624; D.A. Miller, 12.685; J.H. Miller, 8.083; J.A. Miller, 15,264; G. Mills, 26,706; L.C. Mills, 16,953; D.C. Millson, 12,894; S. Minassian, 18,995; C.M. Mitchell, 8,452; M.P. Mitchell, 10,001; L. Monegon, 12,511; P. Mooney, 15,765; B.J. Moore, 8,430; S.E. Morris, 9,607; B. Moyle, 8,785; B.L. Murphy, 11,412; S.M. Naylor, 13,343; R.B. Negus, 9,042; R.I. Newell, 9,661; S. Nicholls, 9,777; P.J. O'Brien, 10,014; J.T. O'Brien, 20,434; D.J. O'Connor, 10,273; T.W. O'Hearn, 13,075; M. O'Neal, 12,120; C. Osipenko, 25,615; D.M. Page, 20,890; J. Palmer, 12,876; D.A. Parker, 17,044; G.S. Parmenter, 15,752; S.D. Patrick, 8,072; A.L. Pelletier, 13,290; S.J. Perrow, 11,960; W.E. Peters, 12,492; N. Pickard, 8,695; R.J. Pickering, 9,119; R.E. Piers, 14,431; A.B. Pistolkors, 10,902; K.H. Potter, 19,554; J.L. Potts, 10,930; D.C. Poynter, 13,404; K. Proch, 11,979; W.J. Prosser, 9,680; S.F. Pye, 8,091; P.A. Radley, 28,220; R. Reid, 11,643; D.B. Reive, 12,837; P.C. Rhiness, 10,969; J.T. Ridge, 9,567; D.A. Robbins, 12,936; E.S. Robert, 9,291; G.M. Robert, 17,063; A.J. Roberts, 17,170; R.J. Roulette, 9,180; J.B. Rupert, 8,128; M.F. Ryder, 9,948; R. St. Pierre, 9,137; M.A. Saltern, 16,638; R. Saltstone, 12,804; K.S. Sandhu, 9,408; G.L. Savage, 14,087; B.J. Scott, 15,913; G. Semple, 12,980; D. Sevigny, 22,101; P.J. Shrive, 9,242; S.F. Small, 8,221; B.J. Smith, 16,553; M.A. Spry, 10,545; R.C. Squirrell, 11,510; D.E. Steinke, 12,896; A.G. Stewart, 13,352; K.M Stoddart, 11,164; R. Sud, 10,734; B. Sullivan, 9,797; G.B. Sunstrum, 9,113; D.R. Swearengen, 13,854; L.M. Szorady, 10,640; J. Taylor, 8,122; B.A. Thompson, 8,463; D.J. Thompson, 10,439; G.E. Titley, 12,224; J.E. Todd, 9,824; W.A. Tomasik, 9,283; G.L. Trivett, 44,858; S. Tsai, 8,374; M.R. Vanzant, 11,574; D.A. Vokes, 11,253; D. Wadel, 13,190; K.J. Watson, 8,059; F. Webb, 8,514; C.J. Webb, 11,387; H.K. Weir, 11,629; V.S. Welton, 10,785; L.A. Wenstrom, 8,400; D.L. Wilcox, 10,420; P.A. Wishak, 9,477; J.S. Wormith, 14,968; B.K. Wright, 14,364; K.A. Wright, 13,415; J.R. Wyber, 21,017; B.S. Yen, 8,262; G.W. Yewer, 8.143; C.V. Young, 13,521; J.G. Young, 13,556; J.W. Young, 9,814; Accounts under \$8.000-8.619.350.

Other Payments (\$258,270,148)

Materials, Supplies, etc. (\$189,267,982):

- AMJ Campbell Van Lines, 140,000; Aboriginal Legal Services of Toronto, 110,180; Acumen Information Systems, 70,500; Advant Leasing Limited, 47,901; Aequitas Inc., 79,736; Alcoa Brite Products Inc., 48,121; All Ontario Northwest Moving, 58,471; Allseating Corporation, 150,111; Alpha Hair Care Products Inc., 48,421; Amtelcom Inc., 72,654; Anchor Textiles Ltd., 92,151; Armstrong Van and Storage Ltd., 46,067; Ash House Technology, 100,292; Associates in Psychiatry, 52,184; Ault Foods Ltd., 681,648; Azumath Three Communications Inc., 124,951;
- Ball Packaging Products Canada, 141,507; Barnes Security Services Ltd., 87,068; Baxter Corporation, 68,811; Beatrice Foods Inc., 616,270; Beaver Foods Ltd., 298,669; Beech Brothers Ltd., 140,321; Bell Canada, 4,680,554; Belmont Meat Products Ltd., 332,963; Bench Craft Leather Inc., 56,654; Dr. R.C. Bennett, 76,589; Big V Drug Store, 73,797; Biokinetics and Associates, 118,066; Dr. Hyman Bloom, 50,100; Bombardier Inc., 170,120; Brama Manufacturing Inc., 219,835; Brampton Hydro, 288,095; Brant Dairy Company Ltd., 68,832; Brantford, Corp. of the Township of, 46,806; Brantford Township Hydro Electric Commission, 134,304; Bridle and Bridle, 66,003; Brown Book Company (BBC) Ltd., 44,084; Bruce Edmeades Sales Limited, 150,497; Burgess Wholesale 1978 Ltd., 386,400; Burns International Security Services, 78,983; Dr. Maurice R. Butchey, 82,037;

- CP Express and Transport, 73,056; Cambridge and North Dumfries Hydro Electric Commission, 60,164; The Cambridge Towel Corporation, 280,234; Canada Post Corporation, 468,212; Canadian Association of Fire Chiefs Inc., 64,605; Canadian Body Armour Limited, 367,695; Canadian Corps of Commissionaires, 151,084; Canadian Offset and Screen Inc., 92,293; Canadian Safe Distributors, 58,280; Canadian Tire Acceptance Ltd., 317,780; Canebsco Subscription Services, 48,035; Cantel Inc., 224,560; Cantel Paging, 62,897; Carol Stoveken Consulting, 46,135; Carswell, 57,848; Centra Gas, 538,844; Central Bakery of Toronto Limited, 69,869; Centre-Medico-Social Communautaire, 58,679; Charles Novogrodsky and Associates, 72,000; Charles Ray Enterprises, 118,478; Chartwell, 208,279; Chemise Empire Ltd., 293,156; Chemtick Coated Fabrics Inc., 49,548; Dr. T.C. Chen, 60,378; Christian Bros., 76,505; Chrysler Canada Ltd., 290,910; Dr. H.R. Cieslar, 53,696; Cincom Systems of Canada, 193,864; Circle B Builders Inc., 61,846; Clark Media Products, 57,548; The Client Server Factory, 104,375; Clow Darling Limited, 55,112; Cobourg P.U.C., 109,791; Cole Business Furniture, 180,825; Community Corrections of London, 44,408; Community Liaison Services, 92,814; Compugen Systems Ltd., 210,315; Computer Action Inc., 47,801; Computer Associates Ltd., 71,003; Computerland, 721,434; Concerns Canada Divisions Alcohol and Drug, 156,018; Dr. Wayne Connelly, 54,510; Consumers Gas, 706,019; Corporate Foods Limited, 203.095; Corporate Health Consultants Ltd., 73.212; Correctional Alternatives Kent Inc., 53,888; Dr. Robert Coulthard, 108,362; Country Foods Canada Inc., 191,832; Crowntek Business Centres Inc., 62,019; Cumberland Clothing Ltd., 66,960; Custom Bullets and Ammunition, 47,368; Dr. Gad Czudner, 56,986;
- D and R Electronics Co. Ltd., 183,878; DCA Canada Ltd., 134,857; Dacon Corp Ltd., 45,860; Dr. H.R.M. Daignault, 75,829; Dale Intermediaries Ltd., 1,327,214; Dalmar Foods Limited, 358,645; Dave's Wholesale and Jobbers Ltd., 222,670; Dr. M.N. Daya, 83,997; Dr. J.H.N. Deck, 53,458; Dr. Mauro De Lorenzi, 49,777; Delta Chelsea Inn, 45,681; Dr. F. Demanuelle, 61,650; Dr. J. Dickson, 80,073; Doane Raymond, 120,552; Dolnet Computer Communications, 120,076; Dom Amodeo Produce Inc., 152,588; Domus Software, 52,568; Donkers Poultry Farm, 49,685; Dr. J. Doucet, 86,607; Draeger Canada, 490,026; Dr. P.A. Dubelsten, 149,497; Dun and Bradstreet Software, 88,951; Durham Regional Police Force, 69,679; Durham Telephone Ltd., 51,251;
- Electric Therapeutic Approaches, 46,459; Electrosonic Inc., 88,653; Electro-Meters and R.H. Nichol, 48,447; Elite Industries Inc., 46,615; Elliot Lake, Corporation of the City of, 82,837; Employment Achievement, 63,720; Dr. Mikhail Epelbaum, 56,110; Eric Craig Custom Operator, 80,258; Erie Meat Products Ltd., 115,737; Essex, Corporation of the Town of, 49,288; Esso Petroleum, 1,870,962; Etobicoke Hydro, 689,281;
- Faxon SMS, 44,186; Federated Co-operatives Limited, 80,938; Dr. J.T. Feltis, 62,236; Findlay-Hood, 84,821; Finn's Upholstery Limited, 51,975; First Choice Building Maintenance, 54,788; Dr. Robin Fishburn, 96,155; Flex-O-Lite Ltd., 127,082; Dr. K. Flynn, 45,379; Flynn McNeill Raheb and Associates Limited, 71,370; Ford Motor Company of Canada Ltd., 2,427,138; Fort Garry Industries Ltd., 232,203; Foss National Leasing, 100,452; Foster and Freeman Ltd., 91,434; Foster Pontiac Buick Ltd., 54,196; Freda's Originals Inc., 101,793; French Training and Consulting Services, 54,403; Fruitrade International Inc., 45,930; Fujitsu Systems Business of Canada, 61,119; Futurecom Systems Group Inc., 49,669;
- G.B. Catering Limited, 253,641; G. K. Chemical Specialties Co. Ltd., 145,371; G. M. Food Service Ltd., 173,642; Gainers Inc., 368,158; Dr. Paul D. Gatfield, 101,074; Gay Lea Foods Cooperative Ltd., 48,902; General Datacomm Ltd., 67,516; General Motors of Canada Limited, 8,665,826; Dr. G. Genier, 53,897; Dr. J.D. Giddens, 47,083; Dr. Trevor A. Gillmore, 110,865; Dr. Graham Glancy, 82,746; Global Upholstery Co. Inc., 50,848; Gloucester Police Service, 185,203; Golden Bay Sportswear Ltd., 363,913; Dr. S. Goldfarb, 91,965; Goodyear Canada Inc., 87,047; Gordon Contract Sales, 793,572; Grand National Apparel Inc., 234,975; Grand and Toy Office Products, 283,057; Green Turtle Sportswear Inc., 70,536; Greyhound Lines of Canada Ltd., 185,556; Guelph Hydro, 441,365; Guelph Police Force, 59,248; Guillevin International Inc., 51,996;

- Haldimand-Norfolk Regional Police, 51,237; Halton, Regional Municipality of, 99,974; Hamilton, Corporation of the Township of, 256,694; Hamilton Baking Co. (1988) Ltd., 354,866; Hamilton Civic Hospital, 246,580; Hamilton Hydro Electric System, 291,621; Dr. L. Harbar, 48,160; Harold Wexler, 76,722; Hay Management Consultants Ltd., 54,200; Hayes Printing Services, 55,782; Henry's, 255,791; Hewitt's Dairy Ltd., 69,917; Hewlett Packard, 147,420; Hickeson-Langs Supply Co., 1,842,099; Holland Chevrolet Oldsmobile Inc., 214,079; Holly Park Meat Packers Inc., 96,715; Honeywell Limited, 95,714; The Hostess Frito-Lay Company, 96,816; Dr. Stanley W. Hrab, 100,427; Huntington Laboratories of Canada, 49,778; Husky Oil Marketing Company, 256,319;
- IBM Canada Ltd., 467,856; Imperial Tobacco Products Ltd., 251,419; Ininew Friendship Centre, 119,020; Insta Care Nursing Service Inc., 59,383; Insta-Data Services Limited, 83,356; The Institute for Computer Studies, 76,571; Inter-City Papers Limited, 217,024; International Mercantile, 82,945; Dr. R. Isaac, 56,963;
- J and D Flanagan Sales and Distribution, 252,065; J. M. Schneider Inc., 69,746; JSI Telecom, 81,093; Jako Fish Inc., 82,367; Janitorial Development Inc., 47,320; John K. Manley, 81,340; John Thompson Movers, 47,004; Dr. Richard L. Johnson, 44,491; Dr. William Johnston, 126,979; Dr. A.E. Jones, 78,341; Dr. Victor P. Juskey, 94,644;
- Dr. N.R. Kallie, 70,271; Kawartha TV and Stereo Centre, 45,711; Dr. S. Keating, 62,902; Kenora, Corp. of the Town of, 118,398; Dr. Rosemary Keogh, 52,201; Kimco Steel Sales Ltd., 45,799; Kingston Sexual Assault Crisis Centre, 48,809; Klaus Jacoby, 381,773; Knoll North America Corp., 172,337; Kodak Canada Inc., 66,077; Konica Business Machines, 84,801; KW Food Services, 85,562;
- L. Miedema and Sons, 45,475; Laidlaw Waste Systems Ltd., 105,217; Lantic Sugar Limited, 56,461; Legent Canada Corporation, 83,840; Levinson-Viner Limited, 49,750; Lilo Products, 247,358; Dr. Roberta B. Linden, 47,254; Linktek Corporation, 50,264; Lloyd Libke Police Sales, 143,972; London P.U.C., 314,378;
- M.D. Charlton Co. Ltd., 183,932; MFP Technology Services Ltd., 1,364,961; MSA Canada Inc., 118,773; MacEwen Petroleum Inc., 100,840; MacKinnon and Bowes Ltd., 86,231; Maclean Hunter Cable TV, 53,444; Maclean Hunter Paging, 123,603; Dr. G.A. Mann, 74,914; Maple Leaf Foods Inc., 800,887; Maple Lodge Farms Ltd., 157,784; Margaret Dress Baldwin Ltd., 140,758; Dr. D. McAuliffe, 116,009; McMaster University, 142,569; McWilliams Moving and Storage, 68,076; The Meat Factory Ltd., 502,074; Mechron Energy Ltd., 580,567; Medeiros Boat Works Ltd., 86,915; Mennen Canada Inc., 117,803; Mercury Marine Limited, 88,638; Metro Sportswear Limited, 239,786; Metro Textile Inc., 58,612; Metropol Security, 149,326; Metropolitan Office Electronics Ltd., 50,710; Metropolitan Toronto Police, 89,259; Michelin Tires (Canada) Ltd., 631,939; Milton Hydro Electric Commission, 525,707; Dr. M.E. Milton, 76,295; Ministries: Attorney General, 301,790; Health, 858,549; Management Board Secretariat, 20,721,510; Natural Resources, 795,377; Transportation, 311,595; Mister Transmission, 117,577; Mitsubishi Canada Limited, 45,750; Mobility Canada, 191,995; Motorola Canada Limited, 4,309,373; Mr. Gas Limited, 64,758; Dr. W. Mueller, 55,516; Muir Cap and Regalia Ltd., 44,737; Mustang Engineered Technical Apparel Corp., 54,859;
- Dr. M.B. Naiberg, 103,614; Ne Chee Friendship Centre, 113,467; Dr. David W. Neale, 106,261; Nepean, Corporation of the Town of, 72,091; Nestle Foodservice, 57,068; Newcourt Credit Corportation, 194,050; Niagara, Regional Municipality of, 61,837; Nipissing Food Services, 197,702; Norfolk Fruit Growers Association, 55,295; Norstan Canada Inc., 479,956; North American Strong Box Corporation, 330,699; North Sylva Co., 112,354; North York Chev Olds Ltd., 316,667; Northern Stores Inc., 61,290; Northern Telephone Ltd., 216,962; Nu-Mark Food Services Limited, 558,154;
- OLCO Petroleum Group Inc., 183,444; Oatley Purser, 70,058; Olivetti Systems and Networks Canada Ltd., 153,663; Ontario Family Guidance Centre, 73,647; Ontario Hosiery Mfg. Co. Inc.,

62,929; Ontario Hydro, 520,156; Ontario Place Corporation, 45,000; Operation Springboard, 83,571; Ottawa, City of, 91,090; Ottawa Police Force, 80,911;

P and F Meat Products, 161,787; PMI Food Equipment Group Canada, 71,674; Dr. Daniel Paitich, 69,354; Dr. P.D. Pan, 61,016; Pantelecom Consortium, 3,885,523; Paterson Pontiac Buick, 70,211; Paul Yorke Institutional Retail Services, 93,446; Peat Marwick Thorne, 68,369; Peel, Regional Municipality of, 225,869; Perfect Printing Co. Limited, 126,324; Performance Training Systems, 73,196; Petro Canada Inc., 1,703,884; Pioneer Petroleums, 218,443; Pitney Bowes, 253,361; Plummer Memorial Public Hospital, 71,961; Polytarp Products, 158,704; Pope Restaurant Supply, 45,440; Postage By Phone Tele-Recharge, 225,707; Dr. D.A. Prince, 72,062; Pro Safety Accessories Inc., 159,091; Dr. G.G. Prowse, 103,784; Pulse Engineering Ltd., 64,700; Purolator Courier Ltd., 608,628;

Queen Square Doctors, 75,962;

- R and A Doran Ltd., 56,562; R. Nicholls Distributors Inc., 719,953; RJR-MacDonald Inc., 932,286;
 R.V. Bonter, 55,968; Randy Dowling Produce Co. Ltd., 72,128; Receiver General for Canada, 563,356;
 Redpath Sugars, 53,691; Reed Stenhouse Limited, 1,227,327; Reliance Telecommunication, 166,264; Robert Bury and Company, 51,400; Rooney and Mervyn, 53,029; Royal Coffee and Tea Company Ltd., 157,307; Royal Ottawa Hospital, 100,258; Dr. D.E. Ryder, 49,437;
- Safety Supply Canada Ltd., 72,764; St. Leonard's Society, 164,718; St. Mary's General Hospital, 69,865; Salvation Army, 131,786; Sandra Burles, 45,262; Sault Ste. Marie P.U.C., 170,635; Savin Canada Inc., 267,316; Scale Meats Ltd., 54,563; Dr. Duncan Scott, 57,107; Dr. R. Seaver, 51,618; Select File Imaging Systems Inc., 48,546; Dr. H. Sepp, 81,828; Dr. R.S. Shearer, 46,650; Dr. Abe Shedletzky, 76,860; Shell Canada Products Limited, 2,014,269; Dr. Robert R. Sheppard, 48,013; Shuriken Distributors Inc., 126,299; Dr. David G. Sim, 74,817; Simcoe Hydro Electric Commission, 105,851; Sinclair Radio Laboratories Limited, 97,396; Dr. J. Skillman, 56,421; Softtech, 74,770; Southco Metal Services Inc., 47,620; Special Laboratories Limited, 49,497; Speedy Muffler King, 57,923; Springs Canada Inc., 196,091; Stan Cohn Produce Distributors, 69,463; Standard Auto Glass Limited, 145,098; Steen's Dairy Ltd., 54,158; Stelco Inc., 506,247; Stewarts Pharmacy, 79,932; Strano Food Service, 65,496; Stratford and District Association of Voluteers, 48,929; Streetlink, 105,791; Stroli's Strictly Kosher Foods, 113,293; Strongbar Industries Inc., 82,724; Sudbury Hydro, 88,950; Summit Food Distributors Inc., 148,509; Sunoco Inc., 515,429; Sunspun Food Service, 63,398; Superior Safety, 62,019; Susan's Variety, 44,754; Swish Maintenance Limited, 258,949; Systems for Research Corp., 198,644;
- T and R Sargent Farms Ltd., 44,982; T.A. Patterson and Associates, 283,795; Tandem Computers Canada Ltd., 3,702,200; Tannis Trading Inc., 51,601; Dr. J.R. Taylor, 44,688; Dr. M. Taylor, 55,121; Technical Assistance, 103,830; Tenex Data Corporation, 46,495; Dr. P.B. Tepperman, 60,045; Thomas Electronic Security, 69,902; Thorold Hydro Electric Commission, 127,321; Thunder Bay, City of, 52,954; Thunder Bay Hydro, 164,774; City of Thunder Bay Police Force, 114,127; Tie/Communications Canada Inc., 58,831; Timmins, City of, 49,707; Dr. V.E. Tooming, 90,110; Toronto Central Services, 85,759; Toronto, City of, 78,542; Toronto Hydro, 218,520; Toshiba of Canada Ltd., 767,011; Traditional Moving and Storage, 49,145; Treck/ Hall Photographics, 127,363; Triathlon Vehicle Leasing, 403,444; Tricell Sales and Marketing Ltd., 54,749; Trillium Footwear Co. Ltd., 888,403; Trinzic Corporation, 56,593; Trylon Manufacturing Co. Limited, 170,591;
- U.B.A. Trading Co. Ltd., 79,765; U.D.S. Leasing Inc., 75,355; Ultramar Canada Inc., 249,637; The Uniform Group Inc., 600,564; Union Gas Limited, 1,098,635; Unirisc, 56,846; Unisource Canada Inc., 156,071; United Co-Operatives of Ontario, 350,808;
- VOICCS, 64,080; VS Services Ltd., 557,730; Victrix Ltd., 49,390; Vistek Ltd., 300,035;

Walker Security Locksmith, 59,439; Dr. M.J. Walsh and Associates, 76,143; Ward and Patch Sports Ltd., 65,789; Waterloo, Regional Municipality of, 100,568; Waysagless Mattress Co. Inc., 526,718; Weber Architectural Products, 64,152; Wesco, 57,508; West End Variety, 55,321; Westburne Supply Ontario, 137,627; Weston Bakeries Limited, 186,769; Whitby Hydro Electric Commission, 44,178; William Holdsworth, 251,454; Wills Transfer Ltd., 194,412; Wilson Niblett Motors Ltd., 100,477; Windsor, The City of, 142,577; Windsor P.U.C., 52,025;

Xerox Canada Ltd, 568,842;

Y.M.C.A., 46,220;

I. Zucker, 116,344; Zymark Ltd., 77,609; Accounts under \$44,000-72,475,491.

Less: Recoveries from Other Ministries/Activities (\$8,968,195):

Community and Social Services, 119,085; Culture, Tourism and Recreation, 51,435; Health, 97,928; Management Board Secretariat, 803,606; Natural Resources, 512,894; Ontario Provincial Police, 5,694,000; Transportation, 1,599,959; Accounts under \$44,000—89,288.

Grants, Subsidies etc. (\$69,002,166):

Grants to Persons (\$73,156): Accounts under \$109,000-73,156.

Grants to Institutions (\$68,238,025):


Acord, 112,051; Aeguitas Inc., 500,603; Anishinabek Police Service, 112,380; Barrie and District Rape Crisis Line, 143,344; Bernadette McCann House for Women. 114.500: Carsa-Niagara Region Sexual Assault Centre, 392,579; Chatham/Kent Sexual Assault Centre, 311,787; Community Corrections of London, 1.095,288; Community Homes Ltd.—Eaglerock, 574.208: Community Resource Services—Halton, 638.349: Correctional Alternatives Kent, 128,179; Dawn Patrol Group Home-Newcombe House, 1,213,284; Dellcrest Children's Centre, 1,422,546; Drop-In Centre Kingston Inc., 457,671; Durhamcrest Community Resource, 559,831; Durhamdale Incorporated, 617,220; Family and Credit Counselling Service, 215,680; Fort Albany First Nation, 366,000; La Fraternité. 396,808; Galbraith Bail Residence, 439,419; Gifford Contract Homes Ltd., 1,504,656; Golden Opportunities Youth Residence, 1,401,115; Guelph/Wellington Women in Crisis, 296,556; Halton Rape Crisis Centre, 359,023; Henwood Homes, 485,883; The Hospital for Sick Children Foundation, 200,000; Ivik Youth Services Ontario Ltd., 578,325; Kairos Community Resource Centre, 698.742; Kenora Sexual Assault Centre, 217.419; Kingston Drop-In Centre, 483,778; Kitchener-Waterloo Sexual Assault Support Centre, 354,231; Leeds and Grenville Youth Custody Services, 426,368; London Youth Resource Centre, 131.325; MacMillan House, 500.826; Madeira House, 1.002.746; Maison Decision House, 368,688; Maison P C Bergeron House, 427,823; Mee-Quam Youth Residence, 646,179; Metropolitan Toronto, Municipality of, 535,188; Metropolitan Toronto Police, 460,387; Mohawk Council of Akwesasne, 367,344; Morton Youth Services, 590,100; Muskoka/ Parry Sound Coordinate, 136,017; Naomi's Family Resource Centre, 252,000; New Beginnings (Essex Co.), 1,249,607; Nickel Centre Residence for Girls, 273,311; Nipissing District Youth Employment, 704,684; Nishnawbe-Aski Nation, 383,267; Northern Youth Centre, 714,156; Onesimus Community Resource Centre, 488,990; Ontario Family Guidance Centre, 384,375; Ontario First Nations Police Commission, 168,000; Ontario Humane Society, 125,000; Operation Springboard, 2,738,487; Oshawa-Durham Rape Crisis Centre, 340.824; Ottawa Carleton Community Service Order Program, 228,623; Ottawa Rape Crisis Centre, 195,796; Peterborough Rape Crisis Centre, 243,637; Phoenix for Young Offenders Inc., 531,131; Phoenix Rising, 130,000; Pine Hill Youth Residence, 676,442; Portage Ontario, 2,127,904; Raoul Wallenberg Centres, 567,204; Rape Crisis Centre Timmins, 291,309; Ray of Hope Inc., 774,992; Reaching Out Inc., 191,763; Red Lake Indian Friendship Centre, 579.827; Renfrew County Sexual Assault Centre, 132,045; Revelations Group Homes Inc., 440,043; Robinson House Inc., 439,132; Roebuck Home,

545,743; St. Leonard's Home-Trenton Inc., 471,438; St. Leonard's Society, 1,939,199; St. Philip's Community Resource Centre, 168,641; St. Vincent de Paul Home, 469,750; Salvation Army, 7,540,516; Sexual Assault Centre Hamilton, 473,835; Sexual Assault Centre of Brant, 623,447; Sexual Assault Crisis Centre (Kingston) Inc., 651,905; Sexual Assault Support Centre Ottawa, 673,474; Sexual Assault/Rape Crisis Centre of Peel, 161,000; Stonehenge Therapeutic Community, 388,602; Street Haven at the Crossroads, 126,897; Sudbury Sexual Assault Crisis Centre, 382,036; Sudbury Youth Residential Centre, 708,226; T.A. Patterson and Associates, 209,320; Toronto Bail Program, 867,199; Toronto Rape Crisis Centre, 480,344; W.J. Stelmaschuk and Associates Ltd., 849,579; Wayside, 533,347; William Proudfoot House, 460,758; Dr. Bill Winogron, 109,656; Women's Centre (Grey and Bruce) Inc., 147,469; Women's Sexual Assault Helpline and Outreach Services, 365,000; Wycliffe Boothe House, 312,066; Y.M.C.A./Community Service Order Program, 231,610; Youth in Conflict with the Law, 151,257; Accounts under \$109,000—10,838,716.

Grants to Compensate for Municipal Taxation (\$690,985): Accounts under \$109,000—690,985.

Total Other Payments
Statutory (\$7,767,965)
Minister's Salary (\$30,357)
Hon. David Christopherson April 1, 1993 to March 31, 1994 30,357
Parliamentary Assistants' Salary (\$18,757)
George Mammoliti April 1, 1993 to March 31, 1994 9,378 Gord Mills April 1, 1993 to March 31, 1994 9,379
The Ministry of Treasury and Economics Act (\$7,596,924)
Sundry Payments
Hearings under the <i>Police Services Act</i> (\$80,213)
Sundry Payments
Payments under the Police Services Act (\$41,714)
Sundry Payments

Voted		
Salaries and Wages 7	20,655,969	
Employee Benefits 1	74,053,714	
Travelling Expenses	11,708,789	
	58,270,148	
Statutory		1,164,688,620 7,767,965
Total Expenditure, Ministry of the Solicitor General and Correctional Services .		\$1,172,456,585



MINISTRY OF TRANSPORTATION

Hon. Gilles Pouliot, Minister

DETAILS OF EXPENDITURE

Voted

Salaries and Wages (\$356,098,903)

Temporary Help Services (\$1,055,160):

Kelly Temporary Services, 71,085; Manpower Services Ltd. 117,096; Olsten Services, 47,140; PD Bureau England, 94,956; Pinstripe Personnel, 298,632; Management Board Secretariat, 151,246; Accounts under \$44,000–275,005.

Less: Recoveries from Other Ministries (\$405,686): Management Board Secretariat, 235,226; Accounts under \$44,000—170,460.

Employee Benefits (\$108,117,729)

- Payments for: Canada Pension Plan, 6,495,210; Dental Plan, 3,658,378; Employer Health Tax, 7,691,618; Group Life Insurance, 756,573; Long Term Income Protection Plan, 4,193,873; Public Service Pension Fund, 26,559,494; Supplementary Health and Hospital Plan, 4,189,608; Unemployment Insurance, 12,448,481; Unfunded Liability—Public Service Pension Fund, 10,960,996.
- Other Benefits: Attendance Gratuities, 6,904,980; Death Benefits, 66,802; Early Retirement Incentive, 9,902,241; Maternity Leave Allowances, 523,888; Severance Pay, 8,705,303.

Workers' Compensation Board, 5,189,726.

Less: Recoveries from Other Ministries (\$129,442) Accounts under \$44,000—\$129,442.

Travelling Expenses (\$14,759,322)

Hon G. Pouliot, 10,153; G.D. Dadamo, 3,533; G. Bisson, 2,061; G. Davies, 15,879;

- F.M. Adams, 18,369; R. Adams, 9,782; E.J. Aide, 11,651; P. Allore, 8,448; E.J. Armstrong, 10,847;
 R.D. Armstrong, 8,534; R. Atkinson, 10,059; R.H. Avery, 15,338;
- K.R. Bannerman, 13,880; D.F. Barnes, 9,869; D.E. Barr, 9,646; A.O. Beadle, 10,710; D.S. Beange, 13,848; T.C. Bellerose, 14,838; H.H. Benford, 9,291; G.L. Berry, 8,680; D. Bertolo, 9,615; V.A. Bertolo, 8,620; H.I. Bertrand, 8,562; Z.P. Biernaski, 11,511; J.R. Billing, 8,739; P. Birtley, 9,067; R.N. Black, 11,610; F.R. Blake, 16,505; W.J. Blommaert, 12,140; M.J. Boertien, 8,015; T.J. Bonaparte, 26,882; D.T. Bonnah, 12,722; M.L. Bonner, 8,380; N.R. Bonot, 11,059; M.S. Boomhour, 12,248; J.W. Booth, 9,471; M. Bosnick, 13,402; N.E. Bot, 8,856; R.S. Boulanger, 10,912; M.P. Brady, 8,635; C.A. Brown, 25,358; W.R. Brydges, 9,809; C.A. Budgell, 10,138; D.A. Budgeon, 20,097;
- D.W. Calder, 12,879; W.C. Caldwell, 29,971; D.E. Cameron, 17,096; R. Cameron, 8,152; A.R. Campbell, 9,729; A.J. Caputo, 20,685; L.M. Carbonneau, 8,970; D.F. Card, 15,638; N.J. Card, 11,610; C.W. Carl, 8,111; N.B. Carruthers, 10,344; W.G. Cassidy, 16,016; M.P. Cautillo, 13,595; L.A. Charlton, 10,113; L.W. Chartrand, 14,365; A.K. Chenier, 11,081; D.W. Clark, 11,350; S.M. Clark, 14,790; D.M. Clouthier, 9,351; F.J. Cole, 8,097; D.B. Collom, 9,263; D.G. Conyers, 10,497;

MINISTRY OF TRANSPORTATION — Continued

G.G. Cook, 9,376; R.W. Cook, 13,941; R.J. Cooper, 10,630; P.T. Courtney, 20,756; R. Covello, 8,450; J.B. Covey, 8,953; M.J. Culhane, 11,559;

- M. D'Orsay, 8,235; J.E. Daigneault, 12,170; G.C. Dales, 12,236; C. Danis, 24,705; B.R. Davidson, 12,933; E.H. De Jong, 8,407; M.B. Deacon, 8,703; C.M. Dean, 8,995; N.E. Denis, 9,167; R.D. Denison, 12,911; M.H. Desjardins, 9,992; K.T. Devooght, 12,284; W. DiFrancescantonio, 8,219; T.J. Dillon, 13,215; R. Dowd, 12,860; P.D. Driscoll, 9,697; G.J. Dudgeon, 10,924; R. Dunning, 11,017; T.J. Dwyer, 8,029; M. Dykalski, 9,097;
- G.J. Edwards, 8,254; R.J. Edwards, 9,186; J.B. Elliott, 8,468; W.R. Emlyn, 8,285; J.R. Ervine, 9,137;
 L.E. Esseltine, 11,017; M.A. Evans, 8,231; P.J. Evans, 14,630;
- J.L. Faas, 8,550; T. Fazio, 27,375; T.A. Ferguson, 9,988; R.M. Finner, 9,577; J.C. Fish, 8,432; D.P. Flegel, 14,835; G.J. Fletcher, 12,428; M.G. Forbes, 11,684; G.T. Forde, 8,716; P.A. Foster, 11,799; D.B. Freeman, 8,622; J.M. Freeman, 19,805; P.E. Furness, 10,143;
- F. Gaccione, 9,117; M.D. Gallagher, 9,066; A.A. Galloway, 8,862; W.J. Garrett, 13,026; R.S. Garside, 11,933; B.W. Gaston, 11,274; R.R. Gauthier, 10,472; G. Gera, 10,964; D.G. Gibbons, 10,337; R.A. Gibson, 9,782; R.A. Gignac, 9,180; D.J. Gillis, 22,961; J.R. Girard, 9,677; J.I. Giroux, 9,181; D.B. Glass, 13,201; G.M. Godin, 10,668; G.R. Gombola, 18,364; G.E. Greene, 8,132; M.P. Greenwood, 16,612; W.H. Greer, 8,429; G.E. Gregory, 9,549; T.A. Grimes, 15,722; D.W. Guscott, 24,222;
- D.S. Hamilton, 8,170; R.E. Hammond, 10,596; P.L. Hampel, 9,872; G.H. Handsley, 8,288; P.N. Harasemchuk, 16,771; M.D. Harmelink, 17,528; W.C. Harper, 10,605; D.E. Harrington, 15,631; R.L. Harter, 8,080; G.A. Headley, 8,604; E. Heilimo, 21,070; F.M. Hemstock, 11,533; C.I. Hernden, 9,909; G. Heti, 13,513; D. Hill, 8,983; C.M. Hilsden, 19,220; L.D. Hodgkinson, 15,559; W.G. Hooke, 19,276;
- Q.M. Islam, 8,759;
- R. Jaikaran, 8,311; J.M. Jamieson, 13,309; K. Johnson, 9,092; J.D. Johnston, 8,461; K.F. Jonasson, 12,227; T.M. Julian, 9,136;
- B.H. Karel, 12,682; T.J. Kazmierowski, 8,555; R.J. Keech, 10,928; R.C. Kellar, 8,978; M.L. Kelly, 9,120;
 G.W. Kerhanovich, 8,420; M.A. Khan, 11,801; C. Kidd, 12,002; A.L. Killian, 11,495; R.B. King, 16,658; R.H. Kittle, 8,875; B.G. Knight, 13,685; W.R. Knowlton, 8,137; D. Koolhaas, 9,626; R.J. Krisciunas, 13,655; V. Kyllonen, 11,854;
- H.D. Lafave, 15,906; D.D. Lambe, 12,569; L. Lambert, 32,101; B.C. Lane, 12,225; I. Lang, 8,476; T.J. Langlois, 10,484; R. Lauricella, 17,116; R.M. Lauzon, 16,121; J.D. Lee, 12,225; B.E. Letang, 8,482; D. Levanto, 20,781; D.C. Levere, 8,391; C.E. Louiseize, 9,919; G. Low, 18,007; F.S. Lucente, 8,390; K.B. Ludlow, 15,377;
- A.W. MacArthur, 9,177; D.A. MacDonald, 13,325; D.J. MacDonald, 11,169; P.A. MacLennan, 14,803;
 T.R. MacMichael, 12,568; R. Maisonneuve, 9,275; S. Maki, 24,611; G.C. Malcolm, 9,071; M.R. Maltais, 8,677; D.G. Manning, 16,527; R. Mantha, 8,401; R. Maracle, 9,470; N.H. Mathon, 19,063;
 D.R. Mawhinney, 8,106; R.J. McArthur, 10,144; J.R. McCauley, 9,114; P.S. McIsaac, 12,174; D.G. McKay, 8,086; M. McKay, 9,660; M.H. McKay, 13,264; M.M. McKinlay, 13,689; R.J. McLean, 15,763; W.W. Mersereau, 13,245; R.W. Middleton, 9,859; T.H. Mills, 9,676; D.J. Miln, 13,175; C.R. Moore, 9,728; R.F. Moore, 11,343; G.W. Moorhouse, 8,705; D.G. Morin, 13,931; B. Morton, 12,925; M.A. Mulvihill, 9,756; G.J. Munroe, 22,040; J.H. Munroe, 11,665; D.J. Murray, 8,583; G.M. Murray, 8,050; M.M. Muscat, 12,091;
- I.G. Neil, 10,783; M.J. Neilson, 10,244; W.W. Newton, 8,919; G.E. Norman, 17,002;

222

MINISTRY OF TRANSPORTATION — Continued

- H.W. O'Brien, 9,661; M.A. O'Malley, 17,870; P. O'Shaughnessy, 8,073; P.G. O'Shaughnessy, 9,027;
 J.W. Oddson, 17,579; R.B. Oddson, 9,600; W. Oostenbrug, 8,800; J.H. Orr, 9,633; J.C. Osmond, 8,712; P.M. Otway, 11,667;
- R. Parisee, 18,275; G.M. Parker, 10,056; M.E. Pearsall, 20,282; T.A. Pearson, 8,635; D.E. Peebles, 8,147; T.W. Pepper, 15,936; P. Piwniuk, 10,048; T. Pocock, 24,051; B. Poole, 10,706; B. Porter, 12,422; C.E. Pritchard, 8,875; R. Puccini, 10,004; P.E. Pyne, 20,355;
- S.C.J. Radbone, 11,529; M.J. Reddick, 9,690; G.D. Reid, 8,186; F. Reynolds, 12,381; M.M. Rhodes, 16,116; W.G. Richardson, 14,081; G.S. Rideout, 9,412; O.G. Ritchie, 8,234; D.J. Robbins, 20,865; C.A. Rogers, 8,546; A.A. Roldan, 13,214; W.E. Rosamond, 8,166; K. Rosenberg, 12,176; D.B. Rothwell, 9,788; S. Rouble, 8,831; M.A. Roy, 10,115; G.P. Ryan, 16,627;
- P.R. Sararas, 8,032; J.R. Sauerzopf, 12,633; R.J. Schebesch, 9,030; G.P. Scholar, 10,560; T.W. Sefton, 8,537; B.A. Settee, 11,062; C. Shaw, 10,325; R.D. Shillinglaw, 8,227; J.L. Sidifall, 11,378; S. Skelton, 22,725; S.G. Skinner, 21,731; P.M. Slater, 8,137; J.D. Smith, 29,752; A.M. Snider, 9,359; D.E. Sovereign, 8,922; A.J. Sparks, 8,428; B.J. Speedie, 8,124; J.E. Sprenkle, 19,414; B.R. Spyrka, 18,088; M. St. Hilaire, 9,948; I.A. Steblynsky, 8,607; M.B. Steele, 10,303; R.D. Stephenson, 17,241; W.R. Stephenson, 17,206; P.J. Steuernol, 8,976; J.E. Stewart, 11,804; K.M. Stewart, 13,425; S.A. Stoddard, 12,386; B.C. Stonehouse, 10,944; R.J. Strasters, 9,099; J. Stringer, 12,516; S.O. Sweezey, 15,221; H. Szumowski, 15,564;
- J.F. Taylor, 15,596; R. Taylor, 9,720; R.A. Taylor, 8,349; C. Thibeault, 11,336; B.E. Tholberg, 14,356;
 K.H. Tosberg, 18,065; C.L. Tracey, 12,198; G.L. Trudel, 13,595; D.N. Tryon, 8,885; T. Tuinstra, 16,133; M. Tymeczko, 8,239;
- R. Van Veen, 19,457; P. Vecchio, 9,622; E.M. Viikeri, 10,304; H.C. Villneff, 9,500; J.C. Vincent, 10,571;
- Wallace, 11,459; E. Warren, 12,598; P.A. Waterman, 8,420; B.D. Watterson, 11,579; W.C. Wenstrom, 8,274; D.W. Wheeldon, 11,830; J.G. Whitley, 13,647; R.J. Willett, 8,061; A.M. Willie, 9,143; M.A. Wilson, 8,149; R. Winberg, 8,899; W.D. Winkworth, 9,943; M.E. Wolkowicz, 10,066; W.J. Wright, 13,317; R.C. Wycliffe, 12,706;

S.W. Young, 8,725;

G.P. Zubyk, 9,017;

Accounts under \$8,000-10,673,261.

Other Payments (\$1,801,593,310)

Material, Supplies, etc. (\$603,426,178):

A and M Truck Parts Ltd., 58,615; A. Tremblay Contracting Ltd., 66,424; ABT Associates of Canada, 45,491; ADI Ltd., 128,922; A.J. Braun Manufacturing Ltd., 241, 255; A.J. Ross Anderson Enterprises, 228,486; A.M. Roofing Systems Inc., 51, 738; Abacus Computers, 3,773,635; Abitibi-Price Inc., 104,599; Ace Auto Leasing Ltd., 116,185; Ace Contracting, 76,338; Acklands Ltd., 164,456; Agri-Urban Design Build Contractors, 53,178; Ainley Graham and Associates Ltd., 379,582; Ainsworth Electric Co. Ltd., 769,191; Airlane Motor Hotel, 47,497; Airtel, 54,922; Ajax, Town of, 143,112; Akzo Salt Ltd., 2,922,349; Alan Brown Trucking, 94,708; Alex MacIntyre and Associates Ltd., 95,429; Allan G. Cook Ltd., 11,562,712; Allied Construction Corp., 928,091; Allseating Corp., 81,604; Almag Aluminum Ltd., 75,827; Alpine Graphic Productions Ltd., 118,368; Altec Industries Ltd., 349,011; Alumi Bunk Corp., 46,116; Darcy Gerald and Sandra Louise Alyea, 163,057; Amari Metals Inc., 76,477; Ameron Canada Inc., 82,342; Anachemia Solvents, 134,084; Anchor Textiles, 119,732; Andaman Construction Ltd., 47,413; And-Son Contracting and Gravel Enterprises Inc., 56,701; Angus Reid Group, 158,104; Apple Canada Inc., 75,283; Archer Truck Services Ltd., 48,412; Archy Greco Paving, 168,060; Arctic Pure Water Distillers, 57,657; Arie Shenkar and Associates Inc.,

MINISTRY OF TRANSPORTATION — Continued

121,998; Arkona Machine Shop Inc., 60,105; Armbro Construction Ltd., 35,564,257; Armitage Construction Co. Ltd., 327,562; Armtec Inc., 173,488; Atkinson Tremblay and Associates Inc., 141,879; Atkinson's Service Garage (Dorion) Ltd., 220,628; Atlantic Industries Canada Ltd., 121,257; Auto-Trol Technology Canada Ltd., 1,637,221; Avant Litho Graphics, 413,314;

- B and C Haulage (Bushell), 71,968; B and F Shier Contractors Ltd., 471,529; B. Thomas Bulldozing Inc., 79,344; BIW Cable Systems Inc., 90,491; B.M. Ross and Associates Ltd., 193,291; BNR Equipment Ltd., 52,394; B.R. Fulton Construction Ltd., 60,244; Baka Communications Inc., 49,529; Baltimore Developments and Services Ltd., 78,856; Bank of Nova Scotia, 83,507; Bar/20 Towing and Recovery, 76,686; Barricade Traffic Services Inc., 114,876; Barrie, City of, 91,018; Barton Auto Parts Ltd., 53,870; Barwick Service, 53,301; The Base Mapping Co. Ltd., 99,376; Basic Technologies Corp., 56,743; Bay Blasting, 206,694; Bay Consulting Group, 76,075; Bayview Excavating, 78,955; B. Beauchamp, 53,682; Beauparlant Trucking Ltd., 181,891; Beaver Foods Ltd., 49,257; Beaver Road Builders Ltd., 442,220; Beckett Enterprises, 93,611; Behan Construction Ltd., 50,898; Belanger Construction (1981) Inc., 2,476,174; Bell and Howell Ltd., 115,989; Bell Canada, 6,320,616; Bell-4 Contracting, 177,124; Claude Bellaire, 92,280; Belor Construction Ltd., 598,191; John Bennett, 114.957; Bennett Paving and Materials Ltd., 132.708; Berdan Paving Ltd., 64.906; Bernard Rochfort Ltd., 63,039; Bernt Gilbertson Enterprises Ltd., 1,964,997; Bill Creed Grading Ltd., 97,151; Bill's Load and Go, 45,199; Black and McDonald Ltd., 570,761; Wayne Blackstock, 93,232; Blackwood Hodge Equipment Ltd., 192,434; Earl N. Blane, 85,261; Blast Away, 103,560; Blue Lake Construction Ltd., 65,667; Bot Construction Canada Ltd., 26,409,003; Bothwell-Accurate Co. Ltd., 93,612; R. Boucher, 72,875; Boudreau Trucking, 52,700; W.D. Bradford, 62,929; Bramalea Fence Ltd., 119,251; Brampton, City of, 86,129; Brampton Hydro Electric Commission, 314,224; Brant, Township of, 127,763; Brantford, City of, 90,706; Bray-Ball and Associates Ltd., 55,251; Allan Breedon, 93,020; Bre-Ex Ltd. London, 2,687,016; Bre-Haul Trucking Ltd., 320,491; Brennan Paving and Construction Ltd., 3,837,892; Bridgecon Construction Ltd., 5,130,896; Brink's Canada Ltd., 73,202; Dale Brooks, 164,655; Tom Brophy, 97,438; Brousseau Contracting Ltd., 129,090; Bruman Leasing Ltd., 248,182; Bruno's Contracting Ltd., 9,294,127; Bryker Data Systems Ltd., 269,405; Buchanan Forest Products Ltd., 90,358; Murray Buckwalt, 66,786; Bulk-Store Structures Ltd., 49,328; Burlington, City of, 344,280; Burlington Hydro, 277,924; William Bushell, 65,916;
- C and D Systems, 91,119; C. Doney Construction, 221,831; C.A. Clarmo Cartage, 107,989; CAD Resource Centre, 313,406; C.B. Non-Destructive Testing Limited, 44,396; C.C. Parker Consultants Ltd., 1,487,700; C.C. Poulin Equipment Ltd., 97,542; CCL Label, 1,086,856; C.H. Heist Ltd., 1,435,578; C.H. Pearson and Son Excavating and Haulage Ltd., 87,197; C.M. Inc., 175,071; CN North America, 722,907; C.P. Express and Transport, 76,167; C.R.L. Campbell Bros. Construction Ltd., 77,243; Leona Cain, 82,300; Caledon, Town of, 44,094; Camacon Construction Ltd., 98,563; Camaro Enterprises Ltd., 10,125,680; Camroy Construction Ltd., 227,188; Canada Culvert and Metal Products Ltd., 80,829; Canada Post Corp., 2,629,344; Canadian Broadcasting Corp., 55,800; Canadian Door Doctor and Construction Ltd., 90,450; Canadian Highways International Corp., 1,500,000; Canadian National Railways, 258,977; Canadian Pacific Ltd., 442,772; Canadian Salt Co. Ltd., 10,494,239; Canadian Scale Co. Ltd., 122,397; Canadian Tire Acceptance Ltd., 64,134; Canor 520710 Ontario Ltd., 48,553; Cansult Group Ltd., 90,484; Cantel Inc., 191,822; Capital Paving Inc., 2,110,943; Captain Developments Ltd., 773,940; Carleton University, 137,402; Carlson Contracting 900326 Ontario Inc., 241,695; Carlyle Construction Ltd., 132,902; Carnegie Plumbing and Heating Ltd., 72,705; Carrier Truck Centre Inc., 52,911; Cartier Construction Inc., 598,621; Cartologix Corporation, 113,895; Cascone Construction Ltd., 76,950; Case Power and Equipment, 115,047; Cashway Building Centres, 115,615; Cayuga Materials and Construction Co. Ltd., 920,431; Cecil Hawkins Haulage, 104,230; Cellnet Canada, 65,055; Centra Gas Ontario Inc., 515,319; Central Canada Potash Inc., 740,274; Chamney Equipment Rental, 102,295; Champion Road Machinery Sales Ltd., 893,924; Gorden Chapman, 127,041; Debra Chartier, 45,541; Chartwell I.R.M. Inc., 129,008; Cheadle Johnson Shanks Maclvor, 652,632; Frank Chisholm, 45,490; Chum Limited, 418,005; Ch2m Hill Engineering Ltd., 55,711; Circle Construction Co. Ltd., 715,031; Circle P. Paving Ltd., 54,845; Clara Industrial Services Ltd.,

256,257; Claude Abraham Trucking, 63,572; Claude Villeneuve Co. Ltd., 1,000,966; Clemmer Industries Ltd., 167,338; Cliftondale Construction Co. Ltd., 117,652; Coastal Steel Construction Ltd., 134,304; Cochrane P.U.C., 74,661; Coco Paving Inc., 259,406; Cole Business Furniture, 46,493; Cole Sherman, 2,079,217; Com Car Owner-Operators Association, 47,695; Commercial Spring and Tool Co. Ltd., 176,588; Community Expansion Inc., 103,147; Community Well Drilling, 65,418; Compton Shewchuk MacDonell and Ormiston, 180,943; Compugen Systems Ltd., 703,896; Computer Media Group, 92,206; Con-Drain Co. (1983) Ltd., 1,996,327; Concord Prefab Inc., 183,975; William Conley, 52,768; Le Consortium Hauts, 65,641; Constance Consultants Ltd., 75,778; Construction Control Ltd., 128,164; Consumers Gas Systems, 188,375; Continental Computers, 65,805; Cooper Lighting, 72,625; Coopers and Lybrand Consulting Group, 124,428; Corbett and Young Inc., 93,401; Cornell Construction (1971) Ltd., 435,632; Cornwall Gravel Co. Ltd., 2,952,528; Leonard Coughlin, 60,912; Francis H. Courtney, 45,082; Basil Cox, 78,075; Cox Construction Ltd., 6,177,564; Jeff Cox, 123,464; E.W. Craig, 53,127; Credit River Centre Inc., 86,973; Croft Sand-Gravel Contracting Inc., 67,175; Cross-Canada Electric Products Ltd., 95,444; Crowntek Business Centres Inc., 50,859; Craig and Kathleen Crozier, 121,621; Cruickshank Construction Ltd., 8,902,769; Culligan Water Conditioning, 185,421; Cumming Cockburn Ltd., 277,447; Cummins Ontario Inc., 120,445;

- D. and D. Contracting, 46,389; D. Crupi and Sons Ltd., 1,185,302; D. Lamothe Northern (1991) Ltd., 2,853,370; D. MacMillan Excavating, 45,506; D.F. Elliot Consulting Engineers Ltd., 179,543; D.M. Wills Associates Ltd., 312,082; D.R. Poulton and Assoc., 383,530; DRT Systems International, 100,000; DS-Lea Associates Ltd., 601,529; Dagmar Construction Inc., 2,612,989; Dale Intermediaries Ltd., 3,218,223; Data Business Forms, 404,423; Data List, 47,894; Dave's Trucking and Contracting, 51,974; David Brown Construction Ltd., 253,272; Dean's Plumbing, 89,878; Delcan Corp., 3,157,575; Delmar Contracting Ltd., 45,594; Deloitte and Touche, 152,247; Denjon Construction Ltd., 148,285; Dennis Robinson Ltd., 58,721; Dennis Walters Trucking, 68,238; Diamond Stonebridge Contracting, 2,510,418; Dibblee Construction Ltd., 8,268,504; Bill Dickert, 56,858; Dickey-John Canada Inc., 58,971; Digital Equipment of Canada Ltd., 208,200; Dillon Consulting Engineers, 409,854; Ditmars Enterprises Ltd., 209,760; Dokis Indian Reserve, 50,176; Dominion Soil Investigation Inc., 72,260; Don Eadie Construction Ltd., 61,917; Don Lipsit Trucking Ltd., 130,997; Donegan's Haulage and Ready-Mix Ltd., 401,540; Donevan Fleischmann Petrich Ltd., 93,919; Donron Holdings, 80,481; Harvey Dool, 106,719; Doug Kelly Excavating, 46,917; Doughty Aggregates (Peterborough) Ltd., 191,559; Ivan Dowdall, 57,089; Drain Bros. Excavating Ltd., 57,969; Du Toit Allsopp Hillier, 64,645; Dudman Construction (1980) Ltd., 145,921; Dufferin Construction Co. of St Lawrence Cement Inc., 41,525,216; Duncan Contracting Inc., 145,246; Duncor Enterprises Inc., 180,521; Dunn Paving Ltd., 939,782; Dunning Paving Ltd., 75,418; Dupont Canada Inc., 48,209; Dupont Painting Contracting Ltd., 227,281; Durham, Regional Municipality of, 2,955,209; Dynapac Ltd., 50,776;
- E. and E. Seegmiller Ltd., 13,006,989; E. and W. Blane Trucking and Excavating Ltd., 132,989;
 E.B. Eddy Forest Products Ltd., 121,293; E.C. King Contracting, 1,256,242; E.D. Kennedy Moving and Storage, 74,916; Earl V. Marquardt and Sons Ltd., 196,684; Eastern Engineering Group, 174,552; Eastwest Tractor Inc., 53,185; Eberly Trucking Ltd., 57,101; Econo Excavating and Paving Ltd., 993,135; Econolite Canada Inc., 141,275; Ed Seguin and Son Ltd., 44,722; Ed's Landscaping (Kenora) Ltd., 50,046; Editcomm Inc., 69,940; Patrick and Roberta Edwards, 58,645; Electro-Tech Controls Co. London Ltd., 54,413; Elirpa Construction and Materials Ltd., 51,554; Robert D. Ellwood, 57,605; Ellwood Robinson Construction Ltd., 429,959; Elmford Construction Co. Ltd., 5,920,030; Emergi-Lite Landmark, 244,498; Engel and Townsend, 148,039; Entex Door Systems, 56,933; Entra Consultants Inc., 158,280; Environmental Systems Research Institute Canada, 61,100; Equipment Sales and Service (1968) Ltd., 185,457; Ernst and Young Case Technologies, 79,387; Essa, Township of, 138,093; Esso Petroleum Canada, 584,941; Ethier Sand and Gravel Ltd., 124,508; Etobicoke, City of, 239,652; Etobicoke Hydro, 368,403; Evans Contracting Ltd., 2,300,501; Every Home For Christ International, 248,490; Extrudex Aluminum Ltd., 72,179;

- F.C. Hammond Well Drilling Ltd., 64,680; F.J. Reinders and Associates Canada Ltd., 233,488; F.P. Labour Consultant Services, 98,134; Facca Construction Co. Ltd., 190,436; Falcon Communications Ltd., 74,502; Fasken Campbell Godfrey, 2,175,917; Faulkner Well Drilling Co. Ltd., 74,529; Fenco MacLaren Inc., 3,106,856; Ferguson Sand and Gravel Ltd., 158,893; Fermar Asphalt Ltd., 611,748; Fermar Paving Ltd., 6,936,073; Ferpac Paving Inc., 154,936; Fifth Dimension, 70,229; Filion Wakely and Thorup, 64,528; Finn's Trucking, 50,693; Flamborough, Town of, 44,280; Fleet Technology Ltd., 44,892; Fleischauer Landscaping Ltd., 89,013; Flex-O-Lite Ltd., 529,408; Ted Foisy, 56,230; Folio Instruments Inc., 76,341; Ford Motor Company of Canada Ltd., 1,118,691; Martin Foreman, 46,990; Forest City Communications, 44,683; Fort Garry Industries Ltd., 47,837; Fort Hope Indian Band Co-op Inc., 56,007; Fort Ignition Ltd., 57,244; Fort Severn Indian Band, 81,225; Fortran Traffic Systems Ltd., 130,751; Fowler Construction Co. Ltd., 9,111,404; Frank Moore Roofing Ltd., 66,138; E. Franzese, 57,282; Fred E. Prior and Sons Ltd., 392,073; Fred Palson Contracting Ltd., 47,307; Freedom Motors, 50,000; Freeman Rodgers Battaglia Inc., 233,839; Frink Environmental Inc., 58,690; Fujitsu Systems Business Inc., 218,475;
- G. and A. Logging Ltd., 53,638; G. and A. Maray Construction, 2,499,603; G. Guizzetti Investments Ltd., 1,461,794; G. Hart and Sons Well Drilling Ltd., 235,583; G. Steele Haulage, 287,869; G. Tari Ltd., 340,056; G. Williams Paving Ltd., 52,260; G.B. Meiler Excavating Ltd., 57,798; G.C. Duke Equipment Ltd., 138,749; G.E. Crandell Construction Ltd., 183,424; G.E. Hamilton Technology Services, 82,687; G.J. Raney Ltd. and Raney Construction Ltd., 111,058; G.J.W. Graphic Services Ltd., 51,811; G.M. Sernas and Associates, 74,213; GNX-Gest Network Xpertise Inc., 154,798; GSI International Consulting Group, 179,934; Gamble Bus and Construction Co. Ltd., 1,760,962; Gamsby and Mannerow Ltd., 60,778; Ganner Transportation, 55,574; Garnet Roy House, 57,339; Garry C. Martin Ltd., 67,633; Gary Falconer Transport Ltd., 47,660; Gateway Pumps Ltd., 126,009; Gateway Well Drilling Co. Ltd., 381,902; Gazzola Paving Ltd., 444,745; Dale Gemmill, 51,975; General Chemical Canada Ltd., 1,366,817; General Motors of Canada Ltd., 1,592,926; Geo Canada, 100,646; George O. Hill Supply Ltd., 193,915; George Radford Construction Ltd., 138,124; George Wimpey Canada Ltd., 4,117,159; Georgian College of Applied Arts and Technology, 201,145; Gerald Finlay Construction Ltd., 368,022; Geraldton, Town of, 323,517; Gesmec Inc. Consulting Engineers, 80,205; Gibson Asphalt Bonding, 107,625; Giffels Associates Ltd., 676,212; Gill's Trucking, 49,523; Glenarin Acres Ltd., 50,640; Glengarry Aggregates and Concrete, 286,850; Gloucester Hydro, 145,921; Golder and Associates, 511,537; Goodman and Goodman, 360.879; Goodyear Canada Inc., 710,335; Gordner Construction Ltd., 136,848; Gorden Stewart Trucking, 150,317; Gorden Tysoski and Son Ltd., 48,689; Gordon Barr Ltd., 111,184; Lloyd James and Jolanda Patricia Gordon, 138,585; Gore and Storrie Ltd., 158,393; Gormley Aggregates Ltd., 73,063; Graco Canada Inc., 60,320; Graham Bros. Construction Ltd., 8,867,399; Grand and Toy Ltd., 135,826; Grand River Conservation Authority, 109,248; Grange W. Elliot Ltd., 71,669; Grant Paving and Materials Ltd., 8,445,035; Grascan Construction Ltd., 2,327,942; Graydex Ottawa Inc., 67,615; Great Lakes Power Ltd., 92,696; Greer Galloway and Associates Ltd., 1,359,609; Gregg and Edens Ltd., 118,441; Grexton Construction Ltd., 79,548; Grubshack, 57,747; Guido Padovani Painting Contracting Ltd., 145,127; Guild Electric Ltd., 496,988; Guillevin International Inc., 129,295; Gull Bay First Nation, 68,750;
- H. and R. Noble Construction Ltd., 212,976; H. Heyink Excavating, 197,511; H. Kerr Construction Ltd., 3,380,100; H. St. Amant and Sons Construction, 160,781; H. Sutcliffe Ltd., 74,661; H.E. Brown Supply Co. Ltd., 94,234; H.J. Brooks Contracting Ltd., 656,527; Hacquoil Construction Ltd., 244,584; Hald W. Robinson Haulage, 60,934; Hamilton, City of, 60,074; Hamilton Hydro Electric System, 123,832; Hamilton Video and Sound Ltd., 224,970; Hamilton-Wentworth, Regional Municipality of, 1,391,764; Hamker Trucking, 76,627; Hard Rock Paving Co. Ltd., 3,612,455; Michael Steven Harkins, 105,991; Williard G. Harnard, 61,650; Harnden and King Construction Ltd., 316,209; Harold Sutherland Construction, 223,740; Harrison-Muir Ltd., 375,584; J. Hartviksen, 172,711; Hatch Associates Ltd., 389,379; Haworth Inc., 103,007; C.R. Hayes, 53,701; Willard Hayes, 64,795; Hayland Ltd., 134,120; Heddle Marine Service Inc., 110,056; Heikki Lampi Sand and Gravel Ltd., 88,418; Helmer Pedersen Construction, 59,046;

Hembruff and Dambrowitz Ltd., 45,658; Henry's Excavating Ltd., 317,641; Hermans Building Centres, 48,757; Keith Hern, 99,312; Hewitt Hewitt Nesbitt Reid, 66,905; Hierons Construction, 78,860; Highland Communication Systems Ltd., 133,240; Andrew Hinshelwood, 348,047; Francis Robert Hodder and Donna Mikeluk, 84,025; Lulu Mae Hodgins, 54,597; Holophane Canada Inc., 247,348; Robert and Linda Honey, 59,846; Hoskin Scientific Ltd., 103,338; Howard Johnson Plaza, 110,212; Tom Huggard, 57,491; Hugh Munro Construction Ltd., 1,082,349; Hughson Fencing and Guide Rail, 51,597; Ivor Hulmes, 64,098; Hulton's Construction, 69,546; Human Factors North, 83,740; Humber College of Applied Arts and Technology, 102,075; Huntington Sand and Gravel, 324,736; Huron Construction Co. Ltd., 4,575,578; Huron Gravel Ltd., 84,591; Hutchinson Smiley Ltd., 198,007; Hydra-Dyne Industrial Cleaning Service Ltd., 69,639; Hydrospec, 88,428;

- IBI Group, 1,777,277; IBIS Products Ltd., 759,190; IBM Canada Ltd., 5,091,481; ICG Propane Inc., 307,562; Ideal Metals and Alloys of Canada Inc., 45,094; Imperial Oil Ltd., 519,209; Industrial Cladding Ltd., 56,650; Infinity Technologies Inc., 46,418; Information Systems Management Corp., 47,304; Inmac Inc., 44,383; Innovative Building Products Inc., 164,091; Inspec-Sol (Ontario) Ltd., 148,134; Inter-City Papers Ltd., 282,913; Intercity Ford Sales Ltd., 50,266; Intergrated Real Time Solutions Inc., 111,175; International Road Federation, 1,098,826; Intrex Traffic Control Products Inc., 109,714; Glenna M. Ireland, 91,950; J. Chris Ireland, 54,995; Mark O. Irwin, 44,589; Ivan Denning and Sons Enterprises Ltd., 182,487;
- J. and S. Construction Ltd., 158,282; J. Provost Contracting Ltd., 110,125; J.A. Robbins Construction Co. Ltd., 167,524; J-Aar Excavating Ltd., 682,556; J.D. Barnes Surveyors, 368,886; J.F. Kitching and Son Ltd., 185,596; J.H. Minet (Canada) Inc., 156,336; J.K. Young Co. Ltd., 70,059; J.L. Richards and Associates Ltd., 282,701; J.S. Sigfusson and Sons Ltd., 58,778; J.T. and T. Contracting, 52,300; Jackal Trades Inc., 245,213; Jacques Whitford Ltd., 83,178; James Dick Construction Ltd., 164,787; James Edward Griffin Ltd., 121,100; James Landscaping Co. Ltd., 133,158; James Murray Construction Ltd., 888,474; Charles Jean, 51,536; Jean Parent Transport Ltd., 64,115; G. Jewell, 63,617; Jim Nichols Trucking Ltd., 107,931; Jim Rennison Well Drilling Ltd., 211,742; Joe Johnson Equipment Inc., 95,652; John Eek and Sons Ltd., 399,224; John Emery Geotechnical Engineering Ltd., 216,278; Johnston Bros. (Bothwell) Ltd., 55,286; O. Jones, 117,435; Joseph Nychuk Trucking Ltd., 53,526;
- K. Mulrooney Trucking Ltd., 62,629; K. Tysoski and Sons Ltd., 86,968; K.J. Beamish Construction Co. Ltd., 6,345,054; KLD Construction Ltd., 370,586; K.T. Lacarte Construction Ltd., 125,279; Kam Motors Ltd., 63,322; Kare-Mor Enterprise Co. Ltd., 51,357; Karhi Contracting, 71,003; Keewach-Ete-Min Corp., 44,906; Keewaywin First Nation, 130,688; Ken Jackson Construction Ltd., 44,390; Kenabeek Contractors Ltd., 102,569; Edward Kennard, 109,296; Kentucky, State of, 190,696; Willian Alan and Beverley Annabelle Kerr, 351,573; Kimberly Clark of Canada Ltd., 127,000; King Paving and Materials Ltd., 6,769,839; King, Township of, 77,830; Kingston P.U.C., 149,916; Kingston, Township of, 572,236; Kingston Truck Centre Ltd., 61,798; Kirby Bros. Sand and Gravel Ltd., 49,122; Kitchener, City of, 50,526; Kitchener-Wilmot Hydro, 144,781; Kizell Enterprises Ltd., 50,341; Knoll North America Corp., 148,991; Garnet Knott, 66,860; Kodak Canada Inc., 204,634; L. Komulainen, 58,512; Konica Business Machines Ltd., 116,779; Kostuch Engineering Ltd., 353,083; Kresin Engineering and Planning Ltd., 317,060; Krown Rust Control Centre, 47,413; Kubota Metal Corp., 91,157; Kupper Contracting Ltd., 114,589;
- L.J. Pecarski Ltd., 176,098; L.V. Vickery Ltd., 85,552; Labelcraft Products Ltd., 239,611; H.J. Labrash, 118,540; Lacarte Inc., 204,126; Lafrentz Road Services Ltd., 410,462; L.J. Lahn, 44,446; Laidlaw Waste Systems Ltd., 84,391; Paul Lamb, 89,470; Lambert Trucking, 225,446; John Lamont, 83,958; Lancaster Datamark, 160,826; Landseaair, 44,426; Lauzon Landscaping Ltd., 90,683; Marjorie Lavalle, 68,693; Michael Lavallee, 65,138; Noel Lavoie, 104,748; R. Law, 75,241; Law Securities Ltd., 275,000; Leach Bros. Trucking, 70,716; Lebrun Northern Contracting Ltd., 1,764,158; Leeds and Grenville, County of, 211,443; Leica Canada Inc., 333,138; Leo Alarie and Sons Ltd., 1,865,424; Leon Collins Trucking Ltd., 168,460; Leroux and Freres Engineering Ltd., 102,068; Leroy Construction, 265,221; Letco Ltd.,

519,508; Darcy Leveille, 215,691; David Leveille, 78,146; Levesque Plywood Ltd., 191,770; Leway Sand and Gravel, 76,580; Lift Non-Profit Housing of London Inc., 146,000; C. Lindquist, 54,219; L. Linklater, 66,467; Robert and Judy Lintott, 107,800; Liqui-Force Services, 120,254; Lloyd Boyce Paving Inc., 57,775; Lloyd Contracting Collingwood Ontario Ltd., 99,437; Logical Design Inc., 57,534; London Machinery Inc., 227,631; London Pest Control Ltd., 53,390; Looby Construction Ltd., 1,680,002; Lou Parsons and Associates, 65,581; Lovas and Patterson Inc., 44,507; Lucenti Rivard and Orlando, 111,643;

- M. Koostachin and Sons (1976) Ltd., 72,819; M.J. Labelle Co. Ltd., 945,379; M.L. Computer Consultants, 52,417; M.M. Dillon Ltd., 2,554,554; M.R. Dunn Management Co. Ltd., 5,791,156; MSC Electronics Ltd., 46,011; MSO Construction and T.J. Pounder (Ontario) Ltd., 1,934,415; MacInnes Ltd. General Contractor, 1,687,154; Monty MacIntyre, 257,304; MacIsaac Mining and Tunnelling Co., 87,739; MacKlaim Construction Ltd., 58,510; Dorothy MacLennan, 187,485; Malone's Soil Samples Co. Ltd., 90,674; Malyon's Excavation Ltd., 50.351: Mamow Community Services Corp., 265,323; Man-Co Construction Ltd., 3.046,424; Manitoba, Province of, 394,982; Manitoulin Transport, 53,382; Maray Construction, 416,764; Marcom Computer Services Ltd., 72,793; Marine Consultants and Designers Canada Ltd., 104,217; Markham Hydro Electric Commission, 241,454; Markham, Town of, 157,173; Marsh Engineering Ltd., 196,857; Marshall Macklin Monaghan Ltd., 1,226,395; Martin G. Lautaoja Construction Ltd., 95,725; Merle D. Martin, 132,709; Maskell De Haan Ltd., 96,924: Masotti Construction Co. Inc., 556,103; Master Soil Investigations Ltd., 71,557; Matrix Media, 132,404; McAsphalt Industries Ltd., 509,459; McClymont and Rak Engineers Inc., 80,582; D.J. McConville, 64,862; David McConville, 80,304; McCormick Rankin and Associates Ltd., 4,307,817; McCutcheon Business Forms Ltd., 93,463; McElhanney Geosurveys Ltd., 73,376; McIver Enterprises, 214,346; McKeil Marine Ltd., 84,100; McKendry Quarries Ltd., 80,523; McKenzie Bros. (Guelph) Ltd., 65,054; McKerlie-Millen (Ontario) Inc., 85,990; McKinlay Transport Ltd., 117,190; McKitrick Jones Kislock, 153,299; R.A. McLaren, 85,953; McLean Taylor Construction Ltd., 1,546,079; McMaster Oil Co. Ltd., 66,244; McMaster University, 78,672; Lorna McMillen, 71,170; McNeely Engineering, 279,332; Media Buying Services Ltd., 1,700,276; Meridian Mapping Services Ltd., 64,098; Merol Constructors Ltd., 60,401; Metalcraft Marine Inc., 65,175; Metro International Trucks Ltd., 70,499; Metropolitan Toronto, Regional Municipality of, 766,689; Micro Rentals, 61,647; Microage Computer Centre, 57,470; Miller Paving Ltd., 13,044,376; Millers Garage (Owen Sound) Ltd., 47,042; Milner Graphics. 155,857; Ministries: Attorney General, 2,358,255; Health, 53,528; Management Board Secretariat, 2,424,423; Municipal Affairs, 1,235,069; Natural Resources, 269,312; Northern Development and Mines, 653,934; Solicitor General and Correctional Services, 1,811,245; Mississauga, City of, 327,401; Mississauga Hydro Electric Commission, 409,265; Mister Sealer Corp., 441,617; Mitchell Pound and Braddock Ltd., 576,648; Miwel Construction Ltd., 315,543; Mobility Canada, 181,824; Modular Telephone Interface Ltd., 145,201; Mohawk College of Applied Arts and Technology, 121,147; Mohawk Data Sciences Canada Ltd., 878,499; J. Moloy, 59,983; Monsanto Canada Inc., 57,951; Moore Business Forms and Systems, 1,295,340; Mac Morris, 58,042; Morrison Hershfield Ltd., 1,096,281; Morsettes Welding, 165,763; Motorola, 168,480; Motorola Canada Ltd., 233,517; Michael Mulrooney, 46,407; The Murray Group, 1,721,701; Muskoka Auto Parts Ltd., 516,846; Cecil Mussel, 62,140; Garry Mussel, 102,970; Mutch Better Service, 47,887; Mutual Development Agency, 365,801; My Three Son's Trucking Ltd., 55,874;
- N. Calderwood Trucking, 69,861; NCR Canada Ltd., 65,645; NDI Construction Ltd., 54,604; NHD Developments Ltd., 131,319; N.W.D. Diesel Power Ltd., 71,604; Nagy Renu It Associates 759927 Ontario Inc., 74,680; Nakogee Service, 115,543; Nat-Cap Maintenance Services, 46,660; National Capital Commission, 79,330; National Painting and Decorating (Hamilton) Inc., 649,096; National Research Council, 47,992; National Slag Ltd., 286,013; Donald Nault and Claire Carriere, 55,849; Navistar International Corp. Canada, 764,973; Nedco, 144,069; Nedow Construction, 86,421; Neil Flegg Cartage, 160,134; Nelson Aggregate Company, 54,898; Nelson Arnold Construction, 49,998; J. Neniska, 146,920; Nepean Hydro, 623,990; Neucom Management System Inc., 109,922; Never Say No Comment Inc., 56,226; Newcarl Co. Ltd., 205,378; Newcourt Financial, 88,744; Nia-Comm Radio, 45,221; Niagara Falls Hydro

Electric Commission, 140,686; Niagara Paint and Chemical Co. Ltd., 1,468,425; Nicholson Haulage, 45,577; Nor Building Enterprises Ltd., 93,018; Norcast Inc., 139,902; Noremac Contractors Ltd., 145,146; Norjohn Ltd., 959,963; Norman Wade Co. Ltd., 94,248; North Bay Hydro Electric Commission, 278,768; North Caribou Lake Band, 66,981; North Land Sand and Gravel, 60,003; North Spirit Lake Band, 96,203; The North West Co. Inc., 177,769; North Western Vegetation Control Ltd., 101,086; North York, City of, 392,453; North York Hydro, 771,766; Northern Telephone Ltd., 247,891; Northern Wood Preservers Inc., 66,912; Northland Bitulithic Ltd., 403,440; Northland Construction Ltd., 144,889; Northland Engineering Ltd., 552,891; Northland Petroleum Ltd., 44,257; Northway Map Technology Ltd., 103,149; Northwest Petroleum Equipment Ltd., 61,631; Novax Industries Corporation, 902,235;

- O. Di Cecco and Sons Ltd., 75,389; OCL Trucking and Excavating, 55,441; Harry O'Brien, 94,911; Oakdale Golf and Country Club, 489,419; Oakville Hydro, 97,855; Oakville, Town of, 89,159; Oldfieldsmith General Contractors Ltd., 47,292; Oliver Mangione McCalla and Associates, 85,298; Omer Godmaire Excavating Ltd., 83,022; Ontario Bus Industries Inc., 217,296; Ontario Hydro, 6,729,799; Ontario North Engineering Corp., 327,091; Ontario Northland Transportation Commission, 1,525,648; Ontario Road Development Corp., 1,500,000; Ontario Trucking Association, 62,950; Orford Farmers' Co-Operative Co. Ltd., 52,531; Oseco Inc., 87,058; Ottawa Hydro, 107,954; Ottawa-Carleton, Regional Municipality of, 119,000; Owen Sound Garage Door, 46,397; Owen Sound Transportation Co., 738,252;
- PBK Engineering Ltd., 78,436; P.C. Place, 732,038; P.T. Haulage, 75,499; PVM Contracting Ltd., 121,448; Paar Physica Canada, 44,000; P. Pacholkiw, 187,588; Parkridge Computer Services Ltd., 67.313; Paul H. Torrance Surveying Ltd., 87.427; Paul Hansen Construction Ltd., 104,909; Joseph Clifford Paul, 55,794; Paul Theil Associates Ltd., 128,749; Pave Al Ltd. and Orlando Corp., 3,259,269; Pawlech Excavating and Landscaping Ltd., 65,760; Peat Marwick Stevenson and Kellogg, 225,455; Pedlar and Leith Trucking, 286,924; Peel, Regional Municipality of, 162,199; Percy Welk and Son Ltd., 69,016; Pet-Ay-Ka-Win Development Corp., 69,620; Peter Kiewit and Sons Co. Ltd., 3,222,110; Peterborough, City of, 262,350; Petro Canada, 1,701,618; Petroquip Ltd., 86,678; Philips Planning and Engineering Ltd., 437,210; Photomap Air Surveys Ltd., 52,968; Pickering Hydro, 78,683; Pinkerton Construction, 60,661; Pioneer Construction Inc., 14,295,214; Pitney Bowes, 235,249; Pitney Bowes Postage By Phone, 133,300; Pittsburgh, Township of, 53,050; Pitway Holdings Ltd., 102,180; Planmac Inc. Consulting Engineers and Planners, 88,466; Bruce Poland, 58,451; Polaroid Canada Inc., 3.729.171; Polefab Inc., 153.764; Poplar Hill First Nation, 86.496; Murray Popp, 80,578; Possamai Construction, 50,038; Postage By Phone, 206,000; Pierre Poulin, 140,240; Pounder Emulsions Ltd., 72,113; Powco Steel Products Ltd., 385,470; Powell Construction, 103,720; Powell Equipment, 506,552; The Premier Trust Co., 85,462; The Printing Corp. Inc., 200,153; Procom Professional Computer, 85,569; The Proctor and Redfern Ltd., 2,037,108; Provincial Civil Servants (North York) Credit Union, 67,195; Mike Prpich, 80,578; Public Works Canada, 1,759,445; Purolator Courier Ltd., 465,155; Puslinch, Township of, 48,060; Eric H. Pyhtila, 75,370;

Quantum Inspection and Testing Ltd., 53,141; Queen's University, 161,405;

R. and D. Construction, 48,070; R. and K. Investments (Blenheim) Ltd., 96,113; R. and N. Maintenance Ltd., 100,154; R. and R. Trucking Inc., 205,771; R. Koski Trucking, 178,601; R. McLeod Trucking, 63,817; R. Sabourin Haulage, 60,553; RCG Laird Consulting Engineer, 44,817; R.E. Winter Associates Ltd., 940,012; R.J. Fencott Surveying Ltd., 69,264; R.J. Lougheed Trucking Ltd., 94,868; R.M. Belanger Ltd., 50,039; R.S. Hardy Road Builders (Eastern) Ltd., 315,090; R.V. Anderson Associates Ltd., 712,213; R.W. Connelly Associates Inc., 266,505; Radnoff Pearl Slover Swedko Dwoskin, 107,500; Rainone Construction Ltd., 94,460; Ram Forest Products Inc., 213,373; Ramada 400/401, 53,302; Random Leaseholds and Manufacturing Ltd., 214,250; Rankin Equipment Ltd., 234,783; E. Rasinaho, 52,069; Ray Ecclestone Haulage, 131,324; Raymond D. Deir Construction Co. Ltd., 57,900; Receiver General for Canada, 414,032; Recognition Canada Inc., 124,958; Reed Stenhouse Ltd.,

427,307; Regional Car Sales Ltd., 200,717; Reliable Data Entry Services, 57,254; Renaud Bros. Contracting Ltd., 83,597; Resap Ltd., 87,150; The Research and Traffic Group, 49,000; Richard Wilcox Door Systems (Toronto) Ltd., 46,144; Richmond Hill Hydro, 86,819; Rick's Haulage, 275,064; Road Savers Ontario Ltd., 296,852; Roadware Corp., 133,223; Robert Case Construction, 159,967; Robert Morley Trucking Inc., 51,498; Roberts Haulage Ltd., 75,433; Robinson Haulage, 258,531; Rochefort Aggregate Supplies Ltd., 71,127; Rocky River Construction Ltd., 249,351; Rod Wessell and Son, 97,295; Roger Boadway Enterprises Ltd., 77,298; Rolling Lake Holdings Ltd., 130,041; Romdon Uniyork Inc., 662,733; Ron Mawson Trucking Ltd., 169,698; Ronald A. Cooney Haulage Ltd., 47,688; Paul Roth and Michael Wynston, 1,044,479; Roto-Mill Services Ltd., 452,856; Ian Rouse, 45,060; Steven Brett and Maureen Jean Rowland, 72,762; Reginald Roy, 45,191; Royal Fence Ltd., 2,137,490; Royce Metal Products Ltd., 65,678; Royel Paving Ltd., 1,314,197; Ruddy Electric Wholesale Co. Ltd., 103,109; Runnymede Development Corp. Ltd., 349,770; Russ Leader Cartage, 46,559; Russell Trucking, 55,598; Ryerson Polytechnical Institute, 77,273;

- S. and W. Resmer Gradall Rental, 196,558; S. Franzese Trucking, 79,600; S.D. Smith Drilling Co. Ltd., 200,255; SMS Canada, 83,344; Saber Crane Rentals Ltd., 103,714; Sacco Construction Ltd., 63,387; Safety Supply Canada Ltd., 74,865; Safety-Kleen Canada Inc., 111,707; Safety-Kleen Oil Services, 49.883; St. Catharines Hydro, 79,403; Ste. Anne's Pure Spring Water. 45,814; Sam Danford and Sons Equipment Ltd. Rentals, 83,214; Sandy Lake Community Development Services Ltd., 58,660; Sartell Instrumentation Ltd., 85,144; Satec Systems Inc., 69.070; T.J. Satellite, 96.068; Saugeen Road Spraving Co. Ltd., 461,772; Saul Excavating, 110,176; E. Saunders, 105,027; Savin Canada Inc., 692,107; Scaletta Sand and Gravel Ltd., 57,557: Scarborough P.U.C., 278,689: Eric Scriver, 52,980: Seeley and Arnill Aggregates Ltd., 3,749,225; Sentinel Pole and Traffic Equipment Ltd., 94,597; Shell Canada Products Ltd., 4,275,701; Siemens Electric Ltd., 102,267; Sifto Canada Inc., 12,735,555; Sintra Inc., 832,437; John Skipper, 69,850; B.E. Smith, 57,814; David Alfred Richard Smith, 79,467; Smiths Construction Arnprior Ltd., 8,283,957; Société Québécoise des Transports, 800,000; Softchoice Corp., 66,597; Soloway Wright Victor, 64,721; Maurice Souriol, 68,915; South Ward Automotive Service, 47,119; Southfork Excavating, 670,781; Sowal Technologies International Inc., 88,106; Speedy Auto Glass, 76,476; Spina's Steel Workers Co. Ltd., 207,434; Stacey Electric Co. Ltd., 2,821,137; Standard Asphalt, 76,188; Standard Auto Glass, 58,581; Standard Paving Co., 586,270; Ray Stanley, 77,612; Steed and Evans Ltd., 8,482,535; Stephens and Rankin Inc., 447,875; Stinson Equipment Ltd., 93,836; Stivrins Construction Ltd., 93,252; Stoney Creek Hydro, 93,874; Storage Systems Construction Corp., 144,508; Strata Engineering Corp., 282,808; George R. Strathy, 367,591; John William Streck, 67,710; Stuart Cruickshank and Beatty, 71,566; Sudbury Hydro Electric Commission, 55,223; Sugg and Fitton, 135,097; Summer Beaver Band, 145,271; Sunoco Inc., 716,833; Superior Propane Inc., 246,932; Superior Seven Advertising Ltd., 68,521; Swansea Computer Specialists Ltd., 192,356; Sweeprite Manufacturing Inc., 135,247; Synre Voice Technologies Inc., 142,635; Systems Business Forms Ltd., 66,618;
- T. Bell Transport Inc., 47,589; TCG Materials Ltd., 322,753; T.K. Contracting, 111,802; Taggart Construction Ltd., 254,885; Tarcon Ltd., 3,630,191; Tarion Equipment Ltd., 149,407; Technisonic Industries Ltd., 51,548; Teck Northern Roads Ltd., 311,596; Telecompute Integrated Systems Inc., 63,422; Terra Surveys Ltd., 171,798; Terraspec Geotechnical Engineering, 250,076; Theo Willems Excavation Ltd., 47,940; Thomas Cavanagh Construction Ltd., 64,652; Thomas Chipman Inc., 136,837; Thoms and Currie, 685,570; Thorold Hydro, 193,321; Thunder Bay, City of, 1,936,478; Thunder Bay Communications, 59,403; Thunder Bay Hydro, 323,739; Ernest Tihanyi, 45,000; Tilden Interrent, 60,926; Gilford R. Tilson, 71,741; Time Computer Products, 243,361; Time Group of Companies, 51,503; Paul Toohey, 56,808; Topping Electronics Ltd., 392,356; Totten Sims Hubicki Assoc. Ltd., 1,726,677; Tower Ford Truck Sales Ltd., 1,606,773; Towland (London) 1970 Ltd., 1,287,856; Towland-Hewitson Construction Ltd., 12,543,314; Traf-Park, 81,281; Transport Canada, 2,501,412; Donat Tremblay, 260,937; Triathlon Vehicle Leasing, 287,236; Triton Engineering Services Ltd., 161,433; Trow Consulting Engineers Ltd., 162,093; Louis R. Trudel, 49,158; George Edward and Lily Margaret Tull, 500,563; Turner's Garage, 58,314; Gerry Tysoski, 48,673;

- UCO Petroleum Inc., 88,144; UMA Engineering Ltd., 1,028,653; Ultramar Canada Inc., 491,493; Underground Services (1983) Ltd., 679,668; Union Gas Ltd., 190,920; United Agri Products Ltd., 304,290; United Co-Operatives of Ontario, 117,107; United Lands Corp. Ltd., 313,474; United System Solutions Inc., 112,063; Unitel, 48,384; Universal Logging Supplies Co. Ltd., 107,501; University of Guelph, 60,497; University of Toronto, 103,112; University of Waterloo, 751,830; University of Western Ontario, 99,959; Utah M. Neadow, 59,760; Utility Installation Ltd., 131,792;
- VCH Excavating, 62,280; VTC Industrial Coating Ltd., 606,820; Valente Construction Ltd., 79,376;
 Valin Innes and Treherne, 62,798; Valin Partners Inc., 1,000,000; Steve Valleau, 46,996;
 Valles Open Fruit Market, 674,055; Valley Blades Ltd., 101,047; Valley Heights Mobile Ltd., 86,625; Vaughan, City of, 97,934; Vaughan Hydro, 533,413; Venturon Development (Greenmeadow) Inc., 705,000; Verrex Management Services, 50,411; Vertec Contractors Ltd., 156,584; Vic West Steel, 50,307; Viking-Cives Ltd., 1,178,403; Vipco Electronic Industries Inc., 148,410; John Cornelius Vliegenthart, 46,592; Vquip Inc., 138,346; Vriend Construction Ltd., 44,000; Vysion Systems Inc., 57,326;
- W. Reichert 846022 Ontario Inc., 85,557; W. Strok and Associates Ltd., 91,695; W.M.E. Bennett Surveying Ltd., 75,120; W.P. Green and Sons Ltd., 208,264; WPM, 45,326; W.V. Wallens Contracting Ltd., 96,800; L. Wadge, 82,151; William Wadge, 69,473; Wajax Industries Ltd., 84,500; Walker Interactive Systems, 320,574; Warren Bitulithic Ltd., 6,083,222; Wasaya Airways Ltd., 705,147; Waterford Sand and Gravel Ltd., 127,547; Watermaker Inc., 522,261; Jack Watson, 47,856; Webcan Steel Inc., 93,934; Weber Industrial Supply Co. Inc., 54,763; Weinmann Electric Ltd., 384,832; Welland Hydro Electric Commission, 77,373; Wellington Disposal Co., 99,127; West Carleton, Township of, 330,572; West Mont Leisure Homes Ltd., 117,919; Westburne Supply Ontario, 130,715; Western Signs and Line Painting Ltd., 111,040; Western Tarpaulin and Textiles Ltd., 55,297; White's Trucking, 241,741; Wilbur Smith Associates, 384,885; Wilco Landscape Contractors Ltd., 186,157; Wilf McKee Trucking, 85,463; Wilfred Paiement and Sons, 139,090; William Campbell Contractors Ltd., 178,137; William H. Stewart Trucking, 222,801; William L. Sears and Associates Ltd., 290,722; Donald H. Wills, 114,164; Wimpey Minerals Canada, 11,723,212; Windsor, City of, 4,322,403; Windsor P.U.C., 156,955; Winkler Filion and Wakely, 113,687; Winslow-Gerolamy Motors Ltd., 66,208; Winter Summer Maintenance, 104,292; William A. Wolfe, 88,347; Wood-Land Tractor Inc., 67,644; Wordperfect Corporation, 259,230; World Weatherwatch, 127,220; Wraymar Construction and Rental Sales Ltd., 807,022; Wyllie and Ufnal Consultants Ltd., 523,129; Wyndale Paving Co. Ltd., 57,078;

Xerox Canada Ltd., 440,514; Xerox Engineering Systems Canada, 51,583;

Yarzab Brothers Ltd., 6,629,451;

Zurbrigg Farms Elevators, 44,529;

3M Canada Inc., 754,636; 292455 Ontario Ltd., 69,101; 502759 Ontario Ltd., 1,496,779; 536346
 Ontario Ltd., 68,526; 612118 Ontario Ltd., 50,935; 733434 Ontario Ltd., 82,496; 809623
 Ontario Inc., 910,081; 814036 Ontario Ltd., 99,378; 864276 Ontario Ltd., 47,084; 942287
 Ontario Ltd., 174,154; Accounts under \$44,000—72,702,941.

Less: Recoveries from Other Ministries/Agencies (\$185,467,342):

Attorney General, 49,812; Cabinet Office, 47,447; Community and Social Services, 55,183; Culture, Tourism and Recreation, 696,522; Economic Development and Trade, 53,893; Environment and Energy, 2,301,265; Health, 109,402; Labour, 48,057; Management Board Secretariat, 1,423,947; Municipal Affairs, 54,601; Natural Resources, 670,658; Northern Development and Mines, 129,605,329; Office of the Premier, 127,359; Solicitor General and Correctional Services, 231,707; Accounts under \$44,000—49,992,160.

Grants, Subsidies, etc. (\$1,200,398,410): Grants (\$16,328,311):

> Canadian Council of Motor Transportation Administrators, 157,138; GO Transit, 254,750; Kincardine Town and Township Airport, 150,041; Ministry of Municipal Affairs, 708,792; Ontario Bus Industry, 217,296; Ontario Development Corporation, 301,328; Ontario Good Roads Association, 195,139; Ontario Urban Transit Association, 402,500; Ottawa, City of, 183,871; Ottawa-Carleton Transit Commission, 136,970; Public Works Canada, 159,300; Toronto Buttonville Airport, 1,559,025; Toronto Harbour Commssion, 1,033,189; Transportation Association of Canada, 381,536; Urban Transportation Development Corp., 8,500,000; Waterloo-Guelph Airport Commission, 735,811; Welland-Port Colborne Airport Commission, 191,243; Accounts under \$109,000—1,060,382.

Toronto Area Transit Operating Authority (\$123,592,900): GO Transit, 123,592,900.

Subsidies—Counties (\$93,112,392):

Brant, 1,583,300; Bruce, 3,456,000; Dufferin, 1,050,500; Elgin, 5,611,400; Essex, 3,190,700;
Frontenac, 2,675,400; Grey, 5,665,200; Haliburton, 2,926,200; Hastings, 4,712,800;
Huron, 4,839,400; Kent, 3,902,900; Lambton, 2,858,500; Lanark, 3,616,900; Leeds and
Grenville, 4,727,500; Lennox and Addington, 2,943,600; Middlesex, 3,659,000;
Northumberland, 1,740,300; Oxford, 3,086,000; Perth, 2,530,800; Peterborough, 3,384,302; Prescott and Russell, 3,850,400; Prince Edward, 1,977,500; Renfrew, 3,272,600; Simcoe, 2,931,000; Stormont, Dundas and Glengarry, 4,787,100; Victoria, 3,194,190; Wellington, 4,938,900.

Subsidies-Township Roads, Improvement Districts (\$150,554,998):

- Adelaide, 218,900; Adjala, 339,000; Admaston, 309,600; Albemarle, 331,700; Aldborough, 671,800; Alfred, 361,800; Alice and Fraser, 458,600; Amabel, 461,932; Amaranth, 612,800; Ameliasburgh, 180,700; Amherst Island, 1,323,900; Anderdon, 180,500; Anson, Hindon and Minden, 377,000; The Archipelago, 121,500; Armour, 174,800; Armstrong, 233,300; Arran, 395,200; Artemesia, 444,600; Arthur, 369,600; Ashfield, 992,500; Asphodel, 236,200; Assiginack, 226,900; Atikokan, 503,752; Augusta, 383,000;
- Bagot and Blythfield, 225,100; Bangor, Wicklow and McClure, 503,300; Bastard and South Burgess, 414,200; Bathurst, 549,300; Bayham, 423,900; Beardmore, 170,632; Beckwith, 324,700; Bedford, 249,200; Belmont and Methuen, 248,000; Bentinck, 638,600; Bexley, 122,000; Biddulph, 334,900; Black River-Matheson, 1,956,571; Blandford-Blenheim, 706,100; Blanshard, 220,700; Bonfield, 246,600; Bosanquet, 546,700; Brant, 436,700; Brantford, 475,500; Brighton, 245,500; Brock, 985,300; Bromley, 345,000; Brooke, 485,300; Brougham, 251,800; Bruce, 243,300; Brudenell and Lyndoch, 207,300; Burford, 522,900;
- Caldwell, 294,300; Caledonia, 343,600; Calvin, 156,400; Cambridge, 471,600; Camden, 257,600; Camden East, 629,000; Caradoc, 451,400; Carden, 123,500; Carlow, 216,000; Carnarvon, 126,800; Carrick, 552,400; Casey, 638,600; Casimir, Jennings and Appleby, 323,300; Cavan, 393,800; Chamberlain, 146,300; Chandos, 113,400; Chapleau, 239,475; Chapple, 464,500; Charlottenburgh, 610,100; Chatham, 696,700; Chisholm, 249,600; Clarence, 657,800; Clarendon and Miller, 153,300; Colborne, 156,700; Colchester North, 237,000; Colchester South, 291,500; Coleman, 154,646; Collingwood, 453,444; Conmee, 271,500; Cornwall, 322,476; Cosby, Mason and Martland, 125,000; Cramahe, 351,000; Culross, 481,600; Cumberland, 1,522,000;
- Dack, 199,100; Darling, 204,200; Dawn, 371,300; Day and Bright Additional, 117,400;
 Delaware, 257,600; Delhi, 961,554; Denbigh, Abinger and Ashby, 225,500; Derby, 201,500; Dorion, 204,100; Douro, 202,500; Dover, 670,700; Downie, 194,800;
 Drummond, 337,700; Dummer, 179,000; Dungannon, 109,600; Dunwich, 377,100;
 Dymond, 114,348; Dysart Et Al, 640,373;

- East Ferris, 205,000; East Garafraxa, 225,600; East Hawkesbury, 347,230; East Luther, 265,300; East Wawanosh, 292,000; East Williams, 223,100; East Zorra-Tavistock, 428,649; Eastnor, 321,200; Edwardsburgh, 356,400; Egremont, 671,600; Ekfrid, 382,600; Elderslie, 377,600; Eldon, 334,900; Elizabethtown, 545,300; Ellice, 317,300; Elma, 394,600; Elzevir and Grimsthorpe, 280,300; Emily, 402,800; Emo, 300,700; Enniskillen, 625,000; Ennismore, 220,000; Eramosa, 292,000; Erin, 423,500; Ernestown, 513,536; Essa, 401,100; Euphemia, 369,800; Euphrasia, 459,600;
- Faraday, 202,700; Fenelon, 394,600; Field, 122,700; Finch, 302,600; Flos, 405,600; Foley, 118,100; Front of Leeds and Lansdowne, 236,500; Front of Yonge, 156,900; Fullarton, 262,400;
- Galway and Cavendish, 144,000; Georgian Bay, 145,500; Gillies, 141,600; Glackmeyer, 597,600; Glanbrook, 506,500; Glenelg, 526,900; Goderich, 257,600; Gosfield North, 186,500; Gosfield South, 196,000; Goulbourn, 580,500; Grattan, 246,800; Greenock, 452,000; Grey, 505,100; Griffith and Matawatchan, 1,044,123; Guelph, 125,500;
- Hagar, 259,900; Hagarty and Richards, 234,300; Haldimand, 544,200; Hallowell, 174,000; Hamilton, 635,300; Harley, 221,400; Harvey, 117,723; Harwich, 627,800; Hay, 278,400; Herschel, 148,500; Hibbert, 213,800; Hilliard, 121,600; Hillier, 131,400; Himsworth North, 170,579; Himsworth South, 191,100; Hinchinbrooke, 239,600; Holland, 635,500; Hope, 395,400; Hornepayne, 1,000,896; Horton, 304,500; Howard, 409,500; Howe Island, 238,000; Howick, 553,700; Howland, 265,600; Hullett, 242,000; Humphrey, 179,000; Hungerford, 749,000; Huntingdon, 256,200; Huron, 450,100;

Ignace, 152,700;

Johnson, 185,400;

- Kaladar, Anglesea and Effingham, 189,100; Kennebec, 270,800; Kenyon, 428,200; Keppel, 449,100; Kerns, 161,700; Kincardine, 525,400; King, 811,700; Kingston, 1,510,424; Kinloss, 375,200; Kitley, 356,400;
- La Vallee, 240,500; Laird, 134,100; Lake of Bays, 355,500; Lanark, 371,200; Lancaster, 284,200; Lavant, Dalhouise and North Sherbrooke, 592,800; Limerick, 160,500; Lindsay, 272,100; Lobo, 465,800; Lochiel, 755,100; Logan, 234,400; London, 508,800; Longueuil, 133,200; Loughborough, 366,500; Lutterworth, 153,500;
- MacDonald, Meredith and Aberdeen Additional, 144,100; Machar, 191,000; Machin, 123,677;
 Madoc, 395,600; Maidstone, 400,500; Malahide, 478,600; Malden, 147,500;
 Manitouwadge, 312,176; Manvers, 542,400; Mara, 615,685; Mariposa, 596,100; Marmora and Lake, 252,500; Maryborough, 344,000; Matilda, 372,000; Mattice-Val Côté, 148,500;
 Mayo, 144,700; McDougall, 118,500; McGarry, 154,800; McGillivray, 369,800; McKellar, 118,000; McKillop, 339,200; McMurrich, 268,500; McNabb, 506,700; Medonte, 727,900;
 Melancthon, 445,600; Mersea, 293,900; Metcalfe, 154,300; Michipicoten, 630,753; Minto, 344,800; Monmouth, 176,400; Mono, 598,900; Montague, 420,600; Monteagle, 228,900;
 Moonbeam, 347,900; Moore, 486,457; Moosonee Development Area Board, 156,800;
 Morley, 182,400; Mornington, 456,900; Morris, 360,400; Mosa, 333,400; Mountain, 394,000; Mulmur, 411,900; Murray, 541,200; Muskoka Lakes, 723,000;
- Nakina, 216,096; Neebing, 313,900; Nichol, 396,700; Nipigon, 171,500; Nipissing, 228,100;
 Norfolk, 1,343,000; Normanby, 461,000; North Algona, 152,300; North Crosby, 212,400;
 North Dorchester, 338,300; North Dumfries, 284,500; North Easthope, 389,100; North Elmsley, 110,000; North Fredericksburgh, 110,800; North Plantagenet, 402,200; Norwich, 679,525; Nottawasaga, 749,600;

- O'Connor, 254,600; Olden, 334,400; Oliver, 314,300; Onondaga, 227,400; Ops, 332,400; Orford, 292,000; Orillia, 746,700; Oro, 458,200; Osgoode, 1,178,300; Osnabruck, 224,700; Oso, 257,900; Osprey, 553,400; Otonabee, 456,100; Oxford-on-Rideau, 307,300;
- Paipoonge, 228,500; Pakenham, 227,700; Papineau-Cameron, 168,300; Peel, 333,200;
 Pelee, 141,199; Percy, 380,100; Perry, 184,000; Petawawa, 181,000; Pilkington, 160,000;
 Pittsburgh, 357,500; Plummer Additional, 271,300; Plympton, 537,800; Portland, 353,500;
 Proton, 590,700; Puslinch, 270,000;
- Radcliffe, 113,400; Raglan, 139,500; Raleigh, 392,400; Rama, 289,300; Ramsay, 473,800; Ratter and Dunnet, 163,900; Rawdon, 552,600; Rear of Leeds and Lansdowne, 269,100; Rear of Yonge and Escott, 109,100; Red Lake, 150,000; Richmond, 357,500; Rideau, 659,500; Rochester, 158,500; Romney, 222,100; Ross, 285,400; Roxborough, 393,800; Russell, 486,100; Rutherford and George Island, 420,973; Ryerson, 296,300;
- St. Edmunds, 169,600; St. Josephs, 156,200; St. Vincent, 299,000; Sandwich South, 330,500;
 Sarawak, 174,100; Saugeen, 330,400; Schreiber, 109,422; Scugog, 1,132,562;
 Sebastopol, 129,000; Seymour, 506,400; Shedden, 144,700; Sheffield, 234,800;
 Sherwood, Jones and Burns, 429,300; Shuniah, 239,300; Sidney, 644,000; Smith, 427,000; Sombra, 500,400; Somerville, 224,500; Sophiasburgh, 148,000; South Algona, 149,600; South Crosby, 136,200; South Dorchester, 220,700; South Dumfries, 391,415;
 South Elmsley, 148,500; South Marysburgh, 113,700; South Monaghan, 120,763; South Plantagenet, 473,000; South-West Oxford, 563,300; Southwold, 361,000; The Spanish River, 893,000; Springer, 191,300; Stafford, 204,800; Stanhope, 162,152; Stanley, 199,200; Stephen, 250,500; Storrington, 322,800; Strong, 218,100; Sullivan, 522,900; Sunnidale, 484,800; Sydenham, 553,600;
- Tay, 575,800; Tehkummah, 207,400; Temagami, 117,000; Terrace Bay, 174,940; Thessalon, 200,000; Thurlow, 366,000; Tilbury East, 430,800; Tilbury North, 155,500; Tilbury West, 145,400; Tiny, 729,500; Tosorontio, 269,500; Tuckersmith, 338,700; Tudor and Cashel, 131,300; Turnberry, 213,900; Tyendinaga, 446,700;

Usborne, 213,900; Uxbridge, 1,071,308;

Val-Rita Harty, 299,200; Verulam, 339,200; Vespra, 374,500;

Wainfleet, 524,100; Wallace, 209,900; Warwick, 442,100; Wellesley, 434,600; West Carleton, 1,437,500; West Garafraxa, 450,600; West Hawkesbury, 253,700; West Lincoln, 1,080,600; West Luther, 283,100; West Nissouri, 265,000; West Wawanosh, 339,400; West Williams, 192,700; Westmeath, 461,400; Wilberforce, 422,200; Williamsburgh, 315,000; Wilmot, 593,772; Winchester, 328,500; Wolfe Island, 257,900; Wolford, 174,700; Wollaston, 204,400; Woolwich, 700,632;

Yarmouth, 533,500;

Zone, 146,000; Zorra, 1,022,500; Accounts under \$109,000-2,852,628.

- Subsidies—Indian Reserves (\$2,975,300):
 - Cape Croker, 220,600; Garden River, 257,800; Parry Island, 125,600; Sagamok Anishnawbek, 156,500; Saugeen, 170,600; Six Nations, 394,500; Tyendinaga, 128,200; Walpole Island, 195,400; Accounts under \$109,000-1,326,100.
- Subsidies—Regional Municipalities (\$437,105,774):
 - Durham, 15,018,940; Haldimand-Norfolk, 6,859,900; Halton, 4,714,147; Hamilton-Wentworth, 33,550,519; Metropolitan Toronto, 242,540,751; Muskoka, 8,219,100; Niagara, 8,507,000;

Ottawa-Carleton, 82,424,679; Peel, 8,851,954; Sudbury, 6,777,500; Waterloo, 5,035,600; York, 14,605,684.

Subsidies—Cities, Towns, Villages, etc. (\$376,728,735):

- Ajax, 1,693,640; Alexandria, 149,544; Almonte, 204,621; Amherstburg, 200,800; Ancaster, 949,500; Arnprior, 326,754; Aurora, 861,667; Aylmer, 644,306;
 - Bancroft, 194,219; Barrie, 3,738,059; Bayfield, 123,500; Belle River, 174,816; Belleville, 2,859,107; Blenheim, 199,247; Blind River, 305,100; Bracebridge, 754,842; Bradford West Gwillimbury, 1,087,408; Brampton, 8,147,935; Brantford, 3,949,649; Brighton, 155,324; Brockville, 1,143,358; Burlington, 7,138,101;
 - Caledon, 2,185,400; Cambridge, 2,714,329; Campbellford, 331,443; Capreol, 193,585; Carleton Place, 1,848,690; Chatham, 2,250,230; Clarington, 1,566,961; Clinton, 180,500; Cobalt, 1,656,041; Cobourg, 754,486; Cochrane, 434,355; Colborne, 154,500; Collingwood, 721,614; Cornwall, 3,288,883;
 - Deep River, 140,500; Dryden, 530,938; Dundas, 617,200; Dunnville, 872,109; Durham, 190,741;
 - East Gwillimbury, 1,049,800; East York, 2,191,100; Eganville, 183,460; Elliot Lake, 783,373; Elmvale, 234,783; Elora, 186,600; Espanola, 343,306; Essex, 226,000; Etobicoke, 8,421,200; Exeter, 171,227;
 - Fergus, 304,079; Flamborough, 1,372,900; Flesherton, 122,051; Forest, 129,918; Fort Erie, 1,458,515; Fort Frances, 534,573;
 - Gananoque, 629,098; Georgina, 1,637,377; Geraldton, 907,570; Glencoe, 158,823; Gloucester, 2,400,200; Goderich, 488,086; Grand Bend, 286,099; Gravenhurst, 841,500; Grimsby, 526,500; Guelph, 4,148,683;
 - Haileybury, 721,674; Haldimand, 1,217,773; Halton Hills, 3,062,512; Hamilton, 6,481,400; Hanover, 305,219; Harriston, 136,070; Harrow, 128,000; Hastings, 254,903; Hawkesbury, 330,955; Hearst, 936,491; Huntsville, 1,393,727;

Ingersoll, 584,505; Innisfil, 962,098; Iroquois Falls, 1,406,850;

Jaffray Melick, 1,199,598;

- Kanata, 874,800; Kapuskasing, 809,650; Kearney, 219,600; Keewatin, 136,407; Kemptville, 118,000; Kenora, 3,456,651; Kincardine, 319,000; Kingston, 4,461,034; Kingsville, 958,015; Kirkland Lake, 881,760; Kitchener, 6,790,234;
- Lakefield, 155,100; LaSalle, 918,515; Leamington, 1,213,071; Lincoln, 872,600; Lindsay, 757,994; Listowel, 298,530; Little Current, 143,974; London, 18,859,154;
- Marathon, 264,759; Markham, 5,323,870; Mattawa, 169,392; Meaford, 571,879; Midland, 692,441; Mildmay, 341,090; Milton, 3,398,508; Mississauga, 33,572,821; Mitchell, 317,525; Morrisburg, 133,500; Mount Forest, 406,413;
- Nanticoke, 1,255,585; Napanee, 449,465; Nepean, 2,750,900; New Liskeard, 776,467; New Tecumseth, 1,020,321; Newcastle, 1,594,400; Newmarket, 1,423,463; Niagara Falls, 3,332,577; Niagara-on-the-Lake, 798,800; Nickel Centre, 774,241; North Bay, 3,728,433; North York, 10,677,600;
- Oakville, 8,939,441; Onaping Falls, 446,350; Orangeville, 1,127,219; Orillia, 2,222,778; Oshawa, 4,999,434; Ottawa, 7,712,300; Owen Sound, 1,528,497;

- Paris, 309,469; Parry Sound, 407,117; Pelham, 595,900; Pembroke, 1,372,363; Penetanguishene, 441,596; Perth, 338,317; Peterborough, 3,858,115; Petrolia, 206,000; Pickering, 3,244,055; Picton, 286,079; Point Edward, 142,398; Port Colborne, 1,019,000; Port Elgin, 376,393; Port Hope, 689,923; Port McNicoll, 125,500; Port Stanley, 275,576; Prescott, 401,581;
- Rayside Balfour, 648,200; Renfrew, 523,708; Richmond Hill, 3,174,638; Ridgetown, 124,800; Rockland, 163,000;
- St. Catharines, 5,517,406; St. Clair Beach, 123,200; St. Mary's, 466,481; St. Thomas, 1,771,930; Sarnia-Clearwater, 3,607,498; Sault Ste. Marie, 5,355,364; Scarborough, 8,130,100; Seaforth, 121,500; Simcoe, 922,470; Sioux Lookout, 461,802; Smith Falls, 1,080,963; Smooth Rock Falls, 253,500; South River, 145,816; Southhampton, 263,343; Stayner, 117,100; Stoney Creek, 946,400; Stratford, 2,870,723; Strathroy, 349,439; Sturgeon Falls, 388,100; Sudbury, 6,053,255;
- Tecumseh, 394,500; Thamesville, 156,966; Thornbury, 124,283; Thorold, 785,064; Thunder Bay, 9,529,729; Tilbury, 157,421; Tillsonburg, 659,556; Timmins, 3,601,113; Toronto, 12,063,100; Trenton, 627,405;

Valley East, 812,143; Vanier, 443,100; Vaughan, 4,856,229;

Walden, 1,158,939; Walkerton, 248,492; Wallaceburg, 5,615,981; Wasaga Beach, 420,400;
Waterloo, 2,533,767; Watford, 114,000; Welland, 1,489,578; Whitby, 2,588,704;
Whitchurch-Stouffville, 543,817; Wiarton, 199,751; Winchenster, 137,000; Windsor, 13,575,880; Wingham, 153,530; Woodstock, 1,498,612;

York, 3,014,400; Accounts under \$109,000-4,068,001.

Less: Recoveries from Other Ministries (\$2,231,278): Northern Development and Mines, 2,147,600; Accounts under \$109,000—83,678.


Statutory (\$38,634)

Minister's Salary (\$30,357)

Hon. Gilles Pouliot	April 1, 1993 to March 31, 1994	30,357
	Parliamentary Assistant's Salary (\$8,277)	

Summary of Expenditure

Total Expenditure, Ministry of Transportation	\$2,280,607,898
Statutory	2,280,569,264 38,634
Other Payments) -
Travelling Expenses 14,759,322	2
Employee Benefits)
Salaries and Wages	3
Voted	



OFFICE RESPONSIBLE FOR WOMEN'S ISSUES

Hon. Marion Boyd, Minister

DETAILS OF EXPENDITURE

Voted

Salaries and Wages (\$6,920,414)

Temporary Help Services (\$132,335):

Management Board Secretariat, 46,374; Toronto Temporaries, 47,623; Accounts under \$44,000-38,338.

Payments to Other Ministries (\$2,768,923):

Ministries: Attorney General, 1,384,400; Citizenship, 176,448; Education and Training, 120,950; Health, 68,376; Solicitor General and Correctional Services, 995,741; Accounts under \$44,000-23,008.

Less: Recoveries from Other Ministries (\$530,272):

Citizenship, 165,902; Community and Social Services, 72,686; Education and Training, 81,337; Management Board Secretariat, 99,779; Accounts under \$44,000—110,568.

Employee Benefits (\$1,279,390)

Payments for: Canada Pension Plan, 72,442; Dental Plan, 36,025; Employer Health Tax, 95,550; Group Life Insurance, 11,329; Long Term Income Protection, 41,277; Public Service Pension Fund, 320,540; Supplementary Health and Hospital Plan, 35,726; Unemployment Insurance, 135,887; Unfunded Liability—Public Service Pension Fund, 120,766; Accounts under \$44,000— 3,629.

Other Benefits: Maternity Leave Allowances, 38,157; Severance Pay, 10,064.

Payments to Other Ministries (\$466,116):

Attorney General, 213,004; Solicitor General and Correctional Services, 180,991; Accounts under \$44,000-72,121.

Less: Recoveries from Other Ministries (\$108,118): Accounts under \$44,000—108,118.

Travelling Expenses (\$83,848)

Hon. M. Boyd, 386; Accounts under \$8,000-83,462.

Other Payments (\$14,767,814)

Materials, Supplies, etc. (\$4,993,011):

First Choice Automation, 89,513; Media Buying Services Ltd., 77,051; Ministries: Attorney General, 1,191,083; Community and Social Services, 212,972; Education and Training, 254,093; Management Board Secretariat, 219,327; Solicitor General and Correctional Services, 766,418; The Printing Office, 62,885; Talant Payment Services Ltd., 51,409; Accounts under \$44,000-2,068,260.

Grants, Subsidies, etc. (\$9,774,803):

Ministries: Citizenship, 1,540,328; Community and Social Services, 1,626,249; Education and Training, 1,684,091; Francophone Affairs, 205,800; Health, 1,079,642; Northern Development

PUBLIC ACCOUNTS, 1993-94

OFFICE RESPONSIBLE FOR WOMEN'S ISSUES — Concluded

and Mines, 470,946; Solicitor General and Correctional Services, 1,176,427; Accounts under \$109,000-1,991,320.

Total Other Payments 14,767,814

Statutory (\$Nil)

Minister's Salary (\$Nil)

Hon. Marion Boyd	April 1, 1993 to March 31, 1994	Nil
------------------	---------------------------------	-----

Summary of Expenditure

Total Expenditure, Office Responsible for Women's Issues	\$23,051,466
Other Payments	14,767,814
Travelling Expenses	83,848
Employee Benefits	1,279,390
Salaries and Wages	6,920,414

Voted