MINISTRY OF AGRICULTURE AND FOOD

Hon. Elmer Buchanan, Minister

DETAILS OF EXPENDITURE

Voted

Salaries and Wages (\$95,497,831)

Temporary Help Services (\$586,172):

Pinstripe Personnel Inc., 136,079; Tosi Placement Sevices Inc., 47,052; Management Board, 155,579; Accounts under \$44,000—247,462.

Less: Recoveries from Other Ministries/Agencies (\$704,085): Environment, 236,434; Management Board, 467,651.

Employee Benefits (\$18,120,827)

Payments for: Canada Pension Plan, 1,479,777; Group Life Insurance, 207,201; Long Term Income Protection, 1,026,411; Employer Health Tax 1,949,395; Supplementary Health and Hospital Plan, 859,661; Dental Plan, 736,624; Public Service Pension Fund, 4,427,608; Unfunded Liability—Public Service Pension Fund, 2,595,535; Unemployment Insurance, 2,982,915.

Other Benefits: Maternity Leave Allowances, 407,046; Attendance Gratuities, 461,643; Severance Pay, 638,187; Death Benefits, 58,262; Miscellaneous Benefits, 2,483.

Workers' Compensation Board, 352,814.

Payments to Other Ministries (\$83,673):
Accounts under \$44,000—83,673.

Less: Recoveries from Other Ministries (\$148,408): Accounts under \$44,000—148,408.

Travelling Expenses (\$3,779,958)

Hon. Elmer Buchanan, 7,343; P. Hayes, 1,778; P. Klopp, 923; R. Burak, 9,249; P.M. Angus, 11,283; B.T. Bell, 13,223; D.K. Blakely, 8,321; P.K. Blay, 22,051; G. Brown, 8,381; R. Brown 9,108; R.J. Butts, 8,289; L.L. Davies, 14,023; E.J. Dickson, 12,761; S.M. Dinnissen, 8,812; A. Donohoe, 19,109; R. Duckworth, 8,832; C.R. Dukelow, 12,584; J. Gardner, 8,367; H. Harricharan, 9,710; F.R. Hayward, 21,181; N. Hoag, 9,329; G.A. Howlett, 12,433; G. Knapper, 10,930; K. Knox, 8,538; B. Lacroix, 8,815; M.K. Loh, 14,147; D. Mark, 11,391; R.M. McKenzie, 23,242; B. Miller, 9,604; P.L. O'Connor, 8,305; H.C. Pauls, 9,078; R.E. Pellett, 31,516; P.J. Prochazka, 30,103; A.A. Rankine, 16,409; J.K. Reesor, 10,040; G. Richards, 11,726; L. Roozen, 13,707; A. Rosenberg, 8,231; P. Rzadki, 8,000; J.R. Sendever, 9,030; R.E. Seguin, 16,091; A.J. Stampfer, 28,530; R.P. Stone, 8,022; A. Tin, 15,343; L.H.M. Vasarais, 18,656; P.M. Waters, 13,103; Accounts under \$8,000—3,200,311.

Other Payments (\$425,727,261)

Materials, Supplies, etc. (\$61,135,924):

Ampol Data Systems, 53,851; Anachemian Canada Inc., 50,590; Angus Reid Group, 57,635; Ansco Systems Inc., 98,000; Antares Electronics Inc., 53,768; Arie Shenkar and Associates Inc., 109,079; Arsene Charlebois Construction Ltd., 435,456; Arthurs-Jones Lithographing, 48,298; Autoland Chrysler Limited, 66,299; Avant Lithographic Inc., 49,398; Bach-Simpson

Ltd., 55,603; J.T. Bangs Construction Ltd., 49,739; Baxter Corporation, 469,416; Beckman Instruments Inc., 463,383; Bell Canada, 1,797,337; Bit Byte Nibbling, 68,335; Blue Jay Sprinkler Systems Inc., 74,112; Brinkmann Instruments Inc., 44,202; D. Broome, 73,852; Bruce Grant Construction, 76,603; Brunette and Cadieux, 113,952; Business Management Service, 79,899; Caledon Laboratories Ltd., 56,926; G. and B. Campbell, 55,621; Canada Post Corporation, 879,524; Canadian Corps of Commissionaires, 102,252; Canal Contractors, 50,570; Canberra Packard Canada Ltd., 97,449; Cantel, 48,419; C.A. Paradis Inc., 70,522; Capital Security and Investigations, 73,042; Cargill Limited, 50,893; Cari-All Products Inc., 63,201; Carleton Roman Catholic School Board, 82,661; G. Carriere, 128,422; Cecconi/ Simone Inc., 59,380; Central Ontario Web Ltd., 50,678; CGV Builders Co. Limited, 75,494; Claude Carriere Construction, 63,906; CM Inc., 587,032; Commission Hydro Electrique D'Alfred, 112,365; Compugen Systems Ltd., 647,520; Computer Corporation of America, 193,142; Contractors Network, 137,579; Coral Technologies Inc., 112,502; Coulter Electronics of Canada, 116,089; County of Huron, 63,008; Creative Premises Ltd., 141,162; Dale Intermediaries Ltd., 47,184; Data Technologies Inc., 262,793; Detailed Farm Buildings Ltd., 205,328; DGS Information Consultants, 96,062; Di Associates Inc., 235,871; R. Dick; 46,638; Dionex Canada Ltd., 174,148; Direct Dial/Connectivity Plus, 46,849; Dun and Bradstreet Software, 166,792; W.J. English, 46,456; Exeter Chrysler Limited, 48,120; Financial Systems Implementation Inc., 61,330; Fisher Scientific Limited, 454,406; Forma Scientific, 86,235; Garvey Construction Limited, 50,192; Gerry Brizard Mechanical Ltd., 71,620; Gestetner Inc., 80,191; B.J. Goddal, 62,654; Grand and Toy Limited, 171,933; Grant Development Corporation, 211,236; Green Valley Farms Inc., 130,048; Grenville Printing and Management, 88,436; Guy Saumure and Sons, 150,524; Hewlett Packard (Canada) Ltd., 754,346; High Quality Computer Services Inc., 95,000; D. Hodgins, 62,450; Idexx Laboratories Inc., 64,398; Ils International Library Systems Corp., 60,598; Impaq Marketing 348,672; Independent Study, 55,749; Information Systems Management, 1,128,934; Information Technology, 92,300; Ingram and Bell Scientific, 53,206; Intervet Canada Inc., 64,879; J and D Systems Inc., 82,178; Johns Scientific Inc., 51,786; Karstan Communications Inc., 56,579; Kerf Kuts Construction, 55,499; Kodak Canada Inc., 60,963; J. Konecny, 54,387; Kuipers Construction Limited, 107,051; P. Lawson Travel, 274,558; Leica Canada Inc., 115,985; E.G. Lewin, 73,862; Lincoln County Board of Education, 69,315; Listowel Feed Mill (1988) Ltd., 370,228; Logical Access, 117,110; MacPherson, Swire and Associate, 61,320; Magna Informatics, 225,215; Maple Grove (Kemptville) Ltd., 98,962; Maracle Press Limited, 82,346; Marion's Contract Cleaning, 82,450; McCann Computer Systems Ltd., 51,963; McCaustlin Installation Inc., 95,112; L. McClure 67,076; B. McCulloch, 59,462; McLaren Press Limited, 77,844; Media Buving Services Limited, 2,736,692; M-G Construction (Fergus) Ltd., 300,964; D. Middleton, 45,082; Miles Canada Inc., 69,992; Millipore (Canada) Ltd., 381,324; Milton Hydro Electric Commission, 76,877; Ministries: Attorney General, 846,367; Government Services, 6,074,190; Industry, Trade and Technology, 1,625,491; Management Board, 70,373; Transportation, 110,725; M. Millwrights Ltd., 92,942; J.L. Morgan, 50,427; Moore Business Forms, 44,320; Morris Graphics Limited, 99,882; Multicolor Printing Limited, 66,367; W. and S. Nahrgang, 47,399; Neucom Management Systems Inc., 64,967; Nissei Sangyo Canada Inc., 536,292; Northern Industrial Services, 81,444; Northern Telephone Limited, 53,439; Nutritional Services, 122,073; Ontario Milk Marketing Board, 83,731; Oracle Corporation Canada Inc., 61,013; Oxford County Board of Education, 66,064; L.W. Paling, 46,018; P.C. Canada Networks Inc., 59,607; Peat, Marwick and Thorne, 48,175; Perkin Elmer (Canada) Ltd., 156,458; Petro Canada, 121,010; Phoenix Information Systems Ltd., 219,534; Pitney Bowes of Canada Ltd., 96,110; Plantagenet Printing, 107,130; Postage By Phone, 350,868; Post Farm Structures Limited, 75,700; Price Waterhouse, 64,985; Professional Computer Consultants, 71,697; Professional Testers Group, 203,899; Prolion Development, 45,000; Purolator Courier Ltd., 343,293; R.A. Free and Associates Inc., 62,813; Ralston Purina Canada Inc., 169,992; RBW Graphics, 58,095; Receiver General for Canada, 171,966; Reed Stenhouse Insurance, 84,354; Richards Packaging Inc., 96,174; Ridgetown Feed Supply Ltd., 47,548; R and K Investments (Blenheim) Ltd., 61,290; P.A. Roy Insurance Brokers Inc., 46,102; J.D. Rupert, 47,519; Sales and Merchandising Group, 573,566; Shell Canada Products Limited, 105.615; Silverside Computer Systems Inc., 96,497; SMW Advertising Ltd., 167,200; Soquelec Ltd., 83,210; Stor-Mor Limited, 60,867; Swiss Print and Graphics Limited,

95,472; Systematix, 81,765; C. Sytsma, 52,402; Tait Bros. Contracting Ltd., 45,732; Taurus Consulting and DRT, 87,330; T.C. Consultant, 58,905; Telecompute Business Centre, 74,628; Tetra Pak Inc., 86,184; J. Timmermans, 46,004; The Swail Group Inc., 72,216; Triathlon Vehicle Leasing, 1,106,789; Tri-Graphic, 56,120; Tri Plan Inc., 73,877; United Co-operative of Ontario, 185,754; University of Guelph, 1,191,671; University of Waterloo, 51,798; D. Uruh, 81,401; Upper Canada Janitorial, 122,378; L.C. Walkom, 45,337; Value Added Systems Inc., 102,465; M. Van Gassen, 47,202; Vertec Contractors Ltd., 159,187; M. Virag, 52,213; Vistek Ltd., 47,122; VWR Scientific Inc., 99,160; P. Walsh, 91,675; Ward Associates, 183,202; C. Watson, 172,453; WCM, 77,500; Webcom Limited, 138,691; Weiland Ford Sales Ltd., 138,162; Wellington Motors Limited, 137,379; We'll Roof You Inc., 60,154; J. Whitley, 87,045; Xerox Canada Ltd., 1,459,166; Accounts under \$44,000—20,041,661.

Grants, Subsidies, etc. (\$364,591,337):

Operating Grants re: Agricultural and Rural Services (\$204,001,440):

Farm Tax Rebate Program (\$159,363,277):

Cold Springs Farm Ltd., 200,670; Cuddy International Corp., 190,923; Accounts under \$109,000—158,971,684.

Farm Start Program (\$14,717,508):

Accounts under \$109,000—14,717,508.

Beginning Farmers' Assistance Program (\$875,094): Accounts under \$109,000—875,094.

Agricultural Finance Initiative Program (\$1,949,737):

Agricultural Commodity Corporation, 350,000; Commodity Loan Gurantee Program, 1,000,000; Ontario Private Mortgage Guarantee, 500,000; Accounts under \$109,000—99,737.

Net Income Stablization Account Program (\$5,791,657): Receiver General for Canada, 5,791,657.

Enhanced Counselling Emergency Assistance Program (\$558,783): Accounts under \$109,000—558,783.

Operating Loan Guarantees Program (\$31,479): Accounts under \$109,000—31,479.

Wolf, Bear and Hunter Damage Compensation Payments (\$785,071): Accounts under \$109,000—785,071.

Ontario Junior Farmer Establishment Loan Corporation, 260,000.

Rabies Indemnities (\$372,373): Accounts under \$109,000—372,373.

Grants and Subsidies re: Livestock (\$181,704): Accounts under \$109,000—181,704.

Family Farm Interest Rate Reduction Program (\$141,410): Accounts under \$109,000—141,410.

Grants Re: Bank Loans to Farmers and Interst Payment re: Commercial Disaster Relief Program (\$1,672):

Accounts under \$109,000—1,672.

Grants to Municipalities in Lieu of Taxes (\$44,775): Accounts under \$109,000—44,775.

Grants re: Land Stewardship II Program (\$7,240,553):
Ontario Soil and Crop Improvement Association, 1,301,050; Accounts under \$109,000—5,939,503.

Grants to: Ontario Soil and Crop Improvement Association, 157,515.

Grants for Red Meat Industry Development (\$3,137,629): Cow Calf Program (\$1,668,905): Accounts under \$109,000—1,668,905.

Stocker Slaughter Program (\$932,406): Accounts under \$109,000—932,406.

Sheep Program (\$268,290): Accounts under \$109,000—268,290.

Goat Program (\$48,528): Accounts under \$109,000—48,528.

Farm Business Management Assistance (\$219,500): Accounts under \$109,000—219,500.

Ontario Dairy Herd Improvement Corporation, 2,050,201.

Grants re: Designated Area Veterinary Service Program (\$865,512): Accounts under \$109,000—865,512.

Grants re: Feeder Cattle Assistance Program (\$18,995): Accounts under \$109,000—18,995.

Grants to Agricultural and Horticultural Societies (\$1,202,604): Accounts under \$109,000—1,202,604.

Grants re: Other Assistance to Agricultural and Rural Services (\$1,330,312): Accounts under \$109,000—1,330,312.

Less: Recoveries from Other Ministries (\$375,380): Management Board, 375,380.

Grants re: Foundation of Rural Living, 95,000.

Grants re: Northern Ontario Agricultural Projects (\$605,230): Accounts under \$109,000—605,230.

Less: Recoveries from Other Ministries (\$592,684): Northern Development and Mines, 592,684.

Grants re: Ag Care Program (\$334,431): Ag Care, 334,431.

Less: Recoveries from Other Ministries (\$132,216): Ministry of Environment, 132,216.

Grants to Ontario Public Farmers' Markets' Association, 114,000.

Grants re: Farm Safety Association, 63,350.

Grants re: Ontario Agri-Food Education Program (\$215,515): Ontario Agri-Food Education Inc., 215,515.

Grants re: Ontario Swine Artificial Association (\$350,000):
Ontario Swine Improvement Inc., 255,000; Accounts under \$109,000—95,000.

Tile Drainage Debentures and Loans—Interest Subsidy to Borrowers under *Tile Drainage Act*—2,237,403.

Municipal Taxes on A.R.D.A. Owned Property (\$8,930): Accounts under \$109,000—8,930.

Capital Grants (\$8,142,340):

Municipal Outlet Drainage (\$5,109,888):

Townships: Chatham, 125,541; Pelee, 112,562; Raleigh,122,261; Niagara Falls, 132,521; Southwest Oxford, 174,936; Spanish River, 201,896; Williamsburg, 414,025: Accounts under \$109,000—3,663,189.

Town: New Tecumseth, 162,957.

Land Stewardship II Program (\$1,745,827): Accounts under \$109,000—1,745,827.

Red Meat Industry Development Program (\$1,245,109): Cow Calf Program (\$817,312): Accounts under \$109,000—817,312.

Stocker Slaughter Program (\$283,049): Accounts under \$109,000—283,049.

Sheep Program (\$105,509): Accounts under \$109,000—105,509.

Goat Program (\$39,239): Accounts under \$109,000—39,239.

Seasonal Worker Housing Program (\$41,516): Accounts under \$109,000—41,516.

Grants (Operating) re: Food Industry Development (\$8,569,497):
Grants re: Foodland and Ontario Shared Cost (\$1,299,006):
Accounts under \$109,000—1,299,006.

Grants re: Export Sales Aid (\$543,493): Accounts under \$109,000—543,493.

Grants re: Sector Support Payments (\$1,656,998):

Cuddy International Corporation, 122,783: Strathroy Foods, 117,115; Fairlee Fruit Juice Ltd., 111,615; Quaker Oats Company, 118,750: Accounts under \$109,000—1,186,735.

Grants re: Other Food Industry Support Payments (\$70,000): Accounts under \$109,000—70,000.

Loans re: Food Processing Assistance Program (\$5,000,000): Ontario Development Corporation, 5,000,000.

Grants (Operating) re: Education and Research Program (\$43,240,296):

Grant Payments to University of Guelph re: Research Project, Agricultural Services, Diploma Courses and Other Training Programs, 33,816,500.

Grants to Ontario Veterinary College, 5,695,000.

Grants to Food System 2002 Research Fund, 700,000.

Grants to Food Industry Research Fund, 900,000.

Grants to Red Meat Research Fund. 845.000.

Grants re: Environmental Youth Corps Program, 245,446.

Grants re: Royal Agricultural Winter Fair, 170,000.

Grants re: Other Support for Education and Research Program, 68,350.

Grants re: Food Processing Assistance Program, 800,000.

Grants (Capital) re: Education and Research Facilities Program (\$3,000,000): Grants re: Siebens Drake Research Institute, 3,000,000.

Grants (Operating) re: Laboratory and Inspection Services Program (\$628,929):
Grants re: Ontario Stock Yards (\$378,191):
Ministry of Municipal Affairs, 378,191.

Grants re: Apiary Assistance Program (\$230,000): Ontario Beekeepers Association, 230,000.

Grants re: Other Support for Quality and Safety Program (\$20,738): Accounts under \$109,000—20,738.

Capital Grants re: Laboratory and Inspection Facilities Program (\$464,673):

Abattoirs Assistance Program (\$464,673):

Accounts under \$109,000—464,673.

Grants (Operating) re: Ministry Agencies (\$96,544,162) Gross Revenue Insurance Plan, 60,739,119.

Farm Income Stabilization Program (\$34,455,043):

Ontario Tripartite Stabilization Fund: White Beans, 20,247,625; Apples, 826,659; Colored Beans, 62,758; Honey, 25,636; Hogs, 10,130,578; Slaughter Cattle, 2,882,827; Lambs, 40,233; Cow Calf, 238,727.

Grants re: Grape and Wine Adjustment Fund, 1,350,000.

Statutory (\$41,589,775)

Minister's Salary (\$31,749)

Parliamentary Assistant's Salary (\$19,616)

Paul Klopp April 1, 1992 to March 31, 1993	. 9,808
Peter North	
Pat Hays	. 8,841

Subsidy Payments to the Ontario Crop Insurance Fund (\$34,925,111)

Payment of Guarantees under the Financial Administration Act (\$23,199)

Payments re: Guaranteed Bank Loans: Royal Bank of Canada, 23,199.

Tile Drainage Debentures, The *Tile Drainage Act* (\$6,590,100)


Tile Drainage Debentures:

Townships (\$6,590,100):

Ashfield, 187,400; Bosanquet, 112,200; Brooke, 100,800; Elma, 169,400; Logan, 155,400; McGillivray, 128,600; McKillop, 123,100; Mersea, 110,300; Plymtpton, 135,400; Stephen, 126,600; Tilbury East, 113,700; Warwick, 123,200; Accounts under \$109,000—5,004,000.

Summary of Expenditure

543,125,877
41,589,775
\$584,715,652



OFFICE OF THE ASSEMBLY

DETAILS OF EXPENDITURE

Voted

Salaries and Wages (\$18,712,867)

Temporary Help Services (\$478,590):

Infonet/Computer Science Canada Ltd., 48,285; Kelly Temporary Services Ltd., 49,587; Ministry of Treasury and Economics, 176,837; PD Bureau (England), 100,642; Accounts under \$44,000—103,239.

Employee Benefits (\$3,655,282)

Payments for: Canada Pension Plan, 261,776; Group Life Insurance, 43,076; Long Term Income Protection, 92,103; Employer Health Tax, 388,913; Supplementary Health and Hospital Plan, 129,608; Dental Plan, 150,310; Public Service Pension Fund, 999,276; Unfunded Liability—Public Service Pension Fund, 921,157; Unemployment Insurance, 538,600.

Other Benefits: Maternity Leave Allowances, 86,307; Severance Pay, 37,646.

Workers' Compensation Board, 6,510.

Travelling Expenses (\$210,649)

C. DesRosiers, 29,444; K. Koch, 8,378; J. Poirier, 14,733; D. Warner, 11,623; Accounts under \$8,000—146,471.

Other Payments (\$87,699,041)

Materials, Supplies, etc. (\$25,979,515):

A and A Painters and Decorators Ltd., 58,760; Acme Slate and Tile Co. Ltd., 90,249; Ainsworth Electric Co. Ltd., 58,904; Allan Crawford Associated Ltd., 69,106; Apple Canada Inc., 56,319; Architectural Phases Inc., 63,332; Asquith Interior Dimensions, 63,679; Avant Litho Graphics Inc., 508,201: Bamford Produce Co. Ltd., 49,124: Bancliffe Contracting, 92,026: Bell Canada, 124,592; Buttcon Ltd., 5,967,706; Canebsco Subscription Services Ltd., 175,324; CAS Interiors Inc., 114,611; CCS Computer Cable System Inc., 46,201; City of Toronto, 50,048; Michael Clegg Professional Corp., 54,241; Compugen Systems Ltd., 85,675; Computerland, 128,170; Computer Shack, 92,144; Congressional Information Services Inc., 45,491; Cooksville Interiors Ltd., 54,491; Corporate National Construction Ltd., 135,795; Dinardo Contractors Ltd., 78,727; Dundurn Press Ltd., 71,026; Entré Computer Centre, 74,209; Fiber Optics Canada Inc., 119,231; GEAC Canada Ltd., 368,507; Genest Murray DesBrisay Lamek, 66,819; H N Construction Ltd., 77,568; Harmony Printing Ltd., 259,236; Hickeson-Langs Supply Company, 65,982; Howarth and Smith Ltd., 628,388; Info Pro, 73,806; International Business Machines Canada Ltd., 91,229; Jarrett Construction and Management Ltd., 87,524; John Coutts Library Services Ltd., 47,344; Julian Smith and Associates, Architects, 115,560; Karrys Bros. Ltd., 63,933; Lanstart Communications Inc., 61,163; Micromedia Ltd., 48,367; Ministries: Government Services, 7,799,079; Solicitor General, 456,811; Nathanail Captioning Enterprises Inc., 143,368; Northern Elevator Service, 45,900; Omnitronix, 90,122; Patriot Computer Corp., 131,743; Ross Clair, 69,237; Sci-Computer Shack, 45,614; Sears and Switzer, 137,438; Shoaltes and Zaback Architects, 133,812; TV Ontario, 1,115,807; University of Toronto Press, Order Fulfilment Division, 75,406; C.A. Ventin, Architect Ltd., 528,558; Video Design Systems Inc., 63,947; Wang Canada Ltd., 55,523; Westor Plumbing and Heating Ltd., 44,850; Xerox Canada Inc., 252,843; Accounts under \$44,000—4,206,649.

OFFICE OF THE ASSEMBLY --- Continued

Less: Recoveries from Sales and Miscellaneous Deposits (\$1,149,981):

Food and Beverage/Gift Shop Services, 1,122,284; Accounts under \$44,000—27,697.

Transfer Payments (\$173,434):

Canadian Political Science Association re: Legislative Interns, 173,434.

Members' Indemnities and Allowances, Accommodation and Travel (\$11,318,829): Indemnities (\$5,773,999):

128 Members at \$44,675; 1 Member at \$36,128; 1 Member at \$19,471.

Additional Indemnities (\$210,283):

Leader of the Opposition—L. McLeod, 32,701; Leader of the Progressive Conservative Party—M. Harris, 23,280; Opposition House Leader—M. Elston, 12,491; Opposition Deputy House Leader—J. Bradley, 6,791; Speaker—D. Warner, 24,139; Deputy Speaker and Chair of the Committees of the Whole House—G. Morin, 10,102; Deputy Chair of the Committees of the Whole House—D. Drainville, 6,605; M. Farnan, 431; N. Villeneuve, 7,017; Government Whips—D. Abel, 6,175; C. Haeck, 6,175; W. Ferguson, 2,583; T. Rizzo, 3,104; Chief Opposition Whips—S. Mahoney, 9,576; Opposition Caucus Chair—D. Ramsay, 8,560; Opposition Whips—A. Curling, 6,175; F. Miclash, 6,175; Chief Progressive Conservative Party Whip—D. Cunningham, 8,618; Progressive Conservative Caucus Chair—N. Sterling, 7,704; Progressive Conservative Party House Leader—E. Eves, 10,655; Progressive Conservative Deputy House Leader—D. Cousens, 5,613; Progressive Conservative Party Whip—D. Turnbull, 5,613.

Less: Recoveries from Members (\$1,055).

Chairs and Vice Chairs of Standing and Select Committees (\$114,685):

C. Beer, 8,583; M. Brown, 8,669; B. Callahan, 135; E. Caplan, 135; J. Cordiano, 5,217; M. Cooper, 3,963; H. Daigler, 5,166; D. Drainville, 135; N. Duignan, 7,676; M. Farnan, 2,536; R. Hansen, 8,669; C. Jackson, 5,762; P. Kormos, 8,693; E. MacKinnon, 3,267; R. Mancini, 8,534; M. Marland, 3,468; C. McClelland, 5,217; A. McLean, 5,232; M. Morrow, 8,708; S. Offer, 384; R. Runciman, 8,693; J. Sola, 81; D. White, 5,762.

Allowance for Expenses (\$1,936,600):

128 Members at \$14,984; 1 Member at \$12,117; 1 Member at \$6,531.

Leaders' Allowance (\$16,863):

M. Harris, 2,810; L. McLeod, 5,622; R. Rae, 8,431.

Members' Benefits (\$631,318):

Payments for: Canada Pension Plan, 89,103; Group Life Insurance, 144,759; Long Term Income Protection, 31,823; Employer Health Tax, 140,311; Supplementary Health and Hospital Plan, 54,555; Dental Insurance Plan, 121,046.

Other Benefits: Severance Pay, 27,383; Death Benefits, 22,338.

Accommodation and Travel (\$2,636,136):

Members' Accommodation and Travel Expenses, 2,636,136.

Members' Office Support (\$29,978,685):

Salaries and Wages (\$17,685,671):

Temporary Help Services (\$36,098):
Accounts under \$44,000—36,098.

Employee Benefits (\$2,858,514):

Payments for: Canada Pension Plan, 321,788; Group Life Insurance, 43,135; Long Term Income Protection, 90,563; Employer Health Tax, 372,649; Supplementary Health and

OFFICE OF THE ASSEMBLY — Continued

Hospital Plan, 131,503; Dental Plan, 154,067; Public Service Pension Fund, 935,945; Unemployment Insurance, 629,955.

Other Benefits: Maternity Leave Allowances, 72,561; Severance Pay, 82,846.

Workers' Compensation Board, 23,502.

Travelling Expenses (\$167,982):

Accounts under \$8,000-167,982.

Materials and Supplies (\$9,266,518):

Apple Canada Inc., 49,127; Bayweb, Division of Georgian Industries Corp., 105,511; Bell Canada, 982,940; Cambrian-Parsons, 70,397; Canada Post Corporation, 115,484; Cantel Inc., 50,398; Compugen Systems Ltd., 44,259; Del Charters Litho Inc., 622,929; Dominion Regalia, 87,048; Enviro Print, 91,259; First Avenue Clearing Corp., 116,791; Globe Graphic Communications Inc., 165,264; Graphic Papers, 48,029; Imperial Press, 54,691; Inter City Papers Ltd., 57,816; Milner Graphics, 87,111; Ministry of Government Services, 1,848,202; Northern Telephone Ltd., 45,350; Patrick Office Inc., 51,659; Pro-Art Graphics Ltd., 57,068; Purolator Courier Ltd., 75,164; Roma Printing, 80,304; Thistle Printing, 397,220; Ultra Innovations Inc., 55,037; Xerox Canada Ltd., 189,691; Accounts under \$44,000—3,717,769.

Committees (\$811,423):

Per diem Allowances for Meeting Expenses (\$179,995):

D. Abel, 1,213; Z. Akande, 1,840; T. Arnott, 1,280; C. Beer, 2,139; G. Bisson, 400; J. Bradley, 960; M. Brown, 2,705; R. Callahan, 1,920; E. Caplan, 1,840; G. Carr, 2,640; J. Carter, 2,560; D. Christopherson, 160; J. Cleary, 2,480; S. Conway, 800; M. Cooper, 2,926; J. Cordiano, 1,920; D.E. Cunningham, 2,400; A. Curling, 1,840; G. Dadamo, 1,480; H. Daigeler, 1,840; D. Drainville, 560; N. Duignan 2,984; R. Eddy, 1,360; M. Farnan, 1,120; Fawcett, 1,920; W. Ferguson, 800; D. Fletcher, 1,920; R. Frankford, 2,320; B. Grandmaître, 1,600; C. Haeck, 2,560; R. Hansen, 3,389; C. Harnick, 1,200; M. Harrington, 1,440; P. Hayes, 2,400; J. Henderson, 80; R. Hope, 3,680; B. Huget, 3,360; C. Jackson, 3,572; N. Jamison, 1,760; P. Johnson, 2,480; L. Jordan, 320; P. Klopp, 1,760; P. Kormos, 4,930; M. Kwinter, 1,520; W. Lessard, 1,520; E. MacKinnon, 1,120; S. Mahoney, 400; G. Malkowski, 1,840; G. Mammoliti, 1,600; R. Mancini, 5,201; R. Marchese, 2,080; M. Marland, 2,400; I. Mathyssen, 1,200; T. Martin, 1,040; C. McClelland, 640; D. McGuinty, 2,160; A. McLean, 2,240; L. McLeod, 80; F. Miclash, 1,200; G. Mills, 880; G. Morin, 240; M. Morrow, 2,636; B. Murdoch, 2,000; S. Murdock, 1,440; L. O'Connor, 2,320; S. Offer, 2,800; Y. O'Neill, 1,920; S. Owens, 3,680; A. Perruzza, 1,600; G. Phillips, 1,760; D. Poole, 1,280; D. Ramsay, 2,960; T. Rizzo, 1,520; R. Runciman, 1,940; T. Ruprecht, 480; J. Sola, 640; G. Sorbara, 560; N. Sterling, 3,760; B. Sullivan, 2,000; K. Sutherland, 1,200; A. Swarbrick, 880; D. Tilson, 3,520; D. Turnbull, 2,080; N. Villeneuve, 1,680; B. Ward, 3,280; D. Waters, 1,360; P. Wessenger, 2,480; D. White, 2,400; G. Wilson, 1,680; J. Wilson, 4,640; D. Winninger, 2,640; E. Witmer, 2,000; L. Wood, 2,720; J. Wiseman, 1,920.

Travelling Expenses (Members of Provincial Parliament) (\$221,622):

D. Abel, 608; Z. Akande, 621; T. Arnott, 780; C. Beer, 3,035; G. Bisson, 1,372; J. Bradley, 1,026; M. Brown, 4,356; R. Callahan, 1,417; E. Caplan, 3,160; G. Carr, 1,872; J. Carter, 3,462; D. Christopherson, 135; J. Cleary, 3,232; S. Conway, 742; M. Cooper, 2,188; J. Cordiano, 714; D. E. Cunningham, 2,236; A. Curling, 513; G. Dadamo, 3,109; H. Daigeler, 3,553; D. Drainville, 551; N. Duignan, 2,919; R. Eddy, 2,933; M. Farnan, 842; J. Fawcett, 3,093; W. Ferguson, 1,708; D. Fletcher, 1,222; R. Frankford, 1,373; B.Grandmaître, 3,103; C. Haeck, 2,777; R. Hansen, 3,651; C. Harnick, 1,863; M. Harrington, 1,095; P. Hayes, 3,966; J. Henderson, 27; R. Hope, 5,034; B. Huget, 4,609; C. Jackson, 5,892; N. Jamison, 2,542; P. Johnson, 3,611; L. Jordon, 485; P. Klopp, 3,104; P. Kormos, 4,045; M. Kwinter, 513; W. Lessard, 2,851; E. MacKinnon, 2,439; S. Mahoney, 812; G. Malkowski, 621; G. Mammoliti, 1,088; R. Mancini, 7,488; R. Marchese, 1,082; M. Marland, 2,031; T.

OFFICE OF THE ASSEMBLY -- Continued

Martin, 3,346; I. Mathyssen, 1,118; D. McGuinty, 4,110; C. McClelland, 1,928; A. McLean, 2,038; F. Miclash, 4,326; G. Mills, 575; G. Morin, 81; M. Morrow, 2,055; B. Murdoch, 1,611; S. Murdock, 2,847; L. O'Connor, 2,295; S. Offer, 3,301; Y. O'Neill, 3,776; S. Owens, 4,123; A. Perruzza, 960; G. Phillips, 1,674; D. Poole, 432; D. Ramsay, 4,815; T. Rizzo, 1,671; R. Runciman, 2,054; T. Ruprecht, 365; J. Sola, 369; G. Sorbara, 54; N. Sterling, 5,788; C. Stockwell, 405; B. Sullivan, 1,346; K. Sutherland, 900; A. Swarbrick, 360; D. Tilson, 4,481; D. Turnbull, 2,450; N. Villeneuve, 3,259; B. Ward, 5,824; D. Waters, 1,878; P. Wessenger, 3,487; D. White, 3,861; G. Wilson, 1,226; J. Wilson, 5,072; D. Winninger, 4,138; E. Witmer, 2,382; L. Wood, 5,819; J. Wiseman, 1,521.

Travelling Expenses (Non Members) (\$68,483): Accounts under \$8,000—68,483.

Materials and Supplies (\$341,323):

Day Advertising Group Inc., 148,473; Accounts under \$44,000—192,850.

(Note: Total Expenditures Above of (\$811,423), Restated by Committee:

Standing Committee on Administration of Justice, 69,931; Standing Committee on Estimates, 12,459; Standing Committee on Finance and Economic Affairs, 125,098; Standing Committee on General Government, 18,640; Standing Committee on Government Agencies, 58,174; Standing Committee on the Legislative Assembly, 82,200; Standing Committee on the Ombudsman, 46,268; Standing Committee on Public Accounts, 66,719; Standing Committee on Regulations and Private Bills, 2,622; Standing Committee on Resources Development, 189,724; Standing Committee on Social Development, 137,969; Select Committee on Ontario in Confederation, 1,619.

Caucus Support (\$11,382,454):

Salaries and Wages (\$7,136,663):

Temporary Help Services (\$71,806):

Ministry of Treasury and Economics, 61,880; Accounts under \$44,000—9,926.

Employee Benefits (\$1,079,377):

Payments for: Canada Pension Plan, 106,838; Group Life Insurance, 17,377; Long Term Income Protection, 36,577; Employer Health Tax, 154,169; Supplementary Health and Hopsital Plan, 51,418; Dental Plan, 60,031; Public Service Pension Fund, 376,622; Unemployment Insurance, 210,936.

Other Benefits: Maternity Leave Allowances, 9,243; Severance Pay, 52,107; Death Benefits, 3,795.

Workers' Compensation Board, 264.

Travelling Expenses (\$213,999):

M. Harris, 2,294; L. McLeod, 3,240; Accounts under \$8,000-208,465.

Materials and Supplies (\$2,952,415):

A.B. Dick Company of Canada Ltd., 49,500; A.M. International Inc., 70,341; Apple Canada, 108,822; Digital Equipment of Canada, 50,893; Inter City Papers Ltd., 54,486; Ministry of Government Services, 121,916; Pitney Bowes of Canada Ltd., 115,069; QMS Canada Inc., 75,097; Videoscope Ltd., 101,905; Xerox Canada Ltd., 282,351; Accounts under \$44,000—1,922,035.

Commission on Election Finances (\$1,343,272):

Salaries and Wages (\$627,464):

Temporary Help Services (\$9,249): Accounts under \$44,000—9,249.

OFFICE OF THE ASSEMBLY — Continued

Employee Benefits (\$93,126):

Payments for: Canada Pension Plan, 7,070; Group Life Insurance, 1,293; Long Term Income Protection, 2,679; Employer Health Tax, 13,758; Supplementary Health and Hospital Plan, 3,712; Dental Plan, 4,362; Public Service Pension Fund, 30,716; Unfunded Liability—Public Service Pension Fund, 13,117; Unemployment Insurance, 16,419.

Travelling Expenses (\$8,032):

D. MacDonald, 195; Accounts under \$8,000-7,837.

Materials and Supplies (\$648,483):

Ministry of Government Services, 198,889; B.G. Nayman, 50,614; Tory Tory DesLauriers and Binnington, Toronto Dominion Centre, 71,613; Accounts under \$44,000—327,367.

Less: Miscellaneous Recoveries (\$33,833).

Information and Privacy Commission (\$7,635,906):

Salaries and Wages (\$5,107,014):

Temporary Help Services (\$90,635):

The People Bank, 71,426; Accounts under \$44,000—19,209.

Employee Benefits (\$793,339):

Payments for: Canada Pension Plan, 58,743; Group Life Insurance, 11,141; Long Term Income Protection, 23,506; Employer Health Tax, 101,378; Supplementary Health and Hospital Plan, 31,644; Dental Plan, 37,145; Public Service Pension Fund, 285,783; Unfunded Liability-Public Service Pension Fund, 99,515; Unemployment Insurance, 122,766; Accounts under \$44,000—11,364.

Other Benefits: Maternity Leave Allowances, 6,676.

Workers' Compensation Board, 3,678.

Travelling Expenses (\$44,066):

T. Wright, 7,535; Accounts under \$8,000—36,531.

Materials and Supplies (\$1,691,487):

Charlez Translation Ltd., 55,353; Computer Task Group of Canada Inc., 144,106; Crowntek Business Centres Inc., 69,578; Grenville Printing and Management Ltd., 52,889; Krugarand Corporation, 703,297; Accounts under \$44,000—666,264.

Commission on Conflict of Interest (\$225,504):

Salaries and Wages (\$72,033).

Employee Benefits (\$10,311):

Payments for: Canada Pension Plan, 906; Group Life Insurance, 143; Long Term Income Protection, 302; Employer Health Tax, 1,228; Supplementary Health and Hospital Plan, 377; Dental Plan, 447; Public Service Pension Fund, 3,425; Unfunded Liability-Public Service Pension Fund, 1,505; Unemployment Insurance, 1,978.

Travelling Expenses (\$476):

Accounts under \$8,000—476.

Voted

OFFICE OF THE ASSEMBLY — Concluded

d Supplies (\$142 684).

Salaries and Wages

Travelling Expenses

Summary of Expenditure			
Payment to the account	2,090,609		
Contributions To The Legislative Asser	mbly Retirement Allowances Account (\$2,090,609)		
Statut	tory (\$2,090,609)		
Total Other Payments			
G.T. Evans,127,401; Accounts under	\$44,000—15,283.		

Other Payments	87,699,041	
Statutory		110,277,839 2,090,609
Till I Francisk of Office of the Association	•	0440 000 440

18,712,867

3,655,282

210,649

MINISTRY OF THE ATTORNEY GENERAL

Hon. Marion Boyd, Minister Hon. Howard Hampton, Minister

DETAILS OF EXPENDITURE

Voted

Salaries and Wages (\$311,847,036)

Temporary Help Services (\$2,782,556):

Adia The Employment People, 89,399; DGS Group, 162,336; Drake Office Overload, 53,457; Eleanor Michael Personnel Inc., 131,541; Goodwill, 135,297; Kelly Girl Service of Canada Ltd., 92,243; Kent Legal, 123,842; Manpower Services Ltd., 96,600; Marion Jeffrey Personnel Ltd., 80,765; P D Bureau (England), 630,137; The People Bank, 139,766; The Personnel Department, 48,803; Pinstripe Personnel Inc., 50,748; Profile Consultants, 128,981; Read, Davis, Walker Management Ltd., 165,194; Tosi Temporary Office Service Inc., 86,148; Accounts under \$44,000—567,299.

Employee Benefits (\$57,236,269)

Payments for: Canada Pension Plan, 4,045,401; Group Life Insurance, 610,742; Long Term Income Protection, 2,249,685; Employer Health Tax, 6,348,161; Supplementary Health and Hospital Plan, 1,940,906; Dental Plan, 1,806,536; Provincial Judges Pension Fund, 12,140,000; Public Service Pension Fund, 11,433,212; Unfunded Liability—Public Service Pension Fund, 5,306,074; Unemployment Insurance, 7,761,781.

Other Benefits: Maternity Leave Allowances, 1,041,456; Attendance Gratuities, 326,360; Severance Pay, 2,486,948; Death Benefits, 23,982.

Workers' Compensation Board, 379,480.

Less: Recoveries from Other Ministries (\$664,455): Accounts under \$44,000—664,455.

Travelling Expenses (\$5,966,036)

Hon. M. Boyd, 314; Hon. H. Hampton, 14,202; G. Thomson, 14,942; J. Adams, 18,443; B.J. Allison, 9,270; C.B. Allott, 10,531; F.M. Armstrong, 9,849; W.D. August, 9,627; D. Baig, 17,786; T.F. Baines, 13,296; A.B. Ball, 10,573; J.D. Bark, 9,298; P.A. Barnes, 8,721; C.A. Beach, 9,278; J.E. Beadow, 10,923; D. Beatch, 8,756; R.N. Beaudoin, 20,945; P.R. Belanger, 8,049; J.F. Bennett, 9,049; R. Bertozzi, 8,010; J.M. Bordeleau, 16,902; R. Bourret, 17,964; D.W. Brown, 8,373; R.L. Budgell, 11,782; M.E. Buffington, 16,831; G.A. Burkert, 9,859; D. Butt, 8,001; G.A. Campbell, 37,086; R.E. Carr, 19,745; B. Cavion, 9,141; W.S. Chmiel, 31,539; R.D. Clarke, 8,078; R.K. Clark, 13,271; A.J. Clement, 13,938; M. Clement, 10,633; G.E. Cloutier, 31,945; D.S. Colbourne, 9,856; J. Collins, 17,275; J.F. Dale, 10,872; P. Daub, 16,352; A. Delfino, 15,303; N.S. Douglas, 13,858; D.C. Downie, 9,486; R. Ducharme, 14,571; P.W. Dunn, 12,424; D.A. Ebbs, 10,670; D.E. Edwards, 10,417; J.D. Evans, 32,389; R.J. Flaherty, 18,881; R.N. Fournier, 28,376; D.G. Fraser, 10,099; D.L. Fuller, 14,388; J. Gagnon-Gravelle, 18,897; J.M. Gammell, 10,464; L.L. Gauthier, 18,072; G.N. Glaude, 26,516; P.S. Glowacki, 17,922; A. Godin, 10,744; A.M. Graham, 10,123; R.R. Griffis, 10,331; A.L. Guay, 10,362; P.L. Guenette, 8,735; T. Hall, 18,622; J. Hanrahan, 9,242; G.A. Harron, 37,153; J. Heatherington, 12,195; B. Heidenreich, 11,427; G.D. Heroux, 10,067; M. Hogan, 9,368; C.W. Holmes, 8,447; R.G.E. Hunter, 18,647; P.W. Hurrell, 8,918; L. Hurteau, 9,998; S.C. Hutchison, 22,272; L. Imonti, 8,559; A.P. Ingram, 8,865; R.A. Ingram, 10,050; M.E. Johnson, 12,891; J.B. Johnston, 19,336; S.F. Jolly, 23,788; K.S. Joseph, 14,821; L. Kaplanis, 19,595; N.M.

MINISTRY OF THE ATTORNEY GENERAL — Continued

Katary, 33,518; G.F. Keay, 10,052; R. Khawly, 27,596; W.E. King, 9,931; D.K. Kirkland, 14,306; B. W. Krushelnicki, 23,568; G.R. Kunnas, 11,992; R. Lajoie, 15,160; R. Lalande, 18,974; M. Lambert, 22,071; R.A. Lamoureux, 12,810; V.A.R. Lampkin, 8,432; G.S. Lapkin, 21,838; J.G. Lebel, 8,954; B.F. Lee, 8,010; J.S. Lee, 12,641; B.W. Lennox, 14,776; R.M. Le Sarge, 31,912; R.B. Lester, 14,260; S.B. Linden, 27,218; J. Little, 20,198; B.W. Long, 8,140; L.J. Lowenberger, 16,203; R.S. Mackenzie, 17,230; B.E. Macphee, 8,638; W.G. Mahaffy, 16,004; W.J. Manuel, 8,418; T.C. Marshall, 9,941; R.G. Masse, 17,332; M.L. Mathieson, 9,024; A.M. McConnell, 15,226; B.W. McCullough, 8,788; D.E. McGarry, 26,477; P. McCreavy, 12,752; G.E. Michel, 22,785; H.M. Mick, 10,525; D.W. Middleton, 9,040; C.M. Millar, 10,712; J. Mills, 11,720; D. Mitchell, 20,456; H. Momotiuk, 18,713; L.T. Montgomery, 8,219; W.R. Morency, 11,294; J.R. Morgan, 9,530; G.E. Morris, 18,020; R.N. Morris, 8,420; A.D. Murphy, 21,376; A.P. Nasmith, 13,195; L.A. Nicol, 10,347; M.J. Nolan, 10,063; R.D. Owen, 9,233; M. Owens, 14,598; B.E. Payne, 19,293; J.N. Pepper, 9,258; H. Perron, 8,422; G.J. Petmanis, 11,775; G. Pockele, 9,211; J.H. Revnolds, 9,143; R.W. Rodman, 21,934; M.A. Rosenberg, 11,764; L.D. Rossi, 19,482; W. Ross, 13,173; J. Roud, 12,886; R.T. Runciman, 8,691; D.J. Russell, 8,953; D.A. Scapinello, 19,678; E.M. Schnall, 12,291; D.G. Scott, 8,076; J.A.D. Seaton, 10,499; R. J. ST. Clair, 8,417; G.W. Swayze, 8,262; R.P. Taillon, 9,887; D.J. Thomas, 9,350; G.I. Thomson, 10,967; T.C. Tierney, 8,446; W.B. Trafford, 12,117; H.A. Vogelsang, 11,087; R.J. Walneck, 28,748; B. Wardell, 8,250; F.W. Watty, 18,245; A.R. Webster, 10,353; J.A. Wheler, 11,715; T.C. Whetung, 10,645; P.D. White, 10,117; P.G. Wilkes, 17,629; T.J. Wills, 9,723; D.A. Wilson, 11,316; L.J.B. Wolf, 8,491; T.M. Wood, 8,702; T. Yao, 14,401; R.A. Young, 9,463; M.J. Zaitzeff, 8,657; Accounts under \$8,000—3,537,289.

Other Payments (\$373,598,393)

Materials, Supplies, etc. (\$127,933,425)

P.C. Abinakle, 79,125; Aboriginal Legal Services of Toronto, 68,298; ABS Group Inc., 72,596; R.W. Ainsley, 46,880; Ainsworth Electric Co. Limited, 120,861; The Alger Press Limited, 65,062; Allseating Corporation, 406,233; American Express Canada Inc., 53,840; F.J. Amyotte, 46,469; Artistic Stationery Co. Ltd., 156,627; Associates in Psychiatry, 129,326; Atchison and Denman Court Reporting Services Ltd., 73,552; AT and T Canada Inc., 178,795; Babbco Office Services Ltd., 140,899; R. Beck, 51,814; M. Belanger, 50,719; R.M. Belcastro, 50,394; Bell Canada, 1,664,164; Bell Information Systems, 361,725; T. Bera, 53,272; J.W. Berthelot, 59,435; B.L. Billings, 44,817; L. Blackburn, 75,153; Bode and Tom, 68,354; M.E. Boose, 57,661; B.L. Booth, 51,428; Bordaire Ltd., 69,156; Borden and Elliot, 249,417; A. Brandon, 58,807; G.E. Brindisi, 52,849; Brinks Canada Ltd., 62,232; B.V. Brown, 59,783; W.H. Brownell, 71,223; J.K. Brownridge, 98,210; J.W. Bruinewood, 68,675; Bull HN Information Systems Ltd., 53,205; Business Data Services Limited, 194,200; Butterworths and Co. (Canada) Ltd., 329,972; Anne Calpin, 55,603; Canada Law Book Inc., 1,324,495; Canada News Wire Ltd., 62,234; Canada Post Corporation, 5,419,765; Canadian Bar Association-Ontario, 60,580; Canadian Corps of Commissionaires, 2,319,669; Carter, McCombs and Minden, 136,417; G.E. Carter, 58,651; W. Casey, 51,375; CGI Group, 54,957; V.A. Chang Alloy, 49,847; K. Chasse, 68,989; Chenier Lebel and Moore, 92,644; Choice Information Systems Inc., 53,210; Clarke Institute of Psychiatry, 2,815,994; Cole Business Furniture, 318,443; Commcorp Financial Services, 193,979; Compugen Systems Ltd., 1,503,392; Compu-Redi, 71,779; Computerland, 249,014; The Coopers and Lybrand Chartered Accountants, 87,053; City of Thunder Bay, 76,986; D.J. Cowan, 45,389; E.A. Cowie, 119,448; N. Crisante, 100,177; C.A. Crockett, 49,057; E.F. Crossland, 84,405; Crowntek Business Centres Inc., 587,067; C.R. Cupido, 44,031; Curtis Products Inc., 47,487; Daigneault and Caron, 66,790; Dale Intermediaries Ltd., 289,450; Data Business Forms, 44,434; Datafile, 140,124; Y.N. Dauphin, 65,338; A.W. Davidson, 70,308; R.J. Davidson, 61,076; K.F. Dear, 46,843; S.P. Dequanne, 49,479; DI Cecco Jones, 71,906; O.Z. Dignard, 48,801; DMR and Associates, 174,220; DMR Group Inc., 105,250; Dockstader and Dockstader, 66,411; J.P. Dow, 69,256; C.M. Drake, 46,490; D. Shuter Robes Ltd., 57,902; Dun and Bradstreet Software Services, 119,114; Durham Regional Police Force, 48,933; M.D. Dyck, 72,331; M.P. Eberhard, 90,833; EDS Canada, 248,047; D.J. Elliott, 52,362; Enterprise Ford Sales, 51,004; Ernst & Young Inc., 424,329; Evans Envelope Company Limited, 51,147; M.J. Fairburn, 84,690; M. Farmer, 54,717; J. Farnum, 70,495; Fasken Campbell Godfrey, 150,592; K.P.

MINISTRY OF THE ATTORNEY GENERAL -- Continued

Fawcett, 60,001; J.M. Ferron, 95,967; C.E. Fineberg, 52,212; Fleet-Chrysler Canada Ltd., 111,877; Freeman Rodgers Battaglia, 395,750; H.M. Gale, 51,332; Gazley Johnston, 60,255; Gemco Business Forms Inc., 49,554; Georgian Bay Telephone Systems Ltd., 126,052; L.M. Gibson, 81,212; D.J. Gignac, 51,716; H.S. Goldstein, 70,102; K.R. Goodman, 60,485; Gordon Adams Grenier, 45,749; Gorrell Grenkie, 48,588; J. Gottheil, 91,639; Grand and Toy Ltd., 390,534; S.M. Green, 107,618; Group Four Furniture Inc., 122,495; Guy Saumure and Sons, 191,300; Harcourts Ltd., 92,782; W.N. Hepburn, 51,708; G.C. Hewson, 59,616; C.E. Hicklings, 57.018; Hinkson Reporting Services Inc., 138,537; Holiday Inn, 79,031; A. Hollinrake, 61,073; H and R Property Management Ltd., 136,024; HTI Voice Solutions Limited, 113,690; R.L. Hurren, 73,270; C.V. Hurst, 63,444; R.W. Hurst, 68,538; IBM Canada Ltd., 180,553; Idea Courier (Canada) Ltd., 294,582; Impact Business Forms Ltd., 175,129; Information Managers, 48,278; Information Systems Management, 105,582; Informco Inc., 69,363; Interior Design Associates, 377,207; International Rose Reporting, 80,304; James Reeves and Buck, 89,331; JDP Computer Systems Inc., 116,167; J.F. Moore Litho, 185,190; J. Jukes, 46,299; J.J. Jurens, 111,470; R.H. Kaeding, 47,268; Kawartha Family Court Assessment Service, 58,572; L.J. Kay, 52,210; M.A. Kelly, 67,594; Kinwood Audio Visual Inc., 82,632; M.G. Kitlar, 55,325; C.A. Knelsen, 47,077; Knoll North America Corp., 1,169,403; Kodak Canada Inc., 680,079; Konica Business Machines, 112,583; P. Krause, 55,648; Lancaster Datamark Canada Inc., 46,438; Lanier Canada Inc., 109,883; Lanstart Communications, 157,724; O.J. Lawlor, 48,949; The Law Society of Upper Canada, 1,039,316; F. Kenneth Leahey, 137,500; E.F. Leavers, 46,446; G. Lecouteur, 57,512; R.E. Leggate, 61,795; E.G. Leighton, 57,611; O.F. Lent, 56,650; J.I. Levitt, 59,658; R.H. Lewin, 44,555; Lindquist Avey MacDonald Baskerville and Co., 697,180; Linktek Corporation, 70,529; L. Litwiller, 72,633; London Family Court Clinic, 194,444; London Police Force, 48,679; D. Lowry, 76,366; R.M. MacFarlane, 48,613; MacKey Bailey and Korb, 95,015; Mailing Innovations Ltd., 70,783; L.L. Malarczuk, 50,228; A.I. Malcolm, 45,659; Manufacturer Finance Programs Ltd., 55,416; K. Markham, 51,642; B.J. Marko, 48,458; M.J. Marra, 53,059; L.J. Mascotto, 56,142; S.M. Matchett, 53,857; K. Maudrell, 45,444; McChesney Rogers, 52,180; C.W. McEvoy, 61,280; McGibbon Bastedo Armstrong, 58,342; Donald McNeill, 45,200; Media Buying Services Ltd., 955,821; Memorex Telex Inc., 761,064; Metro Envelope Ltd., 59,016; Metropolitan Toronto Police, 207,478; Metro Toronto Special Committee on Child Abuse, 140,000; Micro Computers of Canada Inc., 592,016; Micromedia Ltd., 465,229; J.H. Millar, 48,789; L.M. Mills, 47,263; D.J. Millstone, 60,373; Milner Graphics, 156,512; Ministries: Office of the Assembly, 49,696; Correctional Services, 288,097; Government Services, 20,596,783; Management Board, 203,186; Natural Resources, 72,523; Revenue, 328,435; Solicitor General, 125,842; B.E. Minshall, 47,922; P. Mitchell, 91,047; Moore Business Forms and Systems Ltd., 350,014; K. Muthig, 51,055; NCR Canada Ltd., 47,431; S. Nettleton, 44,381; J. Newman, 47,472; Norfield Business Systems, 62,442; Norflex Business Systems, 45,441; Olivetti Systems and Networks Canada Ltd., 2,150,343; Ontario Filing Systems, 53,169; J.D. Ord, 54,014; J.J. Oreskovich, 47,634; M.T. O'Toole, 57,387; PC Networks Canada Inc., 152,802; Peat Marwick Thorne, 145,244; T. Pelpola, 80,378; Pitney Bowes, 174,240; Postage By Phone, 330,400; Prism Data Services Ltd., 196,416; Procom Professional Computer, 192,705; Programmerart Corporation, 87,273; Purolator Courier Ltd., 363,295; Queen City Bedding Co. Ltd., 75,178; Queen Street Mental Health Centre, 204,755; Queen's University, 91,645; Ramada Inn, 50,703; R. Ramnarine, 79,878; RDP Fulfillment Corporation, 56,586; B.J. Reade, 62,091; Regan Productions Inc., 57,996; The Regional Municipality of Peel, 113,090; W.T. Reinhardt, 47,737; Remtron Office Systems Ltd., 243,316; Richlore Construction Ltd., 151,849; Rosedale Livery Ltd., 133,193; W.S. Ross, 57,802; R. Stafford and Associates Ltd., 52,000; Sack Goldblatt Mitchell, 70,876; J.R. Sams, 46,457; Sancorp Systems Solutions Inc., 55,784; Savin Canada Inc., 224,644; R.C. Sculthorpe, 67,245; Senssyst Inc., 81,704; R.S. Shorttell, 47,895; Sills, Madorin, Snyder, Carere, 44,707; R. Simeon, 70,500; Simon and Anthony, 45,180; B. Sinai, 81,355; J.F. Sinden, 63,114; R.S. Smart, 45,809; G.E. Smith, 44,191; Solomon and Balinsky, 71,150; Somerville National Leasing, 142,276; L.M. Spracklin, 47,350; D.S. Stafford, 44,677; Star Quality Office Furniture, 166,243; C. Starr, 47,480; D.I. Stewart, 73,518; W.H. Stewart, 57,005; D.E. Stokes, 61,413; M. Streete, 51,624; A. Suissa, 58,043; Swissotel, 51,583; Tella Inc., 194,200; Tenet Computer Group Inc., 67,474; Thomson Professional Publishing Canada, 1,484,262; Tippet-Richardson Limited, 64,544; G. Tisi, 51,791; Toronto Stamp Inc., 126,922; C.A. Torry, 48,561; Tory Tory

MINISTRY OF THE ATTORNEY GENERAL — Continued

DesLauriers and Binnington, 99,956; Toshiba of Canada Ltd., 53,634; Total Office Systems Ltd., 369,087; R.A. Trachy, 57,421; Trousdale and Trousdale, 74,912; TV Ontario, 51,041; M. Tweyman, 66,801; Unique Envelope Inc., 151,864; University of Ottawa, 157,184; University of Toronto, 142,694; D.V. Usher, 86,981; A. Vaillancourt, 48,555; J.H. Van Duzer, 44,806; G.R. Van Walleghem, 49,410; VGL Consulting, 96,300; Voyageur Airways, 88,374; D.P. Wahlberg, 46,777; Walsten Air Service, 322,967; Waterloo Regional Police Force, 69,294; Webcom Ltd., 242,418; F. Weinper, 83,074; E. Wiley, 61,948; C.G. Woron, 49,770; P.E. Wylie, 93,002; Xerox Canada Ltd., 276,536; J.C. York, 66,629; C. Ziedins, 56,590; 4 Office Automation Ltd., 1,038,290; Accounts under \$44,000—52,146,848.

Royal Commissions (\$3,419,140):

Administration (\$116,404):

Assist with the administration and support of Royal Commissions and Judicial Inquiries.

Salaries and Wages (\$94,187):

Attorney General of Ontario, 94,187.

Employee Benefits (\$16,225):

Payments re: Canada Pension Plan, Group Life Insurance, Unemployment Insurance—16,225.

Other Payments (\$5,992):

Accounts under \$44,000-5,992.

Houlden Records Review (\$4,224):

The expenditures are for storage fees for the documents from the Houlden Inquiry which are required to be held in storage for five years.

Other Payments (\$4,224):

Accounts under \$44,000—4,224.

Niagara Regional Police Force (\$1,053,029):

To inquire into, report upon, and make recommendations with respect to the operation and administration of the Niagara Regional Police Force since its inception in 1971.

Salaries and Wages (\$173,656):

Attorney General of Ontario, 173,147; Accounts under \$44,000—509.

Employee Benefits (\$13,315):

Payments re: Canada Pension Plan, Group Life Insurance, Unemployment Insurance—13,315.

Travelling Expenses (\$864):

Accounts under \$8,000-864.

Other Payments (\$865,194):

W.E. Colter, 178,175; Fasken, Campbell, Godfrey, 283,754; Kelly, Affleck, Greene, 148,262; Metropolitan Toronto Police, 75,863; The Library Service Bureau Inc., 65,930; Accounts under \$44,000—113,210.

Planning and Development Reform in Ontario (\$1,530,088):

The Commission on Planning and Development Reform in Ontario was appointed to inquire into and report on the relationship between the public and private interests in land use planning in Ontario.

Salaries and Wages (\$391,785):

Attorney General of Ontario, 377,142; Accounts under \$44,000—7,297.

MINISTRY OF THE ATTORNEY GENERAL — Continued

Temporary Help Services (\$7,346): Accounts under \$44,000—7,346.

Employee Benefits (\$31,269):

Payments re: Canada Pension Plan, Group Life Insurance, Unemployment Insurance—31.269.

Travelling Expenses (\$84,528):

G.E. Penfold, 10,930; J. Sewell, 10,706; Accounts under \$8,000—62,892.

Other Payments (\$1,022,506):

D. Crosbie, 108,834; Glyphics Inc., 63,285; Media Buying Services Ltd., 130,933; Ministry of Government Services, 45,853; G.E. Penfold, 98,430; J. Sewell, 111,367; T. Vigod, 97,919; Accounts under \$44,000—365,885.

Systemic Racism in the Ontario Criminal Justice System (\$715,395):

The Commission on Systemic Racism in the Ontario Criminal Justice System was created in response to the Stephen Lewis report to inquire into, to report, and to make recommendations with respect to systemic racism and the extent of its impact on the Ontario criminal justice system.

Salaries and Wages (\$172,275):

Attorney General of Ontario, 160,899; Accounts under \$44,000—320.

Temporary Help Services (\$11,056):

Accounts under \$44,000—11,056.

Employee Benefits (\$10,571):

Payments re: Canada Pension Plan, Group Life Insurance, Unemployment Insurance—10,571.

Travelling Expenses (\$28,046):

E. Ratushny, 8,184; M.C. Tam, 8,720; Accounts under \$8,000—11,142.

Other Payments (\$504,503):

M. Gittens, 53,929; Olivetti Systems and Networks Canada Ltd., 128,277; Accounts under \$44,000—322,297.

Grants, Subsidies, etc. (\$281,635,741):

Contribution to Legal Aid Fund, Law Society of Upper Canada (\$263,887,900): Legal Aid Fund, Law Society of Upper Canada, 264,097,900.

Less: Recoveries from Other Ministries (\$210,000):

Office Responsible for Women's Issues, 210,000.

Compensation to Victims of Crime (\$14,005,586):

Sundry Persons in accordance with the Law Enforcement Compensation Act, 14,005,586.

Native Court Worker Program (\$1,419,800):

Ontario Federation of Indian Friendship, 1,273,630, Accounts under \$109,000—146,170.

Community/Citizen Groups Support, 251,500.

Frontenac Family Referral Service, 117,100.

Supervised Access Pilot Project, 713,247.

MINISTRY OF THE ATTORNEY GENERAL --- Continued

Account under \$109,000-1,240,608.

Less: Recoveries from Other Ministries/Agencies re: Seconded Common Legal Services and Civil Law Office (\$39,389,913):

Agriculture and Food, 842,221; Attorney General, 2,022,816; Colleges and Universities, 119,985; Community and Social Services, 2,246,552; Consumer and Commercial Relations, 3,321,029; Correctional Services, 703,507; Culture and Communications, 963,412; Education, 975,189; Energy, 639,842; Environment, 3,690,731; Financial Institutions, 2,686,633; Government Services, 1,285,868; Health, 2,365,147; Housing, 2,808,109; Human Resources Secretariat, 546,026; Management Board, 136,082; Industry, Trade and Technology, 1,027,345; Labour, 4,087,600; Municipal Affairs, 1,232,154; Ontario Native Affairs Secretariat, 365,991; Natural Resources, 1,721,092; Northern Development and Mines, 556,872; Revenue, 1,197,703; Solicitor General, 1,004,429; Tourism and Recreation, 444,858; Transportation, 1,763,592; Treasury and Economics, 599,847; Accounts under \$44,000—35,281.

Statutory (\$3,105,537)

Minister's Salary (\$31,749)

 Hon. M. Boyd
 February 3, 1993 to March 31, 1993
 4,958

 Hon. H. Hampton
 April 1, 1992 to February 2, 1993
 26,791

Parliamentary Assistant's Salary (\$9,808)

D. Winninger April 1, 1992 to March 31, 1993 9,808

The Proceedings Against the Crown Act (\$1,589,187)

Bellmore and Moore, 74,000; David McNabb, 83,641; Glenn Tait, 90,229; James H. Gray 54,808; Kronvest Limited, 300,000; Louis Joseph Schenck, Schenck Farms and Greenhouses Company Limited, 575,000; Sun Life Trust Company, 45,328; 255629 Ontario Limited and W.D. Potato Limited, 100,000; Accounts under \$44,000—266,181.

Payments under the Ministry of Treasury and Economics Act (\$816,656)

Allowances to Supreme Court Judges (\$206,520)

Allowances under \$44,000—206,520.


Allowances to District Court Judges (\$451,617)

Allowances under \$44,000-451,617.

MINISTRY OF THE ATTORNEY GENERAL --- Concluded

Summary of Expenditure

Total Expenditure, Ministry of the Attorney General		\$751.753.271
Statutory		748,647,734 3,105,537
Employee Benefits Travelling Expenses Other Payments	57,236,269 5,966,036 373,598,393	
Voted Salaries and Wages	311,847,036	



CABINET OFFICE

DETAILS OF EXPENDITURE

Voted

Salaries and Wages (\$6,311,828)

Temporary Help Services (\$144,894):

Management Board, 115,496; Accounts under \$44,000-29,398.

Payments to Other Ministries (\$246,443):

Attorney General, 103,760; Community and Social Services, 74,472; Accounts under \$44,000—68,211.

Less: Recoveries from Other Ministries (\$548,402):

Government Services, 63,232; Industry, Trade and Technology, 106,677; Management Board, 108,508; Solicitor General, 67,250; Accounts under \$44,000—202,735.

Employee Benefits (\$1,063,108)

Payments for: Canada Pension Plan, 86,061; Employer Health Tax, 128,789; Public Service Pension Fund, 446,387; Unfunded Liability-Public Service Pension Fund, 120,613; Unemployment Insurance, 167,892; Accounts under \$44,000—111,281.

Other Benefits: Accounts under \$44,000-26,494.

Workers' Compensation Board, 47.

Payments to Other Ministries (\$76,731): Accounts under \$44,000—76,731.

Less: Recoveries from Other Ministries (\$101,187): Accounts under \$44,000—101,187.

Travelling Expenses (\$75,481)

D. Agnew, 952; P. Barnes, 4,233; M. Mendelson, 871; Accounts under \$8,000—69,425.

Other Payments (\$2,971,331)

Materials, Supplies, etc. (\$2,971,331):

G.B. Catering Ltd., 52,497; Get Info Computer Systems Inc., 236,182; Insight Canada Research, 85,546; Johnstone/Adams Graphics Ltd., 53,183; Ministries: Agriculture and Food, 81,032; Government Services, 652,279; Labour, 80,686; Transportation, 102,630; Treasury and Economics, 44,125; Office of the Premier, 66,873; Xerox Canada Ltd., 96,882; Accounts under \$44,000—1,477,843.

Less: Recoveries from Other Ministries (\$58,427): Accounts under \$44,000—58,427.

CABINET OFFICE — Concluded

Summary of Expenditure

11	-4-	- 4
v	ote	Iel

Total Expenditure, Cabinet Office	\$10,421,748
Other Payments	2,971,331
Travelling Expenses	75,481
Employee Benefits	1,063,108
Salaries and Wages	6,311,828

OFFICE OF THE CHIEF ELECTION OFFICER

Warren R. Bailie, Chief Election Officer

DETAILS OF EXPENDITURE

Voted

Salaries and Wages (\$851,154)

Employee Benefits (\$128,520)

Payments for: Accounts under \$44,000—126,628.

Other Benefits: Accounts under \$44,000—1,880.

Workers' Compensation Board, 12.

Statutory The Election Act (\$2,461,067)

Temporary Help Services (\$576,424)

Ministry of Treasury and Economics, 287,893; Accounts under \$44,000—288,531.

Travelling Expenses (\$17,641)

Accounts under \$8,000-17,641.

Other Payments (\$1,526,883)

Materials, Supplies, etc. (\$1,526,883):

Barnes Security Services (1987) Ltd., 70,069; Inter City Paper, 79,105; Ministry of Government Services, 1,038,051; Accounts under \$44,000—339,658.


Electoral District Payments (\$340,119)

Brant-Haldimand, 17,067; Cambridge, 543; Cornwall, 791; Don Mills, 156,802; Dovercourt, 184; Dufferin-Peel, 343; Durham East, 85; Durham-York, 209; Eglinton, 667; Elgin, 525; Etobicoke-Humber, 194; Etobicoke-Rexdale, 362; Kitchener-Wilmot, 325; Lawrence, 180; London South, 526; Niagara Falls, 85; Norfolk, 480; Oriole, 176; Ottawa South, 731; Peterborough, 85; Prince Edward-Lennox-South Hastings, 541; St. George-St. David, 158,049; Scarborough North, 177; Simcoe East, 294; Simcoe West, 554; Timiskaming, 497; Victoria-Haliburton, 454; Wentworth North, 433; York North, 85; York South, 186.

Less: Recoveries from Electoral District Payments (\$1,511):

Brampton South, 10; Bruce, 5; Nepean, 660; Riverdale, 764; St. Catharines-Brock, 67; Simcoe Centre, 5.

Summary of Expenditure		
Voted		
Salaries and Wages	851,154	
Employee Benefits	128,520	
		979,674
Statutory	_	2,461,067
Total Expenditure Office of the Chief Election Officer		\$3 440 741



MINISTRY OF CITIZENSHIP

Hon. Elaine Ziemba, Minister

DETAILS OF EXPENDITURE

Voted

Salaries and Wages (\$26,048,988)

Temporary Help Services (\$404,214):

Management Board, 132,845; Word Plus, 61,841; Accounts under \$44,000—209,528.

Payments to Other Ministries/Agencies (\$1,213,256):

Attorney General, 108,404; Consumer and Commercial Relations, 67,754; Culture and Communications, 433,828; Intergovernmental Affairs, 112,055; Labour, 70,229; Office for Seniors' Issues, 56,227; Skills Development, 109,304; Treasury and Economics, 81,163; Accounts under \$44,000—174,292.

Less: Recoveries from Other Ministries (\$300,129):

Management Board, 156,572; Transportation, 59,975; Accounts under \$44,000—83,582.

Employee Benefits (\$3,955,010)

Payments for: Canada Pension Plan, 377,790; Group Life Insurance, 41,027; Long Term Income Protection, 223,044; Employer Health Tax, 504,707; Supplementary Health and Hospital Plan, 154,100; Dental Plan, 143,666; Public Service Pension Fund, 916,172; Unfunded Liability-Public Service Pension Fund, 538,648; Unemployment Insurance, 699,820.

Other Benefits: Maternity Leave Allowances, 85,197; Attendance Gratuities, 7,699; Severance Pay, 78,695; Death Benefits, 6,156.

Workers' Compensation Board, 19,961.

Payments to Other Ministries (\$196,563):

Culture and Communications, 62,958; Accounts under \$44,000—133,605.

Less: Recoveries from Other Ministries/Agencies (\$38,235): Accounts under \$44,000—38,235.

Travelling Expenses (\$1,263,100)

Hon. Elaine Ziemba, 5,102; J. Carter, 1,559; G. Malkowski, 2,994; N. Alboim, 441; S.K. Lal, 4,048; E. Barker, 10,724; L. Bava, 8,881; L. Britt, 10,404; W.J. Burns, 10,052; N. Chahal, 8,315; G.O. Chaput, 15,912; K. Delgaty, 20,354; D.A. D'Ignazio, 12,975; M. Dokis, 9,899; A. Farraway, 9,546; S. Gill, 13,451; M.C. Joakim, 15,019; K. Kevany, 8,397; A. S. Koushik, 11,398; V. Lakhani, 17,093; J. Lavell, 27,936; J.Y. Leduc, 13,400; R. Miles, 35,036; C. Paquette, 11,630; P. Pharand, 12,408; J.D. Polley, 12,055; N. Recollet, 9,788; L. Renaud-Fisher, 8,895; P. Sabourin, 20,098; F. Serpell, 10,724; A. Stewart, 11,618; J. St-Onge, 14,324; D. Welch, 12,445; S. Yacoub, 9,214; Accounts under \$8,000—856,965.

Other Payments (\$35,758,757)

Materials, Supplies, etc. (\$8,655,967):

Allied Translation Experts, 115,206; Bell Canada, 164,985; Berlitz Translation Services, 104,671; Bruce Levey Reporting Services, 54,375; Compugen Systems Ltd., 85,407; Cornish Roland,

MINISTRY OF CITIZENSHIP — Continued

45,898; Forevergreen Television and Film Productions Inc., 50,000; G.B. Catering Limited, 92,912; Infoplace Distribution Centre, 75,920; International Reporting Inc., 82,717; Jeffrey Stolberg Design, 45,896; Julie Mason, 46,350; Knoll North America Corp., 266,023; Kathy Laird, 51,014; Lotus CSG (Canada) Ltd., 55,023; Ministries: Attorney General, 45,728; Culture and Communications, 561,872; Government Services, 484,346; Management Board, 79,135; Patrick Office Inc., 51,037; Sierra Corporate Products Inc., 94,125; Tenet Computer Group Inc., 332,082; Toshiba of Canada Ltd., 64,801; Victory Verbatim Reporting, 46,763; Accounts under \$44,000—5.559,681.

Less: Recoveries from Other Ministries/Agencies (\$1,080,665):

Citizenship, 619,656; Management Board, 195,201; Office Responsible for Women's Issues, 223,718; Accounts under \$44,000—42,090.

Grants, Subsidies, etc. (\$31,096,695):

Alderville First Nation, 114,515; Anishinabe Communities Economic Development Commission, 495,000; Barbra Schlifer Commemorative Clinic, 254,758; Bearskin Lake Economic Development Corp., 122,500; Big Trout Lake First Nation, 367,082: Brotherhood Pontion Toronto-Panaglia Soumela, 113,082; Brunswick House First Nation, 191,953; Caribbean Cultural Committee, 130,000; Centre for Spanish Speaking Peoples, 189,780; Chinese Information and Community Services, 216,492; Chippewas of Nawash First Nation, 314,483; Chippewas of Thames First Nation, 146,209; Costi-lias Immigrant Services, 184,420; Curve Lake First Nation, 368,916; Dalles First Nation Council, 227,591; Delaware Nation Council, 111,055; Folk Arts Council St. Catharines Multicultural Centre, 126,269; Fort Albany First Nation, 413,107; Human Services of Scarborough, 412,366; Immigrant and Visible Minority Women Against Abuse, 197,610; Information Niagara, 139,189; Kingston and District Immigration Services, 131,538; Kitchener-Waterloo Multicultural Centre, 152,270; Latin American Community Centre, 121,766; London Cultural Interpretation Services, 166,081; Malton Neighbourhood Services, 142,106; Michipicoten First Nation, 248,402; Mississaugas of Scugog Island First Nation, 148,000; Mohawks of the Bay of Quinte, 111,832; Multicultural Association of Northwest Ontario, 144,451; Multicultural Assistance Services of Peel, 229,625; Munsee-Delaware Nation, 164,500; New Post First Nation, 308,362; Nishnawbe-Aski Nation, 295,234; Ojibways of Sucker Creek, 159,101; Ontario Council of Agencies Serving Immigrants, 189,000; Ontario Federation of Indian Friendship, 3,718,619; Ontario Metis and Aboriginal Association, 123,037; Ontario Native Women's Association Centre, 125,264; Onyota'A:Ka, 225,390; City of Ottawa, 232,500; Ottawa-Carleton Immigrant Services Organization, 305,483; Polish Alliance of Canada Inc. Branch #2, 110,412; Polish Immigrant and Community Services, 263,500; Portugese Social Service Centre of Toronto, 128,945; Pwi-Di-Goo-Zing Nee-Yaa-Shing Chief's Advisory Services, 122,915; Rexdale Women's Centre, 201,981; Serbian Heritage Academy of Canada, 183,238; Shequiandah First Nation, 256,796; Sheshegwaning First Nation, 159,520; Six Nations of the Grand River, 240,950; Skills for Change, 210.123; Social Planning Council of Peel, 140.000; St. Stephen's Community House. 144,430; Stanjikoming First Nation, 158,022; Sudbury Multicultural/Folk Arts Association, 163,019; Thunder Bay Multicultural Association, 233,985; Unemployed Help Centre of Windsor, 220,278; Wapekeka First Nation, 183,749; Working Skills Centre of Ontario, 143,090; Working Women Community Centre, 134,643; Accounts under \$109,000-15,418,161.

Less: Recoveries from Other Ministries/Agencies (\$2,913,240):


Citizenship, 1,250,000; Community and Social Services, 350,000; Management Board, 313,441; Office Responsible for Womens' Issues, 999,799.

MINISTRY OF CITIZENSHIP — Concluded

Statutory (\$51,365)

Minister's Salary (\$31,749)

Hon. E. Ziemba	April 1,1992 to March 31, 1993	31,749
Parliamenta	ry Assistant's Salary (\$19,616)	
J. Carter D. Fletcher G. Malkowski	February 24, 1993 to March 31,199	967
Sur	mmary of Expenditure	
Voted Salaries and Wages Employee Benefits Travelling Expenses Other Payments		5,010 3,100
Statutory		
Total Expenditure, Ministry of Citizensl	hip	\$67,077,220



MINISTRY OF COLLEGES AND UNIVERSITIES

Hon. Dave Cooke, Minister Hon. Shelley Wark-Martyn, Minister Hon. Richard Allen, Minister

DETAILS OF EXPENDITURE

Voted

Salaries and Wages (\$14,331,257)

Temporary Help Services (\$440,881):

Management Board, 103,388; Manpower Temporary Services, 238,556; Accounts under \$44,000—98,937.

Payments to Other Ministries (\$103,515): Citizenship, 66,290; Accounts under \$44,000—37,225.

Employee Benefits (\$2,591,692)

Payments for: Canada Pension Plan, 198,681; Group Life Insurance, 31,687; Long Term Income Protection, 120,366; Employer Health Tax, 276,195; Supplementary Health and Hospital Plan, 106,650; Dental Plan, 101,692; Public Service Pension Fund, 703,388; Unfunded Liability—Public Service Pension Fund, 358,898; Unemployment Insurance, 396,521; Accounts under \$44,000—3,720.

Other Benefits: Maternity Leave Allowances, 57,160; Attendance Gratuities, 56,986; Severence Pay, 65,500.

Workers' Compensation Board, 41,416.

Payments to Other Ministries (\$72,832): Accounts under \$44,000—72,832.

Travelling Expenses (\$293,324)

W. Lessard, 420; B.J. Shapiro, 8,788; R. Jackson, 15,931; R. Johnston, 12,429; J. Kusznier, 9,670; B.J. Mackay, 11,106; Accounts under \$8,000—234,980.

Other Payments (\$3,378,317,940)

Materials, Supplies, etc. (\$7,591,455):

Allan Crawford Associates Ltd., 45,658; Business Data Services Ltd., 182,370; City of Thunder Bay, 415,411; Durham College of Applied Arts and Technology, 88,076; Dyane Adam, 46,123; Ernst and Young, 48,000; George Brown College, 62,732; Georgian College of Applied Arts and Technology, 51,301; Hewlett Packard (Canada) Ltd., 256,388; Hitachi Credit Canada Inc., 70,872; Humber College of Applied Arts and Technology, 138,745; IBM Canada Ltd., 1,596,916; Media Buying Services, 92,042; Multibest Industrial and Manufacturing Inc., 54,155; Ontario Institute for Studies in Education, 63,524; Pitney Bowes, 57,907; Pixel Productions, 85,000; Quebecor Printing, 89,642; RMRS Systems Ltd., 285,000; Seneca College of Applied Arts and Technology, 62,579; University of Toronto, 71,828; Webcom Ltd., 123,729; York University, 118,253; Accounts under \$44,000—2,650,304.

MINISTRY OF COLLEGES AND UNIVERSITIES --- Continued

Payments to Other Ministries (\$834,900):

Attorney General, 129,829; Government Services, 638,809; Accounts under \$44,000—66,262.

Grants, Subsidies, etc. (\$3,370,726,485):

Named Grants (\$221,366):

Council of Ministers of Education Canada, 221,366.

Miscellaneous Grants (\$47,500):

Accounts under \$109,000-47,500.

Association des universités partiellement ou entièrement de langue française, 30,000.

Centres for Economic Development (\$577,000):

Canadore College, 125,000; Centennial College, 125,000; Confederation College, 125,000; St. Lawrence College, 125,000; Accounts under \$109,000—77,000.

Centre for International Business-York University, 600,000.

Centre for International Studies-University of Toronto, 608,800.

Four Motors Initiatives, 390,000.

University Research Incentive Fund (\$8,552,112):

Carleton University, 119,720; Lakehead University, 186,013; Laurentian University, 135,144; McMaster University, 902,820; Queen's University, 917,019; Ryerson Polytechnical Institute, 165,700; Trent University, 40,099; University of Guelph, 477,710; University of Ottawa, 582,446; University of Toronto, 2,952,803; University of Waterloo, 1,251,715; University of Western Ontario, 474,347; University of Windsor, 291,440; York University, 55,136.

Less: Recoveries from Other Ministries (\$5,552,112):

Industry, Trade and Technology, 5,135,247; Office Responsible for Women's Issues, 416,865.

Experience '92 Program, 276,188.

Less: Recoveries from Other Ministries (\$276,188):

Management Board, 276,188.

Grants for Universities and Related Organizations Operating Costs (\$2,009,132,675):

Algoma University College, 3,951,513; Brock University, 45,479,723; COU Holding Association Inc., 1,180,042; Canadian Institute for Advanced Research, 1,250,000; Carleton University, 101,155,582; College de Hearst, 2,152,235; Dominicain College, 270,633; Lakehead University, 37,490,145; Laurentian University, 51,233,676; McMaster University, 126,718,331; Nipissing University College, 8,639,623; Ontario College of Art, 11,024,028; Ontario Institute for Studies in Education, 25,694,550; Ontario Municipal Employees Retirement Board, 1,183,809; Quebec Government, 500,684; Queen's University, 137,377,685; Ryerson Polytechnical Institute, 76,174,584; TV Ontario, 1,107,454; Trent University, 27,057,016; University of Guelph, 114,515,442; University of Ottawa, 173,838,493; University of Toronto, 409,285,036; University of Waterloo, 143,764,742; University of Western Ontario, 187,429,590; University of Windsor, 76,107,347; Wilfrid Laurier University, 41,668,919; York University, 203,054,725; Accounts under \$109,000—69,667.

Less: Recoveries from Other Ministries (\$242,599): Office Responsible for Women's Issues, 242,599.

MINISTRY OF COLLEGES AND UNIVERSITIES — Continued

Grants to Universities and Related Organizations to Compensate for Municipal Taxation (\$16.889.175):

Algoma University College, 7,500; Brock University, 457,725; Carleton University, 1,122,075; College de Hearst, 600; Dominicain College, 3,750; Lakehead University, 352,875; Laurentian University, 463,950; McMaster University, 1,012,650; Nipissing University College, 22,275; Ontario College of Art, 103,275; Ontario Institute for Studies in Education, 67,275; Queen's University, 994,200; Ryerson Polytechnical Institute, 700,500; Trent University, 294,750; University of Guelph, 963,600; University of Ottawa, 1,194,150; University of Toronto, 2,904,075; University of Waterloo, 1,385,850; University of Western Ontario, 1,678,425; University of Windsor, 805,725; Wilfrid Laurier University, 443,475; York University, 1,910,475.

Grants to Universities and Related Organizations for Capital Projects (\$83,967,000):

Algoma University College, 399,016; Brock University, 3,287,300; Carleton University, 7,980,650; College de Hearst, 135,400; Lakehead University, 1,491,402; Laurentian University, 789,300; McMaster University, 7,578,489; Nipissing University College, 250,358; Ontario College of Art, 163,100; Queen's University, 8,050,151; Ryerson Polytechnical Institute, 3,172,460; Trent University, 1,207,754; University of Guelph, 3,734,960; University of Ottawa, 6,318,335; University of Toronto, 9,798,427; University of Waterloo, 1,934,628; University of Western Ontario, 6,882,503; University of Windsor, 1,861,797; Wilfrid Laurier University, 3,688,136; York University, 15,242,834.

Grants to Colleges of Applied Arts and Technology and Other Organizations for Operating Costs (\$868,393,800):

Algonquin College, 69,717,732; Cambrian College, 34,155,748; Canadian Hearing Society, 191,371; Canadore College, 21,466,419; Centennial College, 45,709,827; Conestoga College, 29,088,379; Confederation College, 31,105,977; Durham College, 21,315,652; Fanshawe College, 48,984,807; George Brown College, 66,939,866; Georgian College, 32,866,608; Humber College, 61,227,374; La Cité Collégiale, 33,469,254; Lambton College, 14,210,284; Loyalist College, 18,720,505; Mohawk College, 55,535,850; Niagara College, 25,668,005; Northern College, 17,822,940; Sault College, 20,276,127; Seneca College, 70,132,417; Sheridan College, 52,184,678; Sir Sandford Fleming College, 29,983,400; St. Clair College, 31,276,754; St. Lawrence College, 36,335,153; TV Ontario, 416,570; Accounts under \$109,000—33,625.

Less: Recoveries from Other Ministries (\$441,522): Education, 70,000; Energy, 120,000; Office Responsible for Women's Issues, 251,522.

Grants to Colleges of Applied Arts and Technology to Compensate for Municipal Taxation (\$8,114,550):

Algonquin College, 596,100; Cambrian College, 304,875; Canadore College, 206,925; Centennial College, 476,625; Conestoga College, 266,250; Confederation College, 211,425; Durham College, 237,075; Fanshawe College, 511,275; George Brown College, 524,550; Georgian College, 332,400; Humber College, 738,000; Lambton College, 169,650; Loyalist College, 209,325; Mohawk College, 437,400; Niagara College, 294,450; Northern College, 120,150; Sault College, 185,625; Seneca College, 682,575; Sheridan College, 596,025; Sir Sandford Fleming College, 335,325; St. Clair College, 344,700; St. Lawrence College, 333,825.

Native Organizations (\$700,000):
Accounts under \$109,000—700,000.

Grants to Colleges of Applied Arts and Technology for Capital Projects (\$49,409,000):

Algonquin College, 10,533,582; Cambrian College, 468,500; Canadore College, 1,570,200; Centennial College, 711,800; Conestoga College, 873,947; Confederation College, 677,903; Durham College, 12,214,200; Fanshawe College, 796,700; George Brown College, 3,552,400; Georgian College, 509,700; Humber College, 1,376,800; La Cité

MINISTRY OF COLLEGES AND UNIVERSITIES — Concluded

Collégiale, 973,706; Lambton College, 1,995,300; Loyalist College, 960,047; Mohawk College, 5,081,600; Niagara College, 434,800; Northern College, 973,822; Sault College, 1,271,156; Seneca College, 1,175,200; Sheridan College, 747,300; Sir Sandford Fleming College, 730,143; St. Clair College, 681,100; St. Lawrence College, 1,099,094.

Student Support (\$328,645,619):

Ontario Graduate Scholarship, 13,900,408; Ontario/Quebec Exchange Fellowship, 88,000; Ontario Student Assistance Program, 313,079,949; Accounts under \$109,000—41,000.

Second Language Programs (\$1,536,262): Accounts under \$109,000—1,536,262.

Total Other Payments

Statutory (\$8,841)

Minister's Salary (\$Nil)

Hon. D. Cooke	. February 3, 1993 to March 31,	1993	Nil
Hon. S. Wark-Martyn	. February 3, 1993 to March 31,	1993	Nil
Hon, R. Allen	. April 1, 1992 to February 2, 19	93	Nil

Parliamentary Assistant's Salary (\$8,841)

K. Sutherland	. September 23, 1992 to February 23, 1993	4,155
M. Farnan	. February 3, 1993 to March 31, 1993	Nil
	. February 3, 1993 to March 31, 1993	
G. Malkowski	. February 24, 1993 to March 31, 1993	Nil
G. Wilson	. February 24, 1993 to March 31, 1993	Nil
W. Lessard	. April 1, 1992 to September 22, 1992	4,686

Summary of Expenditure

	-	t	-	α
v	u	ι	c	u

Salaries and Wages	14,331,257
Employee Benefits	2,591,692
Travelling Expenses	293,324
Other Payments	3,378,317,940

MINISTRY OF COMMUNITY AND SOCIAL SERVICES

Hon. Tony Silipo, Minister Hon. Marion Boyd, Minister

DETAILS OF EXPENDITURE

Voted

Salaries and Wages (\$438,680,043)

Temporary Help Services (\$1,846,029):

Bilingual Plus Inc., 46,114; DGS Personnel, 93,784; Linda Kaye and Associates Inc., 70,236; Management Board, 532,763; Manpower Temporary Services, 95,878; Ministry of Government Services, 85,606; Tempting Personnel Inc., 65,089; Today's Temporary, 45.743; Toronto Hospital Postgraduate Payroll Association, 241,184; Accounts under 44,000—569,632.

Less: Recoveries from Other Ministries (\$387,052): Management Board, 387,052.

Employee Benefits (\$86,024,350)

Payments for: Canada Pension Plan, 7,034,286; Group Life Insurance, 895,647; Long Term Income Protection, 4,788,983; Employer Health Tax, 8,829,925; Supplementary Health and Hospital Plan, 4,080,844; Dental Plan, 3,453,511; Public Service Pension Fund, 20,559,061; Unfunded Liability-Public Service Pension Fund, 11,754,085; Unemployment Insurance, 14,197,168; Accounts under \$44,000—36,726.

Other Benefits: Maternity Leave Allowances, 1,746,545; Attendance Gratuities, 269,783; Severance Pay, 2,613,019; Death Benefits, 36,133.

Workers' Compensation Board, 5,840,892.

Payments to Other Ministries (\$42,577):
Accounts under \$44,000—42,577.

Less: Recoveries from Other Ministries (\$154,835): Accounts under \$44,000—154,835.

Travelling Expenses (\$6,734,192)

Hon. T. Silipo, 351; Hon. M. Boyd, 8,775; R. Proctor, 146; C.E. Pascal, 1,822; M. Alyea, 8,765; D. Bale, 11,351; M. Batrie, 14,400; D. Beare, 9,578; M. Becotte, 10,127; L.L. Bertolini, 16,233; S. Bihun, 11,911; S. Braun, 11,908; G.M. Briand, 8,322; C. Brouillard, 10,927; C. Buchanan, 14,153; P. Christensen, 15,131; L.E. Coffin, 11,241; S.M. Cooke, 8,267; L.J. Cote, 11,702; P. Dickman, 9,690; F.A. Dominelli, 9,602; G.B. Drake, 15,919; C.J. Draper, 10,231; D.K. Durkot, 10,058; B.M. Elias, 8,499; F.A. Esmailji, 8,849; R. Fairbridge, 11,251; M.J. Farkas, 27,036; D.W. Ferenc, 8,364; J.K. Finlay, 10,017; J.J. Fitzpatrick, 8,964; L. Francis, 19,871; E.G. Franks, 8,919; E. Fraser, 8,438; J.F. Fraser, 18,133; T. Frawley, 10,559; M. Gallow, 10,021; D.R. Gamble, 12,346; E. Goss, 22,591; J. Grigg, 8,123; D.J. Hamelin, 8,786; J.M. Hamilton, 13,759; J. Harmer, 9,001; D.M. Hayman, 35,446; Rev. R.G. Hebert, 13,413; J. Hewitt, 12,736; D.A. Hopkins, 10,265; S.B. Ibbott, 9,464; G.S. Jackson, 11,832; B.L. Johnson, 8,491; P. Jones, 9,048; D.E. Jorgensen, 11,599; J.E. Kelloway-Tarrant, 9,878; S. Keshava, 9,729; L.M. Keys, 8,049; C.J. King, 9,371; S.M. Kosowick, 10,700; M.D. Lacroix, 21,147; D.J. Lafranier, 19,246; N.J. Lafreniere-Davis 9,618; P. Lalonde, 13,599; J.H. Latimer, 10,321; C.D. Lees, 11,871; S.D. Lesauvage, 10,653; N. Lindenhoff, 8,535;

MINISTRY OF COMMUNITY AND SOCIAL SERVICES — Continued

B.G. Lod, 8,532; J. Loft, 21,465; D.B. Low, 9,337; R. Low, 8,279; D. Lozier, 9,621; J.K. MacDonald, 15,438; K. MacDougall, 8,710; B.G. MacKinnon, 9,869; M.J. MacMillan, 8,345; G.T. Markham, 11,126; G.F. Marks, 17,434; T. Marston, 14,809; G. McCombs, 10,519; F. McGoey, 8,236; L.W. McGuey, 8,951; M.A. McMillan, 9,761; M. Meadows, 13,327; C.E. Morris, 9,685; L. Murray, 13,046; K.A. Nash, 8,760; S.H. Newroth, 17,586; P. Noble, 8,456; R.A. Nye, 17,756; S.E. O'Brien, 8,459; C.A. O'Connor, 12,644; K. Oper, 12,681; J. Packer, 17,526; R. Palmer, 15,819; B.J. Parker, 8,219; P.A. Patterson, 8,375; M. Peters, 26,424; D. Petiquan, 10,533; A.K. Prasuhn, 9,863; J.H. Pride, 15,820; D.I. Pringle, 13,177; J.L. Quequish, 14,591; J.F. Rabeau, 34,647; L.A. Richie, 25,811; R.A. Rivard, 15,675; E.S. Robb, 10,635; C. Robinet, 11,472; M. Romano, 13,485; E. Roy, 9,415; L. Rycaj-Guillemette, 8,003; D. Salter, 14,710; G.W. Sartain, 9,637; M.R. Seymour, 12,843; A. Sikkema, 9,835; I. Singh, 8,763; M. Snowden, 15,052; P.G. Steckenreiter, 12,628; M. Thompson, 9,328; N. Toye, 9,010; M. Tremblay, 15,199; W.M. Turner, 8,860; D.G. Ure, 11,211; J. Van Vliet, 13,610; B. Vermette, 12,348; K.A. Wakeford, 8,848; R.H. Watts, 13,971; W.T. Waugh, 8,834; R.A. Wells, 19,751; T.W. White, 48,299; R.A. Williams, 8,634; D.W. Yanni, 8,462; K. Zehr, 16,046; D. Zuccato, 14,094; Accounts under \$8,000—5,102,749.

Other Payments (\$8,881,824,663)

Materials, Supplies, etc. (\$93,686,611):

- Abbott Laboratories Ltd., 176,533; ABS System Consultants Ltd., 82,080; ABT Associates of Canada, 71,887; Achieve Group Inc., 131,712; Adult Occupational Centre, 123,557; Dr. John S.W. Aldis, 61,501; Allseating Corporation, 432,298; Antares Electronics Inc., 91,381; Antrim Mechanical, 80,700; ASK Computer Systems (Canada) Ltd., 189,405; Ault Foods Limited, 619,823;
- Bassett Laudi Partners, 107,851; BDO Dunwoody Ward Mallette, 58,500; Catherine M. Beamish, 44,760; Beatrice Foods Inc., 331,807; Bell Canada, 3,063,249; Belmont Meat Products Ltd., 44,256; Dr. J. Blachford, 68,036; Rick Boersma, 45,973; Bull HN Information Systems Ltd., 214,846; Burgess Wholesale Ltd., 142,579; Burlodge Canada Ltd., 58,920; Edward W. Burrow, 76,870;
- Cambridge Towel Corporation, 83,159; Canada Post Corporation, 1,496,829; Canebsco Subscription Services, 74,112; Dr. R.A. Carson, 76,206; Canadian Corps of Commissionaires, 599,029; Canadian Tech Air Systems, 44,684; Canadian Tire Corp. Ltd., 81,797; Canadian Wood Design, 63,182; Centra Gas Ontario Inc., 626,706; Centre for Research and Education in Human Services, 97,873; CGI Information Systems and Management Consultants Inc., 119,866; Clive Chamberlain, 220,162; Thomas C. Cheetham, 66,460; Chef Foods, 55,761; Children's Hospital of Eastern Ontario, 51,977; Judith A. Colbert, 116,947; Cole Business Furniture, 198,485; Commercial and Industrial Moving Services Inc., 306,894; Compugen Systems Ltd., 127,584; Computerland, 154,892; Consumers Gas Company, 634,306; Country Produce, 65,591; Crown Tek Business Centres Inc., 70,646;
- Dale Intermediaries Ltd., 210,071; Tod Daley, 46,077; Datafile, 197,921; Davis and Henderson Intercheques, 111,061; Demax Software, 91,053; Derry Foods Limited, 51,375; Designable Environment, 499,574; Digital Equipment of Canada Ltd., 1,933,279; Diversey Wyandotte Inc., 74,388; R.A. Doran Clothing Stores Ltd., 168,857; Drug Trading Company Ltd., 340,498;
- Bruce Edmeades Sales Ltd., 66,834; Elgin Parkes Wholesale Ltd., 57,198; Ernst and Young Management Consultants, 96,888; Esso Petroleum Canada, 108,977; Etobicoke Hydro, 113,787;
- Finlay Greenwood Inc., 69,846; Finspan Construction Ltd., 66,866; J and D Flanagan Sales, 95,277; Ford Motor Co. of Canada Ltd., 86,270;
- G.B. Catering Limited, 120,462; General Motors of Canada Ltd., 65,922; Georgian College of Applied Arts and Technology, 82,955; Grand and Toy Ltd., 177,581; Gravenhurst Pharmacy Ltd., 46,375; Group Four Furniture Inc., 69,433;

- S. Haennel, 137,957; Hamilton Computer Sales/Rentals, 544,712; Hammerson Properties Inc., 239,448; Hansdon Estates Inc., 58,813; J.V. Harrison, 47,718; Healthvision Corporation, 76,014; Hickeson-Langs Supply Co., 1,158,634; Hidden Lane Development Corp., 70,814; Hospital Food Services-Ontario Inc., 305,174; H S Genesis Technologies Inc., 247,213; Hydro-Electric Commission of London, 134,528;
- Ideal Food Service Equipment, 63,597; Ikor Integrated Facilities Inc., 72,532; Infolink Consultants Inc., 45,818; International Social Services, 52,785; Intertan Canada Ltd., 118,094; Daphne A. Intrator, 71,807;
- Jafmar Travel Inc., 64,386; Jangles Productions, 145,476; J and D Systems Inc., 82,734; Johnston Smith Fromkin McCulloch Management Consultants, 62,977:
- Knoll North America Corp., 2,797,643; Kodak Canada Inc., 201,678; W.S. Kubiski and Associates Ltd., 80,981;
- Lancaster Datamark Inc., 125,975; Lue Lefebvre, 47,608; Dr. J.R. Leitch, 63,866; Lipson's Stores Ltd., 59,899; Listowel Clinic, 46,312; Llewellyn Security, 61,384; London Hospital Linen Service, 487,989; Lutheran Community Care Centre, 80,777;
- RJR MacDonald Inc., 76,613; Manufacturer Finance Programs Ltd., 3,079,150; Maple Leaf Food Inc., 649,528; Marmer Penner Inc., 248,790; D. Marvin, 71,598; Stephen Mason, 76,730; McKeen Brothers Motors, 61,293; W.R. McRae Company Ltd., 72,002; MDS Mohawk Data Sciences Canada Ltd., 575,972; Mead Johnson Canada, 66,420; Meatland Noack and Hanmer Ltd., 152,456; Media Buying Services Ltd., 45,020; Metropolitan Toronto Police, 82,657; Microage Computer Centres, 49,030; Microcomputer Science Centre Inc., 73,113; Mid Ontario Disposal, 100,933; Milner Graphics, 218,670; Ministries: Attorney General, 2,243,406; Correctional Services, 194,814; Government Services, 13,321,956; Health, 9,530,242; Labour, 90,752; Transportation, 73,671; Minitel, 51,013; Model Uniform Rental Service Ltd., 190,124; Morgan/Scott Group, 108,089; Motorola Information Systems, 661,827; Multicolor Printing Ltd., 57,991; Ronald A. Murdock, 45,722; Muskoka Centre Resocialization, 81,525;
- National Bank Leasing, 54,020; NEC Canada Inc., 57,400; Norstan Canada Inc., 47,393; Northern Telephone Ltd., 146,713; NRB Inc., 100,969;
- Oakville Hydro Electric Commission, 139,266; O.E. London Inc., 104,868; Ontario Association of Interval and Transition Houses, 68,425; Ontario Council of Agencies Serving Immigrants, 46,600; Ontario Development Corporation, 55,658; Ontario Hydro, 1,325,035; City of Orillia, 188,030; Orillia Water Light and Power Commission, 431,289;
- Pearson Bus Sales Ltd., 83,793; Peat Marwick Stevenson and Kellogg, 136,939; Perma Printing, 55,920; Petro Canada, 215,611; Pitney Bowes Leasing, 371,469; Polaris Consulting Services, 121,102; Polytarp Products, 54,054; Portable Alarms Ltd., 85,698; Price Daxion, 83,495; Procter and Gamble Company of Canada Ltd., 327,446; Professional Computer Consultants Group Ltd., 163,404; Public Utilities Commission of Cobourg, 55,045; Purolator Courier Ltd., 321,155;
- J. Quattrocchi and Company Ltd., 77,228; Queens University, 1,398,860; Quinac Residence North and South, 56,210; Quinte Meat Products, 163,600;
- Radio Shack, 640,610; Reed Stenhouse Companies Ltd., 107,154; RJS System, 46,980; Roland Translation Inc., 66,555; Ross Clair Contractors, 612,469;
- Les Samson, 63,089; Sandoz Nutrition, 46,354; Savin Canada Inc., 580,960; Sexauer Limited, 45,821; Shell Canada Products Ltd., 214,956; Shoppers Drug Mart, 94,943; Sidus Systems Canada Inc., 346,777; Simcoe County Board of Education, 44,687; Simcoe Pharmacy Ltd., 44,949; Smiths Falls Water Commission, 95,665; H. Sohn, 48,006; Catherine Steele, 236,215;

Stewart Wholesale Co. Ltd., 127,770; Strano Foods Ltd., 667,881; Summit Food Distributors Inc., 115,412;

Tandy Computer Centre, 407,608; Teleco Supply Co. Ltd., 51,171; Thaw Computer Technology Inc., 78,055; Thistletown Psychiatric Associates, 211,874; Tie/Communications Canada Inc., 62,539; Time Computer Products, 71,376; Toshiba of Canada Limited, 111,914; Trafalgar Medical Clinic, 46,685;

Underwear Mills Inc., 53,537; Union Gas Limited, 853,208; Unique Envelope Inc., 57,251; Unitel Communications Inc., 444,932; University of Toronto, 153,456; University of Western Ontario, 473,507:

Victoria Hospital Corporation, 147,730;

Walker Interactive Systems, 272,402; Westburne Central Supply, 97,016; Weston Bakeries Limited, 103,378;

Xerox Canada Inc., 598,174;

York University, 81,165;

Zed Data Systems Corp., 282,598;

1st Forms Inc., 44,474; Accounts under \$44,000—21,191,666.

Grants, Subsidies, etc. (\$8,788,138,052):

Ministry Administration (\$0):

Experience '92 (\$220,000):

Canadian Deaf-Blind and Rubella Association, 220,000.

Less: Recoveries from Other Ministries (\$220,000): Management Board, 220,000.

Adults' and Children's Services (\$8,788,138,052):

Program Administration (\$20,081,168):

Policy and Program Development Projects (\$45,500): Accounts under \$109,000—45,500.

Canadian Council On Social Development (\$66,000): Accounts under \$109,000—66,000.

Ontario Social Development Council (\$66,000): Accounts under \$109,000—66,000.

Ontario Association for Community Living (\$73,500): Accounts under \$109,000—73,500.

Pay Equity-Down Payment On Proxy (\$19,830,168): Access Community Services Inc., 158,782; Alzheimer Society of Ontario, 139,784;

Brampton Caledon Community Living, 213,173; Brockville and Area Community Living Association, 169,299;

Catholic Charities of The Archdiocese of Toronto, 115,736; Chatham and District Association for Community Living, 356,670; Cheshire Homes Foundation of Canada Inc., 216,827; Community Access Support Services, 124,560; Community Care East York Inc., 215,789; Community Home Assistance to

Seniors, 283,430; Community Living-Fort Erie, 157,929; Community Living-Mississauga, 478,358; Community Living-Niagara Falls, 302,512; Community Living Association-South Simcoe, 199,179; Community Living-Timmins, 156,211;

Dufferin Association for Community Living, 209,556; Dundas County Community Living, 186,921;

Elmira and District Association for Community Living, 134,593;

Georgina Association for Community Living, 182,050; Glengarry Association for Community Living, 140,415; Grimsby/Lincoln and District Association for Community Living Inc., 259,880;

Kerry's Place Corp., 310,043; Kingston and District Association for Community Living, 401,500;

Lambton County Association for the Mentally Handicapped, 258,155; Lansdowne Children's Centre, 109,662; Lindsay and District Association for Community Living, 196,114;

New Visions Homes for Children and Adolescents (Toronto) Inc., 169,400; Norfolk Association for Community Living, 242,629;

Ottawa Carleton Life Skills Inc., 197,559;

Pembroke and District Association for Community Living, 169,839; Peterborough and District Association for Community Living, 312,086; Port Colborne Association for Community Living, 249,419;

Senior Care, 371,873; South Muskoka Association for Community Living, 198,786; Stratford and District Association for the Mentally Retarded, 243,735; Strathroy and Area Association for Community Living, 153,293; Sudbury and District Association for Community Living, 319,982;

Tillsonburg and District Multi-Service Centre, 156,493; Total Communication Environment Inc., 150,920; Town and Country Homemakers, 244,300; Tri-Town Association for Community Living, 122,430;

Visiting Homemakers Association of Toronto, 545,600; Visiting Homemakers Association of Hamilton-Wentworth, 460,123; Visiting Homemakers Association of Ottawa, 608,449; Vita Community Living Service Resource, 155,540; Victorian Order of Nurses for Canada, 878,565;

Y.W.C.A. of Canada, 117,661;

Accounts under \$109,000—8,084,358.

Income Maintenance (\$6,029,355,157):

Provincial Allowances and Benefits (\$3,225,621,337):

Bay Optical, 133,510; Canadian Hearing Society, 168,744; Eyemasters, 148,745; Hakim Optical, 1,198,328; Imperial Optical Co., 190,113; Lenscrafters, 305,946; Ministry of Health, 1,443,477; Ontario Dental Association, 56,457,719; Optical Factory, 264,748; Professional Nursing Services Ltd., 160,439; Public Optical, 258,606; Public Trustee, 5,738,694; Shorney's Optical, 250,671; Supreme Optical, 113,791; Accounts under \$109,000—3,158,787,806.

Municipal Allowances and Benefits (\$2,543,686,858):

- Township of Admaston, 112,629; Alderville Indian Band, 148,912; District of Algoma Social and Family Service, 10,030,986; Algonquin Golden Lake First Nation, 149,813; Townships of Alice and Fraser, 142,813; Town of Arnprior, 773,537; Township of Asphodel, 634,163; Attawapiskat Band, 2,139,273;
- City of Barrie, 12,622,423; Batchewana Indian Band, 260,737; Bearskin Lake Band, 227,781; Beausoleil Band Council, 772,216; Township of Belmont and Methuen, 645,498; Big Grassy Band Reserve, 228,509; Brant County, 22,076,381; City of Brockville, 6,119,437; Township of Bromley, 127,947; Bruce County Social Services, 7,513,267; Townships of Burleigh and Anstruther, 198,373;
- Township of Carnarvon, 141,883; Cat Lake Band #63, 653,427; Township of Cavan, 227,655; City of Chatham, 10,617,896; Chiefs of Ontario Inc., 1,413,890; Chippewas of Sarnia Indian Band, 706,377; Chippewas of The Thames First Nation, 802,222; Town of Cobalt, 129,348; District of Cochrane Welfare Administration Board, 3,112,945; Constance Lake Band #92, 618,779; City of Cornwall, 14,965,985; Ojibways of Couchiching Band, 204,376; Curve Lake First Nation, 510,747;
- Town of Deep River, 220,556; Deer Lake First Nation, 1,459,912; Ojibways of Dokis Indian Band, 131,154; Township of Douro, 161,790; Town of Dryden, 392,922; County of Dufferin, 5,676,902; Township of Dummer, 320,007; Regional Municipality of Durham, 89,842,892;
- Eabametoong First Nation, 1,002,726; Township of Ear Falls, 177,149; County of Elgin, 4,355,669; Town of Englehart, 237,354; Township of Ennismore, 230,458; County of Essex, 17,748,166;
- Fort Albany First Nation, 882,865; Fort Severn Indian Band, 414,274; Ojibways of The Fort William Indian Band, 567,589;
- Separated Town of Gananoque, 1,044,933; Ojibways of The Garden River Band, 262,966; Town of Geraldton, 563,973; Ginoogaming Indian Band, 204,189; Grassy Narrows Band, 768,234; County of Grey, 13,921,908; Gull Bay Indian Band, 326,029;
- Township of Hagarty and Richards, 156,322; Town of Haileybury, 547,641; Regional Municipality of Haldimand-Norfolk, 11,552,760; County of Haliburton, 3,645,311; Regional Municipality of Halton, 25,974,972; Regional Municipality of Hamilton-Wentworth, 130,235,308; Township of Harvey, 611,723; County of Hastings, 29,756,735; Village of Havelock, 511,022; Township of Hinchinbrooke, 224,774; Township of Horton, 245,680; County of Huron, 3,524,139;

Township of Ignace, 244,474;

Township Jaffray and Melick, 231,696;

Kasabonika Lake Indian Band, 550,743; Kashechewan (Albany Band), 1,677,219; Town of Keewatin, 197,886; Township of Kennebec, 250,293; Unorganized District of Kenora, 4,547,750; Town of Kenora, 1,709,699; County of Kent, 18,358,949; Chippewas of Kettle and Stony Point, 391,638; Kingfisher Lake Band, 247,640; City of Kingston, 21,242,428; Township of Kingston, 3,461,817; Unorganized District of Kirkland Lake, 860,592; Town of Kirkland Lake, 1,840,410;

- Lac La Croix Band, 156,509; Lac Seul Band, 680,005; Village of Lakefield, 345,319; County of Lambton, 20,230,884; County of Lanark, 9,601,795; Town of Latchford, 134,009; United Counties of Leeds and Grenville, 6,817,997; County of Lennox and Addington, 5,409,405; Town of Little Current, 284,450; City of London, 100,524,955; Longlac 58 Indian Band, 539,812; Township of Loughborough, 312,190; Low Income People Involvement of Nipissing Inc., 137,828;
- Township of Manitouwadge, 395,375; Township of Marathon, 318,758; Marten Falls First Nation, 276,029; Improvement District of Matachewan, 149,988; Mattagami Band of Ojibways, 159,127; Township of McGarry, 185,383; Township of McNab, 334,756; County of Middlesex, 6,051,007; Village of Millbrook, 172,433; Ministry of Health, 2,357,909; Ojibways of Mississauga, 254,768; Mississaugas of The New Credit Reserve, 333,341; Moose Factory First Nation, 1,285,622; Moravian of The Thames Indian Band, 453,915; Munsee Delaware Nation, 192,000; District Municipality of Muskoka, 10,551,965; Muskrat Dam Band, 139,396;
- Chippewas of Nawash Band, 438,556; Town of New Liskeard, 211,489; Regional Municipality of Niagara, 88,164,441; Township Nipigon, 209,118; Ojibways of The Nipissing, 698,262; Nipissing District Social Service Board, 4,212,395; Unorganized District of Nipissing, 155,094; City of North Bay, 8,808,823; Unorganized District of North Bay, 2,315,556; North Caribou Lake Indian Band, 465,276; Township of North Monaghan, 144,586; North Spirit Band, 271,107; County of Northumberland, 10,721,246; Village of Norwood, 474,806;
- Township of Olden, 177,746; Township of Oliver, 114,615; Ojibways of Onegaming, 194,304; Ontario Municipal Social Services Association, 303,500; Ontario Native Welfare Administrators Association, 223,663; Onyota'A:ka, 1,165,140; Osnaburgh Band, 669,334; Township of Oso, 283,475; Township of Otonabee, 406,250; Regional Municipality of Ottawa-Carleton, 260,860,902; County of Oxford, 16,021,609;
- District of Parry Sound, 7,321,535; Regional Municipality of Peel, 104,976,354; City of Pembroke, 1,770,624; Township of Pembroke, 133,006; County of Perth, 1,245,729; Town of Petawawa, 245,032; Village of Petawawa 233,914; City of Peterborough, 23,227,411; Township of Pickle Lake, 166,823; Pic Mobert Indian Band, 319,357; Ojibways of Pic River, 238,365; Pikangikum First Nation, 2,793,090; Township of Pittsburgh, 573,049; Poplar Hill Band, 529,873; Township of Portland, 292,719; United Counties of Prescott and Russell, 15,179,799; Town of Prescott, 1,010,339; County of Prince Edward, 2,229,871;

Mohawks of The Bay of Quinte, 464,095;

- District of Rainy River, 1,777,593; Chippewas of Rama, 659,929; Rat Portage Band, 257,533; Township of Red Lake, 477,108; Red Rock Band, 190,101; Town of Renfrew, 1,272,051; Rocky Bay First Nation, 468,413; Township of Rolph, Buchanan, Wylie and McKay, 203,323; Township of Ross, 217,790;
- Sachigo Lake Band, 305,763; Sagamok Anishnawbek, 662,598; Town of St. Mary's, 181,033; City of St. Thomas, 6,464,523; Sandy Lake Indian Band, 3,890,811; Chippewas of Saugeen, 290,891; City of Sault Ste. Marie, 28,304,510; Unorganized District of Sault Ste. Marie, 4,172,742; Township of Schreiber, 263,795; Seine River Indian Band, 191,649; Ojibways of Serpent River, 166,160; Sheguiandah Indian Band, 116,572; Shoal Lake #39 First Nation, 278,065; Shoal Lake Band #40, 190,480; Municipality of Shuniah, 140,500; County of Simcoe, 36,405,999; Town of Sioux Lookout, 811,813; Six Nations Indian Reserve, 3,168,032; Township of Smith, 978,087; Soldiers' Aid Commission of Ontario, 152,000; United Counties of Stormont, Dundas and Glengarry, 8,278,126;

Township of South Monaghan, 173,925; Township of Storrington, 153,122; City of Stratford, 2,544,733; District of Sudbury, 47,093,673; Unorganized District of Sudbury, 2,526,216;

City of Thunder Bay, 20,165,539; Unorganized District of Thunder Bay, 2,646,561; City of Timmins, 11,517,393; Unorganized District of Timmins, 3,220,842; Municipality of Metropolitan Toronto, 877,191,297;

County of Victoria, 11,065,018;

Wabaseemoong Independent Nations, 934,014; Walpole Island First Nation, 1,411,769; Wapekeka Band, 361,021; Wasauksing First Nation, 453,224; Washagamis Bay First Nation, 314,703; Regional Municipality of Waterloo, 83,456,290; County of Wellington, 22,673,154; West Bay Band of Manitoulin Island, 416,524; Whitefish Bay Band #32A, 588,404; Whitefish Lake Indian Reserve, 116,839; Whitefish River First Nation, 145,927; Wikwemikong Unceded Indian Reserve, 951,679; City of Windsor, 51,443,543; Wunnumin Lake Band, 284,888;

Regional Municipality of York, 62,951,051;

Accounts under \$109,000-5,753,848.

Ontario Drug Benefit Plan (\$260,037,562):

Payments to the Ministry of Health in respect of: Provincial Allowances and Benefits, 174,438,835; Municipal Allowances and Benefits, 85,598,727.

Named Grants (\$9,400):

Accounts under \$109,000—9,400.

Adult Social Services (\$952,882,183):

Long Term Care-Operating (\$724,181,954):

Access Apartments for Physically Disabled Adults in Toronto, 442,354; Access Better Living Inc./Vie Independante et Enrichie Inc., 393,487; Access Muskoka for The Physically Handicapped, 453,079; Acton Social Services and Information Centre, 133,564; Albright Garden Homes Inc., 2,401,778; Apartments for Living for Physically Handicapped Association, 536,119; Alzheimer Association of Ontario, 2,261,618; Anglican Houses-Cana Place, 512,007; Arts with the Handicapped Foundation Canada, 261,105;

Baycrest Centre for Geriatric Care, 15,444,403; Beausoleil First Nation, 109,316; Belle River Community Council, 113,927; Belvedere Heights Home for The Aged, 2,112,682; Bernard Betel Centre for Creative Living, 217,314; Bethany Lodge, 1,331,964; Bluewater Rest Home Inc., 867,372; Board of Management for the District of Algoma, 7,283,368; Brain Injury Services of Hamilton, 588,300; Brain Injury Community Re-Entry (Niagara) Inc., 700,779; Brampton Meals On Wheels, 146,000; Branch 133 Legion Village Inc., 312,800; County of Brant, 8,220,404; Broadview Foundation-Chester Village, 972,868; Brotherhood Foundation, 116,669; George Brown College of Applied Arts and Technology, 225,897; Bruce County Social Services, 3,976,669;

Caledon Information and Community Services, 329,933; Call A Service, 144,522; City of Cambridge, 138,856; Carleton/Ottawa Residence for Disabled, 455,188; Carleton University, 173,200; Canadian Deaf-Blind and Rubella Association, 180,429; Canadian Hearing Society, 609,618; Canadian Paraplegic Association, 495,731; Canadian Red Cross Society, 5,001,775; Central Neighborhood House, 182,123; Central and Northern Etobicoke Home Support

Services, 380,832; Centre d'accueil Roger Séguin, 1,298,860; Centre de jour polyvalent, 258,827; Centre for Independent Living in Toronto, 270,247; Ontario Federation for the Cerebral Palsied, 4,226,565; Chapleau Senior Services Inc., 157,925; City of Chatham, 1,338,952; Cheshire Homes Foundation of Canada Inc., 7,326,099; Chiefs of Ontario Inc., 396,908; Chinese Seniors Support Services Association, 115,671; Chippewas of Sarnia Indian Band, 198,069; Chippewas of the Thames First Nation, 626,575; Classis Hamilton Home for the Aged, 654,360; Canadian National Institute for The Blind, 2,790,324; District of Cochrane, 3,878,184; Community Care Belleville Inc., 168,789; Community Care East York Inc., 865,397; Community Head Injury Rehabilitation Services of Toronto, 1,126,838; Community Home Assistance to Seniors, 1,298,554; Community Occupational Therapists and Association, 406,619; Community Service to Jewish Elderly, 1,336,881; Copernicus Lodge Inc., 1,360,350; Cornwall Home Assistance Services to Seniors Inc., 142,003; Council on Aging Windsor-Essex County, 163,405; Council on Aging Le Conseil sur le vieillissement—Ottawa/Carleton, 365,778; Township of Cumberland, 123,448;

Dale Head Injury Services Inc., 1,208,315; Daly Support Services Corp., 706,099; Day Centres and Visiting Services for Seniors of Etobicoke, 309,470; Disabled Persons Community Resource, 937,046; Dixon Hall, 167,298; Don Mills Foundation for Senior Citizens Inc., 2,643,623; Downsview Services to Seniors, 555,512; County of Dufferin, 2,392,795; Regional Municipality of Durham, 21,204,718; Durham Regional Community Care, 1,008,394;

East York Meals On Wheels Inc., 145,559; County of Elgin, 2,957,711; City of Elliot Lake, 258,117; Elliott Charitable Home for The Aged, 1,018,106; County of Essex, 5,601,412;

Fairhaven Home for Senior Citizens, 3,645,047; Fairview Mennonite Home, 1,126,359; Family Counselling Services of Peterborough, 265,908; Family Service of Kent, 239,542; Family Services Association of Metropolitan Toronto, 170,530; Forum Italia Non Profit Housing Corp., 138,000; Foyer Richelieu Welland Inc., 601,877; Friuli Benevolent Corp., 160,635; County of Frontenac, 2,455,847; Fulford Home, 174,862;

Ojibways of the Garden River Band, 255,893; Glebe Centre Inc., 871,529; Glengarry Outreach Services, 118,410; Good Companions Senior Centre, 529,360; Good Neighbours Club, 164,706; Ina Grafton Gage Home Toronto, 1,321,435; Greater Windsor Senior Citizens Centres Association, 177,823; County of Grey, 1,296,156; Grey Sisters of Immaculate Conception, 5,172,992; Groupe action pour l'enfant la famille et la communauté, 213,178; Group Home for Deaf-Blind Persons (Brantford) Inc., 778,875; Grove Park Home for Senior Citizens, 1,173,819; Guelph Services for the Physically Disabled, 894,400;

Hagi's Independent Living Services of Thunder Bay, 2,067,470; Regional Municipality of Haldimand-Norfolk, 7,689,516; Haldimand-Norfolk Community Support, 489,205; Haliburton Kawartha Pineridge District, 151,500; County of Haliburton, 1,671,620; Haliburton County Home Support Services, 245,531; Halton Helping Hands, 627,871; Regional Municipality of Halton, 7,915,836; Hamilton East Community Services Corp., 112,785; Hamilton Integrated Living Project, 498,317; Hamilton Jewish Home for the Aged, 191,384; Regional Municipality of Hamilton-Wentworth, 14,109,018; County of Hastings, 6,420,698; Heidehof Home for the Aged, 1,162,550; Helping Hands, Orillia, 422,517; Hiawatha First Nation,121,378; Holland Christian Homes Inc., 111,652; Hospice of Windsor Inc., 282,800; Hôtel Dieu of St. Joseph Hospital, 607,878; County of Huron, 4,519,154;

Idlewyld Manor, 287,580; Independent Living Centre of Waterloo Region, 1,706,999; Information London, 192,851; I O O F Senior Citizen Homes Inc., 1,894,338; Italian Canadian Benevolent Corp., 6,457,902;

Jewish Social Service Agency, 132,670; Joseph Brant Hospital Day Care, 248,392;

- Kawartha Participation Projects, 1,315,272; Kenora District Home for the Aged, 3,822,518; County of Kent, 3,881,351; Chippewas of Kettle and Stony Point, 612,661; King's Daughters Dinner Wagon, 190,801; City of Kingston, 6,843,442; Kingston and District Association for Community Living, 132,825; Kingston General Hospital, 528,398; Town of Kirkland Lake, 1,629,530; City of Kitchener, 230,218; Knollcrest Lodge Ltd., 1,094,813; Kristus Darzs Home for The Aged, 1,494,775;
- Lac Seul Band, 140,652; County of Lambton, 6,422,950; Lambton Elderly Outreach Inc., 436,707; County of Lanark, 4,732,686; Learnington United Mennonite Home and Apartments, 1,176,059; County of Lennox and Addington, 2,174,361; Le Centre de Pionniers, 276,022; City of London, 5,919,254;
- District of Manitoulin, 1,812,167; Markhaven Inc., 873,537; Mattawa Senior Citizens Club, 115,645; Maxville Manor, 2,377,890; Maycourt Convalescent Home, 548,523; Meals Here and There, 134,335; Mennonite Home Association, 1,392,103; Municipality of Metropolitan Toronto, 96,444,752; Metropolitan Toronto Legion Village, 430,015; Township of Michipicoten, 169,182; County of Middlesex, 3,577,747; Mid Toronto Community Services, 728,845; Ministry of Health, 68,569,898; City of Mississauga, 156,000; Momiji Health Care Society Inc., 261,451; Mon Sheong Foundation, 848,173; Moravian of The Thames Indian Band, 185,017; Munsee-Delaware Nation, 133,850; District Municipality of Muskoka, 2,413,401;
 - National Council of Jewish Women of Canada, 842,331; Nepean Seniors Home Support, 201,292; Niagara District Home Committee for Physically Disabled, 626,911; Niagara Ina Grafton Gage Home of The United Church of Canada, 302,166; Regional Municipality of Niagara, 21,467,503; District of Nipissing East, 5,234,657; Board of Management Home for Aged West Nipissing, 3,065,015; Nisbet Lodge, 677,079; North Caribou Lake Indian Band, 140,109; Northdale Manor, 235,161; Northern Ontario Community Support Services, 378,526; North Frontenac Community Services Corp., 134,870; North Hastings Volunteer Community Services, 160,490; Northumberland County Community Care Services, 456,940; County of Northumberland, 3,528,308; North York (Central) Meals On Wheels, 129,288; North Yorkers for Disabled Persons Inc., 436,235; North York Senior Citizens Centre, 356,533; Nucleus Housing Inc., 1,099,741;
 - Oakville Senior Citizens Residence, 622,082; Ontario Association of Non Profit Homes and Services for Seniors, 131,466; Ontario Community Support Association, 140,000; Ontario Conference of Mennonite Churches, 1,005,984; Ontario March of Dimes Rehabilitation Foundation for The Disabled, 11,129,939; Onyota'A:ka, 312,883; Organization for Multi-Disabled, 897,107; Regional Municipality of Ottawa-Carleton, 20,733,630; Ottawa Jewish Home for The Aged, 924,936; Ottawa West Senior Çitizen Support Services, 299,269; City of Owen Sound, 1,250,840; County of Oxford, 3,147,997;
 - Parkdale Golden Age Foundation, 213,508; Parkwood Manor, 694,172; District of Parry Sound (East), 1,664,019; Parry Sound Friends of The Physically Handicapped, 456,904; Participation House-Hamilton, 315,201; Participation House-Brantford, 711,654; Participation Apartments-Metro Toronto, 1,631,062; Participation Projects, 1,312,655; Participation Lodge-Grey/Bruce, 784,495;

Patricia Region Senior Services Inc., 484,643; Peel and Halton Community Access Services, 732,000; Regional Municipality of Peel, 13,425,389; Pentecostal Benevolent Association of Ontario, 1,453,973; Peterborough County Community Care, 175,906; Physically Handicapped Adult Residence of Nipissing and Parry Sound, 833,490; United Counties of Prescott and Russell, 2,189,732; Prince Edward County Community Care for Seniors Association, 188,492; County of Prince Edward, 1,239,323;

Mohawks of the Bay of Quinte, 157,073;

District of Rainy River, 3,658,651; R A I S E Home Support Services for the Elderly, 153,539; Religious Hospitallers of St. Joseph Villa Maria, 2,313,278; Religious Hospitallers of St. Joseph Villa of Cornvalle, 1,179,794; County of Renfrew, 8,802,052; Ritz Lutheran Villa, 786,731; Rotary Laughlen Centre, 1,433,260; Bob Rumball Centre for The Deaf, 879,214; Rygiel Home, 110,196;

Sagamok Anishnawbek, 124,952; St. Christopher House, 789,246; St. Clair O'Connor Community Inc., 109,202; St. Clair West Meals-On-Wheels Inc., 416,959; St. Hilda's Towers Inc., 129,264; St. John's Retirement Homes Inc., 190,191; Township of St. Joseph, 260,000; St. Joseph's Heritage, 272,984; St. Joseph's Health Centre of London, 3,814,675; Sisters of St. Joseph, St. Joseph's Hospital, 2,580,088; St. Luke's Place, 1,330,128; St. Mark's (Don Mills) Support Services for The Physically Challenged Inc., 547,449; St. Paul's L'Amoreaux Centre, 849.499; St. Stephen's Community House, 124.605; City of St. Thomas, 2,740,268; Salvation Army, Canada East, 1,924,300; Sandy Lake Band, 146,546; Scarborough Support Services for The Elderly Inc., 569,899; Second Mile Club of Toronto, 229,232; Senior Activation Maintenance Program of Hamilton, 173,354; Senior Citizens Centre, 290,423; Senior People's Resources in North Toronto, 704,659; Ojibways of The Serpent River Indian Band, 221,940; Service d'entraide communautaire, 226,026; Services communautaires de Prescott-Russell. 166,504; Simcoe County Association for Physically Disabled, 1,146,958; County of Simcoe, 7,933,550; Town of Sioux Lookout, 156,911; Sisters of Charity at Ottawa, 2,532,029; Sisters of Providence of St. Vincent de Paul, 5,288,556; Sisters of St. Joseph Diocese of Hamilton, 4,870,319; Sisters of St. Joseph Diocese of Peterborough, 1,909,233; Sisters of St. Joseph Diocese of Toronto, 6,799,152; Six Nations Indian Reserve, 164,291; Society of The Sacred Heart of Jesus, 697,665; Southeast Ottawa Community Resource Centre, 128,499; South Essex Community Council, 217,734; Spruce Lodge, 1,731,589; Storefront/ Humber Inc., 322,121; District of Sudbury Social Services Administration Board, 165,447; Sudbury Finnish Rest Home Society Inc., 237,930; Regional Municipality of Sudbury, 3,779,058; Sunnyside Senior's Day Program, 125,822;

Therapeutic and Educational Living Centre Inc., 468,180; Three Trilliums Community Place Inc., 896,876; City of Thunder Bay, 14,359,216; District of Thunder Bay, 2,261,237; Tillsonburg and District Multi-Service Centre, 143,312; City of Timmins, 3,949,036; Tobias House of Toronto, 557,629; Toronto Aged Men's and Women's Home, 2,192,418; Town and Country Homemakers, 221,419; Tri-County Mennonite Home Association, 959,185;

Ukrainian Home for The Aged, 1,063,128; Unionville Home Society, 2,339,140; United Church of Canada In Ontario, 536,948; United Counties of Stormont, Dundas and Glengarry, 3,556,588; United Counties of Leeds and Grenville, 3,613,567; United Mennonite Home for The Aged, 885,882; United Way of Peel, 174,308; United Way of Peterborough and District, 155,587;

Victoria County Community Care Services for Seniors, 414,815; County of Victoria, 3,423,483; C R Vint Foundation, 157,913; Visiting Homemakers Association,

1,461,249; Vista Centre, 295,353; Volunteer Centre of Metropolitan Toronto, 167,246; Victorian Order of Nurses for Canada, 4,344,767;

Wabaseemoong Band, 123,815; Walpole Island First Nation, 224,799; Warden Woods Church and Community Centre, 298,366; Ward Nine Senior Link, 802,129; City of Waterloo, 213,282; Regional Municipality of Waterloo, 6,552,594; County of Wellington, 3,663,869; West Hill Community Services, 194,530; West Toronto Support Services, 366,489; Township of White River, 258,610; City of Windsor, 4,556,066; Wingham Day Centre for The Homebound, 190,907; Women's Christian Association of London, 1,813,058; Woodgreen Community Centre, 871,163; Woolwich Home Support Services Group Inc., 133,637; Wunnumin Lake Band, 111,364;

Y.M.C.A. Canada, 131,302; Yonge Eglinton Health Centre, 523,886; Regional Municipality of York, 11,241,192; York West Meals-On-Wheels Inc., 373,389; Accounts under \$109,000—20,997,800.

Community Counselling and Support Services (\$49,260,307):

Addiction Services (Hastings and Prince Edward County House) Inc., 299,354; All Saints Church Community Centre, 246,225; Alpha House Inc., 310,934; Anglican House, 482,743;

Billy's House of Transition, 115,175; Bridge House Kingston Inc., 120,384; Brock Cottage, 614,133; Buena Vista on The Rideau, 262,328;

Canadian Deaf Blind and Rubella Association, 126,117; Canadian Foundation on Compulsive Gambling (Ontario), 150,000; Canadian Hearing Society, 1,297,023; Canadian Mental Health Association, 309,492; Centre francophone de Sault Sainte-Marie, 150,655; Charity House (Windsor) Brentwood, 251,518; Cheshire Homes Foundation of Canada Inc., 590,645; Citizens Against Sexual Child Abuse, 332,592; Clarissa Manor Inc., 132,106; Canadian National Institute for The Blind, 659,422; Community Counselling Centre of Nipissing, 143,150; Community Resource and Action Centre, 114,294; Cornwall and Area Substance Abuse Treatment Centre, 280,990; Crossroads Centre Inc., 309,833;

Dawn House Women's Shelter (Kingston) Inc., 150,088; Destiny Manor Inc., 195,050;

Ecuhome Corp., 593,941; Empathy House of Recovery, 230,021; Evangel Hall Non-Profit Housing Corp., 116,885;

Family Focus of Leeds and Grenville, 157,098; Family Service Centre of Ottawa/ Carleton, 226,818; Friendship House-Centre d'acceuil, 266,008; Elizabeth Fry Society of Kingston, 166,009;

Grace House Inc., 168,248;

Halfway House North Bay Inc., 352,963; Regional Municipality of Halton, 350,921; Regional Municipality of Hamilton-Wentworth, 625,197; Hamilton-Wentworth Chapter of Native Women Inc., 190,682; Harambee Centres Canada, 438,318; Homes First Society, 734,499; House of Friendship Kitchener, 475,131; Housing Help Centre for Hamilton-Wentworth, 134,200; John Howard Society of Durham Region, 171,819;

Inc. Synod of The Diocese of Ottawa, 431,154; India Rainbow Community Services of Peel/Mississauga, 177,521;

James Street Recovery Program, 121,560;

- Kashadaying Residence Inc., 119,419; Kenora Assembly of Resources, 199,346; Kenora District Del Art Manor, 192,137;
- Lakeshore Area Multi-Service Project Inc., 184,597; Law Society of Upper Canada, 402,681; Le Centre de Sante Communautaire de Niagara, 349,630; Le Centre Medico-Social Communautaire Inc., 486,307; City of London, 461,941; London Community Resource Centre, 111,036; Low Income People Involvement of Nipissing Inc., 210,097; Lutheran Community Care Centre, 196,801;
- MacKay Manor Inc., 156,370; Maison Fraternite, 227,559; Municipality of Metropolitan Toronto, 3,961,000; Ministry of Citizenship, 335,000; Mission Services of London, 242,947; My Brother's Place, 119,614;
- Native Canadian Centre of Toronto, 115,309; Ne-Chee Friendship Centre, 265,919; Regional Municipality of Niagara, 228,249; North Frontenac Community Service Corp., 183,804;
- Open Door Concept Welland Inc., 123,123; Options Bytown Non-Profit Housing Corp., 248,303; Regional Municipality of Ottawa-Carleton, 1,301,231;
- Pedahbun Lodge, 178,350; Regional Municipality of Peel, 704,428; Phoenix Rising Non-Profit Homes, 250,570;

Rockhaven Halfway House, 249,807;

- St. Matthew's House, 186,500; St. Michael's Halfway Homes Inc., 428,723; Salvation Army, Canada East, 3,075,554; Sault Ste. Marie Alcohol Recovery Home Inc., 241,800; Serenity House, 311,159; Simcoe/Muskoka/Parry Sound District Halfway House, 240,302; Street Haven at The Crossroads, 309,937; Sudbury Community Service Centre, 113,452;
- Toronto Christian Resource Centre, 185,056; Transition House, 307,741; Turning Point Youth Services, 279,600; Turning Point Inc., 205,609;

University of Windsor, 143,950;

Vaughan Neighbourhood Support Centre, 116,812;

- Regional Municipality of Waterloo, 273,191; Wayside House of Hamilton, 255,800; Wayside House of St. Catharines, 228,658; Wesley Urban Ministries, 290,148; City of Windsor, 167,614; Woodgreen Community Centre, 314,134;
- Y.M.C.A. Canada, 119,337; Yonge Street Mission, 131,607; York Community Services, 218,814; Regional Municipality of York, 248,852; Youth Habilitation (Quinte) Inc., 448,265; Youth Housing (Markham) Inc., 297,930; Y.W.C.A. of Canada, 558,251;

3 C's Reintroduction Centre, 266,277;

Accounts under \$109,000—13,716,415.

Employment Services and Supports (\$113,765,731):

Agape Group Homes Inc., 192,015; Algoma District Social and Family Services Board, 558,461; Alternative Computer Training for The Disabled, 274,019; Amity Goodwill Industries, 1,132,060; Anglican Houses, 639,894; Association for Handicapped Adults, 711,400;

Bahn Mobility Corp., 219,452; Balance (Blind Adults Learning about Normal Community Environment), 395,274; City of Barrie, 148,380; Betacom Rhespec Technical Services, 161,454; Big Bros. Association of Ontario, 132,274; Big Sisters Association of Ontario, 469,480; Boys' and Girls' Club of Downtown Toronto,118,229; Boys' Home, 371,937; Brant Community Development Agency, 207,561; Brant County, 510,171; Brant Youth Services, 224,022; George Brown College of Applied Arts and Technology, 240,255; County of Bruce, 181,735;

Cambrian College of Applied Arts and Technology, 262,533; Cambridge Employment Options, 250,092; Canadore College of Applied Arts and Technology, 304,789; Carleton University, 116,946; C.A.S. of: City of London and County of Middlesex. 141,296; Metropolitan Toronto, 199,195; United Counties of Prescott and Russell, 157,796; County of Simcoe, 111,364; Catholic Family Services of Hamilton-Wentworth, 411,959; Canadian Hearing Society, 2,739,645; Canadian Mental Health Association, 454,354; Canadian Paraplegic Association, 422,730; Canadian Red Cross Society, 227,571; Central Marketing Consulting Services, 276,233; Centre for Advancement in Work and Living, 211,579; Centre de consultation pour l'embauche des jeunes Hearst, 128,838; Ontario Federation for The Cerebral Palsied, 573,139; City of Chatham, 287,855; Chatham and District Association for Community Living, 117,004; Children's Mental Health Service of Haldimand-Norfolk, 176,107; Canadian National Institute for The Blind, 4,840,463; Community Correctional Alternative Committee II, Community Living-Mississauga, 175,806; Community Opportunities Development Association, 684,932; Community Sheltered Workshops, 327,970; Confederation College of Applied Arts and Technology, 345,886; Corbrook Sheltered Workshop, 1,421,356; City of Cornwall, 151,546; Costi-lias Immigrant Services, 290,191; Craig Reading and Educational Services Inc., 146,176; Crisis Centre North Bay, 219.491:

Doncaster Home Health Care Centre, 219,869; Regional Municipality of Durham, 423,052;

English as a Living Language, 119,068; County of Essex, 517,591;

Fanshawe College of Applied Arts and Technology, 132,021; Sir Sandford Fleming College, 210,437; Frontier Computing, 233,912; Frontier College, 133,826; Elizabeth Fry Society of Peel/Halton, 128,497;

Gallaudet University, 476,630; Georgina Community Resource Centre Inc., 109,878; Town of Geraldton, 111,545; Goodwill Industries of Windsor Inc., 502,052; Goodwill Industries of Toronto, 3,343,359; County of Grey, 340,868;

Regional Municipality of Haldimand-Norfolk, 184,530; Halton Adolescent Support Services, 559,920; Regional Municipality of Halton, 678,229; Regional Municipality of Hamilton-Wentworth, 1,098,815; Hardy Geddes House Inc., 186,357; Harmony Centre Skills Unlimited, 193,328; County of Hastings, 319,905; House of Friendship-Kitchener, 247,590; John Howard Society of Sault Ste. Marie, 171,000; John Howard Society of Sudbury, 118,463; John Howard Society of Durham Region, 282,963; Humber College of Applied Arts and Technology, 166,135;

Indian Youth Friendship Society, 182,485; Inn of The Good Shepherd (Sarnia) Inc., 239,607;

Jessie's Centre for Teenagers Inc., 110,357; Jewish Vocational Service of Metropolitan Toronto, 1,413,871;

- Kapuskasing Association for Community Living, 138,346; Kashechewan (Albany Band), 111,772; Town of Kenora, 136,603; County of Kent, 145,546; Kinark Child and Family Services, 139,481; City of Kingston, 465,571; Kingston Community Counselling Centre, 142,764; Kingston General Hospital, 171,839; Kino Mobility Freedom Inc., 138,676; Kiwanis Club of Toronto, 111,908; Kol Vox Inc., 131,437;
- Dr. J.M. Lacroix, 212,059; Lakeshore Area Multi-Service, 210,842; Lake of The Woods Child Development Centre, 266,744; Line 1000 Placement Services, 134,045; City of London, 596,497; London Goodwill Industries Association, 1,477,136; Longlac 58 Indian Band, 114,722; Lovesick Lake Native Women's Association, 225,901; Low Income People Involvement of Nipissing Inc., 338,574;
- Madonna University, 143,940;
 Mainstream-An Unsheltered Workshop Inc., 111,966;
 Maryvale Adolescent and Family Services, 317,308;
 Massey Centre for Women, 119,886;
 Men's Support Services of York Region, 137,597;
 Meta Pre-Vocational Services Inc., 140,337;
 Municipality of Metropolitan Toronto, 6,546,961;
 Metropolitan Toronto Association for Community Living, 789,763;
 Mission Services of Hamilton Inc., 417,876;
- Nexus Youth Services, 210,783; Regional Municipality of Niagara, 718,936; Nipissing District Social Service Board, 181,278; North Bay Association for Community Living, 152,185; City of North Bay, 149,662; Northern College of Applied Arts and Technology, 213,345; Northern Lights, 192,318; North Kingston Community Council, 176,157; County of Northumberland, 363,000; N'Swakamok Native Friendship Centre, 127,747;
- Ontario March of Dimes, 5,880,154; Ontario Municipal Social Services Association, 457,700; Oolagen Community Services, 204,034; Operation Springboard, 225,425; Opportunities 2000, 179,191; Regional Municipality of Ottawa-Carleton, 3,334,322; Our Place (Peel), 117,623;
- District of Parry Sound Welfare Administration Board, 121,003; Peel Career Assessment Services, 276,238; Regional Municipality of Peel, 963,646; City of Peterborough, 323,675; Physically Handicapped Adult Residence, 145,038; Pinecrest Queensway Community Economic Development Group, 218,680;
- Richmond Youth and Family Centre, 123,812; Rochester Institute of Technology, 164,471; Bob Rumball Association for The Deaf, 129,196; Bob Rumball Centre for The Deaf, 363,935;
- St. Joseph's General Hospital, 140,319; Salvation Army, Canada East, 1,159,093; Sarnia Goodwill Industries Inc., 306,053; Sault College of Applied Arts and Technology, 196,758; City of Sault Ste. Marie, 196,499; County of Simcoe, 622,505; Six Nations Indian Reserve, 250,423; United Counties of Stormont, Dundas and Glengarry, 124,145; Sudbury Action Centre for Youth Inc., 184,450; District of Sudbury Social Services, 662,287;
- City of Thunder Bay, 774,543; Tillsonburg and District Association for Community Living, 124,374; City of Timmins, 111,343; Torchlight Services, 220,489; Toronto Urban Indian Society, 128,380; Turning Point Youth Services, 285,660;

United Way of Greater Toronto, 205,294; University of Waterloo, 143,677;

Valley East Youth Centre, 119,979;

Wabaseemoong Band, 208,601; Regional Municipality of Waterloo, 1,222,104; West Parry Sound Association for Community Living, 114,608; City of Windsor, 825,852; Woodgreen Community Centre, 127,978;

Y.M.C.A. Canada, 864,306; Regional Municipality of York, 532,207; York University, 171,272; Youthdale Treatment Centres, 255,572; District Parry Sound Youth Employment Services, 119,084; Nipissing District Youth Employment Services, 115,972; Youth Habilitation (Quinte) Inc., 120,345; Youth Services Bureau Commission Youth Support, 400,221; Y.W.C.A. of Canada, 302,800; Accounts under \$109,000—36,150,377.

Named Grants (\$71,500): Accounts under \$109,000—71,500.

Violence Against Women (\$65,602,691):

Abrigo, 269,320; District of Algoma Social and Family Service Board, 391,055; Alternatives for Family Abuse, 126,635; Anduhyaun Inc., 538,724; Anselma House, 400,877; Assaulted Women's Helpline, 495,118; Atenlos Native Family Violence, 306,000; Atikokan Crisis Centre, 465,541; Avoca Foundation, 435,037;

Baldwin House, 275,031; Beendigen Inc., 350,178; Township of Black River, 245,258; Boreal Centre of Temiskaming, 132,000;

C.A.S. of Oxford County, 184,146; Catholic Family Services of Peel-Dufferin, 266,460; Catholic Family Services of Toronto, 415,782; Catholic Family Services of Ottawa-Carleton, 189,406; Catulpa-Tamarac, 295,877; Canadian Mental Health Association, 121,128; Centre Hastings Safe Family Environment Project Inc., 122,089; Centre for Spanish Speaking Peoples, 112,031; Chatham-Kent Women's Centre Inc., 595,979; Chinese Family Life Services, 150,187; Collingwood Crisis Centre, 336,525; Community Counselling Centre of Nipissing, 270,848; Community Justice Initiatives-Waterloo, 140,619; Community Resource Centre of Goulbourn, Kanata and West Carleton, 184,992; Costi-lias Immigrant Services, 119,014; Counselling and Human Relations Institute, 237,180; Crisis Centre North Bay, 283,273; Crisis Homes Inc., 616,791;

Design for a New Tomorrow, 282,699; Regional Municipality of Durham, 436,537;

Education Wife Assault, 189,166; Elliot Lake Women's Group Inc., 328,800; Elliot Lake Family Life Centre, 143,848; Ernestine's Women's Shelter, 240,841;

Family Counselling and Support Services for Guelph, 141,631; Family Counselling Centre of Brant Inc., 119,577; Family Crisis Shelter, 248,733; Family Services for South West York Region, 155,630; Family Service Bureau of South Waterloo, 122,725; Family Services Association of Metropolitan Toronto, 515,359; Family Services Hamilton-Wentworth Inc., 310,804; Family Service Centre of Ottawa-Carleton, 124,210; Family Services Centre of Sault Ste. Marie, 255,367; Family Services of Peel, 239,446; Family Transition Place, 515,410;

Town of Geraldton, 241,200; Gloucester Centre for Community Resources, 250,562; Good Shepherd Centre Hamilton, 428,362; Greek Orthodox Diocese of Toronto (Canada), 208,070; Green Haven Shelter, 379,922;

Haldimand-Norfolk Women's Shelter, 425,747; Halton Family Services, 213,529; Halton Women's Place, 417,696; Regional Municipality of Hamilton-Wentworth, 1,348,196; Hiatus House, 1,055,877; Homeward Family Shelter, 323,745; Hope Haven Homes Inc., 176,100; Hoshizaki House and Dryden District Crisis Shelter, 281,583; Huronia Transition Homes Inc., 441,708;

Immigrant and Visible Minority Women Against Abuse (Ottawa), 252,648; Ingamo Family Home (Woodstock) Inc., 117,856; Interim Place, 380,400; Interval House of Hamilton-Wentworth, 394,662; Interval House, 318,730; Interval House of Ottawa-Carleton, 439,848; Lanark County Interval House, 396,716; Leeds and Grenville Interval House, 368,965;

Jewish Family and Child Service of Metropolitan Toronto, 329,980;

- Town of Kapuskasing, 250,203; Kenora Family Resource Centre Inc., 606,185; Kingston Interval House, 429,737;
- La Montée d'elle centre de ressource pour violence familiale S.D. and G. Inc., 342,031; Lennox and Addington Interval House, 319,590; Le Service familial de Sudbury, 190,889; London Battered Women's Advocacy Clinic, 308,036; City of London, 305,535;
- Maggie's Resource Centre for Women, 145,082; Maison d'amitié Inc., 257,972; Maison Interlude House Inc., 375,210; Manitoulin Haven House Inc., 370,593; Marjorie House, 268,163; Marriage and Family Services of Haldimand-Norfolk, 109,100; Town of Mattawa, 225,665; Bernadette McCann House for Women Inc., 357,022; Municipality of Metropolitan Toronto, 5,985,373; Township of Michipicoten, 136,104; Mission Services of Hamilton Inc., 240,396; Ojibways of The Mississauga, 242,298; Moosonee Development Area Board, 320,056; Multicultural Assistance Services of Peel, 311,920; Muskoka Women's Advocacy Group, 313,602;
- Naomi's Family Resource Centre, 302,223; Nelson House of Ottawa-Carleton, 364,815; New Starts for Women Inc., 358,877; Niagara Women in Crisis., 227,626; Nipissing Band of Ojibways #10, 267,781; Nipissing Transition House, 350,400; North York Women's Shelter, 318,795; Nova Vita Women's Shelter Inc., 447,116;
- Optimism Place Second Stage Residences, 115,860; Regional Municipality of Ottawa-Carleton, 2,226,976;
- District Parry Sound, 297,649; Pavilion Family Resource Centre, 321,064; People in Transition (Alliston) Inc., 382,162; Perth County Transition Home for Women Inc., 384,649; Phoenix Stage 2 Housing of Huron County, 163,790;
- Riverdale Immigrant Women's Centre, 170,301; Riverside Health Care Facilities, 121,098;
- St. Matthew's Harmony House, 204,195; Salvation Army, Canada East, 237,169; Shirley Samaroo House of City of York, 352,039; Barbra Schlifer Commemorative Clinic, 168,924; Sedna Women's Shelter and Support Services Inc., 497,618; Town of Sioux Lookout, 401,172; Six Nations Indian Reserve, 407,327; S.O.S. Femmes, 165,000; Emily Stowe Shelter for Women, 307,866; Town of Sturgeon Falls, 282,423; Survival Through Friendship House of Huron County Inc., 418,951;
- Three Oaks Foundation, 437,874; Thunder Bay Physical and Sexual Assault Crisis Centre, 237,500; City of Thunder Bay, 360,985;
- Victim Services of Peel, 215,371; Victoria County Women's Resource Services, 863,015:

Walpole Island First Nation, 115,400; Regional Municipality of Waterloo, 372,949; County of Wellington, 197,100; City of Windsor, 549,349; Women and Children's Crisis Centre, 507,706; Guelph Wellington Women in Crisis, 380,632; Women in Crisis (Algoma) Inc., 755,905; Women in Crisis Northumberland County, 477,242; Women's Centre (Grey-Bruce) Inc., 606,164; Women's Community House (Semja) Inc., 722,175; Women's Emergency Centre (Woodstock), 413,740; Women's Habitat, 510,163; Women's Hostels Inc. (Nellie's), 463,915; Women's House of Bruce County, 310,344; Women's Interval Home of Sarnia/Lambton Inc., 514,842; Women's Place-Welland District, 374,018; Women's Place (St. Catharines and District) Inc., 379,299; Women's Rural Resources Centre of Strathroy and Area, 341,077; Women's Shelter of Georgina Inc., 242,345; Women in Transition, 444,829; Woodgreen Red Door Family Shelter, 291,503;

Yellow Brick House, 585,665; Regional Municipality of York, 367,332; Y.W.C.A. of Canada, 3,351,619;

Accounts under \$109,000-4,902,019.

Less: Recoveries from Other Ministries (\$2,500,000): Education, 2,500,000.

Children's Services (\$374,389,591):

Community Support Services (\$19,673,855):

Adventure Place, 180,632; Blue Hills Academy, 173,784; C.A.S. of The District of Rainy River Community Service, 156,300; C.A.S. District Sudbury/Manitoulin, 511,952; Central Toronto Youth Services, 495,882; Centre de Counselling Familial de Timmins Inc., 214,766; Chedoke-McMaster Hospitals, 119,935; Children's Mental Health Services (Sudbury) Inc., 146,970; Children's Services Council of Windsor-Essex County, 181,237; Children's and Youth Services Council, 130,178; Child, Youth and Family Policy Research Centre, 116,332; Community Services Council, 215,734; Conseil de planification des services communautaires de Precott-Russell, 135,111; Dellcrest Children's Centre, 760,641; Dilico Ojibway Child and Family Services, 245,509; Équipe psychosociale pour enfants et adolescents francophones de Stormont, Dundas et Glengarry, 416,690; Etobicoke Board of Education, 313,452; Family and Child Services of Guelph and Wellington, 453,343; Family and Children's Services of Haldimand, 123,088; Family Service Bureau of Windsor and Essex County, 117,576; Geneva Centre for Autism Communication and Language Disorders. 225,049; Harbour Youth Services, 280,300; C M Hincks Treatment Centre, 371,876; George Hull Centre for Children and Families, 199,684; Jamaican Canadian Association, 123,831; Kawartha Family Court Assessment Service, 123,900; Kerry's Place, 278,679; London Co-Ordinating Committee for Children and Youth, 244,427; Lutherwood, 180,260; MacIntosh Children's Residence, 110,167; Native Canadian Centre of Toronto, 126,571; Native Child and Family Services of Toronto, 526,789; Chippewas of Nawash Band, 131,250; Network North, 354,359; Niagara Community Services Council, 297,300; Nog-Da-Win-Da-Min Family and Community Services, 1,834,644; North Kingston Community Health Centre, 283,923; North of Superior Community Mental Health Program Corp., 468,274; North York Inter Agency Council Community Support, 115,716; Friendship Centre, 557,114; Ontario N'Swakamok Native Clearinghouse, 302,254; Patricia Centre for Children and Youth, 256,417; Payukotayno James and Hudson Bay Family Services, 259,277; Peterborough Children's Service Group, 293,820; Residential Placement Advisory Committee, 423,347; Salvation Army, Canada East, 353,094; Sarnia Lambton Centre for Children and Youth, 120,824; Social Planning Council of Ottawa-Carleton, 130,544; South Cochrane Child/Youth Service, 144,152; Southeast Ottawa Community Service, 491,630; Tikinagan Child and Family Services, 225,329;

Toronto Better Beginnings Better Futures Project, 298,524; United Chiefs and Councils of Manitoulin, 1,035,414; Vermilion Bay Area Social Planning Council, 119,197; Walpole Island First Nation, 446,200; Regional Municipality of Waterloo, 267,762; Accounts under \$109,000—2,462,845.

Child Welfare Services (\$354,715,736):

Mohawk Council of Akwesasne, 848,535; Beausoleil First Nation, 186,398; C.A.S. of: Algoma, 3,749,717; City of Belleville/County of Hastings/City of Trenton, 4.476.860; Brant, 4.227,904; Brockville/United Counties Leeds and Grenville. 3,499,525; Bruce, 1,488,398; County of Dufferin, 1,312,779; Regional Municipality of Durham, 9,390,765; County of Elgin and St. Thomas, 1,726,893; County of Essex, 5,553,691; County of Grey and City of Owen Sound, 1,762,879; City of Guelph and County of Wellington, 4,099,811; Regional Municipality of Halton, 7,417,081; Hamilton-Wentworth, 8,982,418; County of Huron, 1,850,113; Kapuskasing and District, 2,230,951; Kawartha-Haliburton, 6,545,200; County of Kent, 2,488,803; City of Kingston and County of Frontenac, 4,016,880; County of Lanark and Town of Smiths Falls, 2,476,481; City of London/County of Middlesex, 12,954,106; Metropolitan Toronto, 51,740,273; District of Muskoka,1,656,194; District of Nipissing, 3,020,753; Norfolk, 1,482,511; Northumberland, 2,489,141; Ontario Association of C.A.S., 341,000; Ottawa-Carleton, 26,920,025; Oxford County, 2,394,777; District of Parry Sound, 1,531,565; Regional Municipality of Peel, 11,719,835; County of Perth, 1,807,926; Porcupine and District, 2,444,388; Prescott and Russell, 2,675,861; County of Prince Edward, 734,886; District of Rainy River, 1,486,576; City of Sarnia and County of Lambton, 4,177,111; County of Simcoe, 6,100,039; Stormont, Dundas and Glengarry, 4,685,958; District of Sudbury/Manitoulin, 7,744,635; District of Temiskaming, 1,742,596; District of Thunder Bay, 6,719,000; Regional Municipality of Waterloo, 9,610,903; Regional Municipality of York, 7,260,396; Roman Catholic C.A.S. of County of Essex, 4,495,932; Hamilton-Wentworth, 5,795,396; Catholic C.A.S. of Metropolitan Toronto, 38,449,876; Chippewas of Sarnia Indian Band, 197,042; Chippewas of The Thames First Nation, 110,000; Curve Lake First Nation, 182,639; Dilico Ojibway Child and Family Services, 2,291,435; Family and Children Services of Renfrew County, 2,995,608; Family and Children's Services of Haldimand, 868,199; First Nations Technical Institute, 125,400; Institute for The Prevention of Child Abuse, 2,099,921; Jewish Family and Children's Services of Metropolitan Toronto, 3,525,973; Kenora-Patricia Child and Family Services, 7,152,784; Chippewas of Kettle and Stony Point, 239,603; Kunuwanimano Child and Family Services, 732,474; Lennox and Addington Family and Children's Services, 1,205,425; Metro Toronto Special Committee on Child Abuse, 283,542; Mississaugas of The New Credit First Nation, 374,899; Moravian of The Thames Indian Band, 174,562; Munsee-Delaware Nation, 138,288; Chippewas of Nawash First Nations, 229,060; Niagara Family and Children's Services, 9.509,057; Nishnawbe-Aski Nation, 425,000; Ontario Federation of Indian Friendship Centre, 225,082; Onyota'A:ka, 177,724; Payukotayno James and Hudson Bay Family Services, 1,694,632; Mohawks of The Bay of Quinte Indian Band, 367,831; Chippewas of Rama First Nation, 180,975; Chippewas of Saugeen Indian Band, 170,423; Six Nations Indian Reserve, 1,364,155; Tikinagan Child and Family Services, 8,945,130; Wabaseemoong Independent Nations, 215,645; Walpole Island First Nation, 298,878; Weechi-It-Te-Win Family Services, 7,203,006; Accounts under \$109,000-497,603.

Child and Family Intervention (\$189,048,238):

Adventure Place, 1,143,739; Aisling Centre, 2,960,251; Algoma Child and Youth Services, 3,225,494; Anago Non-Residential Resources Inc., 914,952; Anglican Houses, 884,059; Arrabon House Inc., 406,433; Association of Agencies for Treatment and Development, 326,946;

- Beechgrove Children's Centre, 5,936,095; Beendigen Inc., 293,422; Belton House, 594,582; Big Sisters Association of Ontario, 2,145,167; Blue Hills Academy, 2,795,096; Boreal Centre of Timiskaming, 871,565; Boundless Adventures Association, 109,746; Boys Home, 768,906; Bruce-Grey Children's Services, 1,458,703;
- C.A.S. of: City of Belleville/County of Hastings/City of Trenton, 186,010; County of Dufferin, 398,734; Region of Peel, 437,538; Metropolitan Toronto, 630,900; District of Rainy River, 786,891; County of Simcoe, 212,056; Stormont, Dundas and Glengarry, 202,647; District of Thunder Bay, 141,031; Regional Municipality of Waterloo, 411,357; Catholic Family Services, 360,594; Catulpa-Tamarac, 1,230,497; Central Toronto Youth Services, 1,166,757; Centre de services aux familles de Prescott et Russell, 956,642; Centre psycho-social pour enfants et familles d'Ottawa/Carleton. 773,482; Chedoke-McMaster Hospitals, 508,438; Child and Family Assessment Treatment Centre of Brant, 537,435; Child's Place, 764,631; Child Study Centre, 1,486,626; Children's Assessment and Treatment Centre, 1,028,695; Children's Achievement Association, 798,529; Children's Mental Health Services (Sudbury) Inc., 2,279,640; Children's Mental Health Service of Haldimand-Norfolk, 566,270; Children's Service Council of Victoria County, 150,000; Children's Services Council (Durham) Inc., 425,868; Chimo Youth Services Inc., 1,776,434; Clifton Youth Services, 869,861; Cochrane Temiskaming Children's Treatment Centre, 350,767; Columbus House (Pembroke) Inc., 280,100; Community Adolescent Network of Hamilton, 767,764; Community Girls Home Association of Sarnia and Lambton, 413,063; Community Mental Health of Hastings and Prince Edward Counties, 469,613; Community Mental Health Clinic, 1,259,610; Community Youth Programs, 383,735; Cornwall General Hospital, 170,758; Cornwall Youth Residence Inc., 142,596; Counselling Services of Belleville and District, 193,862; Craigwood Youth Services, 1,703,777; William W. Creighton Centre Ltd., 235,352;
- Delisle House Association, 729,756; Dellcrest Children's Centre, 3,653,941; Discoveries-Child and Family Centre of Metropolitan Toronto, 919,729; D.L.C. Residential Services, 201,901; Durham House Child and Family Centre, 695,064;
- Earlscourt Child and Family Centre, 1,877,268; East Metro Youth Services, 2,551,110; Equipe D'Hygiene Mentale pour Francophones de S-D-G Inc., 442,306; Etobicoke Centre for Children and Families, 731,098;
- Family Focus of Leeds and Grenville, 309,027; Family Services Hamilton-Wentworth, 786,700; Fernie House Inc., 275,802; Frontenac Youth Services, 1,090,328;
- Gateway Children's Mental Health Centre, 630,844; Geneva Centre for Autism Communication and Language Disorders, 722,527; Glengarda Child and Family Services, 902,432; J.D. Griffin Adolescent Centre, 814,571;
- Halton Adolescent Support Services, 1,104,950; Halton Sexual Abuse Program, 143,174; Regional Municipality of Hamilton-Wentworth, 1,518,426; Hardy Geddes House Inc., 630,207; C.M. Hincks Treatment Centre, 764,309; George Hull Centre for Children and Families, 2,090,233; Humber Area Residential Placement House, 506,496; Humewood House Association, 787,014; Huron Perth Centres for Children and Youth, 812,764;
- Inn of Windsor, 480,938; Integra Foundation, 1,231,513;
- George Jeffrey Children's Treatment Centre, 373,056; Jessie's Centre for Teenagers Inc., 347,725; Jewish Family and Child Services of Metropolitan Toronto, 853,174;

- Kennedy House Youth Services Inc., 626,302; Kerry's Place, 693,298; Kinark Child and Family Services, 16,003,820; Kingston Preschool Centre, 403,335;
- Lakehead Regional Family Centre, 4,688,568; Lake of The Woods Child Development Centre, 1,220,600; Lake of The Woods District Hospital, 372,051; Laurentian University, 408,991; Laurentian Hospital, 370,194; Leeds, Grenville and Lanark District Health Unit, 231,733; Lennox and Addington Community Mental Health Services, 123,757; Leone Residence for Women, 349,584; Lindsay Boys and Girls Club, 121,268; Lutherwood, 1,995,565; Lynwood Hall Child and Family Centre, 1,642,288;
- Madame Vanier Children's Services, 3,335,499; Markham-Stouffville Family Life Centre, 222,532; Maryvale Adolescent and Family Service, 2,846,415; Massey Centre for Women, 1,158,941; McMaster University, 116,600; Meno Bimahdizewin Child and Family Services, 2,724,972; Merrymount Children's Centre, 318,500; Mission Services of London, 550,695; Muskoka Youth Counselling Center, 932,820;
- Nelson Youth Centres, 156,084; Network North-The Community Mental Health Group, 1,283,722; Niagara Institute for Human Development, 1,165,600; Niagara Institute for Youth Care, 2,148,400; Nipissing Children's Mental Health Centre, 2,254,327; North of Superior Community Mental Health Program Corp., 798,685; Notre Dame of St. Agatha Inc., 2,599,389;
- Ontario Prevention Clearinghouse, 163,600; Oolagen Community Services, 1,304,880; Otherways Incorporated, 272,692; Ottawa-Carleton Regional Residential Treatment (Roberts/Smart)Centre, 3,062,469; Oxford Child and Youth Centre (Inc.), 616,938;
- Parry Sound District Children's Mental Health Services Inc., 894,115; Patricia Centre for Children and Youth, 1,091,401; Payukotayno James and Hudson Bay Family Services, 384,106; Lester B. Pearson Centre for Children and Youth, 1,343,141; Peel Children's Centre, 5,526,421; Pentecostal Association Ontario, 636,717; Peterborough Youth Services, 355,862; Pinecrest Queensway Health and Community Service, 128,213;
- Rapport Youth and Family Counselling of Peel Inc., 118,978; Renfrew County Youth Services, 1,201,404; Richmond Youth and Family Centre, 297,262; Rosalie Hall (Misericordia Sisters), 1,127,793; Rotary's Children's Treatment Centre, 288,066;
- St. Joseph's General Hospital (Thunder Bay), 211,500; St. Joseph's General Hospital (North Bay), 350,767; St. Leonard's Society of Brant, 382,528; St. Mary's Home, 446,711; St. Monica House, 854,934; Salvation Army, Canada East, 1,629,140; Sampson House, 356,383; Sancta Maria House Toronto, 383,367; Sarnia Lambton Centre for Children and Youth, 1,267,460; Jeanne Sauvé Centre, 1,596,477; South Cochrane Child/Youth Service, 1,937,872; Stothers Centre for Children and Families, 751,192; Sunnyside Children's Centre, 1,298,161; Supportive Initiatives for Resident in County of Haliburton, 140,606;
- Teen Health Centre, 179,398; Robert Thompson Youth and Family Centre, 1,361,005; Turning Point Youth Services, 679,265;

University of Western Ontario, 234,064;

Vanier Community Services Centre, 159,975;

Welland Youth Group Home and Housing Program, 319,250; West End Creche Child and Family Clinic, 1,682,672; Windsor Group Therapy Project, 465,568; Windsor Western Hospital Centre Inc., 4,550,825; Woodview Children's Centre, 2,865,287;

York Centre for Children Youth and Families, 1,170,179; City of York Child Guidance Clinic, 467,103; York County Hospital, 147,013; York Region Abuse Program, 200,844; Youthdale Treatment Centres Ltd., 7,044,157; Youth Services Bureau of Ottawa, 1,745,646; Youth Services of Lambton County, 698,959; Youville Centre, 130,217; Accounts under \$109,000—3,389,021.

Child Care (\$432,923,116):

ABC Child Care Centres Ltd., 289,730; ABC Day Nursery and Kindergarten, 241,649; ABC Infant and Toddler Centre of Ottawa, 141,152; L'Association canadienne-francaise de l'Ontario, 246,137; Adventure Place, 186,104; Mohawk Council of Akwesasne, 304,184; Algonquin Golden Lake First Nation, 137,786; Town of Almonte, 138,823; Association of Parent Participating Schools for London and District, 138,736; Association pour les services préscolaires d'Ottawa-Carleton, 189,944; Atikokan Non-Profit Day Care Corporation, 204,873;

Barrhaven Child Care Centre, 137,593; City of Barrie, 803,849; Barrie and District Association for People with Special Needs, 776,630; Barrie Parent's Babysitting Services Inc., 148,413; Batchewana Indian Band, 323,689; Beausoleil First Nation, 194,032; Belleville and District Children's Services Committee Inc., 316,398; Rosalind Blauer Centre for Child Care, 272,412; Borden Private Home Daycare Agency, 164,924; Bradford Play and Learn Support Group, 116,354; Brampton-Caledon Community Living, 197,259; Brant Community Development Agency, 237,806; City of Brantford, 1,239,921; Brantford and District Association for Community Living, 303,451; Bridlegrove Bible Chapel, 111,290; George Brown College of Applied Arts and Technology, 476,275; County of Bruce, 861,303; Bruce-Grey Children's Services, 113,200; Burlington Parent Child Centre, 168,403; Burlington Association for Community Living, 180,605;

Caledon Parent Child Centre, 167,747; Cambrian College of Applied Arts and Technology, 1,194,960; Cambridge Association for The Mentally Handicapped. 189,751; Campus Child Care Co-Op Guelph Inc., 137,810; Canadore College of Applied Arts and Technology, 179,934; Town of Carleton Place, 354,982; Carleton Roman Catholic Child Care Corp., 190,428; Carmelite Missionary Sisters of St. Theresa, 132,004; Carmelite Sisters of Canada, 161,439; C.A.S. of: Brant, 130,413; County of Dufferin, 147,258; Region of Peel, 226,814; Catulpa-Tamarac, 475,203; CDC Child Day Care Centres Toronto Inc., 170,860; Canadian Mothercraft Society, 473,896; Canadian Mothercraft Society of Ottawa-Carleton, 505,785; Centennial College of Applied Arts and Technology, 125,349; Centennial Infant and Child Centre, 425,277; Centre des petits d'Ottawa Inc., 110,025; Centre Pivot du Triangle Magique, 237,033; Centrepointe Child Care, 274,554; Centre pour enfants, 233,827; Centro-Clinton Day Care Centre, 117,417; Charlotte Birchard Centres of Early Learning, 212,536; City of Chatham, 767,650; Chedoke-McMaster Hospitals, 780,201; Chiefs of Ontario Inc., 114,300; Child Care Resources Sudbury/Manitoulin Districts, 575,980; Childhood Community Resource Centre, 1,528,568; Child Reach Centre, 306,742; Children at Risk, 115,328; Children's Assessment and Treatment Centre, 268,763; Children's Centre Inc., 132,725; Children's Hospital/Eastern Ontario, 351,726; Children's Mental Health Services (Sudbury), 190,514; Children's Mental Health Service of Haldimand-Norfolk, 248,284; Children's Resources on Wheels Inc., 165,688; Children's Rehabilitation Centre of Essex County, 327,739; Children's Village of Ottawa-Carleton, 398,024; Child's Place, 1,336,429; Chippewas of Sarnia Indian Band, 131,746; Chippewas of the Thames First Nation, 176,948; Church of The Nazarene of Brampton, 161,256; Church of St. Thomas Children's Day Care Centre of St. Catharines, 124,846; City Centre Child Care-North York, 152,048; City View Day Care Centre Inc., 365,891; Cliffcrest Community Centre, 139,181; Cobourg Day Care Inc., 125,596; Town of Cochrane, 392,322; College Montrose Children's Place, 112,172; Collingwood Community Living, 251,400; Town of Collingwood, 132,758; Community Child Care of Ottawa-Carleton, 195,751; Community Living-

Huntsville, 120,303; Community Living-Huronia, 309,698; Community Living-Mississauga, 923,892; Community Living-Niagara Falls, 297,982; Community Living-Oakville, 327,312; Community Living-Owen Sound and District, 197,335; Community Living Association-South Simcoe, 212,391; Community Living-Timmins, 148,491; Community Services Council, 225,981; Conestoga College of Applied Arts and Technology, 517,248; Confederation College of Applied Arts and Technology, 776,850; Congregation of Sisters of St. John The Baptist, 142,113; Cook's School Day Care Inc., 181,074; City of Cornwall, 626,417; Creating Together-Parkdale, 123,440; Curve Lake First Nation, 274,021;

- Delta Child Care Network of Ontario, 193,503; Town of Dryden, 483,191; Dufferin Association for Community Living, 314,126; Dufferin Children's Resources Centre (Orangeville), 118,406; County of Dufferin, 248,252; Durham College Early Learning Centre, 525,969; Durham Professional Private Home Day Care, 166,499; Regional Municipality of Durham, 7,184,184; Dutton Co-Operative Child Care Centre Inc., 364,444;
- Township of Ear Falls, 111,382; Earl Haig Community Day Care Centre, 139,917; Association for Early Childhood Education, 392,305; Easter Seal Society, 581,051; East London Day Care Centre Inc., 143,770; East Scarborough Boys and Girls Club, 232,632; Eden Daycare Inc., 159,833; City of Elliot Lake, 306,464; Erinoak Serving Young People with Physical Disabilities, 543,560; County of Essex, 1,194,361;
- Family and Children's Services of Haldimand, 296,751; Family Day Care Services, 4,164,189; Family Focus of Leeds and Grenville, 130,004; Family Resources for Victoria County, 115,059; Family Resource Centre of Val Caron and District Inc., 141,820; Family Space Quinte Inc., 296,939; Fanshawe College of Applied Arts and Technology, 1,877,522; Fenside Drive Children's Centre Inc., 143,532; First Stage Child Care Centre, 160,171; Five Counties Children's Centre Corp., 447,926; Town of Fort Frances, 531,444; Frontenac County Child Care Centre, 331,762;
- Town of Geraldton, 439,415; Glebe Parents' Day Care Centre, 251,439; Gloucester Child Care Services, 1,044,141; Town of Goderich, 135,027; Township of Golden, 170,934; Good Beginnings Day Nursery, 704,988; Grace Church Day Care Centre, 216,884; Grandview Rehabilitation and Treatment Centre of Durham Region, 293,081; Grassy Narrows Band, 185,292; Graydon Hall Nursery Schools Ltd., 158,663; Great Beginnings Child Centred Co-Op Inc., 847,164; County of Grey, 1,754,281; Growing Together Family Resource Centre, 190,376; Guelph Wellington Association for Community Living, 677,300;
- Regional Municipality of Haldimand-Norfolk, 285,242; Haliburton Wee Care Day Nursery Inc., 147,174; County of Haliburton Agency for Child Enrichment Inc., 319,630; Regional Municipality of Halton, 6,474,877; Hamilton Association for Community Living, 593,055; Hamilton and District Council of Co-op Preschools, 195,609; Regional Municipality of Hamilton-Wentworth, 9,124,842; County of Hastings, 579,340; Town of Hawkesbury, 173,918; Hawthorne Meadows Nursery School Inc., 132,503; Town of Hearst, 428,924; Heritage Children's Centre of Kent County, 1,568,553; Heritage Private Home Day Care Services, 133,438; Hester How Day Care Centre, 136,072; Hillsdale Wesleyan Family Ministries Inc., 147,835; Home Child Care Association of Ontario, 294,159; Humber College of Applied Arts and Technology, 492,619; Hydrokids Day Care, 114,102;
- Immanuel Christian School Society, 141,913; Infant and Family Program Inc. Windsor and Essex County, 168,104; Interim Place II, 171,363; Italian Canadian Benevolent Corp., 150,015;

- Jane-Finch Community and Family Centre, 181,134; George Jeffrey Children's Treatment Centre, 382,993; Jewish Community Centres, 196,462; J and F Home Day Care Services Inc., 170,591; Jubilee Heritage Family Resources, 249,555;
- Kaleidoscope Freschool Resource Centre, 150,158; Kancar Community Children's Centre Inc., 195,000; Kasabonika Lake Indian Band, 140,000; Kawartha Child Care Services, 1,028,887; Town of Kenora, 247,363; County of Kent, 149,183; Kent Kiddie Kollege Inc., 114,414; Chippewas of Kettle and Stony Point, 262,033; Kids' Stuff-The-Family Learning Centre on the Thames, 210,447; City of Kingston, 1,350,812; Kingston Day Care Inc., 408,845; Kingston and District Association for Community Living, 121,883; Town of Kirkland Lake, 260,663; KRT Christian School, 156,465; K-W Habilitation Services, 687,023;
- La Boîte à soleil coop. Inc., 115,759; Labour Community Service Centre of Windsor and Essex County Inc., 377,964; Lakehead Association for Community Living, 541,845; Lakehead University, 149,246; Lakeshore Parent Child Centre, 112,302; Lake of The Woods Child Development Centre, 555,177; Lambton College of Applied Arts and Technology, 429,930; County of Lambton, 965,498; Lambton Rural Child Care, 113,536; Lansdowne Childrens Centre, 727,425; Laurentian Hospital, 352,122; Laurentian Child and Family Centre, 109,569; Lawrence Heights Community Day Care Centre, 133,312; Learnington Day Nursery Inc., 131,046; Learning Enrichment Foundation, 668,465; Le Centre de jour des Petits Poucet, 117,789; Leeds and Grenville Children's Services Advisory Group, 222,877; Lennox and Addington Resources for Children, 424,174; Les Compagnons des francs loisirs Garderie Soleil. 143,175; Limestone Advisory Centre for Community Projects, 571,229; Little People's Day Care Centre, 173,367; Little School Daycare Orleans, 112,061; London Adults Learners' Children's Centre Inc., 457,252; London Children's Connection Inc., 2,055,312; City of London, 3,966,135; Community Living-London, 722,796; London Gospel Temple-Pentecostal Benevolent Corp., 166,764; London Private Home Day Care Inc., 221,749; Town of Longlac, 189,965; Longlac 58 Indian Band, 186,197; Linda Lowe Daycare Centre, 223,383; Loyalist College of Applied Arts and Technology, 235,820; Loyal True Blue and Orange Home, 349,382;
- MacAulay Child Development Centre, 669,700; Mackie Sunshine Child Care Centre, 112,939; Hugh MacMillan Medical Centre, 375,648; Mandi Day Care, 114,683; Manitoulin Haven House Inc., 248,590; Marathon Day Care Centre, 322,018; Mattawa Child Care Centre, 134,714; Town of Mattawa, 117,946; M B C Day Care Centre, 163,675; Susan McLeod, 126,901; Merrymount Children's Centre, 1,309,274; Municipality of Metropolitan Toronto, 113,656,370; Metropolitan Toronto Association for Community Living, 1,510,903; County of Middlesex, 131,191; Mid-Scarborough Child Care Inc., 130,580; Milton Children and Youth Council, 155,728; Milton Community and Information Centre Services Inc., 187,728; Mini Skools Ltd., 919,791; Mississauga Toy Lending Library and Resource Centre, 206,210; Ojibways of The Mississauga Indian Band, 242,683; Mississauga Hospital, 709,747; Mississaugas of The New Credit First Nation, 183,291; Moms Love Nurseries Ltd., 119,069; Lakeview Montessori School, 142,282; Moose Factory First Nation, 387,036; Moravian of The Thames Indian Band, 140,281; More Than Just Babysitting, 190,920; Town of Mount Forest, 195,750; Mount Hamilton Baptist Daycare Centre, 184,448; District Municipality of Muskoka, 201,956; Muskoka Family Focus and Children's Place, 601,127;
- N'Amerind (London) Friendship Centre Inc., 181,250; Chippewas of Nawash Band, 355,853; Network Child Care Services of Metropolitan Toronto Inc., 315,152; Newpark Children's Centre, 152,275; Niagara College of Applied Arts and Technology, 396,812; Niagara Family and Children's Services, 651,855; Niagara Institute for Human Development, 169,059; Niagara Peninsula Crippled Children's Society, 139,048; Regional Municipality of Niagara, 4,085,252; North Bay Association

for Community Living, 647,272; City of North Bay, 1,022,657; Northern College of Applied Arts and Technology, 773,461; North Frontenac Community Services Corp., 181,058; North Halton Child Care and Family Enrichment Centre, 117,875; North Halton A.M.R., 287,551; North Hastings Childrens Services, 270,903; North Lambton Child Care Centre, 120,808; Northumberland Rural Child Care, 111,188; Northumberland Children's Centre Inc., 400,390; County of Northumberland, 393,689; North Wellington Advisory Group, 122,773; Notre Dame of St. Agatha Inc., 433,771; N Y A D (Community) Inc., 236,399;

Oak Park Preschool Centre, 114,197; Oakville Parent/Child Centre, 205,197; Ojibways of Onegaming, 195,282; Ontario Blue Cross Ontario Hospital Association Child Care Centre Inc., 113,410; Ontario Corporation 640637, 144,393; Ontario Foundation for Visually Impaired Children Inc., 525,624; Operation Our Kids, 115,971; City of Orillia, 511,156; Orillia Soldiers' Memorial Hospital, 441,357; Ottawa-Carleton School Day Nursery, 168,030; Regional Municipality of Ottawa-Carleton, 30,778,037; Ottawa Children's Treatment Centre, 189,621; Ottawa Day Nursery Inc., 2,214,403; Our Lady of Grace Child Care Centre, 135,784; Owl Child Care Services of Ontario, 261,530; Oxford Community Child Care Inc., 201,280; County of Oxford Municipal Council, 780,768;

Paddy Bear-MaCauley Public School, 128,517; Parent-Child Support and Resource Centres of Northumberland, 179,874; Park Lawn Preschool Inc., 132,898; District Parry Sound Welfare Administration Board, 771,651; Lester B. Pearson Centre for Children and Youth, 113,826; Peel Children's Centre, 441,675; Peel Lunch and After School Program, 1,450,150; Regional Municipality of Peel, 10,111,721; Pembroke and District Association for Community Living, 458,667; Perth County Advisory Group for Family Services, 110,705; Town of Perth, 138,077; Peterborough Children's Service Group, 274,679; City of Peterborough, 1,848,370; Peterborough Family Enrichment Centre, 254,580; Peterborough and District Association for Community Living, 180,347; Ojibways of The Pic River First Nation, 176,718; Pinecrest Queensway Health and Community Service, 110,018; Plato Adult Education Centre of Toronto, 170,052; Port Colborne Co-operative Child Care Services Inc., 232,178; Kathy Powell Day Care Services Inc., 136,297; United Counties of Prescott and Russell, 770,928; Prince Edward Child Care Services Inc., 225,154; Prince Edward Association for Community Living, 274,745; PRYDE Learning Centre Inc., 342,079; Pumpkin's Childcare Service Inc., 641,323;

Queen's Day Care Inc., 513,037; Queen's Park Child Care Centre, 147,851; Mohawks of The Bay of Quinte, 156,345;

Raggedy Ann Daycare Centre Co-Op Inc., 696,862; Chippewas of Rama First Nation, 222,441; Township of Red Lake, 224,568; Town of Renfrew, 225,465; Réseau ontarien des services de garde francophones, 314,000; Resources for Exceptional Children, 1,258,607; River Oak Parent-Child Centre Inc., 233,432; River Parkway Pre School Centre, 144,503; Town of Rockland, 261,517; Bob Rumball Centre for The Deaf, 169,741; Ryerson Polytechnical Institute, 201,067;

Sagamok Anishnawbek, 156,096; St. Bede Child Care Centre, 114,776; St. Catharines Association for Community Living, 382,316; St. Clair College of Applied Arts and Technology, 520,121; St. Lawrence Co-Op Day Care Inc., 168,539; St. Lawrence College of Applied Arts and Technology, 223,816; St. Mary's Family Learning Centre of Windsor Inc., 228,675; Town of St. Mary's, 180,810; St. Matthew's House, 850,977; St. Matthew's Cathedral, 110,605; St. Michael and All Angels Day Care Centre, 161,902; St. Paul Parent Child Centre, 172,434; St. Stephen's Community House, 187,545; City of St. Thomas, 113,000; St. Thomas/Elgin Association for Community Living, 313,926; Salvation Army, Canada East, 1,347,292; Sandy Hill Infant Centre, 186,302; Sarnia and District Children's Treatment Centre, 219,283; Sarnia Lambton

Centre for Children and Youth, 504,561; Chippewas of Saugeen Indian Band. 245,750; Sault College of Applied Arts and Technology, 265,031; City of Sault Ste. Marie, 914,045; Sault Ste. Marie District A.M.R., 417,769; Sault Ste. Marie Day Care Services Co-Op Inc., 1,355,587; Schoolhouse Playcare Centre of Lakehead Inc., 152,669; School House Playcare Centre of Durham Inc., 603,484; Seneca College of Applied Arts and Technology, 143,664; Seven Towers Non-Profit Daycare Inc., 501.572: Shaughnessy Blvd. Children's Centre Inc., 128,716; Sheridan College of Applied Arts and Technology, 117,368; Shoal Lake #39 First Nation, 132,736; Shoal Lake Band #40, 298,412; Silver Creek Association for Children with Handicaps. 293,434; County of Simcoe, 1,670,739; Town of Sioux Lookout, 321,967; Sisters of Our Lady of Mount Carmel, 126,468; Six Nations Indian Reserve, 596,786; Town of Smiths Falls, 175,793; South Cochrane Child/Youth Service, 109,300; Southeast Grey Community Outreach Inc., 610,831; South Muskoka Association for Community Living, 115,999; South Riverdale Child Parent Centre, 139,221; Steelkids Daycare Richmond Hill, 141,105; Stonemoor Day Care Centre Inc., 155,141; Story Book Nursery School and Day Nursery, 202,272; Stothers Centre for Children and Families, 127.529; City of Stratford, 599,697; Town of Strathrov, 120.056; Oiibways of Sucker Creek Indian Band, 234,122; District of Sudbury Social Services, 283,400; Regional Municipality of Sudbury, 1,909,268; Sundowners Day Care and Resource Centre, 462,704; Sunnybrook Creche, 123,039;

- Terry Tan Child Centre Inc., 155,075; Thames Valley Children's Centre, 522,887; Thistleoaks Child Care Centre, 125,138; City of Thunder Bay, 3,181,531; Tillsonburg and District Association for Community Living, 313,498; City of Timmins, 823,395; Today's Child Tomorrow's Future Children's Centres Inc., 122,915; Trent Day Care Centre Inc., 168,379; Trenton and District Association for Community Living, 122,469; Tropicana Community Services Organization of Scarborough, 110,114; Township of Tuckersmith, 177,688;
- Umbrella Family and Child Centre, 359,787; University of Guelph, 466,493; United Counties of Stormont, Dundas and Glengarry, 526,660; United Way of Peterborough and District, 176,848; Upper Paradise Corner Children's Centre Inc., 141,459;
- Valleyview Child Care Centre of London, 119,841; Town of Vankleek Hill, 109,117; Victoria Day Care Services, 320,587; Volunteer Information Group for Community and Social Development in North Wellington, 180,250;
- Wabaseemoong Independent Nations, 245,432; Walden Public Library Board, 132,456; Town of Wallaceburg, 388,189; Walpole Island First Nation, 324,266; Ward Nine Day Care Connection Inc., 440,742; Waterfront Child Development Centre, 146,423; Regional Municipality of Waterloo, 9,808,234; Treatment Centre of Waterloo Region, 332,786; Wawa Parent-Child Play Centre, 539,235; Welland District Association for Community Living, 256,308; County of Wellington, 2,269,569; Ojibways of West Bay Indian Band, 499,335; West End Creche Child and Family Centre, 119,345; Western Day Care Centre Inc., 807,645; West Nipissing Association for Community Living, 198,539; Westpark Daycare Centre, 121,690; West Scarborough Neighbourhood Community Centre, 211,426; Whitefish Bay Band 32A, 363,841; Whitehills Preschool Association, 634,301; Wikwemikong Unceded Indian Reserve, 477,692; City of Windsor, 3,698,649; Town of Wingham, 307,356; Wise Owl Day Care Centre, 616,673; Woodgreen Community Centre, 325,052;
- Y.M.C.A. Canada, 8,752,428; Barrie Y.M.C.A.-Y.W.C.A., 119,213; Brockville Family Y.M.C.A.-Y.W.C.A., 193,021; Y.M.C.A.-Y.W.C.A. of Guelph, 310,595; Sarnia Y.M.C.A.-Y.W.C.A., 251,909; York Central Hospital, 447,148; York Professional Day Care Inc., 140,476; Regional Municipality of York, 9,684,399; York Region Day Care Hotline Inc., 118,299; York Toy Library and Parent Resource Centre, 204,551; York University Co-Op Day Care, 135,344; Y.W.C.A. of Canada, 739,218;

86637 Canada Inc., 151,975;

Accounts under \$109,000-58,063,215.

Child Treatment Services (\$23,879,588):

Chedoke-McMaster Hospitals, 2,971,685; C M Hincks Treatment Centre, 3,746,586; George Hull Centre for Children and Families, 1,890,548; Madame Vanier Children's Services, 122,463; Network North-The Community Mental Health Group, 4,231,930; Ottawa-Carleton Regional Residential Treatment (Roberts/Smart) Centre, 728,232; Royal Ottawa Health Care Group, 7,550,585; Youthdale Treatment Centres Ltd., 2,549,600; Accounts under \$109,000—87,959.

Young Offenders Services (\$78,257,515):

Anago Non-Residential Resources Inc., 600,939; Anderson House Group Home, 265,900; Associated Youth Services of Peel, 731,992; Bayfield Homes Ltd., 201,822; Blue Hills Academy, 320,763; Boreal Centre of Timiskaming, 170,500; Boys' Home, 1,807,488;; C.A.S. of Algoma, 1,032,581; Casatta Ltd., 4,207,092; C.A.S. of: Nipissing, 758,269; District of Temiskaming, 361,068; Central Toronto Youth Services, 435,112; Cerminara Boys' Residence, 714,137; Community Corrections of London, 121,301; Community Homes Limited, 1,720,789; Community Resource Services, 1,313,605; Corbyville Children's Homes Inc., 634,552; Cornwall Youth Residence Inc., 692,829; Craigwood Youth Services, 1,563,034; William W. Creighton Centre, 3,709,309; Crisis Centre North Bay, 958,223; Dawn Patrol Group Homes Inc., 722,730; Dellcrest Children's Centre, 721,173; Eastern Ontario Young Offenders Services, 576,158; Eastview Boys and Girls Club, 148,622; Essex County Diversion Program Inc., 195,498; Family Services of Hamilton-Wentworth Inc., 1,461,618; Family Services Centre of Sault Ste. Marie and District, 173,455; Fernie House Inc., 1,097,104; George R. Force Group Homes Inc., 1,323,310; Marcus Garvey Group Home, 126,323; Regional Municipality of Hamilton-Wentworth, 137,400; Harmony Island Estate for Youth, 164,882; Haydon Youth Services, 138,960; Henwood Group Homes, 199,435; John Howard Society of Hamilton, 196,303; John Howard Society of Waterloo-Wellington, 810,470; Juvenile Detention Niagara, 681,534; Kawartha Family Court Assessment Services, 267,200; Kennedy House Youth Services Inc., 2,898,036; Kenora-Patricia Child Family Services, 1,231,527; Lakehead Regional Family Centre, 322,500; Le Service Familial de La Sudbury, 451,726; London Family Court Clinic Inc., 716,960; Lutherwood, 751,729; Maryvale Adolescent and Family Service, 1,676,493; Murray McKinnon Foundation, 1,618,321; Mertineit Group Home Inc., 692,789; Morrissette Therapeutic Treatment Home, 381,180; Morton Youth Services, 820,082; Nee Gi Nan Group Home Inc., 549,284; Niagara Institute for Youth Care, 120,986; Noahs Ark Enterprises, 292,309; Norkapp Place, 616,769; Northern Ontario Group Homes Inc., 442,217; Ontario Federation of Indian Friendship Centres, 174,400; Oshawa and District Family Court Clinic Inc., 870,165; Otonabee Youth Centre, 166,459; Ottawa-Carleton Regional Residential Treatment (Roberts/Smart) Centre, 1,445,840; Payukotayno James and Hudson Bay Family Services, 1,555,165; Lester B. Pearson Centre for Children and Youth, 117,878; Peel Children's Centre, 233,769; Peterborough Youth Services, 144,500; Pine Hill Youth Residence, 864,824; Ray of Hope Home, 2,006,924; Renaissance Homes (1990) Inc., 1,324,168; Renfrew County Youth Services, 237,113; Ste-Anne's Street Home, 303,028; Saint John's School, 8,454,433; St. Lawrence Youth Association, 2,262,492; St. Leonard's Society of Brant, 124,470; Sampson House, 137,438; Sarnia Lambton Centre for Children and Youth, 121,224; Setterland Group Homes Inc., 354,692; South Cochrane Child/ Youth Service, 324,188; Sudbury Youth Services Inc., 2,429,702; Tikinagan Child and Family Services, 655,861; Toronto Group Home Inc., 1,138,996; West Scarborough Neighborhood Community Centre, 115,359; Yorklea Children's Lodges Inc., 835,192; Young Star House, 597,308; Youth Services Bureau of Ottawa, 764,395; Youth Services of Lambton County, 111,383; 753287 Ontario Ltd., 390,976; Accounts under \$109,000-4,948,785.

Jobs Ontario Training (\$981,877):

Regional Municipality of Hamilton-Wentworth, 115,139; Municipality of Metropolitan Toronto, 520,000; Accounts under \$109,000—346,738.

Payments In Lieu of Municipal Taxes (\$5,850): Accounts under \$109.000—5.850.

Named Grants (\$26,700): Accounts under \$109,000—26,700.

Developmental Services (\$593,333,214):

Residential Services and Community Resource Centres (\$250.971.254):

Access Community Services Inc., 1,431,457; Ajax-Pickering and Whitby Association for Community Living, 1,458,405; Algoma District Mental Retardation Services, 3,404,665; Almaguin Highlands Community Living, 264,826; Almonte Community Development Corp., 448,353; Anago Non-Residential Resources Inc., 1,122,648; Association pour l'intégration sociale d'Ottawa-Carleton, 568,447; Atikokan and District A.M.R., 316,729;

Barrie and District Association for People with Special Needs, 5,154,512; Bethesda Community Services of Niagara Inc., 879,480; Bethesda Home for Mentally Handicapped, 4,664,405; Brampton Caledon Community Living, 1,576,815; Brantford and District Association for Community Living, 3,043,239; Brantwood Residence Development Centre, 6,703,539; Brockville and Area Community Living Association, 416,008; Burlington Association for Community Living, 2,163,297;

Cambridge Association for the Mentally Handicapped, 2,421,261; Campbellford District A.M.R., 537,475; Camphill Village Ontario Inc., 192,520; C.A.S. of: Brant, 195,500; Region of Halton, 242,169; Hamilton-Wentworth, 184,800; Metropolitan Toronto, 248,550; District of Sudbury/Manitoulin, 655,812; District of Thunder Bay, 292,300; Catholic Charities of The Archdiocese of Toronto, 841,144; Canadian Institution of Spirituality and Aging, 113,100; Central Seven Association for The Developmentally Handicapped, 491,363; Centre for The Developmentally Challenged of Thunder Bay and District, 6,051,978; Ontario Federation for The Cerebral Palsied, 1,562,615; Chatham and District Association for Community Living, 355,977; Christian Horisons Inc., 12,421,841; Cochrane Association for Community Living, 336,924; Cochrane Temiskaming Resource Centre, 6,359,976; Collingwood Community Living, 1,213,915; Community Living Alternatives, 481,634; Community Living-Central Huron, 365,427; Community Living-Fort Erie, 1,312,720; Community Living-Huntsville, 702,997; Community Living-Huronia, 1,556,775; Community Living-Kincardine and District, 323,883; Community Living-Mississauga, 4,500,534; Community Living-Niagara Falls, 1,625,683; Community Living-Oakville, 1,340,256; Community Living-Owen Sound and District, 881,088; Community Living Association-South Simcoe, 1,283,031; Community Living-Stormont County, 618,251; Community Living-Timmins, 1,099,436; Community Services in Hastings Lennox and Addington, 1,364,544; Crest Centre, 387,826;

Development Learning and Caring Residential Services, 125,745; Dryden and District Association for Community Living, 291,182; Dufferin Association for Community Living, 708,209; Dundas County Community Living, 1,239,393;

Elmira and District Association for Community Living, 526,448; Espanola and District Association for Community Living, 388,651;

- Family Home Operators, 296,530; Fort Frances District Association for Community Living, 437,962; Forward House of London, 331,398; Friends of L'Arche Daybreak, 1,485,736;
- Georgina Association for Community Living, 758,852; Glengarry Association for Community Living, 872,663; J.D. Griffin Adolescent Centre, 1,426,416; Grimsby/Lincoln and District Association for Community Living Inc., 1,869,293; Guelph and Wellington Association for Community Living, 1,391,387;
- Haldimand A.M.R., 694,642; Hamilton Association for Community Living, 1,550,895; HARC Inc., 385,860; Hearst and District A.M.R., 196,875; Home Again Residential Programs for the Handicapped, 1,557,708; Hopewell Children's Homes Inc., 344,805;
- Ingersoll Support Services, 263,156; Integrative Housing Inc., 181,462; Iroquois Falls Association for Community Living, 487,125;
- George Jeffrey Children's Treatment Centre, 1,206,929;
 - Kapuskasing Association for Community Living, 600,612; Kenora-Patricia Child and Family Services, 160,152; Kerry's Place Corp., 3,242,817; Kingston and District Association for Community Living, 279,798; Kinsmen Club of Cornwall Inc., 135,140; Kirkland Lake and District Association for the Developmentally Handicapped, 2,012,629; K-W Habilitation Services, 2,027,814;
- Lakehead Association for Community Living, 2,246,459; Lambton County Association for The Mentally Handicapped, 1,336,125; Association for Community Living-Lanark County, 797,450; L'Arche Hamilton, 276,480; L'Arche North Bay, 392,537; L'Arche Ottawa, 470,594; L'Arche Stratford, 512,081; L'Arche Sudbury Inc., 559,814; Lennox and Addington A.M.R., 175,886; Lindsay and District Association for Community Living, 210,846; Listowel and District Association for Community Living, 337,686; Community Living-London, 2,408,300;
- Mains ouvertes, 945,371; Manitoulin and District Association for Community Living, 160,360; Maryfarm Inc., 281,179; Mattawa and District Association for Community Living, 557,947; Meaford-Beaver Valley Community Support Services, 436,694; Metropolitan Toronto Association for Community Living, 15,774,211; Moosonee/Moose Factory Association for Community Living, 188,538; Muki Baum Association for Rehabilitation of Multi-Handicapped Inc., 1,258,399;
 - New Beginnings Homes for The Developmentally Handicapped of Metro Toronto, 990,000; New Leaf Living and Learning Together Inc., 2,155,741; Newmarket and District Association for Community Living, 2,275,500; New Visions Home for Children and Adolescents, 2,710,451; North Bay Association for Community Living, 1,842,478; North Halton Association for The Developmentally Handicapped, 1,074,193; North Hastings Community Integration Association, 204,353;
 - Oaklands Regional Centre, 7,981,684; Ongwanada Hospital, 9,828,624; Operation Springboard, 967,663; Orillia Association for The Handicapped, 854,092; Oshawa and District Association for Community Living, 4,203,467; Ottawa and District A.M.R., 2,697,193; Ottawa Foyers Partage Inc., 356,312; Ottawa Valley Autistic Homes, 591,834; Our Home Project for Community Living of Durham, 682,944;
 - Parkway House, 424,339; Participation House-Hamilton, 1,424,564; Participation House-Brantford, 866,580; Participation House Project London, 120,869;

Participation House-Waterloo, 511,876; Pembroke and District Association for Community Living, 186,269; Peterborough and District Association for Community Living, 1,690,069; Peterborough Hearing Handicapped Group Home Society, 452,033; Plainfield Children's Home, 3,267,367; Port Colborne Association for Community Living, 1,777,554; Prescott-Russell Association for Community Living, 960,861; Prince Edward Association for Community Living, 678,597;

Reena Foundation, 3,599,171; Bob Rumball Centre for The Deaf, 646,854; Rygiel Home, 5,958,865;

Safehaven Project for Community Living, 1,669,040; St. Catharines Association for Community Living, 3,185,138; St. Mary's and District Association for Community Living, 271,014; St. Thomas/Elgin Association for Community Living, 507,291; Salvation Army, Canada East, 4,694,556; Sarnia and District Association for Community Living, 132,940; Sault Ste. Marie District A.M.R., 3,015,348; Sioux Lookout-Hudson Association for Community Living, 155,503; Society of St. Vincent de Paul, 570,840; Community Living-South Huron, 420,423; South Muskoka Association for Community Living, 1,744,360; Stormont, Dundas and Glengarry Developmental Services Centre, 192,121; Stratford and District Association for the Mentally Retarded, 781,610; Sudbury and District Association for Community Living, 1,443,170; Sunbeam Residential Development Centre, 4,952,418; Surex Community Services, 2,332,411;

Tamir Foundation, 183,003; Tayside Community Residential and Support Options, 177,996; Beth Tikvah Foundation of Hamilton, 169,420; Tillsonburg and District Association for Community Living, 894,853; Total Communication Environment Inc., 219,192; Trenton and District Association for Community Living, 376,938; Tri-County Mennonite Homes, 500,230; Tri-Town Association for Community Living, 801,425; Valley Association for Community Living, 1,552,844; Vita Community Living Services of Toronto, 1,054,099; Vos and Vos Inc., 117,665;

Walkerton District Community Support Services, 697,919; Welland District Association for Community Living, 2,335,931; West Nipissing Association for Community Living, 1,066,095; West Parry Sound Association for Community Living, 565,637; Windsor Community Living Support Services, 2,855,776; Wingham and District Association for Community Living, 153,147; Woodstock and District Developmental Services, 138,809;

York South Association for Community Living, 2,149,681; Y.W.C.A. of Canada, 1,345,294; Accounts under \$109,000—2,579,349.

Sheltered Workshops, Protective and Other Supportive Services (\$341,937,235):

Access Better Living Inc., 132,406; Access Community Services Inc., 240,597; Adult Resource Centre (Quinte) Inc., 406,728; Ajax-Pickering and Whitby Association for Community Living, 1,463,497; Algoma District Mental Retardation Service, 2,508,327; Algoma Health Unit, 747,576; Algonquin College, 139,800; Almaguin Highlands Community Living, 541,746; Almonte Community Development Corp., 207,152; Alternatives Community Program Service (Peterborough) Inc., 241,675; Anago (Non) Residential Resources Inc., 157,027; Arnprior and District Association for Community Living, 746,294; Association pour l'intégration sociale d'Ottawa Carleton, 706,705; Atikokan and District A.M.R., 422,353; Avenue II Community Program Services Thunder Bay Inc., 2,001,284;

Barrie and District Association for People with Special Needs, 5,274,408; Bethesda Community Services of Niagara Inc., 1,861,294; Bethesda Home for the Mentally Handicapped Inc., 623,651; Brampton Caledon Community Living, 2,103,241;

Brantford and District Association for Community Living, 1,373,906; Brockville General Hospital, 396,780; Brockville and Area Centre for Developmentally Handicapped Persons, 1,822,437; Brockville and District Association for Community Involvement, 655,452; Brockville Community Workshop Inc., 421,203; Brockville and Area Community Living Association, 1,377,964; Burlington Association for Community Living, 1,028,700;

- Cambridge Association for The Mentally Handicapped, 2,054,870; Campbellford District A.M.R., 979,867; Carleton Place and District Memorial Hospital, 869,608; Casa Verde Health Centre, 207,630;
- C.A.S. of: Bruce, 210,149; County of Dufferin, 132,911; District of Nipissing, 313,349; Ottawa-Carleton, 1,023,084; District of Rainy River, 838,943; Catholic Charities of The Archdiocese of Toronto, 309,648; Catholic Family Services of Hamilton-Wentworth, 295,460; Catholic Family Services of Ottawa-Carleton, 352,326; Catulpa-Tamarac, 992,534; Canadian Deaf-Blind and Rubella Association, 467,948; Canadian Mental Health Association, 544,200; Central Park Lodge Inc., 142,038; Central Seven Association for The Developmentally Handicapped, 1,050,967; Centre for The Developmentally Challenged of Thunder Bay and District, 144,744; Centretown Community Health Centre, 332,767; Ontario Federation for The Cerebral Palsied, 577,162; Chatham and District Association for Community Living, 3,771,365; Chedoke-McMaster Hospitals, 3,750,330; Children at Risk, 305,464; Children's Hospital of Eastern Ontario, 1,113,994; Children's Mental Health Service of Haldimand-Norfolk, 582,268; Children's Rehabilitation Centre of Essex County, 537,806; Christian Horizons Inc., 8,518,134; Cochrane Association for Community Living, 308,594; Cochrane Temiskaming Resource Centre, 1,714,761; Collingwood Community Living, 2,750,848; Community Access Support Services (Norfolk), 1,500,178; Comcare (Canada) Ltd., 137,940; Community Counselling of Nipissing, 289,093; Comcare-Homeward Bound, 178,993; Community Living-Central Huron, 1,816,345; Community Living-Fort Erie, 614,801; Community Living-Huntsville, 615,498; Community Living-Huronia, 1,515,367; Community Living-Kincardine and District, 450,112; Community Living-Mississauga, 3,485,024; Community Living-Niagara Falls, 1,319,350; Community Living-North Frontenac, 462,472; Community Living-Oakville, 1,271,572; Community Living-Owen Sound and District. 1,765,504; Community Living-Renfrew and District, 810,487; Community Living Association-South Simcoe, 1,059,943; Community Living-Stormont County, 1,408,495; Community Living-Timmins, 630,013; Community Living-Wiarton and District, 849,048; Community Occupational Therapists and Associates, 325,139; Community Services of Hastings, Lennox and Addington, 2,107,123; Cornwall General Hospital, 186,275; Counselling Services of Belleville and District, 1,879,675;
 - Dryden and District Association for Community Living, 1,072,780; Dufferin Association for Community Living, 1,450,581; Dundas County Community Living, 640,604; Diane Dunleavy Residence Inc., 604,565; Durham Association for Family Respite Relief, 852,117; Regional Municipality of Durham, 768,587;
 - East York Residental Services, 715,743; Elliot Lake A.M.R., 246,002; Elmira and District Association for Community Living, 1,065,352; Equipe d'hygiene mentale pour francophones de S-D-G Inc., 475,282; Espanola and District Association for Community Living, 580,854; Essex Association for Community Living, 5,557,460; County of Essex, 119,336; Ethnic Organization for The Handicapped, 1,097,080; Guelph and District Extend-A-Family, 396,379; Kitchener Waterloo Extend-A-Family Association, 928,227; Extend-A-Family (Scarborough), 173,632; Extend-A-Family (North York), 132,660; Extend-A-Family (Toronto), 195,357; Extend-A-Family (Windsor and Essex County), 186,860;

- Family Counselling and Support Services of Guelph Wellington, 362,543; Family Counselling Centre of Brant Inc., 379,780; Family Service Kent, 144,591; Family Service London, 346,220; Family Service Windsor, 222,093; Family Service Association of Metropolitan Toronto, 466,505; Family Services Centre of Sault Ste. Marie and District, 184,812; Family Services of Peel, 187,204; Fort Frances and District Association for Community Living, 1,329,296; Forward House of London, 933,075; Friends of l'Arche, 376,148;
- Gananoque Association for Community Living, 188,043; Georgina Association for Community Living, 1,465,173; Geraldton and District Association for Community Living, 1,103,113; Town of Geraldton, 148,463; Glengarry Association for Community Living, 511,212; Great War Memorial Hospital, 555,089; J.D. Griffin Adolescent Centre, 1,619,002; Grimsby/Lincoln and District Association for Community Living Inc., 1,737,719; Groupe action pour l'enfant, la famille et la communauté, 720,575; Guelph Community Health Centre, 166,020; Guelph Wellington Association for Community Living, 3,766,157;
- Haldimand A.M.R., 693,547; Haliburton and District A.M.R., 486,700; Regional Municipality of Halton, 169,256; Hamilton Association for Community Living, 3,287,919; Hanen Early Language Resource Centre, 196,000; H A R C Inc., 281,685; Harmony Centre Skills Unlimited, 283,457; Hatts Off Specialized Services, 209,241; Hearst and District Association for the Mentally Handicapped, 347,287; Home Again Residential Programs for the Handicapped, 501,810; Hotel Dieu Hospital, 404,700;
- Independent Living Residences for Deaf-Blind, 1,092,087; Infant and Family Program Inc. Windsor and Essex County, 749,117; Integrative Housing Inc., 684,459; Iroquois Falls Association for Community Living, 356,432;

George Jeffrey Children's Treatment Centre, 119,269;

- Kapuskasing Association for Community Living, 608,101; Kenora Association for Community Living, 3,110,923; Kerry's Place Corp., 1,302,820; Kingston Community Counselling Centre, 114,278; Kingston and District Association for Community Living, 3,615,565; Kirkland Lake and District Association for the Developmentally Handicapped, 678,604; Kitchener-Waterloo Counselling Services Inc., 160,943; K-W Habilitation Services, 3,453,437;
- Lakehead Association for Community Living, 3,152,802; Lakehead Regional Family Centre, 613,537; Lake Ridge Community Support Services, 684,169; Lake of The Woods Child Development Centre, 289,317; Lambton County Association for Mentally Handicapped, 3,419,796; Association for Community Living (Lanark), 784,574; County of Lanark, 354,652; Lansdowne Children's Centre, 824,006; L'Arche Arnprior, 360,906; L'Arche Ottawa, 610,473; L'Arche Sudbury, 179,185; Laurentian Hospital, 532,592; Leads Employment Services London Inc., 654,729; Leeds, Grenville and Lanark District Health Unit, 274,088; Lennox and Addington A.M.R., 338,963; Lennox and Addington Family and Children's Services, 133,794; Lindsay and District Association for Community Living, 1,957,684; Lions Home for Deaf Children, 236,850; Listowel and District Association for Community Living, 473,061; Community Living-London, 4,410,057; Lutheran Community Care Centre, 434,445;
- MacIntosh Children's Residence, 292,615; K.C. MacLure Habilitation Centre, 366,425; Madawaska Valley Association for Community Living, 682,240; Madoc C O P E Corp., 272,564; Mains ouvertes-Open Hands Association, 153,314; Mainstream-Unsheltered Workshop Inc., 128,747; Mallorytown Residence Inc., 433,665; Manitoulin and District Association for Community Living, 294,764;

Mattawa and District Association for Community Living, 215,807; Meaford-Beaver Valley Community Support Services, 618,846; Med and Care Partnership, 147,596; Metropolitan Toronto Association for Community Living, 13,765,277; Mississauga Hospital, 504,693; Moosonee/Moose Factory Association for Community Living, 202,948; Muki Baum Association for Rehabilitation of Multi-Handicapped Inc., 1,968,158;

Network North-The Community Mental Health Group,1,028,087; New Beginnings Homes for the Developmentally Handicapped of Metropolitan Toronto, 214,467; New Frontiers Support Services, London Middlesex, 884,893; Newmarket and District Association for Community Living, 1,168,454; Niagara Family and Children's Services, 219,727; Niagara Peninsula Crippled Children's Society, 132,007; Regional Municipality of Niagara, 301,800; Niagara Training and Employment Agency, 675,396; Nipigon-Red Rock Association for Community Living, 408,802; Norfolk Association for Community Living, 2,739,035; North Bay Association for Community Living, 2,009,655; Northern College of Applied Arts and Technology, 867,337; North Grenville Association for Community Living, 1,208,601; North Halton Association for The Developmentally Handicapped, 1,134,624; North Hastings Community Integration Association, 256,814; North of Superior Association for Community Living, 204,756; Northumberland Family Respite Services Inc., 295,707; North Wentworth A.M.R., 330,899;

Oakdale Child and Family Service Ltd., 723,521; Oaklands Regional Centre, 452,697; Oakville Children's Home Ltd., 242,621; Olsten Healthcare, 126,434; Ongwanada Hospital, 7,952,418; Orillia Association for The Handicapped, 1,612,754; Oshawa and District Association for Community Living, 2,887,354; Ottawa-Carleton Life Skills Inc., 2,702,589; Ottawa and District A.M.R., 4,758,791; Ottawa Rotary Home, 425,361; Ottawa Valley Autistic Home, 928,823;

Para-Med Health Services, 466,978; Parents for Community Living Kitchener-Waterloo Inc., 133,200; Parents Helping Parents Association, 294,639; District of Parry Sound Welfare Administration Board, 127,882; Parry Sound Child and Family Centre, 819,805; Participation House-Hamilton, 283,678; Participation House-Brantford, 272,994; Participation House Project-London, 1,229,941; Participation Projects-Sudbury, 521,500; Participation Lodge-Grey/Bruce, 283,480; Participation House Project-Durham Region, 1,060,269; Patricia Centre for Children and Youth, 589,359; Regional Municipality of Peel, 252,392; Pembroke and District Association for Community Living, 2,141,333; Peterborough County/City Health Unit, 171,272; Peterborough and District Association for Community Living, 1,472,696; Peterborough Hearing Handicapped Group Home Society, 298,027; Phoenix 1, 229,072; Pioneer Youth Services Ltd., 442,076; Plainfield Children's Home, 536,243; Port Colborne Association for Community Living, 1,066,229; Port Hope/Cobourg and District A.M.R., 746,383; Prescott and Russell Association for Community Living, 1,390,451; Prince Edward Association for Community Living, 876,665;

Quad County A.M.R., 798,402; Queen's University, 1,089,809; Quinte Hearing Handicapped Community Services Association, 395,858;

Rainbow Residential Services, 383,224; Reena Foundation, 4,357,710; Religious Hospitallers of St. Joseph of the Hotel Dieu, 217,297; Renfrew County and District Health Unit, 564,705; Royal Victoria Hospital of Barrie, 231,115; Bob Rumball Association for The Deaf, 479,107; Rygiel Home, 860,373;

Alice Saddy Association, 1,215,575; St. Catharines Mainstream Non-Profit Housing Project, 488,941; St. Catharines Association for Community Living, 2,830,907; St. Francis Advocates Sarnia (Inc.), 438,127; St. Lawrence College of Applied Arts

and Technology, 216,324; St. Mary's and District Association for Community Living, 802,572; St. Stephen's Residence of Ottawa, 207,206; St. Thomas/Elgin Association for Community Living, 3,312,324; Salvation Army, Canada East, 163,830; Sarnia and District Association for Community Living, 2,112,791; Sault College of Applied Arts and Technology, 193,111; Sault Ste. Marie General Hospital, 741,403; Sault Ste. Marie District A.M.R., 2,568,412; Services communautaires de Prescott-Russell, 258,204; Simcoe Habilitation Services Inc., 272,479; Sioux Lookout-Hudson Association for Community Living, 896,698; Social Service Bureau Sarnia/Lambton Inc., 263,560; Somerset West Community Health Centre, 589,762; South East Grey Support Services, 1,024,027; Community Living-South Huron, 1,316,604; South Muskoka Memorial Hospital, 142,560; South Muskoka Association for Community Living, 1,275,669; Southwest Ontario Non-Profit Services Inc., 143,764; Special Care People Ltd., 321,584; Specialized Youth Services, 394,030; Special Needs Services, 12,566,601; Stewart Homes Inc., 819,223; Stormont, Dundas and Glengarry Developmental Services Centre, 1,057,761; Stratford and District A.M.R., 1,796,964; Stratford Family Counselling Service, 540,939; Strathroy and Area Association for Community Living, 2,325,262; Sudbury and District Association for Community Living, 4,364,803; Sudbury Community Service Centre, 1,168,196; Sunbeam Residential Development Centre, 1,037,210; Surex Community Services, 788,172; Surrey Place Centre, 8,282,182;

Tayside Community Residential and Support Options, 354,522; Tillsonburg and District Association for Community Living, 2,031,706; Total Communication Environment Inc., 1,519,202; Trenton and District Association for Community Living, 401,752; Trent University, 477,880; Tri-County Adult Protective Service, 294,935; Tri-County Mennonite Homes, 334,772; Tri-Town Association for Community Living, 704,282;

University of Western Ontario, 348,947;

Valley Association for Community Living, 1,227,235; Vita Community Living Services of Toronto, 1,276,642; Victorian Order of Nurses for Canada, 288,830;

Walkerton and District Community Support Services, 1,266,381; Wallaceburg and Sydenham District Association for Community Living, 1,338,204; Regional Municipality of Waterloo, 423,700; Welland and District Association for Community Living, 1,060,505; West Nipissing Association for Community Living, 944,390; West Parry Sound Association for Community Living, 700,414; Wesway Inc., 1,250,897; Winchester District Memorial Hospital, 116,510; Windsor Community Living Support Services, 4,195,393; Windsor Western Hospital Centre Inc., 120,311; Wingham and District Association for Community Living, 868,573; Woodgreen Community Centre, 172,380; Woodstock and District Developmental Service, 2,919,715;

Y.M.C.A. Canada, 149,052; Y.M./Y.W.C.A. Association of Woodstock, 193,718; York Central Hospital, 720,859; York Community Services, 177,111; Regional Municipality of York, 664,071; York South Association for Community Living, 1,999,085; York Support Network Services, 1,215,719; Y's Owl Manufacturing Co-op Inc., 1,184,175; Y.W.C.A. of Canada, 726,708;

477106 Ontario Ltd., 426,399;

Accounts under \$109,000—5,604,209.

Payment In Lieu of Municipal Taxes (\$424,725): Accounts under \$109,000—424,725.

Less: Recoveries from Other Ministries (\$156,300): Health, 156,300.

Capital Fund (\$95,630,155):

Acquisition/Construction Physical Assets (\$3,584,244):
Ministry of Government Services, 1,968,499; Accounts under \$109,000—1,615,745.

Transfer Payments—Capital Grants (\$92,045,911): Adults' Social Services (\$46,308,705):

> City of Cornwall, 2,500,000; Covenant House Toronto, 2,471,000; Eabametoong First Nation, 320,000; County of Essex, 1,814,900; Finch District Seniors Housing Corp., 450,000; Good Companions' Senior Centre, 124,220; Haldimand-Norfolk Women's Shelter, 210,151; Regional Municipality of Halton, 3.745,429; Halton Women's Place, 1.000,000; City of York, 194,000; County of Huron, 4,350,000; I O O F Senior Citizen Homes Inc., 301,100; County of Lambton, 200,000; District of Manitoulin Board, 1,608,245; Maxville Manor, 3,561,117; Ministry of Health, 900,000; Momiji Health Care Society Inc., 152,000; Nelson House of Ottawa-Carleton, 398,521; Regional Municipality of Niagara, 188,873; North Renfrew Health and Social Planning Committee, 1,070,000; Regional Municipality of Peel, 1,172,530; Perth County Transition Home for Women Inc., 275,000; Salvation Army, Canada East, 2,009,085; Second Base Youth Shelter, 1,500,000; County of Simcoe, 4,929,061; Sisters of Charity at Ottawa, 2,434,177; Survival Through Friendship House of Huron County Inc., 240,902; City of Thunder Bay, 4,000,000; Thunder Bay Non-Profit Housing Corp., 174,161; Tri-County Mennonite Home Association, 1,014,561; Accounts under \$109,000-2,999,672.

Children's Services (\$36,700,300):

Mohawk Council of Akwesasne, 2,016,800; Atikokan Non-Profit Day Care Corp., 275,000; Bearskin Lake Band, 550,000; Town of Carleton Place, 200,000; C.A.S. of: Algoma, 239,983; Brockville and United Counties of Leeds and Grenville, 170,000; County Huron, 1,000,000; Metropolitan Toronto, 134,169; District of Nipissing, 2.049,700: Ottawa-Carleton, 4.013.840: Oxford County, 610,000; Centre Pivot du Triangle Magique, 115,100; Child's Place, 446,532; Constance Lake Band 92, 116,000; Corbyville Children's Homes Inc., 191,695; Ojibways of Couchiching, 450,000; Dutton Co-Op Child Care Centre Inc., 650,000; Family Day Care Services, 530,926; Family Services Hamilton-Wentworth, 455,225; Forest Avenue Child Care Inc., 178,050; Ojibways of Garden River Band, 751,800; Gull Bay Indian Band, 528,000; Hamilton East Community Services Corp., 261,800; Kancar Community Children's Centre Inc., 584,343; Kinark Child and Family Services, 358,061; London Children's Connection Inc., 3,121,657; Linda Lowe Daycare Centre, 450,000; Maryvale Adolescent and Family Service, 293,544; Municipality of Metropolitan Toronto, 150,070; Munsee-Delaware Nation, Chippewas of Nawash Band, 750,000; Nee-Gi-Nan Group Home Inc., 433,200; Northern College of Applied Arts and Technology, 420,000; Ottawa-Carleton Regional Residential Treatment (Roberts/Smart) Centre, 538,382; Parry Sound Child and Family Centre, 500,000; Payukotayno James and Hudson Bay Family Services, 369,748; Phoenix Centre for Children and Family, 450,000; PRYDE Learning Centre Inc., 113,299; St. Lawrence Youth Association, 504,587; School House Playcare Centre of Durham Inc., 112,500; Seven Towers Non-Profit Family Day Care Inc., 300,639; Sisters of The Sacred Heart of The Incarnate Word, 150,000; Thorold Co-Op Nursery School Inc., 280,000; Trent University, 800,000; Whitefish Bay Band #32A, 725,000; Oakville Family Y.M.C.A., 1,868,492; Accounts under \$109,000— 7,092,158.

Developmental Services (\$9,036,906):

Barrie and District Association for People with Special Needs, 170,052; Brantford and District Association for Community Living, 212,077; Burlington Association for Community Living, 631,535; Carleton Place and District Memorial Hospital, 166,017; Christian Horizons Inc., 837,093; Cochrane Temiskaming Resource Centre, 125,000; Collingwood Community Living. 131,628; Community Living-Huntsville, 279,650; Community Living-Niagara Falls, 133,873; Community Living-Oakville, 325,353; Community Living Association-South Simcoe, 315,000; Espanola and District Association for Community Living, 141,015; Essex Association for Community Living, 121,600; Georgina Association for Community Living, 138,190; Glengary Association for Community Living, 120,000; Haldimand A.M.R., 340,812; Metropolitan Toronto Association for Community Living, 275,132; New Beginnings Homes for Developmentally Handicapped Metropolitan Toronto, 205,280; Orillia Association for The Handicapped, 152,546; St. Catharines Association for Community Living, 142,464; Salvation Army, Canada East, 118,434; Sarnia and District A.M.R., 173,480; Tayside Community Residential and Support Options, 250,000; Tillsonburg and District Association for Community Living, 148,510; Valley Association for Community Living, 200,145; Windsor Community Living Support Services, 174,667; York South Association for Community Living, 530,000; Accounts under \$109,000-2,477,353.

Total Other Payments		
Statutory (\$41,557)		
Minister's Salary (\$31,749)		
Hon. Tony Silipo February 3, 1993 to March 31, 1993 4,958 Hon. Marion Boyd April 1, 1992 to February 2, 1993 26,791		
Parliamentary Assistant's Salary (\$9,808)		
Randy Hope		
Summary of Expenditure		
Voted Salaries and Wages Employee Benefits Travelling Expenses Other Payments	438,680,043 86,024,350 6,734,192 8,881,824,663	9,413,263,248
Statutory		41,557
Total Expenditure, Ministry of Community and Social Services		\$9,413,304,805

MINISTRY OF CONSUMER AND COMMERCIAL RELATIONS

Hon. Marilyn Churley, Minister

DETAILS OF EXPENDITURE

Voted

Salaries and Wages (\$86,876,476)

Temporary Help Services (\$3,021,452):

Goodwill Industries of Toronto, 1,654,270; Management Board, 375,770; Manpower Temporary Services, 254,083; The People Bank, 166,721; Phelps and Assoc., 362,154; Accounts under \$44,000—208,454.

Payments to Other Ministries (\$878,161):

Labour, 68,352; Management Board, 101,913; Solicitor General, 78,207; Accounts under \$44,000—629,689.

Less: Recoveries from Other Ministries (\$1,601,928):

Attorney General, 49,822; Citizenship, 65,914; Management Board, 446,959; Ontario Native Affairs Secretariat, 190,200; Accounts under \$44,000—849,033.

Employee Benefits (\$16,802,467)

Payments for: Canada Pension Plan, 1,367,132; Group Life Insurance, 206,191; Long Term Income Protection, 967,000; Employer Health Tax, 1,715,984; Supplementary Health and Hospital Plan, 803,258; Dental Plan, 733,463; Public Service Pension Fund, 4,187,128; Unfunded Liability—Public Service Pension Fund, 2,767,874; Unemployment Insurance, 2,686,928.

Other Benefits: Maternity Leave Allowances, 291,692; Attendance Gratuities, 95,713; Severance Pay, 822.515; Death Benefits, 27,056.

Workers' Compensation Board, 223,325.

Payments to Other Ministries (\$186,268): Accounts under \$44,000—186,268.

Less: Recoveries from Other Ministries (\$279,060): Accounts under \$44,000—279,060.

Travelling Expenses (\$2,263,538)

Hon. M. Churley, 3,115; D. Fletcher, 1,291; J. Wolfson, 3,585; D. Alfieri, 8,354; F.P. Amo, 8,123; D. Appelle, 8,770; B. Armstrong, 10,558; J.W. Armstrong, 13,458; D. Barrette, 9,928; G.J. Bold, 11,562; J.H. Brown, 9,918; S. Brown, 9,835; P. Burrison-Webb, 8,987; G. Cahill, 12,368; J.H. Campbell, 8,204; A. Caughey, 25,543; J. Chalmers, 17,515; R.K. Collard, 12,759; J.E. Cox, 9,720; A. Daniels, 9,497; J. Des Launais, 10,321; O. De Souza, 8,618; F. Drea, 29,396; P.W. Dyson, 14,080; T. Easton, 10,510; S. Friedrich, 19,943; L. Geisel, 11,292; W.E. Giles, 8,801; K.A. Goodfellow, 8,831; D. Hanrath, 14,322; P. Harrison, 15,107; J. Hartman, 8,254; W. Hicks, 11,466; G. Horder, 9,975; E.J. Kelly, 25,096; F. Khushrooshahi, 8,855; R.E. Kulis, 8,235; M. Lalonde, 16,790; W.H. Lawrence, 19,972; G. Lebel, 8,865; K. Liblik, 11,900; R. Luk, 11,764; T. Macrae, 10,715; A. Makings, 8,763; R. McCoubrey, 8,843; R.D. McGee, 18,740; I. McHutchion, 12,291; N. McKnight, 8,480; A. McManus, 9,133; R. Minler, 13,108; J.L. O'Brien, 8,783; A.J. Oefele, 8,166; R.C. Parr, 13,365; W. Pennington, 18,104; R.K. Pierce, 8,992; D. Purvis, 10,219; H. Puyda, 10,427; G.J. Randall, 8,597; R. Reisky, 10,055; W.N. Robertson, 9,070; H.W. Rutledge, 11,261;

MINISTRY OF CONSUMER AND COMMERCIAL RELATIONS — Continued

T.A. Scott, 10,052; P.L. Smith, 14,449; R.W. Smith, 11,138; H. Taylor, 8,922; R. Tetreault, 8,732; J. Thatcher, 10,027; A. Uppal, 9,737; B. Vegnaduzzo, 9,232; J. Wallage, 8,760; J. Walter, 8,752; C.E. Wood, 9,369; Accounts under \$8,000—1,451,773.

Other Payments (\$67,023,455)

Materials, Supplies, etc. (\$30,102,116):

Abso Blue Prints Ltd., 109,386; J.H. Aitken, 71,090; The American Society of Mechancial Engineering, 58,929; Anacomp Canada Inc., 197,677; Arthur Andersen and Co., 1,579,581; Axon Canada Inc., 448,497; Babbco Office Services Ltd., 95,410; Bell Canada, 641,490; Bell and Howell Ltd., 638,875; Brains II, 63,209; Business Data Services Ltd., 120,169; Callpro, 176,135; Canada Post Corp., 1,324,806; Canadian Bank Note Company Ltd., 137,122; Canadian Trotting Association., 96,627; Compugen Systems Ltd., 672,799; Control Data Canada Ltd., 54,000; Coopers and Lybrand Ltd., 286,288; Dale Intermediaries Ltd., 71,045; Data Business Forms, 77,510; Dory Electric Ltd., 68,228; Dun and Bradstreet Software, 95,015; Elkind, Lipton and Jacobs, 49,073; Entré Computer Centre, 77,210; First Forms Inc., 66,140; G. Fougere and Associates Inc., 69,775; General Motors of Canada Ltd., 73,721; Grand and Toy Ltd., 64,177; Hewlett-Packard (Canada) Ltd., 1,007,775; IBM Canada Ltd., 1,470,949; Information Systems Management Corp., 430,490; Knoll North America Corp., 157,497; Kodak Canada Inc., 246,459; Land and Resource Information Systems Inc., 79,389; LBMS Inc., 84,511; Liquor Control Board of Ontario, 381,526; Memorex Telex Inc., 320,872; Metro-Gold Structures Ltd., 68,700; Milner Graphics, 285,497; Ministries: Attorney General, 3,434,858; Financial Institutions, 179,857; Government Services, 5,020,016; Management Board, 54,777; Solicitor General, 196,181; Mohawk Data Sciences, 263,151; Mohawk Equine Service, 55,664; Moore Business Forms System Ltd., 64,214; Motorola Canada Ltd., 110,458; People's Computer Inc., 78,431; Pinstripe Personnel Inc., 91,374; Pip Retail Systems Inc., 50,555; Pitney Bowes of Canada Ltd., 107,746; PNG Globe Envelopes, 64,974; Price Waterhouse, 45,000; Purolator Courier Ltd., 223,632; Red Electronics Inc., 54,659; Reed Stenhouse Ltd., 52,635; Savin Canada Inc., 176,102; Shel/Don Reproduction Centre, 49,322; Somerville, 113,399; St. Clair College of Applied Arts and Technology, 70,750; Swansea Computer Specialists, 206,059; Telecom Computer Products, 202,312; Thunder Bay Telephone, 419,037; Tory Tory DesLauriers and Binnington, 64,495; Triathlon Vehicle Leasing, 486,590; Triex Computer Solutions, 791,466; Wang Canada Ltd., 46,858; Xerox Canada Inc., 513,594; Yorkville Press, 69,077; 3M Canada Inc., 64,560; 882759 Ontario Ltd., 60,856; Accounts under \$44,000-4,907,093.

Less: Recoveries from Other Ministries (\$134,496):
Revenue, 72.172; Accounts under \$44,000—62,324.

Less: Recoveries from Terranet Land Information Services Inc., 170,789.

Grants, Subsidies, etc. (\$26,255,858):


Barrie Raceway Holdings Ltd., 300,109; Equine Research, 196,324; Flamboro Downs Holdings Ltd., 679,666; Hiawatha Horse Park, 139,290; Kawartha Downs Ltd., 157,929; Kingston Park Raceway Ltd., 134,970; The Ontario Jockey Club Thoroughbred, 12,436,942; Ontario Harness Horse Assoc., 166,557; Orangeville Racing Assoc. (Ontario) Inc., 333,227; Rideau Carleton Raceway, 361,748; Standardbred Improvement Program (Ontario Sires Stakes and Trillium), 5,410,718; Standardbred Publicity and Promotion Program, 390,000; Sudbury Downs Holdings Ltd., 180,351; Thoroughbred Improvement Program, 3,496,436; Western Fair Assoc., 457,939; Windsor Raceway Inc., 376,183; Windsor Raceway Holdings Ltd., 376,184; Woolwich Agricultural Society, 160,172; Accounts under \$109,000—501,113.

\$173,007,493

MINISTRY OF CONSUMER AND COMMERCIAL RELATIONS — Concluded

Other Transactions (\$10,665,481):			
Terranet Land Information Services Inc., 10,665,481.			
Total Other Payments		67,023,455	
Statutory (\$41,557)			
Minister's Salary (\$31,749)			
Hon. Marilyn Churley April 1, 1992 to March 31	, 1993	31,749	
Parliamentary Assistant's Salary (\$9,808)			
Noel Duignan February 24, 1993 to Ma Derek Fletcher			
Summary of Expenditure			
Voted			
Salaries and Wages	86,876,476		
Employee Benefits	16,802,467		
Travelling Expenses	2,263,538		
Other Payments	67,023,455		
		172,965,936	
Statutory		41 557	

Total Expenditure, Ministry of Consumer and Commercial Relations



MINISTRY OF CORRECTIONAL SERVICES

Hon. David Chistopherson, Minister Hon. Allan Pilkey, Minister

DETAILS OF EXPENDITURE

Voted

Salaries and Wages (\$367,780,914)

Temporary Help Services (\$339,936):
Manpower Hamilton, 69,231; Accounts under \$44,000—270,705.

Less: Recoveries from Other Ministries/Agencies (\$480,000): Community and Social Services, 480,000.

Employee Benefits (\$69,186,317)

Payments for: Canada Pension Plan, 5,668,680; Group Life Insurance, 737,249; Long Term Income Protection, 3,974,394; Employer Health Tax, 7,423,599; Supplementary Health and Hospital Plan, 3,315,520; Dental Plan, 2,774,484; Public Service Pension Fund, 16,669,926; Unfunded Liability—Public Service Pension Fund, 9,301,438; Ontario Teachers' Pension Fund, 208,140; Unemployment Insurance, 11,602,328.

Other Benefits: Maternity Leave Allowances, 871,228; Attendance Gratuities, 439,102; Severance Pay, 1,703,894; Death Benefits, 49,425; Voluntary Exit Option, 12,735.

Workers' Compensation Board, 4,668,466.

Less: Recoveries from Other Ministries (\$234,291):
Community and Social Services, 81,000; Accounts under \$44,000—153,291.

Travelling Expenses (\$4,178,849)

Hon, David Christopherson, 1,126; M. Noble, 4,093; D. Palozzi, 4,253; C.M. Adamson, 11,537; G. Arnold, 11,344; S. Bedard-Phillippe, 11,631; J.N. Bell, 12,196; J.F. Benedict, 8,026; D.R. Bevilacqua, 8,693; B.T. Boothe, 10,275; L. Boulet, 12,664; C.J. Bourgeois, 15,450; M. Briks, 17,714; M. Campbell, 25,234; T. Cane, 16,354; J.A. Cassidy, 9,979; D.W. Clayton, 8,929; G.M. Cote, 11,805; R.A. Dalton, 11,396; R. Dawson, 24,400; J. Day, 21,029; P.M. Desbiens, 10,964; A.G. Desormeaux, 14,514; P. Eriksen, 12,739; P.J. Fleury, 12,073; S. Fox, 10,141; B.A. Francis, 16,474; W.J. Gibson, 23,727; C.J. Gillis, 12,352; R. Gordon, 10,775; W.D. Gray, 10,981; R.T. Hancey, 9,364; H.R. Hawkins, 10,382; K. Hogg, 10,513; M. Hughes, 8,386; J.F. Hutton, 8,642; G.R. Jamison, 10,862; K. Jensen 13,222; M. Kaija, 21,735; W.E. Kay, 8,618; A. Lamothe, 11,729; G. Lee, 17,871; I. Lendvay, 9,066; S.D. Lentini, 14,580; P.W. Lewis, 31,501; G. Livingstone, 10.851; J.F. Mackenzie, 8,366; J.L. Main, 8,143; S.E. Martyn, 19,076; A.M. McComb, 10,704; K.P. McCowan, 10,414; F.M. McKeague, 9,992; N.T. McKerrell, 28,645; J.H. Miller, 8,295; G. Mills, 10.519; S. Minassian, 10.046; R.I. Newell, 11.268; S. Nicholls, 8.641; J.T. O'Brien, 27.684; T.L. O'Connell, 11,702; D.M. Page, 21,259; J. Palmer, 19,122; D.A. Parker, 14,220; M.E. Pitawanakwat, 12,201; D.C. Poynter, 8,537; K. Proch, 16,460; P.A. Radley, 36,563; E.S. Robert, 12,863; A.J. Roberts, 9,113; W. Roy, 8,510; K.S. Sandhu, 11,460; D.R. Spencer, 20,578; M.A. Spry, 8,414; D.E. Staddon, 9,420; B. Sullivan, 15,688; D.R. Swearengen, 18,076; L.M. Szorady, 12,414; D.A. Thompson, 8,116; D.J. Thompson, 9,450; A. Trivett, 30,636; D.N. Vincent, 13,610; D.L. Wilcox, 17,256; J.S. Wormith, 15,063; J.R. Wyber, 11,153; Accounts under \$8,000-3,044,982.

Other Payments (\$141,452,277)

Materials, Supplies, etc. (\$78,660,989):

- Aborignal Legal Services of Toronto, 109,894; Acumen Information Systems, 48,800; Aequitas Inc., 70,537; Allard Construction of Ontario, 50,213; Allseating Corporation, 86,440; Anchor Textiles Ltd., 68,804; Apex Investigation and Security, 60,692; Arnold Bros. Limited, 102,272; Associates in Psychiatry, 63,639; Ault Foods Limited, 660,623;
- Ball Packaging Products Canada, 224,348; Bathurst Sales, 68,200; BDO Dunwoody Ward Mallette Inc., 427,917; Beatrice Foods Inc., 688,860; Beaver Foods Limited, 290,736; Beech Brothers Ltd., 137,433; Bell Canada, 1,523,679; Belmont Meat Products Ltd., 60,299; Dr. Hyman Bloom, 53,160; Bob Rumball Assoc. for the Deaf, 84,984; Brampton Hydro, 278,084; Brampton Plumbing Heating Supplies, 58,996; Brant Dairy Company Ltd., 72,845; Corp. of the Township of Brantford, 66,070; Public Utilities Commission of the City of Brantford, 53,268; Brantford Township H E C, 87,434; Bruce Edmeades Sales Limited, 143,675; Burgess Wholesale 1978 Ltd., 484,216; Burns International Security Services, 64,049; Dr. Maurice R. Butchev, 85,948;
- CS Brooks/Caldwell, 58,101; Hydro Electric Commission of Cambridge and North Dumfries. 56,997; The Cambridge Towel Corporation, 307,857; Canada Post Corporation, 458,040; Canadian Corps of Commissionaires, 96,089; Canadian Disposal Services Ltd., 47,070; Canadian Tire Acceptance Ltd., 89,657; Carol Stoveken Consulting, 46,484; Cassidy's Ltd., 91,680; Cellnet Canada, 45,382; Centra Gas, 526,977; Central Bakery of Toronto Limited, 83,463; Charles Ray Enterprises, 395,315; Charon Systems Inc., 70,464; Chemise Empire Ltd., 182,663; Christian Bros., 66,212; Chrysler Credit Canada Ltd., 91,726; Dr. H.R. Cieslar, 55,864; Cincom Systems of Canada, 113,678; Cobourg Public Utilities Commission, 114,344; Coca-Cola Bottling Ltd., 50,086; Cole Business Furniture, 65,034; Community Corrections of London, 51,254; Community Liaison Services, 83,609; Compugen Systems Ltd., 676,776; Computer Action Inc., 50,041; Computerland, 347,410; Concerns Canada Divisions Alcohol and Drug, 139,323; Confederation Leasing Limited, 49,656; Dr. Wayne Connelly, 54,949; Dr. M. Connery, 47,401; Connor's Eastown Chevrolet Olds Ltd., 55,895; Consumers Gas, 673,087; Corporate Foods Limited, 278,471; Correctional Alternatives Kent Inc., 50,159; Correctional Service Canada, 94,084; Dr. Robert Coulthard, 114,198; Country Foods Canada Inc., 226,601; Crowntek Business Centres Inc., 294,413;
- Dr. H.R.M. Daignault, 79,668; Dale Intermediaries Ltd., 377,353; Dalex Co. Limited, 260,229; Dalmar Foods Limited, 1,287,679; Dave's Wholesale and Jobbers Ltd., 110,401; Dr. M.N. Daya, 88,358; Diversey Inc., 75,831; Dom Amodeo Produce Inc., 119,550; R.A. Doran Clothing Stores Limited, 198,980; Douwe Egberts Coffee Systems Ltd., 224,627; Dr. P.A. Dubelsten, 154,609; Durham Telephone Ltd., 58,402;
- E.S. Fox Limited, 80,027; Ecolab Ltd., 208,292; Elf Atochem Canada Inc., 64,472; Elizabeth Fry Society, 87,109; R.M. Elliott Construction, 99,987; Empire Buildings Inc., 103,222; Engineered Plastic Sales Corp., 151,331; Dr. Mikhail Epelbaum, 61,200; Ericsson GE Mobile Communication Canada, 113,414; Erie Meat Products Ltd., 83,069; City of Etobicoke, 235,158; Etobicoke Hydro, 467,612; Exterior Contracting Thunder Bay Ltd., 50,151;
- Findlay-Hood, 78,280; Dr. Robin Fishburn, 98,600; Ford Motor Company of Canada Ltd., 71,699; Fort Albany First Nation, 46,416; Frajac Diversified Services Inc., 46,533; Freda's Originals Inc., 104,738;
- G.K. Chemical Specialties Co. Ltd., 229,078; G.M. Food Service Ltd., 88,732; Gainers Inc., 323,861; Dr. Paul D. Gatfield, 105,564; Gay Lea Foods Co-operative Ltd., 122,367; General Motors of Canada Limited, 89,900; Dr. Graham Glancy, 97,500; Global Upholstery Co. Inc., 52,831; Golden Bay Sportswear Ltd., 55,428; Golden Horseshoe Beverages Ltd., 45,855; Dr. S. Goldfarb, 109,768; Gordon Contract Sales, 283,840; Grand and Toy Office Products, 169,165; Grand National Trouser Inc., 342,517; D. Grant and Sons Limited, 122,117;

Greyhound Lines of Canada Ltd., 160,080; City of Guelph, 77,779; Guelph Hydro, 439,334; Guillevin International Inc., 63,592;

- Hamilton Baking Co. (1988) Ltd., 322,017; Dr. Glen Hamilton, 44,769; Hamilton Hydro Electric System, 219,378; Regional Municipality of Hamilton-Wentworth, 79,227; Hardinge Bros. Limited, 53,776; Harold Wexler, 66,866; Healthco (Canada) Limited, 50,513; Hendler's Enterprises Inc., 69,314; Henry's, 225,031; Hewitt's Dairy Ltd., 64,296; Hickeson-Langs Supply Co., 1,511,726; Holly Park Meat Packers Inc., 249,152; Dr. Sharon Horlick, 55,943; The Hostess Frito-Lay Company, 48,010; Dr. Stanley W. Hrab, 95,394; Humpty Dumpty Foods Limited, 96,350; Huntington Laboratories of Canada, 47,573;
- IBM Canada Ltd., 2,278,562; Ideal Food Service Equipment, 189,775; Imperial Oil, 108,565; Imperial Tobacco Products Ltd., 399,528; Indian Friendship Centre, 119,744; Industrial Textiles Limited, 101,531; Information Systems Management, 66,025; Ininew Friendship Centre, 113,600; Insta-Data Services Limited, 96,767; Integrated Protection Inc., 53,567; Iroquois Falls Lumber Limited, 46,584;
- J and D Flanagan Sales and Distribution, 236,707; J.M. Schneider Inc., 105,565; J.N. Construction Limited, 71,978; Ja-Land Ltd. General Contractor, 51,014; Jacqueline Walling, 45,647; Jako Fish Inc., 139,661; John Howard Society, 195,481; John K. Manley, 48,797; Johnson Controls, 48,726; Dr. Richard L. Johnson, 45,257; Dr. William Johnston, 147,369; Journal Printing, 58,852; Dr. Victor P. Juskey, 100,533;
- Keith's Plumbing and Heating Inc., 122,721; Corp. of the Town of Kenora, 64,947; Dr. Rosemary Keogh, 61,913; Corp. of the City of Kingston, 49,860; Knoll North America Corp., 200,196; Kodak Canada Inc., 51,398; KW Food Services, 90,069;
- Laidlaw Medical Services Group, 92,438; Lanca Contracting Limited, 70,483; Leo Al's Contracting Walkerton, 46,380; LGS Group Inc., 92,369; Lilo Products, 273,562; Linktek Corporation, 134,705; London Public Utilities Commission, 282,963; Longo Food Service Equipment Inc., 102,698; Dr. Mauro De Lorenzi, 48,749;
- RJR-MacDonald Inc., 1,405,359; Malton Pharmacy Ltd., 44,545; Dr. G.A. Mann, 72,890; Manny's Technical Services Inc., 117,843; Maple Leaf Foods Inc., 927,455; Maple Lodge Farms Ltd., 97,696; Margaret Dress Baldwin Ltd., 100,026; Mayfield Farms Ltd., 73,424; Dr. A.M. McFarthing, 54,397; McMaster University, 206,632; The Meat Factory Ltd., 307,921; Mela Investments, 84,080; Mennen Canada Inc., 161,741; Metro Textile Inc., 70,858; Microage Computer Centres, 415,886; Microsoft Canada Inc., 159,076; L. Miedema and Sons, 46,851; Millbrook Pharmacy Ltd., 46,833; Milton Hydro Electric Commission, 527,443; Mississauga Painting Service Inc., 44,008; Mister Chemical Ltd., 76,050; Mitsubishi Canada Limited, 50,794; Modular Telephone Inferface Ltd., 45,096; Motorola Ltd., 176,808; MSA Canada Inc., 118,097; Dr. W. Mueller, 56,918; Murray Salomon Drugs Ltd., 146,165;
- Ne Chee Friendship Centre, 88,913; Dr. David W. Neale, 105,995; Nipissing Food Services, 165,675; Nishnawbe-Aski Nation, 72,000; Northern Communications Services Ltd., 47,494; Northern Telephone Ltd., 105,054; Nu-Mark Food Services Limited, 536,193; Nu-Wood Construction, 81,437; Nutritional Management Service, 192,832;
- Office Equipment Company of Canada, 59,889; Ontario Chrysler (1977) Ltd., 59,649; ; Ontario Family Guidance Centre, 85,417; Ontario Hydro, 716,118; Operation Springboard, 88,740; City of Ottawa, 83,485;
- P and F Meat Products, 131,893; Dr. Daniel Paitich, 69,261; Parnell Foods Limited, 443,415; Partak Design Builder/General Contractor Service, 44,700; T.A. Patterson and Associates, 286,663; Paul Yorke Institutional Retail 85,516; Regional Municipality of Peel, 116,464; Petro-Canada Products, 152,435; Dr. E.T. Piscopo and Dr. C.P. Sicoly, 49,546; Pitney Bowes, 224,074; PMI Food Equipment Group Canada, 59,556; PMR Packaging Inc., 65,848; Polaris

Consulting Service Ltd., 64,583; Polytarp Products, 98,482; Pope Restaurant Supply, 49,221; Postage By Phone Tele-Recharge, 51,318; Price Daxion, 111,362; Dr. D.A. Prince, 73,580; Dr. G.G. Prowse, 105,659; Purolator Courier Ltd., 295,497;

Queen Square Doctors, 78,374;

Randy Dowling Produce Co. Ltd., 102,586; Receiver General for Canada, 126,692; Redpath Sugars, 82,337; Regent Pharmacy, 44,160; The Riverdale Hospital, 171,942; RL Institutional Security, 45,042; Rooney and Mervyn, 51,451; Royal Coffee and Tea Company Ltd., 174,444; Royal Ottawa Hospital, 137,188;

Salvation Army, 151,372; Sandra Burles, 45,226; Satlink Business Services, 63,195; Sault Ste. Marie Public Utilities Commission, 164,151; Savin Canada Inc., 210,973; Scale Meats Ltd., 65,026; Scarborough Public Utilities Commission, 292,448; Dr. Duncan Scott, 54,471; Scott Paper Limited, 194,853; Seagrave Building Systems Ltd., 54,971; Dr. Abe Shedletzky, 76,715; Shell Canada Products Limited, 209,430; Shewchuk Enterprises Ltd., 49,461; Shuriken Distributors Inc., 125,791; Dr. David G. Sim, 78,415; Simcoe District Co-op Service, 44,473; Simcoe Hydro Electric Commission, 94,465; Dr. J. Skillman, 49,619; Sleepmaster Limited, 519,022; Springbank Cheese Company Ltd., 92,695; Springs Canada Inc., 112,863; St. John Ambulance, 57,190; St. Leonard's Society, 160,978; St. Mary's General Hospital, 72,210; Stacey Brothers, 64,998; Stan Cohn Produce Distributors, 65,335; Dr. E.A. Stasiak, 53,005; Steelgate Security Products Ltd., 71,170; Stelco Steel, 461,702; Stewarts Pharmacy, 67,367; Strano Food Service, 71,189; Streetlink, 101,594; Stroli's Strictly Kosher Foods, 95,799; Strongbar Industries Inc., 156,882; Sudbury Hydro, 81,753; Summit Food Distributors Inc., 181,515; Sunoco Inc., 46,314; Sunspun Food Service, 69,477;

City of Thorold, 44,098; Thorold Hydro Electric Commission, 105,229; Thunder Bay Hydro, 169,616; Dr. V.E. Tooming, 92,650; Toronto Hydro, 165,632; City of Toronto, 66,104; Toshiba of Canada Ltd., 234,386; Trafalgar Medical Clinic, 107,740; Trillium Footwear Co. Ltd., 1,173,896;

Union Gas Limited, 859,474; United Co-operatives of Ontario, 179,955;

Dr. Paul M. Valliant, 44,205; Dr. G.B. Vanallen, 45,466; V O I C C S, 60,946; VS Services Ltd., 470,747;

Ward and Patch Sports Ltd., 68,249; Wayne Safety Inc., 46,187; West End Variety, 67,713; Westburne Supply Ontario, 81,366; Weston Bakeries Limited, 113,737; Dr. Linda Wieland, 58,201; Windsor Public Utilities Commission, 48,966; Dr. Bill Winogron, 110,496; WordPerfect Corporation, 95,834;

Xerox of Canada Ltd., 497,661:

I. Zucker, 182,540;

432105 Ontario Ltd., 46,774;

Accounts under \$44,000-26,180,385.

Payments to Other Ministries (\$7,048,135):

Attorney General, 656,419; Government Services, 5,118,027; Health, 1,060,683; Management Board, 100,804; Transportation, 67,502; Treasury and Economics, 44,700.

Grants, Subsidies, etc. (\$58,486,560): Grants to Persons (\$66,490):

Accounts under \$109,000-66,490.

Grants to Non-Commercial Institutions (\$51,102,608):

Aequitas Inc., 483,733; Belleville Youth House, 342,822; Brock and Buell House Inc., 130,813; Community Corrections of London, 1,107,584; Community Resource Services-Halton, 697,220; Dellcrest Children's Centre, 1,423,747; Drop-In Centre Kingston Inc., 441.580; Durhamcrest Community Resource, 534,880; Durhamdale Incorporated, 667,243; Elizabeth Fry Society, 3.181.648; Family and Credit Counselling Service, 170,133; Family Service Association of Metro Toronto, 120,000; Fort Albany First Nation, 466,000; Galbraith Bail Residence, 422,785; Golden Opportunities Youth Residence, 986,656; John Howard Society, 1,487,068; Kairos Community Resource Centre, 726,408; Kingston Drop-In Centre, 492,700; La Fraternité, 392,700; Leeds and Grenville Youth Custody Services, 404,100; London Youth Resource Centre, 531,655; MacMillan House, 484,400; Madeira House, 1,031,132; Maison Decision House, 274,773; Maison P C Bergeron House, 516,588; Mee-Quam Youth Residence, 649,015; Morton Youth Services, 578,108; New Beginnings (Essex Co.), 943,801; Newcombe House, 1,220,832; Nipissing District Youth Employment, 696,478; Onesimus Community Resource Centre, 422,342; Ontario Family Guidance Centre, 118,216; Operation Springboard, 6,083,561; Ottawa Carleton Community Service Order Program, 183,640; Phoenix for Young Offenders Inc., 519,600; Portage Ontario, 2,133,150; Raoul Wallenberg Centres, 557,542; Ray of Hope Inc., 757,067; Reaching Out Inc., 138,304; Red Lake Indian Friendship Centre, 601,445; Revelations Group Homes Inc., 432,400; Robinson House Inc., 403,150; Salvation Army, 5,978,918; Stanford House, 427,526; Stonehenge Therapeutic Community, 393,718; Street Haven at the Crossroads, 132,093; St. Leonard's Home-Trenton Inc., 475,629; St. Leonard's Society, 1,949,747; St. Philip's Community Resource Centre, 149,954; St. Vincent DePaul Home, 473,300; Sudbury Youth Residential Centre, 710,683; Toronto Bail Program, 951,059; T.A. Patterson and Associates, 210,378; Wayside, 535,377; William Proudfoot House, 448,874; Wycliffe Booth House, 1,273,503; Youth in Conflict with the Law, 139,267; Y.M.C.A./Community Service Order Programs, 196,596; Accounts under \$109,000-2,698,967.

Grants to Commercial Institutions (\$6,637,512):

Eaglerock Youth Centre, 571,479; Gifford Contract Homes Ltd., 1,522,034; Henwood Homes, 483,720; Ivak Youth Services Ontario Ltd., 566,759; New Beginnings (Essex Co.), 337,900; Nickel Centre Residence for Girls, 266,602; Northern Youth Centre, 721,726; Ontario Family Guidance Centre, 287,552; Pine Hill Youth Residence, 671,304; Roebuck Home, 548,000; W.J. Stelmaschuk and Associates Ltd., 662,758; Less: Refund from Ontario Women's Directorate, 189,028; Accounts under \$109,000—186,706.

Grants to Compensate for Municipal Taxation (\$679,950): Accounts under \$109,000—679,950.

Less: Recoveries from Other Ministries (\$2,743,407):

Community and Social Services, 102,633; Government Services, 157,144; Health, 118,132; Natural Resources, 331,575; Transportation, 1,803,190; Treasury and Economics, 64,056; Accounts under \$44,000—166,677.

Statutory (\$21,420)

Minister's Salary (\$11,612)

Hon. David Christopherson September 23, 1992 to March 31, 1993	11,612
Hon. Allan Pilkey April 1, 1992 to September 22, 1992	Nil

Parliamentary Assistant's Salary (\$9,808)

George Mammoliti September 23, 1992 to March 31, 1993	5,122
Gord Mills February 24, 1993 to March 31, 1993	Nil
Jim Wiseman April 1, 1992 to September 22, 1992	4,686

Summary of Expenditure

Total Expenditure Ministry of Correctional Services		\$582 610 777
Statutory		582,598,357 21,420
Other Payments	141,452,277	
Travelling Expenses	4,178,849	
Employee Benefits	69,186,317	
Salaries and Wages	367,780,914	
Voted		

MINISTRY OF CULTURE AND COMMUNICATIONS

Hon. Anne Swarbrick, Minister Hon. Shirley Coppen, Minister Hon. Karen Haslam, Minister

DETAILS OF EXPENDITURE

Voted

Salaries and Wages (\$22,997,473)

Temporary Help Services (\$343,163):
Management Board, 213,589; Accounts under \$44,000—129,574.

Payments to Other Ministries (\$172,644): Accounts under \$44,000—172,644.

Less: Recoveries from Other Ministries (\$703,653):

Citizenship, 401,692; Management Board Secretariat, 233,653; Tourism and Recreation, 61,321; Accounts under \$44,000—6,987.

Employee Benefits (\$4,074,633)

Payments for: Canada Pension Plan, 377,563; Group Life Insurance, 50,364; Long Term Income Protection, 211,034; Employer Health Tax, 443,764; Supplementary Health and Hospital Plan, 162,970; Dental Plan, 157,452; Public Service Pension Fund, 981,055; Unfunded Liability—Public Service Pension Fund, 563,593; Unemployment Insurance, 671,150.

Other Benefits: Maternity Leave Allowances, 61,837; Attendance Gratuities, 84,217; Severance Pay, 300,725.

Workers' Compensation Board, 56,775.

Payments to Other Ministries (\$61,549): Accounts under \$44,000—61.549.

Less: Recoveries from Other Ministries (\$109,415): Citizenship, 59,745; Accounts under \$44,000—49,670.

Travelling Expenses (\$195,859)

Hon. Anne Swarbrick, 1,343; Hon. Karen Haslam, 8,986; G. Wilson, 908; Dr. E.M. Todres, 13,974; A. Brunet-Lamrche, 9,826; B. Clubb, 12,010; P. Englebert, 9,228; G. Houle, 10,750; D. Labelle-Davey, 21,105; J. McCalla, 9,366; L. Paravalos, 8,316; M. Priest, 9,599; B. Ribout, 24,349; W.A. Ross, 9,495; O. Sawchuk, 13,078; A. Tetley, 8,744; Accounts under \$8,000—24,782.

Other Payments (\$307,699,471)

Materials, Supplies, etc. (\$8,569,778):

Admins Inc., 44,087; Adnet Information System, 199,994; Bell Canada, 113,930; Blanchcom, 46,003; Blizzard Courier Service, 170,809; Canada Post Corporation, 346,006; Cambrian Business Products, 45,374; Canada Newswire Ltd., 79,791; Compugen Systems Ltd., 145,630; Digital Equipment of Canada Ltd., 140,724; Financial Mangement and Systems Consulting Inc., 68,563; JBB Group, 50,000; John and Rondi Sylvia Vowler, 51,757; Manufacture Finance Programs, 152,943; Mediascan Canada Inc., 94,203; Ministries:

MINISTRY OF CULTURE AND COMMUNICATIONS — Continued

Attorney General, 968,108; Citizenship, 121,718; Government Services, 459,631; Industry, Trade and Technology, 406,309; Management Board, 60,710; Natural Resources, 96,648; NGL Consulting Ltd., 88,050; Patrick Office Supplies, 51,483; Price Waterhouse Associates, 51,000; Prior and Prior Associates Ltd., 96,570; Tenet Computer Group Inc., 500,643; Tier One Communications, 52,458; Toshiba of Canada Limited, 45,691; Wawatay Native Communications, 68,702; Xerox Canada Ltd., 79,113; Accounts under \$44,000—3,673,130.

Less: Recoveries from Other Ministries/Agencies (\$79,327): Management Board Secretariat, 79,327.

Grants, Subsidies, etc. (\$300,461,442):


Ajax Public Library Board, 199,295; Art Gallery of Hamilton, 157,250; Art Gallery of Ontario, 13,578,583; ACFO Windsor/Essex/Kent, 250,000; Village of Athens, 146,489; Barrie Public Library Board, 261,790; Belleville Public Library Board, 142,303; Black Creek Pioneer Village. 255,888; Brampton Public Library Board, 546,257; Brantford Public Library Board, 242,765; Bruce County Museum and Archives, 109,325; Bruce County Public Library, 303,482; City of Burlington, 145,946; Burlington Public Library Board, 357,953; City of Cambridge, 122,228; Cambridge Public Library Board, 331,067; Chatham Public Library Board, 126,599; CJRT-FM Inc., 1,382,893; Canadian Magazine Publishers Association, 119,209; Canadian Opera Company, 186,000; Canada Publishing Corporation, 130,000; Centre franco-ontarien de folklore Maison d'Youville, 323,271; Chiefs of Ontario, 180,000; Community Information Centre of Metro Toronto, 251,747; Confederation Centre of the Arts, 200,378; Cornwall Public Library Board, 149,266; County of Dufferin, 877,022; Township of Dunwich and Village of Dutton, 169,097; East York Public Library, 342,234; Elgin County Library Board, 177,587; Englehart Public Library Board, 171,247; Essex County Public Library Board, 379,217; Etobicoke Public Library Board, 881,447; Friends White Otter Castle Inc., 200,000; Frontenac County Library Board, 283,958; Fort Erie Public Library, 109,630; Gloucester Public Library Board, 249,119; Guelph Public Library Board, 253,444; Haliburton County Library Board, 192,290; City of Hamilton, 939,863; Hamilton Public Library Board, 1,010,866; City of Harrow, 171.046; Huron County Library Board, 250,680; Huron County Playhouse, 387,401; Kent County Library Board, 253,625; Key Porter Books Limited, 130,000; City of Kingston, 122,962; Kingston Public Library Board, 214,849; Kitchener Public Library Board, 489,132; County of Lambton, 138,473; Lambton County Library Board, 459,935; County Lennox and Addington, 898,966; Lennox and Addington County Library Board, 153,561; City of London, 160,163; London Public Library Board, 991,496; Markham Public Library Board, 335,233; McMichael Canadian Art Collection, 5,637,019; Metropolitan Toronto Public Library Board, 1,916,710; Middlesex County Library Board, 207,462; Midland Public Library Board, 112,152; Mississauga Public Library Board, 1,098,997; Multicultural History Society Ontario, 679,000; City of Nanticoke, 117,185; National Ballet School, 891,340; National Ballet of Canada, 122,000; National Theatre School, 192,192; Nepean Public Library Board, 315,016; Newcastle Public Library Board, 124,526; Niagara Falls Public Library Board, 225,096; North Bay Public Library Board, 184,354; Northumberland County Public Library Board, 144,383; North York Public Library Board, 2,562,631; Oakville Public Library, 286,766; Ontario Arts Council, 43,337,044; Ontario Association of Art Galleries, 138,196; Ontario Choral Federation, 148,184; Ontario Crafts Council, 220,097; TV Ontario, 64,285,900; Ontario Federation of Symphony Orchestra, 120,721; Ontario Historical Society, 286,062; Ontario History Studies Series, 203,300; Ontario Library Association, 217,600; Ontario Library Consortium, 300,000; Ontario Library Service North, 3,128,659; Southern Ontario Library Service, 5,446,190; Ontario Film Development Corp., 25,963,764; Ontario Heritage Foundation, 2,769,971; Ontario Museum Association, 186,212; Ontario Science Centre, 17,081,252; Town of Orangeville, 723,265; Oshawa Public Library Board, 364,797; City of Ottawa, 216,390; Ottawa Public Library Board, 1,099,274; Owen Sound Little Theatre, 279,250; Oxford County Library Board, 196,217; Peterborough Public Library Board, 208,373; Town of Petrolia, 131,116; Pickering Public Library Board, 158,630; Richmond Hill Public Library Board, 190,889; Royal Botanical Gardens, 5,918,966; Royal Conservatory of Music, 569,500; Royal Ontario Museum, 26,632,402; Sault Ste. Marie Public Library Board, 564,714; Scarborough Public Library Board, 1,341,008; Science North, 5,731,367; The Sharon Temple Museum Society, 120,950;

MINISTRY OF CULTURE AND COMMUNICATIONS -- Concluded

Shaw Festival Theatre Foundation, 120,666; St. Catharines Public Library Board, 385,026; St. James Anglican Church, 123,126; St. Michael's Catholic Church, 116,083; Paroisse Ste. Anne, 125,000; City of Stoney Creek, 115,000; Stormont, Dundas and Glengarry County Library, 218,263; Sudbury Public Library Board, 322,522; Thunder Bay Public Library Board, 379,423; Theatre Action, 109,904; Theatre Ontario, 293,665; Timmins Public Library Board, 156,864; City of Toronto, 391,300; Toronto Historical Board, 413,748; Toronto Non-Profit Housing Corporation, 120,000; Toronto Public Library Board, 2,158,808; Vaughan Public Library Board, 224,550; Victoria County Public Library Board, 228,239; Visual Arts Ontario, 237,779; Waterloo Public Library Board, 205,093; Waterloo Regional Library Board, 160,371; Welland Public Library Board, 216,554; Wellington County Library Board, 184,409; Wentworth Public Library Board, 325,016; Whitby Public Library Board, 151,764; Windsor Public Library Board, 648,561; City of Woodstock Community Service Department, 445,789; York Public Library Board, 450,040; Accounts under \$109,000—36,742,263.

Less: Recoveries from Other Ministries (\$1,252,422):

Office of Francophone Affairs, 307,718; Management Board, 746,715; O Secretariat, 140,000; Accounts under \$109,000—57,989.	ntario Native Affairs
Total Other Payments	307,699,471
Statutory (\$41,557)	
Minister's Salary (\$31,749)	
Hon. A. Swarbrick February 3,1993 to March 31,1993 Hon. S. Coppen February 3, 1993 to March 31, 1993 Hon. K. Haslam April 1, 1992 to February 2, 1993	Nil
Parliamentary Assistant's Salary (\$9,808)	
G. Dadamo September 23, 1992 to March 31, 19 D. Waters February 3, 1993 to March 31, 1993 G. Wilson April 1, 1992 to September 22, 1992	Nil
Summary of Expenditure	
Voted Salaries and Wages 22,997, Employee Benefits 4,074, Travelling Expenses 195, Other Payments 307,699, Statutory	633 859 471 334,967,436
Total Expenditure, Ministry of Culture and Communications	



OFFICE FOR DISABILITY ISSUES

Hon. Elaine Ziemba, Minister

DETAILS OF EXPENDITURE

Voted

Salaries and Wages (\$2,361,136)

Temporary Help Services (\$94,610): Accounts under \$44,000—94,610.

Employee Benefits (\$335,735)

Payments for: Canada Pension Plan, 33,253; Group Life Insurance, 4,414; Long Term Income Protection, 16,788; Employer Health Tax, 47,594; Supplementary Health and Hospital Plan, 13,037; Dental Plan, 12,938; Public Service Pension Fund, 87,258; Unfunded Liability—Public Service Pension Fund, 38,028; Unemployment Insurance, 64,529.

Other Benefits: Maternity Leave Allowances, 782.

Payments to Other Ministries (\$17,114): Accounts under \$44,000—17,114.

Travelling Expenses (\$59,600)

Accounts under \$8,000-59,600.

Other Payments (\$5,875,778)

Materials, Supplies, etc. (\$1,465,988):

Advocacy Resource Centre for the Handicapped, 95,853; Burt Perrin Associates, 45,000; Knoll North America Corp., 69,066; Ministry of Government Services, 398,246; Ontario Advocacy Coalition, 50,000; Phillips Group of Companies, 85,411; Accounts under \$44,000—722,414.

Grants, Subsidies, etc. (\$4,409,788):

Barrier Free Design Centre, 200,000; Independent Living Centre, 143,760; Person United for Self-Help in Ontario, 358,500; Royal Canadian Legions, 128,014; St. Andrew's Presbyterian Church, 140,905; Accounts under \$109,000—3,438,609.

Statutory (\$Nil)

Minister's Salary (\$Nil)

Hon. Elaine Ziemba April 1, 1992 to March 31, 1993 Nil

Parliamentary Assistant's Salary (\$Nil)

J. Carter	Nil
D. Fletcher	Nil

OFFICE FOR DISABILITY ISSUES — Concluded

Summary of Expenditure

otal Expenditure, Office for Disability Issues	\$8.632.249
Other Payments	5,875,778
Travelling Expenses	59,600
Employee Benefits	335,735
Salaries and Wages	2,361,136

MINISTRY OF EDUCATION

Hon. Dave Cooke, Minister Hon. Shelley Wark-Martyn, Minister Hon. Tony Silipo, Minister

DETAILS OF EXPENDITURE

Voted

Salaries and Wages (\$99,765,843)

Temporary Help Services (\$737,630):
Management Board, 449,279; Accounts under \$44,000—288,351.

Less: Recoveries from Other Ministries (\$166,161):
Management Board, 70,305; Office Responsible for Women's Issues, 95,856.

Employee Benefits (\$19,016,199)

Payments for: Canada Pension Plan, 1,410,877; Group Life Insurance, 207,770; Long Term Income Protection, 955,743; Employer Health Tax, 2,034,332; Supplementary Health and Hospital Plan, 834,553; Dental Plan, 738,443; Public Service Pension Fund, 3,841,888; Unfunded Liability—Public Service Pension Fund, 2,687,047; Teachers' Pension Fund, 1,261,770; Unemployment Insurance, 2,852,254; Accounts under \$44,000—7,048.

Other Benefits: Maternity Leave Allowances, 177,167; Attendance Gratuities, 375,485; Severance Pay, 1,281,638; Death Benefits, 11,699.

Workers' Compensation Board, 368,755.

Less: Recoveries from Other Ministries (\$30,270): Accounts under \$44,000—30,270.

Travelling Expenses (\$3,347,297)

Hon. D. Cooke, 1,612; Hon. T. Silipo, 3,936; Hon. S. Wark-Martyn, 1,066; G. Malkowski, 45; T. Martin, 3,494; S. Ainsworth, 8,334; A. Anderson, 12,989; R. Arseneault, 14,161; G. Beaupre, 8,508; M. Bertsch, 13,049; C. Berube, 8,721; J. Best, 8,876; G. Bigras, 14,884; R. Blake, 17,103; A. Blum, 9,037; M. Boudreau, 10,240; R. Brule, 13,758; G. Buller, 10,119; G. Cadieux, 9,741; F. Campagna, 10,767; A. Campbell, 10,595; M. Carrier-Fraser, 23,052; M. Chartrand, 12,151; J. Chenier, 16,307; C. Clutterbuck, 9,748; M. Colven, 8,534; J. Comtois, 28,478; R. Cote, 14,795; C. Craig, 13,554; J. Cutfeet, 16,426; M. Cyze, 13,399; L. de Crombrugghe, 16,681; E. DeMeulemeester, 10,745; D. Ditchfield, 12,052; J. Dojack, 28,733; P. Emery, 9,915; L. Gadoury, 8,254; R. Garrett, 19,880; R. Gauthier, 25,715; R. B. Godfrey, 9,628; J. Gothard, 9,566; A. Gouthro, 15,111; C. Hall, 9,314; C. Hamer, 8.484; F. Hanson, 11,622; B. Hill, 9,372; R. Hudon, 12,392; R. Hue, 9,329; G. Hurtubise, 24,587; W. Jack, 12,035; A. Jikeli, 12,062; J. Joly, 8,522; J. Kells, 10,359; C. Kerr, 11,682; V. Kovacs, 10,374; B. Krezonoski, 8,548; M. Labelle, 12,518; D. Lambert, 9,814; C. Lane, 8,056; J. Lapensee-Crimmins, 8,395; J. Larochelle, 8,597; S. Latanville, 11,712; R. Lavoie, 12,779; D. Leblanc, 11,945; G. Lefebvre, 20,880; L. Leger, 12,194; J. Lewis, 11,617; J. Limoges, 9,375; W. Lowery, 9,288; A. Malette, 26,813; M. Marchand, 11,168; J. Martin, 11,204; G. Martins, 9,433; B. Matte, 10,725; P. McKeever, 22,139; D. McLeod, 10,573; W. Mcrorie, 11,471; W. Moffatt, 8,124; M. Montpetit, 8,186; D. Moore, 17,186; J. Morris, 16,096; J. Mougeot, 8,510; R. O'Donnell, 15,016; D. Pace, 8,431; D. Parsons, 9,323; D. Payne Allen, 13,632; R. Pearce, 11,193; R. Perreault, 10,407; M. Piovesan, 8,632; C. Pleizier, 11,790; J. Porteous, 8,648; L. Presseault, 15,214; R. Riley, 10,547; M. Robineau, 23,309; H. Rocque, 16,282; C. Rome-Holloway, 12,885; F. Roussy,

10,660; E. Ryan, 9,236; P. Sauve, 10,611; J. Scott, 11,314; C. Searle, 9,848; A. Seez, 9,843; G. Simard, 9,522; R. Slaght, 9,298; S. Smith, 8,662; J. Smith, 10,416; A. Smith, 9,736; G. Spooner, 8,377; J. Stevens, 12,587; J. Stone-Seguin, 15,075; B. Summers, 10,965; R. Taber, 25,954; R. Tackaberry, 14,142; A. Tellier, 19,582; M. Thain, 10,222; J. Theoret, 14,224; L. Thompson, 10,830; M. Thomson, 8,571; C. Todd, 9,911; J. Trachuk, 8,333; R. Trottier, 11,386; S. Trudel, 10,023; E. Tully, 17,340; A. Vachon, 8,874; R. Vallee, 11,929; D. Van Wart, 8,266; P. Varpio, 13,862; A. Venugopal, 8,079; A. Vezina, 8,051; L. Vigneault, 15,240; M. Villeneuve, 8,952; B. Wadman, 8,113; C. Wales, 10,401; C. Wareham, 12,433; M. Watkins, 12,556; M. Webb, 8,817; D. Wheeler, 8,702; D. Willoughby, 9,364; D. Yapps, 11,651; Accounts under \$8,000—1,698,791.

Other Payments (\$5,587,748,778)

Materials, Supplies, etc. (\$40,658,432):

- A-1 Courier Service, 92,202; Addison-Wesley Publishers Ltd., 57,664; Agincourt Productions Ltd., 65,122; Algonquin College of Applied Arts and Technology, 428,786; Apple Canada Inc., 91,904; Attridge Transportation Inc., 86,515; Automated Office Systems Inc., 81,700; Autoskill International Inc., 69,410; Avant Litho Graphics Inc., 377,437; Avebury Research and Consultants Ltd., 46,000;
- Bank of Montreal Receivables Management, 60,958; Barnes Security Service, 164,539; Beaverite Products Inc., 56,451; Bell Canada, 267,770; Belleville Utilities Commission, 246,946; Benoit Cazabon, 80,561; Blue Turtle Sound, 155,993; Brant Dairy Company Limited, 45,406; Brantford Travel Centre Ltd., 47,593; Britannica Learning Materials, 84,000; Burgess Wholesale Ltd., 85,006;
- Canada Catering Company Ltd., 332,621; Canada Post Corporation, 1,023,266; Canadian National Institute for the Blind, 277,195; Carleton Board of Education, 71,344; Centra Gas Ontario, 289,584; Centre de leadership en Éducation, 113,750; Centre de Recherche Appliquee, 100,000; Centre franco-ontarien de ressources pédagogiquies, 2,126,860; Clearlight Inc., 333,290; Communications L M Inc., 162,507; Compugen Systems Ltd., 66,590; Computerland, 254,734; Connell and Ponsford District School Board, 60,990; Courseware Solutions Inc., 80,091; Creabec International Inc., 77,850;
- Data Integrity Inc., 174,588; David K. Hill and Company, 52,981; Digital Equipment of Canada Ltd., 362,511; Dufferin-Peel R.C.S.S. Board, 81,358;
- Elgin County Board of Education, 61,174;
- First Tran Bus Services, 75,022; Four Star Printing Services Inc., 312,078; Future Grafix Inc., 248,681;
- GB Catering Ltd., 358,602; Genest Marray Desbrisay Lamek, 80,890; Gogama R.C.S.S. Board, 71,360; Groupware Corp., 83,076; Guérin Éditure Ltée., 167,400;
- Haldimand Board of Education, 49,330; Halton Board of Education, 218,730; Hamilton Board of Education, 104,092; Hamilton Computer Sales and Rent, 49,312; Hamilton-Wentworth R.C.S.S. Board, 70,255; Hastings County Board of Education, 132,925; Hastings-Prince Edward County R.C.S.S. Board, 53,580; HBJ-Holt-Saunders Distribution Services, 69,064; Hickeson-Langs Supply Co., 66,271; Holden Day Wilson, 48,946; Humber College of Applied Arts and Technology, 89,395; The Hunt Brothers Ltd., 194,971;
- IBM Canada Ltd., 59,428; Impact Business Forms Ltd., 69,273; Infostream Cables and Systems Ltd., 173,701; Interleaf Canada Inc., 74,807; International Business Forms Co., 142,950;
- J F Moore Lithographers Inc., 100,528; Jim's Floor Store, 55,931; John Deyell Co., 46,114;
- Kent County Board of Education, 70,774; Knoll North America Corp., 243,302;

- Laidlaw Transit Ltd., 378,220; Lakehead Board of Education, 98,957; Lakehead District R.C.S.S. Board, 135,663; Lanier Canada Inc., 63,110; Laser Cartridge Services Inc., 73,363; Laurentian University, 68,114; Les Éditions de la Chenelière, 279,262; Les Éditions du Vermillon, 45,650; Lidec Inc., 140,880; London Board of Education, 203,046; London Floor Service Ltd., 174,264;
- M B Keller and Associates, 61,039; Maracle Press Ltd., 166,394; McKelvey Contracting Ltd., 51,548; Metropolitan Toronto Separate School Board, 55,937; Michel Lamoureux, 61,399; Micro Decisionware, 105,433; Milton Hydro Electric, 349,300; Modulo Editeur, 72,427;
- Nipissing District R.C.S.S. Board, 83,173; Nipissing University College, 55,000; Norfolk Board of Education, 72,056;
- Ontario Audio Library Service, 237,035; Ontario Institute for Studies in Education, 101,705; Ottawa Carleton French Language School, 176,270;
- Pal Reading Services Inc., 70,404; Pan Canada Magnetics Ltd., 53,782; Paul Feist Enterprises Ltd., 80,573; Peel Board of Education, 116,510; People's Computers Inc., 732,258; Peter Simpson Carpet Ltd., 67,518; Pitney Bowes, 76,679; Postage-By-Phone, 449,000; Precitexte, 323,076; Pronto Reproductions, 92,896; Public Utilities Commission, 147,721; Purolator Courier, 167,310;

QMS Canada Inc., 77,824;

- R. Dunn Consulting, 44,500; R.J. Thompson Data Systems Ltd., 196,998; Renfrew County Board of Education, 103,002; Reseau Interaction Network, 70,000; Re-Action Marketing Services Ltd., 217,950; Richard Dufour, 75,059;
- Scarborough Board of Education, 272,464; Shantz Coach Lines Ltd., 212,605; Sheila Morrison Schools, 68,600; Shibley Righton, 72,774; Shiva Technologies Inc., 64,824; Simcoe County Board of Education, 67,057; Societe de Gestion du Reseau, 60,000; Sprint Computer Services Canada Ltd., 84,980; Sudbury Board of Education, 144,795;
- TV Ontario, 61,680; Telecom Computer Products, 110,966; Tenex Data Corporation, 72,662; The CGI Group, 69,900; The Harlow Service, 130,441; The London Public Utilities Co., 76,971; Toshiba of Canada Ltd., 227,584; Triathlon Leasing Inc., 46,865;
- Union Gas Ltd., 409,006; University of Ottawa, 4,487,674; University of Toronto, 44,477; University of Western Ontario, 64,781;

Voyageur Limo and Van Service, 113,546;

Wally's Meats, 45,439; Webcom Ltd., 47,413; Weir and Foulds, 137,990; Welland County R.C.S.S. Board, 79,242; Wellington County Board of Education, 46,165;

Xerox Canada Inc., 900,676;

York Board of Education, 91,653; York Region R.C.S.S. Board, 106,388; York Town Printing, 293,213;

137508 Canada Ltd., 46,107; Accounts under \$44,000—16,533,224.

Payments to Other Ministries (\$5,621,762):

Attorney General, 1,009,142; Government Services, 4,206,354; Management Board, 208,855; Municipal Affairs, 197,411.

Less: Recoveries from Other Ministries/Agencies (\$9,103,832):

Brant County Board of Education, 143,242; Carleton Board of Education, 357,840; Carleton R.C.S.S. Board, 153,807; Dufferin-Peel R.C.S.S. Board, 408,000; Essex County Board of Education, 87,284; Essex County R.C.S.S. Board, 107,859; Frontenac County Board of Education, 161,330; Frontenac, Lennox and Addington County R.C.S.S. Board, 62,036; Grey County Board of Education, 129,670; Halton R.C.S.S. Board, 118,872; Hamilton-Wentworth R.C.S.S. Board, 189,001; Hastings County Board of Education, 97,831; Lakehead Board of Education, 176,620; Lambton County Board of Education, 158,046; Lambton County R.C.S.S. Board, 57,429; Lanark County Board of Education, 74,240; Leeds and Grenville Board of Education, 112,445; Lennox and Addington County Board of Education, 51,655; London Board of Education, 347,262; Ministries: Management Board, 75,775; Skills Development, 124,662; Office Responsible for Women's Issues, 314,770; Muskoka Board of Education, 65,763; Niagara South Board of Education, 82,920; Nipissing Board of Education, 74,220; Nipissing District R.C.S.S. Board, 76,212; Northumberland and Newcastle Board of Education, 177,495; Ottawa R.C.S.S. Board, 85,906; Ottawa-Carleton French Language Board, 151,821; Peterborough County Board of Education, 140,617; Prescott and Russell County R.C.S.S. Board, 50,410; Renfrew County Board of Education, 88,963; Sault Ste. Marie Board of Education, 99,527; Sault Ste. Marie R.C.S.S. Board, 57,304; Simcoe County Board of Education, 361,085; Stormont, Dundas and Glengarry County Board of Education, 81,504; Sudbury Board of Education, 138,854; Sudbury District R.C.S.S. Board, 163,390; Waterloo County Board of Education, 393,674; Waterloo Region R.C.S.S. Board, 148,031; Welland County R.C.S.S. Board, 116,981; Wellington County Board of Education, 64,010; Wellington County R.C.S.S. Board, 46,928; Wentworth County Board of Education, 119,028; Windsor Board of Education, 162,845; Windsor R.C.S.S. Board, 139,777; York Region Board of Education, 173,960; York Region R.C.S.S. Board, 234,243; Accounts under \$44,000-2,098,688.

Grants, Subsidies, etc. (\$5,547,090,346):

Named Grants (\$4,487,139):

Canadian Education Association, 200,600; Centre franco-ontarien de ressources pédagogiques, 1,115,600; Council of Ministers of Education Canada, 332,048; Ontario Federation of Student Athletic Association, 65,450; Ontario Institute for Studies in Education, 2,571,200; Society for Educational Visits and Exchanges in Canada, 202,241.

Miscellaneous Grants, 284,521.

Grants in Lieu of Municipal Taxation, 63,825.

Experience '92 Program, 1,205,860.

Less: Recoveries from Other Ministries/Agencies (\$1,207,309): Accounts under \$109,000—1,207,309.

Native Education (\$1,722,492):

Mushkegowuk Council, 287,500; Northern Nishnawbe Education Council, 565,000; Union of Ontario Indians, 391,692; Accounts under \$109,000—478,300.

Official Languages Program (\$3,463,138):

Society for Educational Visits and Exchanges in Canada, 475,750; TV Ontario, 2,919,888; Accounts under \$109,000—67,500.

Ontario Educational Leadership Centre, 415,000.

Jobs Ontario Youth Program (\$13,637,544):

Affrican Resource Centre of Ottawa-Carleton, 138,965; Algonquin College of Applied Arts and Technology, 561,205; Barbados House (Canada) Inc., 937,480; Burlington Y.M.C.A.

Youth Employment Service, 160,345; Centennial College of Applied Arts and Technology, 234,640; Centre des Ressources pour Jeunes, 320,690; COSTI-IIAS Immigrant Services, 536,620; George Brown College of Applied Arts and Technology, 529,135; Harambee Centres Canada, 1,129,945; Humber College of Applied Arts and Technology, 280,065; JHS Youth Employment Resource Centre, 265,100; Jobs Opportunities for Youth Employment Centre, 667,030; La Cite Collegiale, 320,690; Parachute Youth Employment Centre, 319,190; St. Christopher House, 293,965; St. Clair College of Applied Arts and Technology, 1,002,150; St. Stephen's Youth Employment Centre, 332,980; The Black Canadian Ethnic Club, 954,591; The Jamaican Canadian Association, 776,995; Theatre in the Rough, 437,205; Tropicana Community Services Organization, 664,840; Woodgreen Employment Counselling Centre, 207,915; Y.M.C.A. of Metro Toronto, 2,144,175; Youth Employment Service, 326,565; Accounts under \$109,000—95,063.

Ontario Young Travellers Program, 366,995.

Access Program (\$48,437,000):

Adult Basic Education Association-Hamilton/Wentworth, 139,885; Algonquin College of Applied Arts and Technology, 1,407,194; Alpha Rive Nord, 142,798; Alpha Toronto, 129,055; Barrie Literacy Council, 172,317; Cambrian College of Applied Arts and Technology, 1,962,634; Canadore College of Applied Arts and Technology, 1,077,569; Centennial College of Applied Arts and Technology, 749,259; Centre alpha j'aime apprendre Inc., 118,567; Centre d'alphabétisation de Prescott, 204,500; Centre franco-ontarien de ressources en alphabétisation, 126,200; Conestoga College of Applied Arts and Technology, 1,368,397; Confederation College of Applied Arts and Technology, 945,679; Core Literacy Waterloo Region, 149,867; Delaware Nation Council, 112,200; Durham College of Applied Arts and Technology, 1,097,589; Fanshawe College of Applied Arts and Technology, 1,287,544; George Brown College of Applied Arts and Technology, 3,142,188; Georgian College of Applied Arts and Technology, 2,225,373; Halton and Peel Industries Advance Training Committee, 264,699; Hamilton and District Labour Council, 631,942; Hamilton Public Library, 121.048; Humber College of Applied Arts and Technology, 1,454,942; Kingston Literacy, 200,452; La Boîte à lettres de Hearst, 190,103; La Cité collégiale, 679,504; La Magie des lettres Inc., 140,274; Labour Council of Metro Toronto, 1,656,036; Lambton College of Applied Arts and Technology, 254,649; Le Centre d'alphabetisation Alec du Nipissing, 112,116; Le Regroupement des Groupes francophones d'alphabétisation, 110,550; Literacy Link Eastern Ontario, 180,270; Literacy Link Niagara, 121,189; Literary Council of South Timiskaming, 182,980; Loyalist College of Applied Arts and Technology, 444,370; Metro Toronto Library Board, 218,020; Metro Toronto Movement for Literacy, 1,345,861; Metro Toronto Reference Library, 141,935; Mohawk College of Applied Arts and Technology, 1,789,891; Niagara College of Applied Arts and Technology, 1,081,248; North Channel Literacy Council, 142,260; Northern College of Applied Arts and Technology, 1,366,692; Ontario Federation of Labour, 1,561,721; Ontario Literacy Coalition, 156,228; Ottawa Carleton Coalition for Literacy, 110,529; Peel Literacy Guild Inc., 505,919; Sault College of Applied Arts and Technology, 783,614; Seneca College of Applied Arts and Technology, 1,431,902; Sheridan College of Applied Arts and Technology, 1,310,971; Sir Sandford Fleming College, 1,129,920; St. Clair College of Applied Arts and Technology, 1,446,205; St. Lawrence College of Applied Arts and Technology, 715,672; Trent Valley Literacy Association, 187,279; Tri-County Literacy Council, 148,490; Unemployment Help Centre of Windsor, 206,308; Waterloo Region Literacy Coalition, 131,745; Y.W.C.A. of St. Thomas-Elgin, 162,273; Accounts under \$109,000— 9,058,378.

General Legislative Grants (\$4,902,759,293):

Public and Secondary Schools (\$2,645,944,283):

District School Area (D.S.A.) Boards (\$13,490,939):

Airy and Sabine, 144,284; Asquith-Garvey, 490,494; Canfield, 111,468; Caramat, 599,506; Collins, 268,385; Connell and Ponsford, 950,175; Foleyet, 543,557; Gogama, 260,576; Missarenda, 328,301; Moose Factory Island, 1,544,202; Moosonee, 2,413,484; Murchison and Lyell, 185,047; Nakina, 993,059; Northern,

3,027,681; Slate Falls, 510,254; Summer Beaver, 118,670; Upsala, 666,583; Accounts under \$109,000—335,213.

Boards of Education (\$2,628,409,005):

Atikokan, 3,647,886; Brant County, 50,177,645; Bruce County, 36,283,918; Carleton, 119,223,984; Central Algoma, 10,999,550; CFB Borden, 361,034; CFB Petawawa, 162,055; Chapleau, 2,858,133; Cochrane-Iroquois Falls, 8,587,249; Dryden, 14,753,139; Dufferin County, 22,542,232; Durham, 132,816,305; East Parry Sound, 18,046,713; Elgin County, 40,395,340; Espanola, 8,023,307; Essex County, 43,385,548; Essex County Children's Rehabilitation Centre, 616,434; Fort Frances-Rainy River, 12,987,378; Frontenac County, 55,041,486; Geraldton, 4,999,694; Grey County, 44,686,212; Haldimand, 17,462,645; Haliburton County, 3,788,359; Halton, 67,244,305; Hamilton, 85,022,596; Hastings County, 60,082,459; Hearst, 1,419,761; Hornepayne, 2,030,822; Huron County, 33,674,866; Kapuskasing, 2,536,762; Kenora, 9,964,783; Kent County, 40,821,390; Kirkland Lake, 9,478,814; Lake Superior, 9,423,859; Lakehead, 54,513,314; Lambton County, 46,323,725; Lanark County, 31,180,668; Leeds and Grenville, 40,936,678; Lennox and Addington County, 24,677,643; Lincoln County, 68,460,114; London, 118,415,188; Manitoulin, 5,498,307; Metro Toronto School, 8,942,122; Michipicoten, 3,813,922; Middlesex County, 33,280,117; Muskoka, 12,086,733; Niagara Peninsula Crippled Children, 1,256,981; Niagara South, 72,302,875; Nipigon-Red Rock, 3,784,882; Nipissing, 36,280,283; Norfolk, 29,297,023; North Shore, 18,239,456; Northumberland and Newcastle, 67,735,712; Ontario Crippled Children's Centre, 2,074,866; Ottawa-Carleton French Language Public, 160,077; Ottawa Carleton French Language School, 25,856,516; Ottawa Children's Treatment Centre, 618,355; Oxford County, 39.529.358; Peel, 91,783,380; Perth County, 32,934,729; Peterborough County, 44,660,039; Prescott and Russell County, 16,411,502; Prince Edward County, 12,765,604; Red Lake, 6,299,504; Renfrew County, 43,213,127; Sault Ste. Marie, 37.342.296; Simcoe County, 112.510.136; Simcoe Hall Children's School, 297,549; Stormont, Dundas and Glengarry County, 37,278,090; Sudbury, 66,417,532; Timiskaming, 14,565,407; Timmins, 17,142,647; Victoria County, 32,044,615; Waterloo County, 130,121,497; Waterloo North Children's, 636,331; Wellington County, 59,843,460; Wentworth County, 44,408,305; West Parry Sound, 6,708,690; Windsor, 46,980,565; York Region, 55,155,118; Accounts under \$109.000-77.304.

James Bay Lowlands Secondary School, 3,092,588.

Penetanguishene Protestant Separate School Board, 951,751.

Separate Schools-Roman Catholic Separate School Boards (\$2,256,815,010):

Atikokan, 1,712,764; Brant County, 21,277,754; Bruce-Grey County, 20,548,262; Cardiff-Bicroft, 177,082; Carleton, 86,027,319; Chapleau District, 2,141,419; Cochrane-Iroquois Falls District, 12,449,147; Dryden District, 3,037,612; Dubreuilville, 1,428,370; Dufferin-Peel, 233,154,302; Durham Region, 79,417,794; Elgin County, 9,435,326; Essex County, 61,312,049; Foleyet, 901,457; Fort Frances-Rainy River, 3,020,528; Frontenac-Lennox and Addington County, 30,163,924; Geraldton District, 2,432,163; Gogama, 658,509; Haldimand-Norfolk, 14,732,616; Halton, 59,761,372; Hamilton-Wentworth, 95,788,075; Hastings-Prince Edward County, 22,552,038; Hearst District, 9,136,070; Hornepayne, 1,566,881; Huron-Perth County, 19,790,227; Ignace, 513,466; Kapuskasing District, 16,177,950; Kenora District, 5,584,703; Kent County, 30,233,853; Kirkland Lake and Timiskaming District, 3,034,563; Kirkland Lake District, 5,167,899; Lakehead District, 38,311,362; Lambton County, 32,929,843; Lanark, Leeds and Grenville, 24,212,503; Lincoln County, 35,648,204; London and Middlesex County, 65,730,047; Metro Toronto Separate, 295,855,418; Michipicoten District, 2,247,636; Moosonee, 1,691,465; Nipissing District, 45,832,871;

North of Superior District, 5,552,880; North Shore District, 10,804,969; Ottawa, 23,119,483; Ottawa-Carleton French Language Catholic, 675,756; Ottawa-Carleton French Language School, 59,288,390; Oxford County, 13,219,641; Parry Sound, 741,387; Peterborough-Victoria-Northumberland-Newcastle, 48,589,336; Prescott and Russell Roman Catholic French Language, 43,775,047; Prescott and Russell County, 9,893,061; Red Lake Combined, 941,429; Renfrew County, 30,496,650; Sault Ste. Marie District, 31,692,890; Simcoe County, 55,653,683; Stormont, Dundas and Glengarry, 55,798,865; Sudbury District, 101,295,835; Timiskaming District, 10,766,644; Timmins District, 27,851,781; Waterloo County, 85,080,978; Welland County, 53,025,032; Wellington County, 25,198,308; Windsor, 58,214,051; York Region, 109,344,071.

Education Programs-Other (\$53,005,409):

Public and Secondary Schools-Boards of Education (\$34,634,392):

Brant County, 215,461; Canadian Reprography Collective, 1,500,000; Carleton, 728,264; Centre Franco-Ontarien de Ressources Pedagogiques, 147,075; Claris Canada Inc., 498,000; Cochrane-Iroquois Falls, 155,143; Computer Associates Canada Ltd., 140,000; Corel Systems Corp., 266,900; Didatech Software Inc., 260,000; Dryden, 185,948; Durham, 1,612,875; East Parry Sound, 122,837; East York, 109,182; Espanola, 121,153; Essex County, 281,701; Etobicoke, 114,371; Fort Frances-Rainy River, 205,847; Frontenac County, 677,046; Grey County, 278,080; Haldimand, 209,021; Halton, 636,645; Hamilton, 393,482; Hastings, 330,986; Huron County, 138,989; Kenora, 176,627; Kent County, 759,874; Kirkland Lake, 134,437; Lake Superior, 131,674; Lakehead, 818,084; Lambton County, 363,640; Lanark County, 148,017; Leeds and Grenville, 313,185; Lennox and Addington County, 191,334; Lincoln County, 852,312; London, 591,820; McMaster University, 510,000; Metro Toronto School, 1,406,071; Micro Soft Canada Inc., 495,000; Middlesex County, 786,051; Ministry of Colleges and Universities, 500,000; Ministry of Community and Social Services, 568,000; Muskoka, 438,462; Niagara South, 515,228; Nipissing, 1,087,658; Norfolk, 146,420; North Shore, 555,995; North York, 168,177; Northumberland and Newcastle, 473,773; Ontario Teachers Federation, 1,273,200; Ottawa, 122,585; Ottawa-Carleton French Language Public School, 969,905; Peel, 431,768; Perth County, 156,000; Peterborough County, 843,037; Prescott and Russell County, 286,936; Red Lake, 309,345; Renfrew County, 267,308; Sault Ste. Marie, 219,857; Scarborough, 225,895; Simcoe County, 1,062,668; Society for Educational Visits and Exhanges in Canada, 201,400; Stormont, Dundas and Glengarry, 189,114; Sudbury, 1,309,622; Timmins, 127,327; Toronto, 895,620; Victoria County, 115,045; Waterloo County, 505,380; Wellington, 365,788; Wentworth County, 229,132; West Parry Sound, 224,985; Windsor, 183,055; Workers Compensation Board, 346,206; York, 110,462; York Region, 558,541; Accounts under \$109.000—1.643.366.

Separate Schools-Roman Catholic Separate School Boards (\$20.890,537):

Brant County, 191,040;
Bruce-Grey County, 198,129;
Carleton, 155,184;
Cochrane-Iroquois Falls District, 466,984;
Dufferin-Peel, 1,485,161;
Elgin County, 187,692;
Essex County, 962,989;
Frontenac-Lennox and Addington County, 175,575;
Halton, 428,416;
Hamilton-Wentworth, 900,259;
Hearst District, 382,356;
Kapuskasing District, 284,311;
Kirkland Lake, 2,290,157;
Lakehead District, 303,981;
Lambton County, 238,821;
Lincoln County, 171,672;
London and Middlesex County, 971,675;
Metro Toronto Separate, 461,550;
Michipicoten District, 388,573;
Nipissing District, 1,626,799;
Ottawa-Carleton French Language Catholic, 304,458;
Prescott and Russell County, 897,577;
Sault Ste. Marie, 282,723;
Simcoe County, 320,543;
Stormont, Dundas and Glengarry, 886,272;
Sudbury District, 1,057,267;
Timiskaming District, 241,352;
Timmins District, 925,901;
Waterloo County, 333,337;
Welland County, 306,980;
Wellington County, 522,893;
Windsor, 1,044,559;
York Region, 339,319;
Accounts under \$109,000—1,156,032.

Less: Recoveries from Other Ministries/Agencies (\$2,519,520):

Citizenship, 306,640; Colleges and Universities, 130,000; Community and Social Services, 170,000; Health, 170,000; Skills Development, 325,000; Office Responsible for Women's Issues, 1,325,880; Accounts under \$109,000—92,000.

Capital Grants (\$409,305,419):

Public and Secondary Schools—Boards of Education (\$183,335,090):

Atikokan, 438,063; Brant County, 951,140; Bruce County, 1,804,786; Carleton, 6,933,193; Central Algoma, 438,026; Chapleau, 1,531,610; Cochrane-Iroquois Falls, 474,399; Dryden, 201,539; Dufferin County, 152,149; Durham, 4,062,686; East Parry Sound, 904,105; Elgin County, 3,461,661; Espanola, 704,310; Essex County, 3,064,320; Fort Frances-Rainy River, 587,795; Frontenac County, 2,454,035; Geraldton, 480,781; Grey County, 1,903,716; Haldimand, 8,292,967; Halton, 8,192,761; Hamilton, 2,950,424; Hastings County, 1,620,942; Huron County, 1,281,186; James Bay Lowlands, 259,195; Kapuskasing, 186,020; Kenora, 861,487; Kent County, 861,348; Kirkland Lake, 578,308; Lake Superior, 3,300,892; Lakehead, 4,184,553; Lambton County, 959,235; Lanark County, 803,531; Leeds and Grenville, 1,841,606; Lennox and Addington County, 378,937; Lincoln County, 563,260; London, 6,941,252; Manitoulin, 278,049; Metro Toronto, 5,322,716; Michipicoten, 149,414; Middlesex County, 267,332; Moosonee District, 269,879; Muskoka, 2,637,559; Niagara South, 1,257,579; Nipigon-Red Rock, 2,102,650; Nipissing, 467,914; Norfolk, 401,850; North Shore, 716,629; Northumberland and Newcastle, 4,229,521; Ottawa, 5,803,832; Ottawa-Carleton French Language School, 2,064,589; Oxford County, 3,090,248; Perth County, 3,696,619; Peterborough County, 4,715,798; Prescott and Russell County, 1,781,815; Prince Edward County, 367,926; Red Lake, 734,708; Renfrew County, 5,389,670; Sault Ste. Marie, 2,491,992; Simcoe County, 6,609,486; Stormont, Dundas and Glengarry County, 3,021,861; Sudbury, Timiskaming, 389,825; Timmins, 1,478,255; Victoria County, 7,714,273; Waterloo County, 6,077,726; Wellington County, 5,294,063; Wentworth County, 6,225,037; West Parry Sound, 295,791; Windsor, 6,060,853; York Region, 9,569,212; Accounts under \$109.000-252,576.

Less: Recoveries from Other Agencies (\$1,478,930): Accounts under \$109,000—1,478,930.

Separate Schools-Roman Catholic Separate Schools Boards (\$227,449,259):

Algonquin College of Art, 9,000,000; Brant County, 7,051,126; Bruce-Grey County, 426,707; Carleton, 12,685,314; Chapleau District, 124,419; Cochrane-Iroquois Falls District, 267,220; Dufferin-Peel, 26,727,166; Elgin County, 312,395; Essex County, 16,721,569; Frontenac-Lennox and Addington County, 2,590,971; Haldimand-Norfolk, 182,452; Halton, 16,621,437; Hamilton-Wentworth, 1,226,717; Hastings-Prince Edward County, 1,308,854; Hearst District, 379,643; Huron-Perth County, 4,339,514; Kapuskasing District, 783,366; Kenora District, 130,900; Kent County, 3,481,792; Kirkland Lake District, 539,722; Kirkland Lake-Timiskaming, 220,960; Lakehead District, 5,230,475; Lambton County, 4,874,142; Lanark, Leeds and Grenville, 5,266,129; Lincoln County, 722,893; Metro Toronto, 7,858,543; Michipicoten District, 162,975; Nipissing District, 1,155,420; North of Superior District, 196,172; North Shore District, 144,713; Ottawa, 11,999,447; Ottawa-Carleton French Language. 1,289,232; Oxford County, 299,028; Peterborough-Victoria-Northumberland-Newcastle, 7,584,991; Prescott and Russell Roman Catholic French Language, 242,223; Renfrew County, 2,143,221; Sault Ste. Marie District, 4,553,566; Simcoe County, 9,258,559; Stormont, Dundas and Glengarry, 5,239,557; Sudbury District, 14,989,549; Timmins District, 911,986; Waterloo County, 6,186,396; Welland County, 1,741,329; Wellington County, 3,208,436; Windsor, 5,272,283; York Region, 21,352,239; Accounts under \$109,000-443,511.

Youth Training and Employment (\$109,144,020):

Action Consultation Employment, 647,710; Algonquin College of Applied Arts and Technology, 5.851.972: Alternative Youth Centre for Employment, 672.625; Belleville Youth Employment Counselling Centre (Y.E.C.C.), 156,500; Brampton Youth Employment Centre, 677,121; Brantford and Brant County Y.E.C.C., 705,007; Burlington Y.M.C.A. Youth Employment Services, 569,634; Cambrian College of Applied Arts and Technology, 3,697,734; Canadore College of Applied Arts and Technology, 2,085,584; Centennial College of Applied Arts and Technology, 3,114,740; Centre de consultation pour l'embauche des jeunes, 472,213; Centre des ressources pour jeunes, 111,000; Centre for Advancement Work and Living Youth Employment, 505,990; Chatham-Kent Y.E.C.C., 147,000; Conestoga College of Applied Arts and Technology, 2,081,608; Confederation College of Applied Arts and Technology, 4,191,807; Costi-lias Immigrant Services, 1.975,995; District of Parry Sound Youth Employment Service, 421,676; Durham College of Applied Arts and Technology, 1,867,821; Employment and Education Resource Centre of Cornwall and District, 1,320,185; Fanshawe College of Applied Arts and Technology, 2,089,695; George Brown College of Applied Arts and Technology, 2,314,976; Georgian College of Applied Arts and Technology, 4,404,854; Humber College of Applied Arts and Technology, 1,416,643; Job Opportunities for Youth Employment Centre, 2,256,272; John Howard Society-Youth and Community Employment Centre, 1,262,750; Kingston Youth Employment Service, 1,080,008; La Cité Collégiale, 2,066,999; Lambton College of Applied Arts and Technology, 1,524,329; Loyalist College of Applied Arts and Technology. 2,832,785; Lutherwood Y.E.C.C., 661,937; Markdale and District Youth Employment Counselling Service, 446,212; Metro Toronto John Howard Society, 430,332; Ministry of Community and Social Services, 2,500,000; Mohawk College of Applied Arts and Technology, 3,103,709; Niagara College of Applied Arts and Technology, 2,630,145; Niagara Falls Y.C.E.S., 115,000; Nipigon-Red Rock Y.E.C.C., 300,806; Nipissing District Youth Employment Service, 812,954; North York Y.M.C.A. Youth Employment Services, 327,445; Northern College of Applied Arts and Technology, 3,291,845; Operation Springboard, 760,168; Oxford Youth Employment Service, 646,197; Parachute Youth Employment Centre, 695,267; Pembroke Y.E.C.S., 795,855; Peterborough Employment Planning Youth Centre, 811,079; Red Lake Y.E.C.C., 284,475; Sault College of Applied Arts and Technology, 2,816,322; Sault Y.M.C.A. Youth Employment Services, 275,955; Seneca College of Applied Arts and Technology, 1,831,803; Sheridan College of Applied Arts and Technology, 2,123,316; Sir Sandford Fleming College of Applied Arts and Technology, 4,008,879; Smart Planning for Employment and Career, 279,396; St. Catharines Y.C.E.S., 1,068,393; St. Christopher House, 1,118,095; St. Clair College of Applied Arts and Technology, 4,279,051; St. Lawrence College of Applied Arts and Technology, 3,524,637; St. Stephen's Youth Employment Centre, 1,305,838; Sudbury Youth Employment Services, 1,275,979; Thunder Bay Youth Employment Services, 220,732; Tri-Country Youth Employment Services, 380,430; Victoria County Youth Employment Service Inc., 115,250; Welland Youth and Community Employment Service, 110,000; Woodgreen Employment Counselling Centre, 734,500; Workers' Compensation Board, 226,988; Youth Employment Assistance Headquarters, 728,200; Youth Employment Assistance Program, 729,899; Youth Employment Centre, 958,969; Youth Employment Counselling Centre, 441,736; Youth Employment Services, 1,930,610; Youth Employment Services-Cambridge, 324,265; Youth Employment Services-Nepean, 125,000; Youth Employment Teaming Centre, 240,636; Youth Opportunities Unlimited, 557,583; Y.M.C.A. of Metro Toronto, 3,788,901; Y.M.-Y.W.C.A. Employment Services, 1,688,075; Accounts under \$109,000-797,923.

Statutory (\$487,441,093)

Minister's Salary (\$14,058)

Hon S. Wark-Martyn February 3, 1993 to March 31, 1993 Nii Hon T. Silipo April 1, 1992 to February 2, 1993 11,569			
Parliamentar	ry Assistant's Salary (\$15,480)		
T. Martin April 1, 1992 to March 31, 1993 9,808 M. Farnan October 9, 1992 to March 31, 1993 4,705 G. Malkowski February 24, 1993 to March 31, 1993 967 G. Wilson February 24, 1993 to March 31, 1993 Nil K. Sutherland February 3, 1993 to February 23, 1993 Nil			
Teachers' F	Pension Fund (\$487,411,555)		
Government Contributions, the Teachers' I	Pension Act	161,210,435	
Less: Recoveries from Other Ministries			
Interim payment of Unfunded Liability, the	Teachers' Pension Act, 1989	327,675,691	
Sun	nmary of Expenditure		
Voted Salaries and Wages Employee Benefits Travelling Expenses Other Payments Statutory		5,709,878,117 487,441,093	
	n	\$6,197,319,210	

MINISTRY OF ENERGY

Hon. C.J. (Bud) Wildman, Minister Hon. Brian Charlton, Minister

DETAILS OF EXPENDITURE

Voted

Salaries and Wages (\$13,974,282)

Temporary Help Services (\$490,495):

DGS Personnel, 80,373; Dean Temporaries Ltd., 71,744; Management Board, 152,323; Manpower Temporary Services, 81,444; Accounts under \$44,000—104,611.

Payments to Other Ministries/Agencies (\$255,345):

Attorney General, 218,100; Accounts under \$44,000—37,245.

Less: Recoveries from Other Ministries/Agencies (\$399,919):

Management Board, 78,445; Receiver General for Canada, 136,064; Treasury and Economics, 69,392; Accounts under \$44,000—116,018.

Employee Benefits (\$2,280,920)

Payments for: Canada Pension Plan, 173,794; Long Term Income Protection, 129,456; Employer Health Tax, 274,027; Supplementary Health and Hospital Plan, 92,360; Dental Plan, 84,369; Public Service Pension Fund, 638,255; Unfunded Liability—Public Service Pension Fund, 331,812; Unemployment Insurance, 357,360; Accounts under \$44,000—30,511.

Other Benefits: Severance Pay, 94,368; Accounts under \$44,000—54,404.

Workers' Compensation Board, 21,817.

Payments to Other Ministries/Agencies (\$65,836):

Attorney General, 45,801; Accounts under \$44,000—20,035.

Less: Recoveries from Other Ministries/Agencies (\$67,449): Accounts under \$44,000—67,449.

Travelling Expenses (\$401,679)

Hon. B. Charlton, 3,642; Hon. W. Ferguson, 85; B. Huget, 3,979; G. Davies, 3,187; W. Balaniuk, 9,332;
M. Bienefeld, 12,463; W.S. Chick, 11,994; B. Defoe, 18,812; A. Dey, 14,566; R. Greven, 10,489; J. Lam, 10,707; D. MacLean, 12,568; P. Mahant, 8,933; T. Markowitz, 8,902; M.C. Rounding, 8,744;
E.W. Stobart, 11,225; A. Storchak, 11,612; C.D. Winlo, 16,592; C.A. Wolf, 8,350; Accounts under \$8.000—215,497.

Other Payments (\$31,127,619)

Materials, Supplies, etc. (\$10,225,839):

ADI Ltd., 63,934; Atchison and Denman Court Reporting Services Ltd., 79,060; Barker Engineering Group Inc., 174,773; C.E. Young Graphics Ltd., 187,910; Canada Market Research Ltd., 48,030; Canadian Broadcasting Corp., 50,000; Canadian Earth Energy Assoc., 45,750; Canatara Engineering Ltd., 46,461; Canebsco Subscription Services Ltd., 95,344; Cassels, Brock and Blackwell, 59,726; Computerland, 143,193; Coopers and Lybrand Consulting Group, 91,205; Decima Research Ltd., 57,600; Development Consulting Ltd., 50,916; Ellis

MINISTRY OF ENERGY — Continued

Teichman Communications Ltd., 98,061; Entré Computer Centre, 83,165; EPCM Services Ltd., 122,728; Farr and Assoc. Reporting Inc., 123,837; Foster Controls Inc., 45,363; Giffels Assoc. Ltd., 205,726; Globe Graphic Communications Inc., 159,586; Golden Productions, 89,272; Goodfellow Consultants Inc., 65,509; Gowling, Strathy and Henderson, 175,828; Hatch Assoc. Ltd., 208,365; Improtech Ltd., 47,969; Infomart, 45,319; J.L. Richards and Assoc. Ltd., 49,000; J. Simon, 52,978; Johnson and Higgins Ltd., 58,301; Kilborn Inc., 163,102; Kodak Can. Inc., 51,079; Ludbrook and Assoc., 51,108; Marshall Macklin Monaghan, 49,626; Maunder Britnell Inc., 165,077; McNally and Sutherland Inc., 46,837; Mind's Eye Productions, 111,618; Ministries: Attorney General, 626,564; Government Services, 632,569; Transportation, 82,459; Treasury and Economics, 44,229; Monenco Consultants Ltd., 174,148; Ortech International, 187,167; Price Waterhouse, 182,215; Proctor and Redfern Group, 63,717; Quality Exhibits Inc., 106,882; Renewable Energy in Can. (REIC) Ltd., 137,430; Richard R. Perdue, 73,563; Ridesic Preisman and Robinson Consultants Inc., 48,344; Rowan Williams Davies and Irwin Inc., 50,645; Sandwell Inc., 182,444; Spencer Stuart and Association Canada Ltd., 90,700; The Press Run, 45,906; Thorn Press, 50,026; Toronto Consultants International Ltd., 62,180; UML Distribution Ltd., 111,698; United Messengers, 63,618; Walter Dow Assoc. Ltd., 82,430; Wardrop Engineering Inc., 306,778; Xerox Can. Inc., 124,396; Accounts under \$44,000-3,381,896.

Less: Recoveries from Other Ministries/Agencies (\$149,521):
Natural Resources, 65,000; Accounts under \$44,000—84,521.

Grants, Subsidies, etc. (\$20,901,780):

Alcan Aluminium Ltd., 117,000; Atikokan Energy Conservation Centre, 155,026; Ball Packaging Products Can. Inc., 206,500; Building Owners and Managers Assoc., 137,000; Canadian Standards Assoc., 338,500; Carleton University, 271,250; Centennial College, 140,000; Central Ont. World Issues Assoc., 314,332; City of Cornwall, 521,144; City of Guelph, 362,656; Consumers' Gas Co. Ltd., 110,000; East York Board of Education, 250,000; Elora Centre for Environmental Excellence, 156,035; Energy Educators of Ont., 250,000; Etobicoke Board of Education, 250,000; Faplex Research Inc., 110,000; Ford Motor Co. of Can. Ltd., 361,636; Galt Forge Ltd., 213,000; General Motors of Can. Ltd., 310,000; International Council for Local Environmental Initiatives, 120,000; Inverpower Controls Ltd., 216,820; Kitchener-Waterloo Hospital, 500,000; Lambton County Board of Education, 250,000; McMaster University 122,500; McMichael Canadian Art Collection, 125,000; Metropolitan Toronto and Region Conservation Authority, 175,677; Metropolitan Toronto Separate School Board, 279,362; Mississauga Hospital, 133,681; Mohawk College, 217,200; North York Board of Education, 250,000; Northern Pressure Treated Wood Ltd., 171,287; Ontario Hydro, 317,198; Ont. Recreation Facilities Assoc. Inc., 175,000; Parker Bros. Textile Mills Ltd., 109,046; Receiver General for Canada, 238,924; Rheem Can. Ltd., 165,000; Sarnia-Lambton Centre for Arts and the Entertainment Inc., 396,540; Scarborough Board of Education, 250,000; Seneca College of Applied Arts and Technology, 184,950; St. Mary's Paper Inc., 375,228; St. Vincent's Hospital, 125,000; Stackpole Ltd., 130,000; Sudbury Hydro Electric Commission, 117,000; The United Steelworkers of America, 115,430; Toronto Board of Education, 270,000; Town of Port Hope Hydro Electric Commission, 189,740; Town of Renfrew, 202,626; Town of Walden, 174,341; University of Toronto, 336,499; Wolverine Tube (Can.) Inc., 149,999; York Board of Education, 250,000; Accounts under \$109,000—9,867,507.

Less: Recoveries from Other Ministries/Agencies (\$373,854): Environment, 339,264: Accounts under \$109,000—34,590.

\$47,794,308


MINISTRY OF ENERGY — Concluded

Statutory (\$9,808)

Minister's Salary (\$Nil)

Hon. C.J. (Bud) Wildman		
Parliamentary Assistant's Salary (\$9,8	08)	
Bob Huget	h 31, 1993 rch 31, 1993	Nil Nil
Summary of Expenditure		
Voted		
Salaries and Wages	13,974,282	
Employee Benefits	2,280,920	
Travelling Expenses	401,679	
Other Payments	31,127,619	
		47,784,500
Statutory		9,808

Total Expenditure, Ministry of Energy



MINISTRY OF THE ENVIRONMENT

Hon. C.J. (Bud) Wildman, Minister Hon. Ruth Grier, Minister

DETAILS OF EXPENDITURE

Voted

Salaries and Wages (\$153,373,534)

Temporary Help Services (\$946,666):

DGS Personnel, 89,426; Kelly Services Ltd., 68,519; Marberg Temporary and Permanent, 49,019; Pinstripe Personnel Inc., 58,330; Willowtree Consulting, 52,866; Management Board, 412,037; Accounts under \$44,000—216,469.

Employee Benefits (\$26,360,061)

Payments for: Canada Pension Plan, 2,184,488; Group Life Insurance, 325,831; Long Term Income Protection, 1,533,477; Employer Health Tax, 3,105,128; Supplementary Health and Hospital Plan, 1,267,480; Dental Plan, 1,124,073; Public Service Pension Fund, 6,771,223; Unfunded Liability-Public Service Pension Fund, 3,901,448; Unemployment Insurance, 4,501,558.

Other Benefits: Maternity Leave Allowances, 352,857; Attendance Gratuities, 314,849; Severance Pay, 639,948; Death Benefits, 11,157.

Workers' Compensation Board, 513,300.

Less: Recoveries from Other Ministries (\$186,756): Accounts under \$44,000—186,756.

Travelling Expenses (\$3,812,350)

Hon. R. Grier, 4,952; R. Dicerni, 9,907; G.S. Posen, 281; J.G. Bagshaw, 8451; J.Berkhout, 8,389; D. Blackwell, 12,456; J.L. Bourque, 8,044; R.K. Brown, 12,009; A.G. Carpentier, 25,012; J.S. Carter, 19,764; N.I. Conroy, 12,872; W.A. Creighton, 11,690; D. Dumais, 8,694; R.A. Dunn, 8,740; E. Farley, 21,542; P.E. Fox, 9,050; E.R. Freistadt, 13,019; J.G. Fry, 10,012; J. Gehrels, 8,232; A. Gibson, 21,554; K.M. Gibson, 10,010; P.J. Gillespie 12,700; J.R. Harmar, 19,410; J.G. Herlihy, 16,928; G.M. Hobson, 13,003; R.C. Hore, 17,806; D.J. Hosfield, 8,648; R.J. Howe, 9,483; B.D. Howieson, 11,234; P.A. Inch, 14,157; J.F. Janse, 10,893; J. Keith, 8,124; A. Koehl, 11,664; T.E. Little, 10,002; M.A. Looby, 8,693; K.N. McLaughlin, 8,340; D.A. McTavish, 14,309; F.M. Mencarelli, 8,928; G. Miller, 8,019; G.B. Mongrain, 21,480; H. Mooij, 30,191; R.D. Mundy, 10,347; J.A. Murphy, 13,418; D.A. O'Connor, 17,477; D.F. Onn, 8,930; W.M. Page, 10,896; F. Quarisa, 12,239: J.C. Ramshaw, 10,114; S. Remmen, 13,684; M.G. Santavy, 9,049; R. Savage, 24,155; G.W. Scott, 25,918; A.J. Scott, 10,480; J.J.Smith, 9,361; I.R. Smith, 11,150; J. Stasiuk, 13,497; M. Sutterfield, 19,399; A.E. Symmonds, 8,333; G.L. Van Fleet, 20,917; P.A. Victor, 10,937; B.R. Ward, 13,483; J. Wesno, 14,462; S.N. Willis, 10,201; H.M. Wong, 8,347; R.L. Younger, 8,363; M.T. Zakrewski, 13,314; Accounts under \$8,000—2,975,187.

Other Payments (\$487,060,331)

Materials, Supplies, etc. (\$190,226,853):

A and F Industries, 69,392; Acme Building and Construction Ltd., 13,835,021; Acres International Limited, 63,543; Adam C. Plackett, 44,724; Adnet Information System, 218,084; Advance Planning and Communications, 71,583; Agriculture Research Institute of Ontario, 50,000; Ainley and Associates Ltd., 457,410; Ainsworth Electric Co. Ltd., 99,379; A.J. Robinson and

Associates Inc., 140,677; Alcan Chemicals, 676,902; All Seating Corp., 143,830; AMJ Campbell Van Lines, 47,462; AMKO Systems Inc., 61,820; Anachemia Chemicals Canada Inc., 169,322; Anchor Textiles, 50,789; Ani-Mat Inc., 1,096,750; Anthrafilter Media and Coal Ltd., 486,990; Apogee Research International, 49,749; Aquablast Corp., 62,780; Aquatic Sciences Inc., 106,467; The Ara Group Inc., 58,795; Arthur PUC, 61,139; Asdor Limited, 69,354; Associated Engineering (Ontario) Ltd., 923,104; The Atikokan Hydro Electric Commission, 129,381; Atomic Energy of Canada Ltd., 145,134; AWT Air and Water Technologies, 228,279;

- B.A.R. Environmental, 51,391; Babbco Offices Services Ltd., 106,952; Barber-Ellis Fine Papers, 81,911; Barker Terp Gibson Ltd., 66,740; BAS Laboratories Ltd., 290,343; Basic Chemicals Ltd., 111,590; Baxter Corp., 131,545; Beak Consultants Ltd., 407,402; Beaver Engineering Limited, 52,081; Belanger Construction Ltd., 1,319,142; Bell Canada, 1,573,682; Belleville Public Utilities Commission, 300,083; Bennett Mechanical Installations, 3,242,717; Big Bear Service Inc., 120,983; Bird and Hale Ltd., 165,522; Blastco Corporation, 189,395; Bluewater Sanitation, 53,807; Bobcaygeon Hydro, 76,162; Bondar-Clegg and Co. Ltd., 478,303; Bonfield Construction Company Ltd., 2,122,755; Bowdens Information Services Ltd., 93,155; Bradford West Gwillimbury, 137,804; Brampton, Hydro-Electric and Water Commission, 770,377; Brantford PUC, 502,627; Brian Controls, 62,318; Brown and Huston Ltd., 280,264; The Budd Company, 196,575; Bull HN Information Systems Ltd., 70,306; Burns International Security, 89,137;
- Caledon Laboratories Ltd., 92,908; Cambridge and North Dumfries Hydro Electric Commission, 404,091; Canada Colors and Chemicals Ltd., 59,574; Canada Post Corporation, 128,171; Canada Valve, 51,587; Canadian Blower/Canada Pumps Limited, 48,772; Canadian Council of Ministers of the Environment, 746,513; Canadian Environmental Law Research Foundation, 68,761; Canadian Environmental Technology, 105,218; Canadian Home and Renovation Team Inc., 120,955; Canadian Institute for Research in Atmospheric Chemistry, 143,795; Canadian Oxygen Ltd., 51,881; Canadian Printco Limited, 179,309; Can-Aq Enterprises Ltd., 44,800; Canebsco Subscription Services Ltd., 77,695; Canviro Consultants Ltd., 97,596; Caravan Stage Society, 51,660; Carleton Place Hydro, 121,286; Carmen Contracting, 288,142; Carscallen, Reinhart, Mathany, Nagle, 53,919; Cayuga Construction and Materials Ltd., 108,317; C.C. Parker Consultants Ltd., 54,978; CD Nova-Tech Inc., 96,066; CD Snell and Associates, 49,972; Cellnet Canada, 52,041; Centra Gas Ontario Ltd., 236,052; Chapleau Hydro Electric Commission, 84,248; Crisholm Fleming and Associates, 193,618; Chromatographic Specialties Inc., 69,145; CH2M Hill Engineering Ltd., 60,377; Cisco Systems Canada Inc., 69,110; Citipol Security Services Inc., 236,193; Colgate-Palmolive Canada Inc., 205,069; Computer Talk Technology Inc., 94,326; Compendium Design, 144,507; Compugen Systems Ltd., 268,275; Computerland, 85,427; Concord Environmental, 80,044; Confederation College of Applies Arts and Technology, 172,512; Consumers' Gas System, 499,114; Coopers and Lybrand Consulting Group, 106,690; Coulson and Associates Limited, 95,540; Coulter Electronics of Canada Ltd., 75,006; Courseware Solutions Inc., 143,532; Credit Valley Conservation Authority, 133,760; Crossby Insulations (London) Ltd., 57,194; Crowntek Business Centres, 139,479; Culligan (West Toronto) Limited, 236,901; Cumming Cockburn Limited, 97,668; Curtis Products Ltd., 99,413; CW Environmental Consulting Inc., 160,044;
- D'Amore Construction (Windsor) Ltd., 1,092,308; Dale and Company, 169,091; DAR Computer Maintenance, 154,541; Datafile, 160,983; Dell Computer Corp., 93,317; Delta Web, 90,717; Dennis Netherton Engineering, 180,000; D.E. Schmidtmeyer, 57,875; Deseronto PUC, 72,909; Digital Equipment of Canada Inc., 169,150; Dionex Canada, 200,372; Direct Dial/Connectivity Plus, 47,585; Dorado Systems Corporation, 47,794; Dresdon PUC, 78,547; Dunnville Hydro Electric Commission, 76,031;
- Eaglebrook Environmental Corp., 1,937,408; Ecologistics Ltd., 59,023; Eimco Process Equipment, 550,141; Electro Sonic Inc., 51,710; The Elm Street Computer Terminal Inc., 54,463; Elmara Construction Co. Ltd., 313,218; Empire Paving Ltd., 1,558,250; Emsco Ltd., 48,527; Ensco

Environmental Services, 5,291,933; Environment Canada, 436,560; Environment Canada, Conservation and Protection, 57,700; Enviroclean, 58,609; Envirocan, 46,798; Ernst and Young Consulting, 61,793; Essex Region Conservation Authority, 61,909; Esso Petroleum Canada, 49,744; Eugene Craig Septic Service Ltd., 55,659; The Exhibit Store, 113,613;

- Facca Construction Inc., 228,798; Fallmont Farms, 105,816; Farr and Associates Reporting Inc., 227,703; Fergus PUC, 101,432; F.H. Schaedlich Consulting Ltd., 335,117; Fisher Scientific Co. Ltd., 356,389; Fleck, Sartor, Gray and Bruce, 135,000; Fleet-Chrysler Canada Ltd., 412,030; Flow-Kleen Technology, 132,415; Flygt Canada Ltd., 416,563; FMC of Canada Ltd., 328,352; Township of Foley, 96,152; Folio Instruments, 55,472; Ford Motor Company of Canada Ltd., 212,137; Frankford Hydro Electric Commission, 62,313; Fraser and Beatty, 171,320; Fryston Canada Inc., 107,776;
- G and H Graphics, 129,599; G.L. and V. Ontario, 196,691; Gartner Lee Ltd., 77,132; General Motors of Canada Ltd., 266,234; General Chemical Canada Ltd., 1,852,728; Genest Murray Desbrisay Lamek, 334,333; Geo-Logic Inc., 249,809; Geo. Turcotte and Sons Ltd., 60,708; Gibson Welding, 52,693; Gladwin Canada Inc., 50,608; Global Upholstery Co. Inc., 59,707; Golder Associates Ltd., 55,867; Gore and Storrie Ltd., 1,927,421; Goulds Pumps Canada Inc., 68,498; Grand and Toy Ltd., 100,374; The Green Group, 44,146; Greenwood Contracting Ltd., 889,709; Greey Lightnin, 103,578; County of Grey, 725,121; Grow-Rich Inc., 498,843; G.T. Wood Co. Ltd., 46,084; Guillevin International Inc., 120,981;
- H and M Trucks, 95,054; Haldimand Hydro Electric Commission, 124,089; Regional Municipality of Haldimand-Norfolk, 217,422; Regional Municipality of Halton, 280,562; Hardy Stevenson and Associates, 75,620; Hatch Associates Ltd., 88,798; Hathaway Promac Inc., 59,105; Hawkesbury Hydro, 86,182; The Hearn Kelly Printing Co. Ltd., 45,702; Hearst PUC, 105,101; Heath Consultants Ltd., 101,150; Hewlett Packard Ltd., 370,693; Horizon Construction Services, 73,560; Hoskin Scientific Ltd., 49,261; H.R. Doornekamp Construction Ltd., 54,855; County of Huron, 62,533; Huron-Middlesex Engineering Ltd., 106,903; Region of Huronia Septic Service Ltd., 55,342; H. Wellwood and Sons Ltd., 54,156;
- Infonet Computer Sciences Canada, 435,736; Infostream Cables and Systems Ltd., 278,648; Ingersoll PUC, 97,652; Inter-City Papers Ltd., 100,864; Intera Kenting, 53,759;
- Jamesview Builders and Electrical, 89,011; Jandersam Enterprises Ltd., 80,602; Jerdar Enterprises, 95,327; Jeschem, 86,501; Joe Regier Painting, 85,472; John Crane Canada Inc., 44,448; Johns Scientific, 151,247; Johnson Controls Ltd., 50,947; Johnson and Higgins Willis Faber Ltd., 266,415; Johnson Septic Service Ltd., 48,767; Johnstone/Adams Graphics Inc., 63,645;
- Kapuskasing PUC, 83,710; Town of Kapuskasing, 72,205; Kel Research Corporation, 117,528; Kenaiden Contracting Ltd., 10,381,042; Town of Kenora, 87,085; Villate of Killaloe, 186,324; Township of Kingston, 112,657; Kitchener-Wilmot Hydro Electric Commission, 524,322; Knoll North American Corp., 2,222,465; Knox Martin Kretch Ltd., 359,451; Kodak Canada Inc., 75,953; Kol Vox Incorporated, 102,285; Kon Mag Ltd., 1,860,515; Kostuch Engineering Ltd., 52,036; Kwi Construction, 421,879;
- Lafontaine, Cowie, Buratto and Associates Ltd., 997,446; Laidlaw Waste Systems Ltd., 108,964; Laidlaw Environmental Services Ltd., 271,934; Lake Simcoe Region Conservation Authority, 120,107; Lakehead University, 512,801; County of Lambton, 128,788; The LAN Shoppe, 230,635; County of Lanark, 148,651; Leautec Chemical Production and Services Ltd., 45,186; Levitt-Safety Ltd., 870,012; Lindquist, Avey, MacDonald, Baskerville, 119,608; Liqui-Force Services, 95,714; Lotto Sanitation, 128,973; Lower Thames Valley Conservation Authority, 57,958; Lura Group, 103,892;
- MacLaren Engineers Inc., 79,860; MacLaren Plansearch Inc., 89,748; MacLean Hunter Communication Inc., 45,041; Macviro Consultants Inc., 189,234; Malyon Excavation Ltd.,

65,652; Mann Testing Laboratories Ltd., 247,068; Maple Engineering and Construction Co. Ltd., 2,771,970; Marie Lawrentiw and Associates, 76,580; Markdale Hydro System, 46,080; Village of Markdale, 88,139; Town of Markham, 80,000; Marsh Engineering Ltd., 175,407; Marshall Macklin Monaghan, 485,829; Marshell Fenn Ltd., 44,234; Master Solution Software Inc., 70,650; Matheson Gas Products Canada Inc., 46,250; Matthews Contracting Inc., 1,453,360; MAWSA Inc., 90,504; McCaustlin Installation Inc., 136,568; McLaren Press Ltd., 74.940; Meaford P.U.C., 65,866; Media Buying Sevices Ltd., 1,391,515; Medigas Limited. 209,370; The Mep Company, 76,667; Merlan Scientific Ltd., 105,633; Merley Chains Ltd., 119,608; Metcon Sales and Engineering Ltd., 57,564; Municipality of Metro Toronto, 87,757; Metroland Printing, 44,952; Metropolitan Office Electronics Ltd., 79,678; Metropolitan Toronto and Region Conservation Authority, 319,372; Metropol Security, 278,568; Micro Mart, 373,389; Micro Market, 104,369; Milltronics Ltd., 90,026; Misco Mulders Inspection Services Co. Ltd., 62,062; Mississauga Electrical Supply Co., 53,505; Mississauga Hydro, 9,236,466; Mississippi Valley Conservation Authority, 50,060; City of Mississauga, 133,532; Mitchell Construction Limited, 2,309,948; M.M. Dillon Ltd., 2,952,746; Moira River Conservation Authority, 65,372; Monteith Ingram Graham Lid., 63,992; Motorola Limited, 52,117; Mr. Pick-Up Waste Disposal, 132,380; District Municipality of Muskoka, 567,142; MWR and Associates, 67,296;

- Nadeco Limited, 1,900,630; Nalco Canada Inc., 59,206; Nanticoke Hydro Electric Commission, 69,304; Napanee Region Conservation Authority, 77,117; Napier-Reid Ltd., 58,918; Network Construction and Machine, 109,536; New Tecumseth Hydro Electric Commission, 92,874; Nicholson's Waste Haulage, 241,691; North Bay Hydro Electric Commission, 206,009; City of North York, 125,000; Norstan Canada Inc., 249,943; North Bay Plaza Ltd., 174,859; County of Northumberland, 47,512;
- OE Inc., 264,605; Ogma Consulting Corporation, 50,905; Ontario Environmental Network, 82,917; Ontario Environmental Training Consortium, 273,708; Ontario Hydro, 8,697,874; Orangeville Hydro, 173,851; Town of Orangeville, 70,065; Ortech International, 568,683; Owens-Illinois Inc., 76,209; Owen Sound PUC, 68,999;
- Paracel Laboratories Ltd., 44,905; Paris PUC, 60,661; Parry Sound PUC, 88,143; Patriot Computer Corp., 319,020; Paul Wisner and Associates, 51,671; Peacock Incorporated, 58,549; Regional Municipality of Peel, 157,963; The Peel Board of Education, 94,958; City of Pembroke, 68,138; Perkin-Elmer (Canada) Ltd., 79,516; Perrynoyd Inc., 74,370; County of Peterborough, 74,735; Petro-Canada, 124,867; Petrolia PUC, 49,810; Phyto-Tec Group, 83,573; Pitney Bowes, 159,976; P.M. Carter and Co. Ltd., 252,855; Point Edward PUC, 67,332; Price Waterhouse, 204,208; Priestap Electric Ltd., 344,434; Primax Business World, 95,504; Pro-Art Graphics Ltd., 208,157; The Proctor and Redfern Group, 3,248,953; Pronto Reproductions, 88,640; Township of Proton, 122,382; Pulse Instrumentation Ltd., 57,801; Purolator Courier Ltd., 287,396;

Quantech Electrical Contractors Ltd., 1,979,426;

- R.M.R.S. Systems, 193,600; Raisin Region Conservation Authority, 124,458; RDP Fulfillment Corporation, 328,323; Receiver General for Canada, 1,238,314; Recycling Development Corporation of Canada, 128,528; Reed Stenhouse Limited, 418,804; Reid and Associates Limited, 195,634; Renfrew Hydro Electric Commission, 60,023; Resource Integration Systems Ltd., 163,013; R.E. Winter Associates Ltd., 69,217; Robsystems, 57,050; Rockland Hydro, 87,201; Roto-Rooter Sewer Service, 104,665; Rowan Williams Davies and Irwin Inc., 65,739; Runnalls Plumbing and Industrial Supplies Ltd., 46,128; R.V. Anderson Associates Ltd., 461,093; Ryan MacDonald Edwards Advertising, 280,001;
- Safety Supply Canada, 59,840; Santos Kaufman Henderson, 66,673; Sarnia Hydro, 952,774; Sault Ste. Marie PUC, 389,302; Sault and District Personnel Services, 46,131; Savin Canada Inc., 136,423; Schwing Canada Inc., 490,493; Science Applications International Corp., 78,412; Sciex Inc., 139,597; Scott and Aylen, 175,483; SCP Ltd., 172,516; Sealtec Concrete

Restorations Inc., 195,222; Senes Consultants Limited, 114,141; Sewer Matic Drain Service Ltd., 70,093; Shell Canada Products Ltd., 148,580; Sherway Contracting (Windsor) Ltd., 1,519,653; Siemens Electric Ltd., 161,907; Simcoe Engineering Group Ltd., 252,244; Simcoe Hydro Electric Commission, 161,671; County of Simcoe, 198,888; Smith's Plumbing Service, 193,634; Soft Probe Computing Services, 63,901; Sprint Computer Services, 84,145; City of St. Catharines, 152,405; St. Mary's PUC, 91,374; Stanchem, 1,312,911; State Contractors Inc., 3,456,462; Sternson Limited, 62,383; Storgaard and Associates, 76,814; United Counties of Stormont, Dundas and Glengarry, 122,473; Stratford PUC, 101,151; Town of Sturgeon Falls, 65,885; Sulzer Canada Inc., 46,980; Summa Engineering Ltd., 162,426; Sutherland and Schultz, 52,337; Systems Plus, 310,031;

Tarandus Associates Ltd., 100,363; Taylor Woodrow Canada Ltd., 1,814,928; Tech-Tra Services Engineering Ltd., 181,501; Technology Transfer, 86,359; Tekran Inc., 241,951; Temple Scott Associates Inc., 144,009; Terratec, 93,840; Thermo Jarrell Ash (Canada) Ltd., 383,959; Thomas Waste Management Ltd., 460,993; Thorburn Penny Limited, 78,315; Thorn Press Ltd., 320,389; Thornbury PUC, 195,037; Thunder Bay Chemicals Ltd., 293,695; Tillsonburg PUC, 84,362; Tombe Construction Ltd., 47,880; Toshiba of Canada Limited, 141,043; Trent University, 136,722; Trenton PUC, 260,395; City of Trenton, 104,159; Tri Plan Inc., 235,195; Triathlon Vehicle Leasing, 1,959,093; Trojan Security and Investigation Services, 46,588; Trow Consulting Engineers Ltd., 172,936; Trow, Dames and Moore, 102,182; Village of Tweed, 50,033;

University of Guelph, 60,064; University of Toronto, 59,132; University of Waterloo, 493,122; Union Gas Ltd., 198,678 Upper Thames River Conservation Authority, 263,429; Urban Dimensions Group Inc., 50,680;

V and L Enterprises, 70,141; V.H.B. Research and Consulting Inc., 157,525; Van Waters and Rogers Ltd., 181,692; Van-Con General Contractors Ltd., 298,819; Vanzwol Enterprises Inc., 131,876; Varamae Construction Limited, 459,836; Varian Canada Inc., 197,491; VG Instruments, 54,957; Victoria Harbour Hydro Electric Commission, 64,931; County of Victoria, 72,128; Victor Pierobon Consultants Ltd., 162,436; Vince Ferro Construction Ltd., 1,901,396; VWR Scientific Inc., 239,387;

Walker Laboratories, 163,842; Wallaceburg Hydro Electric Commission, 103,262; Wallaceburg Water Commission, 64,471; Wallace and Tiernan, 230,760; Warden Construction Co., 48,592; Wasaga Beach Hydro Electric Commission, 115,929; W.A. Stephenson Mechanical Contractors Ltd., 61,271; Waterloo North Hydro Electric Commission, 404,942; Regional Municipality of Waterloo, 60,787; Webcom Limited, 47,923; The Weldinghouse Inc., 44,909; Wells Communication, 52,800; Township of West Lincoln, 281,395; Westburne Central Supply Ltd., 61,916; Westburne—Nedco Division, 97,651; Township of West Hawkesbury, 68,910; Westinghouse Canada Inc., 143,690; Wheatley PUC, 70,865; William Edwards Advertising, 44,121; Township of Wilmot, 75,721; Windsor Factory Supply Ltd., 50,357; Wye Marsh Wildlife Centre, 189,999;

Xerox of Canada Ltd., 598,622;

Y.M.C.A. Geneva Park Conference Centre, 56,620;

Zenon Environmental Enterprises Inc., 306,849; ZM Associates, 73,059;

340480 Ontario Ltd., 65,272; 617963 Ontario Inc., 214,487; 953543 Ontario Ltd., 573,272;

Accounts under \$44,000—37,231,826.

Less: Recoveries from Other Ministries (\$186,961): Skills Development, 186,961.

Less: Provincial Subsidies to Municipalities Qualifying for Assistance on 1992/93 disbursements (\$17,280,886):

Provincial Subsidies on 1992/93 disbursements, 17,280,886.

Grants, Subsidies, etc. (\$296,833,478):

Payments to Health Units under the Environment Protection Act VIII: (\$5,898,302):

Durham, 151,145; Eastern Ontario, 377,789; Haldimand-Norfolk, 157,283; Haliburton-Kawartha-Pine Ridge, 428,911; Hamilton-Wentworth, 195,247; Kent-Chatham, 118,442; Kingston, Frontenac and Lennox, 233,999; Leeds-Grenville and Lanark, 389,976; Northwestern, 132,456; Perth, 121,847; Peterborough, 202,381; Porcupine, 157,304; Renfrew, 230,126; Simcoe, 586,773; Sudbury, 250,527; Thunder Bay,170,364; Wellington-Dufferin-Guelph, 174,756; York, 207,594; Institute for Social Impact, 457,108; Accounts under \$109,000—1,154,274.

Payments to Municipalities Qualifying for Assistance-Municipal Projects (\$123,344,635):

Metropolitan, Regional and District Municipalities (\$33,090,715):

Durham, 695,489; Haldimand-Norfolk, 3,925,616; Halton, 391,310; Metro Toronto, 2,858,375; Muskoka, 7,326,228; Niagara, 269,438; Ottawa-Carleton, 15,887,807; Sudbury, 841,150; Waterloo, 895,302.

Cities (\$6,755,944):

Barrie, 303,942; London, 215,218; Pembroke, 140,645; Sarnia, 120,607; Thunder Bay, 3,435,675; Windsor, 2,539,857.

County (\$1,500,584): Oxford, 1,500,584.

Towns (\$25,450,849):

Alliston, Beeton, Tecumseth and Tottenham, 916,415; Almonte, 1,881,741; Bruce Mines, 645,589; Campbellford, 113,539; Carleton Place, 284,087; Clinton, 1,342,323; Cobalt, 1,267,658; Fergus, 158,694; Hanover, 391,493; Hearst, 229,459; Iroquois Falls, 178,922; Kenora, 140,686; Kingsville, 132,896; Listowel, 2,500,000; Mattawa, 1,999,510; New Liskeard, 110,639; New Tecumseth, 1,230,499; Port Hope, 146,900; Seaforth, 1,395,625; Sioux Lookout, 2,172,723; Smooth Rock Falls, 1,116,636; Southampton, 613,625; St. Marys, 302,485; Wallaceburg, 868,094; Westminister, 648,233; Wiarton, 3,582,382; Wingham, 1,079,996.

Townships (\$25,119,464):

Ameliasburgh, 241,382; Armstrong, 835,177; Bexley, 3,786,349; Black River-Matheson, 200,906; Cambridge, 252,300; Chapleau, 282.505: Chapple. 219,579; Clarence, 235,990; Colchester South, Charlottenburgh. Edwardsburgh, 342,609; Ernestown, 333,924; Essa, 156,906; Euphrasia, 228,950; Faraday, 239,529; Golden, 1,002,766; Hamilton, 115,512; Howland, 691,259; James, 800,219; Lancaster, 266,136; London, 178,654; Manitouwadge, 924,183; Manvers, 186,457; Mariposa, 224,732; McDougall, 158,108; Moore, 170,708; North Plantagenet, 335,688; Opasatika, 1,216,221; Osnabruck, 380,263; Percy, 958,876; Petawawa, 772,885; Plympton, 238,429; Plummer Additional, 492,674; Russell, 393,289; Sidney, 3,305,115; South Fredericksburgh, 881,347; St. Joseph, 1,399,434; Tay, 231,172; Tilbury North, 323,373; Val Rita-Harty, 344,982; Wellesley, 110,937; West Carleton, 511,980.

Villages (\$19,730,008):

Arthur, 414,408; Bath, 162,775; Beachburg, 983,255; Bloomfield, 217,299; Cardinal, 117,203; Chalk River, 208,650; Cobden, 489,737; Eganville, 409,629; Elmvale, 882,566; Erin, 394,413; Flesherton, 188,914; Frankford, 2,295,941; Havelock, 275,413; Hilton Beach, 882,445; Lakefield, 116,053; Lucan, 4,027,776; Lucknow,

615,350; Paisley, 775,098; Petawawa, 646,135; Point Edward, 1,862,409; Ripley, 452,000; Wheatley, 3,034,965; Winchester, 277,574.

Improvement District (\$109,261): Gauthier, 109,261.

Local Service Boards (\$2,588,159):

Argyle, 128,955; Clifford, 199,413; Dundas, 160,936; Killaloe, 211,593; Moosonee, 146,716; Napanee, 130,049; Tosorontio, 123,508; Vankleek Hill, 110,941; West Lorne, 1,376,048.

Public Utilities Commissions (\$3,850,037): Clinton, 878,299; Gananoque, 2,195,545; Norwich, 619,559; Zorra, 156,634.

Ministry (\$1,107,898): Transportation, 1,107,898.

Accounts under \$109,000-4,041,716.

Payments to Municipalities Qualifying for Assistance-Provincial Projects (\$17,284,248): Regional Municipalities (\$7,876,066): Peel, 4,931,380; York, 2,944,686.

City (\$189,943): London, 189,943.

Counties (\$4,146,906): Elgin, 493,419; Essex, 2,787,005; Lambton, 866,482.

Towns (\$1,957,046): New Tecumseth, 166,284; Thornbury, 1,790,762.

Townships (\$1,506,122): Sandwich West, 227,611; Temagami, 1,278,511.

Village (\$1,045,407): Victoria Harbour, 1,045,407.

Accounts under \$109,000-562,758.

Infrastructure Planning Studies (\$2,863,973): Regional and District Municipalities (\$814,365):

Niagara, 505,620; Peel, 123,649; Sudbury, 185,096.

Cities (\$647,826): Cambridge, 144,159; Nepean, 326,609; Niagara Falls, 177,058.

Town (\$139,745): Markham, 139,745.

Public Utility Commission (\$239,854): London, 239,854.

Accounts under \$109,000-1,022,183.

Infrastructure Rehabilitation (\$7,416,322):

Regional and District Municipalities (\$1,786,142):

Halton, 176,576; Hamilton-Wentworth, 183,569; Ottawa-Carlton, 832,697; Peel, 264,834; Sudbury, 328,466.

Cities (\$3,196,249):

Barrie, 226,249; Cornwall, 114,259; Etobicoke, 179,698; Nepean, 127,159; Niagara Falls, 119,768; North Bay, 111,435; Ottawa, 948,514; Toronto, 1,166,086; Windsor, 203,081.

Towns (\$324,104):

Campbellford, 194,454; Newmarket, 129,650.

Townships (\$374,660):

Mersea, 146,493; Moore, 228,167.

Public Utility Commission (\$155,579):

Peterborough, 155,579.

Accounts under \$109,000—1,579,588.

Regional Priorities (\$3,019,309):

Towns (\$1,417,087):

Blind River, 112,500; Cobalt, 312,755; Kirkland Lake, 165,109; Mattawa, 419,525; New Liskeard, 157,198; Sioux Lookout, 250,000.

Townships (\$368,424):

Manitouwadge, 200,000; St. Joseph, 168,424.

Local Service Boards (\$237,615):

Moose Factory Island, 237,615.

Accounts under \$109,000—996,183.

Less: Recoveries from Other Ministries (\$3,019,309):

Northern Development and Mines, 3,019,309.

Capital Grants for Waste Treatment/Disposal and 3R's—Reduction, Reuse and Recycling (\$41,876,232):

Corporations (\$7,457,848):

Association of Municipalities of Ontario, 170,067; Beaumen Industries, 373,399; Centre and South Hastings Waste Management Board, 539,853; Custom Cryogenic Grinding Corp., 178,714; Essex Region Conservation Authority, 202,665; Fibre Resource Recovery Corporation, 258,417; Gagnon and Son Enterprise, 121,464; Harbourfront Recycling Inc., 369,064; Knowaste Technologies Inc., 201,977; MacMillan Bloedell, 2,677,572; Mastico Industries Limited, 278,617; National Rubber Company Inc., 173,280; Phoenix Fibreglass Inc., 135,755; Resource Plastics Corp., 421,422; South Simcoe Waste Management Steering Committee, 192,885; Thermofriction Waste Recycling Inc., 710,750; Waterloo County Board of Education, 306,000; Wellington Recycling Group Association, 145,947.

Metropolitan and Regional Municipalities (\$11,677,067):

Metro Toronto, 3,039,694; Durham, 402,246; Haldimand-Norfolk, 359,948; Halton, 3,171,927; Hamilton-Wentworth, 338,584; Ottawa-Carleton, 726,200; Peel, 496,785; Sudbury, 213,050; Waterloo, 2,928,633.

MINISTRY OF THE ENVIRONMENT — Continued

Cities (\$7,754,101):

Brockville, 693,972; Cornwall, 135,167; Guelph, 315,499; London, 120,416; Mississauga, 1,377,141; Niagara Falls, 385,443; North Bay, 614,383; Ottawa, 362,055; Owen Sound, 326,585; Peterborough, 1,931,528; Sault Ste. Marie, 396,544; Thunder Bay, 249,521; Toronto, 845,847.

Counties (\$2,276,678):

Essex, 804,438; Lambton, 711,221; Northumberland, 647,195; Peterborough, 113,824.

Towns (\$1,250,907):

Bracebridge, 113,679; Cobourg, 240,127; Grimsby, 142,740; Hearst, 110,751; Kenora, 123,201; Kincardine, 123,030; Markham, 110,392; Meaford, 113,228; St. Mary's, 173,759.

Townships (\$1,095,715):

Augusta, 215,201; Charlottenburgh, 444,064; Edwardsburgh, 111,269; Larder Lake, 170,720; Muskoka Lakes, 154,461.

Village (\$269,700):

Hensall, 269,700.

Local Service Board (\$865,423):

Simcoe, 865,423.

Accounts under \$109,000-9,228,793.

Grants for Municipal Recycling Support (\$27,031,155):

Corporations (\$5,661,468):

Bluewater Recycling Association, 378,465; Center and South Hastings Waste, 991,708; Essex Region Conservation Authority, 1,369,270; Northumberland Recycling, 458,571; Ontario Northwest Recycling Association, 259,582; Scott's Plains Recycling Inc., 421,122; Renfrew South Recyclers Association, 237,293; Victoria Recycling Association, 164,230; Wellington Recycling Group Association, 174,656; Kingston Area Recycling Corporation, 560,206; Pembroke and Area Waste Management Board, 646,365.

Metropolitan and Regional Municipalities (\$9,258,129):

Durham, 1,575,822; Haldimand-Norfolk, 656,654; Halton, 1,242,083; Hamilton-Wentworth, 1,718,362; Metro Toronto, 2,253,509; Sudbury, 671,273; Waterloo, 1,140,426.

Cities (\$4,814,164);

Barrie, 135,194; Brampton, 692,135; Brantford, 241,239; Cornwall, 185,472; Guelph, 1,090,378; Kanata, 154,260; Kitchener, 241,957; London, 536,200; Niagara Falls, 172,370; North Bay, 232,990; Sault Ste. Marie, 418,707; Toronto, 713,262.

Counties (\$943,602):

Lanark, 241,720; Northumberland, 250,418; Peterborough, 328,853; Prince Edward, 122,611.

Towns (\$2,391,550):

Alexandria, 192,681; Aurora, 158,676; Caledon, 216,843; Collingwood, 170,780; Lindsay, 193,283; Markham, 1,250,356; Richmond Hill, 208,931.

Township (\$119,956):

King, 119,956.

MINISTRY OF THE ENVIRONMENT — Continued

Local Service Board (\$122,528): Cumberland, 122,528.

Ministry (\$292,355): Energy, 292,355.

Accounts under \$109,000-3,427,403.

Municipalities Qualifying for assistance: Beaches Restoration (\$22,028,698):

Corporations (\$3,816,918):

Ausable-Bayfield Conservation Authority, 952,834; Grand River Conservation Authority, 468,670; Halton Conservation Authority, 271,496; Lake Simcoe Conservation Authority, 176,807; Maitland Conservation Authority, 1,039,218; Rideau Conservation Authority, 263,888; Saugeen River Conservation Authority, 120,173; Upper Thames River Conservation Authority, 523,832.

Metropolitan and Regional Municipalities (\$11,588,548):

Hamilton-Wentworth, 3,081,850; Metro Toronto, 2,321,062; Muskoka, 5,326,692; Niagara, 858.944.

Cities (\$1,928,106):

Chatham, 898,469; Kingston, 127,000; Nepean, 357,818; St. Catharines, 339,120; Windsor, 205,699.

Towns (\$3,229,152):

Arnprior, 118,348; Campbellford, 167,692; New Liskeard, 549,721; Port Elgin, 139,400; Smith Falls, 2,253,991.

Township (\$122,702):

Charlottenburgh, 122,702.

Accounts under \$109,000-1,343,272.

Municipal Reduction/Reuse Grants (\$643,400):

Metropolitan and Regional Municipalities (\$360,084): Metro Toronto, 181,892; Waterloo, 178,192.

Accounts under \$109,000-283,316.

Grants to the Ontario Waste Exchange Program (\$97,000):

Accounts under \$109,000-97,000.

Grants to the Recycling Council of Ontario (\$454,861):

Recycling Council of Ontario, 454,861.

Grants for Industrial 3R's-Reduction, Reuse and Recycling (\$3,570,723): Toronto Home Builders, 143,777; National Rubber, 1,375,308.

Accounts under \$109,000-2,051,638.

Grant to the Canadian Waste Material Exchange (\$25,000): Accounts under \$109,000—25,000.

Grant to the Conservation Council of Ontario (\$21,000): Accounts under \$109,000—21,000.

MINISTRY OF THE ENVIRONMENT — Continued

Household Hazardous Waste Collection Grants (\$807,583): Accounts under \$109.000—807.583.

Grant to the Association of Municipal Recycling Co-ordinators (\$320,084): Association of Municipal Recycling Co-ordinators, 123,585.

Accounts under \$109,000-196,499.

Grants to the Environmental Youth Corps. (\$10,150,117):

Agriculture and Food, 260,544; Natural Resources, 6,664,916; Northern Development and Mines, 244,451; Tourism and Recreation, 467,785.

Accounts under \$109,000-2,512,421.

Grants to Canadian Environmental Law Association (\$50,000): Accounts under \$109,000—50,000.

Grant to Pollution Probe (\$50,000):
Accounts under \$109,000—50,000.

Grant to the Dorset Laboratory Daycare and Learning Centre (\$5,000): Accounts under \$109,000—5,000.

Grants for Excellence in Research Awards (\$5,000): Accounts under \$109,000—5,000.

Grants to the Ontario Federation of Anglers and Hunters (\$75,000): Accounts under \$109,000—75,000.

Grants for Environmental and Health Protection Research (\$3,067,954):

Universities (\$2,416,667):

McGill, 218,500; Guelph, 1,043,498; Toronto, 174,850; Waterloo, 390,323; York, 589,496.

Accounts under \$109,000-651,287.

Grants to Universities for Post Doctoral Fellowships (\$93,000): Accounts under \$109,000—93,000.

Grants for Public Environmental Educational Projects and Conferences (\$732,662): Accounts under \$109,000—732,662.

Grants for Applied Pollution Prevention Research (\$4,650,513):

Dearborn Chemical Co., 112,249; ELI ECO Laboratories Inc., 500,000; Halozone Recycling Inc., 305,189; Nutech Environmental, 140,728; Proactive Recycling Inc., 125,861; Prosep Technologies, 211,685; Shred-Tech Ltd., 255,000; Stake Technology Ltd., 125,123; Tallon Metal Technologies Inc., 357,415; Turbotak Technologies Inc., 398,440; Unisearch Associates Inc., 200,632; University of Waterloo, 672,127; Waste Water Technology Centre, 201,514; Zenon Environmental Inc., 264,154.

Accounts under \$109,000—780,396.

Grants to the Ninety-Nine Operation Skywatch (\$7,500): Accounts under \$109.000—7.500.


Grants to the Ontario Municipal Engineers Association (\$65,000): Accounts under \$109,000—65,000.

MINISTRY OF THE ENVIRONMENT — Continued
Grants to the Environmental Training Consortium (\$170,000): Environmental Training Consortium, 170,000.
Grants for Intervenor Funding (\$412,075): Ontario Federation of Anglers and Hunters, 146,079.
Accounts under \$109,000—265,996.
Less: Recoveries from Other Ministries (\$195,094): Natural Resources, 195,094.
Grants for Coal Tar Site Investigation (\$128,269): Accounts under \$109,000—128,269.
Grants for Pesticides Research (\$386,100): University of Guelph, 269,600.
Accounts under \$109,000—116,500.
Grant to Ontario Environmental Network (\$50,000): Accounts under \$109,000—50,000.
Grants for Compensation Payments under Part IX the <i>Environmental Act</i> (\$179,860): Case Corporation, 114,997.
Accounts under \$109,000—64,863.
Grants for the Niagara Escarpment (\$2,500,000): The Ontario Heritage Foundation, 2,500,000.
Grant to the Regional Municipality of Waterloo (\$6,672,034): Regional Municipality of Waterloo, 6,672,034.
Grant to Royal Commission on the Future of the Toronto Waterfront (\$1,995,272): Royal Commission on the Future of the Toronto Waterfront, 1,995,272.
Transfer Payments—Ontario Waste Management Corporation (\$12,100,000): Ontario Waste Management Corporation, 12,100,000.
Less: Recoveries from Other Ministries (\$200,000): Government Services, 200,000.
Total Other Payments
Statutory (\$51,365)
Minister's Salary (\$31,749)
Hon. C.J. (Bud) Wildman February 3, 1993 to March 31, 1993 4,958 Hon. Ruth Grier April 1, 1992 to February 2, 1993 26,791
Parliamentary Assistant's Salary (\$19,616)
Irene Mathyssen April 1,1992 to March 31, 1993 9,808 Bob Huget February 3, 1993 to March 31, 1993 Nil Wayne Lessard February 24, 1993 to March 31, 1993 967 Anthony Perruzza September 23, 1992 to February 23, 1993 4,155 Larry O'Connor April 1, 1992 to September 22, 1992 4,686

MINISTRY OF THE ENVIRONMENT — Concluded

Summary of Expenditure

Total Expenditure. Ministry of the Environment		\$670,657,641
Statutory		670,606,276 51,365
Other Payments	487,060,331	
Travelling Expense	3,812,350	
Employee Benefits	26,360,061	
Salaries and Wages	153,373,534	
Voted		



MINISTRY OF FINANCIAL INSTITUTIONS

Hon. Floyd Laughren, Minister Hon. Brad Ward, Minister Hon. Brian Charlton, Minister

DETAILS OF EXPENDITURE

Voted

Salaries and Wages (\$34,261,565)

Temporary Help Services (\$761,779):

Linda Kaye and Assoc. Inc., 51,894; Management Board, 88,222; Manpower Temporary Services, 89,358; Personnel Opportunities Ltd., 71,310; Pinstripe Personnel Inc., 92,052; Quest Consultants, 59,771; Templus, 69,119; Yonne A. Carroll Inc., 93,310; Accounts under \$44,000—146,743.

Payments to Other Ministries/Agencies (\$608,563):

Skills Development, 65,853; Solicitor General, 114,222; Treasury and Economics, 92,136; Workers' Compensation Board, 78,804; Accounts under \$44,000—257,548.

Less: Recoveries from Other Ministries (\$572,414):

Management Board, 251,715; Accounts under \$44,000-320,699.

Less: Recovery from Motor Vehicle Accident Claim Fund, 1,203,179.

Employee Benefits (\$5,683,920)

Payments for: Canada Pension Plan, 465,446; Group Life Insurance, 72,812; Long Term Income Protection, 312,757; Employee Health Tax, 706,707; Supplementary Health and Hospital Plan, 225,666; Dental Plan, 210,232; Public Service Pension Fund, 1,680,016; Unfunded Liability-Public Service Pension Fund, 925,059; Unemployment Insurance, 922,596.

Other Benefits: Maternity Leave Allowances, 150,821; Attendance Gratuities, 28,055; Severance Pay, 182,769; Death Benefits, 6,296;

Workers' Compensation Board, 3,311.

Payments to Other Ministries (\$99,094): Accounts under \$44,000—99,094.

Less: Recoveries from Other Ministries (\$98,460):
Management Board, 31,696; Accounts under \$44,000—66,764.

Less: Recovery from Motor Vehicle Accident Claims Fund, 209,257.

Travelling Expenses (\$571,446)

Hon. B. Charlton, 5,969; Stephen Owens, 129; C. Kang, 977; G. Alkalay, 10,287; R.C. Andrews, 10,071; B. Eprile, 10,508; L. Fuerst, 11,411; H. Glower, 8,271; G. Jones, 9,574; J. Oliver, 17,047; K. Schmid, 8,350; P. Seguin, 11,687; D.E. Strokes, 10,793; L.M. Waite, 10,211; R.J. Wright, 12,567; D.H. Wrong, 9,466; Accounts under \$8,000—424,128.

MINISTRY OF FINANCIAL INSTITUTIONS — Continued

Other Payments (\$15,568,564)

Materials, Supplies, etc.(\$15,530,564):

Advocate Placement Ltd., 109,023; Allseating Corp., 91,729; Armstrong and Davison, 83,906; Babbco Office Services Ltd., 74,416; Bell Canada, 242,868; Benson, Percival, Brown, 59,582; Borden and Elliot, 278,753; Canada Post Corp., 60,004; Cognos Inc., 58,648; Compugen System, 425,103; Coopers and Lybrand Consulting Group, 334,889; Crowntek, 173,051; Dashtech Inc., 136,241; Davies Ward and Beck, 201,415; Del/Charters Litho, 71,160; DMR Group Inc., 112,289; Dominion Furniture Rental, 57,467; Dominion of Canada General, 69,900; Donald Scott, 159,440; Don Ash Consultant, 68,306; John J. Drury, 89,479; Eckler Partner Ltd., 95,337; Ernst and Young, 241,919; Philp Evans, 77,517; David E. Gibson, 121,407; Gilbertson, Davis, Herceg, Emerson, McCaskill 64,991; Elwood Harrison, 95,938; Heenan Blaikie, 69,075; Hewitt, Hewitt, Nesbitt, Reid, 44,451; Hirsh L. Tadman, 46,000; Humber College of Applied Arts and Technology, 63,337; Hutchinson Smiley Ltd., 90,000; IBM Canada Ltd., 133,560; Infonet Media, 88,771; Informatics Search Group, 90,780; J.F. Moore Lithographers Inc., 44,036; JWP Businessland Canada Ltd., 87,999; Knoll North America Corp., 285,490; Kodak Canada Inc., 63,048; Jonathan Lampe, 111,345; Lang Michener Lawrence and Shaw, 246,973; Lawson McGrenere Wesley Jarvis and Rose, 65,542; Lederman and Associates Ltd., 81,850; Lockwood and Associates, 154,933; Martin and Scrimshaw, 45,761; McCarthy Tetrault, 83,529; McKeon, Poss, Halfnight and Cory, 75,813; William M. Mercer Ltd., 747,343; Ministries: Attorney General, 3,000,501; Consumer and Commerial Relations, 185,419; Government Services, 1,737,583; Management Board, 102,897; Network Court Reporting Ltd., 86,095; Osler, Hoskin, Harcourt, 61,949; Peat Marwick Thorne, 95,239; Price Waterhouse, 102,880; Raymond and Honsberger, 61,251; Royal Insurance Canada, 49,579; Savin Canada Inc., 83,251; Lawrence P. Schwartz PH.D., 55,436; Smith Lyons Torrance Stevenson and Mayer, 250,110; Starsys Consulting Services, 77.065; Stikeman, Elliott, 79,937; Telecom Computer Products, 91,435; Tory Tory DesLauriers and Binnington, 119,368; University of Waterloo, 143,783; Walker Ellis and Pezzack, 80,126; Michael Walsh, 45,000; R.J. Wright, 140,709; Xerox Canada Ltd., 103,863; Acounts under \$44,000—4,018,221.

Less: Recovery from Motor Vehicle Accident Claims Fund, 1,615,547.

Grants, Subsidies, etc. (\$38,000): Accounts under \$109,000—38,000.

Total Other Payments	15,568,564
----------------------	------------

Statutory (\$35,632)

Minister's Salary (\$26,791)

Hon. Floyd Laughren	. February 3, 1993 to March 31, 1993	Nil
	. February 3, 1993 to March 31, 1993	
Hon. Brian Charlton	. April 1,1992 to February 2, 1993	26,791


Parliamentary Assistant's Salary (\$8,841)

Stephen Owens April 1, 1	1992 to March 31, 1993
Kimble Sutherland Februar	y 24, 1993 to March 31, 1993 Nil
Paul Johnson Februar	
Jim Wiseman Februar	

MINISTRY OF FINANCIAL INSTITUTIONS — Concluded

Summary of Expenditure

Total Expenditure, Ministry of Financial Institutions	\$56,121,127
Statutory	56,085,495 35,632
Other Payments	
Travelling Expenses 571,446	
Employee Benefits 5,683,920	
Salaries and Wages 34,261,565	
Voted	



OFFICE OF FRANCOPHONE AFFAIRS

Hon. Gilles Pouliot, Minister

DETAILS OF EXPENDITURE

Voted

Salaries and Wages (\$1,594,940)

Temporary Help Services (\$1,697): Accounts under \$44,000—1,697.

Payments to Other Ministries (\$29,967): Accounts under \$44,000—29,967.

Less: Recoveries from Other Ministries (\$56,342): Accounts under \$44,000—56,342.

Employee Benefits (\$265,172)

Payments for: Public Service Pension Fund, 78,018; Unfunded Liability—Public Service Pension Fund, 44,876; Accounts under \$44,000—132,133.

Other Benefits: Accounts under \$44,000—15,630.

Payments to Other Ministries (\$5,094): Accounts under \$44,000—5,094.

Less: Recoveries from Other Ministries (\$10,579): Accounts under \$44,000—10,579.

Travelling Expenses (\$32,424)

Accounts under \$8,000-32,424.

Other Payments (\$1,670,284)

Materials, Supplies, etc. (\$762,692):

Media Buying Services Ltd., 53,765; Ministry of Government Services, 50,151; New Line Graphics Ltd., 81,377; Receiver General of Canada, 60,214; 50 Carleton and Associates, 188,913; Accounts under \$44,000—350,492.

Less: Recoveries from Other Ministries (\$22,220): Accounts under \$44,000—22,220.

Grants, Subsidies, etc. (\$907,592):

Other (\$1,107,592):

Accounts under \$109,000—1,107,592.

OFFICE OF FRANCOPHONE AFFAIRS — Concluded

Less: Recoveries from Other Ministries (\$200,000): Ontario Women's Directorate, 200,000.

Official World a Directorate, 200,000.		
Total Other Payments	1,670,284	
Statutory (\$Nil)		
Minister's Salary (\$Nil)		
Hon. Gilles Pouliot	Nil	
Parliamentary Assistant's Salary (\$Nil) Gilles Bisson		
Voted Salaries and Wages Employee Benefits Travelling Expenses Other Payments	1,594,940 265,172 32,424 1,670,284	
Total Expenditure, Office of Francophone Affairs	\$3,562,820	

MINISTRY OF GOVERNMENT SERVICES

Hon. Brian Charlton, Minister Hon. Fred Wilson, Minister Hon. Shirley Coppen, Minister

DETAILS OF EXPENDITURE

Voted

Salaries and Wages (\$130,834,682)

Temporary Help Services (\$1,372,114):

ADIA Canada Ltd., 50,298; DGS Group, 65,193; Management Board, 906,811; Accounts under \$44,000—349,812.

Employee Benefits (\$24,781,920)

Payments for: Canada Pension Plan, 1,963,053; Group Life Insurance, 272,134; Long Term Income Protection, 1,367,398; Employer Health Tax, 2,636,816; Supplementary Health and Hospital Plan, 1,136,711; Dental Plan, 983,961; Public Service Pension Fund, 6,136,731; Unfunded Liability—Public Service Pension Fund, 3,401,272; Unemployment Insurance, 3,963,681; Accounts under \$44,000—62,944.

Other Benefits: Maternity Leave Allowances, 203,900; Attendance Gratuities, 217,893; Severance Pay, 1,573,971; Death Benefits, 21,480.

Workers' Compensation Board, 1,048,329.

Less: Recoveries from Other Ministries (\$208,354): Accounts under \$44,000—208,354.

Travelling Expenses (\$2,810,467)

Hon. F. Wilson, 1,551; V.A. Gibbons, 6,224; B. Andersen, 18,321; J.D. Bedford, 10,032; B. Bellinger, 8,683; R. Bergman, 8,079; S. Bertschinger, 9,062; C.J. Cannon, 11,548; J.M. Charbonneau, 8,203; J. Clarke, 12,119; W.D. Cormack, 17,181; S. Davey, 10,349; J.C. Disher, 8,184; A.J. Fingernagel, 10,695; K. Fontane, 14,988; W. Fung, 9,267; J. Gisborn, 12,323; T.G. Gray, 8,001; N. Guillemette, 10,489; D. Hansen, 8,858; S. Hayduk, 16,536; D. Hibbert, 8,592; T. Hiiback, 8,504; V. Hrdlicka, 11,518; D. Kobelka, 11,934; L. Kornas, 10,484; M.M. Krajan, 24,582; H. Kranz, 13,361; M. Krapez, 18,978; R.W. Kwok, 11,811; D. Lackovic, 8,950; B. Lawrence, 11,693; J. Lefevre, 17,496 H. Li, 11,072; G. Lohasz, 8,332; W. MacNeil, 15,148; G.E. Martin, 10,735; D. McChesnie, 9,716; B.K. Nayyar, 12,221; W.F. Nicholson, 8,252; L. Nigh, 10,975; R.J. Noel, 8,339; E. Olson, 9,787; L. Quan, 16,354; D.L. Sanna, 8,554; E. Sarafian, 8,162; D.J. Saunders, 8,056; G.R. Spring, 11,639; J.S. Stasiuk, 8,336; A. Thornton, 10,874; C. Veit, 8,200; J. Vennes, 12,441; F. Watt, 8,661; C. Westerback, 15,285; W.R. Wills, 8,979; Accounts under \$8,000—2,201,753.

Other Payments (\$522,162,116)

Materials, Supplies, etc. (\$711,304,814):

A.A.F. Canada, 88,772; A.G.A. Construction Ltd., 66,176; A.K. Contracting Ltd., 990,920; A-One Filter and Supply, 54,155; Aarmic Investments Ltd., 114,806; Aaron Sprinkler and Alarms Inc., 53,030; Abcott Construction Ltd., 178,011; Acco Canada Inc., 102,726; Acme Building and Construction, 376,498; Action and Mario's Refrigeration and Electrical, 51,788; Active Accoustic Supply Inc., 160,345; Active Building Maintenance Ltd., 431,164; Adco Elevator Service Ltd., 146,394; Addiscott Investments Ltd., 1,162,362; Advanced Knowledge

Innovations Inc., 126,974; Advanced Service, 103,630; Aggett Ltd., 151,088; Aiden Tuite and Tuite, 57,177; Ainsworth Electric Co. Ltd., 46,046; Al's Natural Gas and Heating, 72,167; Aldgate Construction, 290,482; Algoma Central Properties Inc., 232,311; Alia Contract Management, 1,149,947; All-North Plumbing and Heating, 47,631; Allied Mechanical Contracting, 87,516; Allseating Corp., 145,372; Alma Hurst Holdings Ltd., 311,602; Almond Equipment Services, 79,933; Alpine Janitorial, 102,208; Alta Surity Co., 136,451; Altecon Data Communications Inc., 145,545; Altoba Development Ltd., 990,213; Altone Investments Ltd., 120,508; Richard Altvater and Sons Ltd., 165,812; Alumicor Ltd., 119,139; Aluminum Associates, 45,728; Aluminum Home Improvements, 219,233; Amdahl Ltd., 723,783; Amrock Construction Ltd., 85,510; Amsco Canada Inc., 55,871; Ancaster Agricultural Society, 48,950; R.V. Anderson Associates Ltd., 62,471; Andotte Investments Ltd., 335,907; H.H. Angus and Associates Ltd., 123,734; Anixter Canada Ltd., 75,165; Annmor Building Maintenance, 172,348; Anson Ltd. Partnership, 126,265; Antrim Mechanical Ltd., 937,366; Aon Inc., 999,008; W. Argue, J.F. O'Brien, P.J. Wright and D.E. Deduke, 320,875; Arhon Investments Ltd. and 791217 Ontario Ltd., 484,587; Aselford Martin Shopping, 188,496; Asgo Management Ltd., 659,724; Thomas C. Assaly Corp., 324,713; Atlantis Real Estate Corp., 2,850,297; Atlantis-Bowgada Holdings Ltd., 584,604; Atomic Energy of Canada Ltd., 623,826; Avanti Group, 44,779; Herman Averhoff, 52,532; Howard Avery, 75,183; Avila Investments Ltd., 177,236; Avro Management Ltd., 2,314,869; Axion Development Corp. Ltd., 605,717;

B and B Painting, 59,946; B and H Paper Products Inc., 178,141; B.E.S.T. Construction of Sudbury Ltd., 58,730; B.G. Realty, 91,526; B.M.C. Bayly Park Inc., 52,642; B.M.C. Software Inc., 354,415; Babbco Office Services Ltd., 119,736; Bach-McDougall Engineers and Contractors Ltd., 59,268; Badenhurst Properties Ltd., 120,419; Mark Baker In Trust, 539,353; Balaji Apartments Ltd., 316,777; R.J. Ball Electric, 286,677; Vincent Balsamo and Della Pellarin, 267,758; Bank of Montreal Leasing, 350,915; Barber-Colman of Canada Ltd., 559,173; Bardis Enterprises Ltd., 178,044; Barne Builders, 333,804; Barr's, 184,349; Barrington Rockwood Investiments Corp., 116,142; Barrydowne Investments Ltd., 69,560; Bay City Contractors, 48,927; Bay Holdings, 50,180; Bay Street Atria Ltd., 5,290,370; Bay Walsh Ltd., 49,215; Beagle Construction Inc., 118,310; Bearss Grounds Maintenance, 114,295; Beaver Engineering Ltd., 50,346; Belair Restoration Inc., 130,849; Jean-Pierre Belanger, 78,195; Bell Canada, 49,636,954; Belle Bridge Developments Ltd., 133,323; Raymond Bellemore, 583,409; Belleville Plaza, 46,525; Belmont Property Management, 3,323,471; Bemar Construction Ltd., 220,920; Best Cleaning, 64,320; Beta-Tronic Industrial, 77,118; Better and Brighter Cleaning Services Inc., 228,534; Biggs and Narciso Construction Services Inc., 331,579; Binkley Lawn and Garden Care, 80,494; Jack Bird Plumbing and Heating, 499,728; Black and McDonald Ltd., 730,581; Bluewater Industrial and Commercial Roofing Ltd., 163,401; The Board of Education, 135,043; Bockstael Construction Ltd., 238,430; Boman Construction, 53,864; Bono General Construction Ltd., 472,581; Boole and Babbage Inc., 47,516; Borden and Elliott In Trust, 1,074,646; Borins and Associates Property Management Ltd., 227,807; Borins and Borins In Trust, 10,738,854; Donald and Muriel Bouzane, 150,146; Bowgada Holdings Ltd., 1,953,414; Bowling Alley Holdings Ltd., 125,375; Roger Bowman Electric Ltd., 112,493; Bradsil Ltd., 5,899,060; Bramalea Ltd., 214,371; Bramptor Building Cleaning, 116,724; Branair Ltd., 210,112; Brandon Electrical and Mechanical Inc., 349,814; Brant Village Developments Ltd., 212,883; Brantco Construction, 59,990; Broadview Inc., 51,355; Bromac Construction and Engineering Ltd., 835,247; Brown and Collett Ltd., 87,196; Brown and Houston Contractors Ltd., 328,930; Browne Kangas Architects, 88,950; Brumar Engineering Ltd., 45,020; Bryant Engineering Inc., 79,074; Building Survey Consultants, 48,345; Builtron Ltd., 807,359; Burnsteads Electric Plumbing and Heating Ltd., 117,702; Burns International Security, 257,800; R.J. Burnside and Associates Ltd., 45,647; R. Byford Construction, 93,285;

C.B. Construction, 48,319; C.C.F. Property Management Division Transactive Realty, 176,152; C.E.R. Home Renovators, 151,482; C.G.I. Group, 108,964; CIBC Development Corp., 2,433,903; Commercial and Industrial Painters, 157,187; C.M. Inc., 92,528; C.P. Express and Transport, 180,523; C.P. Roofing and Sheet Metal of Ottawa Ltd., 52,065; C.R.D. Construction Ltd., 62,167; C.T. Technologies Inc., 170,730; Cadillac Fairview Corp., 9,568,896; Caisse

Populaire Kapuskasing, 57,259; Caligo, 277,833; Calligaro Tile Co. Ltd., 117,819; Camanor Holdings Ltd., 248,165; Cambridge Shopping Centres, 55,449; Camco Redboine Ltd., 213,718; Camdev Properties Inc., 159,780; A.M.J. Campbell Van Lines, 73,856; Camphor Holdings Ltd., 973,379; Campsall Electric Co. Ltd., 75,993; Canada Health Monitor, 50,000; Canada Hydrant Services, 119,594; Canada Post Corp., 11,170,646; Canada Press Ltd., 108,832; Canada Square Management Ltd., 4,156,880; Canada Trust Co., 8,053,259; Canada's Capital Building Services Ltd., 222,087; Canadian Corps of Commissionaires, 122,697; Canadian Escalator and Elevator, 433,034; Canadian Home and Renovation Team Ltd., 558,716; Canadian Industrial Specialties Ont. Ltd., 118,140; Canadian Premier Property Investments Team Ltd., 1,366,890; Canadian Protection Services Ltd., 302,643; Canadian Tech. Ltd. Air Systems, 2,928,037; Cancam Co-Ownership, 228,311; Candle Corp., 189,270; Cannington Excavating Ltd., 104,679; Cantel Inc., 245,236; E.G.M. Cape and Co. Ltd., 2.656,710; Car Park Management Services Ltd., 175,203; Carlton Tower Ltd., 507,197; Carpet City Kemptville Ltd., 81,088; Carpet Towne, 122,047; Carrier Canada Ltd., 501,589; Cartareal Corp. N.V., 1,017,982; John A. Carter In Trust, 55,000; Cascone Construction Ltd., 132,371; Casson, 144,200; Castlerigg Investments Inc., 104,937; Catherine Holdings Ltd. and Legoyeau Holdings Ltd., 126,701; Cecconi Eppstadt Simone Inc., 89,933; Cellnet Canada, 956,306; Cencourse Project Inc., 58,914; Centra Gas Ontario Inc., 1,578,386; Central Hospital Foundation, 65,918; Centreview Properties Ltd., 56,887; Century 21 BWG Realties Inc., 46,479; Cerberus Pyrotronics, 82,110; Chamberlain Construction Services Ltd., 234,051; Champlain-Thickson Centre Corp., 615,242; Chas Contracting, 74,072; Cheng Air Conditioning, 48,268; Cherrigold Ltd., 64,266; Chickadee Investments Ltd., 132,753; Antonio Ciccone Enterprises, 82,148; Circle B Builders Inc., 1,111,553; Cisco Systems Canada Inc., 119,302; Cities: Brantford, 1,537,330; Etobicoke, 297,532; Hamilton, 516,620; Kitchener, 56,811; Nanticoke, 225,097; Niagara Falls, 2,197,604; North York, 177,291; Orillia, 1,198,492; Oshawa, 591,126; Scarborough, 287,327; St. Catharines, 3,009,691; St. Thomas, 198,390; Stoney Creek, 217,810; Stratford, 95,238; Sudbury, 83,356; Thunder Bay, 1,382,600; Toronto, 693,459; Welland, 1,247,898; Windsor, 234,402; Woodstock, 1,434,783; Cities Heating Co. Ltd., 171,619; Citipark, 187,806; Citipol Security Services Inc., 682,283; City Centre Development Corp., 150,480; City Centre Management Inc., 247,846; City Cleaning Service, 304,689; Civil Underground and Excavation, 250,026; Claridge Executive Centre, 70,840; J.R. Clark Construction, 94,865; John Clark Building Enterprises Ltd., 326,599; Clarkson Construction Corp., 273,247; Clifford Masonry Ltd., 409,193; John Clinckett Architect, 48,848; Clow-Darling Ltd., 50,609; Co-operators General Insurance, 137,976; Coachlight Realty Ltd., 128,162; Cochrane Temiskaming Resource, 96,194; Cogent Construction Inc., 157,314; Cognos Inc., 53,850; Colborne Architectural Group, 71,831; Cole Business Furnitures, 74,634; Len Cole Ltd., 404,085; Cole Sherman and Associates, 232,485; College Commercial Centre Ltd., 78,583; College of Physicians and Surgeons, 737,862; College Park, 10,962,234; Collie and Associates, 54,090; Colonial Building Restoration, 239,594; Colonnade Development Inc... 198,720; Comrac Architects Ltd., 71,117; Comdisco Canada Ltd., 95,798; Command Construction, 645,320; Commcorp Financial Services, 297,995; Commemorative Services of Ontario, 2,826,781; Commercial Cleaning Services, 80,537; Commercial Mechanical 45,737; Commercial Property and Investments Ltd., 44,707; Comp-Sci Environmental Inc., 90,000; Compu-Redi, 205,760; Compugen, 480,806; Computer Action Inc., 55,940; Computer Associates Canada Ltd., 586,547; Computer Media Group, 333,082; Compuware Corp., 165,754; Comro Developments, 1,139,325; Comstock Canada, 120,339; Concorde Maintenance Ltd., 265,899; Concordia Management Co., 247,803; Concordia Project Management, 246,304; Condale Construction Ltd., 715,375; Confastek Inc., 142,442; Congress Canada, 108,017; Conrad Painting Ltd., 69,147; Consolidated Canadian Contractors Inc., 2,048,023; Consortium Group Ltd., 59,700; Construction Control Group, 160,796; Consumers' Gas Co., 2,527,583; Contractors Network Corp., 55,335; V.B. Cook Co. Ltd., 56,825; Cooksville Interiors, 371,686; Cool Team Mechanical Inc., 153,754; Cooling Tower Maintenance Inc., 70,737; Cooper Corp., 4,622,601; Coopers and Lybrand Consulting Group, 50,628; Copeland's Cleaning Service, 61,330; Copper Cliff Insulation, 148,104; Cornwall Coach and Tour Ltd., 45,960; Cornwall Professional Centre, 79,335; Corporate National, 591,178; Cottingham Place Properties, 183,402; Counsel Management Services, 487,456; Counties: Frontenac, 299,125; Grey, 546,695; Hastings, 249,800; Huron, 235,980;

Northumberland, 157,716; Oxford, 348,902; Perth, 164,973; Peterborough, 789,034; Prince Edward, 47,724; Wellington, 508,225; United Counties: Lennox and Addington, 187,756; Prescott and Russell, 239,167; Stormont, Dundas and Glengarry, 514,084; Country Lane Builders, 73,695; Countymen Contractors, 149,718; Court House Block Inc., 396,828; Courtland-Sterling Investments, 59,504; Earl E. Covell General Contracting, 849,607; Glenn Crain, David James and Michael Quigley In Trust, 106,588; Crang and Boake-Cannon-Moffat, 5,346,019; Credit Bureau of Greater Toronto, 53, 231; Criffel Corp., 85,860; Douglas H. Cross, 57,402; Crossby Insulations, 72,291; Crown Security Services, 290,282; Crowntek Business Centres Inc., 65,078; Crystal Building Services, 328,332; Culligan Water Conditioning, 78,651; Albert and Joyce Curtis, 464,957; Curtis Products, 177,083;

- D and A Carter Property Management In Trust, 326,040; D and D Building Ltd., 98,208; D.B. Mechanical Ltd., 59,590; D.C.G. Developments, 61,288; DCR Realty Investments Ltd., 104,060; D.D.K. Commercial Cleaning, 116,110; DM and M Realty Ltd. and 3M Construction Ltd., 81,764; D.M.R. Group Inc., 84,735; Dacon Corp. Ltd., 210,534; Daily Commercial News Ltd., 56,443; Dale Intermediaries Ltd., 183,841; Mario Dalla Bona Construction, 205,856; P.J. Daly Contracting Ltd., 138,731; Danhart Sheet Metal and Contractors Ltd., 253,419; W.G. Danyliw, 178,232; Dareff Developments Ltd., 966,258; Darling Court Development Inc., 347,325; Data Business Forms, 147,761; Datafile Wrightline, 89,235; Datasphere Ltd., 50,913; Owen R. Davis and Co. Ltd. and Danske Industries Ltd., 140,695; Davlaur Holdings Ltd., 319,392; Dawson Contracting Ltd., 155,935; Decima Research Ltd., 82,500; Delcan Corp., 73,891; Dell Computer Corp., 1,845,253; Dellaire's General Contracting, 157,918; Deloitte and Touche, 370,639; Delorenzis Development Corp., 88,794; Delsan Demolition Ltd., 418,209; Delta Trust Ltd., 163,624; Pierre-Yves Demers, 60,179; Avery Dennison, 88,414; Derry Business Centre Inc., 632,202; Designer's Edge, 84,687; Devere Holdings Ltd., 353,179; Ernest J. Devine, 56,354; John Devell Ltd., 51,187; Joe Dicarmine, 119,767; John Dick, 72,020; Diemark Contracting Ltd., 58,246; Digital Equipment of Canada, 434,343; Director Industrial Holdings Ltd., 75,375; Diversified Communication Systems, 79,356; Dixon Ticonderoga Inc., 79,795; Doane Raymond Pannell, 149,151; Dodge Developments Ltd., 77.849; John E. Dodge Holdings Ltd., 117,664; Doma Construction, 68,594; Dominik Thompson Mallette, 145,496; Dominion Blueline Inc., 205,235; Dominion Soil Investigation, 56,472; Donegan Consulting, 277,549; Donosti Investments Inc., 48,935; Double "M and M" Inc., 622,495; Douro Roofing and Sheet Metal, 45,877; Dover Corp. Ltd., 865,264; Drexler Construction Ltd., 181,459; Drivers Jonas Ltd., 543,409; L.F. Drummond Ltd., 66,408; Dubois Plumb Partnership Inc. and Carruthers Shaw Partners Ltd., 467,847; Victor Dubois, 51,801; Murray Duff Enterprises Ltd., 66,441; Dufferin Cartage and Warehousing, 80,751; Dufferin Construction Company, 725,172; Dufferin Roofing Co. Ltd., 66,104; W.M. Duffy Electrical Contractors Ltd., 827,248; Dun and Bradstreet Software Services., 140,090; Dundas-Edward Centre Inc., 3,474,747; Dundee Restorations, 45,205; Dunford-Liscio Inc., 129,299; Dunlop Farrow Inc. Architects, 4,571,083; Duplex Electrical Ltd., 172,400; Durigon Brothers Ltd., 129,649; Marilyn Dyczkowski, 45,108; Dynamic Data Ltd. Computer Systems, 304,350;
- E and C Painting, 66,980; E.I.W.O. Canadian Management Co. Ltd., 58,710; E.M. Electrical Services Ltd., 578,890; E.M.C. Electric Inc., 165,471; East Hill Construction, 77,241; Econo-Rack Storage Equipment, 77,488; Ed-Way Contractors, Ltd., 176,677; Edelbrock Brothers Ltd., 46,512; Edifax Development Co. Ltd., 453,325; Edison, 440,580; Edwards, 460,399; Effort Trust Co., 56,250; Eldomar Investments Ltd., 825,654; Eldon-Rubbermaid, 104,307; Richard Ellis Inc., 204,260; Ellis-Don Construction Ltd., 11,505,227; Emergency Power Service Inc., 60,644; Emmons and Mitchell Construction Ltd., 218,706; Ensign Security Services Ltd., 63,478; Enterprise Property Group, 1,030,624; John Entwistle Construction, 62,082; Enviro Air Conditioning Inc., 50,860; Environics Research Group Ltd., 202,630; Environmental Abatement, 47,065; Equity Management, 250,751; Erika Cleaning Service Co. Ltd., 105,270; Esselte Pendaflex Canada, 385,673; Esso Petoleum Canada, 49,601; Executive Court Building, 73,662; Exeter Roofing and Sheet Metal Co. Ltd., 105,564;
- F.H.R. Construction Ltd., 114,496; Fab-Air Metal Industries Ltd., 101,342; Fabercastell Canada Inc., 69,395; Fairlee Investments Corporation, 91,212; Falom Inc., 183,717; Family and

Children's Services, 44,535; Leonard J. Farr, 59,337; Federal Business Development Bank, 91,740; Ferdom Construction, 209,852; Ferguson Neudorf Glass Inc., 704,114; Fernview Construction Ltd., 131,053; Fides Real Estate Ltd., 225,250; Field Aviation East Ltd., 122,663; Ron Field and Son Electric Ltd., 175,455; Elvi Fielding, 49,637; Fieldway Group Inc., 116,871; Fin-Par Enterprises Inc., 369,266; Finspan Construction Ltd., 1,399,596; First Base Computer, 54,958; First City Trust Co., 207,270; First Phase Civic Square Ltd., 84,760; D.A. Fish and Associates Ltd., 95,057; Fisher and Glaister Architects, 380,660; J.G. Fitzgerald and Sons Ltd., 45,350; Fleming and Smith Ltd. In Trust, 328,013; Forcro Ltd., 119,607; B.Y. and C. Ford, 45,500; Ford Motor Co. of Canada Ltd., 108,374; Formworks Architect, 64,730; Fort Frances and District Association for the Mentally Retarded, 58,490; Fortin Mechanical, 70,032; Fourth Phase Civic Square Ltd., 240,913; Michael Frances Painting, 73,148; E.S. Fox Ltd., 467,791; Frecon Construction Ltd., 228,931; Bert French and Son Ltd., 563,293; French Brothers Roofing Ltd., 132,428; Frey Brothers Ltd., 373,483; Akos Frick Architect 67,380; Fritz Concrete Ltd., 70,295; Fulford Property Management, 404,911; Future-Tec Electrical Contractors Ltd., 197,965;

- G and B Mahony Investments Ltd., 129,385; G.A.L. Power Systems Ltd., 82,553; G.B. Catering Ltd., 88,477; G.H. Communication Ontario Ltd., 50,385; G.M.B. Computer Power Engineering Inc., 79,718; G.R. Belanger Enterprises Ltd., 1,029,067; Gaetan's Carpentry, 64,462; Ganarska Construction, 263,221; Garden State Holdings, 458,982; Garritano Brothers Ltd., 237,499; Gartner Group Research, 73,989; Garton Redi Mix Ltd., 171,350; Dante Gasparotto, 115,849; Geertsma Construction Ltd., 94,953; Gencare Services Ltd., 114,810; General Leaseholds Ltd., 2,787,800; General Motors of Canada Ltd., 169,068; Get Info, 79,820; Giffels Associates Ltd., 171,180; Gillis Associates, 45,037; L.E. Glazer Architect Ltd., 68,800; Glazier Electric, 157,719; Globe Realty Management Ltd., 90,500; Goal Systems International Inc., 89,355; Goetz Properties Ltd., 89,687; Golden Gate Holdings, 179,820; Golder Associates Ltd., 57,191; Golfside Construction, 389,117; Goodfellow and Dougherty Ltd., 278,438; Goodman and Carr, 115,121; Gore Building Ltd., 125,725; Gorf Contracting Ltd., 1,809,598; Gorgi Masonry Ltd., 363,737; Cecil H. Graff and Associates, 668,880; Grand and Toy Ltd., 50,599; Grant Development Corp. 89,705; Grant Paving and Materials Ltd., 381,551; Graphic Controls Canada Ltd., 51,948; Great Lakes Construction, 68,596; Archy Greco Paving Ltd., 68,921; Green Forest Investments Ltd., 87,586; Greenspoon Brothers Ltd., 92,250; Greg Penner Management Ltd., 170,074; Grey Friars Property Management Inc., 738,401; Grinnell Fire Protection, 55,324; Gugula Smedley Mezzomo, 163,363; Gurnsey McCord Properties, 45,390;
- H. and R. Developments, 9,401,022; H.B.T. Agra Ltd., 67,780; H.I.R.A. Ltd., 89,592; H.N. Construction Ltd., 544,385; Halajian Associates Ltd., 195,684; Hallmark Hotels Ltd., 262,473; Hamilton Computer Sales and Rentals, 498,703; Hamilton One Jarvis Ltd., 550,480; Hammerson Mississauga Inc., 2,033,129; Thomas N. Hammond and Associates, 475,306; Hanscomb Consultants Inc., 218,917; Hantec Controls, 122,125; Harbourtown Systems Ltd., 119,080; Harjo Management Services Canada Ltd., 96,015; Harkel Office Furniture Ltd., 61,400; Harkow Aggregates and Recycling, 47,474; Hay Management Consultants Ltd., 75,000; Hector Holdings Inc., 51,138; Heddington Holdings Ltd., 60,506; Hembruff and Dambrowitz Ltd., 53,578; Hemson Consutling Ltd., 64,663; Henderson Metal, 101,601; Hidden Lanes Development Inc., 70,684; High Peaks Playground Construction, 54,000; Highmark Properties, 198,300; David K. Hill and Co. Ltd., 361,048; Hilre Investments Ltd., 75,886; Hilroy Ltd., 75,544; T.R. Hinan Contractors Inc., 562,694; Hitachi Data Systems, 951,960; Wayne H. Holbrook, 167,615; Home Improvement Services, 71,653; Homestead Building Enterprises, 117,148; Homestead Construction, 133,866; Honeywell Ltd., 2,588,694; Horizon Construction, 173,732; Horizon General Contracting Inc., 787,006; Hotline Express, 45,454; Howarth and Smith Ltd., 283,182; Humber College of Applied Arts, 9,915,627; Humber Mechanical Services, 60,078; Hydro Electric Commissions: Aurora, 160,492; Brampton, 360,136; Chatham, 100,730; (Borough of) East York, 893,862; Etobicoke, 1,735,345; Gloucester, 126,948; Guelph, 267,582; Hamilton, 182,893; Kemptville, 201,615; Kitchener-Wilmot, 239,167; Lindsay, 101,093; Milton, 103,681; Newmarket, 185,025; North Bay, 686,561; North York, 2,710,815; Ottawa, 573,405; Pembroke, 77,923; Sarnia, 126,302; Stoney Creek,

355,353; Sudbury, 724,682; Thunder Bay, 824,431; Toronto, 8,830,042; Vaughan, 86,434; Whitby, 113,761; Hyndman Contracting, 101,093;

- I.B.I. Group, 53,623; I.C.G. Propane Inc., 71,631; I.C.G. Utilities, 57,872; I.C.I. Canada Inc., 1,304,638; I.C.L. Computers Canada Ltd., 88,236; Incon Construction Ltd., 124,487; Indulex Realty Management Inc., 219,085; Industrial Electrical, 86,760; Industrial Systems, 59,678; Info Pro, 112,464; Infobuild Inc., 180,771; Information Systems Management Corp., 83,995; Innova Envelope, 202,649; Inscan Contractors, 191,158; Integral Systems Inc., 1,003,067; Integrated Protection Inc., 184,905; Interlogic Trace Canada Inc., 57,735; Inter-City Papers Ltd., 99,660; Inter-Provincial Janitorial, 60,611; Interior Design and Associates, 1,179,955; Interior Design Group, 2,079,933; International Business Machines Ltd., 9,574,357; International Business Forms Co., 61,354; Interprovincial Insulation Inc., 421,364; Irvine/Irvine/Hustler/Kay In Trust, 325,026; Ivanhoe Inc., 231,565;
- J and D Systems Inc., 375,967; J.D.S. Investments Ltd., 1,501,709; J.D.S. (Sudbury) Ltd. and Canapen (Sudbury) Ltd., 168,121; J.G. Cleaning Ltd., 48,055; J.G. Landscaping and Snow Removal, 72,173; J.G. Transportation, 81,172; J.G. Warehousing and Distribution, 473,390; J.I. Maintenance Services, 52,471; J.K. Technical Services, 72,697; J.L.T. Urban Design Consultants, 58,340; J.M.R. Electric Ltd., 489,022; J.N. Construction Ltd., 341,777; J.S.A. Construction Co. Ltd., 132,207; J.S.M. Corp. Ltd., 690,328; H.D. Jabara and A. Khattab, 54,662; Jackson and Krotesch Construction Ltd., 410,224; Jackson Associates, 50,767; Jacques-Whitford Ltd., 113,679; Jasam Janitorial Ltd., 142,590; Jenrob Development Ltd., 523,332; Jesuit Fathers of Upper Canada Holding Corp., 289,447; Johnson Higgins Willis Faber, 1,084,198; Johnson Controls Ltd., 2,319,953; Jim Johnson Fine Exteriors, 103,479; Leonard and Dawn Johnson, 139,377; Roy Edward Johnson, 145,150; Tom Jones and Sons Ltd., 291,674; Tom Jones Construction Inc., 833,907; Jordache Construction Services, 1,110,250; Jordan Construction Management Ltd., 58,968; Julien Enterprises, 160,154; W. Justein Holdings, 261,410;
- K and Son Maintenance Co. Inc., 644,100; K-Tek Electro-Services Ltd., 101,062; K.A.C. Mechanical, 165,843; Kagr Corp., 764,482; Kaneff Properties Ltd., 44,895; Kara Consultants Inc., 1,189,129; Kast Engineering and Construction Ltd., 892,255; Keefe Brothers Carpet Ltd., 147,281; Keith's Plumbing and Heating Inc., 86,317; Kellough Pestl Associates Inc., 61,011; Geo A. Kelson Company Ltd., 3,072,247; Kemo Products Ltd., 58,116; Kemp Bay Development Ltd., 135,111; Kemp Holdings Ltd., 88,357; A. Kenagy Heating and Ventilation, 83,884; Kennaway Contractors Inc., 56,728; Geo A. Kennedy and Son, 88,244; Kerr Norton, 60,483; Key-Tech Data Services Ltd., 166,306; Keyword Office Technologies, 136,560; Kingsway Electric Co. Ltd., 82,430; Kinross Building Group Ltd., 96,872; Kirby's Janitorial Service and Supplies, 61,431; Kirkland Partnership Inc., 46,974; Nick Kladis in Trust, 87,779; Knoll North America Corp., 769,758; Knox Construction and Cabinetry, 48,180; Koch Construction, 373,227; Norman R. Koch Agricultural-Sales, 55,653; Peter Kolovos, 117,561; Kona Builders Ltd., 65,118; Kroma Management Ltd., 85,355; Krow Development Inc., 90,080; Krugarand Corp., 194,819; P. Krytiuk and Associates Ltd., 44,740; Walter Kuch and John K. Stephenson Architects, 141,386; Kudlak-Baird Ltd., 1,274,810;
- L.B. Project and Construction, 143,550; L.M.D. Contracting, 99,830; Lacelle Renovation Center, 103,145; Laidlaw Waste Systems, 90,634; Laing Property Corp., 135,515; Lake Vernon Realty Ltd., 79,743; Lakehead Roofing and Sheet Metal Co., 188,629; Lakehead University, 152,209; Arthur and Doris Lalonde, Bob and Lisa Allen, 46,841; Lalonde Real Estate Ltd., 92,018; Lanca Contracting Ltd., 78,536; Lancaster-Datamark, 52,780; Landers Investments, 57,451; Landis and Gyr Powers Ltd., 217,461; Landmark Holdings, 210,259; Landnorth, 45,987; Lansard Brothers Roofing Ltd., 108,793; James Lathem Excavating Ltd., 51,854; Laurentian Bank of Canada, 1,529,018; Law Society of Upper Canada, 84,375; Learn Inc., 142,309; Lebrun Northern Contracting, 68,209; Lee Mar Developments Ltd., 106,693; Legent Corp., 282,661; Lehndorff Property Management Ltd., 2,589,266; Lesage Inc., 44,457; B.J.B. Letterio Queen's Choice In Trust, 1,852,090; Ron Leuschner Spraying Ltd., 44,103; Lew's Generator Services, 66,417; Lincoln Mechanical Contractors, 150,586; Linktek Corp., 117,088; Linmac

Inc., 218,767; Lintex Computer Group Inc., 77,098; Lipani Sodding, 143,798; Liquor Control Board of Ontario, 256,520; Logicline, 74,813; London Life Insurance Co., 106,267; Lorne Investments, 52,439; Lounsbury Management Services, 80,184; Lucliff Co. Ltd., 1,523,624;

M.H. Media Monitoring Ltd., 81,075; M.T.M. Restorations and Construction, 190,855; Mac-Lads Meaford Inc., 131,332; Macanric Ltd., 182,011; Gordon A. MacEachern, 122,508; T.J. MacLeod Ltd., 722,611; P. Madalena and G. Sergnese In Trust, 1,999,868; Madison Developments Ltd., 347,957; Mady Development Corp., 95,335; William A. Magee, 45,084; Magnum Elevator Co. Ltd., 118,554; Magus Construction Ltd., 198,640; Edward Makauskas Architect Inc., 396,416; Mallette- Goring Inc., 76,160; Manninger Management Inc., 134,825; Manpower Temporary Services, 52,933; Manufacturer Finance Programs Ltd., 2,144,359; Maple Secuity Services, 49,724; Maplegrove Building Specialties Ltd., 450,576; Marathon Realty Co. Ltd., 1,265,054; Marina Park Towers Inc., 119,427; Markborough Properties Inc., 94,543; Markham General Maintenance, 1,831,805; Jerome Markson Architects, 53,000; Marlow Engineering Co. Ltd., 395,389; Jim Marmino, 57,147; Maron Land Developments Inc., 747,680; Marowen Realty Ltd., 128,235; C.L. Martin and Co. Ltd., 112,550; Martin Group, 167,684; Reg Martin and Sar-Gin Developments Ltd., 174,402; Marty's Enterprises Ltd., 96,966; V.K. Mason Construction Ltd., 73,186; Massicotte Brothers Construction, 901,865; Vittorio and Vincenzo Matrundola, 839,915; Mattawa First Nation Property Inc., 47,850; Matthews Contracting Inc., 66,312; Maynard Loner Construction, 48,049; McAdoo Group Inc., 136,142; McConnell's Contracting, 176,695; Dave McKay Construction Ltd., 375,759; J.E. McKinney and J.R. Walmsley, 45,310; McKitrick-Jones-Kislock In Trust, 160,080; Clifford M. McLaughlin, 53,832; McLaughlin Water Wells and Supply Ltd., 100,350; McLeod Brothers Mechanical, 525,971; Meadowvale Security Guard Services, 90,443; Mechron Energy Ltd., 66,324; Media Buying Services Ltd., 511,054; Mediplex Corp., 98,567; Melita International Corp., 227,503; Meridian Building Group, 179,995; Eugene Merikallio, 167,564; Merit Property Management Ltd., 204,513; Metcalfe Realty Co. Ltd., 532,107; Metro-East Corporate Centre, 89,929; Metro-Gold Structures Ltd., 3,139,344; Metropolitan Maintenance, 411,203; Metropolitan Toronto and Region Conservation Authority, 314,228; Micro Security Devices Inc., 129,760; Midpoint, 51,747; Miller Naylor Associates, 47,517; Miller Waste Systems, 53,527; Millway Electric Co. Ltd., 141,347; Ministries: Agriculture and Food, 423,114; Attorney General, 1,587,332; Community and Social Services, 268,274; Consumer and Commercial Relations, 82,665; Correctional Services, 3,699,352; Culture and Communications, 78,585; Education, 73,656; Environment, 871,308; Health, 806,358; Housing, 60,264; Management Board, 191,474; Natural Resources, 1,135,729; Northern Development and Mines, 217,940; Transportation, 1,176,739; Minaki and Vermillion Investments Ltd., 98,652; Mingay and Vereshchak In Trust, 1,034,823; Minitel Communications, 100,706; Minnesota Mining and Manufacturing, 115,307; Minuk Construction and Engineering Co., 657,822; Mitamar Financial Ltd., 89,136; Mitel Corp., 329,306; Modern Building Cleaning Inc., 646,676; Modular Telephone Interface, 673,829; Moffat Construction Inc., 176,932; Moffatt and White Construction, 406,835; Terry Allan and Barbara Mole, 67,274; Monalt Construction Inc., 124,150; Monarch Construction Ltd., 499,301; Montgomery Kone Elevator Co., 545,758; Montreal Trust Co. of Canada, 243,556; Moon-Matz Ltd., 44,664; Moore's Cleaning Service Ltd., 63,108; Moreland Properties Inc., 122,391; Morgan Construction, 1,615,120; W.S. Morgan Construction Ltd., 116,169; Moriyama and Teshima Architects, 229,986; Morningview Properties Inc., 94,923; Morphy Containers Ltd., 71,138; Morrison Financial Services, 140,612; Mortgage Insurance Co. of Canada, 128,877; Estate of William J. Morton, 54,117; Motorola Computer Systems, 125,964; Mount-Batten Properties Ltd., 282,492; Simeon and Vasiliki Mparoutoglou, 111,060; Multisource Systems, 61,569; Municipalities: Metropolitan Toronto, 3,374,860; St. Thomas, 66,130; Murrayfield Property Management Inc., 96,432;

N.P.S. Contractors, 52,110; Nadeco Ltd., 134,626; Nadine International Inc., 106,500; Napanee Water Supply, 55,168; National Bank Leasing Inc., 2,286,349; National Trust Co., 1,155,623; Natural Resource Gas Ltd., 322,331; Nedco Ontario, 71,609; Earl A. Nelson Architect, 57,904; K.C. Nelson Holdings Ltd., 114,976; Neon Products Ltd., 110,327; Nepean Protective Services, 44,501; Network Group Inc., 85,061; Newcarl Co. Ltd., 51,791; Newman Construction, 119,715; Stan Newmarch Mechanical Ltd., 465,833; Nicolini Construction,

474,330; Alexis Nihon Developments Inc., 51,441; Nijjar Maintenance, 61,874; Nobbs, Woods and Clark In Trust, 221,448; Nor-West Elevator Co. Ltd., 69,058; Norlon Builders London Ltd., 446,281; Norpro Co., 69,622; Norr Partnership Ltd., 2,466,931; Nortex Roofing Ltd., 90,776; North American Protection, 82,077; North Bay Plaza Ltd., 221,194; North South Heating, 165,242; North Star Building, 62,033; North York Maintenance Ltd., 95,418; Northam Development Corp., 94,221; Northern Communication, 125,872; Northern Elevator Service Ltd., 592,102; Northern Engineering and Supply, 114,146; Northern Janitorial, 66,993; Northern Telephone Ltd., 93,142; Northshore Contracting, 76,672; Northwest Freehold Ltd., 115,359; Nottingham Management Ltd., 1,670,707; Nu Style Construction Co., 150,600; Nu-Park Contracting, 78,037;

Oakland (E.L.) Management, 107,992; Oakport Development Ltd., 62,868; Oban Electric Ltd., 69,317; Obus Forme Ltd., 54,616; Ogden Allied Services, 86,613; Old Colony Properties Inc., 521,714; Old Fort William Mural Group, 80,396; Old Oak Properties Inc., 431,137; Oldfieldsmith General, 1,426,272; Oltronics Inc., 45,855; Olympia and York Developments, 1,193,696; Omers Realty Corp., 254,171; On-Line Canada Inc., 51,908; One Queen Street Inc., 362,761; Ontario Development Corp., 548,435; Ontario Duct Cleaning Ltd., 54,337; Ontario Electrical, 238,267; Ontario Hospital Association, 175,020; Ontario Hydro, 3,579,283; Orange Properties Ltd., 69,387; Ordex Development Ltd., 1,295,285; Oren Mechanical Inc., 275,492; Orser Electrical Ltd., 262,266; Ortech International, 135,743; Osburn Cotnam Belair, 163,558; Oscar Construction Co. Ltd., 82,065; Oshawa Centre Holdings, 341,088; Ostaff Engineering Inc., 151,394; Otis Canada Inc., 91,687; Ottavia Properties Ltd., 218,196; Overhead Door, 50,169; Owen Sound Professional Centre, 86,400; Oxford Development Group Inc., 1,267,923;

P.C.L. Construction Eastern Inc., 5,114,707; P.H.H. Homequity Inc., 78,571; P.N.G. Globe Envelopes, 145,102; P.R.P Investments, 55,711; Pacific Building Maintenance, 2,883,496; Paragon Homes Ltd., 48,277; Paramet Corp. Ltd., 1,078,659; Paramet Property Management Ltd., 66,579; Park Home Property Management Ltd., 2,285,526; C.C. Parker Consultants Ltd., 173,557; Parking Authority of the City of Hamilton, 219,015; Paroian Raphael Courey Cohen and Houston In Trust, 481,459; Parstreet Enterprises Inc., 45,644; Partak Ltd., 1,032,753; Patrick Mechanical Ltd., 124,086; Peacock Group Inc., 705,000; Peat Marwick Stevenson and Kellogg, 70,745; Peel Engines Ltd., 73,820; Peelcom Developments Inc., 96,075; Pegdon Construction Ltd., 272,473; Pele Construction Inc., 61,084; Penn Elevator, 49,897; Pensionfund Realty Ltd., 99,688; Pentel Stationery of Canada Ltd., 69,351; Peterson and Habib Consultants, 73,067; Peterson and Peterson In Trust, 480,000; Peto MacCallum Ltd., 127,780; Petro-Canada Products, 54,064; Pfaff Electric Ltd., 84,426; Phazer Electric, 47,165; Phelps and Associates, 54,481; Pickfords Records Management, 588,776; Pidel Homes, 49,384; Pidutti Investment Corp., 109,318; Ken Pierman Contracting Inc., 134,491; Pinchin and Associates Ltd., 99,167; Pinderton's of Canada Ltd., 426,746; Pino Drywall Construction of Ottawa Ltd., 221,883; Pioneer Mechanical Ltd., 81,550; Pioneer-Ram Construction, 194,631; Pipeline Cleaning Hydrant Services, 48,928; Pitney-Bowes of Canada Ltd., 200,562; Place Laurier Ltd., 77,509; Plaingrove Construction Ltd., 97,328; Plan Electric Co., 250,234; Plan Mechanical Ltd., 94,410; Platinum Technology Inc., 160,793; Playfair Developments Ltd., 143,119; Polar Select Holdings Ltd., 65,010; Polysar Rubber Corp., 106,275; Port-A-Room Manufacturing Ltd., 131,940; Power Concrete Products, 79,432; Presstown Investments Ltd., 152,448; Prestonia Office Products Ltd., 162,156; Price Waterhouse Associates, 138,377; Prism Data Services Ltd., 82,032; Proctor and Redfern Group Ltd., 428,992; Production Contracting, 57,118; Professional Development Institute PDI Inc., 77,344; Progress City Centre Ltd., 46,042; Provincial Industrial Roofing, 335,849; J. Provost Contracting Ltd., 69,761; Prudential Insurance Co., 643,814; Prudential Securities Group, 68,785; Public Utilities Commissions: Bancroft, 81,883; Barrie, 256,700; Brantford, 86,321; Fort Frances, 49,657; London, 538,063; Orillia, 46,017; Oshawa, 507,608; Parry Sound, 75,264; Peterborough, 451,031; Picton, 174,595; Ridgetown, 196,572; Sault Ste. Marie, 1,232,686; Scarborough, 1,108,474; Simcoe, 86,411; Strathroy, 63,351; Windsor, 308,807; Purolator Courier Ltd., 590,469;

- Quality Contracting Inc., 96,202; Quartex, 353,702; Quiller and Blake Advertisting, 86,342; Quinte Roofing Ltd., 63,692;
- R. and K. Investments Ltd., 52,236; R.F. Contracting, 189,844; R.F. Real Estate Investments, 1,538,191; R.M.S. Leaseholds Ltd., 132,961; Racco Industrial Roofing Ltd., 114,342; Rainbow Construction 86 Ltd., 91,517; Range Plastics Ltd., 106,664; Ranscombe and Co. Advertising, 142,559; Raven Beck Environmental Ltd., 118,534; Isaac and Ruth Reaman, 6,443,605; Realfund, 77,257; Receiver General for Canada, 239,403; Red Lake Construction Co. Ltd., 206.099; Reed Stenhouse Ltd., 102,306; Regal Property Management Inc., 235,847; Regional Municipalities: Durham, 266,343; Haldimand-Norfolk, 1,838,092; Hamilton-Wentworth, 1,603,286; Peel, 44,703; Reich and Petch Architects Inc., 133,308; Reichhold Ltd., 113,444; Angus Reid Associates Inc., 242,718; F.J. Reinders and Associates, 148,648; Reisgeorge Management Ltd., 72,536; Reliable Cleaning Services, 86,159; Resources Management, 111,543; Rex Renovation Construction Ltd., 49,691; Rhyl Industrial Leaseholds Ltd., 58,422; Richmond Bruner Service Ltd., 94,108; Rideau Centre, 265,389; Rison Construction and Engineering Ltd., 44,321; Riverside Acres Ltd., 242,604; Roberts Brothers, 92,191; Aline Robinson, 60,413; J.D. Robinson Construction, 129,039; Rolando and Assunta Rofani, 61,250; Ronalbin Inc., 232,309; Rondar Inc., 112,410; Rosewind Realty Ltd., 140,272; Ross-Clair, 3,191,855; Rossland Real Estate Ltd., 361,920; Roxton Contracting Co., 151,749; Royal LePage, 827,034; Royal Trust Co., 102,467; Roycom Realty Ltd., 64,479; Rozema Construction Ltd., 116,070; Rugged Air Systems Ltd., 68,811; Runsey Construction, 283,852; Richard and B.A. Ryan Ltd., 843,599; Rybka, Smith and Ginsler Ltd., 52,207; Rymall Construction Inc., 55,119;
- S. and E. Mechanical, 78,125; S. and H. Construction Ltd., 446,079; S.A.B. Realty Ltd., 77,397; S.A.S. Institute Inc., 292,471; S.B.I. Management Ltd., 55,023; S.L.B. Excavation Transport, 124,304; S.P.S.S. Inc., 50,726; S.V. Promotion Consultants Inc., 285,018; Sabb Leasing Inc., 93,924; Saber Contracting, 78,588; Sagonaska Builders Ltd., 58,552; Salpalm Investments Ltd., 3,755,772; Sanitary Maintenance System, 88,130; Sankey Associates, 118,089; Sanmal Investments Ltd., 53,510; Samuel Sarick Ltd. Anec Investments, 2,512,214; Sarnia Turf Services, 50,633; Satellite Communications Inc., 224,769; Savin Canada Inc., 208,387; Sax Construction Co., 64,212; Schindler Elevator Corp., 364,485; Scotpage Corp. Ltd., 64,186; Scott Computer Leasing Inc., 91,923; Seaway Water Supply, 98,760; Second Phase Civic Square Ltd., 70,782; Robert and Gerald Seguin, 111,883; Select Properties Ltd., 684,400; Servicemaster of Chatham, 174,410; Setchell Gardens Ltd., 52,081; Shantallow Properties Inc., 44,336; Sheard Construction Ltd., 262,249; Shell Canada Products Ltd., 123,452; Shertine Construction Ltd., 170,268; Sherwodd Windows Ltd., 300,054; Shipp Corp. Ltd., 1,310,827; Siemens Electric Ltd., 175,581; Sienna Homes, 182,557; Sifton Properties Ltd., 431,171; Simcoe Mechanical Contracting, 82,810; George Sinclair Construction, 362,814; Sinclair and Meddick Holdings, 72,250; Robert D. Skelly, 70,988; Skyline Elevator Inc., 202,689; Slough Estates Canada Ltd., 59,130; Snyder General Canada Inc., 60,567; Softchoice, 76,606; Samuel Sokoloff, 254,936; Solar Roofing Sheet Metal Ltd., 61,118; Solness Inc., 962,502; Sona Construction Ltd., 325,498; Sons of Italy, 83,192; Soo Centre Ltd., 178,841; Sorbus Canada Ltd., 90,717; Southam Business, 135,468; Specialty Chemicals, 77,340; Spectrodata Communications Inc., 56,033; Joe Spina and Sons Enterprises, 68,367; Spoljaric Construction, 91,807; Springer and Rosen, 126,680; M. Jerry and Norman C. Springer, 766,175; Martin Sprissler and W.M.A. Smith, 56,852; H.S. St. Amant and Sons Ltd., 44,914; St. Andrew's Place Sudbury, 87,072; Standard Electric, 72,632; Standard Life Assurance Co., 241,034; Stanley Top, 78,747; Star Construction, 146,500; Steele Electric Inc., 276,765; Steeles Airport Development, 463,068; Steelgate Security Products, 114,335; Sterling Sortware, 44,622; Stewart, Young and Mason Ltd., 57,315; Stikeman Elliott, 90,643; George Stone and Sons Ltd., 142,015; Stonehouse and Company, 46,711; Stonhard Ltd., 46,719; Storage Technology of Canada, 321,602; Vince Strano In Trust, 89,546; Stybek Roofing Ltd., 51,509; Sun Life Assurance Co. of Canada, 207,170; Superior Communications Ltd., 243,254; Sutherland-Schultz Inc., 465,848; Carl and Jacqueline Sweetman, 260,570; Systematix, 65,026; Systems Centre, 96,953;

- T. and S. Electric Ltd., 47,570; T.E.C. Leaseholds Ltd., 3,083,226; T.G.M. Construction Co., 406,755; T.H.M. Interlocking Ltd., 674,254; T.L.P. General Contractors Ltd., 717,327; T.M.D. Investments Ltd., 92,153; T.S. Health and Safety, 51,820; Tanco Engineering Ltd., 93,369; Taplen Construction Ltd., 1,120,705; Tarcon Ltd., 103,446; Taugher Mechanical and Control, 159,804; Dennis Taylor, Executor Estate, 44,028; Taylor Moving and Storage Ltd., 65,597; Team Effort Services Ltd., 75,778; Techaire Systems, 110,508; Technique Environment Corp., 149,016; Teck Northern Roads Ltd., 112,886; Tecoustics Ltd., 50,639; Telesat Canada, 177,905; Tenent Computer Group Inc., 200,861; Tenex Data Corp., 1,305,176; Term Communication Services, 61,066; Terradyne Construction Ltd., 918,983; Thornmark Capital Corp., 13,133,723; Thornton Centre Inc., 249,259; Tigerstone Development Corp., 78,684; Tillman Ruth Architects, 67,385; Tillyard and Partners Inc., 688,207; Tiltran Services, 335,937; Time Trek Communications Inc., 243,109; Timestone Corp., 80,925; Tokai of Canada Ltd., 72.391; Tombe Construction Ltd., 115,565; Top Guards, 710,817; Top-Line Roofing and Sheet Metal Ltd., 146,138; Topsail Island Developments, 131,947; Tormay Properties, 3,494,144; Toronto College Park Ltd., 396,589; Toronto District Heating, 2,508,225; Toronto Dominion Bank, 185,650; Toronto Mutual Life Insurance Co., 93,619; Toshiba of Canada Ltd., 152,977; Total Air Systems, 109,563; Totten Sims Hubicki Associates, 113,324; Townend Stefura Baleshta and Nicholls Architects, 432,009; Towns: Dryden, 191,464; Grimsby, 1,319,712; Huntsville, 74,429; Kenora, 641,464; Lincoln, 78,144; Markham, 698,974; Newmarket, 290,993; Oakville, 232,765; Pickering, 859,857; Smith Falls, 3,360,285; Township of Stephen, 170,758; Trane D'Arcy Sweeney Ltd., 379,758; Traugott Construction, 299,897; City of Toronto Treasurer, 173,174; Tri-Can Contract Inc., 88,065; Tri- Graphic Printing Ltd., 47,190; Tri-Modern Cleaning Services, 112,355; Triathlon Computer Leasing Inc., 4,718,727; Triathlon Vehicle Leasing, 640,465; Tribury Construction Ltd., 1,132,591; Tricount Investments Ltd., 152.018; Trojan Security and Investigation Services Ltd., 65.294; Lennis Trotter Architect. 44,100; Trow Consulting Engineers Ltd., 228,165; Truscan Realty Ltd., 140,998; Tuckahoe Leasing, 1,142,211; Tuite Construction Ltd., 129,497; A.J. Turk Ltd. In Trust, 49,034; Twigg Holdings Ltd. and Chestermere Investments Ltd., 160,265; Twin City Investments Co., 171,886; Twin Dolphin Technologies, 138,127; Tychansky Heine Construction Ltd., 865,000;
- U.M.A. Resouce Engineering, 83,674; U.M.A. Engineering Ltd., 61,353; U.N.A. Power, 279,079; Union Gas Ltd., 646,668; Unique Envelope Inc., 102,653; United Co-operatives of Ontario, 70,880; Unitel, 5,256,984; University of Toronto Press Inc., 517,051;
- V and A Properties Inc., 235,851; Valee Way General Contractors, 83,562; Vanco Management Services, 60,272; Vanthof Engineering Ltd., 59,195; Veldare Investments Ltd., 84,036; D.J. Venasse Construction Ltd., 76,954; Venneri Engineering Ltd., 69,385; Verimation Inc., 218,280; Victoria Square Ltd., 49,945; Victorian Order of Nurses, 277,223; Viewpoints Research Ltd., 63,088; Viking Rideau Corp., 1,084,609; Village of Tweed, 231,502; Vindella Enterprise Inc., 49,046; Virg Hotel Ltd., 72,806; Visual Planning Corp., 51,520;
- W and S Services Ltd., 130,929; Wackenhut of Canada Ltd., 468,566; Norman Wade Co. Ltd., 206,043; W.V. Wallans Contracting Ltd., 241,527; Waylok Refrigeration Inc., 52,168; Arthur L. Weaver Flooring Ltd., 160,823; Weaver and Simmons In Trust, 501,969; Webb Zerafa Menkes Housden Partnership, 1,016,062; Webcom Ltd., 287,550; John D. Weir and Associates Inc., 47,065; L.R.E. Weismiller and James Tilley, 58,630; Wellington Guarantee, 70,992; West Arthur Place Ltd., 144,383; Westburne Electrical Supply, 102,626; Westburne Supply Ontario, 58,823; Westhoek Construction Ltd., 1,255,710; Westinghouse Canada Inc., 612,903; Westmount Research Consultants, 77,718; Westor Plumbing and Heating, 191,864; Stanley and Eva Whitmore, 639,707; Wildav International Developments Ltd., 134,860; Wildwood Estates, 124,715; Will-Fran Heating Co. Ltd., 107,681; Willoak Holdings Ltd., 78,650; Wilson and Associates, 374,744; Wimpey Construction Ltd., 50,480; Wimpey Minerals Canada, 100,655; A.J. Wing and Sons Construction, 807,170; R.E. Winter and Associates Ltd., 139,481; Woku Investments Ltd., 56,858; WordPerfect Corp., 67,207; Worker's Compensation Board, 191,820; World Exchange Plaza Inc., 186,358; Worldwide Electric Inc., 491,790; Allison Worthylake, 160,018;

Xerox Canada Inc., 1,745,648;

Yonge-Eglinton Building Ltd., 758,205; Yonge-Delisle Developments Ltd., 571,849; Yonge-Eglinton Centre Ltd., 1,061,196; York Air Conditioning Ltd., 256,616; York Region Roman Catholic Separate School Board, 572,911; Roderick Young, 55,072;

Zacko Holdings Ltd., 44,119; Zainab Pirbhai Phykkus Marks, 45,860; Zaroukian Holdings Ltd., 195,159; Thomas J. Zakos, 158,849; Peter and George Zegouris, 140,400; Zerofibre Systems Ltd., 46,644; Zurich Insurance Co., 7,680,673;

1st Forms Inc., 136,986; 5 Fairview Mall Drive Ltd., 150,985; 10 Alcorn Ltd., 331,075; 15 Church St. (St. Catharines) Holdings Inc., 50,064; 45, 51 and 55 Esander Dr. E., 292,732; 65 St. Clair Investments Ltd., 343,925; 90 Eglinton Ltd. Partnership, 841,256; 101 Bloor St. W. Ltd., 3,785,573; 101 Mall Ltd., 343,932; 121 Kennedy Management, 163,599; 132 Second St. E. Ltd., 113,400; 243 Hemlock Investments, 278,696; 450 Notre Dame Inc., 54,562; 470 Hensall Circle Inc., 95,580; 545 Ouellette Ave. Inc., 80,054; 747 Queen St. Developments Inc., 221,236; 815 Danforth Ave. Investments Ltd., 253,520; 890 Yonge St. Ltd., 85,621; 984 Bay St. Inc., 55,100; 2161 Yonge St. Ltd., 70,740; 2265-2275 Midland Ltd., 479,813; 3209 Danforth Ave. Holdings, 140,000; 256392 Developments Ltd., 171,526; 286716 Ontario Ltd., 179,452; 355186 Ontario Ltd., 157,824; 356240 Ontario Ltd., 55,160; 377521 Ontario Ltd., 210,665; 477772 Ontario Ltd. and Claude Fortier, 62,611; 521971 Ontario Ltd., 540,422; 533031 Ontario Ltd., 52,527; 567302 Ontario Ltd., 145,596; 585199 Ontario Ltd., 72,872; 637613 Ontario Ltd., 58,952; 638230 Ontario Ltd., 193,234; 658145 Ontario Ltd., 143,382; 663736 Ontario Inc., 44,429; 675553 Ontario Ltd., 68,693; 702312 Ontario Inc., 387,555; 716652 Ontario Ltd., 93,188; 722688 Ontario Ltd., 173,605; 733135 Ontario Inc., 268,150; 785343 Ontario Ltd., 136,961; 785610 Ontario Ltd., 49,385; 791217 Ontario Ltd., 55,762; 791672 Ontario Inc., 63,644; 823724 Ontario Ltd., 70,438; 836521 Ontario Ltd., 52,006; 848866 Ontario Ltd., 46,356; 915643 Ontario Inc., 64,242; 954100 Ontario Inc., 133,309; 976604 Ontario Inc., 69,059; 991234 Ontario Ltd., 79,968; 994858 Ontario Ltd., 152,770; 1003019 Ontario Corp., 219,854; 1016864 Ontario Inc., 48,677; Accounts under \$44,000—62,124,350.

Less: Recoveries from Ministries, Agencies and Others (\$217,593,888):

Ministries: Agriculture and Food, 5,716,133; Office of the Assembly, 8,980,336; Attorney General, 19,399,592; Cabinet Office, 581,292; Citizenship, 989,647; Colleges and Universities, 619,347; Community and Social Services, 15,364,766; Consumer and Commercial Relations, 5.255,940; Correctional Services, 8.495,170; Culture and Communications, 849,428; Office for Disability Issues, 393,612; Education, 4,045,586; Energy, 585,306; Environment, 6,433,284; Financial Institutions, 1,700,581; Government Services, 51,470; Greater Toronto Area, 50,780; Health, 17,037,314; Housing, 4,117,901; Industry, Trade and Technology, 1,484,732; Intergovernmental Affairs, 231,998; Labour, 3,575,955; Management Board, 1,364,249; Municipal Affairs, 587,830; Ontario Native Affairs Secretariat, 69,896; Natural Resources, 7,870,681; Northern Development and Mines, 2,136,141; Ombudsman Ontario, 44,089; Office of the Premier, 66,203; Office of the Provincial Auditor, 36,634; Revenue, 6,486,900; Office for Seniors' Issues, 145,780; Skills Development, 1,895,735; Solicitor General, 9,359,353; Tourism and Recreation, 3,504,583; Transportation, 57,732,155; Treasury and Economics, 2,151,484; Office Responsible for Women's Issues, 218,749; Carswell, 49,425; Ontario Development Corporation, 208,120; Ontario Energy Corporation, 55,100; Ontario Gazzette Advertising, 88,098; Ontario Lottery Corporation, 582,820; Ontario Science Centre, 181,864; Surrey Place Centre, 75,984; Accounts under \$44,000—16,721,845.

Supplementary Retirement Benefits, Allowances, etc. (\$28,218,718):

Insurance Premiums for retired employees and/or their dependents and employer's contributions for agencies where recoveries are credited to Revenue, 28,023,748; The Travel Accident Insurance coverage for accidental death or injury to employees who are travelling on Government of Ontario business, 194,970.

Employee Benefits (Government Contributions) (\$232,472):

Expenditures (\$892,669,817):

Confederation Life Insurance Company, 73,999,341; Great-West Life Assurance Company, 93,279,177; Ministry of Revenue, 80,376,609; Deputy Minister's Pension Fund, 2,040,000; Provincial Judges Benefit Fund, 12,140,000; Public Service Pension Fund, 185,887,374; Receiver General for Canada, 333,990,782; Unfunded Liability—Public Service Pension Fund, 110,956,534.

Less: Expenditure Refunds (\$206.007.317):

Employee Payroll Deductions, 177,788,599; Retired Employee Benefits, Revenue Items and Travel Accidental Insurance Premiums, 28,218,718.

Less: Recoveries from Other Ministries/Agencies (\$686,430,028):

GO Transit, 1,147,760; Liquor Control Board of Ontario, 5,620,495; Ministries: Agriculture and Food, 16,162,294; Office of the Assembly, 2,254,240; Attorney General, 47,255,369; Cabinet Office, 712,541; Citizenship, 3,092,869; Colleges and Universities, 1,831,366; Community and Social Services, 67,367,143; Consumer and Commercial Relations, 11,905,420; Correctional Services, 52,764,303; Culture and Communications, 5,257,448; Office for Disability Issues, 244,686; Education, 13,534,700; Energy, 1,712,158; Environment, 21,623,056; Financial Institutions, 4,568,833; Francophone Affairs, 208,991; Government Services, 18,792,027; Greater Toronto Area, 115,231; Health, 76,333,572; Housing, 9,180,077; Industry, Trade and Technology, 4,124,874; Intergovernmental Affairs, 429,550; Labour, 13,731,513; Office of the Lieutenant Governor, 46,600; Management Board, 4,562,364; Municipal Affairs, 3,212,565; Ontario Native Affairs Secretariat, 269,807; Natural Resources, 39,448,697; Northern Development and Mines, 4,398,431; Ombudsman Ontario, 315,281; Office of the Premier, 193,772; Office of the Provincial Auditor, 595,592; Revenue, 27,765,248; Office for Seniors' Issues, 256,292; Skills Development, 2,866,385; Solicitor General, 57,017,737; Tourism and Recreation, 5,104,802; Transportation, 60,806,636; Treasury and Economics, 3,476,498; Office Responsible for Women's Issues, 606,002; The Niagara Parks Commission, 455,053; Ontario Development Corporation, 1,486,159; Ontario Gazzette Advertising, 206,070; Ontario Housing Corporation, 2,674,424; Ontario Lottery Corporation, 3,977,675; Ontario Place Corporation, 567,481; Ontario Teachers, 121,000; Ontario Waste Management Corporation, 109,211; Province of Ontario, 143,010; Workers' Compensation Board, 285,653; Accounts under \$44,000-85,491,067.

Statutory (\$350,054,407)

Minister's Salary (\$47,691)


Hon. Brian Charlton	. February 3, 1993 to March 31, 1993	4,958
Hon. Fred Wilson	. April 1, 1992 to February 2, 1993	26,791
Hon. Fred Wilson	. February 3, 1993 to March 31, 1993	2,490
Hon. Shirley Coppen	. April 1, 1992 to February 2, 1993	13,452

Parliamentary Assistant's Salary (\$6,716)

Anthony Perruzza	. February 24, 1993 to March 31, 1993	968
Jim Wiseman	. February 24, 1993 to March 31, 1993	Nil
Wayne Lessard	. February 3, 1993 to February 23, 1993	Nil
Margery Ward	April 1 1992 to November 2 1992	5 748

Loan to Ontario Land Corporation (\$350,000,000)

Loan to Ontario Land Corporation		350,000,000
Summary of Expenditure		
Voted		
Salaries and Wages	130,834,682	
Employee Benefits	24,781,920	
Travelling Expenses	2,810,467	
Other Payments	522,162,116	
		680.589.185
Statutory		350,054,407
Total Expenditure, Ministry of Government Services		\$1,030,643,592



OFFICE FOR THE GREATER TORONTO AREA

Hon. Ed Philip, Minister Hon. C.J. (Bud) Wildman, Minister Hon. Allan C. Pilkey, Minister Hon. Ruth Grier, Minister

DETAILS OF EXPENDITURE

Voted

Salaries and Wages (\$1,127,932)

Temporary Help Services (\$6,460): Accounts under \$44,000—6,460.

Employee Benefits (\$195,594)

Payments for: Public Service Pension Fund, 80,737; Accounts under \$44,000—63,841.

Payments to Other Ministries (\$51,016): Accounts under \$44,000—51,016.

Travelling Expenses (\$18,306)

Accounts under \$8,000—18,306.

Other Payments (\$24,947,665)

Materials, Supplies, etc. (\$1,084,203):

Hemson Consulting Ltd., 90,000; Ministries: Housing, 126,791; Municipal Affairs, 100,603; The McConnell-Weaver Group Inc., 173,589; Perfect Impressions Inc., 86,698; Accounts under \$44,000—506,522.

Grants, Subsidies, etc. (\$40,000):

Accounts under \$109,000-40,000.

Loans and Investments (\$23,823,462):

Advances to Greater Toronto Area Interim Waste Authority, 23,823,462.

Statutory (\$Nil)

Minister's Salary (\$Nil)

Hon. E. Philip	February 3, 1993 to March 31, 1993	. Nil
Hon. C.J. (Bud) Wildman	February 3, 1993 to March 31, 1993	. Nil
Hon. A. Pilkey	February 3, 1993 to March 31, 1993	. Nil
Hon. R. Grier	April 1, 1992 to February 2, 1993	. Nil

Parliamentary Assistant's Salary (\$Nil)

I. Mathyssen April 1, 1992 to	o March 31, 1993 Nil
P. Hayes February 24, 1	993 to March 31, 1993 Nil
G. Mills February 3, 19	993 to February 23, 1993 Nil

PUBLIC ACCOUNTS, 1992-93

OFFICE FOR THE GREATER TORONTO AREA — Concluded

A. Perruzza	
Summary of Expenditure	
Voted Salaries and Wages	. 1,127,932
Employee Benefits	
Travelling Expenses	
Other Payments	24 947 665

\$26,289,497

Total Expenditure, Office for the Greater Toronto Area

MINISTRY OF HEALTH

Hon. Ruth Grier, Minister Hon. Karen Haslam, Minister Hon. Frances Lankin, Minister

DETAILS OF EXPENDITURE

Voted

Salaries and Wages (\$497,973,312)

Temporary Help Services (\$8,471,571):

Account Ability, 46,059; CDI Temporary Services Ltd., 93,257; CSL Hospital Services Ltd., 173,185; Indranis, 88,204; Linda Kaye and Associates Inc., 96,970; Management Board, 4,744,015; Medical Personnel Pool, 89,347; M S Employment Consultants Ltd., 135,386; Multicon, 70,909; Olsten Personnel, 72,239; Pinstripe Personnel, 44,294; Profile Consultants, 165,288; Quantum E.D.P. Recruiting, 155,172; Temporary Office Services Inc., 50,131; Accounts under \$44,000—2,447,115.

Payments to Other Ministries/Agencies (\$620,637):

Office of the Assembly, 53,855; Attorney General, 159,398; Community and Social Services, 357,573; Management Board Secretariat, 49,811.

Less: Recoveries from Other Ministries/Agencies (\$6,390,485):

Community and Social Services, 6,228,919; Ongwanada Hospital, 86,776; Accounts under \$44,000—74,790.

Employee Benefits (\$99,222,204)

Payments for: Canada Pension Plan, 9,137,371; Group Life Insurance, 945,303; Long Term Income Protection, 5,558,790; Employer Health Tax, 10,044,888; Supplementary Health and Hospital Plan, 4,711,346; Dental Plan, 3,956,428; Public Service Pension Fund, 23,899,810; Unfunded Liability—Public Service Pension Fund, 12,051,437; Unemployment Insurance, 15,638,094; Ontario Teachers' Pension Fund, 7,136.

Other Benefits: Maternity Leave Allowances, 1,848,224; Attendance Gratuities, 608,644; Severance Pay, 3,471,668; Death Benefits, 80,986; Voluntary Exit Options, 14,791.

Workers' Compensation Board, 8,518,063.

Less: Recoveries from Other Ministries/Agencies (\$1,270,775): Community and Social Services, 1,238,136; Accounts under \$44,000—32,639.

Travelling Expenses (\$4,712,168)

Hon. Frances Lankin, 5,080; G. Mamoliti, 6,365; P. Wessenger, 6,085; M. B. Decter, 17,388; B. L. Aitken, 9,945; C. A. Alexander, 12,198; J. Bailey, 12,031; M. A. Bartlett, 11,895; L. Bell, 15,359; J. M. Bellaire, 9,052; G. L. Bernardin, 13,528; L.A.P. Bezruchko, 13,059; W. F. Black, 9,473; P. F. Brown, 14,260; P. W. Burgess, 10,404; F. E. Cahoon, 9,527; D. M. Campbell, 15,030; M. Carroll, 10,034; R. B. Cavanagh, 9,609; C. Comeau, 13,423; T. J. Cooke, 11,401; G.D. Dadd, 8,134; R. M. Daly, 11,231; J. H. Danson, 10,727; D. Dingwall, 10,526; J. D. Dowdell, 8,221; Y. S. Drazin 12,234; H. A. Drouin, 32,966; M. C. Ducharme, 11,331; S. H. Egerton, 18,593; W. S. Elford, 8,406; L. Fabricius, 16,559; D. N. Fortin, 13,264; H. Gallinger, 10,030; B. C. Gamberg, 12,858; M. I. Gefter, 10,018; M. M. Gerrie, 13,460; B. Giles, 8,068; H. Gillis, 8,242; A. D. Gossling, 9,124; C. F. Hayward, 16,447; F. E. Hazell, 11,959; B. Heath 9,334; D. J. Houghton, 8,317; L. J. Hutchinson,

13,103; J. Inkster, 9,273; M. T. Irvine, 8,203; M. J. Kennedy, 9,655; R. E. Landry 15,479; P. Lavallee, 9,527; L. K. Leblanc 8,018; M. F. LeFort, 14,711; J. Lemaire, 13,397; H. Lever, 8,508; D. Limoges, 8,266; M. C. Lindberg, 10,981; F. D. Loucks, 16,882; D. A. Lowry, 10,874; A. C. MacDonald, 11,721; R. MacMillan, 14,792; J. H. Magder, 9,451; E. Mahood, 23,419; C. J. Major, 11,425; P. E. Malcolmson, 16,967; M. Manji, 31,573; D. C. Margetts, 8,169; E. McBoyle, 11,941; C. A. McIntyre, 8,775; D. A. McKenna, 8,955; C. Mee, 14,255; A. Moses, 8,165; K. A. O'Reilly, 9,541; D. L. O'Toole, 9,458; P. G. Palmer, 15,851; B. Patchett, 15,509; G. Peplinskie, 11,079; C. Persaud, 8,656; J. C. Persaud, 8,436; J. Porter, 34,888; S. Pratt, 8,126; P. H. Quinn, 11,131; G. Renlund, 12,386; L. A. Rice, 8,821; M. E. Riley-Brockman, 8,580; P. Rose, 8,226; W. K. Rowe, 9,136; M. Russell, 9,713; R. Schabas, 10,843; A. Sehgal, 26,346; R. Shaw, 18,419; M. E. Sinclair, 20,034; C. H. Spence, 9,902; D. T. Stuart, 16,214; K. Sutcliffe, 15,077; M. Tanguay, 28,807; D. M. Taylor, 8,179; B. Thompson, 22,032; W. L. Wells, 9,181; R. B. Winfield, 18,939; Accounts under \$8,000—3,466,978.

Other Payments (\$16,371,365,526)

Materials, Supplies, etc. (\$164,895,338):

Abbott Laboratories Ltd., 683,571; ABS System Consultants Limited, 75,279; Addiction Research Foundation, 160,725; ADI Diagnostics Inc., 104,281; AD Technologies Inc., 109,855; Advanced Tower Ltd., 182,347; Aladdin Synergetics Inc., 240,762; Algoma Health Unit, 45,807; Allards Paint and Body Shop Ltd., 73,012; Allied Medical Instruments Inc., 58,644; Allseating Corporation, 81,032; Amanda Graphics, 66,727; AMSCO Canada, 55,787; Anacomp Canada Inc., 52,521; D. Anderson, 47,745; Andrews Automatic Enclosing Service Ltd., 46,599; Angus Reid Group, 72,425; Anixter Canada Inc., 44,556; Apex Woodworking Company Inc., 113,889; API Laboratory Products Ltd., 55,934; Applied Learning (Canada), 73,272; The ARA Consulting Group Inc., 129,264; Armstrong Medical Industries of Canada, 52,794; Astral Labour Pool, 48,747; Astral Scientific, 152,304; J.D. Atcheson, 80,171; Ault Dairies, 460,525; Aurora Microsystems Distribution, 48,454; Axiomatic Technologies Corporation, 74,606;

Babbco Office Supplies Ltd., 99,994; J. Bacon, 67,264; G. Balkansky, 75,860; Bank of Montreal, 71,064; Barnes Security Services Ltd., 82,408; Baxter Corporation, 449,963; M. Bay, 161,171; Bayweb, 50,100; Beatrice Foods (Ontario) Ltd., 478,111; Beckman Instruments (Canada) Ltd., 60,536; Becton, Dickinson Canada Inc., 198,008; Bell Canada, 4,097,078; B. Benda, 72,999; Giuseppa Bentivegna, 79,118; E. Berger, 84,002; BIO/CAN Scientific Inc., 66,624; Biochem Immunosystems Inc., 294,950; S. M. Blasing, 56,392; Blue Spruce Residence, 150,979; Board of Ophthalmic Dispensers, 104,257; M. N. Bojkovic, 75,507; Ann Bowlby Consulting, 58,626; Bristol Laboratories of Canada, 107,973; Brockville Medical Associates, 244,095; S. Brook, 47,415; George Brown College of Applied Arts and Technology, 160,861; Browning-Ferris Industries Ltd, 82,293; Burgess Computer Services Inc., 134,719; Burgess Wholesale Ltd., 97,306; V. Burstyn, 82,614; Butler Research Associates Inc., 62,000;

The Cambridge Towel Corporation, 64,138; Canada News Wire, 72,988; Canada Post Corporation, 3,062,649; Canadian Corps of Commissionaires, 357,899; The Canadian Council on Health Facilities, 65,727; Canadian Helicopters, 9,349,920; Canadian Mental Health Association, 57,874; Canadian Portable Structures Ltd., 107,918; Canberra Packard Canada, 65,666; Canebsco Subscription Services Ltd., 161,240; Cantel Inc., 124,852; Capital Beef Corporation, 77,773; Cardinal Couriers Ltd., 46,989; Cathrem House Limited, 44,572; Centennial Hospital Linen Services, 325,725; CENTRA Gas Ontario Inc., 358,976; Central Gas Ont., 195,043; The Centre for Independent Living in Toronto, 120,000; Charles J. Coon and Associates, 69,000; Chedoke McMaster Hospital, 118,056; Children's Hospital of Eastern Ontario, 92,562; Chiropody/Podiatry Review Committee, 151,846; J. Chmara, 88,075; CKN Computer Consultants, 160,129; Clarke Institute of Psychiatry, 320,662; Clearview Turkey Farms (Malton) Ltd., 61,939; D. Cochrane, 64,000; Cognos Inc., 128,450; College of Nurses of Ontario, 150,169; College of Physicians and Surgeons of Ontario, 1,071,999; Colour Prints Inc., 103,702; Department of Communications, 195,376; Comprehensive Healthcare Consultants Ltd., 266,796; Compugen Systems Ltd., 4,064,669; Computer Media Group,

- 70,654; Connaught Laboratories Ltd., 130,312; Consumers Gas System, 1,006,546; ConTest, 44,919; Convex Systems Ltd., 86,389; J. P. Cooper, 56,071; Corporate Foods Ltd., 74,608; Coulson and Associates, 65,700; CP Express and Transport, 98,061; I. Crawford, 86,618; Crestline Coach Ltd., 2,210,202; CSL Hospital Services Ltd., 158,316; A. Csordas, 44,594; CTG Inc., 54,183; Curry Adams and Associates Inc., 53,705;
- I. Dain, 78,571; Dale Intermediaries Ltd., 542,428; Data Business Forms, 2,134,582; Data General (Canada) Inc., 214,696; DC Computer, 86,870; Derry Foods Ltd., 58,307; Dex-Data Entry Experts Inc., 61,768; J. Deyell Company, 145,196; Dictaphone Canada Ltd., 121,552; Digital Equipment of Canada Ltd., 490,359; S. D'Ippoliti, 44,946; Diversey Wyandotte Inc., 142,890; E. Dixon, 57,253; D'Lux Oxygen Inc., 50,669; B. J. Dobson, 48,937; Douwe Egberts Coffee Systems Ltd., 124,602; Drug Trading Company Ltd., 435,265; V. Duff, 79,907; C. J. Duguid Flooring, 93,980;
- East York Health Unit, 53,684; Edwards-Phillips-Edwards Consultants Systems, 157,461; Eli Lilly and Company (Canada) Ltd., 51,280; R. V. Eliosoff, 104,042; Ellis-Teichman Communications Ltd., 247,068; P. Emery, 69,650; Enhance Systems Inc., 244,859; Ericsson G. E. Mobile, 2,109,529; Ernst and Young Case Technologies Inc., 348,540; M. Esquivel, 52,458; Esri Canada Limited, 65,907; Esso Petroleum Canada, 1,436,645; Ethnic Ad Inc., 175,001; European Quality Meats and Sausages, 61,219; Excelcom-Translex, 102,343;
- J. Faletta, 57,239; Faxon/SMS Canada, 153,035; Fisher Scientific Ltd., 288,842; Fitzsimmons Food Service Ltd., 48,139; Flanagan Sales and Distribution Ltd., 211,018; Ford Motor Company of Canada, 317,263; Forma Scientific Inc., 50,719; Fort Frances Clinic, 69,069; Fraser and Beatty, 55,150; Freeman Rodgers Battaglia Inc., 64,829; Freeway Ford Sales Ltd., 84,228; Fujitsu Systems Business of Canada, 136,661;
- L.Gallant, 55,524; G.B. Catering Limited, 111,743; G. Gharakhanian, 119,276; GK Chemical Specialities Company Ltd., 47,316; Global Upholstery Company Ltd., 53,855; Globe Graphic Communications Inc., 78,057; Golden Bay Sportswear Ltd., 64,557; Governing Board of Denture Therapists, 52,586; Grand and Toy Ltd., 336,334; GSI International Group, 54,517;
- Hamilton Computer Sales and Rentals, 1,262,181; Hamilton Hydro Electric System, 352,117; Regional Municipality of Hamilton, 102,059; K. J. Harrison, 47,458; Y. He, 52,489; Health Care Management Group, 94,000; Health Concepts Consultants, 90,449; Heritage Ford Sales Ltd., 70,705; Hewlett-Packard (Canada) Ltd., 74,783; Hickeson-Langs Supply Company, 921,332; R. W. Hill, 44,123; D. Hiltz, 122,317; Hoechst-Roussel Canada Inc., 211,028; Holocene Management Consulting Ltd., 98,404; Honeywell Ltd., 56,409; L. Horak, 64,074; Hosie and Brown Auto Electric Ltd., 56,727; Hôtel Dieu Hospital, 117,509; S. G. Houtman, 72,511; Huronia District Hospital, 313,327; W. T. Hwang, 88,203; Hydro Electric Commission, 103,186; Hydro-Electric Power Commission of Ontario, 469,062;
- INC Computers Inc., 98,277; Infohouse Systems Inc., 141,214; Information Technology Management Services, 70,194; Ingram and Bell Inc., 135,326; Innova Envelope, 68,102; Institute of Clinical Evaluative Sciences in Ontario, 156,195; Intergrated Systems Engineering, 51,064; Inter-City Paper Ltd., 50,142; Intersolv, 156,338; Itsolutions, 145,341; Susan Izumi Consulting Limited, 83,664;
- Johns Scientific, 251,937; Johnston Smith Fromkin McCulloch, 94,950; Johnstone and Adams Graphics Ltd., 340,650; C. Jones, 87,819; Joseph Brant Memorial Hospital, 63,356;
- Kabi Pharmacia, 82,194; L. J. Kennedy, 86,708; Kerzner Papazian MacDermid Tremayne Lloyd, 160,498; Key-Tech Data Centres Ltd., 71,412; R. King, 69,877; Kingston General Hospital, 442,762; Knoll North America Corp., 716,679; Kodak Canada Inc., 50,923; D. Krstich, 64,133; M. Kugelmass, 45,994;

- Laidlaw Waste Systems Ltd., 143,284; Lancaster Business Forms Canada Ltd., 76,586; Landis and Gyr Powers Ltd., 120,520; Laser Eco Inc., 46,594; D.W. Latter and Associates, 81,933; Toni Lauriston, 75,478; N. Lee, 72,045; Lindquist Avey MacDonald Baskerville, 72,534; London Hospital Linen Service Inc., 496,642; London Intercommunity Health Centre, 83,126; E.B. Looseleaf Inc., 132,739; L. Lozamo, 83,212;
- Management Magic Ltd., 47,753; Mandel Scientific Company Ltd., 79,563; Manufacturer Finance Programs Ltd., 585,223; Maple Leaf Food Service, 590,792; Markay Enterprises Corp., 69,150; R. Masi, 49,033; J. McCready, 47,354; M. McElwain, 50,529; McMaster University, 2,227,433; MDS Laboratories, 75,852; Media Buying Services Ltd., 1,556,708; Medical Mart Supplies Ltd., 61,762; Memorex Telex Inc., 249,712; Mercanti Auto Body (Mercanti 1990) Ltd., 60,630; G. Mersereau, 77,961; H. Merskey, 92,272; Michelin, 67,517; The Michener Institute, 52,825; Microbix Biosystems Inc., 191,230; Milburn Interior Supplies, 232,614; Miles Canada Inc., 63,036; A. Miller, 85,864; Ministries: Office of the Assembly, 117,122; Attorney General, 2,500,725; Correctional Services, 56,886; Management Board Secretariat, 16,868,951; Natural Resources, 236,809; Solicitor General, 953,940; Mirola Plastics Ltd., 162,641, MIS Consultants, 51,187; Modular Telephone Interface Ltd., 105,899; Monserco Ltd., 52,765; L. Monti, 68,492; Moore Business Forms and Systems Ltd., 112,229; D.R. Morand, 47,960; The Morgan/Scott Group, 74,509; Morrison Financial Services Ltd., 296,308; Motorola Ltd., 608,804; L. Moy, 54,734; MSC Consulting Group, 116,367;
- National Indian Brotherhood, 48,154; National Computer Systems, 56,286; Nedco Ontario, 69,514; Netcorp System Consulting, 62,693; Niagara Info-Train Systems Ltd., 120,758; Nipissing Area Joint Hospitals Laundry Inc., 353,377; Nipissing Food Services, 47,488; Noack and Hanmer Ltd., 56,923; North Bay Civic Hospital, 184,083; North Bay Hydro, 143,585; Northern Telephone Ltd., 47,751; Northtown Ford Sales, 227,783; Norwich Packers Ltd., 89,150;
- O-Two Systems International Inc., 356,562; Oakport Developments, 48,510; Oak Tree Management Consultants Toronto Ltd., 99,516; Office Equipment Company of Canada Ltd., 325,108; Olympic Foods, 93,357; Ontario Cancer Treatment and Research Foundation, 68,839; Ontario Chrysler (1977) Ltd., 196,873; Ontario Hospital Association, 143,825; Ontario Hydro, 69,856; Ontario March of Dimes, 66,118; Ontario Prevention Clearing House, 46,127; Open Visions, 55,186; Optometry Review Committee, 70,262; Oracle Corporation of Canada, 349,342; Orapro Consulting Inc., 119,015; Ortho Diagnostic Systems, 71,687; Regional Municipality of Ottawa, 223,082; University of Ottawa, 526,230; Ottawa Civic Hospital, 101,635; Overland Custom Coach Inc., 62,332; Oxy-Med (Lindsay) Ltd., 96,707;
- Paragon Protection Ltd., 129,158; Parkview Emergency Services Ltd., 622,102; Paterson MacDougall, 150,108; L. Peltz, 56,231; Penetanguishene Water and Light, 317,987; Penta Corporation, 206,192; C. Pepin, 86,888; Performer Payroll Services Ltd., 64,374; Perkin-Elmer (Canada) Ltd., 129,796; Petro Canada Products Inc., 196,683; Pfizer Canada Inc., 53,463; PG Group, 49,926; Picker International Canada, 53,969; Pitney-Bowes of Canada Ltd., 146,256; Policorp, 63,874; Polytarp Products, 82,645; Positron Industries Inc., 55,061; C. Post, 44,555; Postage by Phone, 46,707; E. Powell, 136,184; Price Daxion, 201,466; Prime Time Communications, 129,784; The Printing Corporation Inc., 58,743; Prism Data Services Ltd., 96,287; Procter and Gamble Inc., 46,736; Professional Business Systems, 115,792; Protek Fibrebodies Ltd., 67,430; Psychiatry On-Call Group, 241,298; Public Utilities Commissions: Kingston, 790,442; London, 282,984; Purolator Courier Ltd., 511,572; Pursuit Consulting Group Inc., 131,504;
- QSI Medical Corporation, 112,648; Quadrants Office Concepts Inc., 68,512; The Quartex Corporation, 343,008; Queen's University, 574,002;
- Raxco Ltd., 79,620; RBJ Health Management Associates, 147,690; Receiver General of Canada, 70,041; Red Electronics Inc., 117,690; Reed Stenhouse Limited, 493,680; Reefer Sales and Services, 112,461; Reliable Data Entry Services, 268,927; Riser Dataconnect Inc., 76,203;

Rivera Hartling Systems Ltd., 378,108; Riverside Health Care Facilities Inc., 80,844; Joe Rose Service Ltd., 128,138; Rowland Auto Electric, 434,832;

Sandoz Canada Inc., 176,705; Sanjay Srivastava, 52,041; Saskatchewan Economic Development Corp., 396,505; C. Savage, 74,178; Savin Canada Inc., 420,455; K. A. Scott, 200,000; Scott Paper Limited, 62,407; D.G. Scroggie, 53,441; Sealcraft Inc., 136,322; Security Card Systems, 306,681; L. Sellar, 76,282; Senior Citizens Alliance on Long Term Care, 139,050; Sentinel Vehicles Ltd., 2,901,565; D. A. Shapero-Propp, 44,309; S. Shaul, 59,073; R. Shaw, 47,509; Shell Canada Products Ltd., 275,265; H. Shuster, 51,331; Simmonds Communications Ltd., 153,802; L. Sipos, 50,822; D. Smith, 86,618; O. Snajdr, 76,006; Joseph Sommerfreund, 80,926; L. Soucy, 44,919; Southtown Consulting Inc., 44,225; I. Spence, 51,680; A. Spudas, 64,540; St. Joseph's Health Centre, 236,766; St. Joseph's Hospital, 132,079; St. Vincent de Paul Hospital, 57,147; Starkman Surgical Supply Ltd., 77,002; Starsoft Inc., 105,476; J. Stastna, 66,050; Storgaard and Associates, 74,853; Strano Foods Ltd., 638,622; Summit Food Distributors Inc., 54,567; Sunoco Inc., 127,870; Sunspun Food Services, 88,307; Swail Group Inc., 129,851; Swish Maintenance Ltd., 48,526; Synerlogic Inc., 87,849; Syva Canada, 692,726; I. Szilvassy, 51,028;

Telecom Computer Products, 488,333; Thorn Press Ltd., 413,413; City of Thunder Bay, 158,354; Thunder Bay Communications, 103,877; Thunder Bay Hydro, 162,523; Time Group of Companies, 45,089; Time Press Litho Limited, 50,685; TLW Enterprise Inc., 70,510; Tormay Properties, 136,943; City of Toronto, 137,896; City of Toronto Department of Public Health, 715,521; Toronto Health Unit, 54,000; Toronto Hospitals' Postgraduate Payroll Association, 701,243; Toronto Hydro, 688,973; Toronto Transit Commission, 262,580; University of Toronto, 157,512; To The Point Offfice Consultants Inc., 116,866; Tower Ford Truck Sales Ltd., 291,225; Transit Windsor, 72,027; Transitional Council of the College of Dietitians of Ontario, 69,240; Transitional Council of College of Audiologists and Speech Language Pathologists of Ontario, 84,500; Transitional Council of College of Medical Laboratory Technologists, 75,200; Transitional Council of College of Respiratory Therapists of Ontario, 75,200; Transitional Council of College of Occupational Therapists, 70,250; Z. S. Tretina, 66,325; True Copy Data Systems Ltd., 297,364;

Unique Envelope Inc., 109,889; Unisys Canada Inc., 415,446; University Hospital, 336,339; Uptown Data Services Inc., 119,471;

Val-U-Med Inc., 56,608; D.K. Vance 58,895; Vickers and Benson Advertising Ltd., 84,322; Video Communication Specialties, 85,527; Voyageur Airways, 3,179,294; VWR Scientific, 56,181;

P. J. Ward Associates Ltd., 53,078; Regional Municipality of Waterloo, 118,200; D.M. Webster, 52,850; D.W. Weisstub, 130,861; Westburne Central Supply Limited, 59,791; University of Western Ontario, 3,574,453; Weston Bakeries Ltd., 74,496; Whitby Hydro Electric Commission, 240,224; Whitefish Bay First Nation, 44,500; D. M. Wickware, 63,564; K. W. Wilberforce, 58,189; G. H. Wood and Company Ltd., 49,296; Woodlyn Laboratories Ltd., 48,603; Wood and Wood Communications, 59,625; Workman Theatre Productions, 56,200;

Xerox of Canada Ltd., 1,173,324;

Accounts under \$44,000-37,097,765.

Less: Recoveries from Other Ministries/Agencies (\$860,484):

Beechgrove Regional Children's Centre, 82,867; Metro Toronto Forensic Services, 156,474; Ongwanada Hospital, 141,179; Ministry of Community and Social Services, 391,574; Accounts under \$44,000—88,390.

Grants, Subsidies, etc. (\$16,206,470,188):

Clinical, Applied, Operational and Other Health Research (\$15,266,876):

Addiction Research Foundation, 3,591,700; Health Resources Development, 2,992,476; Heart and Stroke Foundation of Ontario, 150,000; Ontario Cancer Treatment and Research Foundation, 4,954,900; Ontario Mental Health Foundation, 3,077,800; Institute of Clinical Evaluative, 500,000.

Health Resources Development Plan (\$19,548,094):

Canadian Co-ordinating Office for Health and Technology, 135,787; Health Resources Development, 16,299,055; McMaster University, 220,083; Ministry of Community and Social Services, 629,350; Ontario Federation of Labour, 422,300; Ontario Native Women's Association, 124,800; RIFSSO, 120,362; St Joseph's Hospital, 250,000; University of Ottawa, 120,000; University of Toronto, 180,014; Accounts under \$109,000—1,046,343.

Grants to Health Facilities—Capital (\$191,504,789):

General Hospitals (\$178,411,370):

Ajax, Ajax and Pickering, 12,132,744; Alliston, Stevenson Memorial, 201,036; Blind River, St. Joseph's General, 277,678; Brampton, Peel Memorial, 425,856; Brantford, Brantford General, 1,058,476; St. Joseph's General, 574,352; Brockville, Brockville General, 468,330; St. Vincent de Paul, 151,795; Burlington, Joseph Brant Memorial, 702,393; Collingwood, Collingwood General and Marine, 341,348; Cornwall, Hôtel Dieu Hospital, 277,305; Georgetown, Georgetown and District Memorial, 659,410; Grimsby, West Lincoln Memorial, 754,851; Guelph, Guelph General, 165,819; Hamilton, Hamilton Civic, 6,428,903; St. Joseph's, 580,377; Huntsville, Huntsville District Memorial, 142,152; Kincardine, Kincardine General, 205,052; Kingston, Hôtel Dieu, 2,165,544; Kingston General, 640,486; Kirkland Lake, Kirkland and District, 263,906; Kitchener, Kitchener Waterloo, 913,127; St. Mary's General, 326,005; Leamington, Leamington District Memorial, 546,389; London, St. Joseph's, 164,327; St. Mary's, 239,743; Victoria, 499,626; Nepean, Queensway Carleton, 599,558; Newmarket, York County, 305,834; Niagara Falls, Greater Niagara General, 947,832; Nipigon, Nipigon District Memorial, 450,646; North Bay, St. Joseph's General, 173,255; Oakville, Oakville-Trafalgar Memorial, 14,760,184; Orangeville, Dufferin Area, 328,796; Oshawa, Oshawa General, 3,047,471; Ottawa, Hospital Montfort, 190,000; Ottawa Civic, 1,652,087; Ottawa General, 2,416,342; Penetanguishene, Penetanguishene General, 314.012; Perth, Greatwar Memorial, 6.064.533; Peterborough, St. Joseph's General, 554,876; Port Colborne, Port Colborne General, 367,342; Port Perry, Community Memorial, 217,987; Red Lake, Red Lake Margaret Cochenour Memorial, 230,124; Renfrew, Renfrew Victoria, 775,704; Sarnia, St. Joseph's, 301,899; Sault Ste. Marie, Plummer Memorial Public Hospital, 310,726; Sault Ste. Marie General, 558,573; St. Catharines, St. Catharines General, 4,798,123; Stratford, Stratford General, 782,866; Sudbury, Laurentian, 7,716,482; Sudbury General, 586,676; Sudbury Memorial, 839,684; Thunder Bay, General Hospital of Port Arthur, 984,594; Hogarth Westmount, 417,701; Timmins, Timmins District Hospital, 332,341; Toronto, Doctors, 134,000; Etobicoke General, 152,000; Hospital for Sick Children, 5,238,027; Humber Memorial, 179,801; North York Branson, 154,175; North York General, 567,992; Orthopaedic and Arthritic, 238,888; Princess Margaret, 46,444,300; Queensway General, 765,453; Scarborough Centenary, 275,458; Scarborough General, 126,256; St. Michael's, 1,061,614; Sunnybrook Medical Centre, 2,487,268; Toronto General, 13,921,323; Toronto East General, 575,104; Wellesley, 1,606,071; Women's College, 1,047,914; Uxbridge, Cottage Hospital, 145,445; Wallaceburg, Sydenham District, 524,665; Welland, Welland County General, 1,758,971; Whitby, Whitby General, 119,881; Wiarton, Bruce Peninsula Health Service, 5,805,700; Winchester, Winchester District Memorial, 1,811,868; Windsor, Hôtel Dieu, 2,789,845; Metropolitan General, 290,493; Windsor Western Hospital Centre Inc., 5,642,863; Woodstock, Woodstock General, 539,874; Accounts under \$109,000-1,672,843.

Convalescent and Rehabilitation Hospitals (\$841,988):

St. Catharines, Niagara Peninsula Rehabilitation Centre, 156,657; Toronto, Riverdale, 348,238; Accounts under \$109,000—337,093.

Chronic Hospitals (\$901,987):

Kingston, St. Mary's of the Lake, 688,048; Toronto, Runnymede,135,632; Accounts under \$109,000—78.307.

Community Health Centres (\$7,344,544):

Longlac, Longlac and District, 140,000; Ottawa, Carlington Community Resource Centre, 1,740,000; Somerset West, 860,884; Pelee Island, Township of Pelee, 163,390; Thunder Bay, Ogden East End, 1,099,000; Toronto, East End Health Services, 491,068; Lawrence Heights, 250,000; Rexdale, 120,000; Stonegate, 793,997; West Central, 960,000; Vanier, Sandy Hill Community Health Centre 500,000; Accounts under \$109,000—226,205.

Colleges and Universities (\$211,350):

Queen's University, 167,000; Accounts under \$109,000-44,350.

Community Mental Health (\$184,960):

Moose Factory, Sagashtawao Healing Lodge, 123,788; Accounts under \$109,000—61,172.

District Health Councils (\$4,059,236):

Belleville, Hastings and Prince Edward, 189,600; Brampton, Peel, 110,000; Brantford, Brant District, 190,000; Guelph, Wellington-Dufferin, 387,000; Keewatin, Kenora Rainy River, 515,000; Oakville, Halton, 175,000; Smiths Falls, Rideau Valley, 364,450; Sudbury, Manitoulin/Sudbury, 354,700; Thunder Bay, Thunder Bay, 286,450; Toronto, Metro Toronto, 578,956; Whitby, Durham Region, 200,000; Windsor, Essex, 683,080; Accounts under \$109,000—25,000.

Less: Recoveries from Other Ministries/Agencies (\$450,646): Northern Development and Mines, 450,646.

Operations of Hospitals (\$7,385,371,542):

Aiax, Aiax and Pickering General, 26.581,299; Alexandria, Glengarry Memorial, 5,241,223; Alliston, Stevenson Memorial, 8,502,815; Almonte, Almonte General, 5,455,085; Arnprior, Arnprior and District Memorial, 8,260,418; Atikokan, Atikokan General, 3,306,594; Barrie, Royal Victoria, 48,182,561; Barry's Bay, St. Francis Memorial, 4,776,710; Belleville, Belleville General, 53,057,507; Blind River, St. Joseph's General, 6,594,971; Bracebridge, South Muskoka Memorial, 12,912,672; Brampton, Peel Memorial, 84,802,435; Brantford, Brantford General, 47,080,566; St. Joseph's Hospital, 16,654,017; Brockville, Brockville General, 19,188,923; St. Vincent de Paul Hospital, 10,356,200; Burlington, Joseph Brant Memorial, 53,597,189; Cambridge, Cambridge Memorial, 43,397,957; Campbellford, Campbellford Memorial, 8,090,968; Carleton Place, Carleton Place and District Memorial, 4.529.911: Chapleau, Chapleau General, 3.317.770: Chatham, Public General Hospital, 32,217,821; St. Joseph's Hospital, 20,499,294; Chesley, Chesley and District Memorial, 2,110,705; Clinton, Clinton Public Hospital, 5,646,833; Cobourg, Cobourg District General, 12,063,037; Cochrane, Lady Minto Hospital, 7,407,072; Collingwood, General and Marine Hospital, 13,317,061; Cornwall, Cornwall General, 21,340,223; Hôtel Dieu Hospital, 27,330,033; Deep River, Deep River Hospital, 3,808,200; Dryden, Dryden District General, 8,662,617; Dunnville, Haldimand War Memorial, 7,255,145; Durham, Durham Memorial, 3,177,567; Elliot Lake, St. Joseph's General, 11,588,959; Englehart, Englehart and District, 3,323,672; Espanola, Espanola General, 5,352,555; Exeter, South Huron Hospital, 3,847,245; Fergus, Groves Memorial Community, 9,156,157; Fort Erie, Douglas Memorial, 8,395,906; Fort Frances, Riverside Health Care Facility, 15,302,530; Geraldton, Geraldton District, 5,708,339; Goderich, Alexandra Marine and General,

11,007,183; Grimsby, West Lincoln Memorial, 11,043,146; Guelph, Guelph General, 29,299,457; St. Joseph's, 26,605,201; Hagersville, West Haldimand General, 6,898,401; Halton Hills, Georgetown and District Memorial, 11,871,933; Hamilton, Chedoke-McMaster Hospitals, 149,551,975; Hamilton Civic Hospital, 214,154,686; St. Joseph's Hospital, 141,879,753; St. Peter's Hospital, 21,884,461; Hanover, Hanover and District Hospital, 8,740,467; Hawkesbury, Hawkesbury and District General, 11,689,978; Hearst, Notre Dame Hospital, 8,420,463; Hornepayne, Hornepayne Community, 2,562,773; Huntsville, Huntsville District Memorial, 13,482,462; Ingersoll, Alexandra Hospital, 8,917,661; Iroquois Falls, Anson General Hospital, 4,892,237; Kapuskasing, Sensenbrenner Hospital, 9,663,488; Kemptville, Kemptville District Hospital, 5,331,956; Kenora, Lake-of-the-Woods Hospital, 16,279,613; Kincardine, Kincardine and District General, 6,426,750; Kingston, Hôtel Dieu Hospital, 53,133,538; Kingston General, 112,104,000; St. Mary's-of-the-Lake, 19,380,229; Kirkland Lake, Kirkland Lake and District, 13,116,326; Kitchener, Freeport Hospital, 26,386,675; Kitchener-Waterloo Hospital, 83,157,027; St. Mary's General, 40,787,511; Learnington, Learnington District Memorial, 14,497,406; Lindsay, Ross Memorial, 27,298,823; Listowel, Listowel Memorial, 7,401,549; Little Current, Manitoulin Health Centre, 8,318,931; London, Parkwood Hospital, 31,889,906; St. Joseph's Health Centre, 116,388,887; St. Mary's Hospital, 11,806,299; University Hospital, 112,631,103; Victoria Hospital, 202,799,719; Manitouwadge, Manitouwadge General, 2,529,472; Marathon, Wilson Memorial General, 2,797,434; Markdale, Centre Grey General, 4,322,872; Markham, Markham Stouffville Hospital, 41,037,527; Matheson, Bingham Memorial, 3,324,127; Mattawa, Mattawa General, 3,390,938; Meaford, Meaford General, 6,361,079; Midland, Huronia District Hospital, 14,714,544; Milton, Milton District Hospital, 12,984,871; Mississauga, Credit Valley Hospital, 81,276,451; Mississauga Hospital, 91,545,138; Moosonee, James Bay General, 6,647,762; Mount Forest, Louise Marshall Hospital, 4,469,923; Napanee, Lennox and Addington County General, 8,746,367; New Liskeard, Temiskaming Hospital, 12,763,327; Newbury, Four Counties General, 5,182,759; Newcastle, Bowmanville Memorial Hospital, 16,348,800; Newmarket, York County, 55,103,461; Niagara Falls, Greater Niagara General, 41,852,942; Niagara-on-the-Lake, Niagara-on-the-Lake General, 3,102,800; Nipigon, Nipigon District Memorial, 3,573,868; North Bay, North Bay Civic Hospital, 27,496,589; North Bay and District Health Centre, 124,728; St. Joseph's General Hospital, 21,806,347; Oakville, Oakville-Trafalgar Memorial, 47,547,225; Orangeville, Dufferin Area Hospital, 13,951,507; Orillia, Orillia Soldiers' Memorial, 33,343,899; Oshawa, Oshawa General, 100,986,946; Ottawa, Children's Hospital of Eastern Ontario, 60,540,236; Elisabeth Bruyere Health Centre, 20,912,579; Hopital Montfort, 33,373,222; Ottawa Civic, 196,168,579; Ottawa General, 113,912,335; Perley Hospital, 12,335,052; Queensway-Carleton Hospital, 36,999,726; Riverside Hospital, 36,867,403; Royal Ottawa Rehabilitation Unit, 17,811,767; Salvation Army Grace General, 24,652,122; St. Vincent, 36,993,284; Owen Sound, Grey Bruce Regional Health Unit, 51,669,746; Palmerston, Palmerston General, 4,607,065; Paris, Willett Hospital, 7,429,444; Parry Sound, Parry Sound General, 11,191,489; St. Joseph's, 4,795,994; Civic, 12,526,562; Pembroke. Pembroke Pembroke General, Penetanguishene, Penetanguishene General, 8,121,315; Perth, Great War Memorial, 8,388,443; Peterborough, Peterborough Civic, 52,065,772; St. Joseph's General, 32,822,906; Petrolia, Charlotte Eleanor Englehart Hospital, 8,094,638; Picton, Prince Edward County Memorial, 7,709,916; Port Colborne, Port Colborne General, 10,482,772; Port Hope, Port Hope and District, 5,594,910; Red Lake, Margaret Cochenour Memorial, 3,988,571; Renfrew, Renfrew Victoria Hospital, 10,449,605; Richmond Hill, York Central, 44,271,151; Sarnia, Sarnia General, 38,903,618; St. Joseph's, 40,609,982; Sault Ste. Marie, Plummer Memorial Public, 41,175,218; Sault Ste. Marie General Hospital, 33,838,556; Scuqoq, Community Memorial, 5,905,425; Seaforth, Seaforth Community, 4,684,010; Shelburne, Shelburne District, 2,921,815; Simcoe, Norfolk General, 20,867,989; Sioux Lookout, Sioux Lookout General, 4,731,572; Smiths Falls, Smiths Falls Community, 14,417,683; Smooth Rock Falls, Smooth Rock Falls Hospital, 3,017,172; Southampton, Saugeen Memorial, 4,524,640; St. Catharines, Hôtel Dieu Hospital, 42,148,293; St. Catharines General, 50,472,199; Shaver Hospital for Chest Disease,

10,566,294; St. Mary's, St. Mary's Memorial, 5,069,313; St. Thomas, St. Thomas Elgin General, 39,839,516; Stratford, Stratford General, 32,964,445; Strathroy, Strathroy Middlesex General, 13,450,650; Sturgeon Falls, West Nipissing General, 10,360,960; Sudbury, Laurentian Hospital, 48,794,741; Sudbury General, 47,564,207; Sudbury Memorial, 38,342,412; Terrace Bay, McCausland Hospital, 3,300,735; Thornhill, Vaughan Glen, 4,001,162; Thunder Bay, General Hospital of Port Arthur, 32,015,255; Hogarth-Westmount Hospital, 14,261,123; McKellar General, 48,864,205; St. Joseph's General, 25,687,860; Tillsonburg, Tillsonburg District Memorial, 14,900,979; Timmins, Porcupine General, 7,417,422; St. Mary's General, 27,439,458; Timmins District, 445,844; Toronto, Baycrest, 34,976,473; Bloorview Children's Hospital, 10,865,256; Casey House Hospice, 2,897,105; Central Hospital, 18,127,032; Clarke Institute of Psychiatry, 30,738,569; Doctor's Hospital, 37,611,367; Donwood Institute, 5,528,606; Etobicoke General, 56,265,606; Hillcrest, 5,955,395; Hospital for Sick Children, 194,110,981; Hugh MacMillan Medical Centre, 14,744,943; Humber Memorial, 43,994,129; Lyndhurst, 9,305,305; Mount Sinai, 115,700,668; North York Branson, 54,151,505; North York General, 78,200,750; Northwestern General, 39,168,843; Ontario Hospital Association, 10,000,000; Orthopaedic and Arthritic Hospital, 16,163,426; Princess Margaret, 63,095,034; Providence Hospital, 22,896,617; Queen Elizabeth, 47,643,017; Queensway General, 43,741,379; Riverdale, 44,728,778; Runnymede Chronic Care Hospital, 8,090,831; Salvation Army Grace, 10,680,034; Scarborough Centenary, 93,327,971; Scarborough General, 95,042,933; Scarborough Grace General, 49,183,912; St. Bernard's Convalescent, 2,284,293; St. John's, 12,417,984; St. Joseph's Health Centre, 98,515,910; St. Michael's Hospital, 144,344,356; Sunnybrook Medical Centre, 199,069,188; Toronto East General, 101,165,064; Toronto Hospital Corporation, 370,329,142; Wellesley, 111,892,816; West Park Hospital, 35,978,485; Women's College, 69,151,834; York Finch General, 44,409,385; Trenton, Trenton Memorial, 17,286,282; Uxbridge, Cottage Hospital, 5,470,445; Walkerton, County of Bruce General, 8,414,040; Wallaceburg, Sydenham District, 10,006,062; Wawa, Lady Dunn General, 3,726,261; Welland, Welland County General, 39,090,011; Whitby, Whitby General, 12,034,238; Wiarton, Bruce Peninsula Health Service, 5,099,178; Winchester, Winchester District Memorial, 11,634,593; Windsor, Hôtel Dieu of St. Joseph, 56,890,886; Metropolitan General, 48,199,650; Salvation Army Grace, 40,374,273; Western Hospital Centre (I.O.D.E. Unit), 42,574,789; Western Hospital Centre Riverside, 10,167,900; Wingham, Wingham and District, 8,510,383; Woodstock, Woodstock General, 24,874,373.

Operation of Related Facilities (\$363,540,812):

Alexandria, Glengarry Memorial Hospital, 130,829; Belleville, Belleville General Hospital, 537,800; Brampton, Peel Memorial Hospital, 572,800; Brantford, Lansdowne Children's Centre, 773,026; Cambridge, Cambridge Memorial Hospital, 310,132; Chatham, Kent County Children's Treatment Centre, 1,247,964; St. Joseph's Hospital, 348,655; Cobourg, Sidbrook Private Hospital, 1,462,655; Cornwall, Cornwall General Hospital, 525,311; Guelph, Homewood Sanitarium (9020), 22,690,611; Hamilton, Chedoke-McMaster Hospitals, 443,778; Kingston, Institute of Psychotherapy, 686,422; Kingston General Hospital, 377,700; Kitchener, Kitchener-Waterloo Hospital, 302,300; Rotary Children's Centre, 1,934,700; Lakefield, Lakefield Private Hospital, 326,623; London, Grace Villa, 2,523,638; Thames Valley Children's Centre, 3,562,646; Victoria Hospital, 963,000; Mississauga, Erinoak Children's Treatment Centre, 2,679,491; Mississauga Hospital, 1,056,800; Moonsonee, Moose Factory General Hospital, 4,136,423; Newmarket, York County Hospital, 392,415; Niagara Falls, Greater Niagara General Hospital, 308,948; North Bay, North Bay Civic Hospital, 162,903; Oshawa, Grandview Children's Treatment Centre, 1,519,600; Oshawa General Hospital, 238,100; Ottawa, Canadian Red Cross Society, 84,164,289; Children's Hospital of Eastern Ontario, 276,356; Elisabeth Bruyere Health Centre, 212,360; National Defence Medical Centre, 9,072,505; Ottawa Children's Treatment Centre, 2,236,700; Ottawa General Hospital, 656,071; Ottawa-Carleton District, 288,000; Ottawa Royal (Psychiatric) Hospital, 24,838,727; The M.I.S. Group, 312,520; Penetanguishene, Beechwood Private Hospital, 636,370; Perth, Wisemans Private Hospital, 1,065,911; Peterborough, Five Counties Children's Treatment Centre,

1,838,871; Peterborough Civic Hospital, 394,342; Richmond Hill, York Central Hospital, 174,800; Sarnia, Sarnia and District Children's Centre, 1,562,500; Sault Ste. Marie, Plummer Memorial Public Hospital, 242,688; Rotary Children's Centre, 810,634; Sioux Lookout, Nursing Stations, 1,094,301; Sioux Lookout Federal Hospital, 3,705,001; St. Catharines, Niagara Peninsula Children's Centre, 1,651,506; Niagara Peninsula Rehabilitation, 3,783,012; Sudbury, Laurentian Hospital, 500,478; Sudbury Algoma Hospital, 6,682,889; Thornhill, Shouldice Hospital, 3,165,243; Thorold, Maplehurst Hospital, 1,151,477; Thunder Bay, Accueil Francophone De Thunder Bay, 320,141; George Jeffrey Children's Treatment Centre, 1,247,416; Timmins, Cochrane Temiskaming Association, 669,960; Toronto, Bellwood Health Services Inc., 1,431,044; Canadian Standards Association, 267,695; Dewson Private Hospital, 930,144; Don Mills Surgical Unit Limited, 1,109,506; Hospital Council for Metro Toronto, 236,508; Hospital for Sick Children, 1,175,268; Hugh MacMillan Medical Centre, 1,267,553; M.O.R.E., 1,863,370; North York General Hospital, 1,062,500; Ontario Cancer Treatment and Research Foundation, 135,476,753; Ontario Hospital Association, 2,694,838; Runnymede Chronic Care Hospital, 265,287; Scarborough Centenary Hospital, 229,401; Scarborough General Hospital, 185,100; St. Joseph's Infirmary, 1,276,600; Sunnybrook Medical Centre, 533,884; Toronto Rehabilitation Centre, 5,589,400; University of Toronto-Eye Bank, 392,413; West Park Hospital, 155,000; 570081 Ontario Ltd., (Institute of Traumatic Restorative Surgery), 313,369; Welland, Welland County General Hospital, 373,697; Windsor, Children's Rehabilitation Centre of Essex, 1,002,281; Remedial Speech Children's Treatment Centre, 260,779; Winnipeg, Canadian Organ Replacement; 111,600; Woodstock, Woodstock General Hospital, 200,947; Woodstock Private Hospital, 693,117; Accounts under \$109,000-1,472,420.

Grants to Compensate for Municipal Taxation (\$4,067,550): Toronto, Toronto Hospital Corp., 129,900; Accounts under \$109,000—3,937,650.

Clinical Education (\$202,378,801):

Fort Frances, Riverside Health Care, 156,890; Hamilton, Chedoke-McMaster Hospitals, 20,726,832; Hamilton Civic, 1,406,827; McMaster University, 4,088,290; St. Joseph's Hospital, 1,134,947; Kenora, Lake-of-the-Woods Hospital, 198,662; Kingston, Hôtel Dieu Hospital, 2,929,188; Kingston General Hospital, 14,437,292; Queen's University, 1,122,103; London, St. Joseph's Health Centre, 6,559,146; University Hospital, 6,749,382; University of Western Ontario, 1,456,240; Victoria Hospital, 12,915,400; Mount Brydges, Southwest Middlesex Health Centre, 581,769; Ottawa, Children's Hospital of Eastern Ontario, 19,223,911; Elisabeth Bruyere Health Centre, 1,055,793; Ottawa Civic Hospital, 2,470,532; Ottawa General Hospital, 2,135,098; Royal Ottawa Rehabilitation Unit, 641,502; University of Ottawa, 2,188,212; Sturgeon Falls, West Nipissing General, 143,529; Thunder Bay, McKellar General Hospital, 286,970; Toronto, Clarke Institute of Psychiatry, 1,046,178; Doctors Hospital, 574,133; Hospital for Sick Children, 2,446,307; Mount Sinai Hospital, 2,013,204; North York Branson Hospital, 379,083; North York General Hospital, 932,647; Princess Margaret Hospital, 574,557; St. Michael's Hospital, 2,650,355; Sunnybrook Medical Centre, 3,024,706; The Michener Institute, 10,808,938; Toronto General Hospital, 9,952,171; Toronto General Hospital Postgraduate Payroll, 55,555,498; University of Toronto, 4,775,478; Wellesley Hospital, 2,052,121; Women's College Hospital, 1,144,537; Wingham, Wingham and District Hospital, 120,662; Accounts under \$109,000-1,719,711.

Grants to Compensate for Municipal Taxation—Psychiatric Hospitals (\$263,325).

Payments made for services and care provided by physicians and practitioners under the Health Insurance Plan (\$5,032,772,036).

Special Drug Program (\$31,694,302):

Hamilton, Chedoke-McMaster Hospitals, 375,097; St. Joseph's Hospital, 1,370,786; Kingston, Kingston General Hospital, 113,448; Kitchener, Kitchener-Waterloo Hospital, 680,851;

London, St. Joseph's Health Centre, 227,498; University Hospital, 2,455,161; Victoria Hospital, 2,204,483; Mississauga, Credit Valley Hospital, 693,303; Oshawa, Oshawa General Hospital, 201,078; Ottawa, Children's Hospital of Eastern Ont., 1,065,868; Ottawa Civic Hospital, 1,713,725; Ottawa General Hospital, 739,559; Royal Ottawa (Psychiatric) Hospital, 578,142; Sault Ste. Marie, Plummer Memorial Public, 156,981; St. Catharines, Hôtel Dieu Hospital, 329,215; Sudbury, Laurentian Hospital, 376,603; Toronto, Hospital for Sick Children, 2,801,328; Princess Margaret Hospital, 370,272; St. Michael's Hospital, 1,094,375; Sunnybrook Health Science Centre,4,520,730; Toronto Hospital Corporation, 7,203,076; Wellesley Hospital, 1,998,350; Accounts under \$109,000—424,373.

Ontario Drug Benefit Plan (\$933,778,064).

Assistive Devices (\$88,836,874):

Aerocare Home Medical Ltd., 175,912; Alpha Medical Supply and Services, 199,008; Amherst Homecare Limited Partnership, 321,840; ARS Vitalaire, 1,306,456; Audio Dynamic Hearing Aids, 121,370; Barrie Hearing Aid Centre, 133,079; Beltone Better Hearing Centre, 209,580; Beltone Hearing Aid Service, 163,229; Benford Medical Surgical Supplies Ltd., 162,795; Big V Pharmacies Co. Ltd., 224,751; Bloorview Children's Hospital, 244,376; Brampton Hearing Aid Services Ltd., 333,202; Brant Arts Dispensary Ltd., 126,187; Burrows Medical Oxygen Ltd., 923,666; B.A. Hall and Associates Ltd., 112,318; Calmar Orthopaedics, 269,040; Canada Care Medical Inc., 745,758; Canada Hearing Centre Ltd., 136,663; Canadian Centre for Prosthetics Inc., 415,360; Canadian Diabetes Association, 1,200,000; Canadian Hearing Society, 1,316,496; Canadian Home Therapy Ltd., 201,832; Canadian National Institute for the Blind, 148,236; Capital Ostomy Corner, 200,792; Care-Plus, 982,194; Centre for Sight Enhancement,663,260; Chedoke-McMaster Hospital/Prosthetics and Orthotics, 1,301,073; Children's Hospital of Eastern Ontario, 415,732; Children's Rehabilitation Centre of Essex County, 266,581; City Hearing Aid Centre, 161,880; Clark Ostomy Supply Co., 142,182; Clinical Orthotic Consultants, 237,307; Conval-Aid Inc., 748,366; Cowell Home Health Care and Fitness Supplies Inc., 571,939; Custom Orthotics of London, 403,987; Dale's Pharmacy Ltd., 320,663; Davidson Hearing Aid Centre Ltd., 316,636; Dean Russell Ltd., 298,258; Dell Pharmacy, 357,395; Design Prosthetic Appliance Co., 147,467; Dominion Hearing Aid Clinic, 133,160; Don Mills Hearing Aids, 129,808; Doncaster Home Health Care Centre, 6,642,522; Doncaster Medical, 499,304; Durham Medical (1983) Ltd., 374,479; Ellis Hearing Aid Service, 131,815; Erinoak Serving Young People With Physical Disabilities, 246,135; Five Counties Children's Centre, 187,931; Freeport Hospital, 249,984; Frontier Computing, 121,247; Gene Morell, 173,886; George Jeffrey Children's Treatment, 133,056; G.A. Ingram Company (Canada) Ltd., 800,941; Hamilton Prosthetics and Orthotics of London, 257,198; Handicaps Mobile Supplies and Repair, 593,055; Harold K. Arnold Hearing Aids Ltd., 298,706; Headley Medical Supplies, 379,932; Health Care Pharmacy, 187,954; Healthco Medical Supplies Ltd., 111,326; Hearing Aid Dispensary of Burlington, 187,728; Hearing Care Centre, 148,026; Hearing Clinic, 408,348; Hearing Institute Ltd., 375,118; Hewitt Therapy Services Inc., 261,231; Hitchon's Hearing Centre, 141,867; Hospital for Sick Children, 366,715; Hôtel Dieu Hospital, 195,894; House of Kraft, Orthopaedic Institute Ltd., 261,981; Hugh MacMillan Rehabilitation Centre, 4,070,059; Hugh Walter Barclay Orthotics Inc., 112,938; Hunt's Convalescent Equipment Ltd., 465,086; Imperial Optical Ltd., 114,961; Inter-City Medigas Inc., 415,507; Jobst Service Centre, 126,919; K and H Audiology Services, 140,776; Kawartha Orthopaedic Services, 343,431; Kelly's Drug Store, 148,579; Kingston General Hospital, 395,694; Kingston Oxygen and Medical Supply, 180,713; Kintech Orthopaedics Ltd., 276,641; Lakeside Homecare Services Ltd., 411,664; Lambton Professional Home Health Care Corp., 120,623; Laurentian Hospital, 268,405; Learnington Medical Supplies and Services, 125,452; Leckie Hearing Services, 132,075; Lewis and Krall Pharmacy Ltd., 239,517; London Audiology Consultants, 175,747; London Ear Clinic, 211,245; London Ostomy Centre, 416,100; London Prosthetics Company Ltd., 439,970; McIntyre Hearing Aid Service, 171,593; Medical Arts Pharmacy Ltd., 155,794; Medical Centre Drugs, 139,029; Medical Mart Supplies Ltd.,

320,882; Medichair Kitchener/Waterloo, 323,896; Medigas Inc., 1,022,702; Miloco. 120,229; Mississauga Hearing Aid Centre, 222,680; Motion Specialties, 3,940,010; Niagara Prosthetics and Orthotics, 474,775; North Bay Audiology Clinic, 180,335; Olsen Hearing Aid Service, 110,588; Ontario Medical Supply, 216,259; Ontario Ostomy Supply, 418,933; Orthopaedic Appliance Research Ltd., 193,712; Orthopaedic Services, 610,670; Ortho-Tec Ltd., 126,121; Ottawa Carleton Hearing Aid Dispensary, 252,415; Oxy-Med Ltd., 376,018; Parker Pharmacy, 210,926; Parkwood Hospital, 138,708; Pharmashield Dispensary Ltd., 138,833; Preston Medical Pharmacy, 169,812; Professional Hearing Service, 349,673; Professional Mobility and Medical Supplies, 578,612; Professional Respiratory Home Care Service Corporation, 389,858; Prosthetics Arts, 351,417; Prosthetics/Orthotics Ltd., 366,856; Protechnique Orthopaedic Appliance Laboratory, 351,168; Regional Hearing Consultants Inc., 336,406; Rehabilitation Centre for Children Inc., 528,820; Reid's Respiratory Services Company Ltd., 195,806; Respiratre Inc., 964,400; Riverdale Prosthetics, 110,086; Robillard Hearing Aid Centres, 260,433; Sault Ste. Marie Audiology, 116,200; Shopper's Drug Mart, 1,641,705; Shopper's Home Health Care Centre, 688,538; Smith Prosthetic Service Ltd., 130,418; Sound Communication, 191,444; Sound Hearing Inc., 147,169; Specialty Food Shop, 114,174; Spectrum Orthopaedic Services Inc., 261,638; Starkman Surgical Supply Ltd., 402,001; Stephen L. Grundy Company, 128,777; Sunnybrook Centre For Independent Living, 854,192; Thames Valley Children's Treatment Centre, 422,317; Thanberst Hearing Aid Service, 199,651; Therapist's Choice Medical Supplies Inc., 893,877; Therapy Supplies and Rental Ltd., 2,093,117; Thomas Specialty Health Care, 153,201; Thunder Bay Orthopaedic Inc., 354,001; Toronto Orthopaedic Appliance Services, 368,315; Truppe Health Care Products and Service Ltd., 378,781; T. Eaton Company Ltd., 505,365; Ultramatic Mobility Freedom II Inc., 1,347,707; Union Hearing Aid Centre Ltd., 250,768; University of Waterloo, 1,150,000; Upper Canada Hearing and Speech Centre, 130,141; Ventor Inc., 193,671; Webb Ocular Prosthetics, 407,328; West Park Hospital, 268,276; West Park Prosthetic Manufacturing Ltd., 642,886; Wilder Medical Supply Ltd., 311,844; W. Ross MacDonald School, 236,154; Zenatone Corp., 179,919; Accounts under \$109,000—18,796,529.

Canadian Diabetes Association (\$1,216,800).

Laboratory Proficiency Testing—costs and expenses (\$2,377,798): Ontario Medical Association, 2,377,798.

Health Promotion Program (\$10,522,501):

Algoma Youth and Child Services, 162,800; Black Creek Focus Group, 131,775; Brant County Health Unit, 501,650; Cabbagetown Community Arts Co. Inc., 241,210; Canadian Mental Health Organization, 211,958; Downtown Community Organization, 205,980; East York Health Unit, 133,825; Conflict Mediation Services of Downsview, 148,075; First Nation Council, 175,000; Homewood Sanitorium of Guelph, 183,250; Human Services Planning Council, 425,000; Smoking and Health Action Foundation, 300,000; Laurentian University, 267,650; North York Community Credit Union, 182,834; Ontario Association of Distress Centres, 141,950; Mamawesen North Shore Tribal Council, 372,069; Ontario Prevention Clearing House, 880,570; Ontario Public Health Association, 141,250; Parkdale Community Health Centre, 240,668; Regional Municipality of Ottawa-Carleton, 133,825; St. Joseph's Hospital, 109,440; Smoking and Health Action Foundation, 250,000; Regional Municipality of York, 276,650; Vanier Focus Community, 194,923; Accounts under \$109,000—4,510,149.

Extended Care Program (\$539,611,523).

Provincial Aid re: Homes for Special Care (\$67,092,805).

Home Care Assistance (\$490,044,254):

Belleville, Hastings and Prince Edward, 11,121,371; Brampton, Peel Regional, 16,361,076; Brantford, Brant County, 9,759,878; Brockville, Leeds, Grenville, 9,790,751; Burlington,

Halton Region, 14,669,288; Chatham, Kent-Chatham, 7,682,528; Clinton, Huron County, 2.406.469; Cornwall, Eastern Ontario, 15,569,532; Guelph, Wellington-Dufferin, 12,974,669; Hamilton, Hamilton-Wentworth, 26,975,715; Huntsville, Muskoka-East Parry Sound, 5,626,816; Kenora, Northwestern, 4,342,407; Kingston, Kingston, Frontenac, 16.611,814; Kirkland Lake, Timiskaming, 2,420,902; Lindsay, Haliburton, Kawartha, Pine Ridge District, 11,215,029; London, Middlesex-London, 20,960,124; Midhurst, Simcoe County, 15,178,972; Newmarket, York Regional, 10,995,253; North Bay, North Bay and District, 7,554,498; Oshawa, Durham Region, 12,819,525; Ottawa, Ottawa-Carleton, 48,554,761; Owen Sound, Grey-Bruce, 10,263,780; Parry Sound, Parry Sound, 1,834,762; Pembroke, Renfrew County, 9,561,187; Peterborough, Peterborough, 6,736,401; Sarnia, Sarnia Lambton, 6,079,909; Sault Ste. Marie, Algoma, 6,809,983; Simcoe, Haldimand-Norfolk, 10,319,589; St. Catharines, Niagara Region, 15,120,310; St. Thomas, Elgin-St. Thomas, 4,238,724; Stratford, Perth County, 3,103,307; Sudbury, Sudbury and District, 13,150,370; Thunder Bay, Thunder Bay, 5,837,803; Timmins, Porcupine, 4,668,817; Waterloo, Waterloo Regional, 13,794,079; Willowdale, Metropolitan Toronto, 68,718,902; Windsor, Windsor-Essex, 21,573,300; Woodstock, Oxford County, 4,408,669; Accounts under \$109,000-232,984.

Arthritis Society—Ontario Division (\$3,706,704).

Placement Coordination Services (\$5,908,931):

Brampton, Peel Regional, 401,966; Brantford, Victorian Order of Nurses, 160,259; Brockville, Leeds, Lanark and Grenville, 259,235; Chatham, Victorian Order of Nurses, 164,898; Cornwall, Eastern Counties, 270,831; Guelph, St. Joseph's Hospital, 257,419; Hamilton, Victorian Order of Nurses, 402,714; Kingston, Kingston Frontenac, 184,623; Kitchener, St. Mary's General Hospital, 331,614; London, Victorian Order of Nurses, 527,084; Newmarket, York Branch Victorian Order of Nurses, 246,402; Oakville, Placement Coordination Service of Halton Inc., 200,407; Oshawa, Durham Region Placement Coordination, 202,452; Ottawa, Ottawa-Carleton Placement Coordination, 512,973; Peterborough, Family Counselling Service, 175,381; Sarnia, Victorian Order of Nurses, 202,100; Sault Ste. Marie, Victorian Order of Nurses, Algoma, 180,007; Simcoe, Norfolk General Hospital, 131,355; Sudbury, Manitoulin Sudbury District Placement Coordination Service, 238,180; Thorold, Niagara Placement Coordination, 320,967; Thunder Bay, Thunder Bay District Placement, 199,550; Timmins, Placement Coordination Service Porcupine Health Unit, 117,757; Windsor, Victorian Order of Nurses, 220,757.

Underserviced Area Plan (\$13,751,932):

Canadian National Institute for the Blind, 128,997; Geraldton District Hospital, 126,538; Lady Dunn General Hospital, 214,359; Nipigon District Memorial Hospital, 159,153; Northern Outreach Program, 789,960; Notre Dame Hospital, 119,528; Parry Sound District General Hospital, 275,506; J. W. Roche, 137,399; St. Mary's General Hospital, 134,658; Sensenbrenner Hospital, 111,590; Township of Rutherford and George Island, 158,853; J. D. Taylor, 157,424; J. E. H. Von Herbing, 159,196; The Wright Clinic, 115,918; Accounts under \$109,000—10,962,853.

Northern Travel Program (\$14,371,937).

Independent Health Facilities (\$6,071,410).

Community Health Centres (\$56,419,079):

Access Alliance, 1,329,284; Almaguin Health Centre (East Parry Sound), 360,000; Anishnawbe Health Toronto, 1,378,928; Association of Ontario Health Centres, 207,976; Barrie Community Health Centre, 1,018,275; The Bernard Betel Centre of Creative Living, 224,622; Black Creek Community Health Centre, 757,299; Carlington, 1,196,542; Centre de santé communautaire de l'Estrie, 1,433,291; Centre médico-sociale communautaire, 1,033,382; Centretown Community Health Centre, 2,817,555; Davenport Perth Neighbourhood Centre, 1,337,250; East End Health Services, 1,329,000; Flemington,

2,044,234; Four Villages (Frank O'Leary), 1,112,755; Guelph Community Health Centre, 984,038; Lakeshore Area Multi-Service Project (LAMP), 1,826,113; Lawrence Heights, 1,669,390; London Intercommunity Health Centre, 1,058,289; Longlac, 128,358; Mary Berglund, 830,398; Merrickville District Community Health and Service Centre, 568,793; Ministry of Community and Social Services, 775,553; North Hamilton, 2,013,191; North Kingston, 1,216,089; Ogden-East End, 694,467; Parkdale, 1,495,135; Pinecrest-Queensway Community Service Centre, 905,127; Planned Parenthood of Toronto, 441,744; Portland District, 489,766; Regent Park, 1,794,637; Sandy Hill, 3,760,901; Sandwich Health Centre, 1,239,042; Somerset West (Dalhousie), 2,651,876; South-East Ottawa Resources Centre, 1,446,759; South Oshawa, 729,830; South Riverdale 2,107,452; Stonegate, 1,119,835; Teen Health Centre, 1,108,331; Tweed and Area, 922,230; West Central, 2,712,304; West Hill, 610,541; Woolwich, 641,848; York Community Services, 1,357,720; Yonge-Eglington Health Centre The Health Station, 660,119; Women's Health in Women's Hands, 463,868; Account under \$109,000—414,942.

Community Mental Health Facilities (\$139,643,654):

Alliston, Stevenson Memorial Hospital, 333,673; Atikokan, Atikokan General Hospital, 182.891;

Barrie, Community Awareness Program, 490,321; Non-Crisis Counselling Program, 118,700; Royal Victoria Hospital, 829,828; Belleville, Belleville General Hospital, 840,609; Community Mental Health Program Hastings, 522,092; Quinte and Region Community, 188,441; Youth Habilitation (Quinte), 230,527; Bracebridge, Community Mental Health Services, 1,150,574; Brampton, Friends and Advocates-Peel, 211,006; Peel Activities Rehabilitation, 758,342; Peel Memorial Hospital, 729,572; Brantford, Alternatives Activity Centre, 390,892; Brantford General Hospital, 184,669; Brantford Psychiatric Day Therapy, 448,168; Ethnic Counselling Network, 181,317; Brockville, Brockville Friendship Centre, 470,163; Leeds and Grenville Community Mental Health, 448,845; Leeds Grenville Phased Housing, 593,400; Burlington, Joseph Brant Memorial Hospital, 766,821; Summit Halfway House Inc., 481,212;

Cambridge, Cambridge Active Self Help, 119,733; Cambridge Memorial Hospital, 565,596; Campbellford, Campbellford Memorial Hospital, 243,289; Chatham, Post Hospital Assertive Community Program, 188,745; Public General Hospital, 898,431; Rebuilding Your Self Esteem, 128,922; Rehabilitation Action Program, 134,982; Residential Services, 561,707; William House, 373,836; Cobourg, Cobourg District General Hospital, 501,540; Cochrane, Minto Counselling Centre, 615,625; Collingwood, General and Marine Hospital, 506,267; Cornwall General Hospital, 1,163,551;

Downsview, Community Occupational Therapy Association, 2,806,171; Youth Clinical Service, 472,238; Dryden, Dryden District General Hospital, 378,223; Dunnville, True Experience Housing, 122,952; True Experience Work Program, 124,366;

Etobicoke, Mental Health Centre, 472,001; Friends and Advocates Centre, 362,297;

Fonthill, Niagara Clubhouse, 204,526; Niagara Housing Program, 474,234; Fort Frances, Anishinabeg Community Counselling, 184,460; Canadian Mental Health Association Clubhouse, 233,585; Opsa Sunset, 126,711; Riverside Health Care Facility, 652,620;

Geraldton, North of Superior Community Mental Health, 520,447; Goderich, Alexandra Marine and General, 838,816; Guelph, Community Links Program, 188,026; Community Mental Health Clinic, 392,256; Community Mental Health Council, 2,392,079; Guelph Housing Registry, 244,579; Homes for Psychiatric Rehabilitation, 284,909;

Haliburton, Haliburton County Counselling, 128,633; Hamilton, Canadian Mental Health Assoc., 750,731; Community Social Vocational Rehabilitation Schizophrenia Inc.,

1,329,251; Mental Health Promotion, 249,980; St. Joseph's Hospital, 1,234,762; Supportive Housing Program, 214,757; Wellington Psychiatric Outreach, 406,604; Hawkesbury, Hawkesbury and District General, 827,007;

Inglewood, Peace Ranch, 335,011;

- Kapuskasing, Hearst/Kapuskasing/Smooth Rock Counselling Service, 689,570; Supportive Independent Living, 357,717; Kenora, Kenora Community Residential Resources, 714,676; Lake-of-the-Woods Hospital, 902,060; Northland Outreach Program, 223,675; Kingston, Community Activity Centre, 223,618; Community Crisis Service, 399,560; Crescent Group Home, 476,601; Kingston Friendship Homes, 820,611; Psychiatric Survivors of Kingston, 112,467; Kirkland Lake, Community Contact/Community Mental Health Association, 164,013; Timiskaming Mental Health Program, 665,350; Kitchener, Achievement in Motion, 111,054; Kitchener-Waterloo Hospital, 997,980; Waterloo Regional Homes, 860,488;
- Leamington, Leamington District Memorial, 220,544; Lindsay, Canadian Mental Health Assoc., 314,858; Ross Memorial Hospital, 837,858; Survivors Psychiatric Advocates, 126,951; London, Extended Campus Programs University of Western Ontario, 161,923; Men's Mission and Rehabilitation, 149,168; University Hospital, 775,383; Victoria Hospital, 609,082; Western Ontario Therapeutic, 1,341,615; Wotch-Exeter Centre, 287,308; Wotch Housing Program, 591,524; Lucan, Crest Centre, 741,854;
- Midland, Wendat Community Support Program, 259,974; Mississauga, Credit Valley Hospital, 363,300; Mississauga Hospital, 1,285,420; Moosonee, James Bay General Hospital, 408,119;
- Napanee, Lennox and Addington County, 347,832; Newmarket, Co-ordinating Advisory Committee, 235,555; New Directions Self Help, 347,686; York County Hospital, 253,947; York Regional Mental Health, 251,892; York Support Services, 1,132,200; Niagara Falls, Greater Niagara General, 333,337; North Bay, Canadian Mental Health Assoc./Nipissing, 519,019; North Bay Housing Program, 326,417; North Bay Drop-In Centre, 194,465; North Bay Case Management Program, 289,687; North Bay Community Housing, 240,268; North York, Friends and Advocates Centre of North York, 295,487; Seneca College of Applied Arts and Technology, 193,578;
- Oakville, Halton Work Programme, 582,374; North Halton Mental Health, 506,285; Oakville Re-entry Homes, 236,133; Oakville-Trafalgar Memorial, 525,249; Oasis, 326,506; Orillia, Orillia Soldiers' Memorial, 544,223; Oshawa, COPE Mental Health Program, 298,766; Housing Program Co-operative Residence, 1,602,423; Oshawa General Hospital, 1,201,420; Ottawa, Causeway Work Centre II, 402,877; Children's Hospital of Eastern Ontario, 176,025; Community Progress, 332,517; Family Service Centre Social, 255,451; Hopital Montfort, 636,673; Northern Ontario Francophone, 677,820; Ottawa Civic Hospital, 159,055; Ottawa General Hospital, 1,403,854; Ottawa Salus Corporation, 1,107,659; Queensway-Carleton Hospital, 176,025; Regional Case Management Program for Ottawa, 346,660; Royal Ottawa (Psychiatric) Hospital, 158,814; Owen Sound, Bruce Primary Counselling, 1,130,265; Union Place, 384,865;
- Pembroke, Pembroke General Hospital, 471,701; Renfrew County and District Health, 168,000; South Renfrew Mental Health, 210,901; Peterborough, Peterborough Group H, 387,802; Peterborough Civic Hospital, 873,867;
- Red Lake, Margaret Cochenour Memorial, 236,056; Renfrew, Renfrew Victoria Hospital, 211,970; Richmond Hill, York Central Hospital, 636,949;
- Sarnia, Supportive Housing Options, 116,807; Community Integration Program, 413,424; Lambton Health Unit Community Mental Health, 138,916; Mental Health Sarnia Lambton,

198,833; Sarnia General Hospital, 240,211; Sault Ste. Marie, Algoma Community Psychiatric Case Management, 252,177; Canadian Mental Health (Sault Ste. Marie), 158,558; Canadian Mental Health Association, 264,936; Plummer Memorial Public, 1,233,901; Scarborough, Mobile Crisis Program Scarborough, 338,193; Mental Health Co-ordinating Group, 209,371; Simcoe, Abel Enterprises, 212,728; Adult Mental Services Haldimand, 735,848; Sioux Lookout, Sioux Lookout General Hospital, 220,387; Smiths Falls, Community Mental Health Service, 615,496; Southampton, Bruce Shoreline Family, 354,772; St. Catharines, Niagara Community Mental Health, 377,873; St. Catharines General Hospital, 373,732; St. Thomas, Elgin Community Mental Health, 224,293; Mental Health Elgin Co-operative, 316,635; Stratford, Perth County Branch Housing, 457,610; Stratford General Hospital, 419,012; Strathroy, S.E.A.R.C.H. Community Services, 223,723; Sturgeon Falls, West Nipissing General Hospital, 254,244; Sudbury, Canadian Mental Health Association Housing, 153,302; Canadian Mental Health Association, 268,672; Sudbury Algoma Hospital, 1,586,382; Sudbury General Hospital, 1,662,994;

Thornhill, The Chaitikvan Foundation, 311,729; Thunder Bay, Alpha Court Non-Profit Housing Corporation, 554,984; Lakehead Psychiatric-New Directions, 440,620; Dilico Ojibway Child and Family, 139,178; McKellar General Hospital, 329,523; Opsa Thunder Bay Chapter, 127,913; Rehabilitation Action Program, 119,472; Wequedong Lodge Group Home, 140,549; Timmins, Housing Program, 432,871; Intrepid Place Program, 273,126; St. Mary's General Hospital, 448,528; Toronto, A-Way Courier Express, 160,233; Adjustment Into Society Inc., 261,309; Adult Mental Health Co-ordination, 497,984; Among Friends Centre, 151,843; Anglican House Transitional M12, 279,430; Anglican Houses-Whitby, 285,440; Anglican Houses-Wilkinson, 377,854; Applause Community Development Corp., 321,405; Baycrest Hospital, 888,870; Bayview Community Services, 403,598; Boundless Adventures Inc., 265,938; Clarke Institute of Psychiatry, 215,584; Housing Alternatives, 551,307; Community Resources Consultants, Community 1,947,149; Community Housing Support Services, 350,621; Connect Housing Services. 342,383; Depressive and Manic Depressive, 181,915; East York Mental Health Coordinating Group, 205,546; East York Mental Health Counselling, 372,637; Eden Community House, 394,687; Etobicoke General Hospital, 496,785; Evac, Toronto, 270,895; Fresh Start, 146,042; George Brown College for Youth, 216,355; George Brown College Rehabilitation, 279,225; Gerstein Centre, 1,812,814; Getting In Touch, 148,057; Homeward Mental Health Project, 279,015; Hong Fook Mental Health Service, 568,785; Hospital for Sick Children, 1,129,021; Houselink Community Homes Inc., 1,341,566; Humber Memorial Hospital, 778,402; Incest Survivor Group, 205,334; Madison Avenue Residence, 1,089,361; Margaret Frazer House, 474,355; Mental Health Co-ordinating, 115,044; Mental Health Program Place, 1,083,652; Mental Health Ontario Community Development, 1,794,270; Mississauga Supportive Housing, 810,466; Mount Sinai Hospital, 196,003; New Dimensions in Community, 466,497; New Outlook-Central Toronto, 533,192; North York Branson Hospital, 156,919; North York General Hospital, 602,943; Northwestern General Hospital, 520,122; On Our Own, 157,214; Ontario Psychiatric Survivors, 118,456; Ontario Association of Distress Centre, 216,229; Ontario Friends of Schizophrenia, 193,956; Opportunity for Advancement, 145,800; Parkdale Activity and Recreation, 688,657; Progress Place Club House, 1,612,785; Regeneration House, 705,145; Rehabilitation Action Program, 346,838; Salvation Army Day Care, 456,741; Salvation Army Transition Employment Program, 170,213; Scarborough Centenary Hospital, 668,171; Scarborough General Hospital, 705,807; Scarborough Grace General Hospital, 340,020; Sistering, 590,606; St. Christopher House, 253,395; St. Joseph's Health Centre, 565,028; St. Jude Homes for the Homeless, 143,232; Street Haven Joubert House, 195,843; Street Health, 267,966; Sunnybrook Health Science Centre, 450,172; Supportive Housing Coalition, 262,483; Toronto-Sound Times, 191,403; Toronto East General Hospital, 1,656,590; Toronto Hospital Corporation, 1,424,636; Trinity Square Café, 288,376; West Humber Homes, 511,228; West Park Hospital, 244,894; Women's College Hospital, 960,719; Womens Counselling Referral, 323,857; Woodgreen Community Centre, 125,850; York Finch General Hospital, 151,069; 416 Drop-In Centre, 319,078;

Vanier, Hébergement Renaissance Inc., 305,981;

Wallaceburg, Sydenham District Hospital, 156,703; Waterloo, Aftercare Service Co-ordination, 963,733; Welland, Gateway Residence of Niagara, 232,448; Welland County General Hospital, 339,844; Weston, Etobicoke Mental Health, 375,838; Whitby, Colborne Residential Service, 1,099,576; Wiarton, Bruce Peninsula Co-operative Residence, 317,697; Windsor, Canadian Mental Health Co-operation, 659,421; Community Affirmative Management Program, 1,251,957; The Hospice of Windsor, 112,948; Western (I.O.D.E. Unit), 857,691; Windsor Y.M.-Y.W.C.A., 347,250; Woodstock, Woodstock General Hospital, 125,253; Accounts under \$109,000—6,701,086.

Ontario Mental Health Foundation (\$447,200).

Alcohol and Drug Dependency (\$65,173,993):

Aurora, Addiction Services for York, 518,690; Barrie, Royal Victoria Hospital, 734,352; Simcoe Outreach Services, 524,336; Belleville, Addictions Training Assessment, 250,744; Blind River, Anishnable Naadmaaqi, 322,251; Bracebridge, Addiction Outreach for Muskoka, 348,482; Brampton, Assessment Referral Case Management, 352,455; Peel Memorial Hospital, 1,156,347; Brantford, Addiction Assessment Service, 374,538; Brant Alcove Rehabilitation, 192,830; Brockville, Brockville General Hospital, 196,332; Burlington, Halton Alcohol and Drug Addiction, 567,643; Carlton Place, Carleton Place Alwood Recreation, 513,492; Chatham, Kent City Alcohol Day Care, 418,797; Clinton, Huron Addiction Assessment, 214,481; Cornwall, Cornwall General Hospital, 569,906; Eastern Ontario Addictions, 270,901; Downsview, Youth Clinical Services, 131,265; Elliot Lake, Addiction Counselling, Family, 229,288; St. Joseph's General Hospital, 1,162,229; Fort Frances, Riverside Health Care Facility, 122,645; Geraldton, North of Superior Assessment, 237,455; Guelph, Community Alcohol and Drug Services, 1,094,483; Stonehenge Therapeutic, 606,827; Hamilton, Assessment and Referral Centre, 460,871; Alternatives for Youth, 315,571; Hamilton Civic Hospital, 627,526; Hamilton Detox Drop-In, 169,576; St. Joseph's Hospital, 528,929; Hearst, La Maison Renaissance Inc., 498,427; Kapuskasing, North Cochrane Addiction Service, 535,766; Kenora, Lake-of-the-Woods Hospital, 1,339,269; Sacred Circle-People Spirit, 307,504; Sacred Circle-Youth Addiction, 192,614; Kingston, Alcohol Referral Centre, 354,121; Hôtel Dieu Hospital, 682,329; Options for Change, 214,521; Kirkland Lake, Harmony House Inc., 366,874; Timiskaming Alcohol Assessment, 148,421; Kitchener, Alcontrol Homes, 373,005; Kitchener-Waterloo Hospital, 619,570; St. Mary's General Hospital, 317,771; London, Drug and Alcohol Registry of Treatment, 414,943; St. Joseph's Health Centre, 604,803; Thames Valley Addiction Assessent, 323,050; Milton, Hope Place for Women, 617,339; Muskrat Dam, Reverend Tommy Beardy Memorial, 327,240; Napanee, Lennox and Addington Addiction County, 253,375; North Bay, Nipissing Detox Centre, 517,348; Nipissing District Drug Alcohol, 304,709; St. Joseph's Centre Alcohol, 1,532,931; Opasatika, Maison Arc-en-ciel, 444,041; Oshawa, Oshawa General Hospital, 643,299; Ottawa, Addiction Assessment South of Ottawa, 471,562; Amethyst Womens Addictions, 485,047; Centretown Community Health, 313,661; Elisabeth Bruyere Health Centre, 842,384; Rideauwood Institute, 725,680; Royal Ottawa Psychiatric Hospital, 785,380; Youth Drug and Alcohol Treatment, 145,611; Owen Sound, Alcohol Assessment and Referral, 574,810; Grey Bruce Regional Health, 1,056,791; Pembroke, Alcohol and Drug Assessment, 222,600; Peterborough, Fourcast Incorporated Substance Abuse, 374,801; Port Colborne, Port Colborne General Hospital, 857,043; Renfrew, Pathways Alcohol and Drug Counselling Services, 222,104; Sarnia, Sarnia General, 419,955; Sault Ste. Marie, Alcohol Substance Abuse Rehabilitation, 257,503; Plummer Memorial Public Hospital, 860,836; Algoma Health Unit Assessment, 235,918; Alternatives for Youth, 259,232; Simcoe, Addiction Assessment, 434,200; Norfolk General Hospital, 665,094; Sioux Lookout, Sioux Lookout General, 292,636; Smiths Falls, Tri-County Addictions, 277,422; Smooth Rock Falls, Smooth Rock Falls, 652,444; St. Catharines, Alcohol and Drug Treatment Centre, 344,175; Hôtel Dieu Hospital, 1,191,898; Niagara Alcohol and Drug Assessment, 458,141; Stratford, Perth Addiction Centre Inc., 337,803; Sudbury, Northern

Residential Treatment, 473,417; Robins Hill Aftercare Service, 155,097; Sudbury Algoma Hospital, 1,948,691; Salvation Army Addiction, 262,540; Thamesville, Westover Treatment Centre, 1,064,137; Thunder Bay, St. Joseph's General Hospital, 2,435,629; Thunder Bay Alcohol Assessment and Referral Follow-Up, 241,544; Weendahmagen Alcohol/Drug Abuse, 352,399; Timmins, Jubilee Centre, 492,332; South Cochrane Addiction Service, 322,518; Toronto, Addiction Research Foundation, 631,261; Community Addictions Outreach Program, 524,956; Community Old Persons Alcohol, 226,540; Doctors Hospital, 795,008; Donwood Institute, 822,908; Humber Memorial Hospital, 477,902; Jean Tweed Treatment Centre, 1,156,586; Renascent Fellowship, 2,158,043; St. Vincent de Paul Ozanam, 145,930; St. Joseph's Health Centre, 665,768; St. Michael's Hospital, 607,271; Streethaven-Addictions Case, 112,362; The Corner Drop In, 127,653; Toronto East General, 931,130; Toronto Hospital Corporation, 770,858; Y.M.C.A. of Metro Toronto Youth, 732,689; 416 Addiction Case Management, 162,182; Vanier, Maison Fraternité, 967,784; Welland, Homes for Reflection, 360,455; Williamstown, Mount Carmel House Treatment Centre, 437,369; Windsor, Brentwood Recovery Home, 859,266; Western Hospital Centre, 1,040,782; Woodbridge, The Vittanova Foundation, 136,450; Woodstock, Maplewood Counselling, 192,899; Accounts under \$109.000-3.470.394.

Addiction Research Foundation (\$37,347,490).

Official Local Health Agencies—Operating Grants under the Public Health Act (\$185,998,856):

Belleville, Hastings and Prince Edward Counties Health Unit, 3,312,144; Bracebridge, Muskoka-Parry Sound Health Unit, 2,500,216; Brampton, Peel Regional Health Unit, 10,758,405; Brantford, Brant County District Health Unit, 2,923,184; Brockville, Leeds. Grenville and Lanark District Health Unit, 3,511,761; Chatham, Kent-Chatham Health Unit, 2,138,745; Clinton, Huron County Health Unit, 1,465,826; Cobourg, Haliburton, Kawartha, Pine Ridge Health Unit, 3,913,898; Cornwall, Eastern Ontario Health Unit, 3,744,848; Etobicoke, City of Etobicoke Health Unit, 3,247,146; Fergus, Wellington-Dufferin-Guelph Health Unit, 3,009,518; Hamilton, Hamilton-Wentworth Health Unit, 10,429,293; Kenora, Northwestern Health Unit, 3,153,287; Kingston, Kingston, Frontenac, Lennox Health Unit, 4,066,600; Kirkland Lake, Timiskaming Health Unit, 1,581,718; Kitchener, Waterloo Regional Health Unit, 6,410,853; London, Middlesex-London Health Unit, 7,554,980; Midhurst, Simcoe County Health Unit, 6,408,073; Newmarket, York Regional Health Unit, 6,977,079; North Bay, North Bay and District Health Unit, 2,655,369; Oakville, Halton Regional Health Unit, 4,981,507; Oshawa, Durham Regional Health Unit, 5,130,503; Ottawa, Ottawa-Carleton Regional Health Unit, 12,683,824; Owen Sound, Bruce-Grey Owen Sound Health Unit, 2,794,120; Pembroke, Renfrew County Health Unit, 2,897,849; Peterborough, Peterborough County Health Unit, 2,167,487; Sarnia, Lambton Health Unit, 2,327,986; Sault Ste. Marie, Algoma Health Unit, 2,884,423; Scarborough, City of Scarborough Health Unit, 4,785,180; Simcoe, Haldimand-Norfolk Health Unit, 2,266,375; St. Thomas, Elgin-St. Thomas Health Unit, 2,219,258; St. Catharines, Niagara Region Health Unit, 5,983,067; Stratford, Perth District Health Unit, 1,582,500; Sudbury, Sudbury and District Health Unit, 5,083,004; Thunder Bay, Thunder Bay District Health Unit, 3,288,248; Timmins, Porcupine Health Unit, 3,347,009; Toronto, Borough of East York Health Unit, 2,224,330; City of York Health Dept., 1,709,265; Toronto City Health Dept., 13,835,633; Willowdale, North York Health Dept., 6,891,870; Windsor, Metro Windsor-Essex Health Unit, 5,288,698; Woodstock, Oxford County Health Unit, 1,863,777.

Family Planning (\$17,589,047):

Belleville, Hastings and Prince Edward Counties Health Unit, 468,192; Bracebridge, Muskoka-Parry Sound Health Unit, 225,464; Brampton, Peel Regional Health Unit, 1,114,647; Brantford, Brant County District Health Unit, 358,316; Brockville, Leeds, Grenville and Lanark District Health Unit, 352,535; Chatham, Kent-Chatham Health Unit, 203,157; Cobourg, Haliburton, Kawartha, Pine Ridge Health Unit, 284,250; Cornwall, Eastern Ontario Health Unit, 320,234; Etobicoke, City of Etobicoke Health Unit, 354,217; Fergus, Wellington-Dufferin-Guelph Health Unit, 433,581; Hamilton, Hamilton-Wentworth Health

Unit, 673,168; Kenora, Northwestern Health Unit, 291,322; Kingston, Kingston, Frontenac and Lennox Health Unit, 309,328; Kirkland Lake, Timiskaming Health Unit, 144,009; Kitchener, Waterloo Regional Health Unit, 444,715; London, Middlesex-London Health Unit, 535,608; Midhurst, Simcoe County Health Unit, 525,675; Newmarket, York Regional Health Unit, 445,115; North Bay, North Bay and District Health Unit, 282,048; Oakville, Halton Regional Health Unit, 325,592; Oshawa, Durham Regional Health Unit, 444,968; Ottawa, Ottawa-Carleton Regional Health Unit, 687,958; Owen Sound, Bruce-Grey Owen Sound Health Unit, 212,728; Pembroke, Renfrew County Health Unit, 137,132; Peterborough, Peterborough County Health Unit, 233,853; Sarnia, Lambton Health Unit, 290,684; Sault Ste. Marie, Algoma Health Unit, 277,380; Scarborough, City of Scarborough Health Unit, 594,544; Simcoe, Haldimand-Norfolk Health Unit, 242,427; St. Thomas, Elgin-St. Thomas Health Unit, 142,061; St. Catharines, Niagara Regional Health Unit, 638,329; Stratford, Perth District Health Unit, 149,785; Sudbury, Sudbury and District Health Unit, 421,608; Thunder Bay, Thunder Bay District Health Unit, 424,266; Timmins, Porcupine Health Unit, 294,506; Toronto, Borough of East York Health Unit, 433,601; City of York Health Dept., 321,534; Toronto City Health Dept., 2,192,627; Willowdale, North York Health Dept., 660,734; Windsor, Metro Windsor-Essex Health Unit, 470,841; Woodstock, Oxford County Health Unit, 145,693; Accounts under \$109,000—80,615.

Speech and Audiology Programs (\$3,625,147):

Bracebridge, Muskoka Spa, 229,902; Kenora, Northwestern Spa, 306,092; Kingston, Kingston Frontenac Lennox and Addington, 197,173; Kirkland Lake, Timiskaming Spa, 168,419; North York, The Aphasia Centre, 423,359; Sault Ste. Marie, Algoma Spa, 161,404; Stouffeville, York-Durham Aphasia Centre, 139,571; Thunder Bay, Thunder Bay District Health, 301,530; Timmins, Porcupine Spa, 241,630; Toronto, Canadian Hearing Society, 631,886; Speech Foundation of Ontario, 558,177; Accounts under \$109,000—266,004.

Outbreaks of Diseases—costs and expenses (\$27,215,888):

Government Pharmacy Account, 24,039,951; National Food Distribution Centre for the Treatment of Hereditary Metabolic Diseases Inc., 483,137; Accounts under \$109,000—2,692,800.

AIDS Prevention and Control (\$14,867,318):

Belleville, Hastings and Prince Edward, 158,983; Brampton, Peel Regional Health Unit, 533,823; Brantford, Brant County District Health Unit, 117,168; Brockville, Leeds, Grenville and Lanark District Health Unit, 129,953; Chatham, Kent-Chatham Health Unit, 152,924; Etobicoke, City of Etobicoke Health Unit, 215,585; Guelph, AIDS Committee of Guelph, 161,300; Hagersville, Chiefs of Ontario, 305,450; Hamilton, Hamilton AIDS Network, 317,827; Hamilton-Wentworth Health Unit, 309,083; Kingston, Kingston AIDS Project, 155,953; Kingston Frontenac Lennox and Addington, 229,415; Kitchener, Kitchener AIDS Committee Cambridge, 171,931; Waterloo Regional Health Unit, 499,742; London, AIDS Committee of London, 400,008; Middlesex-London Health Unit, 319,718; Midhurst, Simcoe County Health Unit, 267,555; Newmarket, York Region Health Unit, 273,296; North Bay, AIDS Committee of North Bay, 120,498; North Bay and District Health Unit, 193,202; Oakville, Halton Region Health Unit, 152,179; Oshawa, Durham Regional Health Unit, 183,298; Ottawa, AIDS Committee of Ottawa, 396,439; Ottawa-Carleton Regional Health Unit, 506,500; Owen Sound, Bruce-Grey-Owen Sound Health Unit, 140,468; Peterborough, Peterborough AIDS Resource, 175,077; Scarborough, City of Scarborough Health Unit, 150,479; Simcoe, Haldimand-Norfolk Health Unit, 116,785; St. Catharines, AIDS Committee of Niagara, 166,779; Niagara Regional Health Unit, 394,080; Sudbury, AIDS Committee of Sudbury, 291,482; Sudbury and District Health Unit, 270,641; Thunder Bay, AIDS Committee of Thunder Bay, 289,063; Thunder Bay District Health Unit, 144,724; Toronto, Addiction Research Foundation, 153,481; AIDS Committee of Toronto, 415,064; Black Coalition of AIDS Prevention, 180,428; Hemophilia Ontario, 256,255; Toronto City Health Department, 920,157; Toronto People with AIDS Foundation, 327,876; Willowdale, North York Health Unit, 419,558; Windsor, AIDS

Committee of Windsor, 270,987; Metro Windsor-Essex Health Unit, 266,922; Accounts under \$109,000—3,245,182.

Tuberculosis Prevention—costs and expenses (\$1,373,514):
Government Pharmacy Account, 1,016,961; Accounts under \$109,000—356,553.

Venereal Disease Control (\$697,418): City of Toronto, 240,000; Accounts under \$109,000—457,418.

Association of Local Official Health Agencies (\$227,304).

Ontario Council on Community Health Accreditation (\$44,606): Accounts under \$109,000—44,606.

Ontario Public Health Association (\$53,000).

Miscellaneous Grants (\$9,000).

Payments to Ambulance Service Local Government (\$39,983,503):

Longlac, Longlac Volunteer Ambulance, 119,730; Minden, Haliburton County Ambulance, 937,049; Nakina, Nakina Volunteer Ambulance, 109,680; Noelville, Noelville Ambulance Service, 237,751; Sioux Narrows, Township of Sioux Narrows, 145,493; South River, South River Ambulance, 253,674; Temegami, Temegami Ambulance Service, 307,907; Timmins, City of Timmins, 182,951; Tobermory, St. Edmunds Volunteer Ambulance, 134,700; Toronto, Municipality of Metro Toronto Ambulance, 36,737,981; Wasaga Beach, Town of Wasaga Beach, 543,611; White River, White River Ambulance, 178,484; Accounts under \$109,000—94,492.

Payments for Ambulance and Related Emergency Services (\$170,822,158): Public Hospitals and Private Operators:

Ajax, Ajax and Pickering General, 1,587,575; Earlton Airways Ltd.,121,098; Huisson Aviation Ltd., 165,731; Samaritan Air Service Ltd., 190,301; Voyageur Airways Ltd., 638,395; Alexandria, Alexandria and District, 335,928; Alfred, Alfred and District Ambulance, 216,511; Alliston, Stevenson Memorial Hospital, 536,300; Almonte, Almonte General, 374,303; Amherstburg, Amherstburg Anderson, 311,621; Ancaster, Township of Ancaster, 362,967; Apsley, Apsley Volunteer Ambulance, 118,488; Armstrong, Armstrong Area Ambulance, 110,908; Atikokan, Atikokan General, 178,100; Bancroft, 674109 Ontario Inc. (Ambulance), 612,042; Barrie, Royal Victoria, 2,695,570; Barry's Bay, St. Francis Memorial, 354,194; Beaverton, Beaverton Ambulance, 2,660,659; Belleville, Belleville General, 438,099; City Ambulance of Quinte Ltd., 1,868,857; Lasalle Ambulance Service, 539,707; Blind River, St. Joseph's General, 430,942; Bobcaygeon, Bobcaygeon Ambulance, 398,944; Bolton, Bolton and District Ambulance, 246,833; Bracebridge, Muskoka Ambulance, 1,644,546; Bradford, Lewis Ambulance, 602,329; Brantford, Brant County Ambulance, 2,120,920; Brigden, Parkway Ambulance, 244,811; S.B. Brigden and District Ambulance, 273,792; Brockville, Brockville General, 699,352; Burlington, Joseph Brant Memorial, 342,316; Cambridge, Cambridge Memorial, 1,351,063; Campbellford, Campbellford Memorial, 713,494; Carleton Place, Alan Barker, Ambulance, 114,546; Carleton Place/Richmond Ambulance, 743,086; Chapleau, Chapleau General, 218,532; Chatham, Chatham and District Ambulance, 2,097,761; Chatham and District Ambulance, 111,117; Cobourg, Lakeshore Emergency, 1.411.499; Cochrane, Lady Minto Hospital, 377,510; Colborne, Rutherford's Ambulance, 254,256; Collingwood, McKechnie Ambulance Service, 1,049,104; Dashwood, Hoffmans Ambulance, 382,450; Deep River, Deep River Hospital, 243,197; Delhi, Murphy Ambulance, 295,136; Dryden, Dryden District General, 326,267; Dunnville, Haldimand War Memorial, 394,785; Durham, Durham Memorial, 160,085; Elliot Lake, Elliot Lake Ambulance, 1,105,642; Englehart, Englehart and

District, 256,626; Espanola, Espanola Ambulance Service, 548,176; Forest, Forest District Ambulance, 536,891; Fort Frances, Riverside Health Care Facility, 1,174,473; Gananoque, Gananoque Provincial Service, 511,007; Georgetown, Georgetown Volunteer Ambulance, 252,852; Geraldton, Fawcett Ambulance, 371,564; Glencoe, Lambton Middlesex/Glencoe, 658,625; Goderich, Alexandra Marine and General, 655,854; Grimsby, West Lincoln Ambulance, 627,647; Guelph, Royal City Ambulance, 1,766,814; Hagersville, West Haldimand General, 605,519; Haileybury, Buffam Ambulance, 715,266; Hamilton, Chedoke-McMaster Hospitals, 457,369; Fleetwood Ambulance, 2,983,020; Hamilton Civic, 796,914; Superior Ambulance, 3,823,280; 501781 Ontario Ltd., 133,840; Hanover, Hanover and District, 475,986; Harrow, Harrow Ambulance Service Ltd., 358,228; Hawkesbury, Noel Ambulance, 861,308; Hearst, Notre Dame, 299,316; Hornepayne, Hornepayne Community, 197,933; Huntsville, Huntsville District Memorial, 992,296; Ignace, Mary Berglund Community Health Centre, 147,179; Iroquois Falls, Anson General, 369,811; Kanata, Arnprior and Kanata Ambulance, 1,143,264; Kapuskasing, Sensenbrenner, 528,144; Kenora, Lake-of-the-Woods, 1,015,773; Kingston, Hôtel Dieu, 3,011,574; Kingston, Frontenac, Lennox and Addington, 110,609; Kirkland Lake, Kirkland Lake and District, 676,119; Kitchener, Kitchener Waterloo Regional Ambulance, 2,512,582; Langton, Verhoeve Ambulance, 199,522; Leamington, Sun Parlour Emergency, 2,438,809; Sun Parlour Ambulance, 129,447; Lindsay, Lindsay and District Ambulance, 1,620,368; Listowel, Listowel Memorial, 322,457; Little Current, Manitoulin Ambulance, 1,134,514; London, Thames Valley Ambulance, 3,569,312; Thames Valley Medic-Aid Ltd., 133,839; Victoria Hospital, 153,534; Lucan, Lucan Ambulance, 248,977; Lyndhurst, North Leeds Ambulance, 301,900; Mactier, Jordan's Ambulance, 230,408; Manitouwadge, Manitouwadge General, 333,917; Marathon, Wilson Memorial General, 338,924; Markdale, Centre Grey General, 272,973; Matheson, Bingham Memorial, 221,085; Mattawa, Mattawa General, 121,108; Meaford, Meaford General, 429,776; Midland, Midland and District Ambulance, 940,714; Moosonee, James Bay General, 771,720; Mount Forest, Mount Forest Ambulance Service, 665,185; Newmarket, York County, 1,151,077; Niagara Falls, Greater Niagara General, 165,023; Niagara-on-the-Lake, Niagara-on-the-Lake General, 371,978; Nipigon, Nipigon District Memorial, 2,076,190; Nobleton, Nobleton Ambulance, 461,434; North Bay, North Bay Civic, 2,349,826; Northbrook, Northbrook Area Volunteer, 136,902; Oakville, District of Halton and Mississauga, 6,444,909; District of Halton and Mississauga, 159,022; Orangeville, Dufferin Area, 883,279; Oshawa, Oshawa General, 185,469; Ottawa, Elisabeth Bruyere Health Centre, 1,733,628; Ottawa Civic, 121,938; Ottawa General, 582,809; Parham Ambulance, 374,878; Owen Sound, Grey Bruce Regional Health, 244,259; Owen Sound Emergency, 2,233,729; Palmerston, Palmerston General, 540,048; Parkhill, North Middlesex Ambulance Ltd., 270,354; Parry Sound, Parry Sound General, 1,424,997; Pembroke, Pembroke General, 1,423,468; Upper Ottawa Valley Ambulance, 415,929; Perth, Great War Memorial, 629,979; Peterborough, Peterborough Civic, 1,859,452; Petrolia, Petrolia and District Ambulance, 374,538; Pickle Lake, Pickle Lake Volunteer Ambulance, 118,881; Port Colborne, Port Colborne Ambulance, 774,782; Port Rowan, Medical Centre Management Board Ambulance, 200,272; Prescott, Osgoode and District Ambulance, 436,357; St. Lawrence and District Ambulance, 4,674,835; Red Lake, Margaret Cochenour Memorial, 645,550; Rockland, Rockland and Orleans Ambulance, 1,367,377; Rodney, Rodney Ambulance, 519,630; Sarnia, Sarnia General, 1,425,093; Sault Ste. Marie, Plummer Memorial Public Hospital, 2,226,899; Schreiber, North Shore Ambulance Service, 161,059; Seaforth, Seaforth and Clinton Ambulance, 707,179; Shelburne, Shelburne District, 383,925; Simcoe, Green's Ambulance, 1,363,385; Sioux Lookout, Sioux Lookout General, 504,379; Smithville, Book Ambulance Ltd., 145,302; Smooth Rock Falls, Smooth Rock Falls Hospital, 179,333; St. Catharines, Hôtel Dieu, 2,551,281; St. Mary's, St. Mary's Memorial, 273,394; St. Thomas, St. Thomas Elgin General, 1,170,532; Stratford, Stratford Ambulance, 449,055; Stratford General, 497,902; Strathroy, Denning Brothers Ambulance, 652,703; Streetsville, Lee Ambulance Service, 1,170,572; Sturgeon

Falls, West Nipissing General, 558,708; Sudbury, Sudbury and District Ambulance, 3,929,151; Sudbury General, 258,273; 900378 Ontario Ltd., 160,906; Terrace Bay, McCausland Hospital, 275,947; Thedford-Gilpin, 696233 Ontario Ltd., 226,735; Thunder Bay, McKellar General, 573,962; Thunder Bay Ambulance, 965,245; Timmins, Porcupine Area Ambulance, 1,452,338; St. Mary's General Hospital, 119,461; Toronto, Ontario Council of the Order of St. John, 371,921; Sunnybrook Medical Centre, 430,233; The Hospital Medical Record, 300,000; Toronto Hospital Corporation, 488,962; Trenton, Rushnell Ambulance, 795,560; Uxbridge, Uxbridge/ Stouffville Ambulance, 1,101,626; Walkerton, County of Bruce General, 765,660; Wallaceburg, Sydenham District, 802,397; Waterdown, Flamborough District Ambulance, 967,124; Wawa, Lady Dunn General, 216,596; Whitby, Whitby Ambulance, 1,625,349; Wiarton, Bruce Peninsula Health, 707,554; Windsor, Salvation Army Grace Hospital, 208,748; Wingham, Wingham and District Hospital, 512,060; Woodstock, Woodstock Ambulance Operating, 1,783,444; Zurich, Zurich Ambulance, 258,142; Accounts under \$109,000—24,825,247.

District Health Councils (\$13,693,571):

Barrie, Simcoe County, 381,889; Belleville, Hastings and Prince Edward County, 355,193; Brampton, Peel, 409,821; Brantford, Brant County, 336,860; Chatham, Kent County, 287,477; Cornwall, Eastern Ontario, 443,640; Fonthill, Niagara, 442,704; Guelph, Wellington-Dufferin, 386,313; Hamilton, Hamilton Wentworth, 602,359; Keewatin, Kenora Rainy River, 431,374; Kingston, Kingston Frontenac Lennox and Addington, 580,722; London, Thames Valley, 629,663; New Market, York Region, 305,003; North Bay, Nipissing, 150,002; Oakville, Halton, 403,236; Ottawa, Ottawa-Carleton, 775,489; Owen Sound, Grey Bruce, 398,402; Parry Sound, West Muskoka-Parry Sound, 480,287; Pembroke, Renfrew County, 305,592; Peterborough, Haliburton Kawartha, 427,720; Sarnia, Lambton District, 306,891; Sault Ste. Marie, Algoma, 426,832; Smiths Falls, Rideau Valley, 429,412; Sudbury, Manitoulin-Sudbury, 442,748; Thunder Bay, Thunder Bay, 373,131; Timmins, Cochrane, 484,676; Toronto, Metro Toronto, 1,145,165; Townsend, Haldimand-Norfolk, 388,805; Waterloo, Waterloo, 369,542; Whitby, Durham, 395,508; Windsor, Essex County, 383,957; Accounts under \$109,000—13,158.

Health Innovation Fund (\$7,538,782):

Canadian Mental Health Association, 244,431; Chedoke McMaster Hospital, 158,378; Community Resource Centre, 114,744; Halton Hospital in the Home Program, 330,000; Homes for Special Care, 1,245,441; Hospital for Sick Children, 142,282; Huron County Hospital in the Home, 143,000; Lakeshore Area Multi-Services Project Inc., 127,649; Leeds, Grenville and Lanark District Board of Health, 183,889; North York Hospital in the Home, 485,000; Oakville-Trafalgar Memorial Hospital, 162,398; Ontario Prevention Clearinghouse, 167,404; Parkdale Community Health Centre, 133,032; Peel Hospital in the Home, 877,486; Prescott County Hospital in the Home, 426,000; St. Joseph Health Centre of London, 266,508; Metropolitan Toronto Library Board, 216,987; University of Ottawa, 120,000; University of Western Ontario, 163,031; Vive Communications Ltd., 130,000; Y.M.C.A., 145,207; Accounts under \$109,000—1,555,915.

Statutory (\$53,855)

Minister's Salary (\$34,239)

Hon. Ruth Grier	February 3,1993 to March 31, 1993	4,958
Hon. Karen Haslam	February 3, 1993 to March 31, 1993	2,490
Hon, Frances Lankin	April 1, 1992 to February 2, 1993	26,791

16,973,273,210

MINISTRY OF HEALTH — Concluded

Parliamentary Assistant's Salary (\$19,616)

Paul Wessenger April 1, 1992 to March 31, 1993	9,808
Larry O'Connor September 23, 1992 to March 31, 1993	
George Mammolitti April 1, 1992 to September 22, 1992	4,686

Government Pharmacy Account

Purchases:


Abbott Laboratories Ltd., 444,849; Alcon Canada Inc., 53,338; Allied Medical Instruments Inc., 155,394; Apotex Inc., 313,212; Astra Pharma Inc., 53,099; Ayerst McKenna and Harrison Inc., 140,182; Baxter Corp., 80,403; Becton Dickinson Canada Inc., 155,819; Bio Nuclear Diagnostics Inc., 71,951; Bristol Laboratories of Canada, 330,331; Canadian Exim Corporation Ltd., 69,014; Ciba-Geigy Canada Ltd., 259,549; Colgate-Palmolive Canada, 271,810; Connaught Laboratories Ltd., 18,687,051; Cyanamid Canada Inc., 4,431,805; Diamed Lab Supplies Inc., 67,782; Druggists Corporation Ltd., 163,879; Eli Lilly and Co. (Canada) Ltd., 132,101; Gage Distribution Company, 45,709; Glaxo Canada Inc., 345,983; Hoffman-La Roche Ltd., 129,503; IAF Biovac Inc., 76,801; ICN Canada Ltd., 164,681; Ingram and Bell Inc., 207,111; Janssen Pharmaceutical Inc., 72,550; Johns Scientific, 92,647; Lander Company Canada Ltd., 426,861; Lilo Products, 63,744; Maxill Inc., 63,451; Medical Mart Supplies Ltd., 137,899; Medicom Products, 116,304; Merck Frosst Canada Inc., 2,235,836; Merrell Dow Pharmaceuticals (Canada) Inc., 466,374; Miles Canada Inc., 104,246; Nordic Laboratories Inc., 54,839; North Associates Canada Ltd., 91,232; Novopharm Ltd., 364,256; Ortho Pharmaceutical Ltd., 354,156; Parke-Davis Canada Inc., 85,814; Pfizer Canada Inc., 189,312; Pharmascience Inc., 211,509; Procter and Gamble Inc., 55,090; Purdue Frederick Inc., 108,724; Rhone-Poulenc Rorer Canada Inc., 728,492; Richards Packaging Inc., 67,258; Rougier Inc., 80,502; Sandoz Canada Inc., 72,586; Smith and Nephew Inc., 55,027; Smithkline Beecham Pharma Inc., 1,081,659; Solvay Kingswood Inc., 66,911; Stanley Pharmaceuticals Ltd., 54,727; Starkman Surgical Supply Ltd., 86,936; J. Stevens and Son Company Ltd., 90,165; Taro Pharmaceuticals Inc., 135,634; Technilab Inc., 91,459; Warner-Lambert Canada Inc., 68,833; Whitehall-Robins Inc., 72,665; Wyeth Ltd., 74,999; 3M Canada Inc., 65,241; Accounts under \$44,000—1,042,077.

Transferred to Revenue, re: Excess distribution and cash sales over purchases Less: Distribution and cash sales	2,348,608 38,429,980
	0

Summary of Expenditure

Salaries and Wages	497,973,312
Employee Benefits	99,222,204
Travelling Expenses	
Other Payments	16,371,365,526

Statutory	53,855
Total Expenditure, Ministry of Health	\$16,973,327,065



MINISTRY OF HOUSING

Hon. Evelyn Gigantes, Minister

DETAILS OF EXPENDITURE

Voted

Salaries and Wages (\$68,642,842)

Temporary Help Services (\$1,384,342):

ADIA Canada Ltd., 56,687; Management Board, 793,874; Accounts under \$44,000—533,781.

Employee Benefits (\$11,436,464)

Payments for: Canada Pension Plan, 1,014,081; Group Life Insurance, 136,054; Long Term Income Protection, 637,516; Employer Health Tax, 1,384,107; Supplementary Health and Hospital Plan, 499,769; Dental Plan, 446,464; Public Service Pension Fund, 2,927,287; Unfunded Liability—Public Service Pension Fund, 1,556,669; Unemployment Insurance, 2,019,837; Accounts under \$44,000—3,955.

Other Benefits: Maternity Leave Allowances, 249,908; Attendance Gratuities, 55,658; Severance Pay, 599,976; Death Benefits, 17,554.

Workers' Compensation Board, 11,135.

Less: Recoveries from Other Ministries (\$123,506): Accounts under \$44,000—123,506.

Travelling Expenses (\$2,245,347)

Hon. E. Gigantes, 6,074; M. Harrington, 1,109; D. Burns, 5,402; T. Anderson, 14,293; E. Anger, 8,254; A. Arlani, 8,316; C. Ashmore, 13,113; J. Babineau, 16,064; C.A. Ballanger-Michaud, 15,071; A.R. Barnes, 8,980; T.B. Beernink, 8,606; H. Benning, 9,354; J. Bizyk, 13,879; W. Burningham, 8,257; W. Butcher, 18,696; M. Catahan, 8,721; S. Charlebois, 12,509; J. Childs, 10,993; K. Chislett, 9,925; A. Cox, 19,905; C. Daffern, 10,771; D.L. Davis, 19,460; C. Doherty, 14,249; P. Donnelly, 23,714; G. Duquette, 10,411; A.J. Durbacz, 22,518; C. Enberg, 11,898; L. Esarik, 9,547; N. Fahlgren, 10,473; D. Forester, 12,306; J.L. Girouard, 8,386; R. Glass, 9,779; P.R. Guenette, 15.740; M. Hagerman, 8,589; C. Hahn, 8,042; K. Hamilton, 15,233; R. Hennessy, 14,273; S. Herbert, 9,056; H. Kamphof, 13,722; H. Katoen, 13,994; D. Keil, 9,461; J. Kerluck, 9,766; E. King, 9,948; J.W. King, 8,422; M. Komendat, 8,513; J. Lagrove, 9,526; M. Laing, 10,861; L. Landry, 10,291; A. Lever, 11,855; G.H. Lichty, 9,843; V. Makila, 14,085; R. Marsden, 11,797; E. Mason, 16,458; H.C. McEwen, 16,236; R. Metzger, 10,668; I. Moudry, 10,436; R. Newton, 9,152; M. Nock, 22,778; D. Overbo, 9,700; D. Pianosi, 11,427; D. Prosia, 10,139; B. Quintus, 14,932; M. Riopelle, 13,562; A.D. Sandeman, 12,001; R. Sanger, 10,192; P. Schafft, 13,689; I. Shulist, 13,441; M. Simonato, 11,433; H. Snyder, 23,973; B.J. Sutherland, 14,264; R.C. Sutherland, 10,664; R. Sweeney, 8,625; S. Taylor, 12,387; N. Trudel, 13,105; R.G. Warner, 16,081; W.G. Williams, 17,270; D.R. Wright, 12,682; Accounts under \$8,000—1,306,002.

Other Payments (\$917,067,847)

Materials, Supplies, etc. (\$22,920,864):

ABS System Consultants Ltd., 59,970; Amanda Graphics Limited, 104,315; Antares Technology Inc., 61,963; Avebury Research and Consulting Ltd., 79,610; Bell Canada, 607,420; Bowdens, 57,936; Brendan Wood International Inc., 48,750; Canada Post Corp., 494,116; Clayton Research Associates, 92,900; College Park Management Office, 75,925; Commerce Press

Inc., 75,461; Compugen Systems Ltd., 317,831; Computer Corp. of America, 86,658; Computerland, 1,492,272; Crowntek Business Centres Inc., 137,894; Dale and Company Ltd., 50,000; Dun and Bradstreet, 220,424; Ernst and Young, 89,500; Evelyn Brown Barrister and Solicitor, 91,711; Grand and Toy Ltd., 47,884; Harris Adacom Inc., 189,033; Hinds Brian Associates Ltd., 330,104; Information Management and Economics Inc., 98,543; Institute for Advanced Technology, 62,696; ISM Information Systems, 1,396,706; Kodak Canada Ltd., 103,532; Kristina Genjaga Barrister and Solicitor, 67,345; Leedham Systems Management, 48.854; Les Lyles and Associates, 63,961; Leslie A. Fluxgold Barrister and Solicitor, 62,328; Media Buying Services Ltd., 1,148,947; Metex Systems Inc., 77,062; Michael S. Panning Computer Consulting, 84,077; Micro Mart, 63,155; Ministries; Attorney General, 2,958,308; Management Board Secretariat, 2,732,088; Natural Resources, 51,331; National Computer Professionals Inc., 123,513; Neucom Management Systems Inc., 61,268; Ontario Building Officials Association, 117,071; Ontario Hydro, 50,400; PM Computer Services, 67,355; Perfect Printing Co. Ltd., 269,928; Pitney Bowes, 68,818; Postage By Phone, 214,773; Pro Art Graphics, 50,795; Purolator Courier Ltd., 166,569; Robert Caplan, 140,619; Robert Kinghorn, 69,398; Ronald Jefferies Barrister and Solicitor, 102,114; Savin Canada Inc., 179,516; Standard Electric (Toronto, 1985) Ltd., 159,308; Telecom Computer Products, 100,693; Telecompute Integrated Systems, 226,337; The Randolph Group Management Consultants, 59.829; W.P. Oliver and Associates, 64,658; Western Management Consultants, 127,072; Xerox Canada Inc., 769,673; Accounts under \$44,000—6,202,913.

Less: Recoveries from Other Ministries (\$302,366): Municipal Affairs, 58,900; Skills Development, 243,466.

Grants, Subsidies, etc. (\$612,538,420):

Abbeyfield Houses Society of Toronto, 116,342; ACLI Etobicoke Community Homes Inc., 2,010,659; Action Logement, 173,100; Adam Oliver Housing Co-Op, 493,657; Affordable Housing Now for Parry Sound, 192,252; Agnes MacPhail Women's Co-Op Inc., 1,001,306; Ahneen Co-Op Homes Inc., 836,892; Ajax Municipal Housing Corp., 2,159,566; Aldersgate Homes Inc., 247,009; Alexandra Park Co-Op, 351,285; Alexandria Non-Profit Housing Corp., 356,140; Alfred Housing Corp., 228,323; Algoma Residential Co-Op Inc., 129,769; All Saints Church Homes for Tomorrow Society, 749,571; Almise Co-Op Homes Inc., 1,583,131; Almonte Community Development Corp., 530,708; Alpha-Court Non-Profit Housing Corp., 419,973; Ambassador-Huron Non-Profit Housing Corp., 768,624; Ambassador Place Watford Optimist Non-Profit Housing, 184,088; Amherstburg Co-Op Homes Inc., 285,920; Amherstburg Non-Profit Seniors Housing Corp., 350,325; Anchorage Homes Services and Initiative Inc., 278,361; Andes Heritage Housing Co-Op, 409,105; Anglican Houses, 1.572.359; Angus Legion Gardens Senior Citizen Complex, 438,284; Anselma House, 165,852; Arbour Village Co-Op Homes Inc., 592,900; Armagh House, 158,171; Artisan Co-Op Homes, 411,230; Asher Christian Seniors Inc., 351,082; Ashwood Co-Op Homes Inc., 600.677; Atahvalpa Co-Op Homes (1987) Inc., 1,626,808; Athol Green Co-Op Homes, 301,020; Atikokan Crisis Centre, 175,931; Atikokan Municipal Non-Profit Housing Corporation, 115,542; Avenel Non-Profit Housing Corp., 1,216,794; Azilda Senior Citizens Non-Profit Housing Corp., 158,269;

B'nai Brith of Canada, 2,196,371; Banbury Cross Housing Co-Op, 220,600; Bancroft Bible Chapel Non-Profit Housing, 307,088; Barbertown Co-Op, 706,996; Barrhaven Non-Profit Housing Inc., 179,715; Barrie and District Association for People with Special Needs, 187,848; Barrie Municipal Non-Profit Housing Corp., 5,767,952; Bastard and South Burgess Non-Profit Housing Corp., 126,569; Beek Lindsay Seniors Residences Cornwall Inc., 355,015; Beendigan Inc., 373,182; Bellamy Housing Co-Operative Inc., 114,096; Belle River Co-Op Homes Inc., 300,930; Belleville Emmanuel Residence for Senior Citizens Corp., 353,655; Belleville Non-Profit Housing Corp., 704,640; Belwoods Centres for Community Living, 186,828; Beth-Zuriel Non-Profit Housing Corporation, 152,106; Bethany Christian Residences of London, 215,290; Bethany Co-Op Homes Inc., 796,464; Bethel Seniors Apartments Sarnia Inc., 209,625; Bethlehem Housing Project of Niagara, 320,737; Better Canada Homes Non-Profit Corp., 435,307; Better Living Residential Co-Op, 452,075; Birch Glen Co-Op Homes

Inc., 292,852; Bogart Creek Co-Op, 509,902; Bonaventure Place Housing Co-Op, 618,962; Borilia Co-Op Homes Inc., 413,357; Bracebridge Municipal Non-Profit Housing Corp., 450,728; Branch #133 Legion Village, 217,516; Branch #393 Royal Canadian Legion Senior Citizens Complex (Phase II), 150,849; Brantford Y.M.-Y.W.C.A. Non-Profit Homes Association, 393,567; Briar Rose Co-Operative Homes Inc., 144,478; Bridge End Housing Co-Op Inc., 220,742; Brock Non-Profit Housing Corp., 123,118; Brockville Municipal Non-Profit Housing Corp., 126,030; Brockville Supportive Non-Profit Housing, 167,055; Brookside Village Co-Op Homes Inc., 430,579; Bruce County Non-Profit Housing Corp., 196,228;

CRC Self Help Inc., 1,240,358; Calvary House (Markham) Corp., 335,392; Cambridge Kiwanis Village Non-Profit Housing Corp., 1,718,089; Cambridge Non-Profit Housing Corp., 1,127,949; Canada Life Mortgage Services, 674,830; Canadian Imperial Bank of Commerce, 291,230; Canadian Mental Health Association-Peterborough, 1,567,868; Canadian Urban Institute, 131,105; Cardinus Housing Co-Op, 694,733; Casa Bella Senior Citizen Apartment Inc., 388,870; Castle Arms Non-Profit Apartment Corp., 459,730; Cencourse Project Inc., 249,413; Central Gospel Community Homes Inc., 368,354; Centre for Equality Right In Accomodation, 237,732; Centretown Citizens (Ottawa) Corp., 2,441,957; Centreville 'I' Non-Profit Housing Corp., 703.808; Chapleau Association for Community Living-Housing, 155,766; Charles Darrow Housing Co-Op, 1,103,973; Chartwell Baptist Community Homes, 526,833; Chatham Hope Non-Profit Housing Corp. (Phase IV), 1,469,390; Chelsea Green Home Society, 386,330; Christian Horizons, 340,476; Church of the Atonement (Alderwood) Senior Citizens Project, 147,304; Church of the Master Homes Corp., 412,428; City of Hamilton Municipal Non-Profit Housing Corp., 3,236,427; City of Kitchener, 1,383,466; City of Niagara Falls Non-Profit Housing Corp., 893,310; City of Ottawa Non-Profit Housing Corp., 16,148,079; City of Thunder Bay Non-Profit Housing Corp., 3,135,462; City of Toronto Non-Profit Housing Corp., 21,964,249; Clairvue Housing Co-Op, 343,928; Clarion Co-Op Homes Inc., 495,917; Clifford Housing Corp., 139,799; Clintwood Non-Profit Housing Co-Op Inc., 213,195; Coop d'habitation Desloges, 642,761; Cobourg Non-Profit Housing Corp., 874,592; Cochrane Housing Support Services Inc., 291,248; College Green Co-Op Homes Inc., 632,260; Collingwood Municipal Non-Profit Housing, 624,845; Columbus Club of Sault Ste. Marie Housing Corp. (Phase I), 449,693; Columbus Estates of Chatham Inc., 989,996; Columbus House (Pembroke) Inc., 110,182; Columbus Non-Profit Housing of Strathroy, 214,915; Columbus Place for Seniors of Fort Frances Inc., 344,274; Community Living Alternatives-Scarborough, 154,318; Community Living Huronia, 137,392; Community Living Timmins/ Integration Communautaire, 144,408; Community Works Non-Profit Housing Corp., 1,403,238; Consideration Co-Op Homes Inc., 605,720; Coop d'habitation Voisins Inc., 633,948; Copernicus Lodge and CMHC, 145,044; Coral Non-Profit Homes (Barrie) Inc., 1,389,928; Corktown Co-Op Homes Inc., 552,962; Cornwall Municipal Non-Profit Housing Corp., 1,271,739; Country Spirit Co-Op Homes Inc., 532,502; Cypriot Homes of the Kitchener-Waterloo Area, 642,036;

Dalhousie Non-Profit Housing Co-Op, 200,551; Dan Benedict Co-Op Homes, 618,700; Davis Drive Non-Profit Homes Corporation, 187,698; Deep Quong Non-Profit Homes Inc., 244,384; Demetrius Residence, 230,928; Dereham Forge Housing Co-Op, 209,788; Dobbin Housing Co-Op Inc., 454,374; Dorothy Klein Seniors Housing, 1,354,403; Drouillard Place Non-Profit Housing Corp., 361,326; Drumbo and District Housing Corp., 169,548; Dryden Municipal Non-Profit Housing Corp., 346,030; Dufferin Association for Community Living, 141,391; Dufferin Gardens Co-Op Homes Inc., 209,494; Duffin's Creek Co-Op Homes, 917,847; Dundas Valley Non-Profit Housing Corp., 507,618; Dunnville Non-Profit Housing Corp., 564,300; Durham Christian Homes, 708,734; Durham Region Non-Profit Housing Corp., 6,465,544;

EFBC Non-Profit Housing Corp., 432,064; Eagleson Co-Op Homes, 130,512; Ebony Group Community Homes of Hamilton, 564,805; Ecuhome Corp., 862,881; Edenwood Seniors Village Inc., 1,181,779; Eileen Tallman Co-Op Homes of Ottawa-Carleton, 117,476; Elizabeth Overend Non-Profit Housing Orillia Inc., 140,625; Elkview Gardens, 113,097; Ellwood House Inc., 236,180; Elmview Estates Housing Co-Op, 279,116; Embro and Area Seniors Housing Corp., 178,771; Emily Murphy Non-Profit Housing Corp., 466,636; Emily Murphy Second

Stage Residences, 262,852; Emmanuel Lutheran Manor—Victoria Village, 866,715; Erin Court Co-Op Homes Inc., 2,660,733; Espanola Non-Profit Housing Corp., 282,444; Evangel Hall Non-Profit Housing Corp., 918,011; Exandarea Meadows Housing Co-Op, 261,666;

- Faith Lutheran Social Services, 115,624; Faith Non-Profit Housing Corp. (Fort Frances) Inc., 273,171; Family Transition Place, 130,183; Federation of Metro Tenants' Associations, 138,650; Fenelon Area Independent Living Association, 218,076; First Erdelyi Non-Profit Housing Corp., 1,325,049; First Place Hamilton Housing Corp., 422,863; First Step Non-Profit Homes of Toronto, 559,890; Forest Quarter Family Residence Inc., 431,166; Formosa Seniors Non-Profit Housing Corp., 212,141; Fort Erie Municipal Non-Profit Housing Corp., 449,691; Fort William Legion Branch #6 Housing, 280,395; Forum Italia Non-Profit Housing Corp., 2,017,757; Foyer Richelieu, 244,331; Fred Victor Mission, 761,135; Freelton Lions Villa, 109,925; Friendship Place d'amitié Résidence Rayside Balfour, 234,953; Friuli Benevolent Corp., 1,220,531; Frontier's Foundation (Operation Beaver), 498,482;
- GT Senior Apartment of Arnprior Inc., 186,585; Gananoque Housing Inc., 130,697; Garafraxa Non-Profit Homes Inc., 233,024; Gateway Co-Op Homes, 122,941; Gateway Community Homes (Durham) Inc., 115,476; Gateway Community Homes (Durham) Inc., 115,476; George Jeffrey Childrens Treatment Centre, 182,999; Geraldton Municipal Non-Profit Corp., 149,305; Ghegoggin Co-Op Homes Inc., 571,028; Gilzean's Creek Housing Co-Op, 147,051; Glen Davis Equities Ltd., 811,992; Glen Gardens Housing Co-Op Inc., 918,744; Glengarry Non-Profit Housing Corp., 964,133; Glenn Haddrell Housing Co-Op Inc., 485,784; Gloucester Non-Profit Housing Co-Op, 1,181,421; Golden Age Manor (Emo) Inc., 120,423; Golden Town Residential Community, 137,840; Goldlist Property Management, 120,864; Good News Community Homes, 363,066; Good Shepherd Non-Profit Homes Inc., 156,464, Gore Bay Non-Profit Housing Corp., 237,546; Grace Hartman Housing Corp., 1,266,501; Grachanica Non-Profit Housing Corp., 815,448; Gran Colombia Hiscan Non-Profit Housing Corp., 742,239; Grand River Non-Profit Housing Corp., 288,964; Grandview Co-Operative Homes Inc., 159.347; Gravenhurst Non-Profit Housing Corp., 115.346; Greek Orthodox Community of the Holy Trinity Church Non-Profit Housing Corp., 579,270; Grey Bruce Community Health Corp., 127,918; Guelph Non-Profit Housing Corp., 1,289,762; Guelph Wellington Women in Crisis, 365,056;
- Habitat Boreal Inc., 464,712; Half Way House, 145,717; Haliburton Community Housing Corp., 189,072; Halton Adolescent Support Services, 246,617; Halton Development and Non-Profit Housing Accommodation Corp., 3,176,947; Hamilton Baptist Non-Profit Homes, 1,741,747; Hamilton East Kiwanis Non-Profit Homes, 1,420,484; Hamilton Portuguese Community Homes Inc., 695,473; Harbour Channel Housing Co-Op, 1,310,906; Harmony Non-Profit Housing Corp. of Western Ontario, 435,868; Hastings and Prince Edward Housing Authority, 128,940; Hawkesbury Non-Profit Housing Corp. Ltd., 725,419; Hazeldean Housing Co-Op Inc., 820,408; Hearst Kapuskasing and Smooth Rock Falls Counselling Services, 146,377; Heathercross Charitable Foundation, 203,822; Heimathof Retirement Home Inc., 332,863; Hellenic Home for the Aged Inc., 462,774; Heritage Community Housing Corp., 486,950; Hesperus Fellowship Community of Ontario, 289,495; Hiatus House, 288,298; Holcro Non-Profit Housing Corp., 678,374; Holy Cross Villa Non-Profit Housing Corp., 203,710; Holy Trinity Non-Profit Residences—York, 1,491,516; Homes First Society, 2,595,065; Homeward Family Shelter, 368,579; Hope Seniors Centre-Danforth, 511,125; Horizon Co-Op Homes Inc., 335,551; Hostel Services (Durham Region) Inc., 424,173; House of Compassion, 161,967; House of Friendship of Kitchener, 620,164; Houselink Community Homes, 1,785,596; Houses Opening Today Toronto Inc., 494,941; Housing Our People Economically (Hope/Hamilton) Inc., 609,199; Huntsville Legion Seniors Manor Inc., 357,559; Huntsville Municipal Non-Profit Housing Corp., 441,103;
- ITCA Community Involvement Inc., 391,140; Indo Canadian Non-Profit Housing Corp. of Peel, 946,803; Ingamo Family Homes, 260,922; Innstead Co-Op Inc., 230,747; Integrative Housing, 267,228; Inter-Faith Homes Corp., 511,420; Interim Place, 169,554; Italian Canadian Benevolent Seniors Apartments Corp., 3,627,947;

- Jack Goodlad Senior Citizens Residence Corp., 1,513,480; Jaycees Brantford Non-Profit Homes Corp., 245,339; Jessie's Housing, 613,144; John Fitzpatrick Steelworkers Housing Co-Op Inc., 3,268,993; John Moynahan Co-Op Homes Inc., 144,373; Jubilee Garden Non-Profit Housing Corp., 1,410,460;
- K-W Habilitation Services, 170,701; Kairos Non-Profit Housing of Peterborough, 179,283; Kakabeka Falls and District Legion, 137,690; Kancro Non-Profit Homes Corp., 1,034,280; Kashadaying Residence Inc., 212,012; Kay Bee Seniors Non-Profit Housing, 143,136; Keith Whitney Homes Society, 1,268,277; Kenneth Crescent Non-Profit Homes Inc., 622,413; Kenogamisis Non-Profit Housing Corp., 115,965; Kenora Municipal Non-Profit Housing Corp., 1,108,025; Kent and Chatham Housing Authority, 138,484; Kingston Co-Op Homes Inc., 134,833; Kingston Homebase Non-Profit Housing, 161,915; Kingston Municipal Non-Profit Housing Corp. (Town Homes Kingston), 873,431; Kinsmen Court Home for Men and Women, 205,379; Kirkland Lake Non-Profit Housing Corp., 869,105; Kitchener Alliance Community Homes, 1,680,412; Kitchener Housing Inc., 1,077,016; Kitchener Waterloo Y.W.C.A., 485,125; Kiwanis Club of Scott's Plains (Peterborough) Housing Inc., 205,152; Knights Village Non-Profit Housing, 2,121,912;
- LIUNA (Hamilton) Association, 1,857,393; La Coopérative d'habitation La Chaumière Inc., 197,544; La Paz Co-Op Homes Inc., 973,727; La Place Saint-Laurent, 344,042; La Résidence Richelieu Windsor Inc., 364,604; La Société Nolin de Sudbury Inc., 363,045; La Vérendrye Non-Profit Housing Corp. Inc., 372,611; Labourview Co-Op Homes Inc., 141,572; Lakehead Christian Senior Citizen Apartment Inc., 284,395; Lancaster and District Non-Profit Housing Inc., 188,506; Leamington Municipal Non-Profit Housing Corp., 245,595; Legion Village-96 Seniors Residence, 338,242; Leta Brownscombe Co-Op Homes Inc., 680,044; Life Centre Non-Profit Housing Corp., 735,468; Lift Non-Profit Housing of London, 114,508; Lindsay Non-Profit Housing Corp., 794,843; Lions Douglas Heights Seniors Residence, 559,153; Lions Freelton Villa Non-Profit Housing, 219,064; Lions' Club of Sault Ste. Marie Housing Corp., 424,542; Little Current Place Non-Profit Housing and Elderly Citizens Centre Corp., 171,624; Logement à but non lucratif de la Corp. du Village d'Alfred, 178,611; Logement La Nativité, 264,780; Lois Miller Co-Op Housing, 383,524; Lom Nava Housing Co-Op Inc., 555,919; London Non-Profit Multicultural Residences, 515,238; London Polonia Towers Inc., 334,605; London Second Stage Housing Committee, 375,506; London Town Co-Op Homes Inc., 254,032; Long Point Area Non-Profit Housing Corp., 430,690; Los Andes of Hamilton Co-Op Inc., 729,222; Loughborough Housing Corp., 306,301; Loyola Arrupe Corp., 1,636,367; Lucan Community Non-Profit Apartment Corp.—Lions Parkview Place, 228,092; Lutheran Community Housing Corp., 628,828; Lutheran Homes Niagara, 131,520; Lutheran Independent Living (London), 128,664; Lutheran Social Services (Owen Sound) Inc., 630,091;
- Machell's Corners Housing Co-Op, 718,476; Machin Municipal Non-Profit Housing Corp., 263,298; Madison Avenue Residences for Psychiatric Patients, 197.853; Main Stream, 167.578; Main-Gerrard Community Development Co-Op, 197,670; Maison d'Amitié, 110,960; Maison Fraternité Programmes des Adultes, 162,988; Maisons Coop St. Jacques Inc., 227,351; Manitouwadge Municipal Housing Corp., 771,990; Maple Glen Housing Co-Op Inc., 226,256; Marathon Municipal Non-Profit Housing Corp., 846,256; Marconi Non-Profit Housing Corp., 950,243; Marigold Co-Op Homes Inc., 196,041; Mariner's Co-operative Homes Inc., 133,685; Mario De Giovanni Co-Op, 888,704; Mariposa Co-Op Homes Inc., 363,266; Marmora District Housing Commission, 115,660; Marwick Property Management, 1,190,964; Mary Centre of the Archdiocese of Toronto, 189,763; Masaryktown Non-Profit Residences Inc., 2,413,300; Mascot Place Housing Co-Op, 185,343; Mason's Landing-Peel Non-Profit Housing Corp., 167,567; Massey Centre for Women, 789,748; Matrix Affordable Home for the Disadvantaged, 347,092; Matthew Co-Op Housing Inc., 336,624; Maurice Coulter Housing Co-Op, 1,475,460; Max Saltsman Community Co-Op, 1,286,533; McClure Community Homes Inc., 1,077,510; Meadowdale Community Housing Co-Op, 372,217; Meadows Peel Non-Profit Housing Corp., 126,257; Melbourne Housing Corp., 154,920; Men's Support Services of York Region, 277,360; Menno Lodge of Aylmer Inc. Housing Committee, 184,153; Metro Tenants Legal Services, 224,215; Metropolitan Toronto Association for Community Living, 1,629,648;

Metropolitan Toronto Housing Authority, 653,722; Metropolitan Toronto Housing Co. Ltd., 26,773,917; Michipicoten Non-Profit Housing Corp., 126,360; Millbrook Non-Profit Housing Corp., 151,091; Milton Community Homes Inc., 312,754; Mimico Co-Op Homes, 1,663,358; Ministries: Community and Social Services, 713,594; Management Board Secretariat, 132, 491; Mississippi Community Ventures, 133,131; Moonstone Co-Op Homes Inc., 351,361; Moosonee Non-Profit Housing Corp., 906,359; Morley Municipal Housing Corp., 173,940; Mount Forest Non-Profit Housing Corp., 181,863; Mount Lakeview Non-Profit Housing Corp., 953,293; Muslim Non-Profit Housing Corp., 211,656; Mutually Assisting Residential Community, 215,780;

Nainstay Group Home, 293,017; National Council of Jewish Women of Canada Inc., 419,284; Nelson Co-Op Homes Inc., 460,650; Nepean Housing Corp., 1,110,203; New Generation Co-Op Homes, 344,329; New Haven Manor-Peel Non-Profit Housing Corp., 547,244; New Hope Housing Community Centre, 336,492; New Leaf Living and Learning Together Inc., 724,640; New Liskeard Non-Profit Housing Corp., 360,524; Niagara Ina Grafton Gage Home, 340,379; Niagara Neighbourhood Housing Co-Op Inc., 872,532; Nipigon Non-Profit Housing Corp., 111,972; North Bay Community Housing Initiatives, 295,152; North Bay Municipal Non-Profit Housing Corp., 702,213; North Hasting Non-Profit Housing, 299,004; North Pickering Development Corp., 464,661; Northminster Residences of Toronto, 1,190,682; Northtown Co-Op Homes Inc., 615,122; Northview Meadow Co-Op Homes Inc., 977,908; Nottawasaga Co-Op Homes Inc., 637,730;

OHC Homes Now, 1,673,183; Oakwil Non-Profit Homes Corp., 253,535; Odell-Jalna Residences of London, 1,003,236; Ontario Housing Corp., 128,062,107; Ontario Mortgage Corp., 6,528,407; Ontario Non-Profit Housing Association, 129,765; Open Door Concepts Welland Inc.—Canal View Homes, 594,264; Opeongo Non-Profit Community Residential Development Inc., 371,602; Operation Springboard, 156,381; Orchard Grove Housing Co-Op Inc., 1,572,329; Organization for the Multi-Disabled (Thunder Bay) Inc., 142,757; Orillia Association for the Handicapped, 154,701; Orillia Christian Fellowship Non-Profit Housing Corp., 388,206; Orion Co-Op Housing Corp., 419,497; Oshawa and District Association for Community Living, 357,621; Oshawa Branch #43 Legion Senior Citizen Manor Corp., 539,006; Oshawa Y.W.C.A., 577,817; Otonabee Municipal Non-Profit Housing Corp., 117,504; Ottawa Vietnamese Non-Profit Residence Corp., 430,838; Ottawaska Housing Corp., 213,485; Our Lady of Smolensk Russian Orthodox Retirement Centre, 428,012; Our Lady of Victory Senior Citizens Residence York Inc., 825,309; Our Saviour Thistletown Lutheran Lodge, 392,700; Owen Sound Branch #6 Legion Non-Profit Housing Corp., 152,946; Owen Sound Municipal Non-Profit Housing Corp., 2,116,346;

PAM Gardens Non-Profit Housing Inc., 933,731; Pablo Neruda Non-Profit Housing Corp., 178,846; Palace Place Co-Op Homes Inc., 264,428; Parkland Court, 347,762; Parkview Village Retirement Community, 206,772; Parry Sound Friends of the Physically Handicapped, 283,585; Parry Sound Municipal Non-Profit Housing Corp., 125,989; Participation House-Toronto Parent Association, 149,950; Participation Lodge/Grey Bruce, 175,412; Peace Ranch Inc., 161,554; Peel Non-Profit Housing Corp., 29,303,071; Pelerine Co-Op Homes Inc., 211,498; People's Choice Co-Op Homes Inc., 251,247; Percy Heights Housing Co-Op, 158,110; Percy Township Non-Profit Housing Corp., 197,098; Performing Arts Lodges of Canada, 383,900; Phoenix Rising Non-Profit Housing Inc., 264,894; Phoenix Second Stage Non-Profit Housing, 339,480; Physically Handicapped Adult's Rehabilitation Association, 506,461; Picton Seniors Non-Profit Housing, 392,127; Pillette Green Housing Corp., 145,089; Pinecroft Co-Op Homes Inc., 172,728; Port Burwell Non-Profit Housing Corp., 131,769; Port Colborne Co-Op Homes, 211,353; Port Hope Non-Profit Housing Corp., 346,710; Porto Village Non-Profit Housing, 313,876; Primrose Housing Co-Op, 402,745; Prism Co-Op Homes Inc., 424.042; Projet Esperance/Project Hope Non-Profit Housing, 822,762; Project 441 Non-Profit Homes Corp., 598,448; Prophetic Non-Profit Homes, 153,636;

Rakoczi Villa Non-Profit Housing Corp., 1,817,371; Red Rock Municipal Non-Profit Housing Corp., 117,755; Redlake Municipal Non-Profit, 528,193; Regeneration House Inc., 232,116; Region

of York Housing Corp., 3,256,816; Residences Mutuelles (Legion #225), 129,060; Richmond Hill Co-Op Homes Inc., 1,499,289; Richmond Hill Ecumenical Homes Corp., 5,260,769; Richview Baptist Foundation, 1,308,200; Ridley Terrace Non-Profit Homes Inc., 558,756; River Park Non-Profit Housing Corp., 1,286,983; Riverdale Housing Action Group, 310,729; Riverdale (Presbyterian) Non-Profit Housing Corp., 110,011; Rockland Housing Corp., 201,475; Rockview Seniors Co-Op Homes Inc., 455,196; Rosetown Municipal Non-Profit, 727,545; Rotary (Don Valley) Cheshire Homes Inc., 512,268; Royal Canadian Legion Villa, 120,421; Royal Oaks Housing Co-Op, 733,650; Rupert Hotel Coalition, 148,596; Russell Meadows Non-Profit Accommodations Inc., 136,592; Rye Gate (Tecumseh) Co-Op Homes, 186,982;

Saint Luke's Dixie Senior Residence Corp., 209,459; Saint Monica House, 153,041; Salvation Army Community Living, 160,651; Salvation Army-Mens Hostel, 265,787; Sampaguita Fillipino Village of Mississauga, 222,291; Sandhills Co-Op Homes Inc., 623,330; Saorsie Co-Op Homes Inc., 765,582; Sarnia-Lambton Berean Community Housing, 231,256; Scarborough Heights Co-Op, 1,521,105; Sedna Women's Shelter, 117,702; Sequoia Co-Op Homes Inc., 487,305; Serson Clarke Non-Profit Housing Corp., 431,967; Shamrock Co-Op Homes, 1,364,945; Shamrock Non-Profit Homes Inc., 120,393; Shefford Heritage Housing Co-Op, 142,968; Sheppard's Green Co-Op Homes, 198,247; Sionito Community Development Corp., 144,317; Skyline Co-Op Homes Inc., 430,863; Slovenian Society of St. Joseph, 146,859; Society of St. Vincent de Paul, 170,751; Solidarity Lodge Senior Citizens Apartments, 299,435; Sons of Italy (Hamilton), 1,407,532; South and Metcalf Developments Inc., 317,113; South Common Court-Peel Non-Profit Housing Corp., 163,477; South Crosby Non-Profit Housing Corp., 336,553; South East Grey Non-Profit Housing Corp., 133,284; South Hastings Non-Profit Housing Corp., 117,116; South Niagara Gateway Family Homes, 564,262; Spirit of 1919 Housing Co-Op Inc., 457,318; Spruce Lodge Municipal Non-Profit Housing Corp., 469,803; St. Andrew Thomas Senior Citizens Residence, 285,976; St. Catharines Senior Citizens Residences Inc., 282,381; St. Clair O'Connor Community Inc., 315,266; St. George Non-Profit Housing Co-Op, 618,948; St. Isidore Non-Profit Housing Corp., 183,257; St. John's Retirement Homes, 668,694; St. John's Senior Citizens' Home, 279,710; St. Joseph's Non-Profit Housing Corp., 1,086,434; St. Jude Homes for the Homeless, 792,067; St. Mark's Non-Profit Housing Corp., 1,452,364; St. Martins Co-Op Homes Inc., 536,548; St. Mary's Senior Residence Brampton, 1,520,976; St. Mathew's (Richmond Hill) Homes, 394,580; St. Matthews Bracondale House, 373,487; St. Michael's Halfway Homes, 398,456; St. Paul's United Church Non-Profit, 214,033; St. Thomas-Elgin Association for Community Living, 127,843; St. Vladimir's Russian Residence in Ottawa Inc., 530,541; Staanworth Non-Profit Housing Corp., 490,790; Stamford Kiwanis Non-Profit Homes, 248,496; Stephenson Senior Link Homes, 2,810,799; Stoneworth Co-Op Homes Inc., 419,676; Stoney Creek Non-Profit Housing Corp., 1,429,068; Street Haven at the Crossroads, 333,213; Sts. Peter and Paul Ukrainian Community Homes, 397,825; Sturgeon Falls Municipal Non-Profit Housing Corp., 710,054; Sudbury District Housing Authority, 177,686; Sudbury Y.W.C.A., 153,180; Sun Life Assurance Company of Canada, 2,541,223; Sunrise Seniors Place (Oshawa-Durham) Inc., 1,131,511; Sunshine Homes Non-Profit Inc., 986,288; Suomi Koti of Thunder Bay Inc., 471,017; Supportive Housing Coalition, 7,893,401; Supreme Habitats for Seniors and Families in Nipissing, 612,685;

Tamil Co-Op Homes Inc., 1,389,760; Tannenhof Co-Op Homes, 556,944; Tay Valley Housing Corp., 195,437; Temagami Non-Profit Housing Corp., 112,253; Terra Bella Non-Profit Housing Corp., 2,961,556; The Bank of Nova Scotia, 345,541; The Five Arches Non-Profit Housing Corp., 305,745; The Golden Sunshine Municipal Non-Profit Housing Corp., 144,542; The Reena Foundation, 1,207,197; The Regional Municipality of Metro Toronto, 166,665; The Salvation Army, 124,559; The Women's Emergency Centre, 124,829; Thorne View Co-Op Homes Inc., 255,537; Thornhill St. Lukes Seniors Home Inc. Corp., 855,614; Thorold Municipal Non-Profit Housing Corp., 523,089; Thunder Bay District Housing Authority, 187,650; Tillsonburg Non-Profit Housing Corp., 339,407; Tobias House, 156,672; Tolpuddle Housing Co-Op, 667,584; Tomken Grove Non-Profit Homes, 657,702; Toronto Cervantes Lions Club Non-Profit Housing Co-Op, 638,440; Toronto Lithuanian Senior Citizens Inc.,

224,035; Town of Blind River Non-Profit, 203,891; Town of Haldiman Non-Profit Housing Corp., 179,767; Town of Hearst Municipal Non-Profit Housing Corp.,—Maison Renaissance, 620,056; Town of Sioux Lookout Non-Profit Housing Corp., 843,452; Trent Moira Co-Op Estates Inc., 284,259; Trenton Memorial Lodge, 533,599; Trenton Non-Profit Housing Corp., 1,241,039; Trillium Village-Phase 2 Retirement Association, 143,325; Trinity Housing of Coburg Corp., 286,371; Triple Link Housing, 337,121; Troy Village Housing Co-Op, 366,799;

- Ukrainian Non-Profit Homes Corp. of Niagara, 336,926; Ukrainian Senior Citizens Complex of Sudbury Inc., 317,496; Ukrainian Villa for the Resurection Church in Hamilton, 247,776; Union Housing Opportunities, 943,396; United Tenants of Ontario, 224,143; United Achievers Non-Profit Housing Corp., 303,130; Upbuilding Non-Profit Homes (Guelph) Inc., 317,095; Upper Canada Lodge B'nai Brith Senior Citizens Foundation, 209,040;
- Van Kleek Senior Citizens Manor Hill, 322,147; Velleman Non-Profit Housing Corp., 290,179; Vesta Co-Op Housing Inc., 408,300; Victoria Park Community Homes Inc., 5,041,553; Villa Ciociara Senior Citizens Apartments Corp., 215,136; Villa Luso Non-Profit Housing Corp., 454,228; Villa Otthan, 2,619,033; Vineyard Village Non-Profit Homes of Stratford, 442,596;
- Walden Municipal Non-Profit Housing Corp., 241,948; Wallaceburg Municipal Non-Profit Housing Corp., 1,151,895; Walton Place (Scarborough) Inc., 1,676,145; Water Street Non-Profit Homes Corp., 208,404; Waterloo Region Non-Profit Housing Corp., 469,106; Waterloo Regional Homes for Mental Health Inc., 232,308; Waterloo Regional Homes Inc., 446,008; Weller Arms Non-Profit Homes, 264,957; Wesley Urban Ministries Inc., 187,246; West Carleton Non-Profit Housing Corp., 162,357; West Nepean Ecumenical Residential Project, 112,672; West Nipissing Non-Profit Housing Corp., 1,118,634; Westglen Co-Op Homes of Brantford Inc., 466,631; Westwood Place Co-Op Homes Inc., 405,184; Whitby Christian Non-Profit Housing Corp., 859,104; Whiteoak Heritage Housing Co-Op, 768,750; Widworthy Charitable Foundation, 289,937; Wilcox Creek Co-Op Homes Inc., 1,135,680; Willow Park Co-Op Homes Inc., 773,397; Willow Place (Guelph Services for the Physically Disabled), 143.078; Willowside Housing Co-Op Inc., 437,961; Windsor Coalition for Development, 300,665; Windsor Municipal Non-Profit Housing Corp., 4,454,064; Windsor Y Residence, 618,437; Winona Housing Co-Op, 129,183; Woburn Village Co-Op, 441,448; Women in Crisis (Algoma Inc.), 224,841; Women In Transition, 318,187; Women's Centre Grey and Bruce Inc., 183,961; Women's Community Co-Op, 519,478; Wonderland Non-Profit Housing Corp., 234,675; Wood Tree Co-Op Inc., 212,692; Woodgreen Community Housing Inc., 727,769; Woodrose Co-Op Homes, 378,487; Woodstock and District Developmental Services, 134,838; Wotch Permanent Housing, 238,235; Wyndham Hill Co-Op Homes Inc., 447,950;

Xeorixs Homes, 122,895;

Y.W.C.A. of Metropolitan Toronto, 1,177,249; Young Women's Christian Association Bongard House, 614,632; Youth Habilitation Quinte Inc., 395,621; YSM Genesis Place Homes Inc., 645,349; Yule Manor Co-Op Homes Inc., 477,456; Y.W.C.A. of Peterborough, Victoria and Haliburton, 729,783;

Zahev Charitable Foundation, 234,716;

91 Spencer Ave. Co-Op Homes Inc., 548,530; 127 Isabella Non-Profit Residence Inc., 124,531; 442534 Ontario Inc., 204,747;

Accounts under \$109,000—9,929,831.

Others (\$15,666,267):

Ontario Home Renewal Program, 2,410,799; Ontario Rental Conversion Loans, 927,400; Ontario Rental Supply Program, 2,481,264; Ontario Low Rise Rehabilitation Program, 3,552,108; Development Assistance—Social Housing Loans, 6,294,696.

Less: Recoveries from Ontario Housing Corporation (\$21,745,666):

Financial and Administrative Services, 11,662,866; Social Housing Programs Administrative Services, 10,082,800.

Less: Recoveries from Other Activities (\$382,556):

North Pickering Development Corporation, 382,556.

Ontario Housing Corporation (\$287,841,200):

Subsidies in the form of contributions to Ontario Housing Corporation to finance its operations, 287,841,200.

North Pickering Development Corporation (\$531,684):

Advances to North Pickering Development Corporation to finance its operations, 531,684.

Statutory (\$41,557)

Minister's Salary (\$31,749)


Parliamentary Assistant's Salary (\$9,808)

Summary of Expenditure

Voted

Salaries and Wages	68,642,842
Employee Benefits	11,436,464
Travelling Expenses	2,245,347
Other Payments	917,067,847

Total Expenditure, Ministry of Housing \$999,434,057



MINISTRY OF INDUSTRY, TRADE AND TECHNOLOGY

Hon. Frances Lankin, Minister Hon. Richard Allen, Minister Hon. Ed Philip, Minister

DETAILS OF EXPENDITURE

Voted

Salaries and Wages (\$31,663,972)

Temporary Help Services (\$398,907):

Management Board, 144,998; The People Bank, 79,626; Accounts under \$44,000—174,283.

Employee Benefits (\$5,400,064)

Payments for: Canada Pension Plan, 400,837; Group Life Insurance, 66,028; Long Term Income Protection, 296,940; Employer Health Tax, 634,231; Supplementary Health and Hospital Plan, 209,329; Dental Plan, 191,970; Public Service Pension Fund, 1,460,926; Unfunded Liability—Public Service Pension Fund, 769,388; Unemployment Insurance, 809,660; Accounts under \$44,000—13,944.

Other Benefits: Maternity Leave Allowances, 127,450; Attendance Gratuities, 15,872; Severance Pay, 391,725; Death Benefits, 7,052.

Workers' Compensation Board, 4,712.

Travelling Expenses (\$2,071,747)

Hon. F. Lankin, 426; Hon. R. Allen, 1,137; Hon. E. Philip, 18,376; N. Jamison, 5,031; B. Ward, 1,267; P. Barnes, 1,852; T. Armstrong, 9,824; G. Aue, 13,757; H. Baumann, 24,199; F. Bayer, 20,703; J. Brady, 33,535; S. Bruce, 28,270; E. Calisi, 15,039; W. Carradine, 15,550; O. Carroll, 21,413; S. Chan, 9,231; R. Cheetham, 14,091; L. Crispino, 33,217; D. Counsell, 10,010; R. Decent, 15,127; G. Doucet, 26,875; J. Downing, 8,150; P. Dutton, 10,713; E. Ellmen, 8,065; I. Fawcett, 15,497; V. Fountain, 8,349; G. Gow, 12,863; P. Hamilton, 8,242; G. Hanus, 36,143; S. Harpe, 8,071; L. Hartman, 10,320; P. Homer, 9,644; R.C. Howard, 12,434; R.N. Howard, 8,420; P. Howell, 11,167; H. Idler, 14,678; W. Jamieson, 8,091; M. Jans, 30,082; F. Johansen, 8,634; R. Johnstone, 11,105; G. Leung, 16,496; S. MacDonald, 20,950; D. Martinovich, 48,924; B. Marvel, 8,639; C. Masters, 22,965; D. McArthur, 14,850; R. McCague, 16,530; J. McClure, 42,053; P. McDonald, 15,394; K. McLellan, 9,360; J. Monahan, 8,250; B. Ng, 18,931; R. Nixon, 33,563; W. Rathbun, 32,323; P. Robertson, 9,231; N. Rolfe, 8,723; P. Sadlier-Brown, 13,910; R. Sawchuk, 17,543; R. Sears, 82,641; F. Sheehy, 15,886; S. Singh, 17,528; R. Smart, 14,728; A. Szende, 27,363; P. Tessier, 17,508; J. Thompson, 49,808; J. Tylee, 16,844; Dr. Vedanand, 32,377; B. Villeneuve, 12,699; M. Vokes, 32,601; R. Wagner, 17,217; A. Wahba, 36,007; M. Walmsley, 25,695; J. Wentzell, 9,487; J. Wessinger, 14,916; A.B. Wilson, 10,861; P. Wong, 40,107; Accounts under \$8,000—679,241.

Other Payments (\$313,851,251)

Materials, Supplies, etc. (\$35,988,686):

ABS System Consultants Inc., 125,934; Alfa Management Group Inc., 95,395; Arthur Anderson and Co., 137,200; Asset Computer Personnel Ltd., 82,605; Axmith McIntyre Wicht Ltd., 73,646; Beddows and Co. Ltd., 93,717; Bell Canada, 317,087; Borden and Elliot, 75,000; Boyd Company, 46,020; Sean Brady, 83,297; Brian Rose Consulting Services, 54,450; British Telecommunications, 72,847; Brown and Collett Ltd., 55,563; Camp Associates Advertising Ltd., 220,911; Canada Post Corporation, 98,174; Canadian Consulate General, 52,536;

Canadian Embassy—Washington, 321,108; Canadian Facts, 202,250; Chemical Bank, 3,537,262; Chromatic People, 59,643; Compugen Systems Ltd., 62,064; Concord Graphics Inc., 113,778; Coopers and Lybrand Consulting Group, 433,734; CPI Computer Partners International Ltd., 57,276; Crowntek Business Centres Inc., 114,575; Datalist, 62,015; Decision Marketing Research, 44,850; Deloitte and Touche Co., 46,750; DHL International Express Ltd., 47,737; DRI/McGraw-Hill, Data Resources, 48,601; Dun and Bradstreet Software, 124,662; Dynaword Incorporated, 123,854; enRoute, 135,776; Ernst and Young Consulting, 261,882; Faxon Canada Ltd., 158,553; France-Telecom, 59,693; Franklin Property Co., 52,181; Four L. Graphics Ltd., 49,000; FP Electrocomponents, 510,569; Fuller Peiser, 185,708; Galer and MacMillan, 113,658; G.B. Catering Ltd., 66,871; General Printers, 63,367; Globe Graphic Communications, 68,003; Goldvein Pte Ltd., 123,294; Grenville Printing, 128,572; Hogan and Hartson, 962,708; Hutchinson Estate Agents Ltd., 197,169; IBM Canada Ltd., 105,021; The Impact Group, 75,000; Infonet/Computer Sciences, 352,743; Institute for Space and Terrestrial Science, 335,727; Joseph P. Day Realty Corp., 466,838; J.S. and Associates Inc., 54,509; Kestrel Technology Inc., 216,353; Key Publishers Co. Ltd., 59,432; King West Communications, 205,211; KM International Advertising Inc., 181,617; Kokusai Denshin Denwa Kabushiki Kaisha, 82,925; Knoll North America Corp., 75,697; Miren Letemendia, 88,221; Linkage Office Information Solutions Inc., 71,198; The Lurie Company, 148,228; MacDonald Associates, 45,804; Maguire/Thompson Partners, 216,018; Matthews Ingham and Lake Inc., 104,462; McCann Computer Systems Ltd., 94,645; Media Buying Services, 856,904; Medland Printing, 48,281; Ministries: Attorney General, 1,160,979; Government Services, 1,602,046; Management Board, 68,948; Transportation, 56,434; Treasury and Economics, 142,702; Overseas Courier Service, 88,734; Paramount Software Ltd., 79,351; Pilorusso Research and Associates Inc., 59,500; Promanad Communications Inc., 248,493; Receiver General of Canada, 370,162; R.M. Bradley and Co. Inc., 181,219; RMRS Systems, 90,000; Robertson International, 86,292; Rodney Ditz Enterprises, 59,437; The Royal Bank of Canada, 93,655; Sarson and Associates Ltd., 106,470; Savin Canada Inc., 57,090; Simone Hubers and Associates, 57,850; S. and S. Consultants Inc., 81,802; Elliott Stikeman, 186,990; T.E. Armstrong Consulting, 134,011; TEC Partners Ltd., 181,119; Tenet Computer Group Inc., 113,168; Tory, Tory, DesLauriers and Binnington, 263,596; Toshiba of Canada Ltd., 61,078; Unitel, 50,642; University of Waterloo, 125,347; WorldLinx Telecommunications, 68,245; World Trade Center Building K.K., 368,725; Xerox Canada Inc., 213,721; Accounts under \$44,000—15,538,732.

Less: Recoveries from Other Activities (\$114,231): Accounts under \$44,000—114,231.

Foreign Service Allowances (\$2,404,987):

J. Bass, 10,904; J. Brady, 21,814; W. Carradine, 84,218; L. Crispino, 133,455; C. Dickson, 63; J. Donoghue, 39,829; G. Doucet, 66,879; D. Grant, 27,808; G. Hanus, 61,883; R.C. Howard, 11,477; R.N. Howard, 65,318; G. Hutchison, 9,680; H. Idler, 129,353; S. MacDonald, 101,784; C. Masters, 243,801; R. McCague, 175,310; P. McDonald, 62,689; B. Ng, 85,906; R. Nixon, 50,143; C.K. Pan, 26,285; K. Rao, 74,858; E. Rigby, 13,155; M. Rigby, 79,804; R. Sears, 304,327; A. Szende, 197,525; Dr. Vedanand, 10,430; R. Wagner, 125,563; A.B. Wilson, 107,666; B. Wilson, 83,060.

Grants, Subsidies, etc. (\$275,457,578): The Pauline McGibbon Award, 5,000.

Grants in Support of Trade Development, 95,000.

Grant to Jiangsu Centre, 48,651.

United Nations University Grant, 100,000.

Less: Recoveries from Other Ministries (\$10,000): Environment, 10,000.

Trade Expansion Fund, 2,143,269.

Asia Pacific Foundation, 295,000.

International Disaster Relief (\$350,000): Canadian Red Cross Society, 350,000.

John B. Aird Scholarship, 5,000.

International Activity, 43,200.

Ontario International Marketing Intern Grants, 7,500.

Centre for Manufacturing Studies (\$1,000,000): Sir Sanford Fleming College, 1,000,000.

Border Community Assistance Fund (\$1,558,737):

City of Kingston, 220,649; Cornwall Chamber of Commerce, 134,760; Fort Frances Chamber of Commerce, 122,953; Niagara Border Zone Advisory Committee, 162,775; Sault Ste. Marie Chamber of Commerce, 246,025; Thunder Bay Chamber of Commerce, 175,000; Town of Wallaceberg, 182,560; City of Windsor, 208,725; Accounts under \$109,000—105,290.

Grants in Support of Industrial Development, 747,709.

Hamilton Business Advisory Centre, 65,000.

Toronto Business Development Centre, 149,551.

University Small Business Network, 215,481.

Youth Entrepreneurship Fund, 35,941.

Ortech Corporation (\$9,642,539): Capital Equipment (\$4,742,539): Ortech International, 4,742,539.

> General (\$4,900,000): Ortech International, 4,900,000.

Eastern Ontario Economic Development Program (\$827,633):
Capital Grants (\$485,892):

County of Lennox and Addington, 120,000; Accounts under \$109,000—365,892.

Program Grants (\$341,741): Accounts under \$109,000—341,741.

Program Grants Recovery Plan, 200,580.

Program Grants for Marketing and Management Personnel, 634,893.

Grant to Renfrew Industrial Commission, 2,450,000.

Grants in Support of Employee Ownership, 3,210.

Grants in Support of Northern Industry, 2,800.

Building Product Information Bureau, 142,493.

Grant to Forintek Canada Corp., 345,089.

Less: Recoveries from Other Ministries (\$172,545):

Natural Resources, 86,273; Northern Development and Mines, 86,272.

Consortia Assistance, 11,245.

Grant to Ontario Aerospace Corporation, 82,200,987.

Technology Fund Grants (\$80,509,052):

Centres of Excellence (\$38,490,483):

Information Technology Research Centre, 7,248,400; Institute for Space and Terrestrial Science, 7,791,111; Manufacturing Research Corporation, 6,461,989; Ontario Centre for Materials Research, 7,886,000; Ontario Laser and Lightwave Research Centre, 3,746,393; Telecommunications Research Institute, 3,844,000; Waterloo Centre for Groundwater Research, 1,512,590.

University Research Incentive Fund (\$5,552,112): Ministry of Colleges and Universities, 5,552,112.

Industry Research Projects (\$19,912,829):

Adcom Electronics Ltd., 112,386; Canadian Semiconductor Design, 149,475; CIBA-Geigy Canada Ltd., 540,000; Cognos Ltd., 596,349; Connaught Laboratories Ltd., 2,538,522; Formtech Inc., 936,191; Gennum Corp, 1,486,651; Imax Corporation, 787,822; INCO Ltd., 327,871; Jacmorr Manufacturing Ltd., 168,533; Menasco Aerospace Ltd., 128,739; Mitel Corp., 2,239,557; Mosaid Technologies Inc., 504,182; Newbridge Microsystems, 671,683; Ontario Hydro, 920,916; Precarn Associates Inc., 478,841; Pylon Electronics Inc., 207,564; Royal Building Systems, 1,615,000; Sciex Division of MDS Health Group Inc., 3,482,699; The Toronto Hospital, 573,316; Ultra Lasertech Inc., 213,772; Unitron Industries Ltd., 550,184; University of Ottawa, 634,800; Accounts under \$109,000—47,776.

Technical Personnel Program, 6,091,594.

Baden Wuerttemberg Agreement (\$388,808):

Manufacturing Research Corp., 172,710; Ontario Laser and Lightwave Research Centre, 146,348; Accounts under \$109,000—69,750.

Technology Adjustment Research Project (\$670,367): Ontario Federation of Labour, 670,367.

Rhone Alpes Agreement (\$633,337):

Ontario Centre for Materials Research, 270,570; University of Toronto, 300,000; Accounts under \$109,000—62,767.

Radarsat Agreement (\$7,999,993):

Receiver General for Canada, 7,999,993.

Telepresence Project (\$769,529):

Information Technology Research Centre, 769,529.

Capital Grants for Industrial Assistance (\$517,236):

Industrial Research Development Institute, 362,668 of which 243,668 was paid through Ontario Development Corporation; Ortech International, 154,568.

Ontario Development Corporation (\$37,936,345):

Contribution to Ontario Development Corporation to finance its operations, 11,365,463; Guarantees Honoured, 20,469,615; Interest Incentive, 67,500; Repayable Grants, 4,688,446; Guarantee Interest Subsidy, 2,105; Jobs Ontario Capital Program, 1,343,216.

Northern Ontario Development Corporation (\$3,445,355):

Contribution to Northern Ontario Development Corporation to finance its operations, 1,754,190; Guarantees Honoured, 1,023,265; Interest Incentive, 603,330; Guarantee Interest Subsidy, 64,570.

Eastern Ontario Development Corporation (\$2,340,972):

Contribution to Eastern Ontario Development Corporation to finance its operations, 1,083,240; Interest Incentive, 1,256,090; Guarantee Interest Subsidy, 1,642.

Innovation Ontario Corporation (\$14,854,977):

Contribution to Innovation Ontario Corporation to finance its operations, 2,022,122; Preventure Technology Assistance, 12,832,855.

Other Transactions (\$18,905,372):

Guarantees Honoured—Youth Venture Program (\$2,470,713):

The Royal Bank of Canada, 2,468,610; Accounts under \$109,000—2,103.

Guarantees Honoured—Student Venture Program (\$512,158):

The Royal Bank of Canada, 512,062; Accounts under \$109,000—96.

Trade Expansion Fund Repayable Grants, 1,649,332.

Industrial Assistance Capital Repayable Grants (\$14,273,169):

Ford Motor Company of Canada, 9,427,647; Payments to Ontario Development Corporation to administer capital repayable grants to: Black and Decker Canada Inc., 225,000; Ford Motor Company of Canada Ltd., 4,415,653; Kaiser Aluminum and Chemical of Canada Ltd., 136,811; Accounts under \$109,000—68,058.

Loans and Advances (\$13,804,306):

Loans for Special Industrial Assistance (\$13,804,306):

Payments to Ontario Development Corporation to administer loan payments to: Fleet Aerospace Corp., 3,591,973; Husky Injection Molding Systems Ltd., 1,173,661; Mitel Corp., 7,777,826; St. Catharines Machine Products Inc., 1,260,846.

Statutory (\$66,651,170)

Minister's Salary (\$34,239)

Hon. F. Lankin	. February 3, 1993 to March 31, 1993	4,958
Hon. R. Allen	. February 3, 1993 to March 31, 1993	2,490
Hon. E. Philip	. April 1, 1992 to February 2, 1993	26,791

Parliamentary Assistant's Salary (\$19,051)

N. Jamison	. April 1, 1992 to March 31, 1993	9,808
P. Johnson	February 24, 1993 to March 31, 1993	967
R Ward	April 1 1002 to February 2 1003	9 276

Advances to the Ontario Development Program (\$45,145,121)

Loan Program Losses on Loans—Direct Losses on Loans—Agency		32,506,883 7,018,238 5,620,000
Advances to the Northern Ontario Development Prog	ram (\$12,777,728)	
Loan Program Losses on Loans—Direct Losses on Loans—Agency		5,433,451 7,228,272 116,005
Advances to the Eastern Ontario Development Prog	ram (\$8,675,031)	
Loan Program Losses on Loans—Direct Losses on Loans—Agency		5,477,612 3,147,419 50,000
Summary of Expenditure		
Voted Salaries and Wages Employee Benefits Travelling Expenses Other Payments	31,663,972 5,400,064 2,071,747 313,851,251	
Statutory		352,987,034

\$419,638,204

Total Expenditure, Ministry of Industry, Trade and Technology

MINISTRY OF INTERGOVERNMENTAL AFFAIRS

Hon. Bob Rae, Minister

DETAILS OF EXPENDITURE

Voted

Salaries and Wages (\$4,071,263)

Temporary Help Services (\$172,348):

Adia Canada Ltd., 73,857; Accounts under \$44,000-98,491.

Payments to Other Ministries (\$276,122):

Attorney General, 105,124; Industry, Trade and Technology, 53,782; Accounts under \$44,000—117,216.

Less: Recoveries from Other Ministries (\$213,169):

Citizenship, 134,581; Accounts under \$44,000-78,588.

Employee Benefits (\$553,620)

Payments for: Canada Pension Plan, 48,135; Employer Health Tax, 77,481; Public Service Pension Fund, 195,567; Unfunded Liability-Public Service Pension Fund, 59,959; Unemployment Insurance, 98,674; Accounts under \$44,000—71,335.

Other Benefits: Accounts under \$44,000-4,004.

Workers' Compensation Board, 4,374.

Payments to Other Ministries (\$30,248): Accounts under \$44,000—30,248.

Less: Recoveries from Other Ministries (\$36,157): Accounts under \$44,000—36.157.

Travelling Expenses (\$459,164)

Hon. B. Rae, 7,547; R. Marchese, 11,050; J. Rose, 31,856; P. Barber, 11,997; M. Ben-Gera, 22,501; S. Bornstein, 43,485; C. Bredt, 17,110; D. Cayen, 11,240; W. Forward, 15,747; C. Galipeau, 13,437; N. Ignatieff, 12,739; H. Intscher, 19,295; C. Mahon, 11,361; M. Matsui, 9,957; T. Sullivan, 18,163; Accounts under \$8,000—201,679.

Other Payments (\$3,712,914)

Materials, Supplies, etc. (\$2,480,640):

Alpha Consultants Inc., 56,456; Angus Reid Associates Inc., 124,150; Baton Broadcasting Incorporated, 48,864; Crowntek Business Centres Inc., 110,904; David Cameron, 75,080; Informetrica Ltd., 92,839; Media Buying Services, 179,765; Metroland Printing, Publishing and Distributing, 66,825; Ministry of Government Services, 300,138; Southam Business Information and Communication Group Inc., 100,759; Xerox Canada Inc., 44,490; Accounts under \$44,000—1,285,774.

Less: Recoveries from Other Ministries (\$5,404): Accounts under \$44,000—5,404.

MINISTRY OF INTERGOVERNMENTAL AFFAIRS — Concluded

Grants, Subsidies, etc. (\$1,232,274): Receiver General for Canada, 1,129,700: Accounts under \$109,000—	102,574.		
Total Other Payments		3,712,914	
Statutory (\$9,808)			
Minister's Salary (\$Nil)			
Hon. Bob Rae April 1, 1992 to March 31, 199	93	Nil	
Parliamentary Assistant's Salary (\$9,808)			
Rosario Marchese	93	9,808	
Summary of Expenditure			
Voted Salaries and Wages Employee Benefits Travelling Expenses Other Payments	4,071,263 553,620 459,164 3,712,914	9 706 061	
Statutory		8,796,961 9,808	
Total Expenditure, Ministry of Intergovernmental Affairs		\$8,806,769	

MINISTRY OF LABOUR

Hon. Bob Mackenzie, Minister

DETAILS OF EXPENDITURE

Voted

Salaries and Wages (\$105,944,814)

Temporary Help Services (\$1,192,665):

Bilingual Plus, 143,996; Creative Personnel Inc., 97,417; Management Board, 364,405; Manpower Temporary Services, 99,921; The People Bank, 66,821; Pinstripe Personnel, 48,458; Temporary Office Services Inc., 171,490; Accounts under \$44,000—200,157.

Payments to Other Ministries/Agencies (\$370,545):

Community and Social Services, 178,978; Industry, Trade and Technology, 102,963; Accounts under \$44,000—88,604.

Less: Recoveries from Other Ministries/Agencies (\$1,397,851):

Cabinet Office, 52,278; Citizenship, 72,779; Consumer and Commercial Relations, 66,896; Environment, 61,206; Management Board, 442,283; Skills Development, 410,105; Solicitor General, 101,959; Office Responsible for Women's Issues, 58,793; Accounts under \$44,000—131,552.

Less: Recoveries from Parties Outside the Consolidated Revenue Fund (\$106,704): Government of Malta, 44,394; Revenue Canada, 62,310.

Employee Benefits (\$17,986,863)

Payments for: Canada Pension Plan, 1,444,431; Group Life Insurance, 212,453; Long Term Income Protection, 976,411; Employer Health Tax, 2,100,885; Supplementary Health and Hospital Plan, 776,161; Dental Plan, 696,712; Public Service Pension Fund, 4,813,661; Unfunded Liability—Public Service Pension Fund, 2,488,053; Unemployment Insurance, 2,939,322.

Other Benefits: Maternity Leave Allowances, 310,556; Attendance Gratuities, 94,816; Severance Pay, 908,388; Accounts under \$44,000—21,424.

Workers' Compensation Board, 395,007.

Payments to Other Ministries/Agencies (\$68,351): Accounts under \$44,000—68.351.

Less: Recoveries from Other Ministries/Agencies (\$239,494):
Management Board, 51,177; Skills Development, 69,557; Accounts under \$44,000—118,760.

Less: Recoveries from Parties Outside the Consolidated Revenue Fund (\$20,274): Accounts under \$44,000—20,274.

Travelling Expenses (\$5,194,072)

Hon. B. Mackenzie, 1,365; S. Murdock, 3,788; L.V. Pathe, 3,420; J.R. Thomas, 11,371; G.M. Thomson, 1,419; A. Alle, 11,785; M. Archambault, 8,931; B. Arnott, 8,336; J. Arthur, 8,322; M. Assels, 9,403; N. Aucoin, 11,039; R. Balbaa, 8,299; V. Bates, 8,421; J. Bauch, 10,107; T. Beaulieu, 8,740; D. Bechard, 13,924; A. Bennett, 9,598; M. Bennett, 10,268; F. Berenbaum, 9,140; J. Berger, 11,733; F. Berry, 11,211; R. Bertrand, 13,801; V. Blanchard, 30,053; J. Bowman, 27,074; G. H. Boyce,

MINISTRY OF LABOUR — Continued

9,137; D. Brown, 8,383; P. Bucik, 9,900; L. Burkart, 14,637; M. Chappell, 8,659; G. Clark, 10,015; D. Cochrane, 9,747; J.W. Cormier, 19,826; W. Correll, 10,227; D. Cote, 8,817; G. Crossman, 10,602; D. Curts, 8,375; F. DaSilva, 21,385; W.K. Davis, 31,610; W. Davis, 20,820; J. DeWinter, 10,053; B. Deck, 9,258; J. Durante, 8,351; B. El-Nasrallah, 9,478; D. Exner, 15,494; D. Farraway, 13,601; P. Faustino, 14,327; S. Finch, 11,370; J.C. Fleming, 14,393; L. Forestier, 17,103; R. Fox, 8,686; M. Furanna, 11,952; J. Gaglia, 10,169; A. Gallagher, 9,775; J. Gardner, 9,163; B. Gazley, 14,712; G. Giasson, 11,834; D. Godard, 9,331; R.W. Goddard, 8,245; C. Greenaway, 13,315; J. Greenberg, 19,547; T. Gregor, 11,802; M. Grossman, 9,553; A. Gryska, 11,019; R. Gurevitch, 25,670; J. Halonen, 15,974; A. Harte, 21,549; M. Hassan, 14,565; C. Hebert, 10,498; A. Heritage, 23,922; D. Howe, 15,018; E. Hudson, 8,319; E. Hunt, 13,765; P. Husistein, 8,735; W. Jackson, 35,054; B. Janisse, 12,946; D. Jardine, 11,023; D. Johansen, 10,094; B. Johnston, 8,048; H. Jurchuk, 14,091; J. Kellett, 9,502; S. Keogh, 9,377; P. Kinnunen, 10,379; V. Knap, 13,226; H. Kole, 9.103; R. Laframboise, 10,325; W. Lalonde, 11,244; B. Landon, 15,354; R. Landry, 8,226; M. Lapointe, 12,278; G. Lee, 10,202; J. Leonard, 12,781; R. Leray, 10,614; W. Lloyd, 18,255; F. Long, 10,932; G. Luker, 15,187; R. MacDowell, 8,098; A. Madden, 20,587; B. Martin, 10,708; J. Mather, 15,950; S. McCartney, 8,385; A. McCuaig, 13,258; C. McDonald, 9,670; G. McGrath, 17,687; B. McMurray, 11,676; D. McPhail, 9,327; J.E McVeigh, 14,392; A. McWilliam, 8,163; G. Medeiros, 15,340; T. Merla, 9,247; P. Metcalf, 16,617; J. Miller, 17,696; J. Mitchell, 18,141; R. Mitchell, 16,494; W. Mortensen, 8,471; D. Muir, 8,787; B. Mutuchky, 45,108; A. Naples, 18,545; D. Nelson, 12,357; S. Netherton, 12,268; C. Nichols, 14,563; S. Nicholson, 8,001; B.A. Nurse, 10,437; M. O'Keeffe, 8,499; R. Onyschuk, 8,235; P. Ostrom, 15,775; T. Owens, 8,488; V. Pakalnis, 15,771; T. Parker, 12,440; D. Patterson, 10,483; R. Pearson, 9,540; A. Peers, 14,269; G. Phillips, 15,625; T. Phillips, 15,986; M. Pitchford, 9,322; I.M. Plummer, 15,322; B. Powers, 16,749; R. Pryor, 10,983; D. Randall, 8,252; G. Reeds, 11,630; F. Reilly, 12,629; L. Ringwood, 10,903; A. Rothfischer, 14,779; K. Rothney, 9,707; M. Ryan, 26,654; F. Sampson, 22,067; W. Sanginesi, 15,945; D. Sheppard, 20,323; M. Simon, 17,704; M. Slater, 12,061; R. Sloan, 11,172; S. Slough, 8,558; G. Soltysik, 9,647; E. Sormin, 14,490; D. Spina, 8,386; A. Steers, 8,784; T. Stevenson, 22,742; H. Stewart, 13,952; D. Strang, 19,629; T. Stull, 10,039; D. Talbot, 15,508; G. Tanner, 26,580; E. Theobald, 10,842; A. Thibert, 10,055; W. Thompson, 13,219; B. Thomson, 11,744; J. Tonellato, 26,768; M. Trudeau, 8,148; G. Udasco, 22,125; R. Unger, 10,124; M. Van Suchtelen, 16,475; A. Vigar, 9,811; D. Walli, 9,857; D. Watson, 11,339; P. Whyte, 9,662; W. Wightman, 8,312; B. Wild, 8,674; D. Wilson, 12,206; J. M. Witherow, 8,350; P. Wolters, 8,482; D. Wood, 11,793; W. Woolnough, 8,759; W. Woychuk, 11,869; R. Wright, 12,582; Accounts under \$8,000—2,840,800.

Other Payments (\$131,339,907)

Materials, Supplies, etc. (\$30,463,833):

Adjudication Services Ltd., 69,115; Allseating Corp., 140,360; Antares Tech. Inc., 185,813; Bali Moving Inc., 83,055; A. Barrett, 80,661; Bell Canada, 1,083,775; Blake, Cassels and Graydon, 46,621; Bowne of Toronto, 44,641; Cal-Chek Canada, 71,183; Canada Post Corp., 340,482; Canadian Facts, 174,098; Canebsco Subscription Services Ltd., 123,229; Carswell, 54,395; Dr. Penny Chan, 75,563; Cole Division, Joyce Furniture, 64,526; Compugen Systems Ltd., 389,487; Computer Partners International Corp., 81,694; Dale Intermediaries Ltd., 104,463; Datatech Systems Ltd., 169,910; Demax Software, 87,375; Jane H. Devlin, 44,884; Digital Equipment of Canada Ltd., 440,290; Dispute Services, 80,000; N.V. Dissanayake, 85,403; Ethnic Advertising Inc., 131,120; F.T. Collict and Associates Inc., 64,007; First City Trust, 51,283; Gorsky Arbitration Services Ltd., 131,505; Greame McKechnie Consulting Ltd, 44,057; Grand and Toy Ltd., 107,909; Hamilton Computer Sales and Rentals, 251,131; Holiday Inn, 81,963; Horizon Construction Services, 248,976; Howarth and Smith Ltd., 121,409; Imperial Press, 115,950; Intertechnology Inc., 149,668; J. and D. Systems, 125,114; W. Kaplan, 91,105; Kirkwood Arbitration Services Ltd., 77,668; Knoll North America Corp. 412,816; Leasetec International, 474,533; Leco Instruments Limited, 77,920; Magnetic South, 62,169; Manufacturer Finance Programs, 2,573,837; Market Facts of Canada Ltd, 45,500; Media Buying Services Ltd., 52,672; Metropolitan Toronto Police, 101,540; Ministries: Attorney General, 4,101,670; Government Services, 4,478,964; Management Board, 133,771; Solicitor General, 74,669; D.C. Montrose, 53,618; Northern Telephone Ltd., 69,994; M.F. O'Toole, 58,992; Orapro Consulting Inc., 87,003; Oravax Systems Inc., 67,875; Osler Hoskin and

MINISTRY OF LABOUR — Continued

Harcourt, 58,475; Perkin-Elmer Canada Ltd., 63,763; Pitney Bowes, 52,340; Postage By Phone Systems, 189,600; Purolator Courier Ltd., 183,831; R.J. Roberts Inc., 44,559; Rosewind Realty Ltd., 167,684; Ryan MacDonald Edwards, 54,181; Sack Goldblatt Mitchell, 52,852; Samuels Arbitration Services Ltd., 47,160; Savin Canada Inc., 239,437; Sidus Systems Canada Inc., 69,172; Softchoice, 87,096; Solarcomp Services, 77,850; Dr. Darryl Somers, 52,275; SPR Associates Inc., 99,520; SQL Power Systems Inc., 340,201; SRI Strategic Resources Inc., 46,100; Douglas Stanley, 64,868; Susan Stewart, 63,178; Strider Resources Agency, 79,340; Telecom Computer Products, 70,988; Thaw Computer Technology Inc., 59,771; Thistle Printing Ltd., 58,606; TLW Enterprise Inc., 44,950; To The Point Office Consultants Inc., 58,448; Tory Tory DesLauriers and Binnington Barristers Solicitors, 53,880; Triathlon Vehicle Leasing, 751,227; Union Consulting Services, 59,739; Richard L. Verity, 58,818; Michael V. Watters, 47,019; Workers' Compensation Board, 222,587; Xerox Canada Inc., 321,295; Xerox Supplies, 221,562; Xycorp Inc., 45,598; Zentronics Division of Westburne Industrial Enterprises Ltd., 62,213; Accounts under \$44,000—8,986,457.

Less: Recoveries from Other Ministries (\$1,634,238):

Community and Social Services, 90,503; Management Board, 563,581; Northern Development and Mines, 746,619; Skills Development, 104,994; Accounts under \$44,000—128,541.

Grants, Subsidies, etc. (\$100,876,074):

Grants for Wage Protection Fund (\$59,059,794):
Accounts under \$109,000—59,059,794.

Grants for Program for Older Worker Adjustment (\$19,268,800):

Assurance-Vie Desjardins (Administrator), 8,088,893; Industrial Alliance Life Insurance Co. (Administrator), 11,179,907.

Grants for Transitions (\$10,844,514):

Academy of Learning, 2,653,297; Brantford Unemployment Help Centre Inc., 4,256; Career Development Institutes Ltd., 213,737; Centennial College of Applied Arts and Technology, 112,532; Durham Business Computer College, 235,613; F.I.C.C. Inc., 801,080; Humber College of Applied Arts and Technology, 127,288; National College, 171,310; NRI, 113,316; PrimeTech Institute, 121,701; Rodgers School of Truck Driver Training Ltd., 115,313; Seneca College of Applied Arts and Technology, 142,116; Sherdian College of Applied Arts and Technology, 196,108; Toronto School of Business, 1,235,428; University of Toronto, 155,152; Working Centre, 5,000; Accounts under \$109,000—4,441,267.

Grants to Workplace Health and Safety Agency, 3,052,800.

Grants for Labour Adjustment Committees (\$3,667,996):

CAW Caterpiller Adjustment Committee, 125,000; Centennial College of Applied Arts and Technology, 5,074; East Algoma Community Initiatives Inc., 131,081; General Motors of Canada, 113,630; Information London, 200,000; Metro Labour Education Centre, 311,250; Unemployed Help Centre of Windsor, 5,240; Workers' Educational Association, 205,695; Working Centre, 1,410; Accounts under \$109,000—2,569,616.

Grants for Help Centres (\$3,356,735):

Accessible Community Counselling and Employment Services, 158,896; Brantford Unemployment Help Centre Inc., 125,200; Citizen Action Group, Hamilton Help Centre, 150,000; City of York Help Centre, 158,898; Community Opportunities Development Association, 278,428; Employment and Education Resources Centre of Cornwall and District Inc., 216,650; Jobline: A Division of the Centre for Employable Workers, 119,404; London Unemployment Help Centre, 276,694; Niagara Falls Occupational Help and Development Centre, 278,948; Oshawa and District Unemployed Help Centre, 230,041; Sault Community Information and Career Centre Inc., 167,500; St. Catharines

MINISTRY OF LABOUR — Continued

Unemployment Help Centre, 117,700; St. Thomas/Elgin Unemployment Help Centre, 126,550; Sudbury Vocational Resource Centre, 126,550; Unemployment Help Centre of Windsor, 279,394; Working Centre, 126,550; Y.M.-Y.W.C.A. Employment Services, 128,950; York Region Help Centre, 128,575; Accounts under \$109,000—161,807.

Grants for Improved Labour Relations Practices, Occupational Health Clinics, and Other (\$808,195):

Canadian Centre for Occupational Health and Safety, 150,840; Law Society of Upper Canada, 500,000; Ontario Federation of Labour, 5,000; University of Toronto, 7,108; Workers' Educational Associational, 5,000; Accounts under \$109,000—140,247.

Grants for Workers' Compensation Board Training Initiatives (\$722,000):

Ontario Federation of Labour (Administrator), 700,000; Accounts under \$109,000—22,000.

Grants for Health and Safety and Policy and Regulation Development (\$327,211):

Employer Caucus of the Joint Steering Committee, 129,600; Labour Caucus of the Joint Steering Committee, 122,332; Accounts under \$109,000—75,279.

Grants for Experience 1992 (\$33,340):

Accounts under \$109.000-33.340.

Less: Recoveries from Other Ministries (\$265,311):

Management Board, 225,311; Accounts under \$109,000—40,000.

Statutory (\$1,584,617)

Minister's Salary (\$31,749)

Parliamentary Assistant's Salary (\$10,775)

Mine Rescue Training (\$1,542,093)

Salaries and Wages (\$640,247).

Employee Benefits (\$94,638):

Payments for: Canada Pension Plan, 8,077; Employer Health Tax, 11,857; Group Life Insurance, 1,094; Long Term Income Protection, 6,996; Supplementary Health and Hospital Plan, 5,581; Dental Plan, 4,420; Public Service Pension Fund, 23,648; Unfunded Liability—Public Service Pension Fund, 14,068; Unemployment Insurance, 16,652.

Workers' Compensation Board, 2,245.

Travelling Expenses (\$61,239):

J. Hagen, 9,679; M. Smith, 9,986; Accounts under \$8,000—41,574.

Other Payments (\$730,629):


Materials, Supplies, etc. (\$730,629):

Draeger Canada Limited, 87,215; National Mine Service Canada Limited, 65,491; Safety Supply Canada, 90,418; Triathlon Vehicle Leasing, 46,161; Accounts under \$44,000—441,344.

MINISTRY OF LABOUR — Concluded

Other Transactions (\$15,340):
Accounts under \$44,000—15,340.

Summary of Expenditure		
Voted Salaries and Wages Employee Benefits Travelling Expenses Other Payments	105,944,814 17,986,863 5,194,072 131,339,907	
Statutory		260,465,656 1,584,617 \$262,050,273



55,751

181,238

\$670,660

OFFICE OF THE LIEUTENANT GOVERNOR

Hon. Henry N.R. Jackman, Lieutenant Governor

DETAILS OF EXPENDITURE

Voted

Salaries and Wages (\$433,671)

Employee Benefits (\$55,751)

Payments for: Canada Pension Plan, 7,547; Group Life Insurance, 1,100; Long Term Income Protection, 2,350; Employer Health Tax, 8,748; Supplementary Health and Hospital Plan, 4,157; Dental Plan, 4,879; Public Service Pension Fund, 7,379; Unfunded Liability—Public Service Pension Fund, 4,786; Unemployment Insurance, 14,805.

Other Payments (\$181,238)

Materials, Supplies, etc. (\$38,438):

Accounts under \$44,000—38,438.	
Expenses (\$142,800): His Honour Henry N.R. Jackman, discretionary allowance, 142,800.	
Total Other Payments	181,238
Summary of Expenditure	
Voted Salaries and Wages	433,671

Total Expenditure, Office of the Lieutenant Governor



MANAGEMENT BOARD

Hon. Brian Charlton, Minister Hon. Fred Wilson, Minister Hon. Dave Cooke, Minister Hon. Tony Silipo, Minister

DETAILS OF EXPENDITURE

Voted

Salaries and Wages (\$56,427,415)

Temporary Help Services (\$1,911,276):

Management Board, 1,711,945; Accounts under \$44,000—199,331.

Payments to Other Ministries/Agencies (\$11,456,685):

Agriculture and Food, 197,269; Attorney General, 445,032; Cabinet Office, 108,508; Citizenship, 198,847; Colleges and Universities, 112,216; Community and Social Services, 1,177,594; Consumer and Commercial Relations, 332,408; Correctional Services, 530,181; Culture and Communications, 271,919; Office for Disability Issues, 96,918; Education, 165,362; Energy, 60,329; Environment, 595,389; Financial Institutions, 253,331; Government Services, 718,491; Health, 598,154; Housing, 598,120; Industry, Trade and Technology, 300,101; Labour, 504,786; Municipal Affairs, 162,531; Ontario Native Affairs Secretariat, 46,371; Natural Resources, 554,081; Northern Development and Mines, 469,274; Ontario Development Corporation, 183,283; Ontario Science Centre, 76,747; Revenue, 412,611; Skills Development, 176,036; Solicitor General, 740,214; Tourism and Recreation, 178,212; Transportation, 734,860; Treasury and Economics, 188,428; Office Responsible for Women's Issues, 128,241; Accounts under \$44,000—140,841.

Less: Recoveries from Other Ministries/Agencies (\$1,267,379):

Agriculture and Food, 50,152; Office for Disability Issues, 69,715; Education, 56,939; Environment, 50,379; Government Services, 52,563; Health, 51,537; Labour, 73,794; Municipal Affairs, 113,328; Northern Development and Mines, 421,207; Tourism and Recreation, 66,317; Accounts under \$44,000—261,448.

Employee Benefits (\$7,281,116)

Payments for: Canada Pension Plan, 712,336; Group Life Insurance, 61,463; Long Term Income Protection, 152,079; Employer Health Tax, 931,620; Supplementary Health and Hospital Plan, 157,779; Dental Plan, 180,949; Public Service Pension Fund, 1,367,139; Unfunded Liability—Public Service Pension Fund, 649,749; Unemployment Insurance, 1,393,866;

Other Benefits: Maternity Leave Allowances, 59,822; Severance Pay, 150,989; Accounts under \$44,000—6,570.

Workers' Compensation Board, 326,464.

Payments to Other Ministries/Agencies (\$1,374,442):

Attorney General, 44,642; Community and Social Services, 181,975; Environment, 46,447; Government Services, 104,684; Health, 101,366; Housing, 53,413; Labour, 65,973; Northern Development and Mines, 48,374; Revenue, 58,644; Solicitor General, 102,510; Transportation, 54,095; Accounts under \$44,000—512,319.

Less: Recoveries from Other Ministries (\$244,151):

Northern Development and Mines, 88,453; Accounts under \$44,000—155,698.

MANAGEMENT BOARD — Continued

Travelling Expenses (\$201,531)

G. Carr, 3,864; J. Thomas, 608; K. Sutherland, 210; Accounts under \$8,000—196,849.

Other Payments (\$30,440,874)

Materials, Supplies, etc. (\$15,604,848):

Bayweb, 108,682; Bowne of Toronto, 62,277; Chestnut Park Hotel, 47,812; Compugen System Ltd., 343,430; Computerland, 53,326; Crowntek Business Centres, 175,400; Day Advertising Group, 921,647; Deloitte and Touche Management Consultants, 1,500,000; Entre Computer Center, 112,244; Ethnic Ad Inc. 665,391; Excelcom Translex Inc., 91,982; Fraser and Beatty, 72,136; G.B. Catering Ltd., 64,310; Geller, Shedletsky and Weiss Inc., 244,267; Genest Murray Desbrisay Lamek, 110,329; Hewlett-Packard (Canada) Ltd., 45,929; Hicks Morley Hamilton Stewart Storie, 158,969; International Tele-Film Enterprises, 48,058; Jacqueline Jones, 58,181; Jangles Production, 67,392; Johnston Smith Fromkin McCulloch, 172,495; Kev Learning Group, 78,699; Knoll North American Corp. 181,595; Landmark Geographic Inc., 96,938; Media Buying Services Ltd., 198,050; Ministries: Attorney General, 791,477; Citizenship, 54,513; Community and Social Services, 204,797; Consumer and Commercial Relations, 51,657; Correctional Services, 137,340; Culture and Communications, 66,589: Office for Disability Issues, 66,385; Education, 76,868; Environment, 167,013; Government Services, 1,548,801; Health, 181,647; Labour, 573,503; Management Board, 103,799; Natural Resources, 181,085; Revenue, 61,926; Transportation, 192,532; Treasury and Economics, 485,494; Moore's Audio Visual, 60,556; Niagara Institute, 69,060; PC Canada Networks Inc., 390,324; Regal Constellation Hotel, 63,152; RLS Technologies Inc., 55,000; Stringer, Brisbin, Humphrey, 107,043; Tenet Computer Group Inc., 54,213; The Alexander Consulting Group Ltd., 88,350; The Caldwell Partners International, 88,011; The Printing House Ltd., 51,796; The Printing Market Ltd., 47,212; Web Offset Publications Ltd., 105,190; Winkler, Filion and Wakely, 384,824; Accounts under \$44,000-4,633,253.

Less: Recoveries from Other Ministries/Agencies (\$1,218,101):

Attorney General, 56,527; Citizenship, 45,252; Correctional Services, 95,804; Education, 46,422; Environment, 61,619; Government Services, 119,396; Health, 207,492; Housing, 51,096; Revenue, 118,895; Treasury and Economics, 50,067; Accounts under \$44,000—365,531.

Grants, Subsidies, etc. (\$14,836,026):

Summer Experience Program (\$10,209,720):

Ministries: Agriculture and Food, 878,584; Attorney General, 153,942; Citizenship, 497,016; Colleges and Universities, 276,188; Community and Social Services, 637,010; Culture and Communications, 826,041; Education, 1,238,233; Environment, 186,961; Health, 227,691; Housing, 243,466; Labour, 225,311; Municipal Affairs, 141,704; Natural Resources, 2,282,568; Northern Development and Mines, 149,213; Revenue, 264,347; Solicitor General, 169,300; Tourism and Recreation, 1,276,724; Transportation, 117,544; Accounts under \$109,000—417,877.

Redeployment and Retraining Program (\$4,394,666):

Ministries: Community and Social Services, 2,773,966; Natural Resources, 896,295; Revenue, 149,598; Accounts under \$109,000—574,807.

94,350,936

22.322.982

MANAGEMENT BOARD — Concluded

Other (\$231,640):

Institute of Public Administration of Canada, 136,100; Accounts under \$109,000—95,540.

Recoveries from Other Ministries and Agencies (\$22,322,982)

Agriculture and Food, 214,124; Office of the Assembly, 255,333; Attorney General, 1,356,969; Cabinet Office, 133,956; Office of the Chief Election Officer, 249,530; Citizenship, 187,875; Colleges and Universities, 108,485; Community and Social Services, 693,708; Consumer and Commercial Relations, 414,050; Correctional Services, 432,821; Culture and Communications, 250,650; Office for Disability Issues, 46,424; Education, 612,051; Energy, 168,131; Environment, 511,980; Financial Institutions, 178,143; Government Services, 981,207; Greater Toronto Housing Authority, 54,094; Health, 5,740,108; Housing, 853,982; Industry, Trade and Technology, 221,566; Labour, 463,168; Management Board, 1,770,264; Metro Toronto Housing Authority, 573,207; Municipal Affairs, 275,449; Natural Resources, 776,876; Northern Development and Mines, 199,771; Ontario Development Corporation, 48,435; Revenue, 3,361,817; Skills Development, 158,822; Solicitor General, 204,391; Tourism and Recreation, 341,093; Transportation, 154,847; Treasury and Economics, 139,162; Office Responsible for Women's Issues, 61,909; Accounts under \$44,000—128,584.

Statutory (\$25,030)

Minister's Salary (\$15,222)

Hon. Fred Wilson	. February 3, 1993 to March 31, 1993	Nil Nil Nil 15,222	
Parliamentary Assistant's Salary (\$9,808)			
Jim Wiseman	. February 24, 1993 to March 31, 1993	Nil 967 4,155	

Summary of Expenditure

Kimble Sutherland April 1, 1992 to September, 22, 1992

Salaries and Wages	 56,427,41
Employee Benefits	 7,281,11
Travelling Expenses	 201,53
	 30,440,87

Statutory	72,027,954
Total Expenditure Management Board	\$72.052.094



MINISTRY OF MUNICIPAL AFFAIRS

Hon. Ed Philip, Minister Hon. Allan Pilkey, Minister Hon. Dave Cooke, Minister

DETAILS OF EXPENDITURE

Voted

Salaries and Wages (\$24,673,227)

Temporary Help Services (\$398,780):

DGS Group, 53,127; Management Board, 245,438; Office Assistance, 46,582; Accounts under \$44,000—53,633.

Employee Benefits (\$4,088,988)

Payments for: Canada Pension Plan, 348,551; Group Life Insurance, 52,125; Long Term Income Protection, 210,935; Employer Health Tax, 508,621; Supplementary Health and Hospital Plan, 171,308; Dental Plan, 164,254; Public Service Pension Fund, 1,167,278; Unfunded Liability—Public Service Pension Fund, 577,917; Unemployment Insurance, 690,353; Accounts under \$44,000—812.

Other Benefits: Maternity Leave Allowances, 80,351; Attendance Gratuities, 57,344; Severance Pay, 154,764; Death Benefits, 4,666.

Workers' Compensation Board, 4,083.

Less: Recoveries from Other Ministries (\$104,374): Accounts under \$44,000—104,374.

Travelling Expenses (\$736,912)

Hon. D. Cooke, 8,801; G. Mills, 1,380; D. Hobbs, 977; K.K. Alexander, 10,853; R. Anderson, 11,012; S. Andison, 12,778; R.J. Bart, 11,211; L. Buckham, 8,872; T. D'Souza, 8,485; S.A. Hope, 18,375; S. Isaac, 10,809; S. Kekkas, 11,062; J.A. Mascarenhas, 8,007; J. McReynolds, 9,155; D.B. Riddell, 9,872; P.S. Ross, 8,162; J. Rowat, 9,423; I. Smith, 13,110; Accounts under \$8,000—564,568.

Other Payments (\$1,047,666,995)

Materials, Supplies, etc. (\$9,213,793):

Allseating Corporation, 55,399; Amanda Graphics Ltd., 44,187; Bell Canada, 155,589; Charlez Translation Ltd., 52,532; College Park Management Office, 70,128; Compugen Systems Ltd., 59,274; Coopers and Lybrand, 60,000; Datatech Systems Ltd., 49,257; Dell Computer Corporation, 737,733; Dixie Plymouth Chrysler Ltd., 76,304; Employment and Immigration Canada, 44,894; Federal Business Development Bank, 80,523; Georgian College of Applied Arts and Technology, 65,666; IBM Canada Ltd., 88,462; Infonet Computer Sciences, 1,083,461; James McLaren, 52,675; Kvk Dyadic Consulting Inc., 117,879; Lehman and Associates Planning Consultants, 70,592; Lincoln Graphics Inc., 54,050; Linda JM Duczak, 93,986; Media Buying Services Ltd., 50,606; Micro Mart, 58,936; Ministries: Attorney General, 1,178,264; Housing, 386,854; Management Board Secretariat, 604,419; Oracle Corporation Canada Inc., 80,736; Print Canada, 62,533; Rosaire Léger, 179,478; Standard Electric (Toronto) Ltd., 83,513; Telecompute Integrated Systems Inc., 97,868; The McConnell-Weaver Group Inc., 222,757; Town of Orangeville, 50,000; Triathlon Vehicle Leasing, 84,405; Accounts under \$44,000—2,960,833.

Less: Recoveries from Other Ministries (\$141,704): Skills Development, 141,704.

Grants, Subsidies, etc. (\$1,036,470,035):

Boroughs (\$6,493,663):

East York, 3,337,871; York, 3,155,792.

Cities (\$406,599,962):

Barrie, 4,525,087; Belleville, 4,993,833; Brampton, 4,143,781; Brantford, 9,672,423; Brockville, 2,905,310; Burlington, 3,140,522; Cambridge, 4,714,369; Chatham, 5,233,934; Elliot Lake, 4,789,179; Etobicoke, 8,352,118; Gloucester, 5,367,971; Guelph, 6,071,329; Hamilton, 13,748,844; Kanata, 1,422,250; Kingston, 8,050,511; Kitchener, 6,536,690; London, 32,694,632; Mississauga, 8,765,307; Nanticoke, 479,496; Nepean, 4,657,514; Niagara Falls, 2,482,131; North Bay, 12,969,305; North York, 14,550,990; Orillia, 3,189,022; Oshawa, 5,651,146; Ottawa, 22,064,869; Owen Sound, 2,661,313; Pembroke, 2,183,160; Peterborough, 7,082,196; Port Colborne, 1,522,204; Sarnia, 5,747,366; Sault Ste. Marie, 20,562,535; Scarborough, 12,100,805; St. Catharines, 7,154,013; St. Thomas, 4,253,675; Stoney Creek, 1,044,822; Stratford, 3,208,546; Sudbury, 9,356,363; Thorold, 546,437; Thunder Bay, 29,990,228; Timmins, 10,893,328; Toronto, 44,306,507; Trenton, 2,628,090; Vanier, 2,711,443; Vaughan, 2,500,679; Waterloo, 1,628,915; Welland, 2,234,927; Windsor, 25,681,003; Woodstock, 2,062,859; York, 3,365,985.

Counties (\$19,354,590):

Brant, 231,573; Bruce, 1,179,511; Dufferin, 305,635; Elgin, 457,576; Essex, 1,091,110; Frontenac, 508,529; Grey, 895,727; Haliburton, 304,492; Hastings, 886,616; Huron, 1,026,453; Kent, 885,045; Lambton, 1,164,252; Lanark, 695,288; Leeds and Grenville, 459,300; Lennox and Addington, 443,346; Middlesex, 669,858; Northumberland, 650,250; Oxford, 2,365,918; Perth, 323,551; Peterborough, 612,771; Prince Edward, 474,456; Renfrew, 854,883; Simcoe, 1,403,693; Victoria, 789,412; Wellington, 675,345.

District Municipality of Muskoka, 2,146,307.

Improvement District of Matachewan, 117,709.

Municipality of Metropolitan Toronto, 144,619,033.

Regional Municipalities (\$214,511,092):

Durham, 18,898,583; Haldimand-Norfolk, 4,958,208; Halton, 14,871,832; Hamilton-Wentworth, 30,186,817; Niagara, 24,101,926; Ottawa-Carleton, 28,230,726; Peel, 32,246,323; Sudbury, 24,054,103; Waterloo, 17,967,087; York, 18,995,487.

Towns (\$128,160,802):

Ajax, 890,168; Alexandria, 402,322; Almonte, 632,057; Amherstburg, 648,366; Ancaster, 429,979; Aurora, 656,977; Aylmer, 571,588; Belle River, 358,979; Blenheim, 495,840; Blind River, 2,089,523; Bracebridge, 498,199; Bradford West Gwillimbury, 1,143,965; Brighton, 305,767; Bruce Mines, 192,323; Cache Bay, 131,898; Caledon, 706,408; Campbellford, 498,037; Capreol, 410,562; Carleton Place, 924,595; Chesley, 235,959; Clinton, 516,279; Cobalt, 417,199; Cobourg, 1,295,066; Cochrane, 1,344,819; Collingwood, 1,276,808; Deep River, 323,052; Deseronto, 398,991; Dresden, 471,684; Dryden, 1,967,851; Dundas, 889,198; Dunnville, 782,441; Durham, 368,479; East Gwillimbury, 409,228; Englehart, 396,755; Espanola, 1,077,549; Essex, 665,470; Exeter, 514,590; Fergus, 756,101; Flamborough, 683,530; Forest, 359,915; Fort Erie, 1,711,656; Fort Francis, 3,100,918; Georgina, 1,201,578; Geraldton, 1,342,652; Goderich, 940,842; Gore Bay, 161,982; Gravenhurst, 436,274; Grimsby, 689,169; Haileybury, 1,764,666; Haldimand, 539,566; Halton Hills, 1,159,069; Hanover, 717,633; Harriston, 304,096; Harrow, 201,722; Hawkesbury, 1,129,616; Hearst, 1,802,760; Huntsville, 643,560; Ingersoll, 847,335; Innisfil, 1,505,456; Iroquois Falls, 1,523,589; Jaffray Melick, 413,359;

Kapuskasing, 3,561,760; Kearney, 162,666; Keewatin, 632,518; Kemptville, 341,502; Kenora, 3,104,099; Kincardine, 974,154; Kingsville, 584,323; Kirkland Lake, 5,271,321; Lasalle, 531,468; Latchford, 261,253; Leamington, 1,242,740; Lincoln, 661,428; Lindsay, 1,780,744; Listowel, 437,166; Little Current, 401,404; Longlac, 667,154; Marathon, 1,157,088; Markham, 2,298,235; Massey, 219,679; Mattawa, 599,692; Meaford, 734,811; Midland, 1,276,333; Milton, 903,623; Mitchell, 413,846; Mount Forest, 390,341; Napanee, 722.686; New Liskeard, 1,714.948; New Tecumseth, 1,721,720; Newcastle, 957,032; Newmarket, 1,219,814; Niagara-on-the-Lake, 426,580; Nickel Centre, 1,153,195; Oakville, 2,785,068; Onaping Falls, 816,440; Orangeville, 1,399,833; Palmerston, 397,399; Paris, 875,245; Parkhill, 235,391; Parry Sound, 1,993,699; Pelham, 494,342; Penetanguishene, 738,054; Perth, 731,882; Petrolia, 788,964; Pickering, 1,448,062; Picton, 664,895; Port Elgin, 954,470; Port Hope, 996,771; Powassan, 221,667; Prescott, 716,913; Rainy River, 318,789; Rayside-Balfour, 1,631,889; Renfrew, 1,386,165; Richmond Hill, 1,719,497; Ridgetown, 450,848; Rockland, 619,231; Seaforth, 357,214; Shelburne, 503,110; Simcoe, 371,551; Sioux Lookout, 1,041,264; Smiths Falls, 1,319,390; Smooth Rock Falls, 469,340; Southampton, 628,561; Stayner, 258,487; Strathroy, 1,007,294; Sturgeon Falls, 1,841,947; Tecumseh, 559,485; Thessalon, 369,842; Thornbury, 206,483; Tilbury, 502,722; Tillsonburg, 875,784; Valley East, 1,943,684; Vankleek Hill, 248,036; Walden, 1,169,687; Walkerton, 582,900; Wallaceburg, 2,039,469; Wasaqa Beach, 795,098; Westminster, 235,629; Whitby, 1,440,274; Whitchurch/Stouffville, 326,475; Wiarton, 429,088; Wingham, 451,136.

Townships (\$76,996,136):

- Adjala, 110,798; Airy, 127,569; Alfred, 124,117; Alice and Fraser, 153,600; Amabel, 326,189; Ameliasburg, 209,039; Anderdon, 313,891; Anson, Hindon and Minden, 285,718; Armour, 188,045; Armstrong, 243,222; Assiginack, 283,644; Atikokan, 1,665,853; Augusta, 164,550;
- Bagot and Blythfield, 126,501; Bangor, Wicklow and McClure, 121,075; Bastard and South Burgess, 181,384; Bathurst, 116,308; Bayham, 153,188; Beardmore, 239,243; Beckwith, 187,486; Bedford, 134,836; Belmont and Methuen, 169,614; Biddulph, 132,067; Billings, 179,168; Black-River-Matheson, 737,689; Blandford-Blenheim, 146,208; Bonfield, 202,257; Bosanquet, 331,100; Brant, 184,220; Brantford, 277,360; Brock, 435,661; Burford, 148,435; Burleigh and Anstruther, 157,058;
- Caldwell, 375,624; Cambridge, 256,347; Camden East, 190,921; Caradoc, 137,774; Cardiff, 114,726; Carling, 262,232; Carnarvon, 257,679; Carrick, 124,718; Casimir, Jennings and Appleby, 281,106; Cavan, 157,492; Chapleau, 1,007,637; Chapple, 121,949; Charlottenburgh, 370,037; Chatham, 188,764; Chisholm, 155,253; Christie, 155,174; Clarence, 569,046; Colchester North, 130,980; Colchester South, 399,388; Collingwood, 286,795; Cornwall, 317,004; Cosby, Mason and Martland, 267,706; Crosby South, 127,259; Cumberland, 1,162,981;
- Delhi, 340,720; Douro, 138,362; Dover, 144,889; Drummond, 139,280; Dubreuilville, 228,013; Dummer, 128,389; Dunwich, 132,641; Dymond, 209,245; Dysart Et Al, 477,223;
- Ear Falls, 591,119; East Ferris, 373,410; East Zorra-Tavistock, 516,451; Edwardsburgh, 222,348; Elizabethtown, 295,632; Ellice, 161,657; Elma, 177,200; Emily, 224,299; Emo, 249,848; Enniskillen, 124,387; Ennismore, 152,650; Eramosa, 154,558; Erin, 289,757; Ernestown, 685,715; Essa, 450,110;
- Fauquier-Strickland, 193,796; Fenelon, 229,599; Field, 168,401; Finch, 151,041; Foley, 271,115; Front of Leeds and Lansdowne, 204,037; Front of Yonge, 216,718;
- Galway and Cavendish, 134,779; Georgian Bay, 213,474; Glackmeyer, 125,336; Glamorgan, 111,322; Glanbrook, 301,978; Golden, 567,166; Gosfield North, 131,861; Gosfield South, 428,920; Goulbourn, 455,584; Grey, 137,383;

Hagar, 145,619; Hagarty and Richards, 123,719; Haldimand, 112,511; Hallowell, 319,893; Hamilton, 358,281; Harvey, 210,823; Harwich, 463,561; Hawkesbury East, 218,188; Hawkesbury West, 139,632; Hay, 139,083; Himsworth North, 405,886; Himsworth South, 177,958; Holland, 116,069; Hope, 123,424; Hornepayne, 624,029; Howick, 164,640; Howland, 213,842; Hullett, 130,972; Humphrey, 269,007; Hungerford, 134,269; Huron, 197,208;

Ignace, 791,788; Innisfil, 274,295;

James, 126,685; Johnson, 181,313;

- Kaladar, Anglesea and Effingham, 123,782; Kenyon, 171,235; Keppel, 151,279; Kincardine, 195,221; King, 258,887; Kingston, 1,908,660; Kitley, 117,146;
- Laird, 115,343; Lake of Bays, 150,465; Lancaster, 306,252; Larder Lake, 286,767; Lobo, 134,013; Lochiel, 213,114; Logan, 114,500; London, 183,845; Loughborough, 209,403;
- MacDonald Et Al, 195,309; Machar, 120,232; Machin, 183,586; Maidstone, 588,460;
 Malahide, 391,935; Malden, 219,676; Manitouwadge, 938,773; Manvers, 147,532; Mara, 267,782; Marathon, 717,454; Mariposa, 255,703; Marmora and Lake, 129,467;
 Maryborough, 125,290; Matilda, 174,129; Mattice-Val Cote, 205,105; McDougall, 281,946; McGarry, 323,782; McKellar, 217,351; McNab, 218,670; Medonte, 183,882;
 Mersea, 514,824; Michipicoten, 1,375,792; Minto, 162,819; Mono, 168,226; Montague, 190,075; Moonbeam, 323,437; Moore, 545,614; Mornington, 171,815; Morris, 112,384; Mountain, 154,901; Murray, 270,754; Muskoka Lakes, 387,698;
- Nakina, 373,032; Neebing, 126,534; Nichol, 128,569; Nipigon, 517,159; Nipissing, 182,692;Norfolk, 258,223; North Dorchester, 481,521; North Dumfries, 127,774; North Fredericksburgh, 160,894; North Plantagenet, 227,030; Norwich, 421,711; Nottawasaga, 174,049;
- Oliver, 219,454; Opasatika, 151,626; Ops, 128,433; Orillia, 301,857; Oro, 263,888; Osgoode, 428,574; Osnabruck, 307,422; Otonabee, 164,390; Oxford-on-Rideau, 198,428;
- Paipoonge, 295,238; Peel, 119,054; Percy, 154,018; Perry, 240,463; Petawawa, 237,161; Pickle Lake, 443,357; Pittsburgh, 364,911; Plummer Additional, 109,768; Plympton, 214,976; Portland, 239,495; Puslinch, 161,902;
- Raleigh, 211,626; Ramsay, 115,915; Ratter and Dunnet, 213,176; Rear of Leeds and Lansdowne, 174,817; Red Lake, 991,534; Red Rock, 445,489; Richmond, 201,030; Rideau, 287,846; Rochester, 126,270; Roxborough, 210,760; Russell, 637,808; Rutherford and George Island, 113,705;
- Sandwich South, 186,748; Sandwich West, 521,023; Saugeen, 120,712; Schreiber, 626,796; Scugog, 512,694; Seymour, 213,702; Shedden, 274,638; Sherborne Et Al, 308,419; Sherwood, Jones and Burns, 144,478; Shuniah, 310,915; Sidney, 472,891; Smith, 321,930; Sombra, 210,096; Somerville, 135,113; South Dumfries, 190,155; South Elmsley, 133,366; South Plantagenet, 145,646; South-West Oxford, 285,063; Southwold, 208,903; Springer, 323,490; St. Edmunds, 110,100; St. Joseph, 268,531; Stafford, 198,891; Stanhope, 152,969; Stephen, 339,987; Stormont, Dundas and Glengarry, 1,052,610; Storrington, 202,338; Strong, 146,073;
- Tay, 438,433; Tehkummah, 123,716; Temagami, 278,869; Terrace Bay, 724,617; The Archipelago, 582,878; The North Shore, 509,400; The Spanish River, 213,707; Thessalon, 120,987; Thurlow, 165,200; Tilbury East, 201,374; Tilbury North, 119,085; Tilbury West, 151,520; Tiny, 581,829; Tuckersmith, 273,409; Turnberry, 119,969;

Uxbridge, 486,745;

Val Rita-Harty, 260,915; Verulam, 148,535; Vespra, 349,621;

Wainfleet, 284,316; Wallace, 115,481; Wellesley, 208,660; West Carleton, 447,177; West Garafraxa, 109,255; West Lincoln, 350,649; Westmeath, 141,602; White River, 270,700; Williamsburgh, 223,453; Wilmot, 269,789; Winchester, 191,986; Woolwich, 485,923;

Yarmouth, 431,082;

Zorra, 159,290.

Villages (\$9,861,456):

Arthur, 189,005; Bancroft, 232,523; Barry's Bay, 169,645; Blyth, 157,368; Bobcaygeon, 140,610; Brussels, 119,862; Burk's Falls, 203,424; Cardinal, 157,914; Casselman, 165,798; Chalk River, 127,104; Chesterville, 123,396; Cobden, 179,547; Colborne, 246,801; Creemore, 115,652; Dundalk, 165,736; Eganville, 177,144; Elora, 176,279; Fenelon Falls, 292,913; Frankford, 201,474; Glencoe, 219,380; Grand Valley, 111,542; Hastings, 179,013; Havelock, 149,736; Iron Bridge, 135,044; Lakefield, 415,375; L'Orignal, 163,860; Lucan, 159,533; Madoc, 148,352; Markdale, 176,262; Marmora, 167,230; Merrickville, 151,142; Mildmay, 110,480; Millbrook, 128,333; Milverton, 216,917; Morrisburg, 183,108; Norwood, 176,906; Paisley, 173,006; Petawawa, 387,061; Point Edward, 264,994; Port Burwell, 119,342; Port McNicoll, 249,822; Port Stanley, 189,603; Rockcliffe Park, 144,583; South River, 184,458; St. Clair Beach, 201,414; Stirling, 228,966; Sundridge, 162,346; Thamesville, 117,993; Tweed, 191,972; Victoria Harbour, 205,338; Wellington, 144,692; Wheatley, 213,113; Winchester, 213,870; Wyoming, 134,475.

Others (\$27,609,285):

Association of Municipal Clerks and Treasurers of Ontario, 412,586; Cataraqui Region Conservation Authority, 145,197; Cochrane Iroquois Falls Board of Education, 130,116; Conservation Land Program, 2,772,184; Corporation of the City of Cornwall, 6,276,586; Ganaraska Region Conservation Authority, 137,154; Grand River Conservation Authority, 515,153; Grey and Sauble Conservation Authority, 225,322; Hamilton Region Conservation Authority, 468,230; Inter-Governmental Committee on Urban and Regional Research, 273,602; Lakehead Board of Education, 249,218; Managed Forest Tax Rebate Program, 3,607,037; Metropolitan Toronto Region Conservation Authority, 495,515; Ministry of Treasury and Economics, 2,125,356; Moosonee Development Area Board, 1,274,759; Ottawaska Housing Corp., 739,374; Saugeen Valley Conservation Authority, 126,215; Separated Town of Gananoque, 677,159; Separated Town of St. Marys, 528,528; United Counties of Prescott and Russell, 1,098,390; Sault Ste. Marie North Planning Board, 133,675; Accounts under \$109,000—5,197,929.

Less: Recoveries from Other Ministries (\$9,770,166):

Natural Resources, 9,770,166.

Other Transactions (\$11.895.037):

Property Tax Rebates, 9,769,680; Commercial Area Improvement Program (Net Interest), 403,366; Regional Infrastructure Loans—Ontario Housing Action Program (Net Interest), 1,613,937; Accounts under \$109,000—108,054.

Statutory (\$45,014)

Minister's Salary (\$34,239)

Hon. E. Philip	rch 31, 1993	2,490
Parliamentary Assistant's Salary (\$10	,775)	
D. White	arch 31, 1993	967
Summary of Expenditure		
Voted		
Salaries and Wages	24,673,227	
Employee Benefits	4,088,988	
Travelling Expenses	736,912	
Other Payments	1,047,666,995	
		1,077,166,122
Statutory		45.014

\$1,077,211,136

Total Expenditure, Ministry of Municipal Affairs

ONTARIO NATIVE AFFAIRS SECRETARIAT

Hon. C.J. (Bud) Wildman, Minister

DETAILS OF EXPENDITURE

Voted

Salaries and Wages (\$3,036,279)

Temporary Help Services (\$87,814):

DGS Group, 45,614; Accounts under \$44,000—42,200.

Employee Benefits (\$618,005)

Payments for: Canada Pension Plan, 28,924; Group Life Insurance, 4,768; Long Term Income Protection, 15,057; Employer Health Tax, 47,611; Supplemental Health and Hospital Plan, 12,371; Dental Plan, 13,071; Public Service Pension Fund, 136,046; Unfunded Liability—Public Service Pension Fund, 45,393; Unemployment Insurance, 57,603.

Other Benefits: Maternity Leave Allowances, 2,543; Severance Pay, 141,865, Miscellaneous Benefits, 14,395.

Payments to Other Ministries (\$98,358): Accounts under \$44,000—98,358.

Travelling Expenses (\$249,355)

M.H. Adams, 21,185; M. Coolican, 24,463; G.C. Jones, 10,585; C.L. Lachapelle, 13,705; D. Mackey, 8,161; W.C. Seitz, 15,576; W. Smith, 8,942; W.D. Taylor, 17,219; R.B. Watts, 17,732; G. Wedge, 8,243; Accounts under \$8,000—75,144.

Payments to Other Ministries/Agencies (\$28,400): Ministry of Natural Resources, 28,400.

Other Payments (\$29,422,719)

Materials, Supplies, etc. (\$2,285,915):

Ariontha Inc., 77,552; L. Girman, 48,722; Ministries: Attorney General, 451,410; Consumer and Commercial Relations, 249,000; Government Services, 90,866; Natural Resources, 359,596; Tourism and Recreation, 75,673; Olivetti Systems and Networks Canada Ltd., 59,122; O'Malley Communications, 47,500; Paterson, MacDougal Barristers and Solicitors, 178,128; Sack Goldblatt Mitchell, 67,370; J.R. Wee, 56,459; Accounts under \$44,000—524,517.

Grants, Subsidies, etc. (\$10,430,621):

Support for Tripartite, Self-Government, and Constitutional Negotiations between Governments and Native Groups (\$2.350.204):

Allied Indians, 168,864; Chiefs of Ontario, 225,000; Grand Council Treaty #3, 290,600; Indian Commission of Ontario, 431,712; Nishnawbe Aski Nation, 353,124; Ontario Metis and Aboriginal Assoc., 150,000; Ontario Native Women's Assoc., 225,000; Union of Ontario Indians, 345,900; Accounts under \$109,000—160,004.

Support for Community Negotiations (\$3,912,249):

Algonquins of Golden Lake, 450,000; Grand Council Treaty #3, 190,300; Grassy Narrows First Nation, 146,200; Nishnawbe Aski Nation, 435,000; North Shore Tribal Council, 437,917; Ojibway 1850 Treaty Council, 115,000; Ojibways and Odawas/Wikwemikong,

ONTARIO NATIVE AFFAIRS SECRETARIAT — Continued

120,000; Osnaburgh First Nation, 152,000; United Indian Councils of the Mississauga and Chippewa Nations, 300,000; Wabaseemoong Independent Nations, 209,080; Whitefish Bay First Nation, 164,700; Accounts under \$109,000—1,348,602.

Less: Recoveries from Other Ministries (\$156,550):
Accounts under \$109,000—156,550.

Aboriginal Consultation and Negotiations Fund (\$923,162):

Ministries: Community and Social Services, 160,000; Correctional Services, 115,000; Culture and Communications, 140,000; Health, 120,000; Skills Development, 150,000; Accounts under \$109,000—238,162.

Chiefs of Ontario, 280,396.

Ontario Native Women's Association, 426,321.

Ontario Federation of Indian Friendship Centres, 511,479.

Ontario Metis and Aboriginal Association, 111,807.

Ontario Native Council on Justice (\$56,588):
Ontario Native Council on Justice, 260,102.

Less: Recoveries from Other Ministries (\$203,514): Accounts under \$109.000—203.514.

Native Economic Participation (\$178,500):

Ontario Metis and Aboriginal Assoc., 118,500; Accounts under \$109,000—60,000.

Community Agreements (\$1,679,915):

Teme-Augama Anishnabai, 1,391,750; Wendaban Stewardship Authority, 258,165; Accounts under \$109,000—30,000.

Capital (\$16,706,183):

Provincial Projects (\$16,706,183):

Ministries: Community and Social Services, 1,600,000; Education, 420,000; Northern Development and Mines, 14,614,183; Accounts under \$109,000—72,000.

Statutory (\$Nil)

Minister's Salary (\$Nil)


Parliamentary Assistant's Salary (\$Nil)

ONTARIO NATIVE AFFAIRS SECRETARIAT — Concluded

Summary of Expenditure

Voted	
Salaries and Wages	3,036,279
Employee Benefits	618,005
Travelling Expenses	249,355
Other Payments	29,422,719

Total Expenditure,	Ontario Native Affairs Secretariat	\$33,326,358



MINISTRY OF NATURAL RESOURCES

Hon. Howard Hampton, Minister Hon. C. J. (Bud) Wildman, Minister

DETAILS OF EXPENDITURE

Voted

Salaries and Wages (\$282,262,032)

Temporary Help Services (\$2,073,008):

Management Board, 632,570; Office Force Limited, 71,451; Total Employment Services, 71,317; Accounts under \$44,000—1,297,670.

Employee Benefits (\$51,617,790)

- Payments for: Canada Pension Plan, 4,520,126; Group Life Insurance, 518,141; Long Term Income Protection, 2,536,217; Employer Health Tax, 5,325,569; Supplementary Health and Hospital Plan, 2,556,537; Dental Plan, 2,190,115; Public Service Pension Fund, 11,724,631; Unfunded Liability—Public Service Pension Fund, 6,455,761; Unemployment Insurance, 9,005,310.
- Other Benefits: Maternity Leave Allowances, 501,507; Attendance Gratuities, 1,326,805; Severance Pay, 1,331,112; Accounts under \$44,000—87,939.

Worker's Compensation Board, 3,538,020.

Travelling Expenses (\$11,073,936)

- Hon. Howard Hampton, 5,793; Hon. C.J. (Bud) Wildman, 3,291; L. Wood, 3,407; R.L. Mitton, 360; G. Tough, 3,372; K. Abraham, 13,762; R.P. Alton, 12,249; K. Aquino, 8,181; J.R. Atkinson, 14,462;
- M. Barker, 9,831; J. Beardy, 13,195; A. Beebe, 10,813; W. Bennett, 8,597; A.R. Bisset, 9,023; J. Blaney, 17,377; J. Breckenridge, 22,984; M. Buck, 11,253; V. E. Bursey, 9,525;
- B. Callaghan, 10,984; R.F. Calvert, 22,583; L.J. Campbell, 10,241; T.E. Campbell, 23,701; J. Caputo, 10,279; T.D. Cecile, 8,746; B. Chambers, 8,495; M. Chambers, 11,319; J.R. Chevalier, 25,269; J.F. Christian, 11,605; J.J. Churcher, 9,057; A. Citro, 8,151; C.D. Cameron, 27,980; T.P. Clark, 16,468; W. Cole, 9,508; B. Coombs, 18,929; B.W. Costello, 11,683; M.A. Cox, 13,705; R. Crowell, 14,896; M.M. Crystal, 8,607; A. Currie, 8,232; D.E. Currie, 10,184;
- D.A. Dasti, 11,689; J.E. Delagran, 8,940; A.J. Denys, 15,892; R. Deutsch, 8,015; D. Deyoe, 23,486; R. Dickson, 9,020; D.P. Dodge, 11,187; S. Duckett, 14,232; P.N. Duinker, 23,822; R.B. Dunning, 8,234; C.L. Dwyer-Smith, 11,953;
- R. Elliott, 11,031; D. Euler, 9,040;
- S.B. Feilders, 13,618; D. Fraser, 13,549;
- R. Galloway, 15,514; W.D. Gartley, 8,211; W.C. Gilmore, 19,207; J.F. Goodman, 9,308; D. Gordon, 10,958; C.M. Graham, 12,199; L. Gravelines, 21,476; C. Greenwood, 8,797; R.B. Greenwood, 13,566; M. Groeneveld, 10,990; R.W. Groves, 9,173;
- D.A. Hagan, 9,141; F. Hall, 12,367; J.M. Hallarn, 11,397; E.S. Hambly, 8,193; R.H. Hanlan, 10,892; D.A. Harasymiw, 12,195; R.J. Harrison, 9,500; S. Harvey, 9,105; J. Hayden, 9,360; M.J. Healey,

MINISTRY OF NATURAL RESOURCES - Continued

10,745; K.W. Hearnden, 11,710; W.G. Helson, 9,275; R. Hilton, 11,873; A.S. Holder, 8,876; G. Holder, 23,826; A. Hoole, 10,273; R.D. Hunter, 12,718;

- V.C. Iles, 15,037; T.R. Isherwood, 22,029;
- N.E. Johnson, 10,353; D.R. Johnston, 8,194; R. Jones, 12,586; D. Joyce, 13,114;
- J. Kapron, 18,188; F. Kennedy, 38,624; J.R.E. Kenrick, 10,902; W. Kissick, 26,373; D. Kolenosky, 8,737; J. Kolodziej, 8,521; E. Koshowski, 10,213;
- E.F. Lambrechts, 13,064; W.R. Lannin, 16,190; R.A. Lautenschlager, 11,462; Y. Lavelley, 21,805; K. Leclaire, 9,572; M.G. Lewis, 11,229; L.H. Lingenfelter, 12,892; S. Lumb, 8,822; D. Lynch, 9,698;
- J.F. MacDonald, 12,619; J.A. MacLean, 12,470; W.D. Mansell, 13,555; G. Marshall, 8,544; F. Matejka, 9,326; A.G. Mathews, 12,621; S.A. Mathewson, 9,682; G.N. McCauley, 10,219; D. McGowan, 9,830; D.E. McHale, 10,596; J. McNicol, 16,044; V.J. McQueen, 9,754; J.H. Milford, 8,200; J. Miller, 25,106; D.L. Miller, 10,431; G. Milne, 12,358; P. Mongraw, 8,947; R. Morrison, 8,719; G.P. Munro, 14,628; E.E. Murphy, 25,880;
- N.W. Nakamura, 15,373; C. Nelson, 8,257; P. Nitschke, 11,734;
- J.E. Osborn, 13,287;
- J. Park, 27,376; A. Perera, 18,682; D. Poletto, 9,021;
- J. Reid, 12,684; J.A. Rice, 8,859; T.M. Richardson, 13,086; R.A. Riley, 35,337; M.E. Roach, 11,958; D.J. Robertson, 10,624; B. Robson, 14,894; A. Ross, 8,399; J.T. Rudolph, 11,366; M.F. Rush, 9,850; R.A. Ryder, 13,952;
- B. Sailian, 10,296; B.A. Sandilands, 9,759; J. Sargent, 15,980; W.E. Sault, 10,923; L.G. Sedore, 9,133;
 D.E. Shewen, 11,451; M. Sitts, 8,846; J. Skelton, 15,038; G.N. Smith, 17,982; J.A. Smith, 8,532; D. Snedden, 8,765; J. Stephenson, 8,357; N.H. Stephenson, 24,697; A. Stewart, 12,083; W.J. Straight, 10,126; P.A. Strassburger, 9,098; T. Sullivan, 8,736; F.D. Swant, 13,897;
- M. Thatcher, 14,148; W.H. Therriault, 10,158; D. Thornton, 10,613; W.R. Thornton, 10,614; S.J. Toole, 24,768; F.J. Travers, 11,433;
- W. Uhlig, 12,608; J. Valley, 10,520; B. Van Staalduinen, 10,694; P.W. Varrin, 9,504; G. Vaughan, 13,483;
- R. Wagner, 14,637; J.M. Waldram, 14,880; L. Walton, 9,588; N. Ward, 8,468; P. Ward, 15,708; V.H. Wearn, 11,290; R.E. Wheeler, 9,085; M. Wanlin, 38,709; K. Widdifield, 9,096; J.C. Williamson, 8,098; M. Willick, 12,725; D.D. Wilson, 31,363; F. Wilson, 28,144; G.K. Winterton, 29,514; E.A. Wright, 14,860; A. Wurm, 13,785;
- V. Zakrzewski, 8,681; D. Ziegler, 11,218; Accounts under \$8000—8,607,322.

Other Payments (\$313,542,765)

Materials, Supplies, etc. (\$243,563,552):

A and M Enterprises, 71,341; A and R Greenhouses Limited, 169,648; Abitibi Helicopters Limited, 174,318; Abitibi-Price Inc., 5,829,385; Ace Auto Leasing Ltd., 370,866; Bernie F. Achtman, 102,030; Acklands Limited, 158,159; Ackron Enterprises Ltd., 104,635; Acme Planning Mills (1979) Ltd., 47,299; Acme Printers Ltd., 52,095; Action Trailer Sales and Leasing Inc., 114,471; Advantage Design and Advertising, 87,476; Aero Mode Uniforms Sales, 65,858; AGA-MA-KI-MI-SA-BAI Greenhouse Ltd., 457,346; Agassiz Forestry and Evironmental 56,218; Agfa Canada Inc., 45,353; Agri-Urban Design Build Contractors, 196,363; Air Creebec

MINISTRY OF NATURAL RESOURCES -- Continued

Inc., 215,270; Air Muskoka Ltd., 92,644; Airborne Sensing Corporation, 109,186; Airquest Resource Surveys Ltd., 45,077; Leo Alarie and Sons Ltd., 119,875; Alexander of Canada, 121,532; Algoma Business Services, 244,505; Algonquins of Golden Lake, 86,400; Algonquin Forestry Authority, 539,798; Greg Allan, 162,227; Allied Computer Centres, 70,484; Allseating Corporation, 103,659; ALW Asphalt Paving Co. Ltd., 80,580; Ambro Construction Ltd., 116,574; American Express Canada Inc., 416,155; Amtelecom Inc., 47,523; Anchor Textiles, 87.621: Animal Disease Research Institute, 134.824: Anixter Canada Inc., 215.580: Antares Electronics Inc., 314,066; Antares Technologies Inc., 48,918; Apple Canada Inc., 1,365,130; Apple Computer Corp., 456,690; Arbell Inc., 59,597; Arbex Forest Development Company, 47,105; Arbor International Inc., 1,090,515; Aries Travel, 51,640; P H Armstrong Motors Limited, 491,622; Armstrong Resources Development, 127,146; Armstrong Van and Storage Ltd., 75,201; Armtec Inc., 129,468; Arnav Systems Inc., 53,228; Arnone Transport, 134,775; Arnott Building Systems, 55,494; Art's Repair Centre, 57,705; Arthur Chrysler Plymouth Limited, 313,676; Ashton-Potter Limited, 45,292; Atkinson and Huizer Biosurveys, 55,415; Aurora Database Consulting, 90,050; Avant Litho Graphics Inc., 492,210; Avery Construction, 119,142; Avnet Computer (Canada) Ltd., 85,451; Awood Air Ltd., 88,028; Azon Canada Inc., 48,813;

B and J Equipment Rentals Limited, 57,474; B and S Emblem Limited, 92,210; Peter J. Balka, 62,797; J.D. Barnes Limited, 874,878; Gordon Barr Ltd., 114,816; R and J Barrett Holdings Ltd., 200,000; Bay City Contractors (Thunder Bay), 82,025; Bearskin Airlines Ltd., 46,284; Bearskin Lake Air Services Ltd., 759,587; Beaver Lumber Company Limited, 192,764; Bedford Computing, 47,924; Stuart Beecroft Productions Ltd., 53,835; Behan Construction, 105,030; G.R. Belanger Enterprises Ltd., 74,543; R.M. Belanger Limited, 856,229; Bell Canada, 3.560.456; Benyei Associates Ltd., 80.768; Gerald Best Excavating Ltd., 138.652; Binkley Lawn and Garden Care Inc., 126,427; Bisco, 77,719; Bjorkemar Construction and Consulting, 59,405; Blazecka's Greenhouses Inc., 53,095; Joseph E. Bliss, 63,000; Blue Mountain Powerline, 62,647; Bobay Homebuilders' Supplies Ltd., 54,058; Boise Cascade Canada Ltd., 4,626,260; Amy Jean Bolduc, 127,739; Bombardier Incorporated, 475,992; Dan Boothby Contracting Ltd., 51,384; Boreal Environmental and Aquatic, 54,622; Christopher Borgal, 65,218; Boston's Ltd., 92,900; Braecon Northern Ltd., 90,156; Branching Out Forest Contractors, 446,442; Bridgemark Aerospace, 92,910; Brinkman and Associates Forest, 222,109; Brock Homecare, 54,521; Brooklin Concrete Products Limited, 91,612; Dale Brooks, 76,082; H.J. Brooks Contracting Ltd., 50,537; Brooks Marketing, 256,141; Brouzes Equipment Co., 66,796; Buchanan Forest Products Ltd., 863,090; Buchanan Lumber Sales, 79,591;

Calder Hill Contracting Limited, 77,932; Cambrian Business Products Limited, 76,373; Campbell Helicopters, 1,502,654; Campbell Scientific Canada Corp., 168,239; Camroy Construction Limited, 115,652; Canada Post Corporation, 986,679; Canada Safeway Stores, 64,891; Canadair Ltd., 207,345; Canebsco Subscription Services Ltd., 82,346; Canscot Metal Products Inc., 181,176; Cantel, 117,954; Cashway Building Centres, 174,132; CCS Construction, 75,766; CDA Industries Inc., 105,004; Canadian Airlines International, 56,810; Canadian Biosonics Ltd., 54,474; Canadian Forestry Equipment Limited, 106,987; Canadian Helicopters Markham, 982,929; Canadian Imperial Bank of Commerce, 225,334; Canadian Interagency Forest Fire Centre, 54,625; Canadian Mat Rentals and Janitorial, 97,697; Canadian National Railways, 90,365; Canadian Pacific Forest Products, 10,159,738; Canadian Scale Co. Limited, 72,828; Canadian Territorial Helicopters, 605,034; Canadian Tire Corporation, 332,493; Canadian Wildlife Federation, 57,059; Cellnet Canada, 70,602; Centra Gas, 83,057; The Centre for High Performance, 57,987; Chapleau Weigh Scales Committee, 54,341; Charles and Sons Contracting, 102,375; Chase Manhattan Bank, 59,525; Sam Chrest, 73,952; City of Thunder Bay, 140,603; Clarm-Aire Ltd., 117,071; Cliffe Printing (1979) Limited, 279,692; Clivus Multrum Inc., 87,056; Hector Clouthier and Sons Inc., 62,530; Cloutier Builders and Supplies Ltd., 61,799; Clow Darling Ltd., 51,982; Cochrane Public Utilities, 132,758; Cold River Sales Co. Ltd., 66,612; Cole Business Furniture, 86,100; Collins Home Hardware, 129,164; Com-Jet International Ltd., 180,000; Commcorp Financial Services, 99,722; Compugen Systems Ltd., 740,619; Computerland, 167,279; Comtronic Computer Centre, 108,522; Conservation Authorities: Cataraqui Region, 45,127; Grand River, 391,760;

MINISTRY OF NATURAL RESOURCES -- Continued

Lake Simcoe Region, 75,096; Metro Toronto and Region, 133,541; Nottawasaga Valley, 55,665; Rideau Valley, 127,445; Construction Equipment Co. (Sault), 60,987; Cook Lakenur Series Ltd., 217,917; Coopers and Lybrand Ltd., 152,962; Copper Cliff Mechanical and Steel, 73,528; County of Prince Edward, 79,060; Creekside Nursery Limited, 328,268; Cross Roads Travel, 47,446; Crowntek Business Centres Inc., 147,038; Custom Helicopters Ltd., 171,676; Cyanamid/Langford, 408,926;

- Dale and Company Ltd., 1,229,150; DAP Technologies, 123,738; Davis and Henderson Ltd., 75,306; S.M. Dawson Construction, 44,325; De Havilland Inc., 182,697; Decity Systems Inc., 167,031; Leon Degagne Ltd., 154,116; Dell Computer Corporation, 146,218; Delta Helicopters Ltd., 564,721; Delta Web Graphics, 89,085; Dendron Resource Surveys Ltd., 246,932; Derose Grocery, 56,351; Derouard Motor Products Ltd., 59,624; Devlin Consulting Services, 66,450; Devlin Timber Co. (1992) Ltd., 75,358; Digital Equipment of Canada Ltd., 1,449,650; Dingwall Ford Sales Ltd., 57,363; Diversified Communications, 107,797; Dominion Chain, 46,140; Domtar Forest Products, 3,311,252; Douglas Lincoln Mercury Sales Ltd., 207,779; Drain Brothers Excavating Ltd., 480,732; Nancy Drummond, 45,367; Dubreuil Forest Products Limited, 1,139,508; Duncan Contracting Industries, 47,380; Duncanson Investment Research Inc., 167,280;
- Eagle Head Logging, 72,770; Easton Bros. Builders Ltd., 702,966; Ecological Services for Planning, 417,960; Econometric Research Ltd., 89,900; E.B. Eddy Forest Products Limited, 3,380,377; Elk Lake Planing Mill Ltd., 67,053; Elkelee Enterprises, 72,500; Elmvale Do-lt Center Lumber Supplies, 49,412; Energreen Enterprises Inc., 610,857; Environmental Systems Research, 56,098; Envirosphere Ltd., 44,548; Equipment World Inc., 62,479; Esri Canada Ltd., 421,569; Eurocopter Canada, 131,612;
- Farmer Equipment Sales and Rentals, 125,177; Federation of Ontario Naturalists, 57,347; Ferihill Technologies Ltd., 88,629; Ferroclad Fishery Ltd., 620,000; Field Aviation Co. Ltd., 402,481; Field Aviation Parts Sales Ltd., 600,978; Wayne Finch Construction Ltd., 162,367; Finspan Constructing Ltd., 84,498; First City Trust Equipment, 117,595; Fisher Hospitality Group Inc., 57,740; Fisher Scientific Ltd., 123,161; J.F. Fitzpatrick Industries Inc., 274,672; Forest Engineering Research, 176,600; Forest Protection Ltd., 49,047; Forest Technology Systems Ltd., 159,277; Fowler Construction Company, 420,356; Frank's Locker Service, 105,928; The Friends of Algonquin Park, 158,892; Frontier Corporation, 185,069; Frontier Helicopters Ltd., 141,321; R. Fryer Forest Products Ltd., 173,400; The Fur Institute of Canada, 97,333;
- G and A Maray Construction Ltd., 52,139; G.B. Catering Service Limited, 61,522; Gamble Bus and Construction Co. Ltd., 258,925; Garden River Native Forestry Assoc., 106,037; GDL Construction, 75,964; Gear Up for Outdoors Ltd., 78,946; Geneq Inc., 192,063; General Chemical Canada Ltd., 99,195; Geographic Analysis and Info Network, 61,990; Geomatics International Inc., 235,881; Get Info, 69,798; E.D. Gibbs Electric Ltd., 47,513; Girman and Associates, 62,145; Globalmic Inc., 147,792; Goodfellow Construction Ltd., 73,364; Goodfellow Inc., 128,572; Goodyear Go Centre, 101,163; Gordon Trailer Sales and Rentals, 189,345; Goulais River Cemetery Board, 206,968; Grand and Toy Ltd., 209,142; Grant Forest Products, 151,190; Grant Lumber Co. Ltd., 136,000; Grassmere Construction Ltd., 51,063; Great Slave Helicopters Ltd., 414,285; Great West Timber Limited, 824,751; Green Airways Limited, 67,813; Greentek Contracting, 159,367; Greenwood Maintenance, 104,305; Grundy's Nurseries Inc., 210,080; Guays' Garage Limited, 51,723; J. David Guyer in Trust, 133,165;
- Hacquoil Construction Limited, 130,223; Hakmet Ltd., 106,824; Hamilton Computer Sales and Rentals, 2,126,905; Hamilton-Wentworth Protection Services, 53,401; Hancock Software Inc., 90,000; Hannivan Homes Ltd., 88,341; Haveman Bros. Forest, 122,397; Hearst Forest Management Inc., 4,156,832; Heli-North Aviation Inc., 87,149; Hembruff and Dambrowitz Ltd., 115,934; Henderson Paddon and Associates Ltd., 61,498; Henderson Recreation Equipment Ltd., 113,865; Henry's Camera, 50,694; Heritage Communications, 79,355; Hicks and Lawrence Ltd., 685,533; Highland Ford Sales Limited, 53,054; Highland Helicopters Ltd., 321,879; Highway Sand and Gravel, 47,508; Hike Metal Products Ltd., 168,446; George O. Hill

MINISTRY OF NATURAL RESOURCES -- Continued

Supply Ltd., 44,089; Hill's Greenhouses Limited, 328,530; Hodwitz Enterprises Ltd., 331,209; Holiday Inn Cambridge, 59,122; Holman Design Limited, 360,887; Horbas Transport, 199,280; Hoskin Scientific Limited, 94,194; Hotchkiss Forestry Enterprises, 155,861; Houde's Supermarket, 50,242; Hough Stansbury and Woodland Ltd., 53,344; Houser Henry Loudon and Syron, 921,215; Annette Hoytema, 108,850; Huisson Aviation (1989) Limited, 993,977; Leith Hunter, 44,306; The Huntsville Planing Mills, 51,221; Huron Construction Co. Ltd., 197,281; Hurontario Telephones Limited, 48,757; Hurst Environmental Consultant, 50,023; W. Robert Hutcheson Sand Gravel Ltd., 55,745; Hysperus Systems Inc., 75,824;

- IBM Canada Ltd., 65,331; I C G Liquid Gas Ltd., 68,626; I C G Propane, 114,750; I G A Food Stores, 208,964; IPL Inc., 50,549; The Ideal Printing Company Ltd., 121,641; Imperial Oil, 1,666,903; Indian Forestry Development Program, 100,000; Inmac Inc., 49,369; Intelligent Marketing Systems Inc., 82,424; Intercity Ford Sales Limited, 272,650; Iroquois Falls Lumber Limited, 59,271; Roy Isidore Limited, 120,828; Islington Band #29, 87,795; Islington Band Logging, 227,837;
- J and R Electric Plumbing and Heating, 105,862; J A P Equipment Ltd., 169,330; J S A Construction Co. Ltd., 254,598; Jamesview Builders and Electrical, 181,280; Jellien Nurseries Armstrong Ltd., 47,261; Johnson Sustronk Weinstein and Associates, 47,040; Robert G. Johnston, 392,506; Jordan Creek Studio Inc., 138,639; JUK, 144,833;
- KBM Forestry Consultants Inc., 454,357; Kadoke Display Ltd., 121,284; Kalson Group Ltd., 93,792; V. Kelner Airways Ltd., 589,287; Kenabeek Contractors Ltd., 56,082; Robert Kennedy Construction, 49,268; Kestrel Technology Inc., 2,184,844; Kiashke River Native Development, 51,653; Kimberly-Clark of Canada Limited, 2,976,776; Klean Auto Leasing, 131,875; Fred Klug, 148,250; Knight Security and Investigation, 79,703; Knoll North America Corp., 439,756; Kodak Canada Inc., 105,254;
- L.S. Silviculture Inc., 182,444; V. La Sala Construction Ltd., 225,238; M.J. Labelle Co. Ltd., 369,357; Lac La Croix Band Council, 485,117; K.T. Lacarte Construction, 79,011; Theo Lafond, 56,125; Lajambe Forest Products Ltd., 467,522; Lake Erie Fish Packers and Processors, 434,881; H. Lampi Sand and Gravel, 198,032; Lancaster Datamark, 169,877; Landseaair, 48,946; Langford Inc., 286,081; Lawrence's Springwater Farms Inc., 142,035; Leavens Aviation Inc., 45,373; Lebel Chain Saw Auto Repairs, 46,886; Mark Ledlie, 69,696; Leica Canada, 150,176; Leroy Construction Equipment Rental, 99,229; Levesque Plywood Limited, 221,657; Lindquist Avey MacDonald, 80,000; The Little Garden Greenhouse, 53,136; Logicsys Technologies Inc., 383,563; Long Point Bird Observatory, 92,192; Louis A. Low, 108,510; Lowerys Ltd., 76,243; Luymes Construction Ltd., 52,477;
- Alex MacIntyre and Associates Limited, 48,971; A-1 MacKenzie Construction Inc., 74,633; MacKey Construction, 56,630; MacKlaim Construction Ltd., 103,306; Malette Inc., 64,013; Malette Lumber, 2,268,200; Maltais Excavating and Contracting, 51,016; Manitoulin Transportation, 72,216; Manufacturer Finance Programs Ltd., 11,668,226; Maple Ridge Aggrégates Limited, 140,124; Marriott Canadian Management Ltd., 57,435; Marshall Macklin Monaghan Limited, 904,893; J.E. Martel and Sons Lumber Limited, 356,461; Martin Mills Inc., 135,932; Alex Matichuk, 44,716; M and B Carpentry, 61,359; McAllister and Company, 65,467; McConnell Construction, 44,127; McKellar Marine Centre, 50,444; McKenzie Forest Products Inc., 1.319,292; William McKinstry Limited, 131,922; McLellan Disposal Services Ltd., 47,189; McRae Lumber Co. Ltd., 66,457; McWilliams Moving and Storage, 69,722; Meadowside Lumber and Caisse, 154,700; Lawrence Meany, 45,600; Media Buying Services Limited, 526,951; MEL Murdoch Ltd., 93,831; Merol Constructors Ltd., 53,259; Mert's Enterprise, 783,722; Meti Telecommunication, 46,029; Metro Plymouth Chrysler Ltd., 159,732; M. Michaud and Sons Co. Ltd., 50,900; Michelin, 50,156; Michelin Tires (Canada) Ltd., 61,584; Micro Matters Inc., 121,213; Micro Age Computer Stores, 706,443; Midway Lumber Mills Ltd., 74,891; Midwest Helicopters Ltd., 709,088; Milano Trailers, 117,108; Millcroft Construction Inc., 49,299; Harry Miller Construction Ltd., 66,805; Miller Paving Ltd., 190,004; Millson Forestry Service, 85,041; Ministries: Attorney General, 1,698,041; Correctional Services,

MINISTRY OF NATURAL RESOURCES — Continued

336,239; Energy, 58,551; Environment, 401,558; Government Services, 7,792,228; Management Board, 139,902; Transportation, 509,000; Treasury and Economics, 486,184; Correctional Services-Government of Canada, 154,708; Finance-Government of Manitoba, 182,412; Government of Manitoba, Department of Forestry and Agriculture, 130,250; Minuteman Press, 47,868; Mirtren Contractors Ltd., 95,490; Mizhinawae (Lake Superior), 250,380; MNT Builders Ltd., 48,135; Mohawk College of Applied Arts and Technology, 116,757; Monsanto Canada Inc., 277,724; Motorola Limited, 562,747; Mushkegowuk Council, 133,074; Muskoka Containerized Services Ltd., 69,437;

- Nagol Business Enterprises, 68,300; Nahanni Helicopters Ltd., 236,409; Nakoming Development Corporation, 85,245; National Helicopters Inc., 50,346; Natural Water Supply, 67,876; Navair Limited, 92,482; The Nelson Paint Co., 113,728; Joe Neniska, 50,607; Netland Computer Services Inc., 140,733; New Forest Contractors Inc., 1,373,154; New Generation II, 77,904; New North Greenhouses Inc., 387,327; NIS Incorporated, 124,080; NOR Building Enterprises Ltd., 140,252; Norwick Perron Inc., 189,419; North Bay Chrysler Ltd., 78,948; North Gro Development Ltd., 69,581; North Shore Air, 1,070,686; North Star Computer Ltd., 163,708; Northeast Microcomputer Ltd., 939,487; Northern Clonal Forestry Centre, 628,854; Northern Communication Services, 103,579; Northern Greenhouse Farms Ltd., 156,843; Northern Survey Supply, 54,323; Northern Telephone Limited, 610,488; Northern Wood Preservers, 56,905; Northway Map Technology Limited, 2,165,221; Northwest Marine Technology Inc., 52,894; The Northwest Nursery, 64,725; Government of the Northwest Territories, 605,225; Northwest Training and Development, 65,524; Nu-Style Construction Co. 1988 Ltd., 49,481; Calvin Nuttal, 57,376;
- Oakville Hydro-Electric Commission, 90,331; Office Equipment Company of Canada, 122,067; Ogilvie and Ogilvie, 48,206; Ontario Federation of Anglers and Hunters, 264,437; Ontario Fish Producers Association, 150,493; Ontario Forestry Association, 236,706; Ontario Hydro, 1,902,154; Ontario Northland, 245,621; Oracle Corporation Canada Inc., 918,652; Orion Technical Consulting Ltd., 59,500; Ortran Associates, 72,730; Ostrom Outdoors, 46,575; Simon Ouellette Contracting Co. Ltd., 51,803; Outboard Marine Corporation of Canada Ltd., 174,458; Outland Reforestation Inc., 725,048; Overfield Silviculture Inc., 132,993; Oxdrift Tractor Sales Ltd., 142,690;
- PCI Inc., 123,340; PDM National Helicopters Inc., 179,223; Wilfred Paiement Lumber, 59,920; Pargro Ltd., 74,973; Parkdale Paving Ltd., 59,962; Parry Sound Dodge-Chrysler Ltd., 63,181; Fern Payeur Construction, 70,772; Peak Engineering and Construction, 84,150; KPMG Peat Marwick Stevenson and Kellogg, 64,413; Peawanuck Petroleum, 116,477; Pele Construction Inc., 51,000; E.G. Penner Homes Ltd., 138,590; Burt Perrin Associates, 66,525; Petro-Canada Enterprises Inc., 995,739; Harold Phillips Trucking, 98,130; Pineland Timber Company Limited, 2,013,100; Pioneer Construction Inc., 45,578; Pitfield's Killarney General Store, 52,214; Pitney Bowes, 388,783; Francine Poirier, 55,749; Polytarp Products, 69,925; Port-A-Room Manufacturing Ltd., 72,618; A James Positano, 83,810; Postage By Phone, 149,639; C.C. Poulin Equipment Ltd., 104,460; J. Henri Poulin Ltd., 86,970; Poulin Lumber Co. Ltd., 119,951; Power Cable Installations (Toronto), 117,905; Prentice-Mawson Systems, 45,683; VIC Priestly Contracting Ltd., 86,893; The Proctor and Redfern Group, 99,242; Professional Computer Products Inc., 143,960; Promark, 55,793; Franklin Prouse Motors Ltd., 58,299; Provincial Treasurer of Alberta, 139,802; Purolator Courier Ltd., 421,958;
- QMS Canada Inc., 44,824; QSP Geographics, 55,664; Quality Contracting Inc., 75,450; Quality Market, 47,810; Quno Corporation, 4,468,347;
- Radarsat International Inc., 145,745; Rainone Construction Limited, 130,066; Ratcliff Airways Ltd., 55,590; Receiver General for Canada, 2,652,696; K.B. Ray Construction Ltd., 81,972; Red-Reg Oil Well Servicing, 56,773; Reed Stenhouse Limited, 515,724; Reid and Deleye Contractors Ltd., 52,490; F.J. Reinders and Associates Canada, 63,989; Relational Solutions, 378,925; Remote Helicopters Ltd., 79,564; Renaud Bros. Contracting Ltd., 82,912; Resource Information Systems Inc., 183,716; J.L. Richards and Associates Ltd., 83,814; Rideau Travel,

MINISTRY OF NATURAL RESOURCES — Continued

74,320; Riverside Nursery, 72,752; Ro-Von Construction Ltd., 230,596; Hald W. Robinson Haulage, 56,586; Rolling Lake Holdings Limited, 48,864; Rouville Paper Inc., 94,282; Mr. and Mrs. Camille Roy, 100,000; Royal Aerospace, 64,613; The Royal Bank of Canada, 52,276; Royal LePage, 102,386; Royal Ontario Museum, 63,312; Ruddy Electric Wholesale Co. Ltd., 55,018; Rugby Lake Cedar Works, 117,279; Ryder Aviall, 274,563; Ryken Helicopters Ltd., 56,802;

- Sabourin Air, 54,730; Sandwell Inc., 71,465; Sanford Explorations, 152,923; Saugeen Road Spraying Co. Ltd., 60,219; The Sault College of Applied Arts, 63,641; Sault Ste. Marie Public Utilities, 72,619; Savin Canada Inc., 105,359; Edward Sawyer Construction, 81,107; Scarboro Colour Labs Ltd., 141,286; F.H. Sshaedlich Consulting Limited, 75,000; Scott Paper Limited, 45,943; Sea Mark Industries (1984) Inc., 88,449; Select Equipment, 55,242; T and K Sharp Construction, 160,269; Shell Canada Products Ltd., 4,093,280; Sidus Systems Canada Inc., 49,505; J. S. Sigfusson and Sons Ltd., 282,904; Silva Forest Enterprises, 73,759; Silvilog 90, 75,000; Sisler Electric Inc., 89,127; Skene Transfer and Supply, 60,364; Skytech Aviation Ltd., 112,118; Smith Building Systems and Supply Ltd., 56,401; Smith Custom Carpentry, 47,895; Software City, 57,220; George Solomon and Sons Machining, 49,169; Sommerville Leasing Ltd., 280,606; Soo Van and Storage, 57,410; Jon Soucy, 44,000; South Fork Excavating and Road, 62,315; Spectranalysis Inc., 485,344; Spencer-Lemaire Industries Ltd., 143,592; Spruce Falls Inc., 5,227,495; SSK Management Inc., 95,000; St. Mary's Paper Inc., 128,800; Standard Autoglass Canada Limited, 101,629; Stead and Lindstrom (1977) Ltd., 366,029; Steds Limited, 304,831; George Stone and Sons, 266,708; Stonhard Ltd., 53,492; Stratton Equipment Sales and Service, 305,493; Sturgeon Falls Brush Spraying and Cutting Ltd., 71,653; Sunex Aero Engines Ltd., 142,860; Sunoco Credit Card Centre, 64,444; Sunoco Inc., 50,595; Superior Forest Management Ltd., 2,906,920; Superior Propane Inc., 301,525; Superior Safety, 53,633; S.A. Sutcliffe Excavating Ltd., 107,468; Paul Swain, 46,987; Swish Maintenance Limited, 80,520; Swiss Print and Graphics Limited, 190,309;
- T C T Canada, 147,622; T.J. Helicopter Charter Services, 61,160; T and T Resource Management, 64,545; Tackle Unlimited, 57,822; Taiga Resource Management, 171,287; Tamarac Nurseries Ltd., 243,018; Tasman Helicopters Ltd., 137,620; Telecompute Business Centre, 133,629; Temagami Transport Ltd., 148,893; Tembec Forest Products 1990 Inc., 240,874; Tembec Forest Products Inc., 145,543; Terra Surveys Limited, 1,738,724; Textron Turbine Services, 132,085; Thaw Computer Technology Inc., 123,410; B. Thomas Bulldozing Inc., 73,047; Thomson Newspapers, 65,000; Timber Wolf Forest Management, 113,045; Timberwolf Reforestation, 67,536; Time Computer Products, 309,489; Timmins Automotive Ltd., 59,042; Timmins Forest Products, 49,316; Timmins Stationery (1982) Ltd., 57,688; Tippet-Richardson Limited, 66,960; Toronto-Dominion Bank, 127,677; Toshiba of Canada Limited, 75,626; Totten Sims Hubicki Associates Ltd., 79,456; Towland-Hewitson Construction Ltd., 338,051; Towns: Dryden, 85,292; Kenora, 445,394; Track-Corp. Equipment Ltd., 151,872; Treeline Reforestation, 523,317; A. Tremblay Contracting Ltd., 253,282; Triathlon Equipment Leasing, 125,611; Trimarine Canada Ltd., 95,631; Trojan Business Systems Inc., 110,197; Trow Consulting Engineers Ltd., 86,245; T S I Aircraft Inc., 424,575; Turffer Inc., 161,475;
- Ultramar Canada Inc., 100,256; The Uniform Group Inc., 45,574; Union of Ontario Indians, 135,048; United Co-Operatives of Ontario, 126,383; Universities of: Guelph, 567,210; Lakehead, 816,130; Laurentian, 378,545; Missouri-Rolla, 60,000; Queen's, 91,433; Toronto, 470,125; Uscan Aviation Sales Ltd., 323,272; Anthony Usher Planning Consultant, 145,755; Utility Line Clearing and Maintenance, 76,710;
- Jack Van Klaveren Ltd., 146,485; Vancouver Island Helicopters Ltd., 761,387; Varian Canada Inc., 87,821; Vaughan Hydro-Electric Commission, 139,771; Venture Helicopters (MKC) Inc., 135,687; Via Computer, 106,837; Video Mart, 199,836; Viking Air Limited, 941,721; VMap Competitive Research Fund, 500,000; Voyageur Airmotive Ltd., 139,197;
- Wabun Tribal Council, 62,000; Norman Wade Company Limited, 108,088; Wainmann and Kydd, 50,000; Wajax Industries Limited, 722,060; Walker-Wright Drainage Ltd., 66,615; M. Wanlin,

MINISTRY OF NATURAL RESOURCES — Continued

61,370; Jack Watson Trucking, 81,830; Webb's Greenhouse, 224,095; Wellair Concepts Inc., 435,091; West End Motors (Fort Frances) Inc., 209,721; Westburne Supply Ontario, 152,014; Whitesand Indian Band, 52,241; Wikwemikong Development Commission, 369,841; Wilderness Reforestation, 271,765; Wildlife Habitat, 338,041; Jeremy Williams, 63,623; Wills Transfer Limited, 172,975; Wilson Chevrolet Oldsmobile Ltd., 163,457; Wilson's Stationery Office, 136,411; Winkler Filion and Wakely, 150,039; J. Wood, 47,417; Wye Marsh Wildlife Centre, 86,264;

Xerox Canada Inc., 1,340,541;

Yamaha Motor Canada Ltd., 58,059;

Zentronics, 157,596; Ziegler Business Systems, 176,528; Zuracon Inc., 118,614;

6/70 Area Economic, 44,207; 747 Developments Inc., 82,080; 531689 Ontario Inc., 245,308; 680089 Ontario Inc., 66,750; 81895 Ontario Ltd., 66,750.

Accounts under \$44,000-52,404,214.

Less: Recoveries from Other Ministries (\$26,240,643):

Environment, 6,733,823; Management Board, 3,750,782; Northern Development and Mines, 8,175,689; Solicitor General, 928,727; Transportation, 62,312; Treasury and Economics, 6,424,413; Accounts under \$44,000—164,897.

Grants, Subsidies, etc. (\$69,979,213):

Conservation Authorities (\$54,219,606):

Ausable-Bayfield, 1,028,967; Cataraqui Region, 1,343,414; Catfish Creek, 389,946; Central Lake Ontario, 848,833; Credit Valley, 2,220,473; Crowe Valley, 333,402; Essex Region, 3,668,658; Ganaraska Region, 567,195; Grand River, 5,443,268; Grey Sauble, 984,824; Halton Region, 3,191,781; Hamilton Region, 1,315,065; Kawartha Region, 479,919; Kettle Creek, 419,079; Lake Simcoe Region, 1,188,968; Lakehead Region, 700,415; Long Point Region, 696,236; Lower Thames Valley, 1,161,563; Lower Trent Region, 485,364; Maitland Valley, 806,904; Mattagami Region, 714,356; Metro Toronto Region, 7,369,825; Mississippi Valley, 864,150; Moira River, 839,153; Napanee Region, 263,600; Niagara Peninsula, 1,425,082; Nickel District, 595,076; North Bay Mattawa, 1,217,105; Nottawasaga Valley, 640,507; Otonabee Region, 711,459; Prince Edward Region, 268,324; Raisin Region, 3,221,686; Rideau Valley, 1,180,321; Saugeen Valley, 3,013,348; Sault Ste. Marie Region, 352,881; South Nation River, 783,843; St. Clair Region, 1,834,827; Upper Thames River, 1,649,789.

Other (\$15,759,607):

Community Forest Management Pilot Project (\$880,190):

The Corporation of the Town of Geraldton, 227,383; The Corporation of the Township of James, 154,200; Wikwemikong Development Commission, 316,663; 6/70 Area Economic Diversification Committee, 181,944.

Conservation Land Tax Rebates, 6,162,623.

Ontario Federation of Anglers and Hunters, 156,973.

University of Guelph, 116,740.

VMAP Competitive Research Fund, 1,000,000.

Managed Forest Tax Reduction Program, 3,607,543.

Ontario Forestry Association, 141,600.


\$658,538,080

MINISTRY OF NATURAL RESOURCES — Concluded

Accounts	under \$1	09.000	3.693.938.

Total Other Payments			
Statutory (\$41,557)			
Ministers' Salary (\$31,749)			
Hon. Howard Hampton February 3, 1993 to Ma Hon. C.J. (Bud) Wildman April 1, 1992 to February			
Parliamentary Assistant's Salary (\$9	,808)		
Len Wood April 1, 1992 to March 3	31, 1993	9,808	
Summary of Expenditure			
Voted			
Salaries and Wages	282,262,032		
Employee Benefits	51,617,790		
Travelling Expenses	11,073,936		
Other Payments	313,542,765		
		658,496,523	
Statutory		41 557	

Total Expenditure, Ministry of Natural Resources



MINISTRY OF NORTHERN DEVELOPMENT AND MINES

Hon. Shelley Martel, Minister

DETAILS OF EXPENDITURE

Voted

Salaries and Wages (\$30,308,549)

Temporary Help Services (\$115,031):
Management Board, 95,771; Accounts under \$44,000—19,260.

Less: Recoveries from Other Ministries (\$1,059,509): Treasury and Economics, 1,059,509.

Employee Benefits (\$5,404,908)

Payments for: Canada Pension Plan, 450,326; Group Life Insurance, 61,373; Long Term Income Protection, 280,599; Employer Health Tax, 647,396; Supplementary Health and Hospital Plan, 225,815; Dental Plan, 203,518; Public Service Pension Fund, 1,398,457; Unfunded Liability—Public Service Pension Fund, 755,300; Unemployment Insurance, 911,474.

Other Benefits: Maternity Leave Allowances, 42,065; Attendance Gratuities, 66,392; Severance Pay, 279,094; Accounts under \$44,000—89,180.

Workers' Compensation Board, 51,817.

Less: Recoveries from Other Ministries (\$57,898): Treasury and Economics, 57,898.

Travelling Expenses (\$2,048,430)

Hon. S. Martel, 15,124; G. Bisson, 9,174; B. Smith, 18,297; R. Ahmadian, 13,241; D. Agnew, 11,027; A. Anderson, 10.693; C. Baker, 16.994; J. Baker, 9.001; M. Barker, 15,978; R. Barlow, 10.612; J. Barty, 11,760; M. Barua, 14,314; R. Beard, 11,228; B. Berger, 11,417; B. Blackburn, 11,199; B. Blackwell, 8,627; R.C. Burns, 9,805; T. Buszynski, 13,252; R. Campbell, 9,576; C. Carter, 8,941; D. Cholette, 10,158; M. Couse, 27,671; D. Cowan, 9,258; D. Crabtree, 8,903; K. Dahl, 16,077; L. Dominelli, 10,205; N. Dowton, 8,973; B. Dressler, 9,549; C. Dupont, 8,120; J. Ernsting, 8,308; R. Fabbro, 8,902; K. Fenwick, 12,652; J. Gammon, 36,819; R. Gashinski, 8,870; P. Giblin, 10,855; V. Gupta, 8,182; M. Hall, 17,434; D. Head, 10,058; K. Heikkinen, 17,891; M. Ho, 12,458; P. Hum, 12,727; M. Irvine, 12,512; C. Janiuk, 11,283; J.N. Jarvis, 12,457; P. Johnson, 8,519; J. Kantovaara, 13,122; J. Kennedy, 18,051; P. Kinoshameg, 8,129; M. Klugman, 18,186; D. Kochanowski, 31,354; E. Lane, 17,069; A. Lupton, 8,054; J. Malczak, 8,270; T. Marcolini, 8,871; B. McIlwaine, 12,359; J. McIntosh, 13,901; G. Merlino, 11,863; R. Milligan, 10,695; V. Milne, 16,452; D. Moorhouse, 12,545; M. Morin, 11,479; J.E. Muir, 8,590; M. Murray, 9,555; E. Nabigon, 9,000; J. Newsome, 11,206; J. Norwood, 9,218; L. Owsiacki, 9,950; L. Paquette, 10,247; T. Pitts, 12,798; S. Reitzel, 8,998; H. Robertson, 16,746; J. Robertson, 10,396; S. Romkey, 8,086; S. Schelske, 10,368; G. Siraqusa, 8,817; A. Sorensen, 26,452; P. Thurston, 9,589; A. Valentini, 9,453; D. Walters, 10,496; M. Weirmeir, 8,300; J. Wood, 19,197; Accounts under \$8,000—1,041,467.

Other Payments (\$303,508,468)

Materials, Supplies, etc. (\$167,008,880):

A and F Woodworking Ltd., 78,055; A Bit of Advice Computer Centre, 86,428; A.C.A. Howe International Ltd., 113,132; Abso Blue Prints Ltd., 44,878; Acme Printers Limited, 71,805; Aird

MINISTRY OF NORTHERN DEVELOPMENT AND MINES — Continued

and Berlis, 68,667; Allseating Corporation, 185,929; AMJ Campbell Van Lines, 100,347; Apple Canada Inc., 451,018; Astley-Gilbert Reproductions, 76,486; Aurora Environmental Surveys. 81,375; Aurora Micro Systems, 540,592; Avnet Computer Ltd., 65,477; Bach-Simpson Ltd., 44,716; Baxter Corporation, 239,909; Bell Canada, 241,931; Bondar-Clegg and Company Ltd., 80,106; Brak Systems Inc., 68,647; Brinkmann Instruments (Canada) Ltd., 87,296; Lorne D. Burden, 45,175; Burns International Security Services Ltd., 50,211; Cambrian College of Applied Arts and Technology, 57,107; Cameca Instruments Inc., 481,274; Canada Post Corporation, 59,278; Canberra-Packard Canada Ltd., 260,138; Carman Construction Inc., 396,784; Carsen Group Inc., 158,744; CGI Group, 82,304; Cartwell IRM Incorporated, 169,775; Cole Division-Joyce Furniture Inc., 305,333; Computer Room Services Corporation. 132,212; Courtesy Chevrolet Oldsmobile Ltd., 128,777; Critical Power Systems Inc., 82,293; Curtis Products Inc., 47,437; Dames and Moore, Canada, 87,729; Delta Scientific Laboratory Products Ltd., 81,703; Digital Equipment of Canada Ltd., 510,993; Dominion Soil Investigation Inc., 91,092; EG and G Canada Ltd., 63,066; Equipment Planning Associates Ltd., 658,076; Ernst and Young Management Consultants, 67,800; Faxon/SMS Canada, 59,343; Fisher Scientific Limited, 137,600; Fisons Instruments Inc., 709,613; Fleet-Chrysler Canada Ltd., 100,416; Future Grafix Inc., 117,716; GDD Instrumentation Inc., 126,900; George Pratt and Associates, 872,624; Giffels Associates Limited, 599,776; Hewlett Packard (Canada) Ltd., 104,309; Honeywell Limited, 413,363; IBI Group, 575,707; Integrated Storage Systems Ltd., 115,251; Intercontinental Maps and Charts, 69,681; Intergraph Canada Ltd., 825,062; Intermagnetics General Corporation, 147,210; J.W. Paterson Associates Ltd., 372,016; John Deyell Company, 96,976; John Woods Survey Equipment Ltd., 103,128; Johns Scientific Inc., 59,250; Knoll North America Corporation, 870,230; Laurentian University, 211,196; Laval Lab Inc., 207,089; Leco Instruments Limited, 526,353; Leeds and Northrup, Canada, 104,216; Leica Canada Inc., 391,943; Leybold Inc., 50,678; Lord Cultural Resources, 130,138; Louson-Desonite Inc., 50,816; M.J. Labelle Co. Ltd., 102,506; Marksall Signs Inc., 44,736; Mavana Associates Limited, 97,827; McAllister and Company, 120,791; McElhaney Geosurveys Ltd., 1,533,058; Media Buying Services Limited, 300,306; Medigas Inc., 47,432; Micro Age Computer Centre, 1,257,055; Micropublishing Services, 662,283; Mindecom Teperman Inc., 75,384; Ministries: Attorney General, 485,737; Government Services, 1,783,902; Health, 44,912; Labour, 778,898; Management Board, 368,436; Natural Resources, 3,651,877; Transportation, 121,306,398; Mining Association of Canada, 94,352; Monenco Agra Inc., 2,403,802; Muirheads Stationers Inc., 51,525; Nor Arc Steel Fabricators, 46,167; Northern Telephone Limited, 142,223; PCI Inc., 153,901; PDM Information Technology, 187,263; Perkin Elmer (Canada) Ltd., 644,810; Philips Electronics Ltd., 140,382; Pitney Bowes Canada Ltd., 223,971; Postage By Phone, 63,000; Prior Associates Ltd., 359,604; Purolator Courier Ltd., 66,937; Questron Corporation, 48,292; Raven Beck Environmental Ltd., 119,576; Raxco Inc., 51,164; Receiver General of Canada, 298,018; Rigaku Canada, 585,545; RMS Instruments, 58,259; Rocklabs Ltd., 437,384; Rumble Pontiac Buick GMC Inc., 50,618; Savin Canada Limited, 58,570; Seigniory Chemical Products, 226,330; Simpsons Commercial Interiors, 82.241; Soquelec Ltd., 263,840; The Spacesaver Group, 92,658; Spacesaver Mobile Storage Systems, 73,146; Struers Inc., 172,535; Tech-Met Canada Ltd., 64,560; Texcan Cables Ltd., 69,018; Thermo Jarrell Ash Ltd., 338,074; University of Toronto, 66,705; Trenton Machine Tool Inc., 49,800; Triathlon Vehicle Leasing, 171,277; Unitel, 341,973; University of Waterloo, 55,410; Urguhart Dvorak Limited, 51,866; Varian Canada Inc., 290,162; Williams and Wilson Ltd., 83,098; Xerox Canada Ltd., 176,143; ZMA Inc., 138,037; Zymark Ltd., 201,795; 50 Carleton and Associates, 121,620; 2,000's Technologies, 44,070; Accounts under \$44,000— 9,994,926.

Less: Recoveries from Other Ministries/Agencies (\$1,051,228): Treasury and Economics, 149,213; Accounts under \$44,000—902,015.

Grants, Subsidies, etc. (\$153,303,823):

Algoma Central Railway, 7,109,901; Algoma Kinniwabi Travel Association, 113,015; Anishinabe Communities Economic Development Commission, 117,400; Asarco Exploration Company of Canada Ltd., 110,577; Atikokan Economic Development Corporation, 136,955; Township of Atikokan, 271,274; Battle Mountain (Canada) Inc., 243,954; Bearskin Lake First Nation,

MINISTRY OF NORTHERN DEVELOPMENT AND MINES — Continued

1,153,762; BGLN Economic Development Corportion, 112,339; BHP Minerals Canada Ltd., 300.000; Big Trout Lake First Nation, 1.753.822; Township of Blind River, 259.751; Township of Bruce Mines, 150,000; Cal Graphite Corporation, 114,577; Cambrian College of Applied Arts and Technology, 290,970; Champion Bear Resources Ltd., 299,539; Chapleau Cree First Nation, 216,069; Township of Chapleau, 171,335; Township of Cobalt, 540,000; Township of Cochrane, 218,281; Cogema Canada Ltd., 240,846; Confederation College of Applied Arts and Technology, 305,246; Cyprus Canada Inc., 300,000; Dalles First Nation, 198,231; Deak Resources Corporation, 178,449; Deer Lake First Nation, 158,642; E.B. Eddy Forest Products Ltd., 299,311; Eabametoong First Nation, 698,000; Township of Ear Falls, 205,112; City of Elliot Lake, 373,841; Emo Agricultural Society, 125,000; Falconbridge Limited, 115,000; Fort Albany First Nation, 359,575; Township of Fort Frances, 404,108; Fort Severn First Nation, 286,600; Freewest Resources Inc., 294,747; Friends of White Otter Castle, 350,000; Garden River First Nation, 642,766; Township of Golden, 159,400; Granges Inc., 118,303; Grassy Narrows First Nation, 250,000; Gwen Resources Ltd., 300,000; Township of Haileybury, 150,663; Handicapped Action Group Inc., 300,000; Township of Hearst, 162,806; Henvey Inlet First Nation, 186,060; Township of Hornepayne, 301,430; Township of Ignace, 195,517; Township of Iroquois Falls, 228,198; Township of Kapuskasing, 139,292; Kasabonika Lake First Nation, 502,193; Kashechewan First Nation, 616,372; Township of Keewatin, 633,000; Kennecott Canada Ltd., 300,000; Township of Kenora, 677,000; Kingfisher Lake First Nation, 315,600; Township of Kirkland Lake, 707,328; Lac des Iles Mines Ltd., 157,500; Lac Seul First Nation, 117,848; Lake of the Woods Economic Development Corporation, 130,101; Lakehead University, 527,213; Lansdowne House First Nation, 117,000; Laurentian University, 849,735; Lions Resource Centre for the Deaf, 538,124; Township of Longlac, 115,589; Mamow Community Services Corporation, 3,902,700; Township of Manitouwadge, 176,031; Township of Marathon, 188,011; Marten Falls First Nations, 180,000; Matawa First Nation, 520,000; Township of Mattawa, 346,725; McKenzie Forest Products Inc., 909,550; Township of Michipicoten, 361,576; Mineral Resources Canada Inc., 300,000; Ministries: Agriculture and Food, 592,684; Community and Social Services, 270,000; Environment, 3,164,751; Health, 1,393,546; Natural Resources, 2,579,333; Transportation, 5,079,830; Mohawks of the Bay of Quinte, 400,000; Township of Moonbeam, 383,673; Moose Factory First Nation, 190,074; Muscocho Explorations Ltd., 228,085; Mushkegowuk Council, 349,324; Muskrat Dam First Nation, 147,760; Township of Nakina, 200,000; Township of New Liskeard, 295,152; New Post First Nation, 166,350; Township of Nipigon, 242,998; Nipissing First Nation, 117,490; Nord-Aski Frontier Development, 200,000; North Caribou Lake First Nation, 357,545; North Shore Development Association, 115,000; North Shore Tribal Council, 150,000; North Spirit Lake First Nation, 149,185; Northeastern Ontario Oncology Program, 300,000; Northern Ontario Heritage Fund Corporation, 30,000,000; Ojibway 1850 Treaty Council, 456,186; Ojibway of Sucker Creek, 155,293; Ontario Northland Transportation Commission, 25,706,920; Ontario Hydro, 1,035,341; Osnaburgh First Nation, 190,000; Pasico Development Corporation, 154,000; Township of Pickle Lake, 139,197; Pikangikum First Nation, 144,170; Poplar Hill First Nation, 161,526; Pwi-Di-Goo-Zing-Ne-Yaa-Zhing Advisory Services, 920,000; Township of Red Lake, 133,171; Township of Red Rock, 2,335,634; Royal Ontario Museum, 116,127; Sachigo Lake First Nation, 246,000; Sagamok Anishnawbek, 131,708; Sagashiawao Healing Lodge, 210,000; Sandy Lake First Nation, 2,384,461; City of Sault Ste. Marie, 406,739; Township of Schreiber, 505,275; Science North, 355,288; Serpent River First Nation, 183,200; Shequiandah First Nation, 194,000; Shoal Lake #39 First Nation, 126,305; Shoal Lake #40 First Nation, 325,210; Township of Sioux Lookout, 422,569; Township of Smooth Rock Falls, 165,975; Township of St. Joseph, 157,750; Township of Temagami, 204,082; Thessalon First Nation, 113,327; Thunder Bay Regional Cancer Centre, 756,150; City of Thunder Bay, 873,135; Timiskaming Board of Education, 350,000; Timmins Nickel Inc., 300,000; City of Timmins, 149,270; Wahgoshig First Nation, 125,000; Wapekeka First Nation, 217,400; Wauzhuskh Onigum First Nation, 193,236; Wawakapewin First Nation, 118,000; Webequie First Nation, 740,000; Township of White River, 334,359; Whitefish Lake First Nation, 121,940; Whitefish River First Nation, 171,378; Wikwemikong Unceded Indian Band, 404,411; Windigo Tribal Council, 398,587; Wunnumin Lake First Nation, 275,534; 6/70 Area Economic Development Corporation, 160,000; 944389 Ontario Inc., 300,000; Accounts under \$109,000—27,563,329.

MINISTRY OF NORTHERN DEVELOPMENT AND MINES — Concluded

Less: Recoveries from Other Ministries/Agencies (\$15,753,007): Ontario Native Affairs Secretariat, 14,584,182; Tourism and Recreation, 148,653 Economics, 244,451; Office Responsible for Women's Issues, 461,000; 4,109,000—314,721.	3; Treasury and Accounts under
Total Other Payments	303,508,468
Statutory (\$41,557)	
Minister's Salary (\$31,749)	
Hon. S. Martel April 1, 1992 to March 31, 1993	31,749
Parliamentary Assistant's Salary (\$9,808)	
G. Bisson April 1, 1992 to March 31, 1993	9,808
Summary of Expenditure	
Voted 30,308,549 Salaries and Wages 30,308,549 Employee Benefits 5,404,908 Travelling Expenses 2,048,430 Other Payments 303,508,468 Statutory	341,270,355 41,557
Total Expenditure, Ministry of Northern Development and Mines	\$341,311,912

OMBUDSMAN ONTARIO

Roberta Jamieson, Ombudsman

DETAILS OF EXPENDITURE

Voted

Salaries and Wages (\$5,596,322)

Temporary Help Services (\$47,394):
Accounts under \$44,000—47,394.

Less: Recoveries from Other Ministries (\$4,684): Accounts under \$44,000—4,684.

Employee Benefits (\$1,196,516)

Payments for: Canada Pension Plan, 84,431; Group Life Insurance, 14,729; Long Term Income Protection, 28,666; Employer Health Tax, 112,555; Supplementary Health and Hospital Plan, 37,161; Dental Plan, 44,385; Public Service Pension Fund, 397,649; Unfunded Liability—Public Service Pension Fund, 138,805; Legislative Assembly Retirement Allowances, 11,425; Unemployment Insurance, 165,238.

Other Benefits: Maternity Leave Allowances, 7,911; Severance Pay, 149,295; Miscellaneous Benefits, 5,095.

Less: Recoveries from Other Ministries (\$829): Accounts under \$44,000—829.

Travelling Expenses (\$165,621)

Roberta Jamieson, 16,399; M. Carl, 10,082; P. Eyler, 9, 459; A. Irons, 10,864; I.R. Knudson, 12,279; Accounts under \$8,000—106,538.

Other Payments (\$2,470,189)


Materials, Supplies, etc. (\$2,470,189):

Bell Canada, 219,263; CANSYS, 65,100; Four Arrows, 60,127; Hicks, Morley, Hamilton, Stewart, Storie, 45,518; Kevin McGarrigle-Schlosser, 61,500; Ministries: Government Services, 46,908; Solicitor General, 68,100; Ryan MacDonald Edwards Advertising, 82,245; Victoria University, 989,265; Wang Canada Limited, 51,943; Accounts under \$44,000—780,220.

Summary of Expenditure

W	0	tο	d
٧	v	rC	u

ntal Expenditure Ombudsman Ontario	\$9.428.648
Other Payments	2,470,189
Travelling Expenses	165,621
Employee Benefits	1,196,516
Salaries and Wages	5,596,322



OFFICE OF THE PREMIER

Hon. Bob Rae, Premier and President of the Council

DETAILS OF EXPENDITURE

Voted

Salaries and Wages (\$1,890,890)

Temporary Help Services (\$10,841): Accounts under \$44,000—10,841.

Payments to Other Ministries (\$25,757): Accounts under \$44,000—25,757.

Less: Recoveries from Other Ministries (\$347,741):

Government Services, 151,325; Treasury and Economics, 67,018; Accounts under \$44,000—129.398.

Employee Benefits (\$301,687)

Payments for: Public Service Pension Fund, 161,214; Unemployment Insurance, 52,859; Accounts under \$44,000—112,317.

Other Benefits: Accounts under \$44,000-12,110.

Workers' Compensation Board, 22.

Payments to Other Ministries (\$24,573): Accounts under \$44,000—24,573.

Less: Recoveries from Other Ministries (\$61,408): Accounts under \$44,000—61,408.

Travelling Expenses (\$24,044)

Hon. Bob Rae, 2,006; Zanana Akande, 3,903; David Agnew, 690; Melody Morrison, 1,330; Accounts under \$8,000—16,115.

Other Payments (\$322,099)

Materials, Supplies, etc. (\$322,099):

Ministries: Government Services, 104,437; Transportation, 60,024; Xerox Canada Ltd., 50,749; Accounts under \$44,000—205,543.

Less: Recoveries from Other Ministries (\$98,654):

Cabinet Office, 67,033; Accounts under \$44,000—31,621.

Statutory (\$54,085)

Premier's Salary (\$45,240)

PUBLIC ACCOUNTS, 1992-93

OFFICE OF THE PREMIER — Concluded

Parliamentary Assistant's Salary (\$8,845)

Zanana Akande	, 1993	8,845
Summary of Expenditure		
Voted		
Salaries and Wages	1,890,890	
Employee Benefits	301,687	
Travelling Expenses	24,044	
Other Payments	322,099	
		2,538,720
Statutory		54,085
Total Expenditure, Office of the Premier	-	\$2,592,805

OFFICE OF THE PROVINCIAL AUDITOR

Erik Peters, Provincial Auditor

DETAILS OF EXPENDITURE

Voted

Salaries and Wages (\$4,991,467)

Temporary Help Services (\$24,576): Accounts under \$44,000—24,576.

Less: Recoveries from Other Ministries/Agencies (\$49,859): Accounts under \$44,000—49,859.

Employee Benefits (\$790,358)

Payments for: Canada Pension Plan, 64,751; Employer Health Tax, 102,015; Public Service Pension Fund 210,181; Unfunded Liability-Public Service Pension Fund, 118,987; Unemployment Insurance, 133,150; Accounts under \$44,000—84,297.

Other Benefits: Accounts under \$44,000—86,605.

Less: Recoveries from Other Ministries/Agencies (\$9,628): Accounts under \$44,000—9.628.

Travelling Expenses (\$119,208)

Accounts under \$8,000—119,208.

Other Payments (\$1,771,200)

Materials, Supplies, etc. (\$1,721,200):

Bay Street Atria, 932,785; BDO Dunwoody Ward Mallette, 78,600; Coopers and Lybrand, 60,970; Doane Raymond Pannell, 63,803; KPMG Peat Marwick Thorne, 72,550; Accounts under \$44,000—512,492.

Grants, Subsidies, etc. (\$50,000):
Accounts under \$109,000—50,000.

Statutory (\$119,813)


Summary of Expenditure

58

Voted	
Salaries and Wages	4,991,46
Employee Benefits	790.35

 Travelling Expenses
 119,208

 Other Payments
 1,771,200



MINISTRY OF REVENUE

Hon. Floyd Laughren, Minister
Hon. Brad Ward, Minister
Hon. Shelley Wark-Martyn, Minister

DETAILS OF EXPENDITURE

Voted

Salaries and Wages (\$171,827,455)

Temporary Help Services (\$2,370,288):

Management Board, 2,342,881; Accounts under \$44,000—27,407.

Employee Benefits (\$32,678,231)

Payments for: Canada Pension Plan, 2,544,010; Group Life Insurance, 380,900; Long Term Income Protection, 2,037,923; Employer Health Tax, 3,430,013; Supplementary Health and Hospital Plan, 1,662,253; Dental Plan, 1,418,857; Public Service Pension Fund, 8,476,816; Unfunded Liability—Public Service Pension Fund, 5,004,763; Unemployment Insurance, 5,241,526.

Other Benefits: Maternity Leave Allowances, 421,757; Attendance Gratuities, 613,368; Severance Pay, 1,241,206; Death Benefits, 13,580.

Workers' Compensation Board, 323,086.

Less: Recoveries from Other Ministries/Activities (\$131,827): Accounts under \$44,000—131,827.

Travelling Expenses (\$3,485,791)

Hon. Shelley Wark-Martyn, 6,470; P. Johnson, 44; M. Noble, 1,157; D. Palozzi, 1,384; E. Anderson, 17,020; N. Anderson, 8,731; P. Babic, 13,442; J. Barretto, 13,747; A.J. Belanger, 16,419; G.R. Cameron, 8,312; D.J. Carmichael, 12,769; L. Courvoisier, 8,781; W.E. Covert, 15,328; G.G. Dupont, 10,078; D.G. Eckenswiller, 9,878; B. Edwards, 13,223; G. Edwards, 13,545; N. Egerton-Jones, 8,668; D. Gabriel, 18,632; R. Greene, 10,969; C.G. Harvey, 16,779; K. Helget, 11,466; G.D. Hilson, 8,384, W.L. Lau, 12,029; R. Lavigne, 14,372; J.R. Lucas, 9,165; D. Maguire, 11,899; G. McFadden, 14,934; J. McKesey, 9,693; B.F. McParland, 16,656; T.L. Mosolf, 14,035; E.M. Onsiong, 9,236; D. Pagett, 19,948; I. Pevekar, 8,291; D.C. Ramalho, 8,374; H. Rorison, 12,675; L.R. Serre, 9,191; J.W. Stewart, 12,940; D. Taneja, 19,590; S. Toledano, 13,040; C. Tsang, 10,020; T.S. Wang, 12,950; T.V. Watson, 8,361; I. Watters, 10,646; D. Wright, 12,943; A.T. Yeo, 12,236; Accounts under \$8000—2,957,341.

Other Payments (\$552,725,027)

Materials, Supplies, etc. (\$40,311,166):

Ad Technologie Inc., 82,347; American Management Systems Inc., 45,217; AMS Management Systems Canada Inc., 513,916; Anixter Canada Inc., 102,445; Antares Electronics Inc., 148,584; Application Management Technology, 95,793; ASP Access Floors Inc., 64,450; Asset Computer Personnel Ltd., 189,877; AT and T Capital Canada Inc., 122,172; Atlantic Computer Systems Inc., 57,788; Bell Canada, 1,317,555; Bytewide Marketing Inc., 74,417; CCH Canadian Ltd., 47,652; Canada Post Corp., 3,683,674; Canadian Red Book, 179,913; Candle Corp., 91,566, CGI Information Systems and Management Consultants, 100,462; Chartwell I.R.M. Inc., 86,800; Chernos, Conway, 1,183,556; Chrysler Canada Ltd., 52,290; Compugen Systems Ltd., 1,096,111; Computer Associates Canada Ltd., 430,996; Computer

MINISTRY OF REVENUE — Continued

Partners International, 78,971; Computer Talk Technology Inc., 104,976; Computerland. 95,427; Compuware Corp., 61,876; Contractors Network Corp., 285,124; CP Express and Transport, 61,872; Crain-Drummond, 83,426; DGS Personnel, 93,519; Dale Intermediaries Ltd., 51,406; Data Business Forms, 52,278; Datalist, 196,607; Davis, Webb and Schulze, 457,523; DI Associates Inc., 50,673; DNW Computer Consulting Inc., 44,928; DRT Systems International, 104,846; Dynamic Data Ltd., 78,852; Emex Systems Inc., 125,410; Ernst and Young Consulting, 152,705; Ethnic Ad Inc., 55,244; Fujitso Systems Business of Canada, 49,899; G H Communications Ontario Inc., 51,506; Goldwing Systems Resources Inc., 352,343; GSI International Consulting Group, 181,984; Hutchinson Smiley Ltd., 321,714; IBM Canada Ltd., 6,262,720; Imperial Oil Ltd., 123,883; Infobuild Inc., 45,600; Innova Envelope, 165,835; J and D Systems Ltd., 58,588; Jacklyn Industries, 90,662; Janet R. Brazill, 52,155; John F. Fagan, 65,713; Key Learning Group, 121,750; Knoll North American Corp., 145,675; Kodac Canada Inc., 94,230; Lancaster Datamark, 46,091; Lang Michener, 319,475; Lintex Computer Group Inc., 118,182; Maracle Press Ltd., 75,434; McCaustlin Installation Inc., 193,872; Media Buying Services Ltd., 273,568; Mingay and Vereshchak, 66,674; Ministries; Attorney General, 1,196,747; Consumer and Commercial Relations, 72,141; Government Services, 5,120,639; Treasury and Economics, 152,259; Modular Telephone Interface Ltd., 262,703; Morton International Ltd., 68,635; Mothersill Printing Inc., 71,583; Natco Leasing, 1,062,723; NCR Canada Ltd., 61,527; Norman Wade Co. Ltd., 60,884; Petro Canada Products, 490,510; Phoenix Information Systems Ltd., 87,363; Pitney Bowes of Canada, 73,995; Platinum Technology Inc., 134,274; Postage By Phone, 110,000; Prism Data Services Ltd., 98,918; Procom Professional Computer, 351,673; Purolator Courier Ltd., 110,521; Receiver General for Canada, 1,139,107; Reed Stenhouse, 87,589; Royal LePage Real Estate Services Ltd., 71,300; Savin Canada Inc., 142,764; Scan-Optics (Canada) Ltd., 470,349; Shell Canada Ltd., 143,456; Spyder Systems Development, 48,318; St. Joseph Printing Ltd., 48,242; Sterling Software International, 99,058; Storagetek Canada Inc., 997,948; Strategic Resources Inc., 60,021; Sun Life Trust Co., 79,722; Swansea Computer Specialists, 148,663; Systems Business Forms Ltd., 52,138; Systems Center Inc., 63,106; Tenex Data Corp., 137,324; TLW Enterprise Inc., 172,009; Toshiba of Canada Ltd., 94,490; Tracan Electronics Corp., 49,080; TVJ Enterprises, 87,394; Unique Envelope Inc., 126,251; Unisys Canada Inc., 79,503; Wordperfect Corp., 111,909; Workers' Compensation Board, 82,717; Xerox of Canada Ltd., 289,627; Xycorp Inc., 129,336; 926209 Ontario Inc., 88,396; Accounts under \$44,000-4,343,457.

Grants, Subsidies, etc. (\$512,644,851):

Small Business Development Corporations (\$4,870,061):

A. Adam, 442,500; B. Altwerger, 125,000; W.G. Brissenden, 176,842; B.K. Kim, 125,000; D. Majewski, 131,375; Accounts under \$109,000—3,869,344.

Employee Share Ownership Plan, 9,873.

Guaranteed Annual Income System, 87,884,558.

Institute of Municipal Assessors, 35,000.

Property Tax Grants, 359,348,700.

Sales Tax Grants, 60,496,659.

Less: Recoveries from Other Ministries (\$230,990): Skills Development, 230,990.

Nil

4.155

4,686

MINISTRY OF REVENUE — Continued

Statutory (\$12,851,119)

Minister's Salary (\$26,791)

Hon. Brad Ward	February 3, 1993 to March 31, 1993 February 3, 1993 to March 31, 1993 April 1, 1992 to February 2, 1993	Nil Nil 26,791
Parliamentary Assistant's Salary (\$8,841)		
S. Owens	February 24, 1993 to March 31, 1993	Nil

Province of Ontario Savings Office (\$12,815,487)

K. Sutherland February 24, 1993 to March 31, 1993

Salaries and Wages (\$7,300,866):

Temporary Help Services (\$1,005,058): Management Board, 1,005,058.

Employee Benefits (\$1,286,244):

Payments for: Canada Pension Plan, 112,595; Group Life Insurance, 14,183; Long Term Income Protection, 75,905; Employer Health Tax, 134,648; Supplementary Health and Hospital Plan, 73,400; Dental Plan, 62,571; Public Service Pension Fund, 284,955; Unfunded Liability—Public Service Pension Fund, 203,201; Unemployment Insurance, 217,509.

Other Benefits: Maternity Leave Allowances, 33,196; Attendance Gratuities, 122,619; Severance Pay, 8,444.

Workers' Compensation Board, 2,480.

Less: Recoveries from Other Activities (\$59,462): Accounts under \$44,000—59,462.

Travelling Expenses (\$27,567):

Accounts under \$8,000-27,567.

Other Payments (\$4,200,810):

Materials, Supplies, etc. (\$4,234,167):

ISM Information Systems Management Corp., 1,260,395; Ministries: Government Services, 1,667,528; Municipal Affairs, 134,564; Receiver General for Canada, 405,605; Accounts under \$44,000—766,075.

Less: Recoveries from Other Ministries (\$33,357): Accounts under \$44,000—33,357.

MINISTRY OF REVENUE — Concluded

Summary of Expenditure

Total Expenditure, Ministry of Revenue		\$773,567,623
Statutory		760,716,504 12,851,119
Other Payments	552,725,027	
Travelling Expenses	3,485,791	
Employee Benefits	32,678,231	
Salaries and Wages	171,827,455	
Voted		

OFFICE FOR SENIORS' ISSUES

Hon. Elaine Ziemba, Minister

DETAILS OF EXPENDITURE

Voted

Salaries and Wages (\$2,216,980)

Temporary Help Services (\$31,062): Accounts under \$44,000—31,062.

Employee Benefits (\$400,281)

Payments for: Canada Pension Plan, 37,243; Group Life Insurance, 5,112; Long Term Income Protection, 15,812; Employer Health Tax, 44,483; Supplementary Health and Hospital Plan, 12,529; Dental Plan, 11,708; Public Service Pension Fund, 93,371; Unfunded Liability—Public Service Pension Fund, 32,829; Unemployment Insurance, 63,009. Accounts under \$44,000—153.

Other Benefits: Attendance Gratuities, 26,139; Severance Pay, 58,931.

Less: Recoveries from Other Ministries (\$1,038):

Accounts under \$44,000—1,038.

Travelling Expenses (\$72,800)

Accounts under \$8,000-72,800.

Other Payments (\$3,564,670)

Materials, Supplies, etc. (\$1,187,573):

ARA Consultants, 80,000; John Deyell Ltd., 55,459; Ministry of Government Services, 147,734; Ontario Coalition of Senior Citizens Organizations, 49,691; University of Toronto, 67,938; Accounts under \$44,000—786,751.

Grants, Subsidies, etc. (\$2,377,097):

The Royal Canadian Legion, 284,093; Accounts under \$109,000—2,093,004.

Statutory (\$Nil)

Minister's Salary (\$Nil)

Hon. Elaine Ziemba April 1, 1992 to March 31, 1993 Nil

Parliamentary Assistant's Salary (\$Nil)

OFFICE FOR SENIORS' ISSUES - Concluded

Summary of Expenditure

		м			
١,	0	٠	$\boldsymbol{\alpha}$	$\boldsymbol{\alpha}$	

To

otal Expenditure, Office for Seniors' Issues	\$6,254,731
Other Payments	3,564,670
Travelling Expenses	72,800
Employee Benefits	400,281
Salaries and Wages	2,216,980

MINISTRY OF SKILLS DEVELOPMENT

Hon. David Cooke, Minister Hon. Shelley Wark-Martyn, Minister Hon. Richard Allen, Minister

DETAILS OF EXPENDITURE

Voted

Salaries and Wages (\$23,809,245)

Temporary Help Services (\$452,801):

Advocate Placement Ltd., 82,523; Consider Us Personnel Inc., 60,653; Management Board, 93,757; Pinstripe Personnel Inc., 63,870; Accounts under \$44,000—151,998.

Payments to Other Ministries (\$1,873,063):

Attorney General, 192,211; Colleges and Universities, 74,697; Community and Social Services, 335,765; Education, 173,783; Government Services, 98,156; Health, 79,787; Labour, 400,104; Office Responsible for Women's Issues, 191,774; Transportation, 66,130; Treasury and Economics, 110,891; Accounts under \$44,000—149,765.

Less: Recoveries from Other Ministries (\$738,825):

Citizenship, 109,304; Financial Institutions, 65,853; Industry, Trade and Technology, 47,505; Management Board, 186,776; Treasury and Economics, 74,550; Accounts under \$44,000—254,837.

Employee Benefits (\$4,162,754)

Payments for: Canada Pension Plan, 334,815; Group Life Insurance, 43,900; Long Term Income Protection, 224,103; Employer Health Tax, 447,046; Supplementary Health and Hospital Plan, 171,392; Dental Plan, 148,027; Public Service Pension Fund, 1,030,275; Unfunded Liability-Public Service Pension Fund, 529,379; Unemployment Insurance, 663,226.

Other Benefits: Maternity Leave Allowances, 74,289; Severance Pay, 186,160; Death Benefits, 5,657; Accounts under \$44,000—5,616.

Workers' Compensation Board, 84,208.

Payments to Other Ministries (\$347,904):

Community and Social Services, 69,860; Labour, 69,801; Accounts under \$44,000—208,243.

Less: Recoveries from Other Ministries/Agencies (\$133,243): Accounts under \$44,000—133,243.

Travelling Expenses (\$1,145,438)

Hon. R. Allen, 20,387; A. Perruzza, 324; G. Wilson, 135; T. Sosa, 4,603; N. Alboim, 2,524; W.E. Collins, 8,459; A. Cupido, 23,554; L.E. Elsey, 8,109; C. Fairclough, 10,022; A. Gvora, 8,053; B. Hache, 8,869; J.J. Labrecque, 11,849; M.A. Labrie, 9,700; R. LeBlanc, 11,857; E. Mar Kuck, 8,371; P. McDonell, 14,614; R.C. Miller, 9,000; D.W. Muncaster, 15,859; W.R. Papke, 9,989; A. Piche, 12,065; J. Rasmussen, 10,853; L.A. Sauve, 21,416; N. Shognosh, 8,934; C. Thompson, 10,019; N. Vinette, 15,340; C. Zondervan, 13,729; Accounts under \$8,000—866,804.

MINISTRY OF SKILLS DEVELOPMENT — Continued

Other Payments (\$320,552,283)

Materials, Supplies, etc. (\$15,857,228):

Allseating Corp., 55,756; Antares Electronics Inc., 59,269; Bell Canada, 178,164; Canada Post Corp., 46,209; Canadore College, 83,933; Clarke and Assoc. Inc., 72,649; Cole Business Furniture, 46,033; Commerce Press Inc., 107,513; Compugen System Ltd., 449,599; Computerland, 122,839; Corporate Software Canada Ltd., 55,574; Crowntek Business Centres Inc., 185,036; Diamond Management Institute, 55,586; Diane Morgan, C.M.C. Management Consultant, 183,654; Ditelco, 130,617; Doane Raymond Ltd., 77,602; Donald J. Morden, 60,765; DRT Systems International, 180,708; Durham College, 48,855; Ethnic Ad Inc., 54,090; Executive Binding Systems, 125,355; Frontrunners International Inc., 143,745; Garden City Press Limited, 44,191; Gateway 400 Assoc. Inc., 84,841; George Brown College, 92,355; GM and A Advertising Ltd., 86,704; Grand and Toy, 44,412; Grant's Mailing Services Inc., 168,735; Holiday Inn Toronto Airport, 54,013; Hotel Plaza II, 44,077; Humber College, 47,936; IBM Canada Ltd., 263,188; Ideal Printing Co. Ltd., 217,311; Instant Promotions, 51,908; International Custom Products, 59,972; J.D. Edwards and Co., 148,784; Jacques Lozier, 60,270; Knoll North America Corp., 157,074; Levy-Coughlin Partnership Inc., 46,888; Lumina Corporate Communications Inc., 81,577; Lynne Brophy and Assoc., 47,000; Media Buying Services Limited, 1,624,536; Ministries: Education, 186,695; Government Services, 1,976,042; Labour, 105,880; Management Board, 87,679; NBI Canada Inc., 81,988; Ontario Institute for Studies in Education, 86,089; Patterson Kirk Wallace, 119,965; Pearson and Assoc., 50,000; Polaris Consulting Services Ltd., 215,795; Printing Corporation Inc., 48,849; Printing House, 44,934; Printland Plus, 53,923; Purolator Courier Ltd., 57,771; Royal York Hotel, 61,485; Taylor-Tarpay Direct Advertising, 499,403; Telecompute Integrated Systems Inc., 76,884; Treasurer, City of Toronto, 57,043; Trojan Business Systems Inc., 356,628; Trottier Communication Marketing Inc., 77,704; Vickers and Benson Advertising Ltd., 324,995; Worden-Watson Ltd., 62,722; Xerox Canada Inc., 101,583; Accounts under \$44,000-5,250,151.

Less: Recoveries from Other Ministries (\$76,303): Accounts under \$44,000—76,303.

Grants, Subsidies, etc. (\$304,695,055):

Canada/Ontario Agreement on Training (\$104,604,084):

Algonquin College, 7,753,754; Cambrian College, 2,112,709; Canadore College, 1,631,332; Carpenters Local Apprentice Committee, 128,772; Centennial College, 6,030,739; Conestoga College, 5,983,824; Confederation College, 3,484,276; Durham College, 2,702,444; Fanshawe College, 7,445,511; George Brown College, 15,516,564; Georgian College, 2,574,362; Humber College, 5,822,537; Inco Limited, 90,219; La Cité collégiale, 2,085,318; Labourers International Union of North America Local 506, 216,716; Lambton College, 1,679,774; Loyalist College, 2,063,441; Ministry of Agriculture and Food, 251,578; Mohawk College, 10,646,159; Niagara College, 2,782,561; Northern College, 1,741,628; Ontario Hydro, 62,954; Ontario Trowel Trades Training Trust Fund, 91,290; Operating Engineers Training Institute of Ontario, 78,520; Sault College, 2,587,483; Seneca College, 2,867,967; Sheridan College, 4,698,382; Sir Sandford Fleming College, 2,882,122; St. Clair College, 4,447,346; St. Lawrence College, 3,541,723; Stratford Chefs School, 120,247; Workers' Compensation Board, 418,374; Accounts under \$109,000—63,458.

Apprenticeship Training (\$22,149,831):

Algonquin College, 1,574,015; Cambrian College, 367,689; Canadore College, 135,056; Carpenters Local Apprentice Committee, 335,608; Centennial College, 2,174,459; Conestoga College, 959,840; Confederation College, 459,420; Durham College, 708,634; Fanshawe College, 1,341,077; George Brown College, 3,288,308; Georgian College, 119,320; Halton and Peel Industrial Training Advisory Committee for Training, 45,000; Humber College, 1,312,721; Huronia Area Aboriginal Assistance Corporation, 26,437; Inco Limited, 236,293; Industrial Training Committee for North York and York Region,

MINISTRY OF SKILLS DEVELOPMENT — Continued

33,485; Kingston Area Training Advisory Committee, 69,809; Kitchener, Waterloo and Guelph Training Advisory Committee, 155,953; La Cité Collégiale, 360,914; Labourers International Union of North America Local 506, 94,540; Lambton College, 250,000; Loyalist College, 125,606; Ministry of Agriculture and Food, 112,541; Mohawk College, 2,433,338; Niagara College, 383,679; Northern College, 92,149; Ontario Hydro, 146,146; Ontario Trowel Trades Training Trust Fund, 195,758; Operating Engineers Training Institute of Ontario, 258,201; Renfrew County Industrial Training Committee, 65,220; Sault College, 601,127; Sheridan College, 359,927; Sir Sandford Fleming College, 458,253; St. Clair College, 646,064; St. Lawrence College, 438,009; Stratford Chefs School, 239,979; Timmins Industrial Training Advisory Committee, 30,843; Workers' Compensation Board, 171,532; Accounts under \$109,000—1,342,881.

Employer and Community Support (\$22,849,208):

Algonquin College, 1,186,956; Cambrian College, 533,275; Canadore College, 534,603; Centennial College, 878,539; Conestoga College, 988,082; Confederation College, 917,159; Durham College, 577,599; Fanshawe College, 1,120,547; George Brown College, 1,603,323; Georgian College, 1,088,557; Grey-Bruce Community Industrial Training Advisory Committee, 126,010; Halton and Peel Industrial Training Advisory Committee, 90,000; Humber College, 570,698; Industrial Training Committee for North York and York Region, 100,283; Kenora Area Committee for Skills Development, 145,577; Kingston Area Training Advisory Committee, 50,379; Kitchener, Waterloo and Guelph Training Advisory Committee, 84,660; La Cité Collégiale, 485,942; Lambton College, 346,758; Lambton Industrial Training Committee, 125,761; Loyalist College, 448,879; Mohawk College, 981,281; Niagara College, 784,597; Northern College, 610,307; Ottawa-Carleton Training Advisory Council, 146,266; Renfrew County Industrial Training Committee, 181,281; Sault College, 581,424; Seneca College, 1,484,665; Sheridan College, 1,425,820; Sir Sandford Fleming College, 488,845; St. Clair College, 780,309; St. Lawrence College, 690,648; Timmins Industrial Training Advisory Committee, 80,337; Windsor Essex Training Committee, 124,450; Accounts under \$109,000-2,485,391.

Training Incentives (\$49,057,755):

Algonquin College, 2,729,907; Automotive Parts Sectoral Training Council, 802,000; Cambrian College, 986,034; Canadian Steel Trade Employment Congress, 2,000,000; Canadore College, 630,666; Centennial College, 2,277,250; Conestoga College 2,759,891; Confederation College, 1,631,005; Durham College, 1,641,746; Fanshawe College, 2,050,829; George Brown College, 3,286,140; Georgian College, 1,589,843; Humber College, 1,627,976; La Cité Collégiale, 614,165; Lambton College, 650,306; Loyalist College, 709,054; Ministry of Education, 325,000 Mohawk College, 2,792,122; Nationwide Automotive, 172,963; Niagara College, 1,614,152; Northern Auto Scope Ltd., 197,000; Northern College, 910,476; Ontario Communications Electricians Training Fund, 123,487; Ontario Tourism Education Council, 1,232,500; Operating Engineers Training Institute of Ontario, 61,600; Sault College, 883,789; Sectoral Skills Council of CEEMI, 1,049,885; Seneca College, 3,620,323; Sheridan College, 2,632,319; Sir Sandford Fleming College, 546,145; Society of the Plastic Industry of Canada, 1,014,000; St. Clair College, 1,773,432; St. Lawrence College, 1,618,485; United Steelworkers of America, 250,000; Accounts under \$109,000—2,253,265.

Apprenticeship Tool Fund (\$2,689,150).

Ontario Training Corporation (\$4,800,000).

Ontario Training and Adjustment Project (\$590,653):

Ontario Federation of Indian Friendship Centres, 350,000; Push Ontario, 110,256; Accounts under \$109,000—280,397.

Less: Recoveries from Other Ministries (\$150,000): Ontario Native Affairs Secretariat, 150,000.

MINISTRY OF SKILLS DEVELOPMENT — Continued

Jobs Ontario Training Fund (\$97,954,374):

Algonquin College, 1,509,984; Appanea Learning Centre Inc., 257,108; Brant Community Development Agency, 1,584,962; Business Advisory Centre of Hamilton-Wentworth, 167,495; Cambrian College, 1,637,924; Canadore College, 780,904; Cardinal and District Resource Centre, 390,973; Carpenters Local Apprentice Committee, 60,385; Centennial College, 94,924; City of Chatham, 1,130,311; Community Enterprise Centre Ottawa, 281,292; Comtés unis de Prescott et Russell, 539,109; Conestoga College, 1.832,368; Confederation College, 1,853,558; Corporation of the County of Dufferin, 492,732; Corporation of the County of Huron, 504,556; Corporation of the County of Lambton. 625,297; Corporation of the County of Northumberland, 658,455; County of Frontenac. 728,968; County of Hastings, 1,848,545; District of Parry Sound Welfare Administration Board, 336,068; Edprin Job Training of Prince Edward County, 269,821; Employment and Education Resource Services of Cornwall and District, 695,005; Employment and Resource Services of Georgian Bay, 841,787; Fanshawe College, 947,158; First People's Training Corporation, 734,167; George Brown College, 175,662; George Brown College Foundation, 291,184; Gezhtoojig-Sudbury Area Management, 374,869; Grand River Employment and Training, 1,510,184; Humber College, 166,326; Huronia Area Aboriginal Assistance Corporation, 611,487; Kitchi-Gaming Training and Employment, 339,386; London Unemployment Help Centre, 2,568,940; La Cité Collégiale, 196,411; Mama-Wes-Wen, North Shore Tribal Council Secretariat, 226,572; Ministry of Community and Social Services, 466,864; Mohawk College, 379,539; Municipality of Metropolitan Toronto, 18,426,490; Muskoka East Parry Sound Business Development Centre, 573,849; NHB Industries Ltd., 254,343; Navistar International, 254,523; Niagara College, 2,469,944; North York Board of Education, 213,194; Northern College, 1,183,698; Ontario Worker Co-operative Federation, 337,713; Owen Sound Family Y.M.C.A., 1,775,992; Peel Board of Education, 7,740,652; Peterborough EPYC Centre, 602,301; Red Lake Board of Education, 248,760; Regional Municipality of Durham, 2,474,155; Regional Municipality of Haldimand-Norfolk, 584,585; Regional Municipality of Halton, 1,887,245; Regional Municipality of Hamilton-Wentworth, 4,671,038; Regional Municipality of Ottawa-Carleton, 5,542,394; Regional Municipality of Waterloo, 2,570,283; Regional Municipality of York, 4,586,200; Sault Community Information and Career Centre Inc., 1,054,500; Seneca College, 137,275; Sheridan College, 141,157; Shooniyaa Biidoong Training and Employment Centre, 381,028; Simcoe County Board of Education, 1,176,277; Sioux Lookout Area Aboriginal Employment and Training Initiatives Organization, 310,058; Sir Sanford Fleming College, 527,248; Skanekionkwaioteh Incorporated, 277,163; Southwest Centre for Community Program Development, 956,546; St. Clair College, 2,944,169; Stratford Family Counselling Service, 818,410; Toronto Board of Education, 127,068; Town of Kenora, 298,677; Trustees of the Labourers International Union of North America Local 837, 281,722; Trustees of the Labourers' Local 183 Members' Training and Rehabilitation Trust Fund, 439,212; Trustees of the International Union of Operating Engineers Local 793, 616,896; Wikwemikong Development Commission, 204,076; Youth Employment Assistance Headquarters, 545,204; Accounts under \$109,000—2,209,049.

Total Other Payments		,552,283
	Statutory (\$41,557)	
	Minister's Salary (\$31,749)	
Hon. D. Cooke	February 3, 1993 to March 31, 1993	. 2,468
Hon. S. Wark-Martyn	February 3, 1993 to March 31, 1993	. 2,490
Hon D Allon	April 1 1992 to February 2 1993	

Parliamentary Assistant's Salary (\$9,808)

G. Wilson September 23, 1992 to March 31, 1993	5,122
M. Farnan	Nil


MINISTRY OF SKILLS DEVELOPMENT — Concluded

T. Martin February 3, 1993 to I	arch 31, 1993 Nil
G. Malkowski February 24, 1993 to	March 31, 1993 Nil
K. Sutherland February 3, 1993 to I	ebruary 23, 1993 Nil
A. Perruzza April 1, 1992 to Septe	nber 22, 1992 4,686

Summary of Expenditure

Voted	
Salaries and Wages	23,809,245
Employee Benefits	4,162,754
Travelling Expenses	1,145,438
Other Payments	320 552 283

Statutory	41,557
Total Expenditure, Ministry of Skills Development	\$349,711,277



MINISTRY OF THE SOLICITOR GENERAL

Hon. David Christopherson, Minister Hon. Allan C. Pilkey, Minister

DETAILS OF EXPENDITURE

Voted

Salaries and Wages (\$373,127,012)

Temporary Help Services (\$492,150):

\$44.000-236.844.

Kelly Services Ltd., 73,344; Management Board Secretariat, 145,162; TOSI, 52,919; Accounts under \$44,000—220,725.

Less: Recoveries from Other Ministries (\$185,316): Office of the Assembly, 185,316.

Employee Benefits (\$72,460,856)

Payments for: Canada Pension Plan, 4,821,884; Group Life Insurance, 754,441; Long Term Insurance Protection, 3,566,463; Employer Health Tax, 7,674,859; Supplementary Health and Hospital Plan, 3,560,084; Dental Plan, 2,823,154; Public Service Pension Fund, 21,374,276; Unfunded Liability—Public Service Pension Fund, 9,264,336; Unemployment Insurance, 9,819,062.

Other Benefits: Maternity Leave Allowances, 320,542; Attendance Gratuities, 1,550,486; Severance Pay, 1,811,250; Death Benefits, 22,800.

Workers' Compensation Board, 5,342,450, Accidental Death Insurance, 180,129.

Less: Recoveries from Other Ministries/Agencies (\$425,360):

Management Board Secretariat, 88,245; Ontario Women's Directorate, 100,271; Accounts under

Travelling Expenses (\$7,834,146)

M. Cooper, 743; D. Obonsawin, 10,601; F.L. Abbott, 14,617; K. Acheson, 13,265; B. Adair, 14,862; K.P. Allen, 16,202; D.B. Andrews, 16,011; W.I. Arbing, 25,991; G. Armstrong, 13,904; W.E. Baker, 15,308; R. Baks, 12,023; S.P. Barker, 31,580; R.E. Baskey, 8,736; B. Bechard, 13,410; B.W. Blair, 10,454; D.G. Bolender, 8,399; G.N. Boose, 8,656; A. Booth, 11,421; W.A. Bowles, 9,796; R.D. Boyes, 9,884; L.R. Bragg, 17,343; J.M. Braney, 9,427; R. Branscombe, 8,908; J.A. Brook, 10,035; R.A. Buckland, 10,224; P.E. Burns, 8,839; R.R. Burton, 22,358; S.M. Byrd, 18,104; V. Cairns, 9,724; R.K. Carpenter, 11,060; J.S. Cavanaugh, 10,780; F.P. Charlebois, 17,082; W.J. Chum, 8,739; A. Ciampini, 11,250; P.L. Clark, 8,306; M.C. Connor, 9,185; J.M. Cooper, 16,864; J.B. Corcoran, 8,887; R.J. Cote, 11,383, S.D. Crane, 10,684; D. Crawford, 10,393; T. Croteau, 9,614; J.P. Crozier, 20,115; R.H. Davis, 13,073; J. Digiamattista, 8,762; R.S. Dimma, 10,127; C.S. Doubrough, 10,649; A.L. Dupuis, 13,235; O.P. Eddy, 19,010; G.S. Edwards, 12,258; F.T. Elbers, 9,835; J.L. Ellard, 10,933; D.G. Evans, 8,789; A.M. Foster, 9,577; R.J. Gagnon, 12,017; R.G. Gentle, 9,293, P.E. George, 10,543; R. Goodall, 11,143; V. Goodbrant, 8,629; B.A. Gougeon, 10,369; P.L. Grainer, 14,857; M. Griffiths, 13,707; T.L. Hall, 13,828; F.C. Hamelink, 16,529; T.W. Harkins, 20,146; W.D. Harrison, 8,041; B.M. Harris, 28,301; M.F. Hayes, 11,888; F. Haylow, 12,961; A.C. Headrick, 8,357; D.R. Hefkey, 19,721; D. Hoath, 8,311; J.E. Houghton, 18,145; J.E. Hutchinson, 8,176; H.L. Insley, 8,758; J. Kajganich, 10,907; A.K. Kaknevicius, 10,949; J.D. Kennedy, 11,876; D. Knox, 11,924; I.R. Knox, 8,248; V. Kopinak, 11,780; D. Koroscil, 12,121; J.M. Lalonde, 15,140; K. W. Langohr, 8,002; C.D. Lewis, 16,138; G.V. Lucas, 8,509; I. MacDiarmid, 28,312; P. MacDonald, 17,299; D. MacNeil, 8,823; B.G. Mailloux, 12,736; A.M. Malinauskas,

MINISTRY OF THE SOLICITOR GENERAL — Continued

12,657; R. McEwen, 21,789; B.C. McKenzie, 9,731; A. McKenna, 9,776; B. McKinnon, 14,785; S.B. McNamara, 10,537; G.S. Medland, 8,072; L.C. Mills, 14,788; C.M. Mitchell, 11,757; G.W. Mix, 15,907; J. Moftah, 8,287; R.B. Montone, 10,919; B. Moyle, 9,617; R.D. Mulligan, 12,426; R.B. Negus, 8,473; P.J. Newall, 8,449; T.A. Nicholls, 12,241; P.J. O'Brien, 11,343; P.J. O'Hare, 8,217; C. Osipemko, 23,275; D.R. Patterson, 8,487; S.J. Perrow, 14,394; A.B. Pistolkors, 10,751; K.H. Porter, 18,774; J.L. Potts, 17,451; A.J. Ranger, 18,247; R. Reid, 11,086; D. B. Reive, 8,816; D.A. Robbins, 13,455; M.F. Ryder, 13,141; R.H. Savage, 15,717; G.L. Savage, 19,446; G.E. Schenk, 10,303; D.G. Scott, 8,850; D.W. Scott, 16,496; M. Scott, 8,090; W. Shippam, 14,443; D.K. Smiley, 10,024; B.J. Smith, 12,511; T.F. Smith, 10,478; C.L. Steer, 10,666; A.J. Stewart, 10,365; G.B. Sunstrum, 11,028; D.A. Swackhammer, 9,068; J.T. Taylor, 8,541; K.D. Theriault, 15,448; B.A. Thompson, 9,092; H. Tiernan, 9,789; W. Tinglin, 9,561; G.E. Titley, 15,336; W. Trimble, 13,122; N.J. Vaillancourt, 9,611; P.J. Valliere, 8,926; M.R. Vanzant, 14,489; A.J. Walker, 8,025; H.K. Weir, 13,148; V.S. Welton, 11,518; W.R. Wilson, 8,802; G. Wilson, 12,152; K.A. Wright, 11,136; G. Wyche, 12,758; G.W. Yewer, 16,627; C.V. Young, 9,402; J.G. Young, 13,084; Accounts under \$8,000—5,920,547.

Other Payments (\$132,168,384)

Materials, Supplies, etc. (\$125,276,003):

Abroyd Communications Limited, 420,495; Advanced Tower Ltd., 55,596; Allseating Corporation, 191,102; Alt Camera Exchange, 49,816; American Eurocopter Corporation, 199,138; Amtelcom Inc., 68,708; Antare Electronics Inc., 70,675; Appsol Consulting Inc., 164,391; Armstrong Van and Storage Ltd., 84,619; Ault Foods Ltd., 48,969; Avery Construction Limited, 100,497; Azumath Three Communications Inc., 68,098;

Barber Ellis, 46,564; Barnes Security Services Ltd., 111,010; Baxter Corporation, 77,089; Bay Distributors, 79,861; Bayshore Leasing Corporation, 44,342; Bell Real Estate, 49,326; Bell Canada, 3,080,342; Bell Canada Information Systems, 50,283; Dr. R.C. Bennett, 85,234; Boman Construction, 58,548; Bombardier Inc., 198,058; Brock Sales Ltd., 256,260; Brown Book Company [BBC] Ltd., 164,117;

Cambrian Ford Sales (1975) Ltd., 207,804; Campbell Ford Sales Ltd., 612,810; Canebsco Subscription Services, 69,735; Canada Law Book Limited, 45,924; Canada Newswire Ltd., 45,077; Canada Post Corporation, 100,426; Cantel Inc., 96,887; Cavalcade Ford Mercury Sales Ltd., 187,444; CB Engineering Ltd., 69,122; CCH Canadian Ltd., 64,879; Canadian Association of Fire Chiefs Inc., 67,323; Canadian Body Armour Limited, 121,691; Canadian Corps of Commissionaires (London), 98,838; Canadian Marconi Company, 51,417; Canadian Tire Acceptance Ltd., 298,690; Dr. E. Cass, 61,941; M D Charlton Co. Ltd., 66,739; Chartwell, 60,790; Dr. T.C. Chen, 49,600; Chrysler Canada Ltd., 203,750; City of Thunder Bay, 51,662; City of Thunder Bay Police Force, 51,319; Cole Division Joyce Furniture Inc., 310,586; Compugen Systems Ltd., 463,029; Compu-Redi, 76,879; Condie, 55,101; Confederation Leasing Ltd., 892,925; The Copy Factory Inc., 46,402; Corporation of the City of Chatham, 120.530; Corporation of the City of Elliot Lake, 126.698; Corporation of the Town of Essex, 56,237; Corporation of the City of Kingston, 66,754; Corporation of the Town of Nepean, 92,961; Courtesy Chevrolet Oldsmobile Ltd., 66,406; Coventry Associates, 76,743; CP Express and Transport, 53,147; Crowntek Business Centres Inc., 232,395; Cruickshank Motors Ltd., 72,665; Cumberland Clothing Ltd., 45,792; Custom Bullets and Ammunition, 126,713;

Dad Language Services Linguistiques, 110,908; Dale Intermediaries Ltd., 1,709,958; Davies Auto Electric, 55,991; Decal Industries Incorporated, 58,152; Dr. James Dickson, 69,690; Dixie Plymouth Chrysler Ltd., 81,256; Dr. J. Doucet, 68,594; Drager Canada, 45,924; D and R Electronics Co. Ltd., 206,471; Dun and Bradstreet Software, 145,301; Durham Regional Police Force, 51,662;

Electrosonic Inc., 52,686; Empire Shirt Ltd., 71,195; Ernst and Young, 74,525; Esso Petroleum, 2,399,148; Evan Inc., 134,213;

MINISTRY OF THE SOLICITOR GENERAL — Continued

- Federated Co-operatives Limited, 88,626; Dr. J.T. Feltis, 63,946; Fisher Scientific, 94,225; Dr. K. Flynn, 76,396; Flynn McNeill Raheb and Associates Limited, 49,823; Ford Motor Company of Canada Ltd., 432,527; Forensi-Tech Ltd., 46,407; Foster Pontiac Buick Ltd., 533,652; Freeway Ford Sales Ltd., 513,832;
- Mr. Gas Limited, 60,757; G.B. Catering Limited, 256,360; General Motors of Canada Ltd., 4,074,697; Dr. Trevor A. Gillmore, 82,060; Global Upholstery Co. Inc., 81,446; Gloucester Police Service, 84,433; Golden Bay Sportswear Ltd., 751,352; Goodyear Canada Inc., 91,729; Gordon Contract Sales, 323,974; Grand and Toy, 91,608;
- Hamilton Civic Hospital, 234,628; Hayes Printing Services, 55,297; Hay Management Consultants Ltd., 206,845; Henry's, 141,958; Hewlett Packard, 94,411; Hickeson-Langs Supply Co., 170,404; CE Hickey, 50,457; Highbury Ford, 258,238; Highland Ford Sales Limited, 321,460; William Holdsworth, 86,557; Holland Chevrolet Oldsmobile Inc., 212,962; Honda Canada Inc., 59,107; Huronia Ford Sales Ltd., 430,966; Husky Oil Marketing Company, 217,543; W. Robert Hutcheson Sand and Gravel Ltd., 44,693;
- IBM Canada Ltd., 468,025; Intercity Ford Sales Ltd., 65,716;
- Klaus Jacoby, 364,448; Jeffnor Transmissions Ltd., 49,031; Gordon R. Johnson, 54,714; Dr. A.E. Jones, 80,623;
- Dr. N.R. Kallie, 52,757; Kantola Motors Ltd., 117,189; KM Video and Security, 64,968; Harvey Krotz Ltd., 265,426;
- Lally Ford, 356,535; Landform Contracting Ltd., 88,052; Lange and Fetter Motors Ltd., 386,484; Ed Learn Ford Sales Ltd., 77,397; Leblanc and Royle Telcom Inc., 676,716; Leica Canada Inc., 63,703; Linktek Corporation, 65,729; Lisle-Kelco Ltd., 84,701; Lloyd Libke Police Sales, 82,909;
- MacEwen Petroleum Inc., 147,907; Gary MacKie Ltd., 110,983; MacKinnon and Bowes Ltd., 104,075; Maher Contract Sales, 59,561; Manufacturer Finance Programs Ltd., 798,536; Maple Leaf Food Service, 52,133; Jack McGee, 369,727; Dr. D. McAuliffe, 225,594; McWilliams Cartage Limited, 87,252; Mechron Energy Ltd., 725,935; Medeiros Boat Works Ltd., 83,241; Media Buying Services Ltd., 45,688; Mercury Marine Limited, 58,781; Merol Constructors Ltd., 48,500; Metropolitan Toronto Police, 197,522; Metropolitan Office Electronics Ltd., 106,471; Dr. M.E. Milton, 138,420; M and M Enterprises, 68,625; Ministries: Attorney General, 910,915; Government Services, 9,463,451; Management Board Secretariat, 84,674; Natural Resources, 1,013,938; Motorola Canada Limited, 5,789,746; Muir Cap and Regalia Ltd., 95,631; Municipality Town of Essex, 55,089;
- Dr. M.B. Naiberg, 133,427; R. Nicholls Distributors Inc., 142,050; Northern Telephone Limited, 113,137; Northern Stores Inc., 52,054; North Sylva Co., 84,012; North York Chev Olds Ltd., 656,428;
- Oatley Purser, 163,464; Kal Ojamae Ford Mercury Sales Ltd., 201,526; OLCO Petroleum Group Inc., 171,540; Olivetti Systems and Networks Canada Ltd., 1,773,791; Ontario Hydro, 514,781; City of Ottawa, 243,731;
- Palmerston Automotive Engine Rebuilders Ltd., 77,469; Dr. P.D. Pan, 53,579; Pantelecom Consortium, 1,959,012; Peat Marwick Thorne, 52,513; Perfect Printing Co. Limited., 92,694; Perfectfit Gloves Manufacturers 1979, 49,330; Perkin-Elmer Canada Ltd., 125,225; Petro-Canada Inc., 2,431,406; Pioneer Petroleums, 432,269; Pitney Bowes, 82,355; Plaza Pontiac Buick Ltd., 65,691; Port Arthur Motors Ltd., 601,820; Postage By Phone, 145,472; Powertel Utilities Contractors Ltd., 79,790; Pro Safety Accessories Inc., 62,717; Purolator Courier Ltd., 249,568;

MINISTRY OF THE SOLICITOR GENERAL — Continued

Quinns Marina Ltd., 68,006;

- Receiver General for Canada, Communications, 350,522; Receiver General for Canada, Supply and Services Canada, 131,130; Reed Stenhouse Limited, 2,156,886; Regional Municipality of Halton, 160,426; Regional Municipality of Hamilton-Wentworth, 161,258; Regional Municipality of Niagara, 118,091; Regional Municipality of Peel, 150,688; Regional Municipality of Waterloo, 179,081; Ridgehill Ford Sales Ltd., 126,229; Rigaku Canada, 296,618; Robertson Motors (1972) Limited, 571,680; Rumble Pontiac Buick Ltd., 140,270; Dr. D.E. Ryder, 49,858;
- Safety Supply Canada Ltd., 138,223; Sainthill Levine Uniforms of Canada Ltd., 596,640; Select File Imaging Systems Inc., 91,176; Dr. H. Sepp, 79,293; Shell Canada Products Limited, 2,250,809; Dr. E. Silva, 49,776; Sinclair Radio Laboratories Limited, 106,707; Sonic Communications Inc., 90,784; Soo Van and Storage, 54,005; Speedy Muffler King, 60,199; Standard Auto Glass Limited, 96,447; Standard Aero Limited, 51,971; St. Francis Xavier University, 66,600; George Stockfish Ford Sales 1987 Ltd., 121,485; Stratford Police Force, 65,270; Sunoco Credit Card Centre, 590,196; Swish Maintenance Limited, 283,336; Dr. Leslie Szabo, 47,570;
- Tandem Computers Canada Ltd., 2,047,357; Dr. P.B. Tepperman, 53,866; Thomas Electronic Security, 48,839; Timmins Garage Co. Ltd., 115,683; Toronto Blue Jays, 80,000; Toronto Central Services, 92,097; Toshiba of Canada Limited, 737,976; Triathlon Vehicle Leasing, 438,964; Tricell Sales and Marketing Ltd., 45,362; Trylon Manufacturing Co. Limited, 100,460; Tulloch Trucking Ltd., 130,500;
- Ultramar Canada Inc., 347,395; Uniroyal Goodrich Canada Inc., 667,177; United Co-operatives of Ontario, 190,445, University of Toronto, 54,103;
- Venture Ford Sales Ltd., 430,250; Vistek Ltd., 158,925; Voyageur Ford Mercury Sales Ltd., 307,437;
- Dr. M.J. Walsh and Associates, 66,550; Weber Group, 57,618; Wills Transfer Ltd., 171,551; Wilson Chevrolet Oldsmobile Ltd., 83,477; The City of Windsor, 192,726;

Xerox Canada Ltd., 443,891;

Zwicker Evans and Lewis, 51,287;

Accounts under \$44,000—46,334,449.

Less: Recoveries from Other Ministries/Activities (\$5,793,132):
Ontario Provincial Police, 5,694,000; Accounts under \$44,000—99,132.


Grants, Subsidies, etc. (\$12,685,513):

Barrie and District Rape Crisis Line, 379,150; Carsa-Niagara Region Sexual Assault Centre, 397,587; Chatham/Kent Sexual Assault Centre, 257,891; Corporation of the City of Metropolitan Toronto, 623,242; Guelph/Wellington Women In Crisis, 261,628; Halton Rape Crisis Centre, 263,789; The Hospital for Sick Children Foundation, 200,000; Kenora Sexual Assault Centre, 190,690; Kingston Sexual Assault Centre, 115,000; Kitchener-Waterloo Sexual Assault Support Centre, 353,400; Mohawk Council of Akwesasne, 304,595; The Municipality of Metropolitan Toronto, 447,840; Naomi's Family Resource Centre, 162,410; Nishnawbe-Aski Nation, 255,698; Ontario Association of Police Services Board, 117,500; Ontario Coalition of Rape Crisis Centres, 163,804; Ontario First Nations Police Commission, 147,596; Ontario Humane Society, 130,000; Oshawa-Durham Rape Crisis Centre, 368,450; Ottawa Rape Crisis Centre, 255,000; Peterborough Rape Crisis Centre, 254,105; Phoenix Rising, 120,800; Rape Crisis Centre Timmins, 253,986; Regional Municipality of Hamilton-Wentworth, 121,358; Scugog Rape Crisis Centre, 241,000; Sexual Assault Centre Hamilton, 412,240; Sexual Assault Support Centre Ottawa, 411,665; Sexual Assault Centre London,

MINISTRY OF THE SOLICITOR GENERAL — Concluded

353,262; Sexual Assault Crisis Centre Windsor-Essex, 399,900; Sexual Assault Crisis Centre (Kingston) Inc., 148,301; Sexual Assault Survivors Centre Sarnia-Lambton, 200,870; Six Nations Police Commission, 119,100; Sudbury Sexual Assault Crisis Centre, 341,440; Thunder Bay Sexual Assault Crisis Centre, 147,000; Thunder Bay Physical and Sexual Assault Crisis Centre, 164,730; Toronto Rape Crisis Centre, 419,650; Women's Sexual Assault Helpline and Outreach Services, 244,000; Women's Harbour North Bay Sexual Assault Centre, 143,136; Accounts under \$109,000—2,793,700.

Total Other Payments			
Statutory (\$7,253,893)			
Minister's Salary (\$31,749)			
Hon. David Christopherson February 3, 1993 to March Hon. Allan C. Pilkey	,		
Parliamentary Assistant's Salary (\$5,12	22)		
George Mammoliti February 3, 1993 to March 31, 1993 Nil Gord Mills February 24, 1993 to March 31, 1993 967 Mike Cooper September 23, 1992 to February 23, 1993 4,155			
The Ministry of Treasury and Economics Act (\$	7,071,150)		
Sundry Payments		7,071,150	
Hearings under the Police Services Act (\$8	31,844)		
Sundry Payments		81,844	
Payments under the Police Services Act (\$6	64,028)		
Sundry Payments		64,028	
Summary of Expenditure			
Voted Salaries and Wages Employee Benefits Travelling Expenses Other Payments Statutory Total Expenditure, Ministry of the Solicitor General	-	585,590,398 7,253,893 \$592,844,291	
	:		



MINISTRY OF TOURISM AND RECREATION

Hon. Anne Swarbrick, Minister Hon. Shirley Coppen, Minister Hon. Ed Phillip, Minister Hon. Peter North, Minister

DETAILS OF EXPENDITURE

Voted

Salaries and Wages (\$38,033,235)

Temporary Help Services (\$266,945): DGS Personnel,118,474; Accounts under \$44,000—148,471.

Payments to Other Ministries/Agencies (\$267,687): Management Board,266,282; Accounts under \$44,000—1,405.

Less: Recoveries from Other Ministries (\$373,595):

Management Board, 265,894; Treasury and Economics, 67,292; Accounts under \$44,000—40,409.

Employee Benefits (\$6,470,208)

Payments for: Canada Pension Plan, 590,254; Group Life Insurance, 66,999; Long Term Income Protection, 299,242; Employer Health Tax, 753,052; Supplementary Health and Hospital Plan, 290,863; Dental Plan, 262,044; Public Service Pension Fund, 1,581,621; Unfunded Liability—Public Service Pension Fund, 838,169; Unemployment Insurance, 1,189,228; Legislative Assembly Retirement Allowances, 63.

Other Benefits: Maternity Leave Allowances, 70,518; Attendance Gratuities, 44,968; Severance Pay, 265,173; Death Benefits, 4,916; Miscellaneous Employee Benefits, 20,876.

Workers' Compensation Board, 180,014.

Payments to Other Ministries/Agencies (\$36,577): Accounts under \$44,000—36,577.

Less: Recoveries from Other Ministries (\$24,369): Accounts under \$44,000—24,369.

Travelling Expenses (\$1,374,516)

Hon. P. North, 6,277; D. Waters, 10,185; L. Stevens, 6,279; R. Antaya, 8,169; G. Bell, 17,121; M. Blais, 10,108; I. Brand, 8,803; S. Buonocore, 14,468; D. Clarke, 25,656; J. Cole, 14,909; S. Courtney, 8,661; L. Cox, 13,660; J. Cruickshank, 17,634; J. Culliton, 19,854; H. French, 10,561; M. Furlong, 10,290; E. Halfpenny, 11,505; J. Harris, 9,204; N. Janicas, 8,967; V. Kameda, 8,469; R. Lamarre, 19,139; J. Legal, 10,398; D. Low, 10,323; M. McLaughlin, 11,522; R. Merwin, 12,826; D. Murphy, 11,155; S. Nandkeolyar, 11,142; R. Parkes, 8,813; J. Pinkney, 10,014; C. Puddicombe, 9,046; R. Rivard, 29,848; D. Ross, 9,243; M. Ruby, 18,099; J. Shuttleworth, 11,027; P. Szego, 9,874; T. Rankin, 13,470; V. Telford, 10,516; D. Vanwagoner, 9,650; L. Waldbrook, 8,135; G. Warren, 9,430; G. Webber, 11,126; A. Weber, 8,303; M. Wozny, 9,754; A. Zangari, 15,858; R. Zizman, 28,542; Accounts under \$8,000—828,515.

Less: Recoveries from Other Ministries (\$12,032): Accounts under \$8,000—12,032.

Other Payments (\$152,349,227)

Materials, Supplies, etc. (\$34,244,826):

Airline Motor Hotel, 154,818; Alltour Marketing Support Services Ltd., 496,358; Amazing Waste Disposal Ltd., 61,134; Annan and Bird Lithographers, 293,769; Dr. Elie Appelbaum, 60,000; Ascot Uniforms and Regalia Ltd., 69,817; Bell Canada, 1,388,912; Berrot Consulting Inc., 107.177; Bert French and Son Ltd., 219.602; Brubacher Systems Inc., 56.174; Canada Market Research Ltd., 296,000; Canada Post Corporation, 255,876; Canadian Corps of Commissionaires, 66,856; Canadian Tourism Research Institute, 55,000; Context Marketing Communications Inc., 49,632; Corrweb Litho Inc., 49,513; Cote Marine Services, 56,210; Council of Great Lakes Governors, 61,935; Canadian Pacific Express and Transport Ltd... 77.344; Creative Stock Photography Agency Ltd., 164,656; Dale Intermediaries Ltd., 86,618; David Brown Construction Ltd., 44,901; Del/Charters Litho Inc., 76,383; Digital Equipment of Canada Ltd., 232,055; DRI/McGraw-Hill, 50,000; Dyad Technologies Inc., 263,575; Eastern Ontario Travel Assoc., 44.873; Edgerton Baker Fuels, 88,130; Exhibits International, 588,349; Four Seasons Hotels Ltd., 56,566; G.B. Catering Limited, 78,575; GM and A Advertising Ltd., 687,107; Gordon Lay Upper Canada Golf Club, 117,693; GSA Consulting Group Inc., 99,369; Hamilton and Graf Equipment Ltd., 64,700; Hamilton Computer Sales and Rentals, 89,662; Interprovincial Framers, 67,505; Intertan Business Products Intertan Canada Ltd., 506,122; Iroquois Electric, 50,470; John Entwistle Construction, 58,635; Jones Construction, 58,498; Kalson Group Ltd., 69,962; Kelly's Food Service Equipment, 78,239; Knoll North America Corp., 45,149; Kodak Canada Inc., 64,530; Peat Marwick Stevenson and Kellogg, 87,990; Mallon, Hudolin and Associates, 144,439; Manpower Temporary Services, 46,631; Manufacturer Finance Programs Ltd., 110,743; Maxon Security Services Ltd., 55,226; Media Buying Services Ltd., 2,259,493; Mediaplus Advertising, 155,000; Metro Toronto Convention Centre, 125,164; MNT Builders Limited, 89,594; Morrisburg Plumbing Centre, 82,408; Motels Ontario, 70,000; Nedco, 74,350; Neucom Management Systems Inc., 163,304; Niagara Parks Commission, 91,947; Ontario Hydro, 403,787; Pitney Bowes, 76,608; Productions Et 65,587; Project Adventure, Canada, Communications Ollivier, 45,219; Promanad Communications Inc., 898,097; Quebecor Printing, 347,088; R.J. Bourgon and Assoc. Ltd., 110,698; The Randolph Group, 66,792; RBW Graphics, 304,137; Receiver General for Canada, 234,564; Resorts Ontario, 206,000; Rossdale Renovations, 590,676; Russel Security Services Inc., 51,500; Sally Fourmy and Associates Ltd., 48,092; Savin Canada Inc., 50,246; SMW Advertising Ltd., 6,821,919; T.J. MacLeod Ltd., 549,805; Taplen Construction Ltd., 953,071; TCS Management Group Inc., 51,836; Thompson Lightstone and Co. Ltd., 52,000; Thunder Bay Hydro, 75,469; Town of Penetanguishene, 64,875; Triathlon Vehicle Leasing, 60,870; University of Guelph, 50,000; Wecom Limited, 176,054; Western Mechanical, Electrical Millwright Services Ltd., 65,000; WorldLinx Telecommunications Inc., 900,896; Xerox Canada Ltd., 45,149; Y.M.C.A. Canada Geneva Park, 68,799; Accounts under \$44,000-9,545,254.

Payments to Other Ministries (\$7,306,115):

Attorney General, 455,712; Culture and Communications, 181,033; Government Services, 3,681,135; Industry, Trade and Technology, 2,482,022; Management Board, 121,028; Transportation, 385,038; Accounts under \$44,000—147.

Less: Recoveries from Other Ministries (\$329,009):

Government Services, 105,745; Transportation, 194,111; Accounts under \$44,000—29,153.

Grants, Subsidies, etc. (\$104,790,084):

Community Initiative Grants (\$2,374,148):

Camp Ekon, 268,500; City of Ottawa, 500,000; City of Sault Ste. Marie, 844,050; South Porcupine Arena Assoc., 147,325; City of Thunder Bay, 400,000; Accounts under \$109,000—214,273.

Cleary International Centre (\$700,000): City of Windsor, 700,000.

Can./Ont. Agreement on Northern Ontario Development (\$1,335,648):

Cochrane Timiskaming Travel Assoc., 120,000; City of Sault Ste. Marie, 250,000; Mocreebec Development Corp., 173,000; Northern Ontario Native Tourism Assoc., 139,000; Ontario Tourism Educational Council, 250,000; The Township of Tehkummah, 130,894; Accounts under \$109,000—272,754.

Less: Recoveries from Other Ministries (\$1,346,000): Treasury and Economics, 1,346,000.

Community Waterfront Development (\$726,550):

Township of Michipicoten, 238,950; Mocreebec First Nation, 117,000; Town of Rainy River, 265,000; Accounts under \$109,000—105,600.

Eastern Ontario Tourism Grant Program (\$275,921): Accounts under \$109,000—275,921.

Expo '98 Corporation (\$133,000): Expo '98 Bid Corp., 133,000.

Experience Program (\$988,820): Accounts under \$109,000—988,820.

Less: Recoveries from Other Ministries (\$988,820): Management Board, 988,820.

Environmental Youth Corps (\$423,477): Accounts under \$109,000—423,477.

Less: Recoveries from Other Ministries (\$425,404): Accounts under \$109,000—425,404.

Financial Assistance for Special Sports Activities and Fitness (\$1,645,067):

City of Cornwall, 250,000; Ontario Physical and Health Education Assoc., 234,880; Participaction Ontario, 175,000; City of Scarborough, 250,000; University of Ottawa, 165,000; Accounts under \$109,000—570,187.

Grants to Municipalities in Lieu of Taxes (St. Lawrence Parks) (\$21,327): Accounts under \$109,000—21,327.

Grants for Native Initiatives (\$500,000): Mushkegowuk Tribal Council, 500,000.

Grants to Tourism Associations (\$2,230,100):

Algoma Kinniwabi Travel Assoc., 145,000; Almaguin-Nipissing Travel Assoc., 145,000; Central Ontario Travel Assoc., 145,000; Western Ontario Travel Assoc., 145,000; Festival Country, 145,000; James Bay Frontier Travel Assoc., 145,000; Metro Toronto Convention and Visitors Assoc., 184,900; North of Superior Travel Assoc., 165,000; Ontario Tourism Educational Council, 150,000; Ontario's Sunset Country Travel Assoc., 145,000; Rainbow Country Travel Assoc., 145,000; Southwestern Ontario Travel Assoc., 145,000; Tourism Ontario, 145,000; Accounts under \$109,000—280,200.

London Convention Centre (\$3,500,000): City of London, 3,500,000.

Miscellaneous Non-Statutory Grants (\$50,000): Accounts under \$109,000—50,000.

Municipal Recreation Program (\$5,393,244):
Ministry of Northern Development and Mines, 148,653; Accounts under \$109,000—5,244,591.

Non-Profit Camps (\$25,103): Accounts under \$109,000—25,103.

Ontario Place Corporation (\$8,369,800): Ontario Place Corporation, 8,369,800.

Ontario Sports Centre (\$5,096,715): Ontario Sports Centre, 5,096,715.

Ottawa Congress Centre (\$255,000): Ottawa Congress Centre, 255,000.

Ontario Trillium Foundation (\$17,000,000): Ontario Trillium Foundation, 17,000,000.

Provincial Sports Organizations (\$12,707,765):

Canoe Ontario, 319,213; Federation of Broomball Association of Ontario, 173,794; Field Hockey Ontario, 233,376; Football Ontario, 199,838; Hockey Development Centre of Ontario, 556,807; Judo Ontario, 148,514; Ontario 5 Pin Bowlers Assoc., 304,876; Ontario Amateur Basketball Assoc., 269,226; Ontario Amateur Wrestling Assoc., 248,059; Ontario Badminton Assoc., 147,412; Ontario Baseball Assoc., 177,324; Ontario Council of Shooters, 158,743; Ontario Curling Federation, 189,430; Ontario Cycling Assoc., 169,439; Ontario Equestrian Federation, 311,423; Ontario Federation of School Athletic Assoc., 162,000; Ontario Figure Skating Assoc., 360,551; Ontario Gymnastic Federation, 422,743; Ontario Lacrosse Assoc., 252,793; Ontario Ringette Assoc., 142,455; Ontario Rowing Assoc., 179,895; Ontario Rugby Union, 130,488; Ontario Sailing Assoc., 393,671; Ontario Ski Council, 966,689; Ontario Soccer Assoc., 405,018; Ontario Speed Skating Assoc., 154,176; Ontario Synchronized Swimming Assoc., 165,006; Ontario Tennis Assoc., 245,477; Ontario Track and Field Assoc., 435,273; Ontario Volleyball Assoc., 227,495; Softball Ontario, 284,822; Sport Ontario, 285,000; Squash Ontario, 125,726; Swim Ontario, 739,784; Accounts under \$109,000—3,021,229.

Recreation Capital Grants (\$28,501,632):

Town of Ajax, 800,000; Alderville First Nation, 344,557; Town of Ancaster, 120,000; Bearskin Lake First Nation, 194,818; City of Belleville, 197,194; City of Brantford, 233,333; City of Brockville, 146,230; City of Cambridge, 571,596; Camp Dorset Corp., 454,973; City of Cornwall, 200,000; Township of Cumberland, 719,660; Town of Deep River, 140,000; Dixon Hall, 116,117; Township of Dover, 450,000; Dryden Ski Club, 127,548; Town of Dundas, 133,742; Eagle Lake Ojibway First Nation, 118,330; Borough of East York, 140,823; Village of Eganville, 205,000; Fort Frances Curling Club Limited, 639,700; Fort Severn First Nation, 259,463; Georgian Bay Native Friendship Centre, 141,536; Township of Georgian Bay, 238,156; Girl Guides of Canada-Highland Glen, 116,667; Girl Guides of Canada-Rolling Hills, 167,604; City of Gloucester, 260,496; City of Hamilton, 785,000; Harbourfront Centre, 300,000; Township of Huron, 247,169; Town of Innisfil, 208,583; Town of Iroquois Falls, 190,232; Township of Kingston, 700,000; City of Kitchener, 366,666; Kiwanis Club of the Seaway, Sarnia, 183,000; Town of Lincoln, 110,000; Lions Club of Mount Albert and District, 225,667; Marina Lodge, 190,000; Municipality of Metropolitan Toronto, 408,833; Ministry of Northern Development and Mines, 179,900; City of Mississauga, 250,000; Town of Mitchell, 184,128; Town of Napanee, 238,432; City of Nepean, 500,000; North Bay Appolo Gymnastic Club, 367,838; City of Oshawa, 600,000; Parry Sound Optimist Club, 399,960; Pembroke Petawawa Lions Inc., 318,000;

Town of Pickering, 600,000; Village of Point Edward, 308,200; Township of Red Lake, 498,000; Royal Canadian Legion Branch #415, 109,527; Township of Russell, 115,000; City of Scarborough, 250,000; Sheguiandah First Nation, 183,375; Sheshegwaning First Nation, 271,184; Soo Minor Baseball Assoc., 495,300; City of St. Thomas, 166,850; Village of Teeswater, 160,586; City of Thunder Bay, 400,000; Town of Tilbury, 650,000; City of Timmins, 163,000; Township of Tiny, 166,667; City of Toronto, 309,562; City of Trenton, 176,880; Ville de Vanier, 176,917; City of Vaughan, 500,000; Town of Walden, 196,250; Town of Wallaceburg, 345,110; Wapekeka First Nation, 318,825; Welland Lions Club, 217,575; Township of West Carleton, 197,500; City of Windsor, 277,852; City of Woodstock, 217,813; Accounts under \$109,000—6,838,708.

Recreation Development Grants (\$3,002,890):

City of Ottawa, 135,315; City of Windsor, 131,456; Accounts under \$109,000—2,736,119.

Recreation Research Grants (\$40,050): Accounts under \$109,000—40,050.

St. Clair Parkway Commission (\$1,229,746): St. Clair Parkway Commission, 1,229,746.

Sno-Trac Grants (\$2,034,551):

Northwestern Ontario Snowmobile Trails Assoc., 259,698; Near North Trails Assoc., 158,000; West Parry Sound Snow Sport Assoc., 121,250; Accounts under \$109,000—1,495,603.

Sports and Fitness Safety Grants (\$622,487):

Ontario Sports Centre, 160,000; Accounts under \$109,000—462,487.

Thunder Bay Ski Jumps (\$1,049,600):

Thunder Bay Ski Jumps Ltd., 1,049,600.

Tourism Marketing Assistance Grants (\$454,867):

Accounts under \$109,000-454,867.

Tourism Redevelopment Incentive Program (\$5,112,800):

Eastern Ontario Development Corp., 1,706,685; Northern Ontario Development Corp., 1,357,048; Ontario Development Corp., 2,049,067.

World Nordic Games (\$1,750,000):

Thunder Bay Ski Jumps Ltd., 1,750,000.

Loans and Investments (\$6,337,211):

Eastern Ontario Loans and Investments (\$1,649,611):

Eastern Ontario Development Corp., 1,649,611.

Northern Ontario Loans and Investments (\$4,687,600):

Northern Ontario Development Corp., 4,687,600.

Statutory (\$31,862)

Minister's Salary (\$22,054)

Hon. Anne Swarbrick	February 3, 1993 to March 31, 1993	Nil
Hon. Shirley Coppen	February 3, 1993 to March 31, 1993	2,490
Hon. Ed Phillip	November 13, 1992 to February 2, 1993	Nil
Hon. Peter North	April 1, 1992 to November 12, 1992	19,564

Parliamentary Assistant's Salary (\$9,808)

Dan Waters April 1, 1992 to March 31, 1993		
Summary of Expenditure		
Voted		
Salaries and Wages	38,033,235	
Employee Benefits	6,470,208	
Travelling Expenses	1,374,516	
Other Payments	152,349,227	
		198.227.186
Statutory		31,862
Total Expenditure, Ministry of Tourism and Recreation		\$198,259,048

MINISTRY OF TRANSPORTATION

Hon. Gilles Pouliot, Minister

DETAILS OF EXPENDITURE

Voted

Salaries and Wages (\$388,292,662)

Temporary Help Services (\$994,837):

John Emery Geotechnical Engineering Ltd., 53,504; Kelly Temporary Services, 112,295; Management Board, 61,595; Manpower Services, 160,148; North York Personnel, 118,007; Olsten of Kingston, 94,038; Pinstripe Personnel, 167,571; Accounts under \$44,000—227,679.

Employee Benefits (\$83,839,372)

Payments for: Canada Pension Plan, 6,288,409; Group Life Insurance, 861,679; Long Term Income Protection, 4,099,102; Employer Health Tax, 7,813,310; Supplementary Health and Hospital Plan, 4,009,943; Dental Plan, 3,424,387; Public Service Pension Plan, 18,748,748; Unfunded Liability—Public Service Pension Fund, 10,936,741; Unemployment Insurance, 12,458,386.

Other Benefits: Maternity Leave Allowances, 598,913; Attendance Gratuities, 4,858,284; Severance Pay, 4,424,564; Death Benefits, 72,051; Miscellaneous Employee Benefits, 22,843.

Workers' Compensation Board, 5,357,401.

Less: Recoveries from Other Ministries (\$135,389):
Accounts under \$44,000—135,389.

Travelling Expenses (\$17,378,718)

- Hon. G. Pouliot, 10,293; G. Dadamo, 1,847; W.A. Ferguson, 708; G. Bisson, 640; G.S. Posen, 5,502; G. Davies, 991;
- W.J. Abbott, 11,123; R. Adams, 15,084; F.M. Adams, 12,276; E.J. Aide, 12,925; J.R. Amond, 9,598; J. Archer, 12,986; E.J. Armstrong, 8,346; R.D. Armstrong, 10,247; P.S. Askie, 8,948; R.E. Audet, 12,012; V. Aurilio, 11,591; R.H. Avery, 20,317;
- W.L. Ball, 9,402; K.R. Bannerman, 11,549; D.G. Barnard, 9,779; D.F. Barnes, 11,783; D.S. Beange, 23,690; M.F. Beatty, 8,416; P.E. Beaucage, 11,862; W.C. Beavis, 13,575; J.M. Begin, 8,431; G.E. Bellisle, 9,089; D.G. Bennett, 10,402; W.S. Bentley, 11,933; W.J. Benton, 8,568; G.L. Berry, 13,325; V.A. Bertolo, 8,330; H.I. Bertrand, 13,820; W.A. Bhatti, 15,909; J.R. Billing, 9,727; R.N. Black, 11,997; F.R. Blake, 14,631; W.J. Blommaert, 11,602; M.J. Boertien, 8,603; D.C. Boland, 9,497; T.J. Bonaparte, 24,966; D.T. Bonnah, 9,974; M.S. Boomhour, 12,486; R.S. Boulanger, 10,180; C.J. Boulet, 10,402; P.J. Bound, 9,915; R.K. Braithwaite, 9,186; C.G. Brant, 8,513; C.A. Brown, 23,964; R.C. Brown, 10,223; J.M. Bucci, 28,373; R.M. Buck, 10,177; G.K. Buckenham, 10,828; C.A. Budgell, 10,616; D.A. Budgeon, 22,879; L.A. Byberg, 8,239;
- D.J. Caldwell, 11,148; W.C. Caldwell, 18,601; D.E. Cameron, 20,782; D.J. Cameron, 10,447; A.R. Campbell, 13,843; T.D. Campbell, 10,970; A.J. Caputo, 16,004; G.M. Carbert, 14,296; D.F. Card, 22,065; C.W. Carl, 9,612; N.B. Carruthers, 17,929; K.C. Carter, 8,269; R.J. Cartwright, 9,697; W.G. Cassidy, 13,575; M.P. Cautillo, 9,168; I.R. Chadwick, 9,978; W. Chan, 8,529; L.W. Chartrand, 16,747; A.K. Chenier, 13,352; D.W. Clark, 10,001; M.W. Clark, 8,027; S.M. Clark, 10,151; A. Clements, 10,266; F. Climo, 8,391; D.M. Clouthier, 14,316; O.M. Colavincenzo, 9,292; D.B. Collom, 9,628; G.A. Cook, 15,054; G.G. Cook, 14,114; R.W. Cook, 14,764; P.N. Cooke.

- 8,629; G.A. Coppin, 8,271; R.W. Cosby, 11,530; B.P. Cote, 9,065; P.T. Courtney, 18,990; R.D. Couse, 14,484; J.B. Covey, 12,951; M.W. Craig, 12,428; D.R. Crawford, 9,557; M.J. Culhane, 13,994; H. Cyr, 8,229;
- M. D'Orsay, 8,661; L.N. Dafoe, 9,523; J.E. Daigneault, 13,437; J.E. Dart, 11,830; B.R. Davidson, 15,694; K.R. Davidson, 14,507; W.G. Davidson, 16,147; E.M. Davis, 26,214; M. Day, 14,043; N.A. Day, 12,447; M.B. Deacon, 9,261; A. Del Rosario, 12,012; R.D. Denison, 13,082; J.F. Dennis, 8,142; Y. Desjardins, 14,945; M.H. Desjardins, 18,927; J.R. Dixon, 9,749; K.A. Donay, 9,016; E.P. Downey, 8,525; R.R. Dubois, 10,023; G.J. Dudgeon, 9,835; D.W. Duke, 8,716; J.A. Dumond, 10,460;
- G.W. Eamon, 9,180; R.H. Edwards, 10,255; R.J. Edwards, 17,158; C.P. Ellis, 12,110; M.C. English, 13,736; M.A. Evans, 10,208; P.J. Evans, 26,697;
- L.J. Farrell, 10,167; J.H. Fawcett, 8,467; R.W. Faykes, 18,276; T. Fazio, 17,382; A.J. Fediw, 9,645;
 D.C. Ferguson, 11,356; T.A. Ferguson, 10,905; R.M. Finner, 9,930; D.P. Flegel, 20,012; M.G. Forbes, 9,031; G.T. Forde, 8,855; J.J. Fossitt, 8,798; P.A. Foster, 9,550; A.J. Fraser, 8,176; J.E. Freeman, 11,261; J.M. Freeman, 16,249; S.P. Furrow, 9,666;
- A. Gaffar, 9,076; M.D. Gallagher, 8,174; W.J. Garrett, 9,442; R.R. Gauthier, 25,020; L. Genest, 8,362;
 G. Gera, 10,177; G.A. Gibson, 10,854; R.A. Gibson, 11,178; N.H. Gilbert, 17,911; D.J. Gillis, 11,945; P.C. Ginn, 24,673; J.R. Girard, 13,276; D.B. Glass, 15,979; G.R. Gombola, 13,898; P.F. Goodfellow, 9,311; J. Gore, 11,981; G.A. Graham, 8,175; J.E. Graham, 13,779; G.E. Greene, 9,046; M.P. Greenwood, 15,884; W.H. Greer, 12,941; G.E. Gregory, 9,035; L.J. Grimes, 8,507; D.G. Guibord, 9,025; D.W. Guscott, 13,622;
- M.J. Hamilton, 8,168; R.E. Hammond, 15,169; G.H. Handsley, 12,932; D.S. Hanes, 12,412; P.N. Harasemchuk, 22,345; J.R. Hare, 10,057; R.J. Harju, 8,489; D.E. Harrington, 9,493; K.D. Hayes, 10,900; G.A. Headley, 8,118; R. Heinamaki, 8,969; G. Heti, 9,657; E.M. Hickey, 8,252; E.G. Hogg, 10,931; W.G. Hooke, 23,796; M.D. Hough, 8,173; W.L. Hrehorsky, 8,611; R.T. Hue, 11,333; D.W. Hutton, 8,004; P.A. Hutton, 9,924; F.W. Hyatt, 10,528; P. Hyde, 12,735;
- C.I. Irwin, 8,332;
- S.A. James, 8,541; J.M. Jamieson, 11,119; A.T. Jardine, 15,027; D.A. Jarvis, 16,587; W.F. Johnson, 8,608; G.H. Johnston, 8,925; J.D. Johnston, 11,280; R.D. Johnston, 8,063; K.F. Jonasson, 9,835; P.F. Judson, 8,346; T.H. Julian, 8,571; T.M. Julian, 11,649;
- M.M. Kalapaca, 8,183; B.H. Karel, 15,280; T.J. Kazmierowski, 12,640; R.J. Keech, 15,256; R.C. Kellar, 8,475; A.G. Kelly, 9,210; M.J. Kelly, 10,227; M.L. Kelly, 16,693; J.L. Kendrick, 14,970; G.R. Kennedy, 10,561; G. Kennepohl, 13,812; C. Kidd, 13,493; A.L. Killian, 13,348; T.C. Kim, 10,010; G. Kleban, 10,097; H.S. Kleywegt, 9,682; W. Kmet, 9,452; B.G. Knight, 15,048; F. Kolodinski, 16,696; D. Koolhaas, 13,437; F.W. Kosmala, 8,794; R.J. Krisciunas, 12,375; W.D. Kwok, 8,805; V. Kyllonen, 15,923;
- F.R. Laferriere, 8,864; D.D. Lambe, 13,511; L. Lambert, 35,281; B.C. Lane, 14,819; R.C. Lane, 11,206;
 I. Lang, 8,836; R.M. Lauzon, 15,139; S.B. Layton, 8,411; G.G. Leach, 11,084; J.D. Lee, 15,313;
 R.J. Lehman, 8,436; R.C. Lemax, 8,604; R. Lentir, 8,916; B.E. Letang, 8,567; K. Levacque, 10,374; D. Levanto, 14,368; D.C. Levere, 8,534; A.L. Levesque, 8,669; B.E. Lidkea, 10,276; C.L. Lilienthal, 11,780; D.L. Locke, 13,953; C.E. Louiseize, 9,721; G. Low, 13,800; H. Lucius, 15,872; K.B. Ludlow, 21,902;
- A.W. MacArthur, 8,634; S. MacGregor, 8,035; P.A. MacLennan, 11,267; L.C. MacNeil, 8,782; E.R. Madill, 11,010; S. Maki, 26,936; M.R. Maltais, 10,783; P.J. Manley, 8,230; M.J. Mann, 22,088; D.G. Manning, 13,086; R. Mantha, 14,062; R.N. Markle, 8,918; J.K. Marr, 12,932; N.H. Mathon, 23,381; D.R. Mawhinney, 12,325; M.K. Mayer, 23,465; L.B. McCallum, 10,161; J.C. McCammon, 23,320; G.K. McDermid, 8,858; S.M. McInnis, 12,708; P.S. McIsaac, 9,486; M.H. McKay, 17,211; M.M.

McKinlay, 12,043; A.N. McLuckie, 14,780; J.S. McMullen, 8,511; E.P. Merkley, 16,440; W. Mersereau, 11,188; R.W. Middleton, 9,992; K.W. Millar, 9,851; T.H. Mills, 9,343; D.J. Miln, 12,607; A.J. Moll, 8,098; E.G. Molnar, 8,232; B.W. Moore, 11,402; R.P. Moore, 8,120; G.W. Moorhouse, 8,187; D.G. Morin, 14,050; B. Morton, 13,874; M.A. Mulvihill, 11,201; T.L. Mumby, 8,057; G.J. Munroe, 23,774; M.M. Muscat, 9,953;

- R. Nabigon, 10,069; J.E. Nagy, 8,284; I.G. Neil, 15,645; M.J. Neilson, 8,873; R.K. Ng, 9,791; S.N. Ng, 11,184; D.J. Norlock, 8,358; G.E. Norman, 17,797; R.P. Northwood, 8,529; T. Nuttall, 18,676;
- H.W. O'Brien, 16,673; M.A. O'Malley, 20,387; P.G. O'Shaughnessy, 13,372; R.B. Oddson, 25,538; T.L. Olner, 11,816; W. Oostenbrug, 14,590; J.H. Orr, 13,412; W.P. Owens, 13,083;
- R. Parisee, 25,385; G.M. Parker, 25,103; K.R. Pask, 9,009; F.A. Patterson, 9,237; P.E. Patterson, 11,369; A.W. Paul, 8,001; M.E. Pearsall, 17,811; D.C. Pearson, 9,080; T.A. Pearson, 10,461; T.W. Pepper, 11,910; M.S. Perras, 11,908; R.M. Peters, 9,751; J.K. Petrak, 17,414; D.R. Petrie, 9,331; M.D. Plant, 15,737; T. Pocock, 22,406; K.L. Polson, 8,124; B. Porter, 14,949; S.C. Porter, 13,985; D.J. Presswell, 10,028; C.E. Pritchard, 12,141; R. Puccini, 16,362; L.E. Pye, 8,386; P.E. Pyne, 18,763;
- J.D. Quinn, 12,797;
- S.C.J. Radbone, 17,586; J.S. Rea, 12,134; E. Rear, 15,112; M.J. Reddick, 10,926; M.M. Rhodes, 25,214; L.P. Richard, 17,458; D.W. Richards, 8,668; G.M. Richardson, 9,228; P. Ridsdill, 10,877; O.G. Ritchie, 8,248; D.J. Robbins, 22,211; B.D. Roberts, 9,093; C.A. Rogers, 10,113; K. Rosenberg, 22,656; J.P. Ross, 16,541; R. Rossi, 8,176; M.A. Roy, 9,475; D.E. Russell, 13,380;
- R.W. Saarinen, 9,952; G.R. Samis, 16,182; W.J. Sandul, 8,331; R.J. Schebesch, 9,529; L. Sebastien, 9,591; T.W. Sefton, 16,663; S.A. Senior, 10,799; B.A. Settee, 24,030; W.T. Sharbot, 8,111; R.L. Sharp, 11,739; B.D. Sharpe, 8,784; D.W. Shaver, 14,365; J.D. Shaw, 10,659; L.A. Shepherd, 9,512; H.A. Sheppard, 16,894; R.D. Simpson, 9,691; E.R. Skelcher, 10,135; S.G. Skinner, 11,468; N.S. Skrtic, 8,971; B.E. Smith, 12,008; J.D. Smith, 24,218; R.R. Smith, 10,351; A.M. Snider, 8,933; D.E. Sovereign, 10,082; B.J. Speedie, 9,330; J.E. Sprenkle, 26,431; R.D. Staniforth, 23,466; J.D. Steele, 8,007; M.B. Steele, 16,092; R.D. Stephenson, 14,768; W.R. Stephenson, 17,456; K.M. Stewart, 13,475; D.H. Stinson, 11,518; S.A. Stoddard, 19,931; D.B. Stone, 9,231; B.C. Stonehouse, 20,854; B.P. Sullivan, 8,062; R.S. Sutch, 13,030; S. Swaren, 10,349; S.O. Sweezey, 14,994; H. Szumowski, 17,410;
- R. Taylor, 12,358; J.F. Taylor, 13,992; E.G. Tennant, 10,154; C. Thibeault, 11,662; L.E. Thompson, 8,730; B. Topliss, 10,108; K.H. Tosberg, 20,379; C.L. Tracey, 17,153; W.E. Triskle, 10,962; G.L. Trudel, 30,741; J.C. Trudel, 10,209; T. Tuinstra, 12,770;
- M.E. Vaillancourt, 9,796; M. Van Breda, 11,629; M.F. Van Eyck, 10,369; R. Van Veen, 18,038; M. Vanderaa, 8,923; J.R. Vanderlip, 8,387; W.C. Vanness, 10,509; M. Vasavithasan, 9,482; P. Vecchio, 9,254; C. Verhulst, 8,510; E.M. Viikeri, 13,746; H.C. Villneff, 12,431; J.C. Vincent, 10,352; A. Virani, 8,060; K. Vollans, 16,234;
- G.E. Ward, 9,542; M.L. Warren, 10,755; C.G. Watson, 12,003; R.J. Webb, 8,389; W.C. Wenstrom, 10,244; C. Wesley, 13,062; J.B. West, 9,096; B.H. Westerberg, 8,042; J. White, 11,363; G.R. White, 8,008; P.B. White, 9,641; G.J. Whiteman, 11,244; D.R. Whitesell, 10,553; W.H. Wilcox, 10,525; W.G. Wiley, 10,550; B. Willard, 9,103; R.J. Willett, 13,196; A.M. Willie, 9,700; M.A. Wilson, 9,733; R. Winberg, 8,288; R.C. Wink, 10,224; W.D. Winkworth, 12,553; M.E. Wolkowicz, 10,577; W.J. Wright, 13,858;

S.W. Young, 9,208;

A. Zemba, 10,422; N.E. Zohorsky, 21,279; J. Zywina, 8,225;

Accounts under \$8,000—11,785,455.

Other Payments (\$2,085,716,288)

Materials, Supplies, etc. (\$886,393,830):

- A. and L. Equipment, 49,746; A.M. Roofing Systems Inc., 69,230; Abacus Computers, 260,053; Abitibi-Price Inc., 87,155; Claude Abraham Trucking, 101,601; Abso Blue Prints Ltd., 91,866; ABT Associates of Canada, 55,002; Ace Auto Leasing Ltd., 114,409; Ace Contracting, 143,040; Acklands Ltd., 171,750; ADI Ltd., 52,618; AGO Industries Inc., 48,165; Ainley Associates Ltd., 144,615; Ainley Graham and Associates Ltd., 248,084; Airmap Ltd. Surveys, 83.230; John Malcom and Jean Edith Airth, 136,800; Akzo Salt Ltd., 6,080,040; Leo Alarie and Sons Ltd., 2,780,521; Alexander Centre Industries Ltd., 162,731; Algoma Central Railway, 44,017; All-Borough Properties Ltd., 102,653; All's Trucking, 52,991; Alliance Alarms, 141,693; Allseating Corp., 61,329; Almag Aluminum Ltd., 49,896; Alpine Graphic Productions Ltd., 68,117; Altec Industries Ltd., 122,479; Alumi Bunk Corp., 245,023; Amari Metals Inc., 64,169; American Express Canada Inc., 54,004; Anachemia Solvents, 140,533; Anchor Textiles, 95,659; And-Son Contracting and Gravel Enterprises Inc., 129,187; J.R. Anderson, 232,117; R.V. Anderson Associates Ltd., 304,673; Annan and Bird, 94,006; Apple Canada Inc., 103,460; Aquablast Corp., 77,740; Arch Engineering, 245,880; Archer Truck Services Ltd., 46,419; Arctic Pure Water Distillers, 68,981; Armbro Materials and Construction Ltd., 32,275,515; Armitage Construction Co. Ltd., 333,959; Armtec Inc., 338,863; Ashton-Potter Ltd., 56,535; Ashwarren Engineering Services, 224,860; Ashwarren International Inc., 135,548; Atcost Soil Drilling Inc., 77,408; Atkinson Tremblay and Associates Inc., 162,570; Atkinson's Service Garage (Dorion) Ltd., 87,777; Atlantic Industries Canada Ltd., 52,601; Atlas Alloys, 45,121; Atlas Polar Co. Ltd., 117,141; Aurora Steel Services Inc., 67,932; Town of Aurora, 475,127; Aurora-Weight-Tronix Inc., 58,787; Auto-Troll Technology Canada Ltd., 417,951; Avant Litho Graphics, 186,689;
- B. and C. Haulage, 71,481; Village of Bancroft, 50,779; Bannerman Contracting Ltd., 249,773; Bar 20 Towing and Recovery Ltd., 52,677; Ray Barker, 55,542; J.D. Barnes Surveyors, 189,786; Barton Auto Parts Ltd., 57,787; Barwick Service, 77,281; Beak Consultants Ltd., 73,052; K.J. Beamish Construction Co. Ltd., 4,888,143; B. Beauchamp, 55,507; Donald Beauchamp, 50,566; Beauparlant Trucking Ltd., 148,859; Beaver Construction Group, 152,181; Beaver Foods Ltd., 59,124; Beaver Road Builders Ltd., 491,968; Beckett Enterprises, 148,643; Bedrock Resources Inc., 195,344; Behan Construction Ltd., 1,076,817; Belanger Construction, 4,590,609; Belisie Automobile Ltd., 81,225; Bell and Howell Ltd., 203,005; Bell Canada, 5,268,311; Claude Bellaire, 77,036; John Bennett, 107,767; W.M.E. Bennett Survey Ltd., 204,119; Berdan Paving Ltd., 58,541; Marian Bergeron, 54,153; Romeo Bernard, 54,093; Bestway Truck Centre, 50,521; Big Trout Lake Band, 66,105; Black and McDonald Ltd., 111,903; Wayne Blackstock, 59,924; Blackwood Hodge Equipment Ltd., 628,682; R. Blain Trucking Ltd., 68.168; E. and W. Blane Trucking and Excavating Ltd., 134,396; Earl N. Blane, 75,466; Bole's Feeds Ltd., 58,125; Bombardier Inc., 64,221; Bono General Construction Ltd., 51,703; David Boothby, 47,631; Borall Fence and Guide Rail Contracting Ltd., 142,648; Bot Construction Canada Ltd., 36,640,388; Bot Holdings Ltd., 3,259,384; R. Boucher, 47,056; Henri Boudreau, 46,060; Lloyd Boyce Paving Inc., 94,589; W.D. Bradford, 50,836; Bramalea Ltd., 287,000; City of Brampton, 147,060; Brampton Hydro Electric Commission, 114,417; City of Brantford, 584,250; A.J. Braun Manufacturing Ltd., 251,684; Bre-Ex Ltd. London, 225,835; Bre-Haul Trucking Ltd., 220,822; Brennan Paving Construction Ltd., 2,020,573; Frances Bressette, 110,703; Bridgecon Construction Ltd., 3,952,520; Bright Sand and Gravel Ltd., 60.751; Brink's Canada Ltd., 51,784; J.A. Brisson and Sons Ltd., 46,384; Brock Ford Mercury Sales Ltd., 247,899; H.J. Brooks Contracting Ltd., 463,264; Dale Brooks, 85,878; Tom Brophy, 44,340; Brousseau Contracting Ltd., 199,616; David Brown Construction Ltd., 296,209; H.E. Brown Supply Co. Ltd., 97,000; Rick Brown Trucking, 45,953; Ruth N. Brown, 78,186; Browning-Ferris Industries, 45,558; Bruce Penninsula Landscaping, 47,665; Bruell Contracting Ltd., 1,049,089; Ben Bruinsma and Sons Ltd., 413,784; Bruman Leasing Ltd., 85,908; Bruno's Contracting Ltd., 2,668,307; Buchanan Forest Products Ltd., 71,542; Murray Buckwalt, 57,086; Bucyrus Blades of Canada Ltd., 140,823; Bulk-Store Structures Ltd., 2.171.676; Burchell Fencing, 131,556; Burke's Service, 68,815; City of Burlington, 585,101;

Burlington Hydro, 251,349; William Bushell, 73,756; G.C. Butcher Ltd., 52,735; M.R. Byrne and Assoc. Ltd., 67,000;

- C. and D. Systems, 94,350; C.B. Non-Destructive Testing Ltd., 76,900; C.C.L. Label, 159,733: C.M. Inc., 94,614; C.P. Express and Transport, 96,027; Canadian Software Service Computer. 73,156; C.T.G. Inc., 77,317; CAD Microsolutions, 65,744; Romeo J. Cada, 72,125; Doris Ann and Maria Suzette Cadeau, 126,331; Calcomp Canada Inc., 67,623; Caledon Hydro Electric Commission, 88,790; Camacon Construction Ltd., 105,966; Cambridge and North Dumfries Hydro, 84,400; Camaro Enterprises Ltd., 1,325,077; William Campbell Contractors Ltd., 189,804; Camroy Construction Ltd., 293,299; Canada Culvert and Metal Products Ltd., 120,006; Canada Post Corp., 3,245,969; Canadian Council of Motor Transport Administrators. 182,401; Canadian Laser Products Inc., 45,301; Canadian National Railways, 2,444,480; Canadian Niagara Power Co., 44,624; Canadian Pacific Express, 310,082; Canadian Pacific Ltd., 902,147; Canadian Printco Ltd., 76,079; Canadian Salt Co. Ltd., 9,970,807; Canadian Scale Co. Ltd., 88,896; Canadian Shipbuilding and Engineering Ltd., 1,353,372; Canadian Tire Acceptance Ltd., 89,646; Canadian Urban Transit Association, 79,750; Candevcon Ltd., 69,994; Canfor-Weldwood Distribution Ltd., 156,613; Cansult Group Ltd., 178,256; Cantel Inc., 147,280; Capital Paving Inc., 365,334; Carleton University, 130,267; Carlson Contracting 900326 Ontario Inc., 200,639; Cartier Construction Inc., 889,153; Case Power and Equipment, 149.291; Robert Case Construction, 151,391; Cashway Building Centres, 150,706; Castrol Canada Inc., 71,239; Thomas Cavanagh Construction Ltd., 62,105; Cayuga Materials and Construction Co. Ltd., 1,242,118; Cellnet Canada, 169,979; Centennial College of Applied Arts and Technology, 101,467; Centra Gas Ontario Ltd., 322,949; Chamney Equipment Rental, 94,710: Champion Road Machinery Ltd., 224,105; Gordon Chapman, 135,719; Cheadle Johnson Shanks McIvor In Trust, 110,676; Frank Chisholm, 52,960; City Motors, 66,575; Clara Industrial Services Ltd., 861,115; Jim Clarida and Sons, 59,027; C.A. Clarmo Cartage, 74,927; Clayton Research Associates Ltd., 58,198; Cliftondale Construction Co., 73,379; Cloutier Builders and Supplies Ltd., 45,655; Clow Darling Ltd., 59,842; Cochrane PUC, 75,463; Cognos Inc., 159,932; Cole Sherman, 3,380,492; Dale Coleman Construction Ltd., 71,629; Leon Collins Trucking Ltd., 144,614; Commercial Spring and Tool Co. Ltd., 172,667; Commercial Transport Northern Ltd., 46,083; Community Well Drilling, 50,256; Compu-Redi, 78,742; Compugen Systems Ltd., 2,095,106; Computerland, 233,636; Con-Strada Construction Ltd., 1,078,256; Concord Prefab Inc., 213,051; Concrete Pipe Co., 63,633; Condie Pontiac Buick Ltd., 44,624; Connecting Solution Inc., 88,600; Construction Control Ltd., 73,938; Consumer Gas Co., 939,506; Consumer Gas System, 207,668; Allen G. Cook Ltd., 8,409,621; Fred J. Cook Construction, 56,056; Wade D. Cook and Associates Ltd., 61,700; Ronald A. Cooney Haulage Ltd., 133,735; Cooper Lighting, 103,398; Cooperative Regionale De Nipissing, 116,336; Cooper and Lybrand Consulting Group, 144,437; Coral Technology Inc., 69,492; Corbett and Young Inc., 79,049; Cornell Construction (1971) Ltd., 411,197; Cornwall Gravel Co. Ltd., 5,949,303; Corrweb Litho Inc., 108,118; P. Cosco, 64,308; Leonard Coughlin, 54,005; Courtesy Chevrolet Oldsmobile Ltd., 62,302; Courtesy Dodge Chrysler Ltd., 65,934; Cox Construction Ltd., 4,510,878; Basil Cox, 81,622; Jeff Cox, 109,070; G.E. Crandell Construction Ltd., 2,182,998; Creative Carriage Inc., 110,000; Bill Creed Grading Ltd., 105,039; Crowntek Business Centres Inc., 2,969,203; Cruickshank Construction Ltd., 5,656,007; Stuart Cruickshank and Beatty, 315,330; D. Crupi and Sons Ltd., 7,479,670; Culligan Water Conditioning, 83,898; Township of Cumberland, 257,782; Cumming Cockburn Ltd., 270,133; Cummins Ontario Ltd., 106,203; Shayne Darcay Curran, 72,565; Alfredo Curtis (Trustee), 91,356;
- D. and D. Contracting, 83,096; D.M.R. Group Inc., 270,685; D.R.T. Systems International, 44,587; Dagmar Construction Inc., 2,950,505; Dale Intermediaries Ltd., 5,003,377; Dames and Moore Canada, 173,325; Sam Danford and Sons Equipment Ltd. Rentals, 67,300; Ronald and Ellen Dangerfield, 50,970; Data Business Forms, 563,037; Data List, 110,077; Dave's Trucking and Contracting, 68,490; Davey Tree Expert Co. of Canada Ltd., 79,853; Dean Construction Co. Ltd., 423,297; Dejong Construction, 53,922; Delcan Corp., 4,395,020; Bill Deley, 53,629; Dell Computer Corp., 50,214; Deloitte and Touche, 106,700; Delphinium Enterprises Ltd., 322,191; Denjon Construction Ltd., 700,751; Ivan Denning and Sons Enterprises Ltd., 188,776; Dennis

Consultants Ltd., 198,600; L.F. Derouard, 67,246; Detronics Ltd., 82,747; O. Di Cecco and Sons, 178,683; Diamond Stonebridge Contracting, 814,702; Dibblee Construction Ltd., 2,362,463; James Dick Construction Ltd., 625,169; Bill Dickert, 52,744; Dickey-John Canada Inc., 67,819; Chas Dietrich Construction Ltd., 86,223; Digital Equipment of Canada Ltd., 226,421; M.M. Dillon Ltd., 3,333,409; Dingwall Ford Sales Ltd., 48,660; Marcel Dion, 50,827; Ditmars Enterprises Ltd., 57,143; Dixie Plymouth Chrysler Ltd., 49,864; R.M. Dobson Roof and Road Services, 77,743; Dolnet Computer Management Inc., 114,169; Dolyn Development Inc., 640,451; Dominion Motors (Thunder Bay-1984) Ltd., 201,226; Dominion Soil Investigation Inc., 317,140; AJC and AJ Donaldson, 163,000; Donegan's Haulage Ltd.. 120,015; C. Doney Construction, 228,410; Harvey Dool, 86,894; Doughty Aggregates (Peterborough) Ltd., 362,628; Drain Bros. Excavating Ltd., 75,063; Town of Dryden, 229,114; DS-Lea Associates Ltd., 833,897; Dudman Construction (1980) Ltd., 181,386; Dufferin Construction Co., 30,361,744; G.C. Duke Equipment Ltd., 66,979; M.R. Dunn Management Co. Ltd., 4,927,269; Dunn Paving Ltd., 237,466; Dunning Paving Ltd., 52,325; Dupont Canada Inc., 69,490; Dupont Painting Contracting Ltd., 194,429; Regional Municipality of Durham, 1,941,504; Dynapatch Co. Ltd., 546,496;

Eastern Engineering Group, 145,159; Eastwest Tractor Inc., 48,074; Eaton Properties Ltd., 53,927; Eric and Ingle Eckl, 287,317; Econo Excavating and Paving Ltd., 778,936; Econolite Canada Inc., 104,294; Ed's Landscaping (Kenora) Ltd., 63,375; E.B. Eddy Forest Products Ltd., 109,739; G.E. Edey Construction Ltd., 106,000; Editcomm Inc., 61,826; C.J. Edwards and Son Ltd., 48,978; Edwards Ford Sales (Kingston) Ltd., 61,720; John Eek and Sons Ltd., 394,830; Electrical Utilities Safety Association of Ontario, 58,817; Elirpa Construction and Materials Ltd., 2,359,821; D.F. Elliot Consulting Engineers Ltd., 168,192; Elmford Construction Co. Ltd., 2,524,076; Emergi-Lite Landmark, 287,103; John Emery Geotechnical Engineering Ltd., 69,879; Engel and Townsend, 82,196; Enviro Print, 369,826; The Environmental Application Group, 45,963; Equipment Sales and Service (1968) Ltd., 343,663; Ericsson G.E. Mobile Communications Canada Ltd., 59,507; Ernst and Young Case Technologies, 141,520; Esso Petroleum Canada, 2,647,365; Ethier Sand and Gravel Ltd., 128,447; Ethnic Ad Inc., 52,507; City of Etobicoke, 252,634; Etobicoke Hydro, 403,346; Evans Contracting Ltd., 3,572,007; Exeter Pharmacy Ltd., 69,036;

Facca Construction Co. Ltd., 475,484; Falcon Communications Ltd., 61,221; Frank M. Falconi. 74,199; Gary Falconer Transport Ltd., 51,579; Glenda Fallis, 49,736; Fasson Canada Inc., 54,846; Federal Business Development Bank, 67,675; Fellmore Electrical Contractors Ltd., 107,491; Fenco Engineers Inc., 2,441,342; Fenco MacLaren Inc., 257,590; Ferguson Sand and Gravel Ltd., 170,644; Fermar Paving Ltd., 6,376,333; Ferpac Garden and Supply Centre Inc., 65,709; Ferpac Paving Inc., 258,893; Fibramulch, 44,786; Fifth Dimension, 112,778; Jack Findlay Motors, 139,584; Gerald Finlay Construction Ltd., 321,826; First Forms Inc., 61,171; First Nations Petro Ltd., 64,456; Fisher Scientific Ltd., 94,434; J.G. Fitzgerald and Sons Ltd., 68,835; Flamborough Hydro Electric Commission, 221,012; Town of Flamborough, 48,144; Neil Flegg Cartage, 90,329; Fletcher's Welding, 59,864; Flex-O-Lite Ltd., 902,637; Ted Foisy, 45,313; Ford Motor Company of Canada Ltd., 973,841; Fort Garry Industries Ltd., 74,216; Fort Hope Indian Band Co-op Inc., 87,787; Fort Ignition Ltd., 70,910; Fortran Traffic Systems Ltd., 91,595; Fortress Canada, 261,113; Fowler Construction Co. Ltd., 3,654,938; E. Franzese, 57,231; S. Franzese Trucking Ltd., 288,563; Fraser and Beatty, 75,179; Freedom Motors, 250,000; Frink Canada, 128,268; Frink Environmental Inc., 108,075; B.R. Fulton Construction Ltd., 64,208;

G. and A. Logging Ltd., 2,667,111; G. and F. Hydraulic Body Fabricating, 58,271; G. and P. Welding and Iron Works, 116,559; G.J.W. Graphic Services Ltd., 102,765; G.L. Contracting, 49,025; John Gaffney Construction Co. Ltd., 1,178,349; D.H. Galbraith Ltd., 54,114; Gamble Bus and Construction Co. Ltd., 1,385,487; Gamsby and Mannerow Ltd., 345,966; Ganner Transportation, 52,606; Garnet Services Inc., 82,286; Cecil Edwin Garret, 179,491; Gartner Lee Associates Ltd., 207,958; Gateway Pumps Ltd., 132,803; Gatherum Drilling Co. Ltd., 352,833; Gazzola Paving Ltd., 158,771; GEC Alsthom International Canada Ltd., 91,298; Dale Gemmill, 62,365; General Chemical Canada Inc., 1,599,187; General Motors of Canada Ltd.,

964,400; Georgian College of Applied Arts and Technology, 168,540; Geosurv Inc., 50,497; German and Milne, 61,338; Gerrie Electric Wholesale Ltd., 80,138; Gesmec Inc. Consulting Engineers, 250,386; Giffels Associates Ltd., 2,244,504; Gilbertson Enterprises Ltd., 1,678,838; Gill's Trucking, 78,309; Glenarin Acres Ltd., 460,030; Glenayre Communications Inc., 76,901; Gloucester Hydro, 114,616; GNX—Gest Network Xpertise Inc., 1,271,600; Goderich Plymouth Chrysler Ltd., 51,255; Mary Elaine Godfrey, 78,186; Godin Kyle Trucking and Logging, 58,613; Omer Godmaire Excavating Ltd., 47,256; Golden Bay Sportswear Ltd., 56,607; Golder Associates Ltd., 546,052; Goodyear Canada Inc., 692,593; Gore and Storrie Ltd., 61,320; Gormark Holdings Ltd., 500,000; Gormley Aggregates Ltd., 59,201; Goulet Gravel Ltd., 81,944; Graco Canada Inc., 77,417; Graham Bros Construction Ltd., 10,489,078; Thomas Henry and Monica Graham, 156,271; Grand and Toy Ltd., 107,056; Grant Paving and Materials Ltd., 13,729,853; Grascan Construction Ltd., 288,151; Great Lakes Power Ltd., 77,788; Archy Greco Paving Ltd., 134,377; W.P. Green and Sons Ltd., 107,987; Greenscapes, 127,019; Greer Galloway Group Inc., 1,251,398; Grimsby Plymouth Chrysler Ltd., 210,706; Guild Electric Ltd., 348,034; Gullevin International Inc., 183,926;

- Hacquoil Construction Ltd., 124,103; Regional Municipality of Halton, 96,069; Hamilton Hydro Electric System, 180,236; Regional Municipality of Hamilton-Wentworth, 5,049,507; Hamker Trucking, 112,849; Hanover Motors Ltd., 50,004; Paul Hansen Construction Ltd., 121,755; Hard Rock Paving Co. Ltd., 440,276; R.S. Hardy Road Builders (Eastern) Ltd., 300,550; Harman and Ron Trucking, 46,315; Harnden and King Construction Ltd., 88,200; G. Hart and Sons Well Drilling Ltd., 443,341; J. Hartviksen, 115,062; Hatch Associates Ltd., 267,870; Haughton Graphics Ltd., 246,814; Cecil Hawkins Haulage, 58,172; Robert W. and Margaret Hawkins, 153,067; Willard Hayes, 58,057; C.R. Hayes, 52,265; Brian Hayes Contracting, 46,960; Healy Motor Sales Ltd., 69,418; C.H. Heist Ltd., 545,227; Bob Hendricksen Construction Ltd., 329,514; Hewitt Hewitt Nesbitt Reid, 80,158; Hewlett Packard Canada Ltd., 130,968; Highland Communication Systems Ltd., 57,614; Highland Ford Sales Ltd., 163,658; George O. Hill Supply Ltd., 79,824; Hillsdale Haulage Ltd., 73,588; Andrew Hinshellwood, 70,009; John Hodgert, 48,119; Holophane Canada Inc., 873,891; Holt Culvert and Metal Products Ltd., 57,510; Hoskin Scientific Ltd., 214,624; Household Realty Co., 79,175; C.D. Howe Central Ltd., 158,715; Howe Monenco Inc., 58,005; Tom Huggard, 113,440; I.L. Hughes, 59,929; Human Factors Assoc. of Canada, 106,096; Human Factors North, 67,290; Humber College of Applied Arts and Technology, 269,775; Huntington Aggregates, 164,413; Huntington Sand and Gravel, 77,173; Huron Construction Co. Ltd., 8,524,456; Huronia Ford Sales Ltd., 123,919; Husky Oil Marketing Co., 56,768; Allan H. Hutchison Contracting Ltd., 173,744; Hutchinson Smiley Ltd., 163,359;
- IBF Canada International Business Forms, 85,985; IBI Group, 1,810,759; IBIS Products Ltd., 3,403,829; IBM Canada Ltd., 4,055,812; ICG, 85,851; ICG Propane Inc., 222,280; IDEA Courier Inc., 83,001; Ideal Metals and Alloys of Canada Inc., 70,959; Impact Business Forms, 108,029; Imperial Oil Ltd., 75,179; Indal Technologies Inc., 49,743; Industrial Diesel Products Inc., 49,022; Information Systems Management Corp., 81,988; Inmac Inc., 51,436; Innovative Building Products Inc., 163,124; Inter City Papers Ltd., 48,229; Intercity Ford Sales Ltd., 345,569; Intercity Industrial Supply, 51,135; Intera Information Technologies, 104,651; Intergraph Canada Ltd., 65,580; International Road Dynamics Inc., 260,662; Mark O. Irwin, 71.135;
- J.S. Construction Ltd., 77,161; J-Aar Excavating Ltd., 4,454,215; Jackal Trades Inc., 133,417; G. Jacksic, 51,571; Patrick Janota, 229,101; Jaychris Indus-Rail Supply Inc., 45,494; Charles Jean, 70,911; G. Jewell, 49,381; Jo Johnson Equipment Inc., 49,103; Johnston Bros (Bothwell) Ltd., 68,834; R.C. Johnston Naval Architect Marine Surveyor, 44,370; O. Jones, 79,081; Hugh Jones Plumbing, 50,719; M.L. Judson, 133,726; T.W. Judson and Son Ltd., 139,059;
- Karhi Contracting, 46,650; Keeler Sales and Service (Kingston) Ltd., 44,664; W.G. Kelly Construction, 756,857; Kelner Airways Ltd., 311,692; Kenabeek Contractors Ltd., 143,874; Edwin L. Kennard, 75,274; State of Kentucky, 100,000; R. Keown Haulage, 72,880; L.J.

Kernaghan, 51,817; Peter Kiewit and Sons Co. Ltd., 8,825,052; Kilreen Farms Ltd., 96,000; Kimball Systems, 838,018; Kimberly Clark of Canada Ltd., 149,100; Township of Kincardine, 58,163; E.C. King Contracting, 481,553; King Paving and Materials Ltd., 479,496; Township of King, 74,688; Kingston Dodge Chrysler (1980) Ltd., 44,438; Kingston PUC, 109,765; Kingston Select Sheet Metal Inc., 76,052; Township of Kingston, 446,373; Kingston Truck Centre Ltd., 87,660; City of Kitchener, 61,388; Kitchener-Wilmot Hydro, 121,643; J.F. Kitching and Son Ltd., 293,000; Klimack Construction Ltd., 208,784; Knoll North America Corp., 842,237; Kodak Canada Inc., 452,844; L. Komulainen, 62,446; Konica Business Machines, 82,676; M. Koostachin and Sons (1976) Ltd., 65,541; R. Koski Trucking, 98,914; Kostuch Engineering Ltd., 185,161; Kresin Engineering and Planning Ltd., 89,295; Krown Rust Control Center, 65,136; Kubota Metal Corp., 90,079; Kupper Contracting Ltd., 162,304;

- M.J. Labelle Co. Ltd., 351,777; F.P. Labour Consultant Services, 66,867; H.J. Labrash, 51,787; K.T. Lacarte Construction Ltd., 356,195; W.D. Laflamme Ltd., 840,835; Lafrentz Road Services Ltd., 219,791; Laidlaw Waste Systems, 109,809; Lake of The Woods Building Centre Co. Ltd., 72,672; Lakehead Motors Ltd., 126,576; Lakeway Truck Centre Ltd., 55,172; Lalonde Chartrand In Trust, 313,551; Lambert Trucking, 201,374; D. Lamothe Northern Ltd., 2,994,545; Lancaster Business Forms Canada Ltd., 53,479; Landgraff Tree Services, 46,346; Landgreen (1984) Ltd., 627,961; Lange and Fetter Motors Ltd., 59,845; Phil Larochelle Equipment Inc., 50,952; Martin G. Lautaoja Construction Ltd., 137,278; R.J. Lauzon, 75,713; Michael Lavallee, 123,497; Lavis Contracting Co. Ltd., 238,752; Noel Lavoie, 122,174; Lebrun Northern Contracting Ltd., 192,068; Donald and Jeanette Lecocq, 65,316; Lecol Co. Ltd., 363.139; Le Consortium Hauts, 234.042; Ledcor Industries, 264.622; County of Leeds and Grenville, 328,182; Leica Canada Inc., 88,381; H.R. Lemke Construction, 136,405; Leroux and Freres Engineering Ltd., 148,549; Leroy Construction, 291,053; Lesage Inc., 107,516; Letco Ltd., 491,504; Darcy Leveille, 241,387; David Leveille, 71,310; Armand and Mary Levesque, 138,394; Levesque Plywood Ltd., 58,836; C. Lindquist, 109,646; William Link and Irene Lammie, 322,789; L. Linklater, 87,529; Lintex Computer Group Inc., 59,721; Don Lipsit Trucking, 82,953; Liqui-Force Services, 126,320; Liquor Control Board, 50,195; Mario and Carmela Litrenta, 117,077; Vincenzo and Josephine Litrenta, 117,136; Lloyd Contracting Collingwood, 177,651; Logan Contracting Ltd., 178,644; London Machinery Inc., 900,412; Looby Construction Ltd., 4,228,970; Armindo Lopes, 135,100; R.J. Lougheed Trucking and Custom Farming, 113,869; Lovas and Patterson Inc., 44,131; Loyalle McDougall Construction Manitoulin Ltd., 59,492; Alex Lubinsky, 46,420; Lucenti Rivard and Orlando In Trust, 116,601; Lunam Drillers Ltd., 61,211; Lunney Well Drilling, 51,654;
- M. and L. Testing Equipment Co. Ltd., 129,930; M.G.M. Electric Ltd., 47,402; M.S.O. Construction Ltd., 1,715,635; M.S.O. Construction and T.J. Pounder (Ontario) Ltd., 214,806; MacBro Drilling and Blasting Ltd., 87,531; Monty MacIntyre, 272,028; MacKlaim Construction Ltd., 80,948; MacLaren Plansearch Ltd., 51,626; Malone's Soil Samples Co. Ltd., 92,344; R.J.E. Maloney Enterprises Ltd., 72,867; Man-Co Construction Ltd., 2,136,668; Manitoulin Transportation, 55,983; Manjinder Singh Sidhu and Devinder Singh Arora, 89,119; Maple Structures Ltd., 129,103; Maray Construction Ltd., 59,550; Mardave Construction Ltd., 494,780; Marine Consultants and Designers Canada Ltd., 90,878; Markham Hydro Electric Commission, 76,016; Earl V. Marquadt and Sons Ltd., 248,184; Marsh Engineering Ltd., 1,619,073; Marshall Macklin Monaghan Ltd., 2,652,687; Marshall Water Well Drilling, 62,012; Marten Falls Band, 62,966; Merle D. Martin, 106,243; R. Maslach Communications Ltd., 86,587; Robert Mason, 49,131; Masotti Construction Co. Ltd., 484,569; Master Soil Investigations Ltd., 231,352; McAsphalt Industries Ltd., 839,008; McCleave International, 52,563; D. McConville, 76,036; McCormick Rankin and Associates Ltd., 6,584,838; McCutcheon Business Forms Ltd., 132,350; McElhanney Geosurveys Ltd., 109,414; Eleanor Elizabeth McEvoy, 81,931; H.J. McFarland Construction Co. Ltd., 4,181,008; McIntosh Hill Engineering Services Ltd., 94,497; Alex McIntyre and Associates Ltd., 61,220; Wilf McKee Trucking, 67,869; McKeen Brothers Motors, 62,800; McKeil Marine Ltd., 131,480; McKendry Quarries Ltd., 157,016; McKerlie-Millen (Ontario) Inc., 74,940; R.A. McLaren, 71,282; Gregory M. McLean Architect, 110,505; R. McLeod Trucking, 100,801; McMaster Oil Co. Ltd., 94,498; McMaster University, 157,272; McNeely Engineering, 244,390; McQuarrie Hill Walden

Chester McLeod Evans, 256,097; David Dorma and Cynthia Tammie McQuay, 100,645; Media Buying Services Ltd., 1,585,482; G.B. Meiler Excavating Ltd., 88,273; Memorex Telex Inc., 45,957; The Mep Co., 45,000; Meridian Mapping Services Ltd., 72,399; Merlex Engineering Ltd., 71,495; Methe and Son Co. Ltd., 65,502; Regional Municipality of Metropolitan Toronto, 744,495; E. Michaelis, 67,816; Michelin Tires (Canada) Ltd., 70,833; Micro Rentals, 54,401; Microage Computer Centres, 70,579; Mid North Appraisals Ltd., 51,150; County of Middlesex, 165,363; Middlesex Roads Commission, 167,435; Harry Miller Construction Ltd., 116,477; Miller Paving Ltd., 6,568,411; Miller Garage (Owen Sound) Ltd., 63,143; Milner Graphics, 163,860; J.H. Minet (Canada) Inc., 165,715; Ministries: Agriculture and Food, 101,116; Attorney General, 1,724,484; Correctional Services, 1,805,443; Environment, 632,746; Government Services, 57,741,712; Health, 51,814; Management Board, 169,796; Natural Resources, 365,831; Solicitor General, 83,336; Treasury and Economics, 311,928; City of Mississauga, 760,201; Mississauga Hydro Electric Commission. 412,016; Mister Sealer Corp., 229,914; Mitchell Pound and Braddock Ltd., 561,291; Miwel Construction Ltd., 1,671,365; Modular Telephone Interface Ltd., 159,131; Mohawk College of Applied Arts and Technology, 57,653; Mohawk Data Sciences Canada Ltd., 3,899,984; D.R. Money Bulldozing, 44,037; Moore Business Forms, 140,477; Frank Moore Roofing, 75,642; Moose Band, 95,364; H.G. Morin, 46,038; Mac Morris, 64,018; Morris and Morris Inc., 52,565; Morrison Hershfield Ltd., 2,295,860; Mac Morrison Forest Products Ltd., 46,282; R. Morrow, 72,546; Morsettes Welding, 132,868; Motorola, 107,580; Motorola Canada Ltd., 224,348; Petar and Marija Mudrovcic, 123,249; K. Mulrooney Trucking Ltd., 49,427; Multiseal Inc., 94,904; Hugh Munro Construction Ltd., 2,477,834; W.P. Murawsky Consultants Inc., 51,194; Murray and Courtis In Trust, 98,178; The Murray Group Ltd., 1,247,464; James Murray Construction Ltd., 155,820; Murrays Haulage, 45,489; Muskoka Auto Parts Ltd., 54,090; Mutch Better Service, 57,134; Mutch Contracting, 113,115; Mutual Development Agency, 264,741;

NDE Service Group, 63,844; N.D.L. Construction Ltd., 813,245; N.R.B. Inc., 187,008; N.S.J. Timber Co., 72,186; N.U. Salt Corp., 73,833; Nakogee Service, 86,865; National Capital Commission, 87,373; National Painting and Decorating (Hamilton) Inc., 2,051,608; National Slag Ltd., 1,393,688; National Trust Company, 133,359; Navistar International Corp. Canada, 2,780,747; Utah M. Neadow, 64,931; Nedco, 170,487; Nedow Construction, 55,983; Daryl Neill, 60,758; Nelson Aggregate Co., 84,269; J. Neniska, 96,859; Nepean Hydro, 267,005; Networking North, 86,525; New York State Thruway Authority, 60,000; Newcarl Co. Ltd., 214,160; Newmarket Hydro, 62,267; Newmarket Truck Centre, 62,564; Niagara Falls Hydro Electric Commission, 95,326; Niagara Paint and Chemical Co. Ltd., 2,678,672; E.A. Nicholson, 123,200; R. Nicholson Construction Ltd., 51,489; Josephine Nikiforuk, 89,850; H. and R. Noble Construction Ltd., 227,222; Nor Building Enterprises Ltd., 329,650; Norcast Inc., 200,074; Noremac Contractors Ltd., 80,715; Norjohn Ltd., 445,589; North Bay Chrysler Ltd., 103,771; North Bay Hydro Electric Commission, 187,280; North Land Enterprises, 66,803; North Line Canada Ltd., 80,231; North West Co. Inc., 136,091; North York Hydro, 691,160; Northern College of Applied Arts and Technology, 65,330; Northern Telephone Ltd., 141,917; Northland Bitulithic Ltd., 205,818; Northland Construction Ltd., 263,043; Northland Engineering Ltd., 927,722; Northland Petroleum Ltd., 181,269; Northport Associates, 133,838; Northwest Petroleum Equipment Ltd., 82,288; City of North York, 159,141; Novax Industries Co., 298,370; Joseph Nychuk Trucking Ltd., 123,821;

Frank O'Brien Tree Service Inc., 49,900; Harry O'Brien, 103,566; Oak Supply Inc., 167,559; Oakville Hydro, 110,934; Town of Oakville, 74,220; Oliver Mangione McCalla and Assoc., 266,839; Ontario Bus Industries Inc., 84,010; Ontario Development Corp., 218,203; Ontario Hydro, 5,437,477; Ontario North Engineering Corp., 293,061; Ontario Northland Transportation Commission, 424,339; Ontario Paving Co. Ltd., 9,234,822; Ontario Plymouth Chrysler Ltd., 125,949; Ontario Provincial Police, 290,681; Ontario Trucking Association, 66,395; Oracle Corp. Canada Inc., 52,144; Ornell Sand and Gravel Ltd., 64,966; Oseco Inc., 60,937; Ottawa Hydro, 108,267; Ottawa Truck Centre, 46,635; Owen Sound Transportation Co. Ltd., 1,752,529; Owl Pen Services Inc., 155,594;

- Guido Padovani Painting Contracting Ltd., 408,461; Page Trucking, 47,349; Wilfred Paiement and Sons, 193,005; Township of Paipoonge, 63,818; Fred Palson Contracting Ltd., 80,862; Paragon Engineering Ltd., 127,766; Town of Paris, 46,584; C.C. Parker Consultants Ltd., 3,245,689; Scott Patterson, 52,869; Pawlech Excavating and Landscaping Ltd., 88,366; C.H. Pearson and Son Excavating and Haulage Ltd., 58,316; Peat Marwick Stevenson and Kellogg. 159,380; L.J. Pecarski Ltd., 67,345; Pecarski Paving Ltd., 103,064; Helmer Pedersen Construction, 58,509; Pedlar and Leith Trucking, 254,500; Regional Municipality of Peel, 348,037; Penetradar Corp., 143,770; City of Peterborough, 936,444; Petro Canada, 2,328,251; Petwin Industries Ltd., 66,613; Philips Planning and Engineering, 584,624; Phoenix Information Systems Ltd., 62,788; Phonetix Corp., 70,000; Photomap Air Surveys Ltd., 78,043; Pickering Hydro, 64,346; Frank and Theresa Piekarski, 198,062; George Pietsch Trucking, 46,442; E. Pilgrim, 63,117; Pinkerton Construction, 62,638; Pioneer Construction Inc., 12,081,569; Pitney Bowes, 279,481; Pitney-Bowes Postage By Phone, 218,000; Pitway Holdings Ltd., 227,284; Pol-E-Mar Inc., 406,366; Bruce Poland, 48,749; Polano Pidutti Pupolin Plumbing and Heating Ltd., 159,862; Kent F. Polard BA LLB In Trust, 60,679; Polaroid Canada Inc., 3,397,074; Polefab Inc., 199,378; Polytarp Products, 63,675; Allen W. Pope In Trust, 84,876; Murray Popp, 75,505; Town of Port Hope, 783,675; Postage By Phone, 490,000; C.C. Poulin Equipment Ltd., 281,552; Gaston H. Poulin Contractor Ltd., 231,348; T.J. Pounder (Ontario) Ltd., 304,176; Powco Steel Products Ltd., 152,580; Powell (Richmond Hill) Contracting, 377,659; Powell Construction, 61,875; Powell Equipment, 51,823; Preston's Haulage, 53,448; The Printing Corporation Ltd., 296,490; Arnold Prior, 185,655; Fred E. Prior and Sons Ltd., 144,064; The Proctor and Redfern Ltd., 3,280,867; Professional Computer Products Inc., 98,874; Project Planning Ltd., 72,079; J.R. Provost, 76,817; Branko and Eva Projch, 120,449; Mike Projch, 84,500; Public Works Canada, 61,204; Purolator Courier Ltd., 429,263; E. Pyhtila, 109,852;
- Q.C. Data Ltd., 99,092; Quaile Engineering, 48,890; Quality Contracting Inc., 53,364; Quantum Inspection and Testing Ltd., 85,147; Richard Borden and Stella Queen, 50,000; Queens University, 237,753;
- R. and R. Trucking Inc., 49,153; R.S.R. Inc., 80,807; Rainone Construction Ltd., 110,129; Ram Forest Products Inc., 244,849; Ramar Contractors Inc., 62,543; Ramsay Ramsay Kemp Andrew and Maille, 214,481; Raney Construction Ltd., 2,261,171; E. Rasinaho, 149,302; Receiver General for Canada, 786,535; Reed Stenhouse Ltd., 425,932; Regional Car Sales Ltd., 120,087; Regional Envelope Ltd., 61,775; Reid and Associates Ltd., 44,772; F.J. Reinders and Associates Canada Ltd., 154,215; Jim Rennison Well Drilling Ltd., 230,217; Resap Ltd., 77,831; Syl Resmer, 66,375; Revenue Canada, 75,000; R. Ricci, 60,167; J.L. Richards and Associates Ltd., 121,442; Richards Wilcox Door Systems (Toronto) Ltd., 51,001; Ray T. Richer Contracting, 52,594; Richmond Hill Hydro, 54,353; Town of Richmond Hill, 277,892; Rick's Haulage, 259,304; Albert J. Ristimaki, 64,365; River Realty Development (1976) Inc., 73,000; N.S. Rivington Cartage Ltd., 65,057; Road Savers Ontario Ltd., 409,050; Roadmaster Road Construction and Sealing Ltd., 91,002; Roadware Corp., 226,953; Roantree Building, 54,268; J.A. Robbins Construction Co. Ltd., 114,478; Roberts Haulage Ltd., 170,308; A.J. Robinson and Associates Inc., 112,949; Dennis Robinson Ltd., 308,735; Ellwood Robinson Ltd., 807,076; Hald W. Robinson Haulage, 44,405; Robinson Haulage, 267,410; Rochefort Aggregate Supplies Ltd., 584,834; Rockwall Concrete Forming (London) Ltd., 102,880; Rolling Lake Holdings Ltd., 57,522; Roma Fence Ltd., 198,989; Roman Catholic Episcopal Corp., 139,937; Rosen Fuels (1987) Ltd., 328,251; B.M. Ross and Associates, 106,762; Diane Rouillard, 44,782; Reginald Roy, 86,193; Royal Fence Ltd., 560,002; Roybridge Holdings, 102,938; Royel Paving Ltd., 2,463,978; Ruddy Electric Wholesale Co. Ltd., 66,911; Rumble Pontiac Buick GMC Inc., 57,413; Russell Electric Ltd., 130,478; Russell Trucking, 45,329; Verna Cecilia Ryan, 78,186; Ryerson Polytechnical Institute, 90,626;
- SCL Distributers (Central) Ltd., 119,950; S.M.S. Canada, 82,661; S.M.W. Advertising Ltd., 52,915; S.Q.L. Technologies Inc., 50,293; R. Sabourin Haulage, 48,554; Safety Supply Canada Ltd., 121,087; Safety-Kleen Canada Inc., 123,954; Safety-Kleen Oil Services, 81,053; City of St. Catharines, 93,527; St. Catharines Hydro, 91,393; Sainthill Uniforms Ltd., 51,422; H. St.

Amant and Sons Construction, 102,198; St. John Ambulance, 62,214; Township of St. Josephs, 1,736,297; Roger Salmon, 53,790; Sandwell Inc., 194,018; Sandy Lake First Nation, 45.982; M. Santorelli, 44.418; Sartell Instrumentation Ltd., 111,863; Saugeen Road Spraying Co. Ltd., 313,791; Saul Excavating, 75,454; E. Saunders, 138,016; Savin Canada Inc., 685,498; Scaletta Sand and Gravel Ltd., 95,826; City of Scarborough, 255,544; Scarborough PUC, 385,257; Gord Scarlett Construction Ltd., 51,876; Schill and Beninger Ltd., 71,873; L.H. Schwindt and Co. Inc., 300,000; Seal-On Paving Ltd., 53,828; William L. Sears and Associates Ltd., 287,200; E. and E. Seegmiller Ltd., 16,603,099; Seeley and Arnill Aggregates Ltd., 2,987,415; Semple Gooder Roofing Ltd., 125,346; Seneca College of Applied Arts and Technology, 50,813; R. Senior Services Ltd., 86,031; Sentinel Pole and Traffic Equipment Ltd., 100,143; Nick Serduletz Construction Ltd., 97,967; Settlement Surveys, 161,134; Shell Canada Products, 4,613,757; Arie Shenkar and Associates Ltd., 102,276; B. and F. Shier, 338,462; Shromani Sikh Sangat Toronto (Trustee), 3,823,667; Sidus Systems Inc., 50,597; Siemens Electric Ltd., 132,720; Sifto Canada Inc., 14,997,108; H.A. Singbeil, 56,783; Sintra Inc., 90,050; John Skipper, 56,826; Skyline Airport Tower Hotel, 49,980; Smith and Hardy In Trust, 258,267; Smiths Construction Arnprior Ltd., 4,373,078; Societe Quebecoise Des Transports, 1,200,000; Softchoice Corp., 221,418; Solar Data Services Ltd., 110,695; Soloway Wright In Trust, 725,552; Sonterlan Construction Corp., 987,192; Sony of Canada Ltd., 94,727; Maurice Souriol, 70,695; South Line Petro, 135,947; Southfork Excavating, 427,255; Speare Seeds, 78,023; Speedy Auto Glass, 73,148; Spina's Steel Workers Co. Ltd., 331,017; Spotway Rental Corp., 158,392; Peter Arthur Spryszak, 49,175; Stacey Electric Co. Ltd., 310,214; Standard Aggregates, 82,722; Standard Auto Glass, 137,260; Standard Paving Co., 1,217,943; Ray Stanley, 87,225; Stebbins Paving and Construction Ltd., 71,966; Steed and Evans Ltd., 9,392,303; G. Steele Haulage, 180,716; Stelco Inc., 228,302; Stephens and Rankin Inc., 874,135; G.H. Stewart Construction Inc., 378,628; J.G. Stewart Construction Ltd., 269,700; Gordon Stewart Trucking, 140,237; Pat Stewart, 49,488; William Stewart, 125,984; Stinson Equipment Ltd., 130,877; Stivrins Construction Ltd., 135,828; George Stockfish Ford Sales Ltd., 75,550; Stoney Creek Hydro, 58,976; Municipality of Stoney Creek, 119,980; Strata Engineering Corp., 227,318; Stratsys Management Inc., 175,800; Struct-Con Construction Co. Ltd., 209,824; City of Sudbury, 72,888; Sudbury Hydro Electric Commission, 121,760; G. Summerfeldt Contracting Ltd., 65,571; Summers' Logging and Tree Service Ltd., 122,190; Sundial Inn, 72,871; Sunoco Inc., 286,078; Superior Propane Inc., 232,134; H. Sutcliffe Ltd., 114,795; Harold Sutherland Construction, 58,320; Swansea Computer Specialists Ltd., 145,262;

TCG Materials Ltd., 345,763; TEC Partners Ltd., 187,168; Tacel Ltd., 53,961; G. Tackaberry and Sons, 62,919; Tarcon Ltd., 51,024; G. Tari Ltd., 5,922,577; Tarma-Seal Construction Inc., 122,748; Taylor Moving and Storage Ltd., 71,762; Technisonic Industries Ltd., 74,571; Teck Northern Roads Ltd., 250,252; Telecompute Integrated Systems Inc., 63,937; Terra Surveys Ltd., 68,815; Terraspec Geotechnical Engineering, 251,087; Terraspec Soils Investigations, 90,525; Paul Theil Assoc., 57,077; B. Thomas Bulldozing Inc., 58,321; Thoms and Currie In Trust, 185,693; Thorold Hydro, 262,880; Thrifty Canada Ltd., 60,000; City of Thunder Bay, 488,170; Thunder Bay Communications, 61,105; Thunder Bay Hydro, 288,698; Tilden Rent-A-Car Service Ltd., 87,241; Gilford R. Tilson, 52,491; Time Computer Products, 175,624; City of Timmins, 1,366,216; Timms Haulage, 63,964; Toledo Scale Canada Ltd., 62,842; R.W. Tomlinson Ltd., 2,760,725; Carl Tompkins Haulage and Excavating Ltd., 54,195; Paul Toohey, 75,886; Topping Electronics Ltd., 219,277; Torbridge Construction Ltd., 108,781; Toronto Dominion Bank, 264,180; Total Traffic Services Inc., 60,455; Clara Toth, 45,305; Totten Sims Hubicki Assoc., 2,989,835; Towland (London) 1970 Ltd., 1,765,264; Towland-Hewitson Construction Ltd., 8,704,059; Trans Power, 52,141; Transportation Economics and Management Systems Inc., 67,545; Ross Trask Contracting Ltd., 197,683; Donat Tremblay, 207,865; Triathlon Vehicle Leasing, 239,205; Robert Barrie Tripp In Trust, 720,750; Triton Engineering Services Ltd., 152,127; Trow Consulting Engineers Ltd., 161,178; Trow Geotechnical Ltd., 612,216; George Edward and Lily Margaret Tull, 70,752; Turner's Garage, 75,481; Tyke's Road Preservers Ltd., 177,257; David Tysoski Trucking Ltd., 48,126; Gerry Tysoski, 80,138; Gordon Tysoski and Son, 96,143; K. Tysoski and Sons Ltd., 70,350;

- UMA Engineering Ltd., 1,703,231; Ultramar Canada Inc., 242,539; Underground Service (1983) Ltd., 1,177,774; Union Gas Ltd., 154,337; United Agri Products, 148,590; United Co-Operatives of Ontario, 101,199; United System Solutions Inc., 85,728; Unitel, 55,314; Universal Logging Supplies Co. Ltd., 108,880; Universal Terminals Ltd., 223,985; University of Guelph, 69,186; University of Toronto, 67,599; University of Waterloo, 745,492; University of Western Ontario, 137,539;
- V.B. Sand and Gravel Ltd., 47,147; VCH Excavating, 50,319; VTC Industrial Coating Ltd., 1,955,139; Vaisala Inc., 97,335; Steve Valleau, 47,894; Valley Blades Ltd., 198,230; Valley Heights Mobile Ltd., 52,199; Valley Mill Developments Ltd., 437,900; Valmont Industries Inc., 282,880; Timothy C.R. Vanular, 124,418; City of Vaughan, 44,666; Vaughan Hydro, 470,239; Vector Mapping Inc., 71,205; T.M. Veert, 49,514; Vice and Hunter In Trust, 119,200; L.V. Vickery Ltd., 71,526; Viking-Cives Ltd., 471,981; Claude Villeneuve Co. Ltd., 108,316; Vipco Electronic Inc., 238,254; Vquip Inc., 53,005; Bhanu Ranjan Vyas, 50,704;
- Norman Wade Co. Ltd., 89,477; L. Wadge, 77,667; Wajax Industries Ltd., 184,706; G. Wakely Cartage Ltd., 57,049; George MacBraire Walker, 233,457; Walmsley Bros Ltd., 1,048,894; Dennis Walters Trucking, 56,421; Wanson Lumber Co. (1957) Ltd., 45,632; Jack Warden Fuels Ltd., 91,331; John Warden, 44,709; Wardrop Engineering Consultants, 225,021; Warnock Hersey Professional Services Ltd., 70,441; J. Warren, 46,395; Warren Bitulithic Ltd., 4.079.166; Wasaya Airways Ltd., 241,364; Waterloo North Hydro, 189,998; Waterloo-Guelph Airport Commission, 261,408; Watermaker Inc., 101,609; Waycon International Trucks Ltd., 47.177; Webequie Indian Band, 53.776; Weber Industrial Supply Co., 77.423; Weinman Electric Ltd., 979,739; Percy Welk and Sons Ltd., 66,150; Welland Hydro, 85,089; Wellington Disposal Co., 180,401; Wesco, 166,117; West End Motors (Huntsville) Ltd., 60,461; West End Motors Inc., 124,559; West Mont Leisure Homes Ltd., 72,513; West Parry Sound Board of Education, 46,098; Westburne Electric Supply, 69,995; Westburne Supply Ontario, 81,843; Western Signs and Line Painting Ltd., 110,487; Western Star Trucks Toronto, 86,376; Weston Produce Realty Holdings Inc., 847,555; Whalen Sand and Gravel, 91,612; Eric Whalley Construction Ltd., 82,396; Wharncliffe Plymouth Chrysler Ltd., 122,008; Town of Whitby, 99,979; Town of Whitchurch-Stouffville, 79,934; White's Trucking, 278,122; Alta Mary Whitfield, 47,740; Jacques Whitford Ltd., 121,962; Wilco Landscape Contractors Ltd., 63,638; Gary Wild Roofing and Siding, 57,389; William Wadge, 142,756; William Wragg, 89,665; Donald H. Wills, 279,301; D.M. Wills Associates Ltd., 406,716; Silas Wilson, 180,743; Wimpey Minerals Canada, 9,721,175; George Wimpey Canada Ltd., 20,008,948; City of Windsor, 412,019; Windsor PUC, 83,474; Winkler Filion and Wakely, 398,721; Winslow-Gerolamy Motors Ltd., 69,210; R.E. Winter Associates Ltd., 1,072,806; John Wlad and Sons Construction Ltd., 81,069; William A. Wolfe, 115,892; Kwong Keung and Yuk Shi Wong. 238,005; Wood-Land Tractor Inc., 265,432; Woodbine Truck Centre Ltd., 124,892; Woodbury Trucking, 55,372; Woodgreen Homes and Trailers Ltd., 53,949; Woodstock City Fire Department, 801,825; World Weatherwatch, 174,289; Wraymar Construction and Rental Sales Ltd., 155,812; John W. Wren Construction Ltd., 44,446; Wyllie and Ufnal Consultants Ltd., 1,106,165; John Wynen, 71,439;

Xerox Canada Ltd., 761,157;

Yarzab Brothers Ltd., 115,669; Regional Municipality of York, 2,138,898; J.K. Young Ltd., 179,529; Yundt Brothers Construction Ltd., 1,037,907;

Emilio Fauto and Marie Angela Zannuti, 84,042; Zurek Construction Ltd., 49,917;

3M Canada Inc., 710,944; 383932 Ontario Ltd., 203,050; 588065 Ontario Ltd., 86,617; 651970 Ontario Ltd., 218,762; 695777 Ontario Inc., 344,258; 710011 Ontario Ltd., 163,136; 733559 Ontario Inc., 144,761; 763924 Ontario Ltd., 152,381; 814036 Ontario Ltd., 51,925; 997235 Ontario Ltd., 50,761;

Accounts under \$44,000-90,965,550.

Grants, Subsidies, etc. (\$1,382,477,375):

Grants (\$1,012,750):

Canadian Council of Motor Transportation Administrators, 154,968; Ontario Good Roads Association, 189,800; Transportation Association of Canada, 301,683; Accounts under \$109,000—366,299.

Toronto Area Transit Operating Authority (\$153,900,000): GO Transit, 153,900,000.

Subsidies—Counties (\$103,857,421):

Brant, 1,886,300; Bruce, 3,589,000; Dufferin, 1,145,600; Elgin, 6,276,800; Essex, 2,781,300; Frontenac, 2,991,800; Grey, 5,858,300; Haliburton, 2,998,000; Hamilton-Wentworth, 1,914,300; Hastings, 4,605,000; Huron, 4,800,100; Kent, 4,046,800; Lambton, 3,109,400; Lanark, 3,478,500; Leeds and Grenville, 5,453,000; Lennox and Addington, 2,793,100; Middlesex, 5,767,800; Northumberland, 2,160,500; Oxford, 2,975,200; Perth, 2,647,600; Peterborough, 3,796,529; Prescott and Russell, 4,076,300; Prince Edward, 2,551,400; Renfrew, 3,405,200; Simcoe, 4,032,700; Stormont, Dundas and Glengarry, 6,033,200; Victoria, 3,697,192; Wellington, 4,986,500.

Subsidies—Township Roads, Improvement Districts (\$158,028,126):

Adelaide, 152,200; Adjala, 339,200; Admaston, 518,900; Albemarle, 397,000; Aldborough, 803,600; Alfred, 224,100; Alice and Fraser, 441,100; Amabel, 452,300; Amaranth, 650,100; Ameliasburgh, 225,500; Amherst Island, 1,556,100; Anderdon, 217,200; Anson Hindon and Minden, 311,300; Armour, 145,300; Armstrong, 392,000; Arran, 399,800; Artemesia, 499,600; Arthur, 374,800; Ashfield, 986,500; Asphodel, 214,100; Assiginack, 182,700; Athol, 113,700; Atikokan, 229,523; Atwood, 186,300; Augusta, 415,900;

Bagot and Blythfield, 455,800; Baldwin, 138,800; Bangor, Wicklow and McClure, 348,500; Bastard and South Burgess, 325,400; Bathurst, 515,200; Bayham, 363,000; Beckwith, 309,400; Bedford, 305,100; Belmont and Methuen, 263,600; Bentinck, 786,000; Biddulph, 236,200; Black River-Matheson, 1,553,300; Blandford-Blenheim, 699,200; Blanshard, 237,600; Bonfield, 229,400; Bosanquet, 313,800; Brant, 428,300; Brantford, 500,000; Brighton, 221,900; Brock, 1,098,300; Bromley, 353,100; Brooke, 526,500; Brougham, 239,800; Bruce, 554,000; Brudenell and Lyndoch, 301,400; Burford, 443,600; Burleigh and Anstruther, 145,900;

Caldwell, 118,700; Caledonia, 333,400; Calvin, 195,500; Cambridge, 339,000; Camden East, 606,000; Camden, 318,700; Caradoc, 426,300; Carden, 138,700; Carlow, 231,300; Carnarvon, 255,000; Carrick, 554,600; Casey, 172,900; Casimir, Jennings and Appleby, 172,200; Cavan, 314,300; Chamberlain, 170,000; Chandos, 163,700; Chapleau, 142,800; Chapple, 451,000; Charlottenburgh, 598,500; Chatham, 543,500; Chisholm, 350,300; Christie, 239,400; Clarence, 678,000; Clarendon and Miller, 157,500; Colborne, 220,200; Colchester North, 184,100; Colchester South, 257,500; Collingwood, 426,900; Conmee, 211,700; Cornwall, 400,008; Cosby, Mason and Martland, 235,600; Cramahe, 449,200; Culross, 430,200; Cumberland, 1,621,000;

Dack, 205,500; Darling, 267,200; Dawn, 470,700; Delaware, 199,200; Delhi, 1,105,600;
Denbigh, Abinger and Ashby, 320,900; Derby, 239,900; Dorion, 310,300; Douro, 222,000;
Dover, 709,700; Downie, 205,700; Drummond, 394,400; Dummer, 209,800; Dungannon, 143,300; Dunwich, 373,000; Dymond, 312,824; Dysart, Bruton, Clyde, Dudley, Eyre, Guilford, Harburn, Harcourt and Havelock, 679,630;

East Ferris, 765,300; East Garafraxa, 320,200; East Hawkesbury, 425,300; East Luther, 295,500; East Wawanosh, 257,600; East Williams, 328,500; East Zorra-Tavistock, 474,600; Eastnor, 308,800; Edwardsburgh, 332,000; Egremont, 442,400; Ekfrid, 408,700; Elderslie, 449,800; Eldon, 384,500; Elizabethtown, 537,600; Ellice, 276,200; Elma, 402,600; Elzevir and Grimsthorpe, 592,800; Emily, 384,800; Emo, 216,300; Enniskillen,

- 562,800; Ennismore, 273,000; Eramosa, 406,200; Erin, 480,500; Ernestown, 522,354; Essa, 612,300; Euphemia, 441,300; Euphrasia, 481,000; Evanturel, 111,300;
- Faraday, 164,400; Fauquier-Strickland, 319,300; Fenelon, 377,100; Finch, 283,500; Flos, 426,200; Foley, 156,300; Front of Leeds and Landsowne, 239,000; Front of Yonge, 159,500; Fullarton, 213,300;
- Galway and Cavendish, 203,500; Georgian Bay, 136,300; Gillies, 142,100; Glackmeyer, 309,500; Glamorgan, 180,500; Glanbrook, 474,000; Glenelg, 458,500; Goderich, 258,900; Golden, 318,000; Gosfield North, 288,300; Gosfield South, 201,700; Goulbourn, 618,000; Grattan, 226,300; Greenock, 458,800; Grey, 444,900;
- Hagar, 346,700; Hagarty and Richards, 295,200; Haldimand, 597,700; Hallowell, 195,400; Hamilton, 798,300; Harley, 169,500; Harvey, 269,900; Harwich, 676,800; Hay, 285,500; Herschel, 217,200; Hibbert, 344,200; Hilliard, 124,500; Hillier, 194,400; Hilton, 112,800; Himsworth South, 162,000; Hinchinbrooke, 321,200; Holland, 632,300; Hope, 381,300; Hornepayne, 167,100; Horton, 329,900; Howard, 384,500; Howe Island, 156,400; Howick, 561,300; Howland, 258,900; Hullett, 253,800; Humphrey, 179,300; Hungerford, 659,600; Huntingdon, 300,300; Huron, 420,400;

Ignace, 145,500;

Jocelyn, 166,600; Johnson, 182,200;

- Kaladar, Anglesea and Effingham, 203,300; Kearney, 238,300; Kennebec, 326,000; Kenyon, 546,400; Keppel, 403,600; Kerns, 177,800; Kincardine, 648,600; King, 929,700; Kingston, 1,607,894; Kinloss, 379,800; Kitley, 432,100;
- La Vallee, 218,600; Laird, 331,700; Lake of Bays, 385,500; Lanark, 526,000; Lancaster, 383,000; Lavant, Dalhouise and North Sherbrooke, 608,500; Laxton, Digby and Long, 131,600; Limerick, 116,900; Lindsay, 227,000; Lobo, 363,600; Lochiel, 874,000; Logan, 246,000; London, 542,000; Longueuil, 149,100; Loughborough, 328,800;
- MacDonald Meredith Aberdeen Additional, 351,500; Machar, 149,300; Madoc, 450,600; Maidstone, 532,200; Malahide, 400,600; Malden, 117,200; Manitouwadge, 177,639; Manvers, 402,300; Mara, 625,900; Mariposa, 625,900; Marmora and Lake, 363,100; Maryborough, 365,700; Matilda, 484,600; Mattice-Val Cote, 177,100; Mayo, 135,700; McDougall, 117,200; McGarry, 197,800; McGillivray, 413,000; McKellar, 122,100; McKillop, 268,700; McMurrich, 131,600; McNab, 552,900; Medonte, 550,000; Melancthon, 571,200; Mersea, 253,600; Metcalfe, 158,400; Michipicoten, 265,700; Minto, 421,300; Monmouth, 143,100; Mono, 246,400; Montague, 470,100; Monteagle, 301,300; Moonbeam, 276,300; Moore, 508,500; Morley, 190,600; Morington, 279,600; Morris, 349,800; Mosa, 353,700; Mountain, 449,100; Mulmur, 552,600; Murray, 355,600; Muskoka Lakes, 815,500;
- Neebing, 400,800; Nichol, 253,000; Nipissing, 264,500; Norfolk, 1,164,800; Normanby, 530,300; North Burgess, 152,400; North Crosby, 276,200; North Dorchester, 350,200; North Dumfries, 281,600; North Easthope, 268,100; North Elmsley, 122,600; North Fredericksburgh, 151,000; North Plantagenet, 578,100; Norwich, 842,500; Nottawasaga, 747,600;
- O'Connor, 316,100; Olden, 375,500; Oliver, 287,200; Onondaga, 271,000; Opasatika, 146,700; Ops, 433,900; Orford, 334,500; Orillia, 665,200; Oro, 636,500; Osgoode, 1,139,100; Osnabruck, 454,700; Oso, 315,300; Osprey, 528,400; Otonabee, 474,100; Oxford-on-Rideau, 362,600;

- Paipoonge, 251,100; Pakenham, 264,600; Palmerston, North and South Canonto, 186,700; Papineau, 239,000; Peel, 519,600; Pelee, 394,900; Percy, 530,600; Perry, 216,900; Petawawa, 263,900; Pilkington, 250,700; Pittsburgh, 294,600; Plummer Additional, 403,300; Plympton, 560,900; Portland, 422,300; Proton, 610,200; Puslinch, 291,500;
- Radcliffe, 329,500; Raglan, 255,900; Raleigh, 435,000; Ramsay, 463,400; Ratter and Dunnet, 209,600; Rawdon, 580,400; Rear of Leeds and Landsdowne, 273,400; Rear of Yonge and Escott, 147,300; Red Lake, 182,600; Richmond, 355,000; Rideau, 627,500; Rochester, 195,800; Romney, 311,100; Ross, 371,200; Roxborough, 595,600; Russell, 541,300; Ryerson, 141,300;
- St. Edmunds, 155,900; St. Joseph, 263,000; St. Vincent, 329,300; Sandwich South, 327,800; Sarawak, 153,700; Saugeen, 275,700; Scugog, 1,115,041; Sebastopol, 146,500; Seymour, 361,300; Shedden, 335,700; Sheffield, 269,200; Sherwood Jones and Burns, 278,300; Shuniah, 229,600; Sidney, 600,000; Smith, 397,600; Sombra, 543,800; Somerville, 225,900; Sophiasburgh, 141,400; South Algona, 178,500; South Crosby, 281,200; South Dorchester, 155,100; South Dumfries, 217,700; South Easthope, 160,700; South Elmsley, 126,100; South Fredericksburgh, 129,900; South Gower, 116,000; South Plantagenet, 534,400; South-West Oxford, 605,400; Southwold, 406,900; Springer, 125,700; Stafford, 250,100; Stanhope, 518,800; Stanley, 192,900; Stephen, 317,200; Storrington, 326,500; Strong, 260,500; Sullivan, 535,600; Sunnidale, 510,300; Sydenham, 460,900;
- Tarbutt and Tarbutt, 304,400; Tay, 680,900; Tehkummah, 119,300; The Archipelago, 129,800; The Spanish River, 801,900; Thessalon, 246,100; Thurlow, 332,700; Tilbury East, 626,700; Tilbury North, 177,800; Tilbury West, 202,900; Tiny, 779,600; Tosorontio, 293,500; Tuckersmith, 285,800; Tudor and Cashel, 152,000; Turnberry, 294,300; Tyendinaga, 545,100;

Usborne, 318,500; Uxbridge, 1,121,000;

Val-Rita Harty, 199,100; Verulam, 318,200; Vespra, 361,400;

Wainfleet, 590,600; Wallace, 214,100; Warwick, 384,900; Wellesley, 515,500; West Carleton, 1,873,000; West Garafraxa, 341,100; West Hawkesbury, 358,600; West Lincoln, 1,098,900; West Luther, 355,000; West Nissouri, 233,800; West Wawanosh, 302,100; West Williams, 184,300; Westmeath, 447,100; Wilberforce, 448,100; Williamsburgh, 399,300; Wilmot, 534,349; Winchester, 384,700; Wolfe Island, 283,000; Wolford, 174,100; Wollaston, 127,400; Woolwich, 670,342;

Yarmouth, 386,900;

Zone, 241,000; Zorra, 1,014,800;

Accounts under \$109,000—5,129,822.

Subsidies—Indian Reserves (\$2,814,980):

Chippewa of The Thames, 186,800; Garden River, 234,400; Six Nations, 420,500; Tyendinaga, 181,000; Walpole Island First Nation, 202,900; Wikwemikong, 303,000; Accounts under \$109,000—1,286,380.

Transfer Payments—Municipal (\$52,423,211):

Town of Aurora, 166,470; Town of Avlmer, 875,873;

Village of Bancroft, 533,360; City of Barrie, 1,186,736; Town of Belle River, 521,559; Town of Bradford West Gwillimbury, 875,175; City of Brantford, 314,843;

Town of Campbellford, 1,477,794; Town of Carleton Place, 322,955; City of Chatham, 272,262; Town of Cobalt, 1,363,216; Town of Cobourg, 128,824; Town of Cochrane, 998,030; Town of Collingwood, 250,646;

Town of Dresden, 265,528; Town of Dryden, 329,464; Town of Dunnville, 235,362;

Town of Fergus, 175,843;

- Separated Town of Gananoque, 226,004; Town of Geraldton, 1,018,547; Town of Goderich, 132,862; Township of Griffith and Matawatchan, 950,081; City of Guelph, 250,452;
- Town of Haileybury, 158,882; Town of Halton Hills, 140,717; Town of Harriston, 145,159; Village of Hastings, 119,348; Town of Hawkesbury, 207,646; Township of Hornepayne, 238,844; Huronia Airport Commission, 201,954;

Town of Iroquois Falls, 112,045;

Town of Kenora, 398,007; Town of Kingsville, 553,258; Town of Kirkland Lake, 127,507;

- Village of Lakefield, 114,401; Town of Learnington, 1,041,435; City of London, 1,834,804; London Transit, 187,649;
- Village of Madoc, 269,904; Manitoulin East Airport Commission, 116,401; Town of Mattawa, 183,528; Township of McKellar, 339,502; Town of Meaford, 174,190; Village of Merrickville, 151,007; Municipality of Metropolitan Toronto, 1,398,273; Town of Milton, 1,699,156; City of Mississauga, 400,658; Moosonee Development Area Board, 171,500;
- Township of Nakina, 135,459; Town of New Liskeard, 599,147; Town of Newcastle, 395,315; City of North Bay, 350,619;
- Ontario Development Corporation, 563,854; Ontario Urban Transit Association, 201,250; Town of Orangeville, 507,671; City of Orillia, 419,265; City of Ottawa, 157,274; Ottawa-Carleton Regional Transit Commission, 189,703; Regional Municipality of Ottawa-Carleton, 890,968; City of Owen Sound, 240,596;
- Town of Paris, 520,016; Town of Parry Sound, 272,601; Town of Perth, 432,347; City of Peterborough, 833,685; Village of Port Stanley, 126,947; Separated Town of Prescott, 427,961;

Receiver General For Canada, 247,381; Town of Renfrew, 981,744;

- City of St. Thomas, 153,088; City of Sarnia Clearwater, 329,992; Town of Simcoe, 351,978; Town of Sioux Lookout, 140,843; Separated Town of Smiths Falls, 515,963; Village of South River, 662,547; Town of Southampton, 171,354; City of Stratford, 349,926; Town of Sturgeon Falls, 505,211;
- Town of Tillsonburg, 384,248; City of Timmins, 1,776,514; Toronto Buttonville Airport Commission, 2,268,750; Toronto Harbour Commission, 1,307,189; Toronto Transit Commission, 118,219;
- Town of Wallaceburg, 1,267,869; Town of Wasaga Beach, 159,925; Town of Whitby, 215,396; City of Windsor, 3,617,682; City of Woodstock, 379,647;

Accounts under \$109,000-5,895,406.

- Subsidies—Regional Municipalities (\$519,127,494):
 - Durham, 14,611,100; Haldimand Norfolk, 6,722,800; Halton, 4,361,684; Hamilton Wentworth, 38,305,773; Metropolitan Toronto, 289,415,916; Muskoka, 7,872,500; Niagara, 9,554,700; Ottawa-Carleton, 102,966,972; Peel, 9,870,849; Sudbury, 9,945,300; Waterloo, 10,934,800; York, 14,565,100.
- Subsidies—Cities, Towns, Villages, etc. (\$391,313,393):
 - Ajax, 1,981,928; Alexandria, 119,900; Almonte, 196,200; Amherstburg, 325,400; Ancaster, 1,067,400; Arnprior, 302,300; Aurora, 829,235; Aylmer, 161,600;
 - Barrie, 4,682,687; Belle River, 147,200; Belleville, 3,252,636; Blenheim, 187,400; Blind River, 158,700; Bracebridge, 815,325; Bradford West Gwillimbury, 863,000; Brampton, 8,170,971; Brantford, 5,066,590; Brighton, 153,200; Brockville, 1,027,340; Burlington, 7,473,769;
 - Caledon, 2,170,700; Cambridge, 4,831,587; Campbellford, 295,350; Capreol, 200,840; Carleton Place, 324,000; Chatham, 1,443,650; Chesley, 130,000; Clinton, 135,700; Cobourg, 771,373; Cochrane, 245,500; Colborne, 111,900; Coldwater, 186,500; Collingwood, 601,494; Cornwall, 3,493,425;
 - Deep River, 135,200; Deseronto, 109,500; Dryden, 644,012; Dundas, 1,470,100; Dunnville, 613,100; Durham, 122,580;
 - East Gwillimbury, 490,000; East York, 2,605,400; Eganville, 110,400; Elliot Lake, 841,737; Elora, 119,200; Espanola, 344,173; Essex, 214,300; Etobicoke, 8,736,600; Exeter, 157,600;
 - Fergus, 305,800; Flamborough, 1,062,700; Forest, 121,200; Fort Erie, 1,551,430; Fort Frances, 621,620;
 - Gananoque, 320,376; Georgina, 1,712,838; Geraldton, 269,700; Gloucester, 2,523,200; Goderich, 411,100; Gravenhurst, 602,500; Grimsby, 629,800; Guelph, 4,236,756;
 - Haileybury, 475,125; Haldimand, 1,288,100; Halton Hills, 1,591,998; Hamilton, 6,227,600; Hanover, 259,500; Hawkesbury, 297,300; Hearst, 900,700; Huntsville, 1,276,700;
 - Ingersoll, 443,491; Innisfil, 1,061,800; Iroquois Falls, 473,900;
 - Jaffray Melick, 413,276;
 - Kanata, 879,400; Kapuskasing, 1,048,246; Keewatin, 136,318; Kenora, 622,050; Kincardine, 327,400; Kingston, 4,661,423; Kingsville, 196,900; Kirkland Lake, 936,957; Kitchener, 10,051,616;
 - Lakefield, 157,900; LaSalle, 982,985; Leamington, 448,450; Lincoln, 1,117,000; Lindsay, 726,173; Listowel, 212,800; London, 17,404,373;
 - Markham, 7,345,366; Mattawa, 151,000; Meaford, 310,560; Midland, 686,740; Mildmay, 296,224; Milton, 2,316,808; Mississauga, 30,203,791; Mitchell, 143,200; Morrisburg, 141,800; Mount Forest, 162,600;
 - Nanticoke, 1,244,200; Napanee, 201,500; Nepean, 2,897,900; New Liskeard, 403,709; New Tecumseth, 943,200; Newcastle, 2,533,377; Newmarket, 1,589,022; Niagara Falls, 3,535,341; Niagara-on-the-Lake, 852,300; Nickel Centre, 797,545; North Bay, 4,480,457; North York, 11,549,500;

- Oakville, 13,799,698; Onaping Falls, 295,950; Orangeville, 564,341; Orillia, 1,619,789; Oshawa, 5,901,158; Ottawa, 8,338,100; Owen Sound, 1,363,632;
- Paris, 264,060; Parkhilll, 110,900; Parry Sound, 352,100; Pelham, 621,800; Pembroke, 976,218; Penetanguishene, 403,200; Perth, 245,500; Petawawa, 163,900; Peterborough, 3,725,445; Petrolia, 288,100; Pickering, 3,436,690; Picton, 163,100; Point Edward, 181,391; Port Colborne, 1,042,200; Port Elgin, 347,400; Port Hope, 677,307; Port McNicoll, 121,000; Powassan, 159,800; Prescott, 178,500;
- Rayside Balfour, 653,564; Renfrew, 351,155; Richmond Hill, 2,957,806; Ridgetown, 137,400; Rockcliffe Park, 139,200; Rockland, 290,900;
- St. Catharines, 6,617,468; St. Marys, 337,310; St. Thomas, 1,692,107; Sarnia-Clearwater, 3,613,800; Sault Ste. Marie, 5,335,283; Scarborough, 11,123,600; Seaforth, 126,000; Simcoe, 754,800; Sioux Lookout, 161,900; Smiths Falls, 490,700; Smooth Rock Falls, 256,200; Southampton, 264,500; Stayner, 158,700; Stoney Creek, 1,086,400; Stratford, 2,127,678; Strathroy, 331,300; Sturgeon Falls, 288,400; Sudbury, 7,197,062; Sundridge, 195,200;
- Tecumseh, 422,000; Thornbury, 113,800; Thorold, 620,957; Thunder Bay, 8,773,083; Tilbury, 159,700; Tillsonburg, 528,800; Timmins, 3,330,913; Toronto, 34,763,100; Trenton, 593,200;

Valley East, 834,801; Vanier, 454,700; Vaughan, 4,043,302;

Walden, 1,164,986; Walkerton, 248,200; Wallaceburg, 480,985; Wasaga Beach, 520,200;
Waterloo, 2,494,679; Watford, 111,100; Welland, 1,467,443; Westminster, 360,900;
Whitby, 3,020,564; Whitchurch-Stouffville, 521,700; Wiarton, 189,470; Winchester, 145,400; Windsor, 12,562,840; Wingham, 158,727; Woodstock, 1,441,563;

York, 3,265,300;

Accounts under \$109,000—6,077,925.

Less: Recoveries from Other Ministries/Agencies (\$183,154,917):

Agriculture and Food, 119,644; Cabinet Office, 102,630; Community and Social Services, 53,441; Correctional Services, 54,090; Energy, 82,092; Environment, 1,347,414; Government Services, 1,181,601; Health, 73,710; Industry, Trade and Technology, 56,404; Management Board, 463,537; Municipal Affairs, 46,163; Natural Resources, 715,420; Northern Development and Mines, 129,832,764; Office of the Premier, 99,024; Solicitor General, 275,845; Tourism and Recreation, 195,479; Human Resources Secretariat, 309,279; Accounts under \$44,000—48,164,380.

Statutory (\$40,963)


Minister's Salary (\$31,749)

Parliamentary Assistant's Salary (\$9,214)

W. Ferguson	September 23, 1992 to Marc	h 10, 1993	4,528
G. Dadamo			

Summary of Expenditure

Total Expenditure, Ministry of Transportation		\$2,575,268,003
Statutory		2,575,227,040 40,963
Other Payments	2,085,716,288	
Travelling Expenses	17,378,718	
Employee Benefits	83,839,372	
Salaries and Wages	388,292,662	
Voted		



MINISTRY OF TREASURY AND ECONOMICS

Hon. Floyd Laughren, Minister Hon. Brad Ward, Minister

DETAILS OF EXPENDITURE

Voted

Salaries and Wages (\$29,873,548)

Temporary Help Services (\$307,224):

Management Board Secretariat, 116,516; Shannon, 70,908; Accounts under \$44,000—119,800.

Payments to Other Ministries/Agencies (\$1,085,353):

Community and Social Services, 232,188; Energy, 69,392; Financial Institutions, 63,335; Housing, 168,282; Industry, Trade and Technology, 90,371; Office of the Premier, 67,018; Skills Development, 74,550; Metro Toronto Housing Authority, 59,258; Accounts under \$44,000—260,959.

Less: Recoveries from Other Ministries/Agencies (\$1,141,228):

Citizenship, 85,991; Community and Social Services, 49,679; Financial Institutions, 92,136; Industry, Trade and Technology, 190,519; Management Board Secretariat, 201,856; Natural Resources, 65,300; Revenue, 64,434; Skills Development, 110,891; Tourism and Recreation, 118,724; Accounts under \$44,000—161,698.

Employee Benefits (\$4,553,639)

Payments for: Canada Pension Plan, 382,392; Group Life Insurance, 63,229; Long Term Income Protection, 190,714; Employer Health Tax, 596,559; Supplementary Health and Hospital Plan, 170,988; Dental Plan, 180,992; Public Service Pension Fund, 1,262,463; Unfunded Liability—Public Service Pension Fund, 599,191; Unemployment Insurance, 772,306.

Other Benefits: Maternity Leave Allowances, 88,963; Severance Pay, 137,886; Accounts under \$44,000—38,403.

Workers' Compensation Board, 34,831.

Payments to Other Ministries (\$237,405):

Community and Social Services, 48,968; Government Services, 53,299; Accounts under \$44,000—135,138.

Less: Recoveries from Other Ministries (\$202,683):

Accounts under \$44,000-202,683.

Travelling Expenses (\$326,267)

Hon. F. Laughren, 30,383; Hon. B. Ward, 675; E. Clitheroe, 13,425; J. Kaufman, 2,781; P. Clark, 10,618; H. De Koven, 8,781; S. Dorey, 10,258; S. Giampietri, 8,870; G. Lafreniere, 13,820; G. Mayman, 10,091; R. Shillington, 11,266; L. Thompson, 28,007; Accounts under \$8,000—177,292.

Other Payments (\$22,859,714)

Materials, Supplies, etc. (\$19,402,257):

Allseating Corp., 91,881; Canada Post Corp., 159,532; Cole Sherman and Associated Ltd.,49,464; Compugen Systems Ltd., 102,872; Concept System Supplies, 93,826; Conference Board of

MINISTRY OF TREASURY AND ECONOMICS --- Continued

Canada, 113,822; Crowntek Business Centres Inc., 49,971; Data Resources, 72,130; Ecom Systems Ltd., 88,111: Entré Computer Centre, 165,096; Ernst and Young, 112,481; Faxon/ Serials Management Systems Canada, 47,789; G.B. Catering Ltd., 61,899; Goodwill Vezina French Services Ltd., 75,930; Gordon J. Homer Inc., 88,124; Howarth and Smith Typesetting and Printing Ltd., 141,863; IBM Canada Ltd., 80,553; Interware Systems Inc., 430,622; ISM Library Information Services Ltd., 44,217; Knoll North America Corp., 316,980; M. Townson. 83,885; Microbest Computers Inc., 105,230; Ministries: Attorney General, 599,847; Government Services, 2,220,559; Management Board Secretariat, 70,458; Natural Resources, 6,405,004; Northern Development and Mines, 2,019,422; Solicitor General, 235.478: Tourism and Recreation, 88.053; Pearson and Assoc, Inc., 45.000; Peat Marwick Thorne, 59,875; Public Good, 94,692; R.F. Hains and Assoc., 52,000; Receiver General for Canada, 404,165; Ronen Systems Ltd., 54,802; Ross Clair, 353,998; Savin Canada Inc., 78,134; Sutton Place Hotel, 53,599; Synerfax Inc., 106,190; Telecom Computer Products, 49,761; Telecompute Integrated Systems Inc., 63,995; Toshiba of Canada Ltd., 71,925; Treasury Services Corp., 98,517; University of Toronto, 113,466; University of Waterloo. 260,381; Webcom Ltd., 148,664; Wilfrid Laurier University, 142,827; Xerox Canada Inc., 703,353; Accounts under \$44,000-3,310.895.

Less: Recoveries from Other Ministries (\$1,079,081):

Energy, 48,430; Industry, Trade and Technology, 65,764; Management Board Secretariat, 487,628; Transportation, 308,000; Accounts under \$44,000—169,259.

Grants, Subsidies, etc. (\$3,457,457):

Other (\$3,457,457):

Conference Board of Canada, 148,500; Corp. of the City of Sault Ste. Marie, 1,281,000; Ministry of Tourism and Recreation, 1,346,000; Ontario Development Corporation, 167,773; Town of Flamborough, 400,000; Accounts under \$109,000—114,184.

Statutory (\$5,293,046,828)

Minister's Salary (\$34,239)

Hon. F. Laughren	April 1, 1992 to March 31, 1993	31,749
Hon. B. Ward	February 3, 1993 to March 31, 1993	2,490

Parliamentary Assistant's Salary (\$10,775)

S. Owens	February 24, 1993 to March 31, 1993	967
K. Sutherland	February 24, 1993 to March 31, 1993	967
	February 3, 1993 to February 23, 1993	
P. Johnson	September 23, 1992 to February 23, 1993	4,155
D. Christopherson	April 1, 1992 to September 22, 1992	4,686

Interest and Other Expenses on Provincial Debt (\$5,293,001,814)

Interest on Ontario Securities

Public Issues

Provincial Issues to Public	 1,402,775,501	
Discount on Treasury Bills	 221,217,104	1,623,992,605

Non Public Issues

Canada Pension Plan Investment Fund	1,497,435,328
Teachers' Pension Fund	1,734,627,245
Public Service Pension Fund	347,268,300

MINISTRY OF TREASURY AND ECONOMICS — Continued

Ontario Municipal Employees Retirement Fund	117,250,593	
Canada Mortgage and Housing Corporation	25,646,765	
Federal-Provincial Winter Capital Works	1,448,845	
The Municipal Works Assistance Act	287,001	
Federal-Provincial Employment Loans	256,048	
Federal-Provincial Special Development Loans	16,217	3,724,236,342
· · ·		
Interest on The Province of Ontario Savings Office Deposits		127,108,833
Other Interest, Exchange, Discount and Commission:		
Loan Flotation:		
Underwriting Commission on issue of Debentures	62,140,827	
Discount and Premiums on issue of Debentures	61,506,541	
Underwriting expenses	2,769,976	
Other Expenditures	6,340,515	
Interest on the Provincial Judges Pension Fund	10,141,444	
Interest on the Legislative Assembly Retirement	, ,	
Allowances Account	5,721,134	
Interest on the Superannuation Adjustment Fund—Ryerson	1,602,124	
Interest on the Deputy Ministers' Supplementary		
Benefit Account	1,640,747	
The Pits and Quarries Control Fund	2,578,297	
Motor Vehicle Accident Claims Fund	2,110,500	
Ministry of the Environment Sinking Fund for		
Recovery of Cost of Capital Assets	1,374,703	
Ministry of the Environment Reserve Fund for		
Renewal, Replacement and Contingencies	1,363,514	
Personal Property Security Assurance Fund	591,004	
The Fund for Milk and Cream Producers	161,314	
Bequests and Scholarships	124,660	
Terry Fox Research Fund	83,487	
Waste Well Disposal Security Fund	51,614	
Financial Assurance Trust Fund—		
Environmental Protection Act	40,345	
Queen Elizabeth II Ontario Scholarship Fund	23,267	
Assurance Fund—Land Titles Office	7,500	
Ontario Agricultural Museum Trust Fund	5,672	
Waste Disposal Sites Trust Fund	5,415	
Ontario Police College Library Trust Fund	369	
Ontario Heritage Foundation	76	
Banking service charges	3,803,731	
Interest on Interim Gross Revenue Plan	1,203,925	
Interest on bank overdraft	998,157	
Public Debt administration costs	512,723	
General administrative expenses	15,159	
Bank commission	1,208	
Foreign exchange	(15,286,743)	
Swaption premium	(7,000,000)	
Foreign exchange option premium	(301,550)	450 600 755
Write-off of Olympia and York investment	14,891,100	159,222,755
		5,634,560,535
Less: Interest and Other Investment Income		
Tomporant investments and marketable acquities	204 725 206	

16,899,068

Agencies of the Government of Ontario

MINISTRY OF TREASURY AND ECONOMICS — Concluded

Investment in Water Treatment and Waste Control facilities Loans to Local Governments	10,823,516 18,523,444	244 550 704
Other	577,297	341,558,721
		5,293,001,814
,		

Summary of Expenditure

Total Expenditure, Ministry of Treasury and Economics	\$5,350,659,996
Statutory	57,613,168 5,293,046,828
Other Payments	
Travelling Expenses	
Employee Benefits	
Salaries and Wages	
Voted	

OFFICE RESPONSIBLE FOR WOMEN'S ISSUES

Hon. Marion Boyd, Minister

DETAILS OF EXPENDITURE

Voted

Salaries and Wages (\$7,482,912)

Temporary Help Services (\$109,194): Accounts under \$42,000—109,194.

Employee Benefits (\$1,100,354)

Payments for: Canada Pension Plan, 71,531; Group Life Insurance, 10,588; Long Term Income Protection, 41,582; Employer Health Tax, 103,279; Supplementary Health and Hospital Plan, 29,103; Dental Plan, 29,085; Public Service Pension Fund, 206,257; Unfunded Liability—Public Service Pension Fund, 90,343; Unemployment Insurance, 143,754; Accounts under \$44,000—339.

Other Benefits: Maternity Leave Allowances, 16,656.

Payments to Other Ministries (\$419,893): Accounts under \$44,000—419,893.

Less: Recoveries from Other Ministries (\$62,056): Accounts under \$44,000—62,056.

Travelling Expenses (\$112,100)

Hon. M. Boyd, 2,642; Accounts under \$8,000—109,458.

Other Payments (\$15,076,519)

Materials, Supplies, etc. (\$6,703,151):

Anderson Advertising, 141,559; Dynasoft, 51,500; Ethnic Ad Inc., 59,030; First Choice Automation, 142,650; Maracle Press, Ltd., 66,811; Media Buying Services Ltd., 836,447; Ministries: Attorney General, 738,716; Citizenship, 285,737; Correctional Services, 115,164; Community and Social Services, 651,376; Education, 314,770; Francophone Affairs, 65,398; Health, 304,818; Government Services, 256,729; Solicitor General, 774,689; The Printing Office, 60,426; University Copy, 47,567; Westmount Research Consultants, 56,255; Accounts under \$44,000—1,733,509.

Grants, Subsidies, etc. (\$8,373,368):

Ministries: Attorney General, 210,000; Citizenship, 1,150,199; Colleges and Universities, 497,539; Community and Social Services, 658,203; Correctional Services, 764,511; Disability Issues, 250,000; Education, 1,325,880; Francophone Affairs, 200,000; Health, 1,010,151; Northern Development and Mines, 461,000; Solicitor General, 361,675; Accounts under \$109,000—1,484,210.

OFFICE RESPONSIBLE FOR WOMEN'S ISSUES - Concluded

Statutory (\$Nil)

Minister's Salary (\$Nil)

Hon. Marion Boyd April 1, 1992 to March 31, 1993	Nil
Summary of Expenditure	
Voted	
Salaries and Wages	7,482,912
Employee Benefits	1,100,354
Travelling Expenses	112,100
Other Payments	15,076,519
Total Expenditure, Office Responsible for Women's Issues	\$23,771,885