# MINISTRY OF AGRICULTURE AND FOOD

#### Hon. Elmer Buchanan, Minister

#### DETAILS OF EXPENDITURE

Voted

#### Salaries and Wages (\$99,786,639)

Temporary Help Services (\$767,001):

County of Huron, 49,389; DGS Information Consultants, 54,865; Management Board, 169,445; The People Bank, 71,761; Pinstripe Personnel Inc., 115,934; Accounts under \$44,000-305,607.

Less: Recoveries from Other Ministries/Agencies (\$654,913): Environment, 220,726; Management Board, 434,187.

## Employee Benefits (\$18,667,381)

Payments for: Canada Pension Plan, 1,521,714; Group Life Insurance, 187,023; Long Term Income Protection, 884,454; Employer Health Tax, 1,945,250; Supplementary Health and Hospital Plan, 765,097; Dental Plan, 643,115; Public Service Pension Fund, 6,284,737; Unfunded Liability— Public Service Pension Fund, 2,328,832; Unemployment Insurance, 2,842,379.

Other Benefits: Maternity Leave Allowances, 234,399; Attendance Gratuities, 117,217; Severance Pay, 471,973; Voluntary Exit Options, 7,816.

Workers' Compensation Board, 394,295.

Payments to Other Ministries (\$150,867): Accounts under \$44,000—150,867.

Less: Recoveries from Other Ministries (\$111,787): Accounts under \$44,000—111,787.

#### Travelling Expenses (\$4,774,052)

Hon. Elmer Buchanan, 6,290; P. Hayes, 2,023; P. Klopp, 718; R. Burak, 7,358; D.K. Alles, 8,304; J.L. Anderson, 9,420; D. Beattie, 14,317; B.T. Bell, 18,611; D.K. Blakely, 8,053; P.K. Blay, 31,531; R. Brown, 9,824; D. Busher, 10,996; R.J. Butts, 8,280; K.D. Cameron, 9,913; R.T. Chorney, 29,116; J. Curtis, 11,199; J.R. Dalrymple, 10,948; L.L. Davies, 9,487; E.J. Dickson, 8,427; A. Donohoe, 10,193; W.G. Draper, 8,674; R. Duckworth, 16,654; C.R. Dukelow, 11,909; F.C. Eady, 8,559; G.F. Eagland, 8,099; A.W. Forsyth, 9,033; R. Fortin, 8,170; J.J. Gardner, 8,863; C.L. Goubau, 8,473; D. Gray, 12,184; K.J. Grier, 9,336; J.J. Hagarty, 8,712; A. Hankinson, 8,379; F.R. Hayward, 64,644; J.N. Henry, 12,941; N.W. Hoag, 11,979; D.G. Hope, 8,186; C. Horbasz, 9,294; G.A. Howlett, 12,572; C. Jacobs, 12,169; J.P. Johnson, 8,699; A.P. Jory, 9,680; I.J. Kennedy, 10,040; K. Knox, 10,638; W.A. Lawson, 8,983; M.K. Loh, 12,474; D. Mark, 8,247; S. Matura, 11,436; K.A. McEwen, 9,450; R.M. McKenzie, 10,042; T. McQuail, 11,511; J.C. Nixon, 8,384; H. Olechowski, 10,357; J. O'Toole, 11,181; M. Payne, 8,634; R.E. Pellett, 14,587; P.J. Prochazka, 34,332; R. Quinton, 9,146; J.K. Reesor, 8,120; J.C. Rennie, 9,794; G.B. Richards, 12,972; L.P. Roozen, 11,135; P.E. Rzadki, 15,278; J.R. Sandever, 12,147; B. Seguin, 24,836; R. St. Amant, 8,876; A.J. Stampfer, 15,248; E.J. Tomecek, 8,276; J.R. Uyenaka, 10,592; L.H.M. Vasarais, 10,193; A. Wells, 8,807; F. Wind, 8,230; W. Wolman, 8,507; Accounts under \$8,000-3,909,382.

## Other Payments (\$461,684,187)

Materials, Supplies, etc. (\$70,054,717):

ABM Research Ltd., 82,125; Active Scale Manufacturing Inc., 44,648; Advocate Placement Ltd., 65,373; Agri-Urban Design Build Contractors, 148,727; D. Albin, 77,883; Allseating Corporation, 57,911; Ampol Data Systems, 77,855; Analytical Technical Services, 67,268; Andaman Construction Ltd., 202,120; Ansco Systems Inc., 181,158; Antares Electronics Inc., 104,647; Aquafarms Canada Limited, 136,236; Arfin, Allen and Associates Inc., 47,934; Arie Shenkar and Associates Inc., 91,698; Arsene Charlebois Construction Ltd., 213,206; Bank of Montreal, 101,203; Baxter Corporation, 130,911; B. Bedard, 121,931; Bell Canada, 1,689,858; Bit-Byte Nibbling Consultants Inc., 53,862; Blue Jay Sprinkler Systems Inc., 47,270; Bozell Palmer Bonner Inc., 177,491; A. Brandenburg, 51,085; D. Broome, 64,303; C. and A. Brown, 53,030; Brunswick Graphics Inc., 84,826; Buntin Reid Paper, 58,792; Cable Assembly Systems Ltd., 82,656; Caledon Laboratories Ltd., 64,797; G. and B. Campbell, 66,386; Canada Post Corporation, 558.077: Canadian Corps of Commissionaires, 99.954: Carleton Roman Catholic School Board, 46,612; R. and S. Carr, 50,946; G. Carriere, 121,094; Cascade Truck Bodies, 54,066; Centaur Systems Inc., 83,044; CGV Builders Co. Limited, 786,181; CM Inc., 924,374; Cole Business Furniture, 52,201; The College Inn, 49,466; Commission Hydro Electrique D'Alfred, 91,194; Compugen Systems Ltd.. 739,289; Computer Corporation of America, 120,371; L. Conliffe, 45,386; Contractors Network Corporation, 180,565; Coulter Electronics of Canada Ltd., 106,370; Crawford and Green Inc., 77,400; Creative Premises Ltd., 76,079; Crowntek Business Centres Inc., 185,173; R. Cullen, 48,915; Dale Intermediaries Ltd., 51,231; Datacon Canada, 61,468; Data Distribution Services Inc., 94,246; Datalist, 51,020; Data Technologies Inc., 440,399; D.K. Hill and Company Ltd., 55,781; De Jong Brothers Limited, 82,887; Dekko Computer Solutions, 50,615; G and A Delanghe, 71,831; The Delta Meadowvale Inn, 49,495; Delta Web Graphics, 64,503; Dewar Electric, 207,090; DGS Information Consultants, 97,215; Di Associates Inc., 357,895; R. Dick, 64,867; Domco Food Services Limited, 105,763; Dun and Bradstreet Software Services (Canada) No. 2 Ltd., 164,109; Ecologistics Limited, 66,352; N. Edger, 80,590; W.J. English, 51,051; Ernst and Young Inc., 68.824; Evanowich Computer Consultants, 78.965; N. and E. Fairles, 60.201; Farm Safety Association Inc., 80,328; R. Fenn, 45,096; Financial Systems Implementations Inc., 84,921; Fisher Scientific Limited, 219,915; R. Fitzpatrick, 47,711; H. Fraser, 51,357; Frey Brothers Ltd., 293,720; Garvey Construction Limited, 138,596; G.B. Cox Architect, 45,800; Gestetner Inc., 136,092; G.H. Communications Seaway, 71,518; Gilroy Quinney Associates Inc., 99,900; B.J. Goodal, 70,530; Graham Edwards and Associates Ltd., 65,160; Grand and Toy Limited, 228,885; C. M. and I. Grant, 62,584; Grant Development Corp., 615,928; Gray Hawk (1991) Co. Ltd., 374,206; Green Valley Farms Inc., 105,085; Grid Systems Canada Inc., 78,572; D. and K. Hall, 46,638; C. and C. Hay, 47,784; Hege Equipment, Inc., 57,706; Hewlett Packard (Canada) Ltd., 714,460; High Quality Computer Services Inc., 93,930; H.I.R.A. General Contractors Limited, 98,284; Hitner Starr Associates, 58,204; D. Hodgins, 60,667; Holiday Inn, 62,633; The Huron Lawnmaster, 48,569; Idexx Laboratories Inc., 67,604; Information Systems Management Corp., 3,556,794; Inter-City Papers, 130,577; Inter-City Welding Supplies Co. Ltd., 93,899; Intervet Canada Inc., 63,633; W. Irwin, 50,765; JLS Solutions, 69,637; Johns Scientific Inc., 119,003; Kodak Canada Inc., 46,791; Kratos Analytical Canada Inc., 292,014; Lapointe Drainage Ltd., 68,785; P. Lawson Travel, 317,467; Leroux Security 608507 Ontario Inc., 65,916; E.G. Lewin, 79,658; Lincoln County Board of Education, 81,287; Listowel Feed Mill (1988) Ltd., 113,678; L and L Systems Ltd., 48,850; Logical Access, 147,855; M.K. Loh, 49,095; Lord Farms, 54,188; MacPherson, Swire and Associate, 106,120; Magna Informatics, 298,345; Maple Engineering and Construction Canada Ltd., 255,323; Maple Grove (Kemptville) Limited, 80,198; Maracle Press Limited, 99,800; J. Mardlin, 55,848; Marion's Contract Cleaning, 59,450; Masterfeeds-Stratford, 63,170; Matthews Ingham and Lake Inc., 81,170; McCaustlin Installations Inc., 72,590; L. McClure, 99,230; B. McCulloch, 123,229; Media Buying Services Limited, 3,112,028; Mercury Press Printing, 106,289; M-G Construction (Fergus) Ltd., 673,134; M.I. Computer Resources, 48,699; R. Millard, 55,261; Milton Hydro Electric Commission, 64,986; Ministries: Attorney General, 729,742; Environment, 80,756; Government Services, 5,345,765; Industry, Trade and Technology, 1,811,660; Management Board, 164,040; Mitel Corporation, 80,526; Morris

10

Graphics Limited, 104,357; W. and S. Nahrgang, 68,020; Neucom Management Systems Inc., 77,544; Northern Telephone Limited, 53,315; C. Norton for Carpentry Contracting Ltd., 52,558; Nurnbergmesse GMBH., 52,765; Nutritional Management Services Ltd., 220,474; D. and M. Orton, 54,846; Ontario Hydro, 63,049; Ontario Milk Marketing Board, 72,141; Osburn Cotnam Belair, 55,000: Osler, Hoskin and Harcourt, 279,320: Oxford County Board of Education. 64,414; L.W. Paling, 66,769; Perma Printing Services Ltd., 48,594; Petro-Canada, 63,919; Phoenix Information Systems Ltd., 329,391; Pitney Bowes, 146,316; P.J. Ward Associates Ltd., 147,450; Plantagenet Printing, 79,453; G. and M. Poel, 47,000; Polaris Consulting Services, 138,919; Postage By Phone, 174,925; F. Pregent and Sons Inc., 86,164; Professional Computer Consultants Group Ltd., 112,077; The Professional Testers Group Inc., 190,965; Purolator Courier Ltd., 299,723; Queen's University, 73,558; R.A. Free and Associates Inc., 127,975; Ralston Purina Canada Inc., 444,508; RBW Graphics, 64,261; Receiver General for Canada, 71,133; Reed and Stenhouse Insurance, 93,992; Reff Incorporated, 594.906; Regal Constellation Hotel, 47.238; A. Rivest, 57.949; J. Rosenfeld, 67,631; P.A. Roy Insurance Brokers Inc., 64,088; Sales and Merchandising Group, 555,065; Shell Canada Products Ltd., 169,836; Silverside Computer Systems Inc., 73,768; Sittler Excavating Ltd., 84,188; SMW Advertising Ltd., 459,212; L. Soetemans, 65,484; Softtech, 62,531: S and S Consultants Inc., 69,431: The Swail Group Inc., 68,391: Swiss Print and Graphics Limited, 82,109; Systematix, 90,217; C. Sytsma, 56,621; Telecompute Integrated Systems Inc., 233,484; Thermo Jarrel Ash (Canada) Ltd., 93,611; J. Timmermans, 67,928; Triathlon Vehicle Leasing, 1,167,647; Tri-Graphic Printing Ottawa Limited, 47,870; Tri-Plan Inc., 162,100: United Co-operatives of Ontario, 139,454: University of Guelph, 731,980: D. Unruh, 67,971; Upper Canada Janitorial Contractors, 105,430; O. and M. Vandewynckel, 53,503; M. Van Gassen, 76,220; G. and R. Vansteelandt, 55,545; E. and L. Van Trigt, 62,552; Varian Canada Inc., 181,396; M. Virag, 48,525; Vorvis, Anderson, Gray, Armstrong and Vorvis, in Trust, 388,500; VS Services Ltd., 89,405; VWR Scientific Inc., 121,691; Walker, Wright, Young Associates Ltd., 581,744; C. and L. Walkom, 75,292; P. Walsh, 76,288; Waterloo County Board of Education, 72,073; C.J. Watson, 155,754; WCM Consultants, 60,000; Weiland Ford Sales Ltd., 53,118; Westbrook Greenhouse Systems Ltd., 150,991; Westhoek Construction Limited, 117,652; J. Whitley, 102,491; Working World Training Centre, 61,279; Xerox Canada Ltd., 821,020; Accounts under \$44,000-22,898,710.

Less: Recoveries from Other Ministries/Agencies (\$570,046):

Francophone Affairs, 46,575; Government Services, 206,628; Labour, 48,423; Treasury and Economics, 72,643; Accounts under \$44,000—195,777.

Grants, Subsidies, etc. (\$391,629,470):

Operating Grants re: Agricultural and Rural Services (\$260,681,518):

Farm Tax Rebate Program (\$158,560,103):

Cold Springs Farm Ltd., 168,460; Accounts under \$109,000-158,391,643.

Farm Interest Assistance Program (\$58,963,997): Accounts under \$109,000—58,963,997.

Farm Start Program (\$11,385,799): Accounts under \$109,000—11,385,799.

Beginning Farmers' Assistance Program (\$2,280,335): Accounts under \$109,000-2,280,335.

Operating Loan Guarantees Program (\$304,196): Royal Bank of Canada, 123,499; Accounts under \$109,000—180,697.

Wolf, Bear and Hunter Damage Compensation Payments (\$736,252): Accounts under \$109,000-736,252.

Ontario Junior Farmer Establishment Loan Corporation (\$263,557): Accounts under \$109,000—263,557.

Rabies Indemnities (\$167,896): Accounts under \$109,000—167,896.

Grants and Subsidies re: Livestock (\$176,800): Accounts under \$109,000—176,800.

Family Farm Interest Rate Reduction Program (\$89,823): Accounts under \$109,000—89,823.

Grants for Guaranteed Bank Loans to Farmers and Interest Payments re: Commercial Disaster Relief Program (\$15,269): Accounts under \$109,000-15,269.

Grants to Municipalities in Lieu of Taxes (\$48,075): Accounts under \$109,000-48,075.

Grants re: Land Stewardship II Program (\$8,275,597): Ontario Soil and Crop Improvement Association, 1,204,800; Accounts under \$109,000-7,070,797.

Grants to the Ontario Soil and Crop Improvement Association (\$46,096): Accounts under \$109,000—46,096.

Grants for Red Meat Industry Development (\$4,537,429): Cow Calf Program (\$2,714,405): Accounts under \$109,000-2,714,405.

Stocker Slaughter Program (\$1,113,143): Accounts under \$109,000—1, 113,143.

Sheep Program (\$400,012): Accounts under \$109,000-400,012.

Goat Program (\$55,869): Accounts under \$109,000-55,869.

Farm Business Management Assistance (\$254,000): Accounts under \$109,000—254,000.

Ontario Dairy Herd Improvement Corporation, 2,750,000.

Grants re: Designated Area Veterinary Service Program (\$757,246): Accounts under \$109,000—757,246.

Grants re: Feeder Cattle Assistance Program (\$62,534): Accounts under \$109,000—62,534.

Grants to Agricultural and Horticultural Societies (\$1,208,831): Accounts under \$109,000-1,208,831.

Grants re: Other Assistance for Agricultural and Rural Services (\$1,169,894): Accounts under \$109,000—1,169,894.

- Less: Recoveries from Other Ministries (\$105,084): Accounts under \$109,000-105,084.
- Grants re: Foundation for Rural Living (\$95,000): Accounts under \$109,000—95,000.
- Grants re: Northern Ontario Agricultural Projects (\$605,686): Accounts under \$109,000-605,686.
- Less: Recoveries from Other Ministries (\$595,063): Northern Development and Mines, 595,063.
- Grants re: Farm Income Assistance Program (\$338,771): Accounts under \$109,000—338,771.
- Grants re: Net Income Stabilization Program (\$4,587,393): Agriculture Canada, 4,500,000; Accounts under \$109,000-87,393.
- Grants re: Enhanced Counselling Emergency Assistance Program (\$325,000): Accounts under \$109,000—325,000.
- Grants re: Special Crop Assistance Program (\$541,280): Accounts under \$109,000—541,280.
- Tile Drainage Debentures and Loans—Interest Subsidy to Borrowers under *Tile Drainage Act*, 3,066,992.
- Municipal Taxes on A.R.D.A. Owned Property (\$21,814): Accounts under \$109,000-21,814.

## Capital Grants (\$7,490,625):

Municipal Outlet Drainage (\$3,164,985): Townships: Assiginack, 173,861; Dover, 115,612; Howard, 109,103; Mersea, 140,344; Tilbury East, 122,679; Accounts under \$109,000-2,503,386.

- Land Stewardship II (\$2,729,151): Accounts under \$109,000-2,729,151.
- Red Meat Industry Development (\$1,202,499): Cow Calf Program (\$733,515): Accounts Under \$109,000-733,515.
  - Stocker Slaughter Program (\$312,038): Accounts under \$109,000—312,038.
  - Sheep Program (\$103,260): Accounts under \$109,000—103,260.
  - Goat Program (\$53,686): Accounts under \$109,000-53,686.
- Seasonal Worker Housing Assistance (\$308,738): Accounts under \$109,000-308,738.
- Tender Fruit Tree Planting Assistance (\$85,252): Accounts under \$109,000—85,252.

Grants (operating) re: Food Industry Development (\$4,291,277): Grants re: Foodland and Ontario Shared Cost (\$1,035,412): Accounts under \$109,000-1,035,412.

Grants re: Export Sales Aid (\$831,393): Semex Canada, 112,682; Accounts under \$109,000-718,711.

Grants re: Food Processing Assistance (\$188,222): Accounts under \$109,000—188,222.

Grants re: Sector Support Payments (\$356,250): Ontario Development Corporation, 266,250; Accounts under \$109,000—90,000.

Loans re: Food Processing Assistance Program (\$1,880,000): Ontario Development Corporation, 1,880,000.

Grants (operating) re: Education and Research Program (\$43,785,080): Grant Payments to University of Guelph re: Research Projects, Agricultural Services, Diploma Courses and Other Training Programs, 34,704,000.

Grants to Ontario Veterinary College, 5,695,000.

Grants to Food Systems 2002 Research Fund, 800,000.

Grants to Food Industry Research Fund, 900,000.

Grants to Red Meat Research Fund, 1,100,000.

Grants re: Environmental Youth Corps Program (\$244,460): University of Guelph, 115,550; Accounts under \$109,000—128,910.

Grants re: Royal Agricultural Winter Fair, 175,000.

Grants to Le Groupement De Gestion Agricole De Prescott, 57,000.

Grants to Le Groupement De Gestion Agricole De Russell, 51,900.

Grants re: Other Support for Education and Research, 57,720.

Grants (operating) re: Laboratory and Inspection Services (\$357,479): Grants re: Ontario Stock Yards (\$338,421): Ministry of Municipal Affairs, 338,421.

> Grants to Sector Associations (\$19,058): Accounts under \$109,000—19,058.

Grants (operating) re: Ministry Agencies (\$75,023,491): Gross Revenue Insurance Plan, 35,261,409.

Farm Income Stabilization Program (\$37,410,771):

Farm Income Stabilization Fund: Grain, 17,000,000: Potatoes, 500,000; Ontario Tripartite Stabilization Fund: Hogs, 12,595,311; Slaughter Cattle, 3,163,494; Lambs, 145,746; Cow Calf, 103,591; White Beans, 2,500,131; Apples, 918,974; Coloured Beans, 379,847; Honey, 48,647; Onions, 55,030.

Grants re: Grape and Wine Adjustments Fund, 2,200,000.

Grants re: Fur Farm Income Assistance Program (\$91,311): Accounts under \$109,000—91,311.

Grants re: Sector Support Payments (\$60,000): Accounts under \$109,000—60,000.

# Statutory (\$39,643,404)

#### Minister's Salary (\$31,749)

Hon. Elmer Buchanan ...... April 1, 1991 to March 31, 1992 ...... 31,749

# Parliamentary Assistant's Salary (\$19,616)

 Pat Hayes
 April 1, 1991 to March 31, 1992
 9,808

 Paul Klopp
 April 1, 1991 to March 31, 1992
 9,808

# Subsidy Payments to the Ontario Crop Insurance Fund (\$28,957,939)

#### Tile Drainage Debentures, The Tile Drainage Act (\$10,634,100)

# Tile Drainage Debentures:

Townships (\$9,588,100):


Ashfield, 184,000; Bosanquet, 130,500; Cambridge, 134,100; Chatham, 179,600; East Hawkesbury, 181,600; Ellice, 176,200; Elma, 181,900; Euphemia, 164,700; Fullarton, 130,100; Harwich, 207,500; Hibbert, 115,000; Huron, 130,800; Logan, 116,000; McGillivray, 121,100; McKillop, 203,100; Mersea, 147,400; Moore, 134,700; Mornington, 121,200; Mountain, 116,400; Plympton, 173,300; Raleigh, 141,800; Roxborough, 170,500; Russell, 159,300; Sombra, 314,700; Stephen, 143,000; Tuckersmith, 120,400; Wallace, 260,000; Winchester, 127,600; Zorra, 160,300; Accounts under \$109,000—4,941,300.

Regional Municipalities (\$632,400): Niagara, 147,600; Ottawa-Carleton, 198,600; Accounts under \$109,000-286,200.

Counties (\$413,600): Oxford, 413,600.

## **Summary of Expenditure**

Voted		
Salaries and Wages	99,786,639	
Employee Benefits	18,667,381	
Travelling Expenses	4,774,052	
Other Payments	461,684,187	
		584,912,259
Statutory		39,643,404
Total Expenditure, Ministry of Agriculture and Food		\$624,555,663



# OFFICE OF THE ASSEMBLY

# **DETAILS OF EXPENDITURE**

#### Voted

#### Salaries and Wages (\$18,247,944)

Temporary Help Services (\$743,102):

CDI Temporary Services Ltd., 60,995; Ministry of Treasury and Economics, 397,315; PD Bureau (England), 97,060; Accounts under \$44,000—187,732.

## Employee Benefits (\$3,675,751)

Payments for: Canada Pension Plan, 279,173; Group Life Insurance, 40,812; Long Term Income Protection, 87,736; Employer Health Tax, 365,622; Supplementary Health and Hospital Plan, 118,184; Dental Plan, 131,016; Public Service Pension Fund, 1,178,247; Unfunded Liability— Public Service Pension Fund, 889,139; Unemployment Insurance, 517,257.

Other Benefits: Maternity Leave Allowances, 34,061; Severance Pay, 26,408.

Workers' Compensation Board, 8,096.

#### Travelling Expenses (\$231,737)

C. DesRosiers, 18,203; J. Poirier, 14,764; D. Warner, 14,210; Accounts under \$8,000-184,560.

#### Other Payments (\$94,109,619)

#### Materials, Supplies, etc. (\$25,327,009):

Acme Slate and Tile Co. Ltd., 198,718; The Ainsworth Group Inc., 57,004; Apple Canada Inc., 109,488; Architectural Phases Inc., 90,231; Asquith Interior Dimensions, 73,618; Auto-Trol Technology (Canada) Ltd., 119,786; Bamford Produce Co. Ltd., 48,212; Bancliffe Contracting, 323,912; Bell Canada, 148,163; Beta-Tronic Industrial, 171,825; Blake, Cassels and Graydon, 50,014; Bradel General Contractors Ltd., 131,897; Brigholme Business Furnishings, 154,924; Bryant Engineering Inc., 103,183; Buttcon Ltd., 422,654; Canada Packers Inc., 61,083; Canebsco Subscription Services Ltd., 270,946; CAS Interiors Inc., 136,337; C.G.I. Group Inc., 57,800; Commodore Business Machines Ltd., 225,061; Compugen Systems Ltd., 148,885; Computerland, 52,182; Computer Shack, 244,395; Corrigan Instrumentation Ltd., 258,854; Day Advertising Group Inc., 72,956; ELC Conference Communications Ltd., 78,149; Entré Computer Centre, 56,762; Exhibits International, 53,640; Finspan Construction Ltd., 55,688; GEAC Canada Ltd., 59,470; Hamilton Computer Sales and Rentals, 65,291; Hickeson-Langs Supply Company, 62,016; Howarth and Smith Ltd., 90,043; Info Pro, 47,098; Inter City Papers Ltd., 55,389; Intercon Security Ltd., 219,378; International Business Machines Canada Ltd., 82,864; John Coutts Library Services Ltd., 51,992; Julian Smith and Associates, Architects, 120,797; Karrys Bros. Ltd., 62,944; Lanstart Communications Inc., 1,005,276; Micromedia Ltd., 48,628; Milne and Nichols Ltd., 80,408; Ministries: Culture and Communications, 1,121,366; Government Services, 7,783,236; Solicitor General, 172,118; MSC Electronics Ltd., 54,318; Nathanail Captioning Enterprises Inc., 138,455; Noble Scott Company, 1,146,555; Ontario Electrical Construction Co. Ltd., 51,566; Open Text Corp. Inc., 66,591; Oracle Corp. Canada, 52,810; Quality Commercial Carpet Corp., 70,082; Rand Technologies, 70,589; Renew Offices Services, 61,487; Ross Clair, 106,410; Sears and Switzer, 114,580; Shoaltes and Zaback Architects, 53,173; Submatic Irrigation Systems Canada Inc., 77,550; TV Ontario, 1,421,068; Universal Shop Co. Ltd., 56,013; University of Toronto Press, Order Fulfillment Division, 813,485; Viacraft Interiors (1991) Inc., 74,503; C.A. Ventin, Architect Ltd.,

963,701; Xerox Canada Inc., 219,880; Yustin Interiors Ltd., 167,122; Accounts under \$44,000-4,442,390.

Less: Recoveries from Sales and Miscellaneous Deposits (\$1,111,105):

Food and Beverage/Gift Shop Services, 1,099,233; Accounts under \$44,000-11,872.

#### Transfer Payments (\$187,256):

Canadian Political Science Association re: Legislative Interns, 160,500; Accounts under \$109,000-26,756.

Members' Indemnities and Allowances, Accommodation and Travel (\$11,581,062): Indemnities (\$5,949,089):

58 Members at \$45,976, 2,666,604; 70 Members at \$45,415, 3,179,044; 68 Members at \$560, 38,080; 1 Member at \$374, 374; 1 Member at \$563, 563; 1 Member at \$44,935, 44,935; 1 Member at \$3,296, 3,296; 1 Member at \$16,193, 16,193.

#### Additional Indemnities (\$218,058):

Leader of the Opposition-J. Bradley, 6,917; M. Elston, 9,725; L. McLeod, 4,601; R. Nixon, 11,377; R. Rae, 476; Leader of the Progressive Conservative Party-A. Brandt, 77; M. Harris, 23,882; Opposition House Leader-J. Bradley, 4,164; D. Cooke, 182; M. Elston, 5,606; M. Mancini, 2996; Opposition Deputy House Leader-D. Poole, 3,061; R. Grier, 90; Speaker-H. Edighoffer, 445; D. Warner, 24,397; Deputy Speaker and Chair of the Committees of the Whole House-G. Morin, 10,208; J. Poirier, 190; Deputy Chair of the Committees of the Whole House-M. Breaugh, 59; S. Cureatz, 67; M. Farnan, 3,662; K. Haslam, 2,413; S. Martel, 14; N. Villeneuve, 7,173; Chief Government Whips-E.J. Smith. 119; Deputy Government Whips-R. Allen, 71; B. Charlton, 71; M. Cooper, 5,184; B. Nixon, 82; Government Whips-D. Abel, 6,265; C. Haeck, 3,172; K. MacDonald, 59; I. Mathyssen, 124; G. Matrundola, 59; S. Owens, 503; J. Sola, 28; P. Sutherland, 1,029; Government Caucus Chair-M. Roberts, 107; Chief Opposition Whips-S. Mahoney, 5,472; R. Mancini, 6,179; F. Miclash, 4,171; D. Reville, 91; Opposition Caucus Chair-J. Fawcett, 8.685; B. Wildman, 125; Opposition Whips-J. Bradley, 2.058; A. Curling, 3.324; F. Miclash, 3,684; Y. O'Neill, 6,352; Chief Progressive Conservative Party Whip-D. Cunningham, 8,761; Progressive Conservative Caucus Chair-J. Johnson, 97; N. Sterling, 7,919; Progressive Conservative Party House Leader-E. Eves, 10,966; Progressive Conservative Deputy House Leader-D. Cousens, 5,759; Progressive Conservative Party Whip-J. Pollock, 54; D. Turnbull, 5,706.

Chairs and Vice Chairs of Standing and Select Committees (\$123,296):

Z. Akande, 1,180; M. Brown, 6,881; B. Callahan, 9,263; S. Campbell, 87; E. Caplan, 9,179; B. Chiarelli, 87; J. Cordiano, 5,412; M. Cooper, 4,482; D. Drainville, 1,515; N. Duignan, 7,078; H.A. Epp, 87; F. Faubert, 52; R. Frankford, 621; A. Furlong, 87; R. Hansen, 6,630; B.Huget, 135; C. Jackson, 6,607; R. Kanter, 52; P. Kormos, 8,694; F. Laughren, 105; L. Lebourdais, 52; B. Mackenzie, 63; E. MacKinnon, 3,976; M. Marland, 4,047; G. McCague, 87; C. McClelland, 1,921; A. McLean, 5,576; M. Morrow, 9,178; L. Munro, 52; D. Neumann, 52; H. Pelissero, 87; E. Philip, 105; D. Poole, 2,833; G. Pouliot, 63; S. Offer, 1,615; M. Ray, 52; R. Runciman, 9,177; T. Silipo, 3,105; K. Sutherland, 1,439; J. Sola, 1,847; B. Sullivan, 87; M. Velshi, 87; D. White, 6,073; J. Wiseman, 3,488.

#### Allowance for Expenses (\$1,995,363):

58 Members at \$15,421, 894,402; 70 Members at \$15,232, 1,066,267; 69 Members at \$188, 12,961; 1 Member at \$15,071, 15,071; 1 Member at \$5,431, 5,431; 1 Member at \$1,105; 1 Member at \$126, 126.

#### Leaders' Allowance (\$17,315):

J. Bradley, 1,244; A. Brandt, 9; M. Elston, 1,674; M. Harris, 2,883; L. McLeod, 791; R. Nixon, 1,956; D. Peterson, 123; R. Rae, 8,635.

#### Other (\$103,647):

Severance Pay, 103,647.

#### Members' Benefits (\$542,507):

Payments for: Canada Pension Plan, 85,977; Group Life Insurance, 118,790; Long Term Income Protection, 20,934; Employer Health Tax, 152,390; Supplementary Health and Hospital Plan, 53,848; Dental Plan, 110,568.

Accommodation and Travel (\$2,631,787): Members' Accommodation and Travel Expenses, 2,631,787.

Members' Office Support (\$32,477,005):

Salaries and Wages (\$17,518,067):

Temporary Help Services (\$71,399):

Accounts under \$44,000-71,399.

Employee Benefits (\$2,867,521):

- Payments for: Canada Pension Plan, 323,936; Group Life Insurance, 40,598; Long Term Income Protection, 84,431; Employer Health Tax, 331,894; Supplementary Health and Hospital Plan, 116,726; Dental Plan, 129,739; Public Service Pension Fund, 1,035,718; Unemployment Insurance, 599,134.
- Other Benefits: Maternity Leave Allowances, 78,726; Severance Pay, 78,079; Death Benefits, 4,395.

Workers' Compensation Board, 44,145.

Travelling Expenses (\$179,278):

W. Beaton, 9,680; Accounts under \$8,000—169,598.

## Materials and Supplies (\$11,912,139):

Antares Electronics Inc., 390,713; Apple Canada Inc., 921,419; Apple Canada, Commercial Credit, 223,554; Bayweb, Division of Georgian Industries Corp., 55,769; Bell Canada, 930,596; Canada Post Corporation, 123,644; Cantel, 51,694; Compugen Systems Ltd., 143,737; Compusearch Market and Social Research Limited, 50,000; Crowntek Business Centres Inc., 266,374; Del Charters Litho Inc., 173,181; Dominion Regalia, 62,037; Elm Street Computer Terminal, 53,988; Entré Computer Centre, 89,105; Globe Graphic Communications Inc., 159,274; Hamilton Computer Sales and Rentals, 96,257; Imperial Press, 307,460; Micro Boutique, 181,148; Ministries: Government Services, 1,881,534; Treasury and Economics, 91,606; National Press Ltd. Fine Printers and Lithographers, 65,258; Office Equipment of Canada, 106,022; Pacific National Leasing Corp., 71,098; Patrick Office Inc., 65,873; Pitney Bowes of Canada Ltd., 49,378; Pro-Art Graphics Ltd., 286,053; Quadrants Office Concepts Inc., 173,799; Roma Printing, 50,634; Telecom Computer Products, 117,798; Thistle Printing Ltd., 577,965; Twin Offset Ltd., 145,544; Ultra Premium Marketing, 52,425; Xerox Canada Ltd., 135,446; Accounts under \$44,000—3,761,756.

Committees (\$2,265,665): Salaries and Wages (\$41,947).

# Employee Benefits (\$2,299):

Payments for: Canada Pension Plan, 898; Unemployment Insurance, 1,401.

Per diem Allowances for Meeting Expenses (\$248,763):

D. Abel, 2,928; P. Adams, 10; Z. Akande, 720; R. Allen, 2; T. Arnott, 1,936; B. Ballinger, 10; C. Beer, 1,746; G. Bisson, 2,134; J. Bradley, 434; M. Brown, 5,296; R. Callahan, 1,911; E. Caplan, 3,471; G. Carr, 3,148; J. Carter, 3,440; B. Charlton, 28; B. Chiarelli, 560; D.

Christopherson, 3,306; M. Churley, 48; J. Cleary, 3,134; S. Conway, 4,172; M. Cooper, 3,051; S. Coppen, 8; J. Cordiano, 1,309; D. Cousens, 1,632; D.E. Cunningham, 2,036; A. Curling, 2.732; G. Dadamo, 1,458; H. Daigeler, 2,596; M. Dietsch, 12; D. Drainville, 4,633; N. Duignan, 2,799; M. Elston, 2,104; H.A. Epp, 6; E.L. Eves, 4,768; M. Farnan, 560; J. Fawcett, 1,288; W. Ferguson, 254; R.E. Ferraro, 10; D. Fletcher, 2,686; R. Frankford, 2,180; A. Furlong, 9; E. Gigantes, 160; B. Grandmaître, 1,804; C. Haeck, 3,474; R. Hansen, 2.639, C. Harnick, 4,448; M. Harrington, 2,610; K. Haslam, 222; P. Hayes, 1,802; J. Henderson, 120; R. Hope, 3,834; B. Huget, 2,591; C. Jackson, 3,347; N. Jamison, 1,954; P. Johnson, 2,510; L. Jordon, 2,104; P. Klopp, 2,414; P. Kormos, 5,153; M. Kwinter, 1,872; W. Lessard, 3,306; E. MacKinnon, 1,164; S. Mahoney, 1,088; G. Malkowski, 3,896; G. Mammoliti, 2,668; R. Mancini, 2,472; R. Marchese, 1,280; M. Marland, 2,600; S. Martel, 10; I. Mathyssen, 3,720; T. Martin, 3,144; G. McCague, 10; C. McClelland, 2,422; D. McGuinty, 2,430; A. McLean, 4,702; L. McLeod, 344; F. Miclash, 2,760; G. Mills, 3,074; G. Morin, 1,860; M. Morrow, 2,932; L. Munro, 4; B. Murdoch, 2,104; S. Murdock, 1,308; L. O'Connor, 3,380; S. Offer, 4,302; H.P. O'Neil, 178; Y. O'Neill, 5,108; S. Owens, 4,052; A. Perruzza, 678; E. Philip, 18; G. Phillips, 1,786, J. Poirier, 2,496; C. Polsinelli, 6; D. Poole, 2,440; G. Pouliot, 10; D. Ramsay, 1,520; M. Roberts, 6; R. Runciman, 2,535; T. Ruprecht, 1,300; I. Scott, 324; T. Silipo, 188; J. Sola, 2,330; G. Sorbara, 744; N. Sterling, 4,130; C. Stockwell, 284; B. Sullivan, 1,944; K. Sutherland, 1.952; D. Tilson, 1.960; D. Turnbull, 1,148; N. Villeneuve, 2,194; B. Ward, 3,794; M. Ward, 1,492; D. Waters, 2,936; P. Wessenger, 3,700; D. White, 4,264; C. Wildman, 6; F. Wilson, 46; G. Wilson, 994; J. Wilson, 4,342; D. Winninger, 4,856; E. Witmer, 1,464; L. Wood, 4.014: J. Wiseman, 2.921.

#### Travelling Expenses (Members of Provincial Parliament) (\$375,463):

D. Abel, 2,507; Z. Akande, 243; T. Arnott, 3,121; C. Beer, 2,960; G. Bisson, 11,822; J. Bradley, 326; M. Brown, 8,501; R. Callahan, 2,907; E. Caplan, 3,921; G. Carr, 3,478; J. Carter, 5,631; B. Chiarelli, 1,411; D. Christopherson, 3,998; J. Cleary, 5,317; S. Conway, 6,095; M. Cooper, 3,438; J. Cordiano, 2,019; D. Cousens, 3,415; D.E. Cunningham, 1,591; A. Curling, 4,127; G. Dadamo, 2,744; H. Daigeler, 4,694; D. Drainville, 8,221; N. Duignan, 4,738; M. Elston, 1,012; E.L. Eves, 7,099; M. Farnan, 305; J. Fawcet, 3,395; W. Ferguson, 555; D. Fletcher, 3,195; R. Frankford, 975; B. Grandmaître, 3,548; C. Haeck, 4,727; R. Hansen, 3,921; C. Harnick, 5,836; M. Harrington, 4,087; K. Haslam, 1,013; P. Hayes, 3,975; J. Henderson, 41; R. Hope, 4,855; B. Huget, 4,123; C. Jackson, 4,453; N. Jamison, 3,613; P. Johnson, 4,493; L. Jordon, 3,334; P. Klopp, 3,520; P. Kormos, 4,193; M. Kwinter, 2,919; W. Lessard, 5,432; E. MacKinnon, 3,475; S. Mahoney, 2,976; G. Malkowski, 8,225; G. Mammoliti, 3,921; R. Mancini, 4,142; R. Marchese, 243; M. Marland, 2,426; T. Martin, 8,952; I. Mathyssen, 7,799; D. McGuinty, 5,167; C. McClelland, 3,385; A. McLean, 5,266; L. McLeod, 2,042; F. Miclash, 6,925; G. Mills, 3,350; G. Morin, 2,584; M. Morrow, 3,516; B. Murdoch, 3,268; S. Murdock, 2,797; L. O'Connor, 5,247; S. Offer, 2,471; H. P. O'Neil, 156; Y. O'Neill, 9,704; S. Owens, 4,234; A. Perruzza, 450; G. Phillips, 1,855; J. Poirier, 4,634; D. Poole, 3,065; D. Ramsay, 2,690; R. Runciman, 1,964; T. Ruprecht, 922; J. Sola, 1,751; M. Sorbara, 1,868; N. Sterling, 6,626; C. Stockwell, 803; B. Sullivan, 2,709; K. Sutherland, 3,519; D. Tilson, 3,352; D. Turnbull, 1,026; N. Villeneuve, 2,430; B. Ward, 5,840; M. Ward, 2,723; D. Waters, 3,558; P. Wessenger, 6,747; D. White, 4.093; F. Wilson, 201; G. Wilson, 903; J. Wilson, 5,938; D. Winninger, 8,720; E. Witmer, 1,182; L. Wood, 7,984; J. Wiseman, 3,795.

#### Travelling Expenses (Non Members) (\$206,955): Accounts under \$8,000-206,955.

# Materials and Supplies (\$1,390,238):

 Avant Lithographics, 44,435; Canada Post Corporation, 81,683; Charlez Translation Services Ltd., 70,688; Day Advertising Group Inc., 221,555; Enterprise Canada, 88,373; Julian Smith and Associates, Architect, 55,048; Ministry of Government Services, 71,545; R.B.W. Graphics, 106,607; Tory Tory DesLauriers and Binnington, 210,595; Accounts under \$44,000—439,709.

(Note: Total Expenditures Above of (\$2,265,665), Restated by Committee:

Standing Committee on Administration of Justice, 219,607; Standing Committee on Estimates, 1,877; Standing Committee on Finance and Economic Affairs, 150,139; Standing Committee on General Government, 125,730; Standing Committee on Government Agencies, 44,697; Standing Committee on the Legislative Assembly, 313,824; Standing Committee on the Ombudsman, 4,917; Standing Committee on Public Accounts, 45,581; Standing Committee on Regulations and Private Bills, 993; Standing Committee on Resources Development, 227,965; Standing Committee on Social Development, 184,627; Special Committee on the Parliamentary Precinct, 79,034; Select Committee on Energy, 7,544; Select Committee on Ontario in Confederation, 859,130.

#### Caucus Support (\$10,956,692):

Salaries and Wages (\$6,798,703):

Temporary Help Services (\$71,516):

Ministry of Treasury and Economics, 55,893; Accounts under \$44,000-15,623.

Employee Benefits (\$1,066,884):

Payments for: Canada Pension Plan, 113,321; Group Life Insurance, 16,202; Long Term Income Protection, 33,593; Employer Health Tax, 133,519; Supplementary Health and Hospital Plan, 46,433; Dental Plan, 51,598; Public Service Pension Fund, 436,327; Unemployment Insurance, 195,801.

Other Benefits: Maternity Leave Allowances, 19,498; Severance Pay, 18,355.

Workers' Compensation Board, 2,237.

Travelling Expenses (\$236,708):

M. Elston, 260; M. Harris, 9,372; L. McLeod, 1,474; R. Nixon, 2,117; Accounts under \$8,000—223,485.

Materials and Supplies (\$2,854,397):

A.B. Dick Company of Canada Ltd., 110,019; Apple Canada, 181,479; Compugen Systems Ltd., 46,091; Computer Shack, 67,878; Digital Equipment of Canada, 55,672; Elm Street Computer Terminal, 60,576; Enviro Print, 44,547; Inter City Papers Ltd., 124,836; Ministry of Government Services, 67,633; D. Reville, 75,416; Spectrum Papers, 70,291; Xerox Canada Ltd., 306,554; Accounts under \$44,000—1,643,405.

Commission on Election Finances (\$4,798,060):

Salaries and Wages (\$718,064):

Temporary Help Services (\$50,621): Accounts under \$44,000-50,621.

Employee Benefits (\$114,118):

 Payments for: Canada Pension Plan, 9,316; Group Life Insurance, 1,300; Long Term Income Protection, 2,697; Employer Health Tax, 14,454; Supplementary Health and Hospital Plan, 3,729; Dental Plan, 4,144; Public Service Pension Fund, 35,467; Unfunded Liability— Public Service Pension Fund, 12,514; Unemployment Insurance, 18,430.

Other Benefits: Maternity Leave Allowances, 4,877; Severance Pay, 7,190.

Travelling Expenses (\$15,133):

D. MacDonald, 2,808; Accounts under \$8,000-12,325.

Materials and Supplies (\$4,020,280):

Media Buying Services Ltd., 44,192; Ministry of Government Services, 190,752; B.G. Nayman, 94,700; Ontario Liberal Party, 135,055; Ontario New Democratic Party, 313,881; The

Progressive Conservative Party, 230,576; Tory Tory DesLauriers and Binnington, Toronto Dominion Centre, 56,703; Accounts under \$44,000-2,954,421.

Less: Miscellaneous Recoveries (\$69,535).

Information and Privacy Commission (\$7,384,019): Salaries and Wages (\$4,422,094): Temporary Help Services (\$74,826): Accounts under \$44,000-74.826.

Employee Benefits (\$739,238):

Payments for: Canada Pension Plan, 59,946; Group Life Insurance, 9,517; Long Term Income Protection, 19,680; Employer Health Tax, 80,837; Supplementary Health and Hospital Plan, 27,263; Dental Plan, 30,391; Public Service Pension Fund, 290,366; Unfunded Liability—Public Service Pension Fund, 62,020; Unemployment Insurance, 104,111; Accounts under \$44,000—10,910.

Other Benefits: Maternity Leave Allowances, 27,398.

Workers' Compensation Board, 9,668.

Payments to Other Ministries (\$7,131): Accounts under \$44,000-7,131.

Travelling Expenses (\$68,861):

T. Wright, 5,638; Accounts under \$8,000-63,223.

Materials and Supplies (\$2,153,826):

Avant Litho Graphics Inc., 59,059; Computer Task Group of Canada Inc., 145,229; Crowntek Business Centres Inc., 320,913; Krugarand Corporation, 677,082; Osler, Hoskin and Harcourt, 56,258; Phil's Practical Services Inc., 61,947; Accounts under \$44,000-833,338.

Commission on Conflict of Interest (\$243,956): Salaries and Wages (\$67,440).

Employee Benefits (\$10,405):

Payments for: Canada Pension Plan, 746; Group Life Insurance, 144; Long Term Income Protection, 298; Employer Health Tax, 1,198; Supplementary Health and Hospital Plan, 413; Dental Plan, 459; Public Service Pension Fund, 4,197; Unfunded Liability—Public Service Pension Fund, 1,495; Unemployment Insurance, 1,455.

Travelling Expenses (\$4,835): G.T. Evans, 2,170; Accounts under \$8,000—2,665.

Materials and Supplies (\$161,276): G.T. Evans, 146,518; Accounts under \$44,000—14,758.

Total Other Payments ......94,109,619

# Statutory (\$2,066,165)

Contributions To The Legislative Assembly Retirement Allowances Account (\$2,066,165)

# **PUBLIC ACCOUNTS, 1991-92**

# OFFICE OF THE ASSEMBLY — Concluded

# Summary of Expenditure

Total Expenditure, Office of the Assembly		\$118,331,216
Statutory		116,265,051 2,066,165
Other Payments	94,109,619	
Travelling Expenses	231,737	
Employee Benefits	3,675,751	
Salaries and Wages	18,247,944	
Voted		

# MINISTRY OF THE ATTORNEY GENERAL

#### Hon. Howard Hampton, Minister

#### DETAILS OF EXPENDITURE

Voted

#### Salaries and Wages (\$298,041,934)

#### Temporary Help Services (\$3,735,491):

CDI Temporary Services Ltd., 45,065; Consider Us Personnel Inc., 114,652; DGS Group, 289,647; Drake Office Overload, 58,375; Eleanor Michael Personnel Inc., 91,689; Goodwill, 239,413; Kelly Girl Service of Canada Ltd., 123,614; Kent Legal, 147,848; Manpower Services Ltd., 279,609; Marion Jeffrey Personnel Limited, 52,087; Morrison Financial Services Ltd., 47,629; P D Bureau (England), 1,179,825; Personnel Resources Wellesley Street Temps, 54,952; Pinstripe Personnel Inc., 62,947; Read, Davis, Walker Management Ltd., 295,916; TOSI Temporary Office Service Inc., 79,841; Accounts under \$44,000—572,382.

#### Employee Benefits (\$54,459,987)

- Payments for: Canada Pension Plan, 3,826,107; Group Life Insurance Plan, 115,465; Long Term Income Protection, 1,551,917; Employer Health Tax, 5,700,722; Supplementary Health and Hospital Plan, 1,644,351; Dental Plan, 1,492,865; Provincial Judges Pension Fund, 9,635,000; Public Service Pension Fund, 15,742,218; Unfunded Liability—Public Service Pension Fund, 4,843,006; Unemployment Insurance, 6,602,740.
- Other Benefits: Maternity Leave Allowances, 695,466; Attendance Gratuities, 355,022; Severance Pay, 2,528,100; Death Benefits, 54,175; Voluntary Exit Options, 33,772; Miscellaneous Benefits, 15,417.

Workers' Compensation Board, 434,175.

Less: Recoveries from Other Ministries (\$810,531): Accounts under \$44,000—810,531.

#### Travelling Expenses (\$6,248,972)

Hon. H. Hampton, 21,230; M. Hogan, 9,227; J. Adams, 22,760; C.B. Allott, 8,264; F.M. Armstrong, 8,153; A.S. Badiere, 9,251; D. Baig, 12,572; T.F. Baines, 14,459; A.B. Ball, 14,534; J.D. Bark, 14,366; P.A. Barnes, 10,574; D. Beatch, 8,242; R.N. Beaudoin, 21,143; L.A. Beaulieu, 8,118; W.E. Bell, 9,953; A.M. Belzile, 9,566; M.N. Bernstein, 8,359; R.L. Budgell, 8,225; E.C. Burton, 9,526; G.A. Campbell, 37,883; R.E. Carr, 23,356; B. Cavion, 24,564; L. Cavion, 15,743; R.K. Clark, 10,942; A.J. Clement, 21,567; M. Clement, 18,344; G.E. Cloutier, 20,221; J. Collins, 14,834; M.H. Conacher, 10,891; A.P. Courjaud, 15,473; J. Cowan, 13,693; J.E. Crawford, 10,012; J.F. Dale, 11,079; P. Daub, 13,651; G.F. Demarco, 8,266; N.S. Douglas, 12,933; D.C. Downie, 11,645; R. Ducharme, 12,057; C. Dufresne, 11,043; P.W. Dunn, 14,821; D.A. Ebbs, 8,954; D.E. Edwards, 8,952; J.D. Evans, 35,856; J.D. Ewart, 8,257; R.H. Fair, 9,139; A.R. Fishman, 10,002; W.F. Fitzgerald, 8,649; R.J. Flaherty, 26,675; R.N. Fournier, 28,189; D.G. Fraser, 22,615; D.L. Fuller, 18,371; L.S. Geiger, 8,284; G.N. Glaude, 21,429; P.S. Glowacki, 17,192; R.W. Gramlow, 10,398; K.V. Gregor, 12,657; R.R. Griffis, 10,561; A.L. Guay, 10,397; T. Hall, 18,346; G.A. Harron, 31,381; L.D. Henderson, 11,610; P.H. Howden, 23,204; W.P. Hryciuk, 8,274; R.G.E. Hunter, 20,869; S.J. Hunter, 9,091; P.W. Hurrell, 8,679; L. Hurteau, 9,645; R.A. Ingram, 12,576; D.C. Jannison, 8,019; M.E. Johnson, 12,801; J.B. Johnston, 15,684; S.F. Jolly, 24,048; K.S. Joseph, 15,119; L. Kaplanis, 12,308; N.M. Katary, 39,334; G.F. Keay, 13,727; R. Khawly, 11,433; D.K. Kirkland, 17,873; B.W. Krushelnicki, 16,319; G.R. Kunnas, 9,038; R. Lajoie, 9,926; R. Lalande, 16,104; R.A. Lamoureux,

9,167; H.H. Lancaster, 20,740; M.R. Lapierre, 10,785; G.S. Lapkin, 18,311; J.G. Lebel, 9,992; J.S. Lee, 12,743; B.W. Lennox, 14,335; R.M. Le Sarge, 37,537; R.B. Lester, 12,592; J. Levesque, 9,354; C.E. Lewis, 9,711; S.B. Linden, 25,833; J. Little, 17,134; L.J. Lowenberger, 23,639; R.S. MacKenzie, 14,780; B.E. MacPhee, 10,502; W.G. Mahaffy, 15,956; R.P. Main, 8,468; J.C. Marsland, 8,313; R.G. Masse, 13,541; M.L. Mathieson, 11,456; A.A. Mazurski, 26,210; L. McCaffrey, 8,928; A.M. McConnell, 8,056; L.W. McConnery, 10,113; D.E. McGarry, 26,928; D.H. McRobb, 14,590; L.J. McGuigan, 26,767; S. McLean, 15,910; G.E. Michel, 28,652; C.M. Millar, 20,638; J. Mills, 19,042; J.E. Minor, 10,238; D. Mitchell, 26,908; H. Momotiuk, 22,125; L.T. Montgomery, 9,431; W.R. Morency, 10,500; J.R. Morgan, 10,578; R.N. Morris, 12,327; H.F. Morton, 11,753; A.D. Murphy, 22,823; A.P. Nasmith, 8,802; L.A. Nicol, 9,463; M.J. Nolan, 8,661; R.D. Owen, 20,428; M. Owens, 11,929; G.J. Petmanis, 10,291; D.W. Phillips, 12,129; R.J. Proulx, 24,597; J.H. Reynolds, 9,176; J.M. Ritchie, 12,649; A.P. Robinson, 8,589; R.W. Rodman, 21,587; L.D. Rossi, 19,177; W.S. Ross, 10,654; D.J. Russell, 20,750; W.M. Saranchuk, 8,686; D.A. Scapinello, 19,179; E.M. Schnall, 12,339; I.D. Scott, 9,705; A.D. Sheffield, 8,903; A.D. Smith, 25,603; J. Stein, 8,500; R.C. Stevens, 9,372; G.W. Swayze, 9,099; G.I. Thomson, 23,646; T.C. Tierney, 11,529; M.W. Tuck, 8,466; A. Vanderveen, 10,570; D.T. Vyse, 10,570; M.B. Walker, 9,199; R.J. Walneck, 30,848; F.W. Watty, 16,556; J.A. Wheler, 11,175; B.R. Whetham, 8,784; P.D. White, 9,485; T.M. Wood, 8,136; T. Yao, 16,851; R.A. Young, 11,784; M.J. Zaitzeff, 10,865; Accounts under \$8,000-3,859,309.

#### Other Payments (\$331,382,754)

#### Materials, Supplies, etc. (\$128,175,156):

P.C. Abinakle, 67,002; ABS Group Inc., 104,628; Advocate Placement Ltd., 64,011; Ahearn and Soper Inc., 58,769; Allseating Corporation, 88,341; American Express Canada Inc., 169,683; F.J. Amyotte, 49,703; R.R. Anger, 92,045; Apple Canada Inc., 81,627; Appsol Consulting Inc., 50,879; Artistic Stationery Company Ltd., 357,511; Associates in Psychiatry, 109,240; Atchison and Denman Court Reporting Services Ltd., 83,568; AT and T Canada Inc., 280,818; Avatar Communications Inc., 61,084; Aysh Installation Management Ltd., 55,209; Babbco Office Services Ltd., 63,918; Barry Office Services Ltd., 62,092; R. Beck, 49,497; M. Belanger, 58,300; R.M. Belcastro, 51,294; Bell Canada, 1,667,714; Bell Information Systems, 249,476; T. Bera, 52,849; J.W. Berthelot, 48,563; L. Blackburn, 66,304; S.G. Bloxom, 56,262; W.A. Bogart, 70,000; J.M. Bondy, 54,248; M.E. Boose, 64,848; B.L. Booth, 56,095; Bordaire Ltd., 81,823; Borden and Elliot, 133,732; A. Brandon, 44,605; Brant Village Developments Ltd., 537,516; Brink's Canada Ltd., 76,147; B.V. Brown, 59,528; W.H. Brownell, 54,846; J.K. Brownridge, 57,779; J.W. Bruinewood, 61,620; Bull HN Information Systems Ltd., 51,577; Buntin Reid Paper, 195,028; Business Data Services Ltd., 458,166; Butterworths and Co. (Canada) Ltd., 399,588; Canada Law Book Inc., 1,176,741; Canada News Wire Ltd., 53,246; Canada Post Corporation, 888,842; Canadian Bar Association-Ontario, 58,618; Canadian Corps of Commissionaires, 2,592,576; V.M. Carmichael, 55,174; L.F. Carriere, 46,390; Carswell Co. Ltd., 457,554; W. Casey, 52,837; K.M. Chan, 65,243; V.A. Chang Alloy, 51,720; Chenier Lebel and Moore, 54,474; City of Thunder Bay Police Force, 75,124; K.A. Clapp, 49,039; Clarke Institute of Psychiatry, 2,688,620; Clevelands House, 185,326; Cole Business Furniture, 103,850; Columbia Finishing Mills Ltd., 163,996; Commcorp Financial Services, 167,836; Company of Sirens, 49,500; Compugen Systems Ltd., 378,684; Computerland, 60,208; The Computer Media Group, 71,840; B. Connolly, 57,795; D.J. Cowan, 48,565; Crain-Drummond Inc., 408,618; N. Crisante, 85,601; C.A. Crockett, 59,004; Crowntek Business Centres Inc., 105,112; Dale Intermediaries Ltd., 152,252; Data Business Forms, 68,718; Datafile, 156,522; Y.N. Dauphin, 52,221; David Fan and Associates, 71,630; Dazai Architects, 50,987; K.F. Dear, 57,609; S.P. Dequanne, 54,996; Digital Equipment of Canada Ltd., 59,382; O.Z. Dignard, 50,593; Direct Software Services Inc., 90,769; DMR and Associates, 1,159,245; DMR Group Inc., 71,576; Dominion Blueline Inc., 73,583; J.P. Dow, 61,974; S. Dowrich, 45,650; D. Shuter Robes Ltd., 123,622; Dun and Bradstreet Software Services, 49,237; M.P. Eberhard, 94,022; Enterprise Ford Sales Ltd., 53,281; Ernst and Young Inc., 106,090; Faithful Steward Enterprises, 81,201; J. Farnum, 53,083; Fasken Campbell Godfrey, 75,319; K.P. Fawcett, 52,786; The Filemart, 67,838; Financial Systems Implementation, 212,447; E.E. Futher, 46,724; H.M. Gale, 49,153; Georgian Bay Telephone Systems Ltd., 73,025; Gest

Network Xpertise Inc., 253,811; L.M. Gibson, 71,639; D.J. Gignac, 50,357; Global Upholstery Co. Ltd., 50,507; K.R. Goodman, 72,796; Grand and Toy Ltd., 317,572; S.M. Green, 87,411; Group Four Furniture Inc., 161,666; GSI International Consulting Group, 54,000; H and R Developments, 165,474; Hamilton Computer Sales and Rental, 46,332; Hamilton-Wentworth Regional Police Force, 54,393; Hanover Typocraft Ltd., 52,338; Harcourts Ltd., 80,673; Harris and Henderson, 119,055; G.C. Hewson, 62,720; C.E. Hickling, 60,039; Hinkson Reporting Services Inc., 143,785; Holiday Inn, 84,946; A. Hollinrake, 45,207; Horseshoe Resort, 48,395; L.C. Hunking, 56,826; R.L. Hurren, 69,278; C.V. Hurst, 56,764; R.W. Hurst, 66,077; IBM Canada Ltd., 205,984; Idea Courier (Canada) Ltd., 618,304; Ikor Integrated Facilities Inc., 46,788; Impact Business Forms Ltd., 175,835; Information Systems Management, 104,005; Informco Inc., 89,924; Ingres (Canada) Ltd., 67,203; Inter City Papers Ltd., 728,503; Interior Design Associates, 201,360; James and Reeves, 54,192; Jet Print Inc., 45,907; J.F. Moore Litho, 310,644; John Devell Company, 287,150; P.L. Jordan, 55,786; J.J. Jurens, 74,961; E.L. Justin, 44,038; Kawartha Family Court Assessment Service, 80,653; L.J. Kay, 52,374; M.A. Kelly, 65,218; Kempenfelt Conference Centre, 56,261; C.A. Knelsen, 45,534; Knoll North America Corp., 463,326; Kodak Canada Inc., 798,017; P. Krause, 52,664; Langmuir Mangialardo Advertising Inc., 344,440; Lanier Canada Inc., 84,118; A.J. Lavender, 56,912; O.J. Lawlor, 47,805; E.F. Leavers, 47,050; R.E. Leggate, 65,446; E.G. Leighton, 67,527; O.F. Lent, 61,932; J.I. Levitt, 60,916; D. Lichti, 57,272; Lindquist Avey Macdonald Baskerville and Co., 777,224; Linktek Corporation, 54,720; L. Litwiller, 77,030; The LM Architectural Group, 61,019; London Family Court Clinic, 191,759; London Police Force, 46,433; D. Lowry, 97,240; Mackey Bailey and Korb, 53,987; A.C. MacLeod, 49,045; J.R. MacRae, 71,887; Magill Business Forms, 63,019; L.L. Malarczuk, 46,756; A.I. Malcolm, 65,498; Manufacturer Finance Program Ltd., 76,628; B.J. Marko, 52,533; M.J. Marra, 48,513; B. Martin, 101,700; M.A. Massey, 48,316; S.M. Matchett, 50,438; McBee Systems of Canada Inc., 44,032; S.M. McBride, 91,777; C.W. McEvoy, 48,625; Media Buying Services Ltd., 1,366,514; Memorex Telex Inc., 806,060; Metro Envelope Ltd., 90,265; Metropolitan Office Electronics Ltd., 47,621; Metropolitan Toronto Police, 132,625; Metro Toronto Special Committee on Child Abuse, 110,390; Micromedia Ltd., 233,626; J.H. Millar, 56,485; M.A. Miller, 45,714; L.M. Mills, 52,429; D.J. Millstone, 71,943; Milner Graphics, 107,448; Ministries: Correctional Services, 366,253; Government Services, 21,921,730; Health, 50,965; Management Board, 347,517; Natural Resources, 59,791; Minority Advocacy and Rights, 80,000; P. Mitchell, 81,935; Moore Business Forms and Systems Ltd., 71,821; Motorola Information Systems, 66,866; K. Muthig, 52,426; NCR Canada Ltd., 50,610; S. Nettleton, 45,218; A. Newell, 48,865; Newsome and Gilbert Inc., 55,568; Nutech Security Systems Ltd., 56,539; Olivetti Systems and Networks Canada Ltd., 1,710,915; I. Olson, 44,936; O.M. Video, 47,111; M.T. O'Toole, 56,760; Peat Marwick Thorne, 319,734; T. Pelpola, 68,980; Perfect Printing Co. Ltd., 67,459; Personal Alarm and Signal Systems Inc., 111,871; Pitney Bowes, 190,129; Postage by Phone, 240,000; R.J. Powers, 45,001; The Printing Corporation Inc., 61,226; Prism Data Services Ltd., 195,399; Professional Computer Consultants Group Ltd., 320,917; Purolator Courier Ltd., 378,537; Queen City Bedding Co. Ltd., 86,612; Queen's Landing Inn, 141,613; Queen Street Mental Health Centre, 196,755; R. Ramnarine, 87,664; RDP Fulfillment Corporation, 55,197; B.J. Reade, 71,932; Recycle Systems Office Product, 133,096; The Regional Municipality of Peel, 169,742; W.T. Reinhardt, 82,557; Relational Solutions, 257,647; Remtron Office Systems Ltd., 174,726; Richlore Construction Ltd., 63,604; RMRS System (Postage By Phone), 421,000; R. Romain, 86,651; Roman Catholic Episcopal Corp., 55,600; Rosedale Livery Ltd., 254,859; R. Stafford and Associates Ltd., 341,279; O.H.T. Rudzik, 60,000; J.R. Sams, 51,742; Sawchuk Peach Associates, 60,000; A.E. Schattmann, 54,751; V. Schmolka, 48,288; R.C. Sculthorpe, 53,282; Sentry Envelopes Ltd., 76,325; Sheridan College of Applied Arts and Technology, 49,800; R.S. Shortell, 51,053; Silhouette Productions Inc., 94,798; B. Sinai, 70,119; J.F. Sinden, 52,705; G.E. Smith, 49,251; Snyder Furniture Ltd., 218,103; Southam Paragon Graphics Ltd., 51,099; C. Starr, 46,572; D.I. Stewart, 62,302; W.H. Stewart, 57,954; Stirling Douglas Group, 107,486; STM Systems Corp., 85,100; Strategic Resources Inc., 199.650; A. Suissa, 69.816; Systems Business Forms Ltd., 97,684; Technology Transfer, 141,999; Tella Inc., 81,261; Thomson Professional Publishing Canada, 1,100,383; Thorn Press Ltd., 81,952; Tippet-Richardson Ltd., 58,652; Tory Tory DesLauriers and Binnington, 232,005; Toshiba of Canada Ltd., 114,358; Total Office Systems Ltd., 368,022; R.A. Trachy,

54,953; Triform Business Systems Ltd., 79,778; TV Ontario, 110,000; Ultra, 73,734; Unique Envelope Inc., 93,029; Unisys Canada Inc., 75,749; University of Ottawa, 205,121; The University of Western Ontario, 137,985; D.V. Usher, 81,031; A. Vaillancourt, 47,374; G.R. Van Walleghem, 53,974; VGL Consulting, 112,950; Vipra Labs Inc., 108,588; Voyageur Airways, 96,476; D.P. Wahlberg, 55,802; J. Walsh, 44,857; Walsten Air Service, 236,908; Waterloo Regional Police Force, 86,656; Webcom Ltd., 190,205; J.R. Wee, 105,487; F. Weinper, 82,647; Westbridge Computer Corp., 271,092; Western Judicial Education Centre, 14,003; Westland Construction Ltd., 573,000; E. Wiley, 54,093; William M. Mercer Ltd., 61,298; L.J. Wolf, 55,357; K.L. Woon Sam, 44,557; C.G. Woron, 48,629; W.V. Wallans Contracting Ltd., 234,790; P.E. Wylie, 56,583; Xerox Canada Ltd., 728,941; 1st Forms Inc., 81,341; 4 Office Automation Ltd., 2,028,007; Accounts under \$44,000—54,273,426.

Royal Commissions (\$2,265,211):

Administration (\$108,516):

Assist with the administration and support of Royal Commissions and Judicial Inquiries.

Salaries and Wages (\$94,644):

Attorney General of Ontario, 92,969; Accounts under \$44,000-1,035.

Temporary Help Services (\$640): Accounts under \$44,000-640.

Employee Benefits (\$10,900):

Payments re: Canada Pension Plan, Group Life Insurance, Unemployment Insurance-10,900.

Travelling Expenses (\$12): Accounts under \$8,000—12.

Other Payments (\$2,960): Accounts under \$44,000-2,960.

Houlden Records Review (\$5,971):

The expenditures are for storage fees for the documents from the Houlden Inquiry which are required to be held in storage for five years.

Other Payments (\$5,971): Accounts under \$44,000—5,971.

Niagara Regional Police Force (\$1,403,350):

To inquire into, report upon, and make recommendations with respect to the operation and administration of the Niagara Regional Police Force since its inception in 1971.

Salaries and Wages (\$181,144):

Attorney General of Ontario, 137,186; Accounts under \$44,000-43,958.

Employee Benefits (\$10,732):

Payments re: Canada Pension Plan, Group Life Insurance, Unemployment Insurance-10,732.

Travelling Expenses (\$7,320): Accounts under \$8,000-7,320.

Other Payments (\$1,204,154):

W.E. Colter, 73,388; Fasken, Campbell, Godfrey, 730,846; Metropolitan Toronto Police, 113,370; McNaughton Reid, 44,949; The Law Service Bureau, 69,000; Accounts under \$44,000—172,601.

Planning and Development Reform in Ontario (\$747,374):

The Commission on Planning and Development Reform in Ontario was appointed to inquire into and report on the relationship between the public and private interests in land use planning in Ontario.

Salaries and Wages (\$122,120): Attorney General of Ontario, 121,156; Accounts under \$44,000—157.

Temporary Help Services (\$807): Accounts under \$44,000—807.

Employee Benefits (\$8,252):

Payments re: Canada Pension Plan, Group Life Insurance, Unemployment Insurance-8,252.

Travelling Expenses (\$51,048): Accounts under \$8,000—51,048.

Other Payments (\$565,954):

D. Crosbie, 50,463; Lehman and Associates, 44,616; G.E. Penfold, 62,119; J. Sewell, 79,199; T. Vigod, 60,571; Accounts under \$44,000—268,986.

#### Grants, Subsidies, etc. (\$236,519,584):

Contribution to Legal Aid Fund, Law Society of Upper Canada (\$221,703,900): Legal Aid Fund, Law Society of Upper Canada, 221,913,900.

Less: Recoveries from Other Ministries (\$210,000): Office Responsible for Women's Issues, 210,000.

Compensation to Victims of Crime (\$12,217,689): Sundry Persons in accordance with the *Law Enforcement Compensation Act*, 12,217,689.

Native Court Worker Program (\$1,405,700): Ontario Federation of Indian Friendship, 1,246,176, Accounts under \$109,000—159,524.

Community/Citizen Groups Support, 351,093.

Frontenac Family Referral Service, 119,784.

Supervised Access Pilot Project, 137,575.

Account under \$109,000-583,843.

# Less: Recoveries from Other Ministries/Agencies re: Seconded Common Legal Services and Civil Law Office (\$35,577,197):

Agriculture and Food, 728,660; Attorney General, 1,763,717; Citizenship, 52,450; Colleges and Universities, 126,150; Community and Social Services, 1,995,337; Consumer and Commercial Relations, 3,123,294; Correctional Services, 578,330; Culture and Communications, 1,057,846; Education, 789,561; Energy, 366,827; Environment, 3,377,570; Financial Institutions, 1,424,465; Government Services, 1,452,791; Health, 2,529,830; Housing, 2,948,443; Human Resources Secretariat, 525,254; Management Board, 174,147; Industry, Trade and Technology, 935,314; Labour, 2,986,337; Municipal Affairs, 1,177,265; Ontario Native Affairs Secretariat, 345,304; Natural Resources, 1,701,341; Northern Development and Mines, 509,285; Ontario Energy Board, 242,510; Revenue, 1,313,196; Skills Development,

142,271; Solicitor General, 1,105,751; Tourism and Recreation, 380,861; Transportation, 1,108,774; Treasury and Economics, 562,499; Accounts under \$44,000—51,817.

## Statutory (\$2,817,349)

## Minister's Salary (\$31,749)

# Parliamentary Assistant's Salary (\$3,673)

# The Proceedings Against the Crown Act (\$1,721,045)

Cloutier, Gordon, Pauline and Sylvain, Everett, Kirk and Robert, 50,000; DaSilva, Francisco and Maria, 56,318; Exploracom Employees' Claims, 45,451; Haase, Robert and Roto Bingo Inc., 160,000; Hay Bay Farm Limited, 250,000; Heller, James, 44,647; Hysert, Ann, Gary and Alexander, 72,241; Johnson, Stanley Gordon, 87,911; McClure Crescent-Radio Active Soil Claims, 325,000; Parr, James, 150,000; RoKeby, Michael C., 207,500; Accounts under \$44,000-271,977.

Payments under the Ministry of Treasury and Economics Act (\$343,754)

# Allowances to Supreme Court Judges (\$238,209)

Allowances under \$44,000-238,209.

# Allowances to District Court Judges (\$478,919)

Allowances under \$44,000-478,919.

# Summary of Expenditure

Total Expenditure, Ministry of the Attorney General		\$692,950,996
Statutory		690,133,647 2,817,349
Other Payments	331,382,754	
Travelling Expenses	6,248,972	
Employee Benefits	54,459,987	
Salaries and Wages	298,041,934	
voled		

# CABINET OFFICE

# **DETAILS OF EXPENDITURE**

Voted

#### Salaries and Wages (\$6,323,064)

Temporary Help Services (\$575,752):

Management Board, 125,534; Pinstripe Personnel Inc., 64,998; SDM Word Processing Services, 45,447; University of Toronto, 106,109; Accounts under \$44,000-233,664.

Payments to Other Ministries (\$381,096):

Attorney General, 105,585; Citizenship, 48,701; Community and Social Services, 76,847; Health, 51,381; Accounts under \$44,000—98,582.

Less: Recoveries from Other Ministries (\$543,721):

Government Services, 131,563; Office for the Greater Toronto Area, 59,125; Management Board, 60,067; Solicitor General, 59,766; Accounts under \$44,000-233,200.

# Employee Benefits (\$1,085,577)

Payments for: Canada Pension Plan, 81,701; Employer Health Tax, 114,175; Public Service Pension Fund, 533,415; Unfunded Liability—Public Service Pension Fund, 116,555; Unemployment Insurance, 138,052; Accounts under \$44,000—85,750.

Other Benefits: Accounts under \$44,000-24,190.

Workers' Compensation Board, 84.

Payments to Other Ministries (\$80,129): Accounts under \$44,000-80,129.

Less: Recoveries from Other Ministries (\$88,474): Accounts under \$44,000—88,474.

#### Travelling Expenses (\$68,773)

P. Barnes, 2,598; M. Mendelson, 5,441; Accounts under \$8,000-60,734.

#### **Other Payments (\$3,402,115)**

Materials, Supplies, etc. (\$3,402,115):

Apple Canada Inc., 301,785; Donegan Consulting, 45,265; Everest Computer Systems, 69,191; Executive Furniture Rentals, 107,506; Knoll North American Corp., 70,357; Ministries: Office of the Assembly, 53,831; Government Services, 837,718; Health, 195,696; Management Board, 52,743; Treasury and Economics, 62,642; QMS Canada Inc., 53,222; Xerox Canada Ltd., 90,756; Accounts under \$44,000—1,519,263.

Less: Recoveries from Other Ministries (\$57,860): Accounts under \$44,000-57,860.

# **PUBLIC ACCOUNTS, 1991-92**

# CABINET OFFICE — Concluded

# **Summary of Expenditure**

Total Expenditure, Cabinet Office	\$10,879,529
Other Payments	3,402,115
Travelling Expenses	68,773
Employee Benefits	1,085,577
Salaries and Wages	6,323,064
Voled	

Vot

# OFFICE OF THE CHIEF ELECTION OFFICER

#### Warren R. Bailie, Chief Election Officer

## **DETAILS OF EXPENDITURE**

#### Voted

#### Salaries and Wages (\$852,609)

## Employee Benefits (\$159,927)

Payments for: Public Service Pension Fund, 61,530; Accounts under \$44,000-89,234.

Other Benefits: Accounts under \$44,000-9,163.

# Statutory—The Election Act (\$2,873,504)

#### **Temporary Help Services (\$740,413)**

Ministry of Treasury and Economics, 391,918; Accounts under \$44,000-348,495.

## Travelling Expenses (\$17,402)

Accounts under \$8,000-17,402.

#### **Other Payments (\$1,542,531)**

Materials, Supplies, etc. (\$1,542,531): Barnes Security Services (1987) Ltd., 89,393; Ministry of Government Services, 1,042,192; Accounts under \$44,000-410,946.

# **Electoral District Payments (\$573,158)**

Algoma, 2,652; Algoma-Manitoulin, 2,096; Beaches-Woodbine, 609; Brampton North, 960; Brampton South, 694; Brantford, 1,277; Brant-Haldimand, 440,674; Bruce, 1,541; Burlington South, 708; Cambridge, 761; Carleton, 1,452; Carleton East, 2,074; Chatham-Kent, 931; Cochrane North, 1,819; Cochrane South, 2,272; Dovercourt, 658; Downsview, 701; Dufferin-Peel, 681; Durham Centre, 543; Durham East, 1,048; Durham West, 657; Durham-York, 417; Eglinton, 1,239; Elgin, 417; Essex-Kent, 1,621; Essex South, 1,911; Etobicoke-Humber, 389; Etobicoke-Lakeshore, 5; Etobicoke-Rexdale, 906; Etobicoke West, 6,169; Fort William, 1,941; Fort York, 892; Frontenac-Addington, 1,341; Grey, 653; Guelph, 1,124; Halton Centre, 359; Halton North, 1,164; Hamilton Centre, 1,246; Hamilton East, 994; Hamilton Mountain, 1,041; Hamilton West, 1,064; Hastings-Peterborough, 1,160; High Park-Swansea, 1,319; Huron, 1,374; Kenora, 1,513; Kitchener, 1,117; Kitchener-Wilmot, 551; Lake Nipigon, 2,100; Lambton, 1,176; Lanark-Renfrew, 1,779; Lawrence, 356; Leeds-Grenville, 90; Lincoln, 1,264; London Centre, 665; London North, 1,383; London South, 828; Markham, 644; Middlesex, 1,399; Mississauga East, 769; Mississauga North, 715; Mississauga South, 402; Mississauga West, 579; Muskoka-Georgian Bay, 118; Nepean, 2,124; Niagara Falls, 1,318; Niagara South, 1,320; Nickel Belt, 712; Nipissing, 2,397; Norfolk, 715; Northumberland, 530; Oakville South, 797; Oakwood, 340; Oriole, 627; Oshawa, 763; Ottawa Centre, 787; Ottawa East, 1,666; Ottawa South; 1,093; Ottawa West, 1,882; Oxford, 743; Parkdale, 671; Parry Sound, 1,789; Perth, 623; Peterborough, 1,265; Port Arthur, 1,065; Prescott and Russell, 5,950; Prince Edward-Lennox-South Hastings, 946; Quinte, 1,576; Rainy River, 1,521; Renfrew North, 1,947; Riverdale, 616; St. Andrew-St. Patrick, 604; St. Catharines, 1,316; St. Catharines-Brock, 112; St. George-St. David, 436; Sarnia, 1,245; Sault Ste. Marie, 2,250; Scarborough-Agincourt, 609; Scarborough Centre, 382; Scarborough East, 612; Scarborough-

# **OFFICE OF THE CHIEF ELECTION OFFICER — Concluded**

Ellesmere, 355; Scarborough West, 380; Simcoe Centre, 978; Simcoe West, 648; Stormont, Dundas and Glengarry and East Grenville, 18; Sudbury, 1,670; Sudbury East, 1,922; Timiskaming, 2,169; Victoria-Haliburton, 804; Waterloo North, 1,245; Welland-Thorold, 1,059; Wellington, 1,346; Wentworth East, 1,100; Wentworth North, 691; Willowdale, 665; Wilson Heights, 108; Windsor-Riverside, 752; Windsor-Sandwich, 993; Windsor-Walkerville, 764; York Centre, 701; York East, 272; York Mills, 848; York North, 735; York South, 590; Yorkview, 668.

# Less: Recoveries from Electoral District Payments (\$2,674):

Cornwall, 427; Don Mills, 801; Kingston and the Islands, 286; Ottawa-Rideau, 940; Simcoe East, 220.

## Summary of Expenditure

Statutory	1,012,536 2,873,504
Total Expenditure, Office of the Chief Election Officer	\$3,886,040

# MINISTRY OF CITIZENSHIP

Hon. Elaine Ziemba, Minister

# **DETAILS OF EXPENDITURE**

Voted

# Salaries and Wages (\$22,417,494)

Temporary Help Services (\$617,492):

Keith Bagg Temporary Service, 42,497; Kelly Temporary Services Ltd., 75,581; Management Board, 209,890; Quantum Management Service, 55,889; Word Plus, 59,047; Accounts under \$44,000—174,588.

Payments to Other Ministries/Agencies (\$609,034):

Culture and Communications, 241,317; Office for Disability Issues, 64,472; Transportation, 47,524; Treasury and Economics, 56,920; Accounts under \$44,000—198,801.

Less: Recoveries from Other Ministries (\$424,108):

Cabinet Office, 48,701; Industry, Trade and Technology, 86,796; Management Board, 119,078; Office for Seniors' Issues, 44,822; Accounts under \$44,000—124,711.

## Employee Benefits (\$3,814,129)

- Payments for: Canada Pension Plan, 323,846; Group Life Insurance, 39,380; Long Term Income Protection, 182,086; Employer Health Tax, 423,149; Supplementary Health and Hospital Plan, 135,893; Dental Plan, 116,422; Public Service Pension Fund, 1,331,407; Unfunded Liability— Public Service Pension Fund, 381,861; Unemployment Insurance, 582,838.
- Other Benefits: Maternity Leave Allowances, 139,863; Severance Pay, 128,802; Death Benefits, 3,626; Voluntary Exit Options, 312.

Workers' Compensation Board, 32,214.

Payments to Other Ministries (\$100,410): Accounts under \$44,000—100,410.

Less: Recoveries from Other Ministries/Agencies (\$107,980): Management Board, 43,471; Accounts under \$44,000—64,509.

#### Travelling Expenses (\$2,177,370)

Hon. E. Ziemba, 19,790; J. Carter, 184; G. Malkowski, 4,848; S.K. Lal, 3,876; G.A. Besharah, 11,016;
M. Branch, 12,625; W.J. Burns, 11,615; G.O. Chaput, 17,388; D.A. D'Ignazio, 13,544; A. Farraway, 13,491; C. Frazee, 8,812; S.S. Gill, 9,774; D. Horne, 9,843; M.C. Joakim, 10,674; V. Lakhani, 28,327; J. Lavell, 16,894; J.Y. Leduc, 9,544; J.D. Polley, 12,171; R.M. Potvin, 10,334; N. Recollet, 17,684; D.J. Russell, 8,590; P. Sabourin, 19,110; M. Schreiter, 8,790; J. St-Onge, 8,574; D. Welch, 13,402; J. Westmoreland-Traore, 40,394; S. Yacoub, 10,024; U. Zaidi, 10,545; Accounts under \$8,000—1,815,507.

#### Other Payments (\$33,352,234)

Materials, Supplies, etc. (\$7,940,916):

Allied Translation Experts, 135,589; Avebury Research and Consulting, 54,395; Berlitz Translation Services, 77,936; Compugen Systems Ltd., 244,306; Computer Junction, 59,579; The

# **MINISTRY OF CITIZENSHIP** — Continued

Coopers and Lybrand, 74,643; Cornish Roland, 49,509; Doris Marshall Institute, 59,793; G.B. Catering Limited, 100,643; Golden, Green and Chercover, 118,258; International Reporting Inc., 153,560; Keywest Micro Inc., 213,013; Love Printing Service Ltd., 49,417; Media Buying Services Ltd., 78,934; Micro Mart Computers Ltd., 47,441; Ministries: Attorney General, 83,399; Culture and Communications, 344,353; Education, 78,415; Government Services, 492,440; Management Board, 81,734; Office for Seniors' Issues, 61,113; Solicitor General, 51,472; Transportation, 54,483; OMNICOM, 101,548; Osgoode Technical Translations, 117,425; Patrick Office Inc., 55,777; Professional Computer, 92,826; Reff Inc., 82,427; Sightlines Productions Ltd., 131,692; Toshiba of Canada Ltd., 63,471; Unistep Technologies, 82,710; Victory Verbatim Reporting, 50,156; Accounts under \$44,000-4,398,459.

#### Less: Recoveries from Other Ministries/Agencies (\$795,620):

Citizenship, 340,769; Office for Disability Issues, 347,317; Management Board, 107,534.

#### Grants, Subsidies, etc. (\$29,594,550):

Barbra Schlifer Commemorative Clinic, 256,346; Catholic Immigration Centre, 1,599,574; Cat Lake First Nation, 423, 941; Centre Communautaire Francophone Windsor/Essex, 250,000; Centre Cultureal Les Trois P'tits Points, 214,520; Centre for Spanish Speaking Peoples, 112,830; Chiefs of Ontario, 135,063; Chinese Information and Community Services, 187,550; Costi-lias Immigrant Services, 254.620; Curve Lake First Nation, 301.538; Dixon Hall, 172.922; Folk Arts Council St. Catharines Multicultural Centre, 216,135; Human Services of Scarborough, 247,883; Humber College of Applied Arts and Technology, 110,000; Immigrant and Visible Minority Women Against Abuse, 179,527; Information Niagara, 132,307; Institute of Peace and Conflict Studies, 121,500; Kasabonika Lake First Nation, 411,860; Kingston and District Immigration Services, 148,405; Kitchener-Waterloo Multicultural Centre, 163,745; London Cultural Interpretation Services, 146,000; London Cross Cultural Learner Centre, 116,880; Malton Social Planning Centre, 112,829; Mohawks of the Bay of Quinte, Tyendinaga Mohawk Territory, 112,353; Mohawks Council of Akwesasne, 581,921; Multicultural Association of Northwest Ontario, 205,740; Multicultural Assistance Services of Peel, 152,789; Nippising Band of Ojibways, 311,932; Nishnawbe-Aski Nation, 209,792; Ontario Council of Agencies Serving Immigrants, 175,448; Ontario Federation of Indian Friendship, 1,260,393; Ontario Native Women's Association Centre, 146,640; Pays Plat First Nation, 226,689; Pwi-Di-Goo-Zing Nee-Yaa-Shing Chief's Advisory Services, 152,250; Rexdale Women's Centre, 176,510; Shoal Lake #39 First Nation, 415,671; St. Stephen's Community House, 146,430; St. Vladimir's Ukrainian Orthodox Cathedral, 196,792; Thunder Bay Multicultural Association, 241,516; T.E.S.L. Association of Ontario, 122,507; Three First Nations Anicinabe Partnership, 260,100: Ukrainian Canadian Congress Ontario Provincial Council, 164,000; University Settlement Recreation Centre, 115,400; Volunteer Ontario, 140,000; Wapekena First Nation Angling Lake, 130,407; West Bay First Nation, 678,096; Wikwemikong Development Commission, 130,452; Wunnumin Lake First Nation Wunnumin Lake, 297,454; Accounts under \$109,000-16,827,293.

Less: Recoveries from Other Ministries/Agencies (\$3,387,612):

Citizenship, 1,530,100; Office for Disability Issues, 1,325,532; Management Board, 265,765; Accounts under \$109,000-266,215.

#### Statutory (\$51,259)

#### Minister's Salary (\$31,749)

# **PUBLIC ACCOUNTS, 1991-92**

# MINISTRY OF CITIZENSHIP — Concluded

# Parliamentary Assistant's Salary (\$19,510)

G. Malkowski April 1,1991 to March 31,1992	. 9,808
J. Carter August 16,1991 to March 31,1992	. 6,135
D. Drainville April 1,1991 to August 15,1991	. 3,567

# Summary of Expenditure

Total Expenditure, Ministry of Citizenship		\$61,812,486
Statutory		61,761,227 51,259
Other Payments	33,352,234	
Travelling Expenses	2,177,370	
Employee Benefits	3,814,129	
Salaries and Wages	22,417,494	
Voted		

# MINISTRY OF COLLEGES AND UNIVERSITIES

#### Hon. Richard Allen, Minister

#### DETAILS OF EXPENDITURE

Voted

#### Salaries and Wages (\$14,637,061)

Temporary Help Services (\$534,433):

Alba Personnel, 50,006; Management Board, 312,560; Manpower Temporary Services—Thunder Bay, 88,006; Accounts under \$44,000—83,861.

#### Employee Benefits (\$2,817,274)

Payments for: Canada Pension Plan, 197,413; Group Life Insurance, 30,910; Long Term Income Protection, 109,063; Employer Health Tax, 269,581; Supplementary Health and Hospital Plan, 95,579; Dental Plan, 89,283; Public Service Pension Fund, 1,026,330; Unfunded Liability—Public Service Pension Fund, 368,421; Unemployment Insurance, 349,459; Accounts under \$44,000— 11,844.

Other Benefits: Maternity Leave Allowances, 72,168; Severance Pay, 96,557; Death Benefits, 3,000.

Workers' Compensation Board, 37,862.

Payments to Other Ministries (\$59,804): Accounts under \$44,000-59,804.

#### Travelling Expenses (\$381,270)

B.J. Shapiro, 15,025; B. Goodman, 11,045; J. Kusznier, 15,452; L.J. Poirier, 8,296; R. Jackson, 15,816; W. Walsh, 22,614; Accounts under \$8,000-293,022.

#### Other Payments (\$3,278,487,644)

Materials, Supplies, etc. (\$7,444,485):

Allan Crawford Associates Ltd., 118,674; Apple Canada Inc., 45,238; Bell Canada, 77,988; Business Data Services Ltd., 105,358; Canadore College, 50,602; City of Thunder Bay, 417,057; Coopers and Lybrand Consulting Group, 295,100; Hewlett Packard (Canada) Ltd., 47,092; The Impact Group, 60,000; Mohawk Data Sciences Canada Ltd., 69,907; Pixel Productions, 175,000; R M R S Systems Ltd., 103,200; Seneca College of Applied Arts and Technology, 75,174; Sheridan College of Applied Arts and Technology, 67,512; University of Toronto, 85,393; Value Added Systems Inc., 54,101; Webcom Ltd., 304,192; York University, 223,558; Young's Data Centre Ltd., 196,181; Accounts under \$44,000—3,752,433.

Payments to Other Ministries (\$1,120,725):

Attorney General, 163,095; Government Services, 837,552; Management Board, 73,791; Accounts under \$44,000—46,287.

Grants, Subsidies, etc. (\$3,271,043,159): Named Grants (\$221,366):

Council of Ministers of Education Canada, 221,366.

Association des universitiés partiellement ou entièrement de langue française, 30,000.

# **MINISTRY OF COLLEGES AND UNIVERSITIES — Continued**

Canadian Bureau for International Education, 65,000.

Canadian Institute for Advanced Research, 1,250,000.

Centres of Entrepreneurship (\$900,000):

Canadore College, 150,000; Centennial College, 150,000; Confederation College, 150,000; Ryerson Polytechnical Institute, 150,000; St. Lawrence College, 150,000; York University, 150,000.

Less: Recoveries from Other Ministries (\$900,000): Industry, Trade and Technology, 900,000.

Centre for International Business—York University, 1,350,000.

Centre for International Studies-University of Toronto, 579,800.

Four Motors Initiatives, 191,372.

Ontario Jiangsu Agreement—York University, 350,342.

University Research Incentive Fund (\$6,744,741):

Carleton University, 76,668; Lakehead University, 80,968; Laurentian University, 141,650; McMaster University, 300,853; Queen's University, 928,284; Ryerson Polytechnical Institute, 71,447; Trent University, 78,569; University of Guelph, 445,557; University of Ottawa, 490,222; University of Toronto, 1,917,534; University of Waterloo, 1,157,209; University of Western Ontario, 357,700; University of Windsor, 698,080.

Less: Recoveries from Other Ministries (\$6,744,741): Industry, Trade and Technology, 6,744,741.

Experience '91 Program, 250,502.

Less: Recoveries from Other Ministries (\$250,502): Management Board, 250,502.

Grants for Universities and Related Organizations Operating Costs (\$1,945,073,570):

Algoma University College, 3,635,953; Brock University, 44,447,069; Carleton University, 97,563,658; College de Hearst, 1,590,468; Dominicain College, 267,689; Lakehead University, 35,512,315; Laurentian University, 49,779,453; McMaster University, 122,698,372; Nipissing University College, 8,392,426; Ontario College of Art, 11,296,233; Ontario Institute for Studies in Education, 25,053,139; Quebec Government, 320,081; Queen's University, 133,782,148; Ryerson Polytechnical Institute, 74,585,557; Trent University, 25,758,421; TV Ontario, 1,107,454; University of Guelph, 111,780,951; University of Ottawa, 168,989,485; University of Toronto, 398,675,538; University of Waterloo, 139,832,541; University of Western Ontario, 182,671,197; University of Windsor, 74,729,315; Wilfrid Laurier University, 40,607,182; York University, 192,526,010; Accounts under \$109,000—30,428.

Less: Recoveries from Other Ministries (\$559,513):

Citizenship, 167,425; Education, 50,000; Office Responsible for Women's Issues, 297,088; Accounts under \$109,000-45,000.

Grants to Universities and Related Organizations to Compensate for Municipal Taxation (\$16,214,475):

Algoma University College, 22,500; Brock University, 422,250; Carleton University, 1,088,325; College de Hearst, 3,900; Dominicain College, 3,975; Lakehead University, 318,600; Laurentian University, 370,575; McMaster University, 957,450; Nipissing University

40

# MINISTRY OF COLLEGES AND UNIVERSITIES — Continued

College, 57,900; Ontario College of Art, 97,200; Ontario Institute for Studies in Education, 62,100; Queen's University, 986,700; Ryerson Polytechnical Institute, 665,475; Trent University, 282,300; University of Guelph, 952,800; University of Ottawa, 1,142,775; University of Toronto, 2,869,500; University of Waterloo, 1,320,150; University of Western Ontario, 1,639,050; University of Windsor, 775,125; Wilfrid Laurier University, 417,750; York University, 1,758,075.

Grants to Universities and Related Organizations for Capital Projects (\$124,557,373):

Algoma University College, 3,136,800; Brock University, 5,178,400; Carleton University, 9,926,650; College de Hearst, 577,600; Lakehead University, 4,867,898; Laurentian University, 2,724,000; McMaster University, 7,335,511; Nipissing University College, 1,999,642; Ontario College of Art, 227,400; Queen's University, 3,925,198; Ryerson Polytechnical Institute, 9,081,860; Trent University, 6,705,046; University of Guelph, 10,593,760; University of Ottawa, 7,065,065; University of Toronto, 14,032,293; University of Waterloo, 4,291,172; University of Western Ontario, 10,130,697; University of Windsor, 9,279,383; Wilfrid Laurier University, 2,070,964; York University, 14,817,734.

Less: Recoveries from Other Ministries (\$3,409,700): Energy, 3,046,600; Industry, Trade and Technology, 363,100.

- Grants to Colleges of Applied Arts and Technology and Other Organizations for Operating Costs (\$826,945,500):
  - Algonquin College, 64,367,236; Cambrian College, 31,730,670; Canadore College, 21,041,743; Centennial College, 43,976,784; Conestoga College, 29,757,847; Confederation College, 29,306,847; Durham College, 20,101,743; Fanshawe College, 49,343,856; George Brown College, 61,826,785; Georgian College, 30,672,133; Humber College, 57,976,219; La Cité Collegiale, 30,053,965; Lambton College, 13,831,504; Loyalist College, 17,772,893; Mohawk College, 56,121,978; Niagara College, 24,904,907; Northern College, 16,809,936; Sault College, 18,580,759; Seneca College, 67,952,125; Sheridan College, 48,909,028; Sir Sandford Fleming College, 27,161,837; St. Clair College, 29,036,034; St. Lawrence College, 35,255,449; TV Ontario, 416,570; Accounts under \$109,000—374,652.
  - Less: Recoveries from Other Ministries (\$338,000): Citizenship, 168,000; Health, 170,000.
- Grants to Colleges of Applied Arts and Technology to Compensate for Municipal Taxation (\$7,361,025):
  - Algonquin College, 527,250; Cambrian College, 274,350; Canadore College, 179,250; Centennial College, 456,825; Conestoga College, 246,975; Confederation College, 195,000; Durham College, 209,625; Fanshawe College, 475,725; George Brown College, 483,825; Georgian College, 303,825; Humber College, 664,875; Lambton College, 143,025; Loyalist College, 178,500; Mohawk College, 413,700; Niagara College, 255,525; Northern College, 96,375; Sault College, 146,850; Seneca College, 661,425; Sheridan College, 542,475; Sir Sandford Fleming College, 289,500; St. Clair College, 301,575; St. Lawrence College, 314,550.

Native Organizations (\$622,308): Accounts under \$109,000-622,308.

Grants to Colleges of Applied Arts and Technology for Capital Projects (\$74,521,500):

Algonquin College, 879,700; Cambrian College, 2,797,828; Canadore College, 286,865; Centennial College, 6,176,950; Conestoga College, 6,194,400; Confederation College, 5,756,300; Durham College, 739,946; Fanshawe College, 4,306,441; George Brown College, 1,735,615; Georgian College, 4,581,507; Humber College, 1,512,969; La Cité Collegiale, 546,500; Lambton College, 5,185,239; Loyalist College, 788,211; Mohawk College, 11,650,402; Niagara College, 1,269,351; Northern College, 5,938,900; Sault

# MINISTRY OF COLLEGES AND UNIVERSITIES — Concluded

College, 2,810,500; Seneca College, 1,636,236; Sheridan College, 4,857,688; Sir Sandford Fleming College, 2,109,600; St. Clair College, 2,654,560; St. Lawrence College, 964,435.

Less: Recoveries from Other Ministries (\$858,643): Energy, 858,643.

Student Support (\$271,709,528):

Ontario Graduate Scholarship, 13,086,567; Ontario/Quebec Exchange Fellowship, 84,043; Ontario Student Assistance Program, 257,037,148.

Second Language Programs (\$1,501,770): Accounts under \$109,000—1,501,770.

Total Other Payments	

Statutory (\$9,806)

#### Minister's Salary (\$Nil)

Hon. R. Allen ...... April 1, 1991 to March 31, 1992 ..... Nil

# Parliamentary Assistant's Salary (\$9,806)

W. Lessard August 16, 1991 to March 31, 1992	6,135
C. Haeck April 1, 1991 to August 15, 1991	3,671

#### Summary of Expenditure

Total Expenditure, Ministry of Colleges and Universities	\$3,296,333,055
Statutory	3,296,323,249 9,806
Other Payments	
Travelling Expenses	)
Employee Benefits	
Salaries and Wages 14,637,061	
Voted	

# MINISTRY OF COMMUNITY AND SOCIAL SERVICES

Hon. Marion Boyd, Minister Hon. Zanana Akande, Minister

# DETAILS OF EXPENDITURE

Voted

## Salaries and Wages (\$444,175,557)

Temporary Help Services (\$2,955,198):

Barbara Personnel Inc., 60,776; Canadian Corps of Commissionaires, 185,666; DGS Personnel, 100,211; Drake Office Overload, 79,899; Linda Kaye and Associates Inc., 48,719; Kelly Temporary Services, 50,928; Management Board, 925,013; Manpower Temporary Services Ltd., 53,771; P.D. Bureau (England), 145,186; Tempting Personnel Inc., 58,175; Personnel Department, 48,404; Toronto Hospital's Postgraduate Payroll, 187,437; T.O.S.I., 49,566; University of Toronto, 82,440; Accounts under \$44,000—879,007.

Less: Recoveries from Other Ministries (\$78,891): Accounts under \$44,000-78,891.

#### Employee Benefits (\$90,375,075)

 Payments for: Canada Pension Plan, 6,918,282; Group Life Insurance, 879,891; Long Term Income Protection, 4,277,923; Employer Health Tax, 8,728,382; Supplementary Health and Hospital Plan, 3,732,608; Dental Plan, 3,063,427; Public Service Pension Fund, 28,651,925; Unfunded Liability— Public Service Pension Fund, 10,514,384; Unemployment Insurance, 12,728,625; Accounts under \$44,000—453,890.

Other Benefits: Maternity Leave Allowances, 1,987,271; Attendance Gratuities, 229,654; Severance Pay, 2,089,420; Death Benefits, 63,880; Voluntary Exit Options, 71,138.

Workers' Compensation Board, 6,012,466.

Less: Recoveries from Other Ministries (\$28,091): Accounts under \$44,000—28,091.

#### Travelling Expenses (\$8,637,686)

Hon. M. Boyd, 1,828; Hon. Z. Akande, 6,225; C.E. Pascal, 1,223; V. Gibbons, 1,999; F. Alexander, 9,391; D.G. Aquin, 8,683; B. Bajari, 10,847; D. Bale, 10,575; M. Batrie, 10,396; D.E. Bent, 8,187; L.L. Bertolini, 14,977; M.R. Bettiol-Young, 8,342; S. Bihun, 9,371; J. Bilsbarrow, 11,821; B. Bishop, 10,104; F.J. Bodner, 10,540; R.W. Book, 8,490; S. Boo, 9,128; S. Braun, 17,935; G.M. Briand, 8,970; C. Brouillard, 18,075; J. Campbell, 8,002; V.S. Cashaback, 8,628; C.A. Caudle, 8,096; P. Christensen, 17,221; M.D. Cillis, 15,819; S.D. Clarke, 8,231; L.E. Coffin, 8,003; R. Cormier, 9,131; L. Cote, 11,672; D. Crouch, 11,889; D.J. Csabak, 9,274; L.Y. Degazio, 12,774; P. Dickman, 19,570; M.A. Di Pinto, 14,947; G.B. Drake, 19,680; C.J. Draper, 14,671; C. Dunne, 12,360; D.K. Durkot, 9,971; W.L. Eastaugh, 8,030; B.M. Elias, 8,856; D.M. Elliott, 8,584; M. Elliott, 8,868; R. Fairbridge, 16,355; M.J. Farkas, 34,018; D.W. Ferenc, 8,967; C. Ferguson, 11,151; I. Ferrari, 8,347; M. Fesnak, 14,758; J. Fitzpatrick, 8,818; J.J. Fitzpatrick, 16,751; M.E. Fotheringham, 17,750; J.F. Fraser, 12,415; R.W. Gadde, 9,651; M. Gallow, 19,180; D.E. Gannon, 8,476; E. Goss, 25,166; K. Greco, 8,464; J. Grigg, 9,376; A.V. Guillemette, 9,146; L. Hadland, 10,770; J.M. Hamilton, 12,409; F. Hamu, 8,472; J. Harmer, 12,057; D.M. Hayman, 34,891; J. Hewitt, 8,166; S. Hung, 12,423; W.L. Hutchings, 9,226; G.S. Jackson, 12,454; D. Jeffreys, 8,804; B.L. Johnson, 15,256; J.E. Kelloway-Tarrant, 12,967; C.J. King, 8,487; P. King, 15,287; F.P. Koch, 16,676; S.M.

# MINISTRY OF COMMUNITY AND SOCIAL SERVICES — Continued

Kosowick, 13,439; M.D. Lacroix, 19,438; D.J. Lafranier, 14,935; N.J. Lafreniere-Davis, 27,720; P. Lalonde, 17,187; J.H. Latimer, 10,188; C.D. Lees, 15,051; N. Lindenhoff, 9,466; J. Loft. 21,655; D.B. Low, 12,631; D. Lozier, 13,473; P. Luening, 9,664; L.H. Lunny, 12,279; J.T. Lynch, 8,763; J.K. MacDonald, 17,986; B.G. MacKinnon, 9,012; M.J. MacMillan, 13,026; R. Mahy, 10,793; F. Malvaso, 12,294; J.G. Manarin, 14,806; S.D. Mann, 11,020; G.T. Markham, 11,154; G.F. Marks, 21,179; T. Marston, 19,288; P.H. Mather, 9,555; B.E. McCauley, 12,634; G. McCombs. 11,182; K. McCorriston, 14,250; W.J. McGeagh, 14,375; R. McIver, 14,649; M.A. McMillan, 12,355; M. Meadows, 10,220; P.T. Meyer, 10,801; C.E. Morris, 12,274; K.P. Morris, 12,166; R.D. Nadon. 10.220; K.A. Nash, 11,342; M.R. Nayler, 11,087; S.H. Newroth, 9,707; P. Noble, 12,885; R.A. Nye, 20,608; K. Oper, 14,774; B.W. Pack, 12,619; J. Packer, 16,264; K.M. Penttinen, 10,483; M. Peters, 22,004; D. Petiquan, 24,611; A.K. Prasuhn, 12,355; J.H. Pride, 20,470; D.I. Pringle, 18,593; J.L. Quequish, 16,398; J.F. Rabeau, 33,690; D. Rasetti, 8,742; L.A. Richie, 22,859; R.A. Rivard, 15,696; B. Roberts, 8,792; J.D. Robertson, 8,051; M. Romano, 19,298; E. Roy, 10,401; L. Rycaj-Guillemette, 11,287; D. Salhani, 11,608; G.W. Sartain, 8,232; M.R. Seymour, 9,462; S. Sham, 8,797; A. Sikkema, 9,746; I. Singh, 15,815; B.L. Smith, 17,987; M. Snowden, 12,744; B.P. Stacev. 10,791; J. Stapleton, 8,218; P.G. Steckenreiter, 11,587; R.M. Steeves, 10,257; M.G. Stephenson, 8,860; D.C. Stone, 10,542; M. Tremblay, 20,435; J.A. Tucci, 11,835; V.A. Turner, 9,111; W.M. Turner, 8,188; D.G. Ure, 10,893; J. VanVliet, 12,529; B. Vermette, 11,663; K.A. Wakeford, 14,217; R.H. Watts, 17,097; R.A. Wells, 13,826; R.C. Wheaton, 8,365; T.W. White, 52,543; R.A. Williams, 13,306; D.W. Yanni, 9,600; S.M. Zakoor, 10,279; K. Zehr, 13,119; D. Zuccato, 12,909; Accounts under \$8,000-6,480,463.

#### Other Payments (\$7,771,027,118)

#### Materials, Supplies, etc. (\$101,095,366):

- Abbott Laboratories Ltd., 79,109; ABS System Consultants Ltd., 81,114; ABT Associates of Canada, 48,016; Achieve Group Inc., 94,026; Adult Occupational Centre, 77,722; Dr. John S. W. Aldis, 65,232; Algoma's Water Tower Inn, 50,449; Allseating Corporation, 255,513; Altone Investments Ltd., 46,365; Ansco Computer Services Ltd., 122,691; Antares Electronics Inc., 63,245; Ara Consulting Group Inc., 79,636; Atochem Canada Inc., 47,246; Ault Foods Limited, 638,087;
- BBM Human Resource Consultants Inc., 46,982; Beatrice Foods Inc., 395,548; Bassett Laudi Partners, 135,840; David Beerman, 60,825; Bell Canada, 3,465,512; Best Universal Locks Ltd., 71,020; Dr. J. Blachford, 56,283; Brighton Laundry Limited, 64,259; C.S. Brooks (Canada) Inc., 134,943; Bull Hn Information Systems Ltd., 253,928; Burgess Wholesale Ltd., 60,941; Edward W. Burrow, 78,884; Business Computer Centre Inc., 91,125; Business Systems Improvements, 59,925;
- Calendar Commercial Investigators Ltd., 45,198; Cambridge Towel Corporation, 132,186; Canada Packers Inc., 203,623; Canada Post Corporation, 1,244,536; Canebsco Subscription Services, 73,854; Dr. R.A. Carson, 67,994; Catered Affare, 44,869; Canadian Corps of Commissionaires, 419,733; Canadian Laser Products Inc., 52,131; Canadian Printco Limited, 66,306; Canadian Tire Corp. Ltd., 68,258; Centennial Plymouth Chrysler, 54,751; Centre for Research and Education in Human Services, 52,060; CGI Information Systems and Management Inc., 145,420; Clive Chamberlain, 213,938; Kathleen Chambre, 56,953; Charlez Translation Ltd., 54,629; Children's Hospital of Eastern Ontario, 51,020; CIBA-GEIGY Canada Ltd., 84,437; Commerce Press Inc., 47,674; Commercial and Industrial Moving Services, 331,762; Compugen Systems, 375,170; Computerland, 91,442; Computer Room Services Corp., 209,735; Consumers Gas Company, 610,310; Country Produce, 80,096; Crown Tek Business Centres Inc., 138,198; Crystal Springs Water Supply Company, 45,877;
- Barry G. Dalby and Associates Management Consultants, 60,194; Dale and Company Limited, 280,394; Remi Dallaire Construction, 46,139; Darnell Consulting Inc., 72,130; Datafile, 385,536; Davis and Henderson Intercheques, 71,167; Decity Systems Inc., 340,087; Del/ Charters Litho Inc., 65,233; Delta Chelsea Inn, 51,759; Derry Foods Limited, 116,316; Digital Equipment of Canada Ltd., 1,667,928; Diversey Wyandotte Inc., 79,101; D.M.R. Group Inc.,

55,828; R.A. Doran Clothing Stores Ltd., 220,381; Paul Doucette, 51,119; Drug Trading Company Ltd., 339,546;

- Ecolab Ltd., 53,530; Bruce Edmeades Sales Ltd., 88,695; Dr. R.I. Emerson, 45,538; Ernst and Young Management Consultants, 113,161; Esso Petroleum Canada, 148,283; Etobicoke Hydro, 121,307;
- File-Right Systems Ltd., 77,223; Jack Findlay Motors Ltd., 66,556; H. Fine and Sons Ltd., 48,221; Finlay Greenwood Inc., 67,226; J and D Flanagan Sales, 245,849; Patrick Ford, 46,958;
- Garden City Press Ltd., 92,532; G.B. Catering Limited, 163,598; Georgian College of Applied Arts and Technology, 121,062; Grand and Toy Ltd., 161,237; Gravenhurst Pharmacy Ltd., 50,727;
- S. Haennel, 128,353; Hamilton Computer Sales/Rentals, 563,447; Hammerson Properties Inc., 255,415; Hannah's Kitchen Restaurant and Catering, 46,252; J.V. Harrison, 52,574; Health Care Systems Inc., 216,353; Hendrix Hotel and Restaurant Equipment, 61,447; Hickeson-Langs Supply Co., 1,520,493; Hidden Lane Development Corp., 59,656; Hills Bros. Beverage Inc., 44,062; Hospital Food Services—Ontario Inc., 345,727; HQR Associates Inc., 84,227; Huronia District Hospital, 98,266;
- ICG Liquid Gas Ltd., 605,189; Impact Business Forms Limited, 126,076; Ingres (Canada) Ltd., 302,283; Inter-City Papers Ltd., 87,611; International Business Forms Co., 49,486; International Social Services, 62,850; Intertan Canada Ltd., 431,916; Interware Systems Inc., 68,364; Daphne A. Intrator, 74,588;

Joyce Furniture Inc., 90,043;

Kodak Canada Inc., 193,181; Mary Patricia Koskie, 63,727; Kroehler Furniture Company, 67,643;

- L.A.M.P. Computer Services Corp., 47,565; Lancaster Business Forms Canada, 55,242; Lue Lefebvre, 48,962; Dr. J.R. Leitch, 62,099; Dr. C.E. Lindenfield, 44,018; Lipson's Stores Ltd., 94,943; Listowel Clinic, 45,000; Llewellyn Security, 64,372; London Family Court Clinic Inc., 88,435; London Hospital Linen Service, 451,845; Longo Food Service Equipment Inc., 50,095; Lutheran Community Care Centre, 44,170;
- RJR MacDonald Inc., 94,755; Mainstream '92, 132,100; Malone and Associates, 197,592; Manufacturer Finance Programs Ltd., 645,769; Maple Leaf Inc., 454,226; D. Marvin, 71,795; Stephen Mason, 88,468; W.R. McRae Company Ltd., 49,004; Mead Johnson Canada, 60,354; Meatland Noack and Hanmer Ltd., 169,619; Meritech and Associates, 56,074; Metropolitan Toronto Police, 71,407; Microage Computer Centres, 98,719; Micro Science Centre Inc., 53,320; Mid Ontario Disposal, 121,403; Milner Graphics, 221,947; Ministries: Attorney General, 1,993,671; Correctional Services, 671,589; Government Services, 15,045,898; Health, 10,632,832; Industry, Trade and Technology, 97,512; Management Board, 167,597; Transportation, 45,170; Minitel, 57,889; Model Uniform Rental Service Ltd., 106,130; Moore Business Forms and Systems Ltd., 136,303; Motion Lincoln Mercury Sales Ltd., 58,754; Motorola Information Systems, 1,719,080; Ronald A. Murdock, 70,718;
- National Bank Leasing, 110,444; New Age Word Processing, 83,245; Norpark Computer Design Inc., 90,155; Northern Telephone Ltd., 112,748; N T I Inc., 46,972;
- Oakville Hydro-Electric Commission, 145,246; Oetker Limited, 61,134; O.E. London Inc., 158,451; Ontario Association of Interval and Transition Houses, 68,325; Ontario Hydro, 1,228,926; Corporation of the City of Orillia Day Nursery, 184,640; Orillia Water Light and Power Commission, 395,798;
- Parker Project Management Group Inc., 161,268; K.J. Parsons Consulting Inc., 65,766; Perfect Printing Co. Ltd., 75,273; Perma Printing, 55,620; Personal Alarm and Signal Systems Inc.,

85,829; Petro Canada, 207,565; Phoenix Information Systems Ltd., 80,297; Pitney Bowes Leasing, 311,977; Plum Studios Inc., 65,323; Polaris Consulting Services, 122,664; Polytarp Products, 74,301; Price Daxion, 105,191; Price Waterhouse, 71,873; Primax Computer Corp., 56,128; Printing Corporation Inc., 64,124; Printing House Ltd., 64,841; Procter and Gamble Company of Canada Ltd., 320,598; Professional Computer Consultants Group Ltd., 552,636; Public Utilities Commission of Cobourg, 44,751; Public Utilities Commission of London, 132,287; Purolator Courier Ltd., 332,630; Pursuit Consulting Group Inc., 77,785;

- J. Quattrocchi and Company Ltd., 80,575; Queen's University, 1,106,581; Quinac Residence North and South, 57,184; Quinte Craft and Contract Service, 57,788; Quinte Meat Products, 185,588;
- Receiver General for Canada, 68,501; Reed Stenhouse Companies Ltd., 96,033; Reff Systems Inc., 1,579,428; Rumsey Construction (Orillia), 45,137;
- Les Samson, 49,739; Savin Canada Inc., 508,571; Saxony Sales, 49,744; Alan G. Scott, 56,987; Scott Paper Ltd., 52,737; Secured Courier Ltd., 56,934; Select Commercial Laundries Inc., 55,681; Servis Integrated Systems, 175,701; Shell Canada Products Ltd., 267,580; Shermag Inc., 46,389; Sidus Systems Canada Inc., 106,448; Siemens Electric Limited, 49,664; Simcoe Pharmacy Ltd., 48,488; Deon Sissing, 47,028; John G. Smith, 57,912; Smiths Falls Water Commission, 101,389; Soo Centre Ltd., 72,731; Southam Paragon Graphics Limited, 54,039; Catherine Steele, 220,362; Stewart Wholesale Co. Ltd., 156,312; Strano Foods Ltd., 266,436; Summit Food Distributors Inc., 162,721; Sutton and Vesca Inc., 50,802; Swail Group Inc., 141,268; Swish Maintenance Ltd., 61,629;
- Tandy Computer Centre, 512,231; Techni Flair Corporation, 52,537; Thaw Computer Technology Inc., 96,012; Thistletown Psychiatric Associates, 367,363; Thorn Press Limited, 62,987; Time Trek Communications Inc., 62,473; Toshiba of Canada Limited, 166,680; To The Point Office Consultants Inc., 76,912; Trafalgar Medical Clinic, 46,618; Translex Inc., 58,235; Trillium Footwear Co. Ltd., 57,138; Tri Plan Inc., 156,167;
- Underwear Mills Inc., 74,041; Union Gas Limited, 722,021; Unique Envelope Inc., 56,186; Unitel Communications Inc., 705,129; University of Toronto, 81,382; University of Western Ontario, 521,558; Urbana Architects Incorporated, 127,713;

Victoria Hospital Corporation, 120,839;

Elizabeth M. Waight, 79,562; P.J. Ward Associates Ltd., 182,160; Westburne Central Supply, 91,638; Weston Bakeries Limited, 123,865; Sharon L.C. White, 93,326;

Xerox Canada Inc., 629,228;

York University, 96,671;

Zed Data Systems Corp., 881,196;

1st Forms Inc., 107,235; Accounts under \$44,000-25,090,488.

Grants, Subsidies, etc. (\$7,669,931,752): Ministry Administration (\$0): Experience '91 (\$220,000): Canadian Deaf-Blind and Rubella Association, 220,000.

> Less: Recoveries from Other Ministries (\$220,000): Management Board, 220,000.

Adults' and Children's Services (\$7,669,931,752): Program Administration (\$356,030): Named Grants (\$205,500): Accounts under \$109,000-205,500.

> Policy and Program Development (\$150,530): Accounts under \$109,000—150,530.

Income Maintenance (\$4,988,872,051):

Provincial Allowances and Benefits (\$2,732,614,597):

Canadian Hearing Society, 164,276; Hakim Optical, 941,497; Imperial Optical Company, 180,357; Lenscrafters, 230,583; Ministry of Health, 920,110; Ontario Dental Assoc., 43,086,009; Optical Factory, 239,646; Public Optical, 209,604; Public Trustee, 6,431,356; Shorney's Optical, 211,753; Accounts under \$109,000-2,679,999,406.

Municipal Allowances and Benefits (\$2,052,281,716):

- Alderville Indian Band, 111,509; District of Algoma Social and Family Service, 9,602,759; Townships of Alice and Fraser, 118,546; Town of Arnprior, 600,088; Township of Asphodel, 433,650; Attawapiskat Band, 2,085,163;
- City of Barrie, 9,104,759; Batchewana Indian Band, 236,130; Bearskin Lake Band, 235,643; Beausoleil Band Council, 715,015; Township of Belmont and Methuen, 316,534; Big Grassy Band Reserve, 203,720; Brant County, 21,654,793; City of Brockville, 4,994,122; Township of Bromley, 110,959; Bruce County Social Services, 5,975,916; Townships of Burleigh and Anstruther, 192,695;
- Township of Carnarvon, 131,244; Cat Lake Band #63, 523,486; Township of Cavan, 191,941; City of Chatham, 8,524,432; Chippewas of Sarnia Indian Band, 665,932; Chippewas of The Thames, 705,459; Town of Cobalt, 169,185; District of Cochrane, 3,329,933; Constance Lake Band #92, 564,794; City of Cornwall, 10,724,835; Ojibways of Couchiching Band, 201,389; Curve Lake First Nation, 414,822;
- Town of Deep River, 114,644; Deer Lake First Nation, 1,070,116; Ojibways of Dokis Indian Band, 149,271; Town of Dryden, 448,566; County of Dufferin, 4,147,286; Township of Dummer, 280,554; Regional Municipality of Durham, 85,098,605;
- Eabametoong First Nation, 1,005,050; Township of Ear Falls, 116,283; County of Elgin, 3,063,118; Town of Englehart, 250,767; Township of Ennismore, 158,484; County of Essex, 16,517,792;
- Fort Albany Indian Band, 740,566; Fort Severn Indian Band, 378,444; Ojibways of Fort William, 404,293;
- Separated Town of Gananoque, 566,163; Ojibways of Garden River Band, 244,753; Town of Geraldton, 500,062; Ginoogaming Indian Band, 167,649; Grassy Narrows Band, 653,098; County of Grey, 12,841,597; Gull Bay Indian Band, 280,293;
- Town of Haileybury, 525,198; Regional Municipality of Haldimand-Norfolk, 8,089,025;
  County of Haliburton, 2,138,236; Regional Municipality of Halton, 21,072,244;
  Regional Municipality of Hamilton-Wentworth, 102,489,368; Township of Harvey, 343,094;
  County of Hastings, 19,474,568; Village of Havelock, 323,163;
  Township of Hinchinbrooke, 138,364; Township of Horton, 183,168; County of Huron, 2,497,632;

Township of Ignace, 127,248; Islington Band #29, 900,359;

Township Jaffray and Melick, 210,603;

- Kasabonika Lake Indian Band, 465,490; Kashechewan Band Council, 2,288,999; Town of Keewatin, 180,515; Township of Kennebec, 200,293; Unorganized District of Kenora, 4,729,367; Town of Kenora, 1,264,564; County of Kent, 14,305,651; Chippewas of Kettle and Stony Point, 356,112; Kingfisher Lake Band, 195,787; City of Kingston, 16,037,517; Township of Kingston, 1,996,916; Unorganized District of Kirkland Lake, 704,438; Town of Kirkland Lake, 1,497,404;
- Lac La Croix Band, 141,299; Lac Seul Band, 643,445; Village of Lakefield, 187,024; County of Lambton, 13,252,669; County of Lanark, 7,616,202; United Counties of Leeds and Grenville, 4,863,756; County of Lennox and Addington, 4,200,100; Town of Little Current, 133,903; City of London, 71,166,875; Longlac 58 Indian Band, 462,522; Township of Loughborough, 246,767;
- Township of Machin, 115,339; Township of Manitouwadge, 180,618; Township of Marathon, 127,270; Marten Falls First Nation, 195,370; Improvement District of Matachewan, 164,649; Township of McGarry, 186,699; Township of McNab, 247,395; Municipality of Metropolitan Toronto, 742,405,972; County of Middlesex, 4,144,354; Village of Millbrook, 138,714; Ministry of Health, 1,063,418; Ojibways of Mississauga, 200,392; Mississaugas of The New Credit Reserve, 245,485; Moose Band, 957,611; Moravian of The Thames, 310,582; Munsee Delaware Nation, 209,720; District Municipality of Muskoka, 7,956,267; Muskrat Dam Band, 135,450;
- Naicatchewenin Band, 190,228; Chippewas of Nawash Band, 364,569; Unorganized District of North Bay, 1,459,574; Town of New Liskeard, 260,942; Regional Municipality of Niagara, 54,750,205; Township of Nipigon, 140,666; Ojibways of The Nipissing, 780,931; District of Nipissing, 3,628,403; City of North Bay, 8,624,035; North Caribou Lake Indian Band, 422,052; Township of North Monaghan, 115,078; North Spirit Band, 296,903; County of Northumberland, 5,996,573; Northwest Angle Band #33, 122,694; Village of Norwood, 279,054;
- Ojibways of Onegaming, 174,356; Ontario Municipal Social Services Association, 162,730; Onyota'A:ka, 1,092,486; Osnaburgh Band, 704,291; Township of Oso, 258,034; Township of Otonabee, 296,213; Regional Municipality of Ottawa-Carleton, 219,336,609; County of Oxford, 12,732,999;
- Parry Island Indian Band, 359,390; District of Parry Sound, 7,354,747; Regional Municipality of Peel, 78,889,915; City of Pembroke, 1,471,976; County of Perth, 949,816; Township of Petawawa, 187,341; Village of Petawawa, 159,530; City of Peterborough, 16,410,423; Pic Mobert Indian Band, 346,686; Ojibways of Pic River, 136,852; Pikangikum First Nation, 2,488,525; Township of Pittsburgh, 419,148; Poplar Hill Band, 513,704; Township of Portland, 280,026; United Counties of Prescott and Russell, 12,960,927; Town of Prescott, 770,990; County of Prince Edward, 1,600,200;

Mohawks of The Bay of Quinte, 402,009;

District of Rainy River, 1,290,547; Chippewas of Rama, 495,164; Rat Portage Band, 272,860; Township of Red Lake, 350,964; Red Rock Band, 157,430; Town of Renfrew, 1,087,402; Rocky Bay Band, 344,750; Township of Rolph, Buchanan, Wylie and McKay, 150,655; Township of Ross, 160,847;

- Sachigo Lake Band, 271,625; Sagamok Anishnawbek, 547,580; Town of St. Mary's, 124,720; City of St. Thomas, 4,919,426; Sandy Lake Indian Band, 3,423,710; Chippewas of Saugeen, 399,878; City of Sault Ste. Marie, 21,587,292; Unorganized District of Sault Ste. Marie, 3,072,005; Township of Schreiber, 247,633; Seine River Indian Band, 174,174; Ojibways of Serpent River, 122,151; Ojibways of Shoal Lake Band #39, 262,393; Ojibways of Shoal Lake Band #40, 122,168; County of Simcoe, 27,733,323; Town of Sioux Lookout, 854,722; Six Nations Indian Reserve, 2,469,290; Township of Smith, 613,760; Soldiers' Aid Commission of Ontario, 151,655; Township of South Monaghan, 171,986; Township of Storrington, 110,981; City of Stratford, 1,871,676; District of Sudbury, 37,353,052;
- City of Thunder Bay, 18,696,829; Unorganized District of Thunder Bay, 1,988,090; City of Timmins, 9,208,709; Unorganized District of Timmins, 2,097,125;

United Counties of Stormont, Dundas and Glengarry, 6,082,722;

County of Victoria, 6,316,694;

Wahgoshig Indian Band, 250,848; Walpole Island First Nation, 1,019,793; Wapekeka Band, 369,989; Washagamis Bay First Nation, 249,631; Regional Municipality of Waterloo, 65,694,478; County of Wellington, 17,671,181; West Bay Band of Manitoulin Island, 464,254; Whitefish Bay Band #32A, 379,855; Wikwemikong Unceded Indian Reserve, 1,045,515; City of Winsdor, 42,855,192; Wunnumin Lake Band, 263,643;

Regional Municipality of York, 46,343,194; Accounts under \$109,000-5,804,228.

Ontario Drug Benefit Plan (\$203,966,338):

Payments to the Ministry of Health in respect of: Provincial Allowances and Benefits, 146,467,050; Municipal Allowances and Benefits, 57,499,288.

Named Grants (\$9,400): Accounts under \$109,000-9,400.

## Adult Social Services (\$926,546,546):

Senior Citizens—Operating (\$527,068,012):

- Acton Social Services and Information Centre, 170,247; Albright Garden Homes Inc., 2,502,722; District of Algoma Meals on Wheels, 6,021,736; Alzheimer Association of Ontario, 2,264,077; Anglican Houses—Cana Place, 525,871;
- Baycrest Centre for Geriatric Care, 12,570,923; Baycrest Day Care Centre, 1,230,620; Baycrest Centre Charitable Home, 1,067,792; Belvedere Heights Home for Aged, 2,096,773; Bernard Betel Centre for Creative Living, 213,032; Bethany Lodge, 1,288,413; Bluewater Rest Home Inc., 745,825; Brampton Meals On Wheels, 133,256; Branch 133 Legion Village Inc., 198,802; County of Brant, 7,469,603; Broadview Foundation—Chester Village, 1,021,932; Bronson Home, 483,963; Bruce County Social Services, 3,365,134;
- Call A Service, 145,029; City of Cambridge, 141,474; Catholic Family Services of Hamilton-Wentworth, 113,765; Canadian Hearing Society, 622,583; Canadian Red Cross Society, 2,834,702; Central Neighborhood House, 238,297; Central and Northern Etobicoke Home Support Services, 372,600; Centre D'Accueil Roger Seguin, 1,322,016; Centre de Jour Polyvalent, 247,947; Chapleau Senior Services Inc., 184,520; City of Chatham, 1,424,584; Classis Hamilton Home for the Aged, 565,957; Canadian National Institute for the Blind, 2,675,429; District of Cochrane, 4,086,258; Community Care Belleville Inc., 160,592; Community Care

East York Inc., 876,005; Community Home Assistance to Seniors, 1,119,460; Community Service to Jewish Elderly, 1,275,985; Copernicus Lodge Inc., 1,340,583; Cornwall Home Assistance Services to Seniors Inc., 140,597; Township of Cumberland, 127,404;

- Dixon Hall, 165,939; Don Mills Foundation for Senior Citizens Inc., 2,602,704; Downsview Services to Seniors, 548,765; County of Dufferin, 2,340,848; Regional Municipality of Durham, 17,159,117; Durham Regional Community Care, 886,295;
- East York Meals On Wheels Inc., 136,263; County of Elgin, 2,003,953; City of Elliot Lake, 241,078; Elliott Charitable Home for the Aged, 944,076; Erie Shores Community Transit, 125,445; County of Essex, 4,878,176; Etobicoke Meals on Wheels, 216,068;
- Fairhaven Home for Senior Citizens, 301,641; Fairview Mennonite Home, 1,081,111; Family Counselling Services of Peterborough, 314,431; Family Service Kent, 233,965; Family Services Association of Metropolitan Toronto, 169,868; Foyer Richeliew Welland Inc., 501,856; Friuli Benevolent Corporation, 113,455; County of Frontenac, 1,986,211; Fulford Home, 192,476;
- Glebe Centre Inc., 900,350; Gloucester Centre for Community Resources, 121,482; Good Companions Seniors Centre, 498,030; Good Neighbours Club, 148,808; Ina Grafton Gage Home Toronto, 1,281,459; Greater Windsor Senior Citizens Centres Assoc., 139,118; County of Grey, 1,324,118; Grey Sisters of Immaculate Conception, 3,063,263; Grove Park Home for Senior Citizens, 1,119,802;
- Regional Municipality of Haldimand-Norfolk, 7,071,602; Haldimand-Norfolk Community Support, 398,593; County of Haliburton, 1,598,856; Haliburton County Home Support Services, 217,000; Halton Centennial Manor, 7,376,483; Halton Helping Hands, 588,045; Hamilton East Community Services Corporation, 111,002; Hamilton Jewish Home for the Aged, 184,131; Regional Municipality of Hamilton-Wentworth, 10,834,393; County of Hastings, 6,067,229; Heidehof Home for the Aged, 1,078,440; Helping Hands Orillia, 414,586; Hospice of Windsor Inc., 224,000; Humbervale Day Centre for Seniors and Disabled, 306,402; County of Huron, 3,996,457;
- Idlewyld Manor, 299,537; Information London, 191,759; I O O F Home, 1,753,485; Islington Band #29, 114,415; Italian Canadian Benevolent Corporation, 6,396,402;

Jewish Social Service Agency, 129,083;

- Kenora District Home for Aged, 3,756,300; County of Kent, 2,710,257; King's Daughters Meal Services, 184,447; City of Kingston, 5,613,551; Town of Kirkland Lake, 1,598,701; City of Kitchener, 219,202; Knollcrest Lodge Limited, 1,080,163; Kristus Darzs Home for the Aged, 1,531,336;
- County of Lambton, 6,630,914; Lambton Elderly Outreach Associaton, 433,903; County of Lanark Fairview Manor, 4,148,887; La Salle Manor, 164,725; Learnington United Mennonite Home and Apartments, 1,170,049; United Counties of Leeds and Grenville, 3,616,041; County of Lennox and Addington, 1,980,927; Le Centre de pionniers, 260,075; City of London, 5,672,017;
- District of Manitoulin, 1,628,510; Markhaven Inc., 745,445; Maxville Manor, 2,280,557; Meals Here and There, 134,405; Meals On Wheels of Kitchener-Waterloo, 149,829; Memorial Boys and Girls Club, 209,421; Mennonite Home

Association, 1,333,373; Municipality of Metropolitan Toronto, 80,563,098; Metropolitan Toronto Legion Village, 418,447; Township of Michipicoten, 118,645; County of Middlesex, 3,225,373; Mid Toronto Community Services, 728,174; City of Mississauga, 147,048; Mon Sheong Foundation, 926,918; District Municipality of Muskoka, 2,277,535;

- Nepean Seniors Home Support, 198,979; Regional Municipality of Niagara, 17,239,120; District of Nipissing East, 4,097,011; District of Nipissing West, 2,912,200; Nisbet Lodge, 575,308; Northdale Manor, 292,032; Northern Ontario Community Support System, 380,000; North Frontenac Community Services Corporation, 131,554; North Hastings Volunteer Community Services, 169,666; County of Northumberland, 3,787,181; North York (Central) Meals On Wheels, 128,582; North York Senior Citizens Centre, 353,299;
- Oakville Senior Citizens Residence, 575,417; Ontario Association of Non Profit Homes and Services for Seniors, 170,066; Ontario Conference of Mennonite Churches, 841,076; Regional Municipality of Ottawa-Carleton, 17,163,312; Ottawa Jewish Home for the Aged, 988,799; Ottawa West Senior Citizen Homes Support, 253,713; City of Owen Sound, 1,101,041; County of Oxford, 2,500,454;
- Parkdale Golden Age Foundation, 194,161; Parkwood Manor, 614,678; District of Parry Sound (East), 1,608,700; Patricia Region Senior Services Inc., 573,236; Regional Municipality of Peel, 10,439,634; Pentecostal Benevolent Association of Ontario, 1,345,947; Peterborough County Community Care, 193,862; City of Peterborough, 3,246,813; United Counties of Prescott and Russell, 1,814,482; Prince Edward County Community Care for Seniors Assoc., 150,622; County of Prince Edward, 869,511;
- District of Rainy River, 3,553,750; R A I S E Home Support Services For The Elderly, 152,135; Religious Hospitallers of St. Joseph, 3,518,688; County of Renfrew, 9,881,414; Retirement Plus, 165,589; Ritz Lutheran Villa, 765,781; Rotary Laughlen Centre, 1,157,457; Bob Rumball Centre for the Deaf, 804,341;
- Sagamok Anishnawbek, 109,601; St. Christopher House, 782,162; St. Clair O'Connor Community Inc., 136,400; St. Clair West Meals-On-Wheels Inc., 414,681; St. Hilda's Towers Inc., 115,208; St. John's Retirement Homes Inc., 203,588; St. Joseph's Health Centre of London Corporation, 3,658,603; St. Joseph's Heritage Playschool, 168,500; Sisters of St. Joseph, 2,786,207; St. Joseph's General Hospital, 111,798; St. Luke's Place, 1,282,884; St. Patrick's Daycare, 1,888,794; St. Paul's L'Amoreaux Centre, 841,666; St. Stephen's Community House, 123,669; City of St. Thomas, 2,223,314; Salvation Army, Canada East, 1,784,223; Scarborough Support Services For the Elderly Inc., 534,457; Second Mile Club of Toronto, 167,853; Senior Activation Maintenance Program of Hamilton, 171,639; Senior Citizens Centre, 285,561; Senior People's Resources in North Toronto, 722,844; Seniors' Volunteer Program, 112,599; Service D'Entraide Communautaire, 223,788; Services Communautaires de Prescott-Russell, 145,053; County of Simcoe, 7,278,699; Town of Sioux Lookout, 124,231; Sisters of Charity at Ottawa, 2,520,935; Sisters of Providence of St. Vincent De Paul, 4,240,159; Sisters of St. Joseph Diocese of Peterborough, 2,190,904; Sisters of St. Joseph Diocese of Toronto, 7,255,602; Sisters of St. Joseph Diocese of Hamilton, 5,123,197; Six Nations Indian Reserve, 155,863; Social Planning Council of Ottawa-Carleton, 202,487; Society of The Sacred Heart of Jesus, 680,000; Southeast Ottawa Community Resource Centre, 125,243; South Essex Community Council, 252,269; Storefront/Humber Inc., 318,934; City of Stratford, 1,444,385; Sudbury Finnish Resthome Society Inc., 169,966; Regional Municipality of Sudbury, 4,071,756; Sunnyside Senior's Day Program, 125,604; Sunrise Seniors Place (Oshawa-Durham) Inc., 110,185;

- City of Thunder Bay, 14,046,567; District of Thunder Bay, 2,268,385; City of Timmins, 3,876,500; Toronto Aged Men's and Women's Home, 1,409,207; Toronto Chinese Seniors Home Support Services Assoc., 114,527; Town and Country Homemakers, 226,716; Tri-County Mennonite Home Association, 895,817;
- Ukrainian Home for the Aged, 1,049,227; Unionville Home Society, 2,354,268; United Church of Canada in Ontario, 380,632; United Counties of Stormont, Dundas and Glengarry, 3,306,480; United Mennonite Home for the Aged, 988,064;
- Victoria County Community Care Services for Seniors, 331,500; County of Victoria, 2,951,216; C R Vint Foundation, 125,000; Victorian Order of Nurses for Canada, 3,645,616;
- Warden Woods Church and Community Centre, 295,708; Ward Nine Senior Link, 849,550; City of Waterloo, 222,415; Regional Municipality of Waterloo, 6,429,962; County of Wellington, 3,624,145; West Hill Community Services, 192,604; West Toronto Support Services, 366,755; City of Windsor, 4,089,298; Wingham Day Centre for the Homebound, 172,084; Women's Christian Association of London, 1,795,625; Woodgreen Community Centre, 850,042; Woolwich Home Support Services Group Inc., 137,587;
- Y.M.C.A. Canada, 160,035; Yonge Eglinton Health Centre, 229,594; Regional Municipality of York, 8,993,473; York West Meals on Wheels Inc., 404,025; Accounts under \$109,000—15,853,414.
- Residential Counselling and Support Services (\$356,829,170):
  - Abrigo (Portugese Family Resource Centre), 243,180; Access Apartments for Physically Disabled Adults in Toronto, 513,712; Access Better Living Inc./Vie indépendante et enrichie Inc., 408,951; Access Muskoka for the Physically Handicapped, 482,765; Agape Group Homes Inc., 162,209; Albany Indian Band, 258,591; District of Algoma Social and Family Services, 1,167,190; All Saints Church, 245,000; A L P H A, 622,012; Alpha House Inc., 293,232; Alternatives for Family Abuse, 113,520; Anduhyaun Inc., 370,843; Anglican House, 1,135,771; Anselma House, 419,635; Armagh, 170,215; Arts With the Handicapped Foundation of Canada, 298,130; Assaulted Women's Helpline, 411,621; Association canadienne francaise de l'Ontario, 138,360; Atenlos Native Family Violence Services Inc., 288,028; Atikokan Crisis Centre, 469,639; Attawapiskat First Nation, 334,948; Avoca Foundation, 465,074;
  - Baldwin House, 327,049; City of Barrie, 281,863; Barrie and District Association for People with Special Needs, 136,415; Batchewana Indian Band, 113,695; Bearskin Lake Band, 109,618; Beausoleil First Nation, 320,450; Beendigen Incorporated, 487,109; Big Brother Association of Ontario, 247,877; Big Sisters Association of Ontario, 549,400; Billy's House of Transition, 114,602; Township of Black River, 293,085; Boys' and Girls' Club of Downtown Toronto, 119,512; Boys' Home, 370,427; Brain Injury Services of Hamilton, 624,858; Brant Community Development Agency, 675,000; Brant County, 1,150,504; Brantford and District Association for Community Living, 132,268; Brantwood Residential Development Centre, 167,347; Brant Youth Services, 223,575; Bridge House Kingston Incorporated, 161,153; Brock Cottage, 490,971; City of Brockville, 159,569; George Brown College of Applied Arts and Technology, 479,064; County of Bruce, 278,554; Buena Vista On the Rideau, 312,419;
  - Canadore College Applied Arts and Technology, 864,487; Cardinal and District Community Resource Centre, 121,175; Carleton/Ottawa Residence for Disabled, 451,217; Carleton University, 207,922; Carlington Community Resource Centre, 139,318; Children's Aid Society of City of London and County of Middlesex,

198,284; C.A.S. of Metropolitan of Toronto, 424,342; Children's Aid Society of Northumberland, 110,826; C.A.S. of Ottawa-Carleton, 321,867; Prescott and Russell C.A.S., 161,013; C.A.S. of the District of Rainy River, 135,433; C.A.S. County of Simcoe, 201,852; Catholic Family Services of Peel-Dufferin, 285,529; Catholic Family Development Centre, 192,793; Catholic Family Services of Hamilton-Wentworth, 327,997; Catholic Family Services Toronto, 282,755; Catholic Family Services of Ottawa-Carleton, 190,463; Catholic Family Counselling Centre, 138,892; Catholic Immigration Bureau, 131,083; Catulpa-Tamarac, 307,508; Catholic Children's Aid Society of Hamilton-Wentworth, 215,107; Catholic C.A.S. of Metropolitan Toronto, 263,526; Canadian Deaf, Blind and Rubella Association, 266,690; Canadian Hearing Society, 1,810,621; Canadian Mental Health Association, 735,181; Canadian Paraplegic Association, 581,268; Canadian Red Cross Society, 2,691,019; Centre for Advancement in Work and Living, 142,887; Centre de santé et services communautaires, Hamilton Inc., 141,815; Centre Hastings Safe Family Environment Project Inc., 124,386; Centre for Independent Living in Toronto, 155,800; Ontario Federation for The Cerebral Palsied, 3,658,106; Changing Ways Inc., 148,043; Charity House (Windsor) Brentwood, 250,267; City of Chatham, 371,103; Chatham and District Association for Community Living, 176,347; Chatham-Kent Women's Centre Inc., 525,335; Cheshire Homes Foundation of Canada Inc., 7,448,678; Children's Mental Health Service of Haldimand-Norfolk, 183,948; Chinese Family Life Services, 113,780; Chippewas of Sarnia Indian Band, 386,064; Chippewas of The Thames, 531,155; Christian Horizons Inc., 246,939; Citizens Against Sexual Child Abuse, 377,690; Clarissa Manor Inc., 175,458; Canadian National Institute for The Blind, 1,166,808; Town of Cochrane, 148,843; Collingwood Crisis Centre, 325,756; Columbus House (Pembroke) Inc., 249,242; Community Correctional Alternative, 258,152; Community Counselling Centre of Nipissing, 368,580; Community Head Injury Rehabilitation Services, 1,136,828; Community Justice Initiatives-Waterloo, 184,100; Community Living Fort Erie, 123,028; Community Occupational Therapy Association, 148,329; Community Opportunities Development Association of Waterloo/Wellington, 747,910; Community Opportunities Inc., 307,365; Community Resource Centre of Goulbourn, Kanata and West Carleton, 238,707; Community Resource and Action Centre, 154,840; Confederation College of Applied Arts and Technology, 995,619; Constance Lake Band #92, 148,705; Consumers' Debt Counselling Service of London, 116,597; Cornwall and Area Substance Abuse Treatment Centre, 262,749; City of Cornwall, 408,311; Costi-lias Immigrant Services, 140,388; Council Fire Native Cultural Centre, 115,381; Counselling and Human Relations Institute, 291,923; Credit Counselling of Regional Niagara, 141,173; Credit Counselling Service of Metropolitan Toronto, 498,980; Credit Counselling Services Simcoe Georgian Bay Region, 129,387; Credit Counselling Service of Metropolitan Windsor, 139,338; Credit Counselling Service of Kingston, 233,491; Credit Counselling Service of Ottawa-Carleton, 141,107; Crisis Centre North Bay, 570,494; Crisis Homes Inc., 438,088; Crisis Housing Liaison Sudbury, 116,625; Crossroads Centre Incorporated, 348,672; Curve Lake First Nation, 163,901;

- Dale Head Injury Services Inc., 1,051,169; Daly Support Services Corporation, 699,110; Dawn House Womens Shelter (Kingston) Inc., 174,956; Deer Lake Band, 135,390; Design for A New Tomorrow, 278,118; Destiny Manor Incorporated, 192,504; Disabled Persons Community Resource, 881,376; Dryden and District Association for Community Living, 117,865; County of Dufferin, 157,769; Regional Municipality of Durham, 2,239,350;
  - Eabametoong First Nation, 113,170; Ecuhome Corporation, 1,003,371; Education Wife Assault, 141,325; Elliot Lake Women's Group Inc., 293,186; Elliot Lake Family Life Centre, 184,651; Empathy House of Recovery, 220,257; Ernestine's Women's Shelter, 394,074; County of Essex, 961,699; Ethnic Organization for

the Handicapped, 114,296; Evangel Hall Nonprofit Housing Corporation, 116,303;

- Family and Children's Services of Oxford County, 205,226; Family Counselling and Support Services for Guelph, 214,498; Family Counselling Centre of Brant Inc., 153.959; Family Counselling Centre of Cornwall and United Counties, 157.721: Family Counselling Services of Peterborough, 167,726; Family Crisis Shelter, 282,391; Family Focus Leeds and Grenville, 309,778; Family Services for South West York Region, 183,415; Family Services of Kent, 239,751; Family Service Bureau of South Waterloo, 169,699; Family Services Association of Metropolitan Toronto, 448,156; Family Services Hamilton/Wentworth Inc., 531,497; Family Service Centre of Ottawa/Carleton, 363,782; Family Services Centre of Sault Ste. Marie, 315,868; Family Services of Peel, 425,549; Family Transition Place, 689,945; Family and Childrens Services of Thunder Bay, 133,013; Sir Sandford Fleming College, 152,021; Fort Albany First Nation, 199,672; Fort Erie Native Cultural Centre Inc., 161,982; Fort Severn First Nation, 120,446; Ojibways of The Fort William Indian Band, 114,678; Foyer Richeliew Welland Inc., 109,238; Friendship House-Centre D'Acceuil, 285,589; Frontier College, 316,644; Elizabeth Fry Society of Kingston, 205,733; Elizabeth Fry Society-Peel/Halton, 137,480;
  - Ojibways of Garden River Band #14, 352,465; Georgina Community Resource Centre, 300,554; Chippewas of Georgina Island, 140,356; Town of Geraldton, 311,478; Glengarda Child and Family Services, 121,731; Gloucester Centre for Community Resources, 274,981; Gloucester Child Care Services, 111,126; Good Shepherd Centre Hamilton, 675,065; Goodwill Industries of Toronto, 113,063; Grace House Inc., 165,883; Great War Memorial Hospital, 134,371; Greek Orthodox Diocese of Toronto (Canada), 182,085; Green Haven Shelter, 358,275; County of Grey, 414,800; Grimsby/Lincoln and District Association for Community Living, 155,160; Groupe Action pour l'énfant, la famille et la communauté, 262,785; Group Home for Deaf-Blind Persons Brantford (Inc.), 625,000; Guelph Services for The Physically Disabled, 927,891; Gull Bay Indian Band, 180,667;
  - Hagi's Independent Living Services of Thunder Bay, 2,020,809; Haldimand-Norfolk Women's Shelter, 453,788; Regional Municipality of Haldimand/Norfolk. 530,838; Halfway House, 464,393; County of Haliburton, 163,790; Halton Adolescent Support Services, 584,225; Halton Family Services, 230,984; Regional Municipality of Halton, 1,710,196; Halton Women's Place, 372,800; Hamilton and District Association for Community Living, 113,117; Hamilton Integrated Living Project, 481,202; Hamilton Native Women Centre, 189,733; Regional Municipality of Hamilton-Wentworth, 5,989,451; Harambee Centres Canada, 436,137; Hardy Geddes House Inc., 166,695; County of Hastings, 414,178; Hastings-Prince Edward County House Inc., 347,157; Head Injury Association Community Re-Entry (Niagara) Inc., 724,219; Head Injury Association of Peel-Halton, 188,859; Ojibways of The Henvy Inlet Band, 181,706; Hiatus House, 976,161; Hiawatha First Nation, 115,105; C M Hincks Institute, 428,977; Homes First Society, 780,827; Homeward Family Shelter, 366,273; Hope Haven Homes Inc., 170,204; Hoshizaki House and Dryden District Crisis Centre, 301,061; Hotel Dieu of St. Joseph Hospital, 253,176; House of Friendship-Kitchener, 706,023; Housing Help Centre for Hamilton-Wentworth, 180,831; John Howard Society of Peterborough, 161,984; John Howard Society of Sault Ste. Marie, 169,300; John Howard Society of Hamilton, 113,198; John Howard Society of Sudbury, 184,945; John Howard Society of Durham Region, 431,494; County of Huron, 124,568; Huronia Transition Homes Inc., 478,705;

Immigrant and Visible Minority Women Against Abuse (Ottawa), 113,391; Incorporated Synod of The Diocese of Ottawa, 470,957; Independent Living

Centre of Waterloo Region, 1,563,101; Indian Friendship Centre Sault Ste. Marie, 123,384; Ingamo Family Home Inc.—Woodstock, 240,175; Inn of The Good Shepherd (Sarnia) Inc., 256,415; Inn of Windsor, 165,006; Interim Place, 500,534; Interval House of Hamilton—Wentworth, 341,729; Interval House, 325,144; Interval House of Ottawa/Carleton, 463,432; Lanark County Interval House, 408,427; Islington Band #29, 171,363;

- Jamaican Canadian Association, 111,028; James Street Recovery Program, 151,845; Jessie's Centre for Teenagers Inc., 109,981; J and J Women's Counselling Services, 160,523;
- Town of Kapuskasing, 300,990; Kawartha Participation Projects, 1,365,889; Kenora Assembly of Resources, 251,491; Kenora District Del Art Manor, 214,755; Kenora Family Resource Centre Inc., 606,382; Town of Kenora, 158,063; County of Kent, 231,128; Chippewas of Kettle and Stoney Point, 668,642; Kinark Child and Family Services, 226,726; City of Kingston, 461,394; Kingston General Hospital, 688,265; Kingston Home Base Nonprofit Housing Inc., 165,610; Kingston Home for Handicapped Inc., 408,795; Kingston Interval House, 593,331; Kitchener-Waterloo Counselling Services Inc., 127,233; Kiwanis Club of Toronto, 145,253;
- Lakeshore Area Multi-Service Project Inc., 225,947; Lake Superior Northshore Family Resource Centre, 256,693; Lake of The Woods Child Development Centre, 120,073; County of Lambton, 327,754; County of Lanark, 178,538; Land O'Lakes Community Services Corporation, 193,090; Law Society of Upper Canada, 474,854; Le Centre de santé communautaire de Niagara, 353,700; Le Centre medico-social communautaire Inc., 490,000; Leeds/Grenville Interval House, 329,196; Lennox and Addington Interval House, 217,612; County of Lennox and Addington, 129,251; London Battered Women's Advocacy Clinic, 259,528; City of London, 1,967,649; London Community Resource Centre, 152,612; London Second Stage Housing Corporation, 140,173; Longlac 58 Indian Band, 131,496; Low Income People Involvement of Nipissing, 273,125; Lutheran Community Care Centre, 222,237; Lutherwood, 126,980;
  - MacKay Manor Inc., 182,420; Maggie's Resource Centre for Women, 174,229; Mainstream-an Unsheltered Workshop Inc., 148,579; Maison D'Amitie Inc., 319,229; Maison Fraternite, 486,499; Maison Interlude House Inc., 392,527; Malton Social Planning Centre, 166.324; Manitoulin Haven House Inc., 350.913; Marriage and Family Services of Haldimand/Norfolk, 233,116; Maryvale Adolescent and Family Service, 357,829; Massey Centre for Women, 110,419; Town of Mattawa, 302,917; Maycourt Convalescent Home, 405,475; Bernadette McCann House for Women Inc., 362,795; Men's Support Services of York Region, 175,426; Municipality of Metropolitan Toronto, 26,290,495; Metropolitan Toronto and District Association for Community Living, 216,353; Township of Michipicoten, 265,979; Ministries: Health, 61,858,219; Natural Resources, 188,415; Mission Services of Hamilton Inc., 357,290; Mission Services of London, 226,817; Ojibways of The Mississaugas, 358,429; Moose Factory First Nation, 171.807: Moosonee Development Area Board, 420,481; Moravian of The Thames, 124,282; Mount Sinai Hospital, 110,683; Multicultural Assistance Services of Peel, 172,331; Munsee Delaware Nation, 154,052; Muskoka Women's Advocacy Group, 316,845; My Brother's Place, 197,115;
  - Naomi's Family Resource Centre, 321,268; National Council of Jewish Women of Canada, 887,492; Native Canadian Centre of Toronto, 116,735; Native Women's Resource Centre of Toronto, 141,564; Chippewas of Nawash First Nation, 226,598; Ne-Chee Friendship Centre, 255,547; Nelson House of Ottawa-Carleton, 181,366; Newmarket and District Association for Community Living,

206,124; New Starts for Women Inc., 382,593; Nexus Youth Services, 246,556; Niagara Child Development Centre, 170,124; Niagara District Home Committee For Physically Disabled, 715,901; Regional Municipality of Niagara, 1,996,159; Niagara Regional Youth Home, 222,600; Niagara Women in Crisis, 219,957; Nipissing Band of Ojibways #10, 444,418; Nipissing District Social Services Board, 181,301; Nipissing Transition House, 293,980; North Bay and District Association for Community Living, 157,753; City of North Bay, 266,053; North Caribou Lake Indian Band, 163,788; Northern College of Applied Arts and Technology, 191,368; Northern Regional Residential Treatment Centre for Women, 110,502; North Frontenac Community Services Corporation, 165,252; North Kingston Community Council, 188,521; County of Northumberland, 374,707; North Yorkers for Disabled Persons Inc., 574,678; North York Women's Shelter, 385,811; Nova Vita Women's Shelter Inc., 436,269; N'Swakamok Native Friendship Centre, 162,396; Nucleus Housing Inc., 1,052,242;

- Odawa Native Friendship Centre, 137,712; Ontario Association of Credit Counselling Services, 145,312; Ontario Federation of Indian Friendship Centres, 149,858; Ontario Head Injury Association, 562,106; Ontario March of Dimes, 10,920,233; Ontario Metis and Aboriginal Association, 112,354; Onyota'A:ka, 312,543; Open Door Concept Welland Inc., 122,521; Operation Springboard, 527,199; Opportunity for Advancement, 209,252; Optimism Place Second Stage Residences, 142,072; Options Bytown Non-Profit Housing Corporation, 257,068; Organization for Multidisabled, 740,500; Orillia and District Association for The Handicapped, 137,568; Regional Municipality of Ottawa-Carleton, 10,861,371;
- Parry Sound Friends of The Physically Handicapped, 440,000; District of Parry Sound, 389,564; Participation House-Hamilton, 312,466; Participation House-Brantford, 750,730; Participation House Apartment Program, 916,827; Participation Projects, 1,336,890; Participation House (Barrie), 501,676; Participation Lodge—Grey/Bruce, 709,134; Pavillion Family Resource Centre, 330,606; Pedahbun Lodge, 199,071; Peel Multicultural Council, 232,140; Regional Municipality of Peel, 2,918,206; People in Transition (Alliston) Inc., 395,996; Perth County Transition Home for Women Inc., 324,873; City of Peterborough, 352,835; Phoenix Rising Non-Profit Homes, 244,763; Phoenix Stage 2 Housing of Huron County, 236,433; Physically Handicapped Adult Residence of Nipissing and Parry Sound, 934,565; Pic Mobert Indian Band, 132,069; Pikangikum First Nation, 148,574; Pinecrest-Queensway Community Economic Development Group, 153,269; Pinecrest-Queensway Community Services Centre, 632,679; United Counties of Prescott and Russell, 643,201;

Quinte Living Centre, 117,402; Quinte Region Credit Counselling Services, 128,139;

- Chippewas of The Rama, 219,799; Royal Ottawa Health Care Group, 153,146; Renfrew County Youth Services, 130,084; Richmond Resource Centre, 134,772; Rockhaven Halfway House, 246,373; Royal Ontario Museum, 122,859; Rygiel Home, 220,964;
- Alice Saddy Association, 115,312; Sagamok Anishnawbek, 122,359; St. Catharines and District Association for Community Living, 136,432; St. Christopher House, 196,143; St. Mark's (Don Mills) Support Service for the Physically Challenged Inc., 458,385; St. Matthew's House, 268,404; Saint Matthew's Harmony House, 164,857; St. Michael's Halfway House, 389,717; St. Stephen's Community House, 135,708; City of St. Thomas, 154,084; Salvation Army, Canada East, 3,487,397; Shirley Samaroo House of City of York, 334,462; Sandy Lake Indian Band, 126,898; Sarnia Lambton Centre for Children and Youth, 142,914; Chippewas of Saugeen Indian Band, 149,090; Sault Ste. Marie Economic Development Corporation, 251,384; City of Sault Ste. Marie, 534,828; Sault Ste.

Marie Alcohol Recovery Home Inc., 260,212; Barbra Schlifer Commemorative Clinic, 194,060; Sedna Women's Shelter and Support Services Inc., 549,015; Senior Care, 225,471; Serenity House, 557,750; Simcoe County Association for The Physically Disabled, 1,082,699; County of Simcoe, 436,827; Simcoe/ Muskoka/Parry Sound District Halfway House, 306,606; Town of Sioux Lookout, 486,702; Sisters of Providence of St. Vincent De Paul, 459,769; Sisters of St. Joseph Diocese of Peterborough, 545,349; Six Nations Indian Reserve, 470,258; Social Service Bureau Sarnia/Lambton Inc., 172,335; Somerset West Community Health Centre, 201,357; S O S Femmes, 122,680; South and Metcalfe Non-Profit Housing Corporation, 148,000; Emily Stowe Shelter for Women, 306,334; Stratford Family Counselling Service, 173,440; Street Haven at The Crossroads, 423,702; Town of Sturgeon Falls, 247,302; Sudbury and District Association for Community Living, 134,765; Sudbury Action Centre for Youth Inc., 162,713; Sudbury Community Service Centre, 196,456; District of Sudbury, 1,452,992; Survival Through Friendship House of Huron County Inc., 411,195;

- Therapeutic and Educational Living Centre Inc., 465,430; Three Oaks Foundation, 398,799; Three Trilliums Community Place Inc., 916,644; Thunder Bay Physical and Sexual Assault Crisis Centre, 210,368; City of Thunder Bay, 1,345,076; Thunder Bay Family and Credit Counselling, 223,047; Tikinagan Child and Family Services, 151,206; City of Timmins, 111,728; Tobias House of Toronto, 277,725; Toronto Christian Resource Centre, 165,776; Toronto Urban Indian Society, 198,728; Transition House, 310,076; Turning Point Youth Services, 267,191; Turning Point Inc., 272,846;
  - United Counties of Stormont, Dundas and Glengarry, 258,038; University of Windsor, 190,916;
- Valley East Christian Youth Centre, 131,783; Vaughan Neighbourhood Support Centre, 137,750; Victim Services of Peel, 256,321; County of Victoria, 133,650; Victoria County Women's Resource Services, 339,168; Visiting Homemakers Association of Toronto, 273,381; Visiting Homemakers Association, 1,359,009; Vista Centre, 260,810; Victorian Order of Nurses for Canada, 326,940;
  - Walpole Island First Nation, 413,906; Regional Municipality of Waterloo, 2,026,285; Wayside House of St. Catharines, 162,815; Wayside House of Hamilton, 214,500; County of Wellington, 692,509; Wesley Urban Ministries, 279,266; Ojibways of West Bay Indian Band, 118,136; West Parry Sound and District Association for Community Living, 116,853; West Scarborough Neighborhood Community Centre, 115,598; Whitefish Lake Indian Reserve, 161,489; Wikwemikong Unceded Indian Reserve, 188,594; City of Winsdor, 2,303,054; Women and Children's Crisis Centre, 553,345; Guelph Wellington Women In Crisis, 477,081; Women In Crisis (Algoma) Inc., 499,123; Women In Crisis, Northumberland County, 456,714; Women's Centre (Grey-Bruce) Inc., 621,307; Women's Community House (Semja) Inc., 825,110; Women's Emergency Centre (Woodstock), 416,260; Women's Habitat, 462,842; Women's Hostels Inc. (Nellie's), 457,946; Women's House of Bruce County, 259,376; Women's Interval Home of Sarnia/Lambton Inc., 381,868; Women's Place-Welland District, 243,951; Women's Place (St. Catharines and District) Inc., 389,062; Women's Rural Resources Centre of Strathroy and Area, 220,876; Women's Shelter of Georgina Inc., 283,502; Women In Transition, 450,616; Woodgreen Community Centre, 538,952; Woodgreen Red Door Family Shelter, 294,191; City of Woodstock, 153,266; Wunnumin Lake Band, 155,793;
  - Yellow Brick House, 480,308; Y.M.C.A. Canada, 563,345; Owen Sound Family Y.M.C.A., 110,897; Yonge Street Mission, 164,887; York Community Services, 241,562; Regional Municipality of York, 1,647,694; Youthdale Treatment Centres,

254,300; Youth Employment Service Pembroke, 157,844; Youth Habilitation Quinte Inc., 612,284; Youth Housing (Markham) Inc., 323,424; Youth Service Bureau, 565,608; Y.W.C.A. of Canada, 3,953,541;

3 C's Reintroduction Centre, 287,485; Accounts under \$109,000-41,711,822.

Workshops, Training and Rehabilitation Services (\$45,077,864):

A C T, 234,175; Amity Association of Hamilton, 1,062,910; Association for Handicapped Adults, 682,550; Blind Adults Learning About Normal Community, 391,360; George Brown College of Applied Arts and Technology, 251,312; Carleton University, 118,953; Canadian Hearing Society, 2,256,289; Canadian Mental Health Association, 288,847; Canadian Paraplegic Association, 332,781; Central Marketing Consulting Services, 277,876; Centre for Advancement in Work and Living, 124,460; Ontario Federation for The Cerebral Palsied, 416,060; Canadian National Institute for The Blind, 4,214,198; Community Sheltered Workshops, 308,754; Confederation College of Applied Arts and Technology, 164,324; Corbrook Sheltered Workshop, 1,336,689; Costi-lias Immigrant Services, 231,566; Craig Reading and Educational Services Inc., 255,000; Doncaster Home Health Care Centre, 162,616; Frontier Computing, 202,942; Gallaudet College, 517,119; Goodwill Industries of Windsor Inc., 487,308; Goodwill Industries of Toronto, 3,229,454; Harmony Centre Board, 174,029; Humber College of Applied Arts and Technology, 111,979; Jewish Vocational Service of Metropolitan Toronto, 1,433,224; Kingston General Hospital, 216,577; Kino Mobility Freedom Inc., 284,896; Dr. J.M. Lacroix, 187,745; London Goodwill Industries Association, 1,432,235; Madonna University, 226,308; Metropolitan Toronto (and District) Association for Community Living, 644,609; Microcomputer Science Centre Inc., 121,701; Mission Services of Hamilton Inc., 352,500; Northern Lights, 199,673; Ontario March of Dimes, 5,564,188; Peel Career Assessment Services, 303,061; Rochester Institute of Technology, 109,247; Bob Rumball Centre for The Deaf, 301,649; Salvation Army, Canada East, 989,550; Sarnia Goodwill Industries Inc., 292,300; Sault College of Applied Arts and Technology, 146.310; South Waterloo Vocational Centre, 198.395; Su-Data Consulting, 129,353; Tillsonburg and District Association for Community Living, 121,853; Torchlight Industries, 113,746; Toronto Transit Commission, 146,725; United Way of Greater Toronto, 300,823; University of Waterloo, 146,040; York University, 154,380; Accounts under \$109,000-13,127,225.

Named Grants (\$71,500): Accounts under \$109,000-71,500.

Less: Recoveries from Other Ministries (\$2,500,000): Education, 2,500,000.

## Children's Services (\$1,069,460,316):

Community Support Services (\$17,821,378):

Adventure Place, 179,733; Blue Hills Academy, 159,914; District of Muskoka C.A.S., 136,006; C.A.S. of District of Rainy River, 155,502; C.A.S. of District of Sudbury/ Manitoulin, 596,157; Central Toronto Youth Services, 500,577; Centre de Counselling Familial de Timmins Inc., 168,501; Children's Mental Health Services (Sudbury) Inc., 126,690; Children's Services Council of Windsor-Essex County, 259,535; Children's and Youth Services Council, 129,529; Child, Youth and Family Policy Research Centre, 378,083; Community Services Council, 215,880; Dellcrest Children's Centre, 769,097; Dilico Ojibway Child and Family Services, 250,090; Équipe psycho-sociale pour enfants et adolescents francophones de Stormont, Dundas and Glengarry, 225,000; Etobicoke Board of Education, 148,335; Family and Child Services of Guelph and Wellington, 345,000; Family and Children's Services of Haldimand, 122,475; Family Service Bureau of

Windsor and Essex County, 116,991; Geneva Centre for Autism Communication and Language Disorders, 226,394; Regional Municipality of Halton, 137,767; Harbour Youth Services, 276,467; George Hull Centre for Children and Families, 178,691; Jamaican Canadian Association, 123,215; Kawartha Family Court Assessment Service, 125,344; London Co-ordinating Committee for Children and Youth, 229,438; Lutherwood, 196,835; Native Canadian Centre of Toronto, 118,546; Native Child and Family Services of Toronto, 394,814; Network North, 440,924; Niagara Community Services Council, 295,780; Nog-Da-Win-Da-Min Family and Community Services, 1,194,718; North Kingston Community Health Centre, 150,000; North of Superior Community Mental Health Program Corporation, 475,900; N'Swakamok Native Friendship Centre, 397,630; Ontario Prevention Clearinghouse, 273,058; Patricia Centre for Children and Youth, 255,114; Payukotayno James and Hudson Bay Family Services, 257,988; Peterborough Children's Service Group, 301,165; Residential Placement Advisory Committee, 154,783; Sagamok Anishnawbek, 125,176; Salvation Army, Canada East, 290,068; Sarnia Lambton Centre for Children and Youth, 116,611; Social Planning Council of Ottawa-Carleton, 112,500; Social Service Research and Advisory Group, 176,344; South Cochrane Child/Youth Service, 149,800; Southeast Ottawa Community Service, 342,482; Tikinagan Child and Family Services, 224,208; City of Toronto, 300,000; United Chiefs and Councils of Manitoulin, 563,782; Vermilion Bay Area Social Planning Council, 118,600; Walpole Island First Nation Community Support, 515,180; Regional Municipality of Waterloo, 226,707; Accounts under \$109,000-3,372,254.

### Child Welfare Services (\$347,768,461):

Mohawk Council of Akwesasne, 419,444; Beausoleil First Nation, 174,284; C.A.S. of: City of Belleville/County of Hastings/City of Trenton, 4,875,463; Brant, 3,880,800; Brockville/United Counties of Leeds and Grenville, 3,133,116; Bruce, 1,649,980; County of Dufferin, 1,254,499; Regional Municipality of Durham, 9,429,204; County of Elgin and St. Thomas, 1,724,354; County of Essex, 4,865,615; County of Grey and City of Owen Sound, 2,607,439; City of Guelph and County of Wellington, 3,049,933; Regional Municipality of Halton, 7,048,585; Hamilton/ Wentworth, 8,694,865; County of Huron, 1,974,347; Kapuskasing and District, 2.255.818; Kawartha-Haliburton, 6.308.705; County of Kent, 2.563.146; City of Kingston and County of Frontenac, 4,166,888; County of Lanark and Town of Smith Falls, 1,953,239; City of London/County of Middlesex, 11,137,299; Metropolitan Toronto, 57,499,272; District of Nipissing, 2,627,097; Norfolk, 1,809,942; Northumberland, 2,511,981; Ontario Association of Children's Aid Societies, 666,595; Ottawa-Carleton, 27,885,170; County of Oxford, 1,991,504; District of Parry Sound, 1,608,747; Regional Municipality of Peel, 10,998,810; County of Perth, 1,730,653; Porcupine and District, 2,359,730; Prescott/Russell, 2,409,025; County Prince Edward, 648,674; District of Rainy River, 1,391,626; City of Sarnia and County of Lambton, 3,602,055; Sault Ste. Marie and District of Algoma, 4,001,819; County of Simcoe, 6,271,679; Stormont, Dundas and Glengarry, 4,062,226; District of Sudbury/Manitoulin, 6,938,594; District of Temiskaming, 1,838,318; Regional Municipality of Waterloo, 9,819,716; Regional Municipality of York, 7,589,719; Roman Catholic C.A.S. of County of Essex, 4,294,583; Catholic C.A.S. of Hamilton-Wentworth, 6,108,428; Catholic C.A.S. of Metropolitan Toronto, 34,103,347; Chippewas of Sarnia Indian Band, 190,687; Chippewas of The Thames First Nation, 109,400; Curve Lake First Nation, 115,562; Dilico Ojibway Child and Family Services, 2,318,009; Family and Children's Services of Renfrew County, 2,871,594; Family and Children's Services of Haldimand, 1,042,058; Family and Children's Services of Thunder Bay, 6,657,500; First Nations Technical Institute, 165,000; Institute for The Prevention of Child Abuse, 2,505,943; Jewish Family and Children's Services of Metropolitan Toronto, 2,883,398; Kenora-Patricia Child and Family Services, 7,959,681; Chippewas of Kettle and Stoney Point, 250,711; Kunuwanimano Child

and Family Services, 584,434; Lennox and Addington Family and Children's Services, 911,790; Metro Toronto Special Committee on Child Abuse, 282,280; Mississaugas of The New Credit First Nation, 357,113; Moravian of The Thames Indian Band, 147,694; Munsee Delaware Nation, 137,067; Muskoka Family and Children's Service, 1,586,140; Chippewas of Nawash Band, 246,292; Niagara Family and Children's Services, 9,072,485; Nishnawbe Aski Nation, 219,100; Ontario Association for Community Living, 140,100; Ontario Federation of Indian Friendship Centre, 175,390; Onyota'A:ka, 176,839; Payukotayno James and Hudson Bay Family Services, 2,102,998; Mohawks of The Bay of Quinte Indian Band, 145,240; Chippewas of Rama First Nation, 171,402; Chippewas of Saugeen Indian Band, 164,227; Six Nations Indian Reserve, 1,373,168; Tikinagan Child and Family Services, 7,191,680; Walpole Island First Nation, 281,865; Weechi-It-Te-Win Family Services, 6,414,345; Accounts under \$109,000—880,936.

### Child and Family Intervention (\$186,841,303):

Abuse Program of York Region, 199,845; Adventure Place, 1,138,052; Aisling Centre, 2,945,523; Algoma Child and Youth Services, 3,320,605; Anglican Houses, 907,157; Arrabon House Inc., 404,411; Association of Agencies for Treatment and Development, 345,865; Beechgrove Children's Centre, 5,959,335; Beendigen Inc., 279,100; Belton House, 567,181; Big Sisters Association of Ontario, 2,151,494; Blue Hills Academy, 2,775,973; Boreal Centre of Timiskaming, 840.563; Boundless Adventures Association, 109,200; Boys' Home, 761,221; Bruce-Grey Children's Services, 1,433,126; C.A.S. of: City of Belleville/County of Hastings/City of Trenton, 185,085; County of Dufferin, 387,148; Metropolitan Toronto, 608,523; Regional Municipality of Peel, 259,912; District of Rainy River, 785,130; County of Simcoe, 208,763; Stormont, Dundas and Glengarry, 219,139; Regional Municipality of Waterloo, 197,398; Catholic Family Services, 321,367; Catulpa-Tamarac, 971,809; Central Toronto Youth Services, 1,178,204; Centre de services familles Prescott/Russell, 966,882; Centre psycho-social pour enfants et familles d'Ottawa/Carleton, 706.066: Chedoke/McMaster Hospitals, 554, 122; Child and Family Assessment Treatment Centre, 534,761; Children's Assessment and Treatment Centre, 1,023,577; Children's Achievement Association, 839,746; Children's Mental Health Services (Sudbury) Inc., 2,382,815; Children's Mental Health Service Of Haldimand-Norfolk, 538,407; Child's Place, 796,321; Child Study Centre, 1,438,251; Chimo Youth Services, 1,742,638; Clifton Youth Services, 881,940; Community Girls Home, 408,918; Community Mental Health-Hastings and Prince Edward, 467,277; Community Mental Health Clinic-Guelph, 1,295,902; Community Youth Programs, 376,504; Cornwall General Hospital, 228,306; Cornwall Youth Residence Inc., 146,887; Counselling Services of Belleville and District, 170,150; Craigwood Youth Services, 1,604,800; Delisle House Association, 712,440; Dellcrest Children's Centre, 3,628,316; Development Learning and Caring Residential Services, 267, 263; Durham House Child and Family Centre, 632, 091; Earlscourt Child and Family Centre, 1,886,655; East Metro Youth Services, 2,514,860; Équipe d'hygiène mentale pour francophones de S-D-G Inc., 410,255; Etobicoke Centre for Children and Families, 705,214; Family Focus/Leeds and Grenville, 305,559; Family Services Hamilton/Wentworth, 739,300; Family and Children's Services of Thunder Bay, 123,560; Fernie House Inc., 274,430; Frontenac Youth Services, 1,043,219; Gateway Children's Mental Health Centre, 572,898; Geneva Centre for Autism Communication and Language Disorders, 718,216; Glengarda Child and Family Services, 879,745; J D Griffin Adolescent Centre, 975,185; Halton Adolescent Support Services, 1,201,931; Halton Sexual Abuse Program, 141,267; Regional Municipality of Hamilton-Wentworth, 1,508,400; Hamilton Wesley House, 823,646; Hardy Geddes House Inc., 643,257; C M Hincks Treatment Centre, 808,358; George Hull Centre for Children and Families, 1,975,004; Humber Area Residential Placement House, 503,976;

Humewood House Association, 783,097; Huron Perth Centres for Children and Youth, 817,974; Inn of Windsor, 490,545; Integra Foundation, 1,136,846; Jessie's Centre for Teenagers Inc., 347,725; Jewish Family and Children's Services of Metropolitan Toronto, 848,929; Kennedy House Youth Services Inc., 623,186; Kent Children's Services Council, 109,500; Kerry's Place, 937,047; Kinark Child and Family Services, 16,115,582; Kingston Preschool Centre, 403,829; Lakehead Regional Family Centre, 4,633,043; Lake of The Woods Child Development Centre, 1,210,080; Laurentian University, 231,900; Leeds, Grenville and Lanark District Health Unit, 230,643; Lennox and Addington Community Mental Health Services, 130,151; Leone Residence for Women, 357,845; Lindsay Boys and Girls Club, 120,655; Lutherwood, 1,948,858; Lynwood Hall Child and Family Centre, 1,586,814; Madame Vanier Children's Services, 3.338,038; Markham-Stouffville Family Life Centre, 220,213; Maryvale Adolescent and Family Service, 2,390,810; Massey Centre for Women, 1,139,598; Meno Bimahdizewin Child and Family Services, 2,974,708; Merrymount Children's Centre, 319,646; Ministry of Health, 2,237,337; Mission Services of London, 548,776; Muskoka Youth Counselling Centre, 863,916; Nelson Youth Centres, 137,250; Network North, 1,573,032; Niagara Child Development Centre, 1,040,400; Niagara Institute for Youth Care, 2,057,450; Niagara Regional Youth Home, 425,300; Nipissing Children's Mental Health Centre, 1.887,617; Norec Independent Child Care Services Inc., 217,259; North of Superior Community Mental Health Corporation, 818,700; Notre Dame of St. Agatha Inc., 2,386,723; Ontario Prevention Clearinghouse, 162,826; Oolagen Community Services, 1,171,398; Otherways Incorporated, 271,335; Ottawa-Carleton Regional Residential Treatment (Roberts/Smart) Centre, 3,181,015; Oxford Child and Youth Centre (Inc.), 610,537; Parkhill Group Homes Inc., 824.400: Parry Sound District Children's Mental Health Services Inc., 900,510; Patricia Centre for Children and Youth, 1,201,437; Payukotayno James and Hudson Bay Family Services, 382, 196; Lester B. Pearson Centre for Children and Youth, 1,260,359; Peel Children's Centre, 5,349,597; Pentecostal Association Ontario. 1.094.726: Peterborough Youth Services, 400,498; Pinecrest Queensway Community, 127,575; Preschool Discoveries of Metropolitan Toronto Child and Family Centre, 904,028; Rapport Youth and Family Counselling of Peel Inc., 118,386; Renfrew County Youth Services, 1,174,272; Richmond Resource Centre, 294,487; Rosalie Hall (Misericordia Sisters), 1,105,893; St. Joseph's General Hospital, 209,302; St. Leonard's Society of Brant, 378,658; St. Mary's Home, 451,863; St. Monica House, 778,967; Salvation Army, Canada East, 1,633,435; Sampson House, 378,135; Sancta Maria House Toronto, 381,460; Sarnia Lambton Centre for Children and Youth, 1,315,883; Jeanne Sauve Centre, 1,404,898; South Cochrane Child/Youth Service, 1,964,082; Stothers Centre for Children and Families, 611,850; Sunnyside Children's Centre, 1,377,302; Supportive Initiatives for Resident in County of Haliburton, 146.649: Teen Health Centre, 178,514; Robert Thompson Youth and Family Centre, 1,364,234; Temiskaming District Roman Catholic Separate School Board, 249,600; Turning Point Youth Services, 911,920; University of Western Ontario, 209,162; Vanier Community Services Centre, 159,179; West End Creche Child and Family Clinic, 1,676,300; Windsor Group Therapy Project, 476,064; Windsor Western Hospital Centre Inc., 4,540,286; Woodview Children's Centre, 2,786,511; York Centre for Children Youth and Families, 1,114,631; City of York Child Guidance Clinic, 464,779; York County Hospital, 172,502; Youthdale Treatment Centres Ltd., 7,119,163; Youth Services Bureau of Ottawa, 1,418,685; Youth Services of Lambton County, 760,481; Youville Centre, 133,569; Y.W.C.A. of Canada, 114,491; Accounts under \$109,000-3,221,807.

Child Care (\$417,645,604):

ABC Child Care Centres Ltd., 291,798; ABC Day Nursery and Kindergarten, 275,199; ABC Infant and Toddler Centre of Ottawa, 195,840; L'Association Canadienne

Francaise De L'Ontario, 165,873; Adventure Place, 184,083; Algonquin Golden Lake First Nation, 160,254; Town of Almonte, 155,528; Association of Parent Participating Schools for London and District, 138,985; Association pour les services préscolaires D'Ottawa-Carleton, 158,352; Atikokan Non-Profit Day Care Corporation, 134,180;

- Barrhaven Child Care Centre, 130,952; City of Barrie, 1,043,127; Barrie and District Association for People with Special Needs, 743,535; Barrie Parent's Babysitting Services Inc., 158,495; Batchewana Indian Band Junior School, 362,210; Beausoleil First Nation, 209,540; Belleville and District Children's Services Committee Inc., 308,471; Rosalind Blauer Centre for Child Care, 199,997; Blue Wave Child Care Centre, 112,394; Brampton-Caledon A.M.R., 239,776; Brampton Neighbourhood Resource Centre, 135,159; Bradford Play and Learn Support Group, 130,681; Brant Community Development Agency, 129,666; City of Brantford, 1,608,540; Brantford and District Association for Community Living, 312,661; Bridlegrove Bible Chapel, 110,052; George Brown College of Applied Arts and Technology, 601,792; Bruce County Family Resource Network, 111,553; County of Bruce, 925,007; Bruce-Grey Children's Services, 117,206; Buckhorn Nursery School, 158,800; Burlington Parent Child Centre, 166,815; Burlington Association for Community Living, 179,864;
- Caledon Parent Child Centre, 185,304; Cambrian College of Applied Arts and Technology, 1,185,565; Cambridge Association for The Mentally Handicapped, 229,211; Campus Child Care Co-operative of Guelph Incorporated, 159,155; Town of Carleton Place, 331,309; Carleton Roman Catholic Child Care Corporation, 121,895; Carmelite Missionary Sisters of St. Theresa, 118,903; Carmelite Sisters of Canada, 140,896; C.A.S. of County of Dufferin, 137,795; C.A.S. of County of Haldimand, 221,903; C.A.S. of Region of Peel, 596,202; Catulpa-Tamarac, 479,706; CDC Child Day Care Centres Toronto Inc., 149,904; Canadian Forces Base Borden, 190,003; Canadian Mothercraft Society, 452,716; Canadian Mothercraft Society of Ottawa-Carleton, 522,091; Centennial College of Applied Arts and Technology, 129,398; Centennial Infant and Child Centre, 447,911; Centrepointe Child Care, 259,993; Centre pour Enfants, 238,717; Centre Wellington Community Services Group, 145,858; Charlotte Birchard Centres of Early Learning, 197,202; City of Chatham, 850,144; Chedoke Child and Family Centre, 748,877; Child Reach Centre, 302,217; Childhood Community Resource Centre, 1,157,139; Children at Risk, 112,743; Children's Assessment and Treatment Centre, 300,859; Children's Circle of St. Barnabas, 119,000; Children's Centre Inc., 133,055; Children's Hospital/Eastern Ontario, 319,602; Children's Mental Health Services (Sudbury), 192,078; Children's Mental Health Service of Haldimand-Norfolk, 223, 558; Children's Nursery Centre, 141,633; Children's Resources on Wheels Inc., 160,623; Children's Rehabilitation Centre of Essex County, 332,897; Children's Village of Ottawa-Carleton, 373,218; Childspace Day Care Corporation, 118,176; Child's Place, 1,333,297; Chippewas of Sarnia Indian Band, 141,583; Chippewas of the Thames, 172,328; Church of the Nazarene of Brampton, 152,186; Church of St. Thomas Children's Day Care Centre of St. Catharines, 152,549; City Centre Child Care-North York, 186,392; Cliffcrest Community Centre, 133,031; Clinton Co-operative Childcare Centre Inc., 174,771; Cobourg Day Care Inc., 126,009; Town of Cochrane, 413,476; College Montrose Children's Place, 226,429; Collingwood Community Living, 256,694; Colonel By Child Care Centre, 113,989; Community Living Huntsville, 110,252; Community Living Huronia, 244,309; Community Living Mississauga, 969,300; Community Living Niagara Falls, 297,982; Community Living Owen Sound and District, 179,550; Community Living Association South Simcoe, 215,090; Community Services Council, 156,284; Conestoga College of Applied Arts and Technology, 524,513; Confederation College of Applied Arts and Technology, 723,218; Congregation of Sisters of St. John the Baptist,

125,660; Cook's School Day Care Inc., 178,557; Co-opérative carrousel pour parents et enfants francophones, 189,448; City of Cornwall, 602,602; Creating Together-Parkdale, 125,788; Curve Lake First Nation, 362,533;

- Dalhousie Parents Day Care Centre, 178,170; Delta Child Care Network of Ontario, 253,603; Direction 2000, 146,893; Division Road Pre-School (Kingsville) Inc., 157,187; Dovercourt International Day Care Centre, 139,093; Town of Dryden, 382,879; Dufferin Association for Community Living, 308,011; Dufferin Children's Resources Centre (Orangeville), 160,036; County of Dufferin, 162,426; Durham College Early Learning Centre, 176,492; Durham Professional Private Home Daycare, 154,495; Regional Municipality of Durham, 7,417,235; Dutton Cooperative Child Care Centre Inc., 355,434;
- Township of Ear Falls, 158,955; Association for Early Childhood Education, 193,503; Eastdale Neighbourhood Assoc., 112,083; Easter Seal Society, 558,855; East London Day Care Centre Inc., 115,017; East Scarborough Boys and Girls Club for Family Services, 224,969; Eden Daycare Inc., 118,089; Town of Elliot Lake, 326,140; Elm Children's Centre Inc., 115,006; Erinoak Serving Young People with Physical Disabilities, 590,894; County of Essex, 1,182,693; Etobicoke Social Development, 144,193;
- Faith Tabernacle of London, 109,760; Family Day Care Services, 2,354,980; Family Space Quinte Incorporated, 270,918; Fanshawe College of Applied Arts and Technology, 1,581,693; June Farquharson Enterprises Inc., 121,793; Fenside Drive Children's Centre Inc., 134,252; First Stage Child Care Centre, 149,870; Five Counties Children's Centre Corporation, 455,774; Town of Fort Frances, 537,491; Family Resource Centre of Val Caron and District Inc., 109,891; Frontenac County Child Care Centre, 364,946;
- Georgina Community Resource Centre, 124,011; Town of Geraldton, 313,688; Glebe Parents' Day Care Centre, 254,893; Gloucester Child Care Services, 1,004,055; Town of Goderich, 155,682; Township of Golden, 203,525; Good Beginnings Day Nurseries Woodstock, 679,439; Grace Church Day Care Centre, 183,739; Grandview Rehabilitation and Treatment Centre of Durham Region, 301,773; Grassy Narrows Band, 207,889; Graydon Hall Nursery Schools Limited, 159,299; Great Beginnings Child Centred Co-operative Inc., 901,041; County of Grey, 2,276,051; Growing Concern Co-operative Inc., 116,206; Growing Together Family Resource Centre, 189,620; Guelph Wellington Association for Community Living, 675,246;
- Earl Haig Community Day Care Centre, 178,580; Regional Municipality of Haldimand/ Norfolk, 242,080; Haliburton Wee Care Day Nursery Inc., 144,771; County of Haliburton Agency for Child Enrichment Inc., 340,193; Regional Municipality of Halton, 6,133,652; Hamilton Association for Community Living, 609,900; Hamilton and District Council of Co-operative Preschools, 183,472; Hamilton Public Library Workplace Child Care Centre Inc., 167,339; Regional Municipality of Hamilton-Wentworth, 9,366,576; County of Hastings, 411,854; Town of Hawkesbury, 209,378; Hawthorne Meadows Nursery Schools Inc., 120,699; Town of Hearst, 496,044; Heritage Children's Centre of Kent County, 1,513,023; Heritage Private Home Day Care Services of Ontario Inc., 140,787; Jacob Hespeler Child Care Centre, 131,054; Hester How Day Care Centre, 141,094; Hildegarde Marsden Co-operative Day Nursery, 153,963; Hillsdale Wesleyan Family Ministries Incorporated, 110,454; Humber College of Applied Arts and Technology, 482,380; Hydrokids Day Care, 133,254;

- Immanuel Christian School Society, 149,962; Infant and Family Program In Essex County, 159,729; Islington Band #29, 283,051; Italian Canadian Benevolent Corp., 162,300;
- Jane-Finch Community and Family Centre, 180,350; George Jeffrey Children's Treatment Centre, 412,107; Jewish Community Centre, 179,022; J and F Home Daycare Services Inc., 205,417;
- Kaleidoscope Preschool Resource Centre, 138,346; Kawartha Child Care Services, 1,089,528; Kenora Day Care Centre, 257,405; County of Kent, 155,280; Kent Kiddie Kollege Inc., 109,252; Chippewas of Kettle and Stoney Point, 254,788; Kids' Stuff-The-Family Learning Centre on The Thames, 205,429; City of Kingston, 1,362,443; Kingston Day Care Incorporated, 353,487; Kingston and District Association for Community Living, 138,049; Town of Kirkland Lake, 197,771; KRT Christian School, 158,508; K-W Habilitation Services, 764,131;
- Labour Community Service Centre of Windsor and Essex County Inc., 344,929; La garderie francophone de St. Catharines Inc., 448,185; Lakehead Association for Community Living, 539,826; Lakehead University, 154,600; Lakeshore Parent Child Centre, 164,460; Lake of The Woods Child Development Centre, 260,259; Lambton College of Applied Arts and Technology, 237,945; County of Lambton, 1,348,457; Lambton Rural Child Care, 127,299; Laurentian Hospital, 215,923; Laurentian Child and Family Centre, 162,759; Lawrence Heights Community Day Care Centre, 131,889; Learnington Day Nursery Incorporated, 134,231; Learning Enrichment Foundation, 770,068; Leeds and Grenville Child Services Advisory Group, 114,947; Lennox and Addington Resources for Children, 510,720; Limestone Advisory Centre for Community Projects, 470,899; Little People's Day Care Centre, 161,809; London Adults Learners' Children's Centre Inc., 452,384; London Children's Connection Inc., 2,172,495; City of London, 4,116,317; Community Living-London, 767,565; London Gospel Temple-Pentecostal Benevolent Corp., 155,801; London Private Day Care Inc., 238,298; Town of Longlac, 154,577; Longlac 58 Indian Band, 212,717; Linda Lowe Daycare Centre Inc., 186,348; Loyalist College of Applied Arts and Technology, 201,556; Loyal True Blue and Orange Home, 369,783;
- MacAulay Child Development Centre, 621,166; MacAulay Tree House Day Nursery, 112,799; Hugh MacMillan Medical Centre, 372,263; Manitoulin Child Care Cooperative Inc., 183,292; Marathon Daycare Centre, 199,127; Marten Falls First Nation, 109,280; Town of Mattawa, 112,898; M B C Day Care Centre, 154,630; Susan McLeod, 134,422; Merrymount Children's Centre, 1,261,052; Municipality of Metropolitan Toronto, 113,379,796; Metropolitan Toronto Association for Community Living, 1,360,632; Milton Children and Youth Council, 223,392; Milton Community and Information Centre Services Inc., 195,535; Mini Skools Ltd., 296,890; Mississauga Toy Library and Resource Centre, 214,671; Ojibways of The Mississauga Indian Band, 163,828; Mississauga Hospital, 613,809; Mississaugas of The New Credit Council, 169,827; Lakeview Montessori School, 130,223; Moose Factory First Nation, 394,378; Moravian of The Thames Indian Band, 133,059; More Than Just Babysitting Child Care Centre Inc., 139,205; Town of Mount Forest, 177,912; Mount Hamilton Baptist Daycare Centre, 213,290; District Municipality of Muskoka, 315,765; Muskoka Family Focus and Children's Place, 595,508;
- N'Amerind (London) Friendship Centre Inc., 182,249; Chippewas of Nawash Band, 363,456; Network Child Care Services of Metropolitan Toronto, 259,350; Network North-The Community Mental Health Group, 110,440; Newpark Children's Centre, 144,016; Niagara College of Applied Arts and Technology, 170,507; Niagara Family and Children's Services, 535,503; Niagara Institute for Human

Development, 109,737; Niagara Peninsula Crippled Children's Society, 138,668; Regional Municipality of Niagara, 4,337,760; North Bay Association for Community Living, 620,565; City of North Bay, 881,938; Northern College of Applied Arts and Technology, 638,411; North Frontenac Community Services Corporation, 178,456; North Halton Child Care and Family Enrichment Centre, 134,582; North Halton Association for The Developmentally Handicapped, 154,598; North Halton A.M.R., 114,357; North Hastings Children's Services, 365,348; Northumberland Rural Child Care Services, 111,137; Northumberland Children's Centre Inc., 353,227; County of Northumberland, 350,000; Notre Dame of St. Agatha Inc., 380,653; N Y A D (Community) Inc., 229,200;

- Oak Park Preschool Centre, 142,581; Oakville A.M.R., 268,079; Oakville Parent/Child Centre, 184,495; Ojibways of Onegaming, 200,739; Ontario Coalition for Better Child Care, 177,213; Ontario Foundation for Visually Impaired Children Inc., 454,441; Operation Our Kids, 129,406; Orde Day Care Centre, 113,810; City of Orillia, 637,096; Ottawa-Carleton School Day Nursery, 131,806; Regional Municipality of Ottawa-Carleton, 29,806,487; Ottawa Children's Treatment Centre, 186,048; Ottawa and District A.M.R., 430,838; Ottawa Day Nursery Inc., 1,852,554; Oxford Community Childcare Inc., 167,220; County of Oxford Municipal Council, 709,019;
- Parent-Child Support and Resource Centres of Northumberland, 181,844; Park Lawn Preschool Inc., 118,845; District of Parry Sound, 844,108; Lester B. Pearson Centre, 114,249; Peel Lunch and After School Program, 1,113,310; Regional Municipality of Peel, 9,894,226; Pembroke and District Association for Community Living, 409,912; Perth County Advisory Group for Family Services, 118,669; Town of Perth Day Care Centre, 189,399; Peterborough Children's Service Group, 266,894; City of Peterborough, 1,474,222; Peterborough Family Enrichment Centre, 296,667; Peterborough and District Association for Community Living, 159,730; Ojibway of The Pic River First Nation, 197,959; Pinecrest Queensway Community Resource Centre, 153,896; Plato Adult Education Centre of Toronto, 203,573; Port Colborne Co-operative Nursery School, 218,008; United Counties of Prescott and Russell, 655,987; Prince Edward Child Care Services, 204,109; Prince Edward Association for Community Living, 353,408; P R Y D E Learning Centre, 328,836; Pumpkin's Child Care Service, 662,230;
- Queen's Day Care Centre Inc., 493,882; Queen's Park Child Care Centre, 138,382; Mohawks of The Bay of Quinte, 141,252;
- Raggedy Ann Daycare Centre Co-operative Inc., 653,528; Chippewas of Rama, 190,711; Township of Red Lake, 219,417; Town of Renfrew, 201,961; Réseau ontarien des services de garde francophones, 310,000; Resources for Exceptional Children, 1,239,043; River Oak Parent-Child Centre Inc., 301,070; River Parkway Pre-School Centre, 120,965; Town of Rockland, 254,088; Rosalie Hall (Misericordia Sisters), 120,417; Bob Rumball Centre for The Deaf, 223,207; Ryerson Polytechnical Institute, 176,294;
- Sagamok Anishnawbek, 141,384; St. Catharines Association for Community Living, 396,812; St. Clair College of Applied Arts and Technology, 311,051; St. Lawrence Co-operative Day Care Inc., 170,927; St. Lawrence College of Applied Arts and Technology, 320,931; St. Mary's Family Learning Centre of Windsor Inc., 240,347; Town of St. Mary's, 209,243; St. Matthew's House, 756,575; St. Michael and All Angels Day Care Centre, 199,489; St. Paul Parent Child Centre, 155,562; St. Stephen's Community House, 257,364; City of St. Thomas, 129,805; St. Thomas/Elgin Association for Community Living, 328,394; Salvation Army, Canada East, 1,147,641; Sandy Hill Infant Centre, 126,205; Sarnia and District

Children's Treatment Centre, 223,397; Sarnia Lambton Centre for Children and Youth, 579,563; Chippewas of Saugeen Indian Band, 232,534; Sault College of Applied Arts and Technology, 261,322; City of Sault Ste. Marie, 972,443; Sault Ste. Marie District A.M.R., 404.396; Sault Ste. Marie Day Care Services Cooperative Inc., 1,441,249; School House Playcare Centre of Durham, 370,254; Seneca College of Applied Arts and Technology, 157,585; Seven Towers Non-Profit Day Care Inc., 304,014; Shaughnessy Children's Centre, 121,233; Sheridan College of Applied Arts and Technology, 111,737; Shoal Lake #40 First Nation, 190,277; Silver Creek Association for Children with Handicaps, 271,109; County of Simcoe, 1,547,691; Town of Sioux Lookout, 294,103; Six Nations Indian Reserve, 495,547; Town of Smiths Falls, 151,629; Southeast Grey Community Outreach, 546,136; South Muskoka Association for Community Living, 112,927; Stonemoor Day Care Centre Inc., 159,881; Story Book Nursery School and Day Nursery, 214,649; City of Stratford, 512,838; Town of Strathroy, 122,204; Ojibways of Sucker Creek Indian Band, 171,476; Sudbury and District Association for Community Living, 317,777; District of Sudbury Social Services, 236,523; Regional Municipality of Sudbury, 1,925,511; Sudbury Women's Centre, 128,661; Sundowners Day Care and Resource Centre, 373,599; Sunnybrook Creche, 155,847;

- Terry Tan Child Centre Inc., 157,040; Thames Valley Children's Centre, 547,971; Thistleoaks Child Care Centre, 112,632; City of Thunder Bay, 2,998,006; Tillsonburg and District Association for Community Living, 311,108; City of Timmins, 802,419; Today's Child Tomorrow's Future Children's Centres Inc., 112,237; Trent Day Care Centre Incorporated, 206,794; Trenton and District Association for Community Living, 165,793; Township of Tuckersmith, 176,083;
- Umbrella Family and Child Centre, 270,595; University of Guelph, 491,502; University Settlement Recreation Centre, 117,812; United Counties of Stormont, Dundas and Glengarry, 502,936; Upper Paradise Corner Children's Centre Inc., 129,029; Upper Yonge Village Day Care Centre, 121,877;
  - Valleyview Child Care Centre of London, 128,526; Town of Vankleek Hill, 111,643; County of Victoria, 150,000; Victoria Day Care Services, 306,432; Volunteer Information Group for Community Social Development in North Wellington, 276,936;
  - Walden Day Care Centre Inc., 138,807; Walden Public Library Board, 128,758; Town of Wallaceburg, 428,975; Walpole Island First Nation, 409,880; Ward 9 Day Care Connection Inc., 434,040; Regional Municipality of Waterloo, 8,967,611; Treatment Centre of Waterloo Region, 311,841; Wawa Parent/Child Play Centre, 555,152; Welland District Association for Community Living, 253,771; County of Wellington, 2,105,580; Ojibways of West Bay, 353,726; West End Creche Child and Family Centre, 164,427; Western Day Care Centre Inc., 812,876; West Nipissing Association for Community Living, 200,464; Westpark Daycare Centre, 111,662; West Scarborough Neighborhood Community Centre, 200,219; Whitefish Bay Band 32A, 306,553; Whitehills Preschool Association, 624,007; Wikwemikong Unceded Indian Reserve, 665,282; Arlene Willson Day Care Services Inc., 143,842; City of Windsor, 3,302,458; Town of Wingham, 300,367; Wise Owl Day Care Centre, 620,270; Woodgreen Community Centre, 423,278;
  - Y.M.C.A. Canada, 7,295,126; Owen Sound Family Y.M.C.A., 181,675; Brockville Family Y.M.C.A.—Y.W.C.A., 208,315; Y.M.C.A.—Y.W.C.A. of Guelph, 406,167; Sarnia Y.M.C.A.—Y.W.C.A., 270,305; York Central Hospital, 200,486; York Professional Day Care Inc., 146,437; Regional Municipality of York, 9,750,754; York Region Day Care Hotline Inc., 140,812; York Toy Library and Parent

Resource Centre, 171,650; York University Co-operative Daycare Centre, 184,439; Y.W.C.A. of Canada, 783,076;

Ontario Corporation 640637, 111,118; 86637 Canada Inc., 171,020; Accounts under \$109,000-55,788,743.

Child Treatment Services (\$22,871,125):

Chedoke Child and Family Centre, 2,888,167; C M Hincks Treatment Centre, 3,607,704; George Hull Centre for Children and Families, 1,830,972; Madame Vanier Children's Services, 121,854; Network North, 3,941,694; Ottawa-Carleton Regional Residential Treatment (Roberts/Smarts) Centre, 724,609; Royal Ottawa Hospital, 7,604,099; Youthdale Treatment Centres Ltd., 2,082,800; Accounts under \$109,000-69,226.

### Young Offenders Services (\$76,479,895):

Anderson House, 276,141; Arbara Group Home, 162,472; Associated Youth Services of Peel, 578,512; Bayfield Homes Ltd., 140,404; Blue Hills Academy, 319,670; Boreal Centre of Timiskaming, 188,315; Boys' Home, 1,796,521; Casatta Ltd., 4,180,347; C.A.S. of Nipissing, 587,124; Sault Ste. Marie and Algoma C.A.S., 459,036; Central Toronto Youth Services, 504,064; Cerminara Boys' Residence, 718,160; Community Homes Limited, 1,661,614; Community Resource Services, 1,434,370; Corbyville Children's Homes Inc., 578,231; Cornwall Youth Residence Inc., 691,835; Craigwood Youth Services, 2,041,950; William W. Creighton Centre, 3.927.035; Crisis Centre North Bay, 612,618; Dawn Patrol Group Homes Inc., 724,860; Dellcrest Children's Centre, 718,339; Eastern Ontario Young Offenders Services, 562,338; Eastview Boys and Girls Club, 155,913; Essex County Diversion Program Inc., 207,096; Family Services of Hamilton/Wentworth Inc., 1,094,240; Family Services Centre of Sault Ste. Marie and District, 262,131; Fernie House Inc., 1,206,713; George R. Force Group Homes Inc., 991,559; Marcus Garvey Group Home, 274,901; Regional Municipality of Hamilton-Wentworth, 129,499; Haydon Youth Services, 150,153; Henwoods Group Homes, 211,243; John Howard Society of Hamilton, 192,720; John Howard Society of Waterloo, 758,513; Juvenile Detention Niagara, 680,870; Kawartha Family Court, 202,747; Kennedy House Youth Services Inc., 2,995,384; Kenora-Patricia Child Family Services, 1,133,986; Lakehead Regional Family Centre, 320,900; Le Service Familial de La Sudbury, 423,956; Lighthouse Group Home, 195,308; London Family Court Clinic Inc., 674,250; Lutherwood, 746,313; Maryvale Adolescent and Family Service, 1,669,459; Murray McKinnon Foundation, 1,758,720; Mertineit Group Home, 842,500; Morrissette Therapeutic Treatment Home, 360,636; Morton Youth Services, 802,225; Nee Gi Nan Group Home Inc., 582,700; Noahs Ark Enterprises, 231,525; Norkapp Place, 613,700; Northern Ontario Group Homes Inc., 548,962; Ontario Contract Custody Observation Detention Homes, 128,089; Ontario Federation of Indian Friendship Centres, 169,697; Oshawa and District Family Court Clinic Inc., 1,135,555; Otonabee Youth Centre, 195,936; Ottawa-Carleton Regional Residential Treatment (Roberts/Smart) Centre, 1,469,535; Parkhill Group Homes Inc., 685,677; Payukotayno James and Hudson Bay Family Services, 1,623,228; Peel Children's Centre, 232,606; Peterborough Youth Services, 130,948; Pine Hill Youth Residence, 865,876; Ray of Hope Home, 2,055,998; Renaissance Homes (1990) Inc., 1,206,760; Renfrew County Youth Services, 247,941; Saint Anne Street Home, 299,785; St. John's Training School for Boys, 8,368,798; St. Lawrence Youth Association, 1,629,876; St. Leonard's Society of Brant, 151,381; Sampson House, 136,893; Sarnia Lambton Centre for Children and Youth, 116,513; Setterland Group Homes Inc., 496,233; South Cochrane Child/Youth Service, 380,623; Sudbury Youth Services Inc., 1,581,601; Thistletown Foundation, 167,700; Tikinagan Child and Family Services, 779,700; Toronto Group Home Inc., 1,148,857; West Scarborough Neighborhood Community

Centre, 116,933; Yorklea Children's Lodges Inc., 806,901; Young Star House, 524,584; Youth Services Bureau of Riverside, 430,593; Youth Services of Lambton County, 135,529;

507385 Ontario Ltd., 132,677; 753287 Ontario Ltd., 399,577; Accounts under \$109,000-5,244,517.

Payments In Lieu of Municipal Taxes (\$5,850): Accounts under \$109,000-5,850.

Named Grants (\$26,700): Accounts under \$109,000-26,700.

### Developmental Services (\$558,820,354):

Residential Services and Community Resource Centres (\$246,231,588):

- Access Community Services Inc.,1,413,060; Ajax-Pickering and Whitby Association for Community Living, 1,526,150; Algoma District Mental Retardation Services, 2,186,668; Almaguin Highlands Community Living, 255,280; Almonte Community Development Corporation, 458,641; Arnprior and District Association for Community Living, 283,590; Atikokan and District A.M.R., 281,024;
- Barrie and District Association for People with Special Needs, 5,190,623; Bethesda Community Services of Niagara Inc., 804,877; Bethesda Home for The Mentally Handicapped Inc., 5,009,989; Brampton-Caledon A.M.R., 1,404,920; Brantford and District Association for Community Living, 2,883,626; Brantwood Residence Development Centre, 7,120,739; Brockville and Area Community Living Association, 380,035; Burlington Association for Community Living, 1,894,767;
- Cambridge Association for The Mentally Handicapped Inc., 2.024.337; Campbellford and District A.M.R., 384,041; Camphill Village Ontario Inc., 203,609; C.A.S. of Brant, 199,479; C.A.S. of Regional Municipality of Halton, 229,629; C.A.S. of Hamilton/Wentworth, 185,043; C.A.S. of Metropolitan Toronto, 247,314; C.A.S. of Ottawa-Carleton, 236,041; C.A.S. of District of Sudbury/Manitoulin, 645,262; Catholic Charities of The Archdiocese of Toronto, 539,306; Canadian Institution of Spirituality and Aging, 110,907; Central Seven Group Home, 509,879; Centre for The Developmentally Challenged of Thunder Bay and District, 4,423,115; Chatham and District Association for Community Living, 355,431; Christian Horizons Inc., 12,635,600; Cochrane Association for Community Living, 171,900; Cochrane Temiskaming Resource Centre, 6,018,304; Collingwood Community Living, 993,822; Community Living Alternatives Scarborough, 295,215; Community Living-Central Huron, 364,333; Community Living-Fort Erie, 1,152,019; Community Living-Huntsville, 666,012; Community Living-Huronia, 1,382,613; Community Living-Kincardine and District, 267,890; Community Living-Mississauga, 4,152,407; Community Living-Niagara Falls, 1,553,148; Community Living-Owen Sound and District, 726,965; Community Living-Renfrew and District, 123,891; Community Living-Association South Simcoe, 1,289,898; Community Living-Stormont County, 596,875; Community Living-Timmins, 1,087,265; Community Services-in Hastings, Lennox and Addington, 1,161,160; Crest Centre, 393,938;

Dryden and District Association for Community Living, 274,938; Dufferin Association for Community Living, 596,871; Dundas County A.M.R., 1,242,927;

Elmira and District Association for Community Living, 441,514; Espanola and District Association for Community Living, 394,436; Ethnic Organization for The Handicapped, 137,696;

- Family Home Operators, 228,744; Family and Children Services of Thunder Bay, 287,066; Fort Frances and District Association for Community Living, 377,062; Forward House of London, 344,375; Friends of L'Arche, 1,478,347;
- Georgina Association for Community Living, 438,617; Glengarry A.M.R., 773,373; J.D. Griffin Adolescent Centre, 1,460,400; Grimsby/Lincoln and District Association for Community Living Inc., 1,761,154; Guelph Wellington Association for Community Living, 1,252,131;
- Haldimand A.M.R., 665,879; Hamilton Association for Community Living, 1,520,547;
  H A R C Inc., 275,490; Hearst and District A.M.R., 155,748; Hogarth Westmount Hospital, 1,098,630; Home Again Residential Programs for the Handicapped, 2,629,076; Home Integration Program, 323,503; Hopewell Children's Homes Inc., 281,147;
- Ingersoll Support Services, 246,440; Integrative Housing Incorporated, 201,191; Iroquois Falls Calvert and District A.M.R., 248,431;

George Jeffrey Children's Treatment Centre, 930,936;

- Kapuskasing Association for Community Living, 586,383; Kenora-Patricia Child and Family Services, 206,069; Kerry's Place Corporation, 3,190,707; Kingston and District Association for Community Living, 283,234; Kinsmen Club of Cornwall Inc., 145,169; Kirkland Lake and District Association for the Developmentally Handicapped, 1,726,081; K-W Habilitation Services, 1,720,377;
- Lakehead Association for Community Living, 2,619,582; Lambton County A.M.R., 1,330,440; Association for Community Living—Lanark County, 844,153; L'Arche Arnprior, 338,110; L'Arche Hamilton, 268,694; L'Arche North Bay, 352,247; L'Arche Ottawa, 468,253; L'Arche Stratford, 468,438; L'Arche Sudbury Inc., 337,386; L'Association pour L'intégration sociale d'Ottawa-Carleton, 556,052; Lennox and Addington A.M.R., 175,779; Listowel and District Association for Community Living, 321,705; Community Living—London, 2,410,273;
- Madawaska Valley Association for Community Living, 249,981; Mains Ouvertes, 819,568; Manitoulin and District A.M.R., 155,376; Maryfarm Inc., 275,279; Mattawa and District Association for Community Living, 455,454; Meaford-Beaver Valley Community Support Services, 369,170; Metropolitan Toronto Association for Community Living, 14,917,206; Moosonee/Moose Factory Association for Community Living, 169,050;
- Network North, 181,248; New Beginnings of Metropolitan Toronto, 870,039; New Leaf Living and Learning Together, 2,205,422; Newmarket and District Association for Community Living, 2,357,173; New Visions Home for Children and Adolescents (Toronto) Inc., 2,557,874; North Bay Association for Community Living, 1,713,551; North Halton Association for The Developmentally Handicapped, 946,387; North Hastings Community Integration Association, 197,573;
- Oaklands Regional Centre, 7,884,652; Oakville A.M.R., 1,250,660; Ongwanada Hospital, 9,865,507; Operation Springboard, 963,700; Orillia Association for The Handicapped, 714,570; Oshawa and District Association for Community Living, 4,920,009; Ottawa Carleton Life Skills Inc., 960,040; Ottawa and District A.M.R., 2,115,498; Ottawa Foyers Partage Inc., 365,005; Ottawa Valley Autistic Homes, 1,156,107;
- Parkhill Group Homes Inc., 1,132,398; Parkway House, 436,802; Participation House—Hamilton, 1,378,250; Participation House—Brantford, 879,339;

Participation House Project London, 119,672; Participation House (Barrie), 1,562,397; Participation House—Waterloo, 505,700; Pembroke and District Association for Community Living, 464,045; Peterborough and District Association for Community Living, 1,597,195; Peterborough Hearing Handicapped Group Home Society, 402,814; Plainfield Children's Home, 3,348,018; Port Colborne Association for Community Living, 1,108,579; Prince Edward Association for Community Living, 504,893;

- Reena Foundation, 3,376,240; Christopher Robin Home for Children, 1,381,936; Bob Rumball Centre for The Deaf, 767,013; Rygiel Home, 6,574,009;
- Safehaven Project for Community Living, 1,365,407; St. Catharines Association for Community Living, 2,700,174; St. Mary's and District Association for Community Living, 478,127; St. Thomas/Elgin Association for Community Living, 921,064; Salvation Army, Canada East, 4,409,434; Sarnia and District Association for Community Living, 128,174; Sault Ste. Marie and District A.M.R., 2,402,843; Sioux Lookout—Hudson Association for Community Living, 467,784; Society of St. Vincent de Paul, 568,000; Community Living—South Huron, 414,285; South Muskoka Association for Community Living, 1,292,093; Alan Stewart Homes Ltd., 173,976; Stormont/Dundas/Glengarry Developmental Services Centre, 150,090; Stratford and District Association for the Mentally Retarded, 1,014,677; Sudbury and District Association for Community Living, 1,676,157; Sunbeam Residential Development Centre, 6,710,258; Surex Community Services, 2,243,892;
- Tamir Foundation, 119,941; Tayside Community Residential and Support Options, 155,955; Beth Tikvah Foundation of Hamilton, 172,000; Tillsonburg and District Association for Community Living, 961,225; Total Communication Environment Inc., 621,765; Trenton and District Association for Community Living, 368,358; Tri-County Mennonite Homes, 420,442; Tri-Town Association for Community Living, 642,419;
- Valley Association for Community Living, 1,430,320; Vita Community Living Services of Toronto, 1,048,855;
- Walkerton District Community Support Services, 463,572; Welland District Association for Community Living, 2,262,094; West Nipissing Association for Community Living, 955,214; West Parry Sound Association for Community Living, 548,838; Windsor Community Living Support Services, 2,144,300; Wingham and District Association for Community Living, 222,853; Woodstock and District Developmental Service, 141,793;
- York South Association for Community Living, 2,199,491; Y.W.C.A. of Canada, 1,259,532; Accounts under \$109,000-2,177,996.

### Sheltered Workshop-Protective and Other Support Services (\$312,350,566):

Access Better Living Inc., 140,893; Access Community Services Inc., 228,580; Adult Resource Centre (Quinte) Inc., 406,728; Ajax-Pickering and Whitby Association for Community Living, 1,590,600; Algoma District Mental Retardation Service, 3,373,998; Algoma Health Unit, 526,679; Algonquin College, 140,465; Almaguin Highlands Community Living, 488,636; Almonte Community Development Corporation, 196,170; Alternatives Community Program Services (Peterborough) Inc., 241,972; Arnprior and District Association for Community Living, 484,718; Atikokan and District A.M.R., 343,131; Avenue II Community Program, 1,147,220;

- Barrie and District Association for People with Special Needs, 3,579,326; Bethesda Community Services of Niagara Inc., 1,643,134; Bethesda Home for The Mentally Handicapped Inc., 400,949; Brampton Caledon A.M.R., 1,802,097; Brantford and District Association for Community Living, 1,366,836; Brockville General Hospital, 395,787; Brockville and Area Centre for Developmentally Handicapped Persons, 1,759,583; Brockville and District Association for Community Workshop Inc., 421,203; Brockville and Area Community Living Association, 1,365,070; Burlington Association for Community Living, 954,840;
- Cambridge Association for The Mentally Handicapped, 1,873,104; Campbellford and District A.M.R., 1,088,552; Carleton Place and District Memorial Hospital, 856.395: Casa Verde Health Centre, 206.600; Bruce C.A.S., 209.103; C.A.S. of County of Dufferin, 154,547; C.A.S. of District of Nipissing, 292,277; C.A.S. of Ottawa-Carleton, 473,552; C.A.S. of District of Rainy River, 740,452; Catholic Charities of The Archdiocese of Toronto, 214,864; Catholic Family Services of Hamilton-Wentworth, 326,146; Catholic Family Services of Ottawa/Carleton, 342,314; Catulpa-Tamarac, 984,826; Canadian Deaf-Blind and Rubella Association, 219.974; Canadian Mental Health Association, 435,290; Cedarwood Acres Limited, 683,783; Central Park Lodge, 141,331; Central Seven Association for Developmentally Handicapped, 950,768; Centretown Community Health Centre, 331,111; Ontario Federation for The Cerebral Palsied, 431,398; Chatham and District Association for Community Living, 3,738,254; Chedoke/McMaster Hospitals, 3,087,808; Children At Risk, 553,944; Children's Hospital/Eastern Ontario, 921,149; Children's Mental Health Service of Haldimand-Norfolk, 525,940; Children's Rehabilitation Centre of Essex County, 557,399; Children's Services Council (Durham) Inc., 413,936; Christian Horizons, 6,277,868; Cochrane Association for Community Living, 304,021; Cochrane Temiskaming Resource Centre, 1,662,426; Collingwood Community Living, 1,458,254; Community Access Support Services (Norfolk), 840,895; Comcare (Canada) Ltd., 129,586; Community Counselling of Nipissing, 288,511; Comcare-Homeward Bound, 260,375; Community Living-Central Huron, 1,638,276; Community Living-Fort Erie, 622,100; Community Living-Huntsville, 584,673; Community Living-Huronia, 1,566,960; Community Living-Kincardine and District, 399,761; Community Living-Mississauga, 3,752,321; Community Living-Niagara Falls, 1,249,648; Community Living-Owen Sound and District, 1,663,713; Community Living-Renfrew and District, 663,282; Community Living-Association South Simcoe, 1,151,517; Community Living-Stormont County, 1,218,061; Community Living—Timmins, 612,060; Community Living— Wiarton and District, 720,032; Community Occupational Therapy Associates, 349,589; Community Services of Hastings, Lennox and Addington, 2,249,649; Cornwall General Hospital, 188,389; Counselling Services of Belleville and District, 1,892,846;
- Dryden and District Association for Community Living, 769,863; Dufferin Association for Community Living, 1,607,351; Dundas County A.M.R., 627,250; Diane Dunleavy Residence Inc., 608,605; Durham Association for Family Respite Relief, 844,313; Regional Municipality of Durham, 762,925;
- East York Residental Services, 506,982; Elliot Lake A.M.R., 233,200; Elmira and District Association for Community Living, 959,163; Équipe d'hygiène mentale pour francophones de S-D-G Inc., 408,604; Espanola and District Association for Community Living, 474,384; Essex Association for Community Living, 5,090,842; County of Essex, 118,742; Ethnic Organization for The Handicapped, 999,884; Guelph and District Extend-A-Family, 338,637; Kitchener-Waterloo Extend-A-Family Association, 519,860; Extend-A-Family (Scarborough), 172,800; Extend-

A-Family (North York), 132,000; Extend-A-Family (Toronto), 194,400; Extend-A-Family (Windsor and Essex County), 231,270;

- Family Counselling and Support Service of Guelph-Wellington, 360,147; Family Counselling Centre of Sarnia, 130,839; Family Counselling Centre of Brant Inc., 357,122; Family Service Kent, 119,892; Family Service London, 238,829; Family Service Bureau of Windsor and Essex County, 192,646; Family Service Association of Metropolitan Toronto, 748,524; Family Services Centre of Sault Ste. Marie and District, 183,893; Family Services of Peel, 186,273; Fanshawe College of Applied Arts and Technology, 226,983; Fort Frances and District Association for Community Living, 1,150,093; Forward House of London, 915,646; Friends of L'Arche, 407,867;
- Gananoque and District A.M.R., 170,653; Georgina Association for Community Living, 1,255,858; Geraldton and District Association for Community Living, 816,620; Town of Geraldton, 141,168; Glengarry A.M.R., 614,204; Great War Memorial Hospital, 555,922; J.D. Griffin Adolescent Centre, 1,162,741; Grimsby/ Lincoln and District Association for Community Living Inc., 1,873,627; Groupe action pour l'enfant, la famille et la communauté, 678,787; Guelph Community Health Centre, 129,703; Guelph and Wellington Association for Community Living, 3,096,843;
- Haldimand A.M.R., 660,907; Haliburton and District A.M.R., 492,923; Regional Municipality of Halton, 182,543; Hamilton Association for Community Living, 2,843,908; Hanen Early Language Resource Centre, 194,979; H A R C Inc., 253,414; Harmony Centre Skills Unlimited, 116,338; Hatts Off Specialized Services, 139,824; Hearst and District A.M.R., 341,887; Home Again Residential Programs for the Handicapped, 494,552; Hotel Dieu Hospital, 337,088;
- Independent Living Residences for Deaf-Blind, 1,055,411; Infant and Family Program in Essex County Inc., 853,847; Integrative Housing Incorporated, 650,504; Iroquois Falls A.M.R., 303,208;
- Kapuskasing Association for Community Living, 568,923; Kenora Association for Community Living, 2,665,534; Kerry's Place Corporation, 1,287,734; Kingston and District Association for Community Living, 3,573,517; Kirkland Lake and District A.M.R., 746,718; Kitchener-Waterloo Counselling Services Incorporated, 160,142; K-W Habilitation Services, 3,288,503;
- Lakehead Association for Community Living, 1,479,501; Lakehead Regional Family Centre, 592,611; Lake Ridge Community Support Services, 652,734; Lake of The Woods Child Development Centre, 267,079; Lambton County Association for Mentally Handicapped, 2,495,501; Association for Community Living (Lanark), 749,745; County of Lanark, 347,257; Lansdowne Children's Centre, 763,876; L'Arche Ottawa, 1,953,973; L'Arche Sudbury, 176,394; L'Association pour l'intégration sociale d'Ottawa-Carleton, 146,052; Laurentian Hospital, 565,241; Leads Employment Services, 686,745; Leeds, Grenville and Lanark District Health Unit, 267,906; Lennox and Addington A.M.R., 305,601; Lennox and Addington Family and Children's Services, 153,818; Lindsay and District Association for Community Living, 2,120,694; Lions Home for Deaf Children, 218,393; Listowel and District Association for Community Living, 342,771; Community Living—London, 4,021,737; Lutheran Community Care Centre, 279,615;
- MacIntosh Children's Residence, 173,592; K.C. MacLure Habilitation Centre, 176,224; Madawaska Valley Association for Community Living, 430,874; Madoc C O P E Corporation, 273,585; Mainstream-Unsheltered Workshop Inc., 133,347;

Mallorytown Residence Incorporated, 433,150; Manitoulin and District A.M.R., 289,848; Mattawa and District Association for Community Living, 273,950; Meaford-Beaver Valley Community Support Services, 499,031; Med and Care Partnership, 124,435; Metropolitan Toronto Association for Community Living, 12,329,041; Mississauga Hospital, 488,075; Moosonee/Moose Factory Association for Community Living, 204,686; Mount Forest Nursing Home Inc., 164,800; Muki Baum Association for Rehabilitation of Multi-Handicapped Inc., 1,996,899; Muskoka/Parry Sound Health Unit, 289,538;

- Network North, 359,121; New Beginnings of Metropolitan Toronto, 126,838; New Frontiers Support Services, London Middlesex, 547,898; Newmarket and District Association for Community Living, 1,181,758; Niagara Family and Children's Services, 216,250; Niagara Peninsula Crippled Children's Society, 111,512; Regional Municipality of Niagara, 312,813; Niagara Training and Employment Agency, 681,473; Nipigon-Red Rock Association for Community Living, 401,947; Norfolk Association for Community Living, 1,863,859; Northern Business Support Systems, 199,204; Northern College of Applied Arts and Technology, 887,108; North Frontenac Association for Mentally Handicapped, 492,472; North Grenville Association for Community Living, 1,153,478; North Halton Association for The Developmentally Handicapped, 1,086,139; North Hastings Community Iving, 211,659; Northumberland Family Respite, 254,256; North Wentworth A.M.R., 225,734;
- Oakdale Child and Family Service Ltd., 698,057; Oaklands Regional Centre, 413,374;
  Oakville A.M.R., 1,354,799; Oakville Children's Home Ltd., 179,705; Ongwanada Hospital, 7,965,410; Orillia Association for The Handicapped, 1,499,359; Orillia Soldiers' Memorial Hospital, 179,341; Oshawa and District Association for Community Living, 3,081,532; Oshawa General Hospital, 131,347; Ottawa Carleton Life Skills Inc., 1,895,399; Ottawa and District A.M.R., 4,969,215; Ottawa Rotary Home for Crippled Children Inc., 443,241; Ottawa Valley Autistic Homes, 251,482;
- Para-Med Health Services, 540,861; Parkhill Group Homes Inc., 134,005; District of Parry Sound, 152,058; Parry Sound District Children's Mental Health Services Inc., 467,582; Participation House-Hamilton, 280,869; Participation House-Brantford, 270,291; Participation House Project London, 1,253,476; Participation Projects—Sudbury, 518,783; Participation House Cerebral Palsy Parent Council. 146,446; Participation Lodge-Grey/Bruce, 269,386; Participation House Project-Durham Region, 1,229,270; Patricia Centre for Children and Youth, 469,571; Regional Municipality of Peel, 206,755; Pembroke and District Association for Community Living, 1,658,761; Peterborough County/City Health Unit, 210,820; Peterborough and District Association for Community Living, 1,297,897; Peterborough Hearing Handicapped Group Home Society, 277,023; Phoenix I, 210,271; Pioneer Youth Services Ltd., 566,267; Plainfield Children's Home, 188,065; Port Colborne and District Association for Community Living, 1.112.545; Port Hope/Cobourg and District A.M.R., 764,770; Prescott and Russell Association for Community Living, 1,176,897; Prince Edward Association for Community Living, 1,098,758;
- Quad County A.M.R., 780,591; Queen's University, 1,045,396; Quinte Hearing Handicapped Community Services Association, 341,822; Quinte Living Centre, 263,901;

Rainbow Residential Services, 476,175; Reena Foundation, 4,105,234; Religious Hospitallers of St. Joseph of the Hotel Dieu, 217,297; Renfrew County and

District Health Unit, 537,624; Royal Victoria Hospital of Barrie, 164,770; Bob Rumball Associations for the Deaf, 128,369; Rygiel Home, 858,457;

- Alice Saddy Association, 877,804; St. Catharines Mainstream Non-Profit Housing Project, 381,221; St. Catharines Association for Community Living, 2,548,005; St. Francis Advocates Sarnia (Inc.), 392,012; St. Lawrence College of Applied Arts and Technology, 216,356; St. Mary's and District Association for Community Living, 683,977; St. Thomas/Elgin Association for Community Living, 2,989,200; Salvation Army, Canada East, 163,588; Sarnia and District Association for Community Living, 2,177,179; Sarnia Lambton Family Counselling Centre, 277,963; Sault College of Applied Arts and Technology, 192,149; Sault Ste. Marie General Hospital, 290,698; Sault Ste. Marie and District A.M.R., 2,104,530; Services communautaires de Prescott-Russell, 230,519; Simcoe Habilitation Services Inc., 785,537; Sioux Lookout-Hudson Association for Community Living, 479,512; Somerset West Community Health Centre, 211,030; South-East Grev Support Services, 907,484; Community Living-South Huron, 1,126,056; South Muskoka Association for Community Living, 1,045,451; Southwest Services Inc., 143,764; Specialized Youth Services, 170,898; Specialty Care Inc., 178,603; S.R.T. Med Staff Toronto, 131,347; Stewart Homes Inc., 604,481; Stormont/Dundas/Glengarry Developmental Services Centre, 1,464,983; Stratford and District A.M.R., 1,349,912; Stratford Family Counselling Service, 594.625; Strathroy and Area Association for Community Living, 2,211.492; Sudbury and District Association for Community Living, 4,889,191; Sunbeam Residential Development Centre, 929.011; Surex Community Services, 805.508; Surrey Place Centre, 8.850,286:
- Tayside Community Residential and Support Options, 241,721; Tillsonburg and District Association for Community Living, 1,730,862; Total Communication Environment Inc., 734,543; Trenton and District Association for Community Living, 377,783; Trent University, 477,016; Tri-County Adult Protective Service, 271,868; Tri-County Mennonite Homes, 325,232; Tri-Town Association for Community Living, 646,595;

University of Western Ontario, 355,506;

- Valley Association for Community Living, 1,382,373; Vita Community Living Services of Toronto, 1,364,820; Victorian Order of Nurses for Canada, 135,458;
- Walkerton District Community Support Services, 1,200,082; Wallaceburg and Sydenham District Association for Community Living, 1,279,606; Regional Municipality of Waterloo, 354,501; Welland and District Association for Community Living, 968,300; West Nipissing Association for Community Living, 828,648; West Parry Sound Association for Community Living, 628,021; Wesway Inc., 1,052,943; Winchester District Memorial Hospital, 115,930; Windsor Community Living Support Services, 4,149,033; Windsor Western Hospital Centre Inc., 189,921; Wingham and District Community Living Association, 735,112; Woodgreen Community Centre, 171,523; Woodstock and District Development Service, 2,839,738;
- Y.M.C.A. Canada, 147,368; Y.M./Y.W.C.A. Association of Woodstock, 276,315; York Central Hospital, 862,618; York Community Services, 176,230; York County Hospital, 132,123; Regional Municipality of York, 658,785; York South Association for Community Living, 1,917,624; York Support Network Services, 1,292,455; Y's Owl Manufacturing Co-operative Inc., 1,361,279; Y.W.C.A. of Canada, 677,180;

Payment In Lieu of Municipal Taxes (\$393,000): Accounts under \$109,000—393,000.

Less: Recoveries from Other Ministries (\$154,800): Health, 154,800.

Capital Fund (\$125,876,455):

Acquisition/Construction of Physical Assets (\$3,663,568):

Bucci Electric Co. Ltd., 133,612; R.O.M. Contractors Inc., 322,090; Ministry of Government Services,1,087,730; Wong Gregersen Architects Inc., 592,985; Accounts under \$109,000—1,527,151.

### Transfer Payments—Capital Grants (\$122,212,887):

Adults' Social Services (\$74,961,138):

Baycrest Centre for Geriatric Care, 450,000; Beendigen Inc., 250,000; Canadian National Institute for The Blind, 470,594; Covenant House Toronto. 2,600,000; Crisis Homes Inc., 834,000; Ecuhome Corporation, 706,000; County of Essex, 1,626,436; Family Crisis Shelter, 731,600; Good Companions Senior Centre, 900,000; Grey Sisters of The Immaculate Conception, 808,932; Regional Municipality of Halton, 5,366,500; County of Huron, 5,500,000; City of Kingston, 9,363,400; County of Lambton, 7,800,000; County of Lanark, 3,696,400; Municipality of Metropolitan Toronto, 15,287,491; Nipissing District East, 488,090; Nipponia Home, 632,160; Regional Municipality of Ottawa-Carleton, 814,700; County of Perth, 3,850,000; United Counties of Prescott and Russell, 150,848; Religious Hospitallers of St. Joseph, 294,048; Rideaucrest Non-Profit Housing Corp., 271,600; St. Hilda's Towers Inc., 213,965; Salvation Army, Canada East, 1,532,506; Second Base Youth Shelter, 600,000; Sedna Women's Shelter and Support Services Inc., 128,304; County of Simcoe, 1.050.000; Sisters of Charity at Ottawa, 3.214.709; Sisters of St. Joseph of The Diocese of Hamilton, 867,132; City of Thunder Bay, 980,724; Toronto Aged Men's and Women's Home, 153,155; Tri-County Mennonite Homes, 1,017,327; United Church of Canada in Ontario, 150,000; United Counties of Stormont, Dundas and Glengarry, 260,779; Regional Municipality of Waterloo, 412,635; Women's Christian Association of London, 243,847; Regional Municipality of York, 262,400; Accounts under \$109,000-980,856.

## Children's Services (\$29,893,408):

All Seasons Learning Centre, 371,487; Boreal Centre of Timiskaming, 2,887,437; Algoma C.A.S., 1,524,629; C.A.S. of Brant, 125,302; C.A.S. of Brockville and United Counties of Leeds and Grenville, 160,000; C.A.S. of City of Kingston and County of Frontenac, 250,000; C.A.S. of Metropolitan Toronto, 1,793,400; C.A.S. of District of Nipissing, 455,000; C.A.S. of Ottawa-Carleton, 2,129,166; C.A.S. of Region of Peel, 316,038; Chapel Place Daycare Centre, 590,000; Children's Assessment and Treatment Centre, 900,000; Child's Place, 741,500; Eastern Ontario Young Offenders Services, 1,419,591; Family Services Hamilton-Wentworth, 325,000; Harbour View Child Care Centre, 150,000; Kennedy House Youth Services Inc., 339,760; Labour Community Service Centre of Windsor and Essex County Inc., 1,200,000; Lake of The Woods Child Development Centre, 650,000; Lennox and Addington Family and Children's Services, 695,000; Les Compagnons des francs loisirs, 800,000; Little Lions Day Nursery, 200,000; Maryvale Adolescent and Family Service, 325,000; Ojibways of Mississauga Indian Band, 510,000; Muskoka Youth Counselling Centre, 225,000; Orchard Grove Child Care Co-op, 958,500; Payukotayno James and Hudson Bay Family Services, 174,434; Lester B. Pearson Centre, 1,300,000; Discoveries Child and Family Centre, 360,000; Prophetic Non-

Profit Homes, 610,400; Queen Elizabeth Hospital, 445,000; St. Lawrence Youth Association, 1,100,000; Sault Ste. Marie Daycare Services Cooperative Inc., 575,000; Ojibways of The Shoal Lake, 510,000; Stothers Centre for Children and Families, 129,409; Sudbury Women's Centre, 200,012; Sudbury Youth Services Incorporated, 186,066; City of Thunder Bay, 440,000; Isabela Walton Childcare Centre, 370,000; West Bay Band of Manitoulin Island, 570,560; Y.M.C.A. Canada, 1,459,912; YTV Canada Inc., 268,800; Y.W.C.A. of Canada, 370,000; Accounts under \$109,000—782,005.

#### Developmental Services (\$17,358,341):

Algoma District Mental Retardation Service, 280,000; Bethesda Home for The Mentally Handicapped Inc., 122,132; Brampton-Caledon A.M.R., 305,206; Burlington Association for Community Living, 379,155; Christian Horizons Inc., 2,460,955; Cochrane Association for Community Living, 175,318; Cochrane Temiskaming Resource Centre, 1,031,000; Collingwood Community Living, 764,624; Community Living-Fort Erie, 218,069; Community Living-Mississauga, 370,628; Essex Association for Community Living, 146,000; Georgina Association for Community Living, 751,510; Guelph and Wellington Association for Community Living, 477.310; Haldimand A.M.R., 144,597; Home Again Residential Programs for the Handicapped, 649,368; Iroquois Falls Association for Community Living, 428,820; George Jeffrey Children's Treatment Centre, 250.000; Kingston and District Association for Community Living, 147,993; Kirkland Lake and District Association for The Developmentally Handicapped, 133,167: L'Arche North Bay, 131,953; L'Arche Sudbury Inc., 501,634; Community Living-London, 204,307; New Beginnings Homes for Developmentally Handicapped, 860,000; New Visions Homes for Children and Adolescents (Toronto) Inc., 655,795; North Halton Association for The Developmentally Handicapped, 380,800; Oshawa and District Association for Community Living, 312,500; Ottawa and District A.M.R., 313,767; Plainfield Children's Home, 133,750; Prince Edward Association for Community Living, 906,955; Quad County A.M.R., 156,650; Reena Foundation, 117,312; Safehaven Project for Community Living, 198,198; St. Catharines Association for Community Living, 344,178; Sault Ste. Marie and District A.M.R., 233,906; Sioux Lookout-Hudson Association for Community Living, 282,231; Stratford and District A.M.R., 375,000; Tayside Community Residential and Support Options, 232,559; Trenton and District Association for Community Living, 311,640; Tri-Town Association for Community Living, 531,000; Valley Association for Community Living, 118,764; Windsor Community Living Support Services, 157,830; Accounts under \$109,000-661,760.

## Statutory (\$41,557)

#### Minister's Salary (\$31,749)

Hon. M. Boyd	. October 15, 1991 to March 31, 1992	15,094
Hon. Z. Akande	. April 1, 1991 to October 14, 1991	16,655

### Parliamentary Assistant's Salary (\$9,808)

R. Hope Apr	1991 to March 31, 1992	
-------------	------------------------	--

## **Summary of Expenditure**

Employee Benefits         90,375,075           Travelling Expenses         8,637,686           Other Payments         7,771,027,118           8,314,215,         8,314,215,	Total Expenditure, Ministry of Community and Social Services		\$8,314,256,993
Employee Benefits         90,375,075           Travelling Expenses         8,637,686	Statutory		8,314,215,436 41,557
Employee Benefits	Other Payments	7,771,027,118	
Employee Benefits	Travelling Expenses	8,637,686	
Salaries and Wages 444,175,557	Employee Benefits	90,375,075	
	Salaries and Wages	444,175,557	



-----

# MINISTRY OF CONSUMER AND COMMERCIAL RELATIONS

#### Hon. Marilyn Churley, Minister

# DETAILS OF EXPENDITURE

Voted

### Salaries and Wages (\$92,747,765)

Temporary Help Services (\$1,748,477):

Goodwill Industries of Toronto, 254,859; Management Board, 356,819; Manpower Temporary Services, 195,569; Olsten Personnel, 66,820; The People Bank, 174,535; Phelps and Assoc., 218,303; Tosi Temporaries, 80,186; Young's Personnel, 67,499; Accounts under \$44,000—333,887.

Payments to Other Ministries (\$620,878):

Attorney General, 73,023; Labour, 72,351; Management Board, 56,235; Accounts under \$44,000-419,269.

Less: Recoveries from Other Ministries (\$1,333,912): Financial Institutions, 256,198; Management Board, 488,096; Accounts under \$44,000—589,618.

### Employee Benefits (\$18,997,051)

 Payments for: Canada Pension Plan, 1,458,025; Group Life Insurance, 213,622; Long Term Income Protection, 927,117; Employer Health Tax, 1,835,439; Supplementary Health and Hospital Plan, 780,462; Dental Plan, 676,659; Public Service Pension Fund, 5,990,086; Unfunded Liability— Public Service Pension Fund, 2,481,446; Unemployment Insurance, 2,597,626.

Other Benefits: Maternity Leave Allowances, 369,973; Attendance Gratuities, 176,509; Severance Pay, 1,122,920; Death Benefits, 12,021; Voluntary Exit Options, 20,919; Accounts under \$44,000—123,117.

Workers' Compensation Board, 300,530.

Payments to Other Ministries (\$60,623): Accounts under \$44,000-60,623.

Less: Recoveries from Other Ministries (\$150,043): Management Board, 48,147; Accounts under \$44,000—101,896.

#### Travelling Expenses (\$2,691,394)

Hon. M. Churley, 1,338; D. Fletcher, 410; J. Wolfson, 1,766; G. Carr, 6,593; F.P. Amo, 9,664; L. Arki, 17,344; P. Armillotta, 11,664; J.W. Armstrong, 12,062; D. Balmer, 19,007; D. Barrette, 11,510; J. Bateman, 9,871; A. Berry, 10,181; G.J. Bold, 12,327; T. Bolton, 10,873; P. Bretschneider, 8,708; M.E. Brooke, 8,037; J.H. Brown, 9,341; G. Cahill, 16,648; J.H. Campbell, 9,783; A. Caughey, 29,076; R.K. Collard, 9,369; A. Daniels, 17,103; E.L. Davies, 8,159; J. Des Launais, 11,403; O. DeSouza, 10,178; A. Diner, 11,410; P.W. Dyson, 19,569; J. Farrell, 8,105; J.S. Feinberg, 11,552; J. Fisher, 13,476; A. Frank, 8,244; S. Friedrich, 17,122; A.G. Gardner, 13,486; L. Geisel, 11,710; D. Georgas, 14,735; J. Gilbert, 8,575; K.A. Goodfellow, 11,959; H. Goshulak, 14,334; W.J. Greyling, 8,880; W. Harris, 10,344; P. Harrison, 14,466; P. Hawman, 9,901; M. Herrera, 9,170; W. Hicks, 12,905; G. Horder, 11,929; A. Karakatsanis, 10,247; E.J. Kelly, 8,947; F. Khushrooshahi, 9,723; C. Kirsh, 8,597; R.E. Kulis, 10,878; M. Lalonde, 22,019; W.H. Lawrence, 20,458; E. Lazar, 16,406; D. MacAndrew, 9,475; J.W. Mackie, 8,002; T. Macrae, 11,152; R. McCoubrey, 8,085; W.R.

# MINISTRY OF CONSUMER AND COMMERCIAL RELATIONS - Continued

McDonnell, 8,277; J. McEachern, 9,947; R.D. McGee, 22,902; I. McHutchion, 14,102; N. McKnight, 9,985; A. McManus, 11,609; N. McPherson, 8,520; R. Minler, 17,198; J.L. O'Brien, 11,966; R.C. Parr, 9,417; C.B. Patterson, 11,065; W. Pennington, 21,405; D. Purvis, 11,064; H. Puyda, 10,156; G. Randall, 9,075; R. Reisky, 14,461; W.N. Robertson, 9,096; R.F. Roelofson, 9,398; H.W. Rutledge, 14,579; A. Sabharwal, 15,618; D. Simon, 8,155; J.A. Simpson, 8,044; B. Smith, 9,245; P.L. Smith, 16,737; R.W. Smith, 11,374; N. Tanzi, 9,246; H. Taylor, 22,674; R. Tetreault, 11,322; J. Thatcher, 11,410; E.G. Unsworth, 10,000; B. Vegnaduzzo, 22,296; A. Verge, 16,510; J. Wallage, 9,849; J. Walter, 10,545; R.V. Wrycraft, 8,677; A. Zimmerman, 28,232; Accounts under \$8,000—1,568,962.

### Other Payments (\$60,330,928)

### Materials, Supplies, etc. (\$27,715,752):

Abso Blue Prints Ltd., 155,412; J.H. Aitken, 71,589; Andersen Consulting, 490,506; Antares Electronics Inc., 62,065; Archibald, Gray and McKay Ltd., 118,045; Arthur Andersen and Co., 284,314; Babbco Office Services Ltd., 139,817; Bell Canada, 676,273; Bell and Howeil Ltd., 93,219; Blake Cassels and Graydon, 84,235; Business Data Services Ltd., 52,367; Callpro. 48,278; Canada Post Corporation, 1,280,358; Canadian Bank Note Company Ltd., 126,127; Canadian Trotting Association, 94,581; Compugen Systems Ltd., 530,039; Continuous Improvement Service, 158,322; Control Data Canada Ltd., 50,000; Dale and Company Ltd., 77,066; Dale Intermediaries Ltd., 67,658; Data Business Forms, 46,838; Dory Electric Ltd., 107,726; Dun and Bradstreet Software, 91,296; Entré Computer Centre, 104,873; Financial Systems Implementations Inc., 149,899; Goodwill Industries of Toronto, 201,481; Gottschalk + Ash International, 47,176; Grand and Toy Ltd., 74,851; Hayes Printing Services, 67,214; Hutchinson Smiley Ltd., 230,569; IBM Canada Ltd., 574,723; Impact Business Forms Ltd., 146,130; Innova Envelope, 46,486; Inter-City Papers Ltd., 134,784; Intergraph Canada Ltd., 86,837; ISM Corp., 320,811; Kerr-Progress Printing Ltd., 47,414; Knoll North America Corp., 122,784; Kodak Canada Inc., 292,000; R.E. Kulis, 78,340; Liguor Control Board of Ontario, 378.709: Marshall Macklin Monaghan Ltd., 83.571: Media Buying Services Ltd., 154.898; Members of Agencies, Boards, and Commissions, 1,341,039; Memorex Telex Inc., 178,681; Ministries: Attorney General, 3,230,812; Financial Institutions, 514,873; Government Services, 5,469,793; Management Board, 202,595; Ontario Native Affairs Secretariat, 56,588; Solicitor General, 60,876; Mohawk Equine Service, 58,679; Motorola Canada Ltd., 72,242; Motorola Computer Systems, 56,962; Modular Telephone Interface, 54,230; Numont Construction Ltd., 45,935: Pitney Bowes of Canada Ltd., 82,882; Price Waterhouse, 148,490; Purolator Courier Ltd., 240,587; Reed Stenhouse Ltd., 65,879; Savin Canada Inc., 188,384; Shel/Don Reproduction Centre, 56,502; Solar Data, 138,334; Somerville, 55,645; Southam Paragon Graphics Ltd., 139,952; Thunder Bay Telephone, 392,886; Triathlon Vehicle Leasing, 458,470; Triex Computer Solutions, 527,368; Unique Envelope Inc., 67,209; United Van Lines Canada Ltd., 53,739; Wang Canada Ltd., 50,072; Westbridge Computer Corp., 455,356; Withers Data Systems Ltd., 47,747; Xerox Canada Ltd., 548,550; 3M Canada Inc., 92,596; Accounts under \$44,000-4,354,258.

Less: Recoveries from Other Ministries (\$42,140): Accounts under \$44,000-42,140.

#### Grants, Subsidies, etc. (\$27,615,176):

Barrie Raceway Holdings Ltd., 360,212; Flamboro Downs Holdings Ltd., 777,955; Hiawatha Horse Park, 166,042; Kawartha Downs Ltd., 164,899; Kingston Park Raceway Ltd., 129,657; Ontario Harness Horsmen's Assoc., 169,889; The Ontario Jockey Club Thoroughbred, 13,073,497; Ontario Sires Stakes and Trillium, 4,668,347; Ontario Sire Stakes Publicity and Promotion Program, 430,000; Orangeville Racing Assoc. (Ontario) Inc., 300,886; Rideau Carleton Raceway, 360,116; Standardbred Improvement Program, 1,965,623; Standardbred Sire Stakes Program, 948,677; Sudbury Downs Holdings Ltd., 139,156; Thoroughbred Improvement Program, 1,871,072; Western Fair Assoc., 481,432; Windsor Raceway Holdings Ltd., 210,815; Windsor Raceway Inc., 632,442; Woolwich Agricultural Society, 151,484; Accounts under \$109,000—612,975.

# PUBLIC ACCOUNTS, 1991-92

# MINISTRY OF CONSUMER AND COMMERCIAL RELATIONS — Concluded

Other Transactions (\$5,000,000):	
Terranet Land Information Services	5, 5,000,000.
Total Other Payments	
	Statutory (\$41,557)
м	inister's Salary (\$31,749)
Hon. Marilyn Churley	April 1, 1991 to March 31, 1992 31,749
Parliamer	ntary Assistant's Salary (\$9,808)
Derek Fletcher	April 1, 1991 to March 31, 1992 9,808

# Summary of Expenditure

Total Expenditure, Ministry of Consumer and Commercial Relation	ons	\$174,808,695
Statutory		174,767,138 41,557
Other Payments	60,330,928	
Employee Benefits Travelling Expenses	18,997,051 2,691,394	
Voted Salaries and Wages	92,747,765	

## PUBLIC ACCOUNTS, 1991-92

# MINISTRY OF CORRECTIONAL SERVICES

Hon. Allan Pilkey, Minister Hon. Mike Farnan, Minister

#### DETAILS OF EXPENDITURE

#### Voted

#### Salaries and Wages (\$361,416,812)

Temporary Help Services (\$665,924):

Insta Care Nursing Services Inc., 105,996; Kelly Temporary Services Ltd., 53,679; Office Overload, 66,758; Professional Nursing Services, 115,305; Accounts under \$44,000—324,186.

#### Employee Benefits (\$70,254,619)

- Payments for: Canada Pension Plan, 5,447,487; Group Life Insurance, 739,382; Long Term Income Protection, 3,530,890; Employer Health Tax, 7,092,741; Supplementary Health and Hospital Plan, 2,956,791; Dental Plan, 2,411,716; Public Service Pension Fund, 22,675,173; Unfunded Liability— Public Service Pension Fund, 7,962,159; Ontario Teachers' Pension Fund, 211,342; Unemployment Insurance, 10,363,225.
- Other Benefits: Maternity Leave Allowances, 917,758; Attendance Gratuities, 198,940; Severance Pay, 1,200,238; Death Benefits, 70,640.
- Workers' Compensation Board, 4,648,904.

Less: Recoveries from Other Ministries (\$172,767): Accounts under \$44,000—172,767.

#### Travelling Expenses (\$3,942,689)

Hon. A. Pilkey, 346; Hon. M. Farnan, 106; J. Wiseman, 134; S. Owens, 288; D. Palozzi, 7,418; R.M. McDonald, 6,244; G. Arnold, 12,298; G.A. Bate, 9,598; S.B. Bedard, 14,220; J.N. Bell, 13,221; A. Bentley, 21,638; D.H. Bolton, 10,378; B. Boothe, 24,015; C.J. Bourgeois, 8,039; G. Brierley, 9,387; M. Briks, 16,895; P.E. Bryson, 16,301; M. Campbell, 16,218; T.V. Cane, 11,086; R.R. Carbone, 8,748; J.A. Cassidy, 9,430; R.A. Dalton, 13,340; R. Dawson, 27,011; D. Dougall, 9,844; M. Dzikowski, 9,700; P.J. Fleury, 11,756; B.A. Francis, 14,549; J.E. Fraser, 9,791; W.J. Gibson, 13,994; C.J. Gillis, 13,443; W.D. Gray, 10,762; J.L. Gubbels, 10,819; H.R. Hawkins, 8,844; S.P. Henriksen, 10,513; K. Hogg, 10,296; G.R. Jamison, 9,609; B. Johnston, 13,238; Q.S. Johnston, 16,996; T. Jones, 18,141; C. Kakegamic, 14,288; J. Kinoshameg, 8,193; A. Klodt, 24,116; G. Lee, 9,699; I. Lendvay, 33,961; S.D. Lentini, 9,344; J.O. Lockhart, 8,570; R.M. Lundy, 9,985; S.E. Martyn, 28,015; N.T. McKerrell, 24,954; R.M. Millette, 12,039; C.E. Morris, 13,929; J.T. O'Brien, 17,855; D.M. Page, 12,671; J. Palmer, 18,036; M.L. Pawlowski, 8,634; N. Pickard, 9,150; K. Proch, 11,029; P.A. Radley, 20,543; P.C. Rhiness, 10,422; J.T. Rioux, 10,807; A.J. Roberts, 8,426; G. Robinson, 10,624; E.G. Rothwell, 8,416; K.S. Sandhu, 11,282; D. Sevigny, 20,657; S. Shoom, 9,145; K. Sherred, 21,033; D.R. Spencer, 17,061; M.A. Spry, 8,756; B.P. Sullivan, 19,173; J. Sutcliffe, 11,363; D.R. Swearengen, 13,288; L.M. Szorady, 8,120; D.J. Thompson, 10,251; W.R. Tilden, 8,790; S. Varga, 14,857; G. Wasylciw, 12,272; J.W. Welch, 8,000; D.L. Wilcox, 23,521; S. Wong, 20,175; J.S. Wormith, 13,569; Accounts under \$8,000-2,899,016.

## Other Payments (\$155,796,179)

#### Materials, Supplies, etc. (\$157,387,765):

- Aboriginal Legal Services of Toronto, 100,280; Ace Contracting of Sudbury Limited, 174,535; Acord, 89,231; Aequitas Inc., 525,343; Al-Jen Construction Ltd., 171,947; All Around Contracting Inc., 181,323; Allseating Corporation, 64,833; Alternatives—CCADAOW, 53,640; Anchor Textiles Ltd., 96,491; Antero Rebelo, 44,950; Arnold Bros. Limited, 115,989; AT and T Canada Inc., 58,285; ATAC Centre, 54,810; Ault Foods Limited, 677,583;
- B and J Electric Limited, 209,144; Ball Packaging Products Canada, 184,333; Balmertown Builders Supplies, 51,809; Barton-James Big V Drug Store, 118,086; Beatrice Foods Inc., 727,630; Beaver Foods Limited, 323,119; Beech Brothers Ltd., 116,468; Bell Canada, 1,821,286; Belleville Youth House, 460,513; Best Universal Locks Ltd., 84,652; Dr. Hyman Bloom, 47,974; Bob Rumball Assoc. for the Deaf, 110,565; Bouck Renovations, 100,364; Brama Manufacturing Inc., 200,916; Corp. of the Township of Brantford, 93,873; Brampton Hydro, 289,391; Brampton Plumbing Heating Supplies, 54,056; Brantford Township Hydro, 115,546; Brock and Buell House Inc., 377,483; Brockville and Area Community, 59,360; Browning-Ferris Industries, 55,621; Bruce Edmeades Sales Limited, 94,057; Bryco Construction Management, 307,090; Burgess Computer Services Inc., 154,924; Burgess Wholesale 1978 Ltd., 273,761; Dr. Maurice R. Butchey, 91,144;
- CS Brooks/Caldwell, 180,915; Calman Painting and Decorating Ltd., 323,875; Cambridge and North Dumfries P.U.C., 60,039; Canada Catering Co. Limited, 265,237; Canada Post Corporation, 493,731; Canadian Beauty Aids, 50,817; Canadian Corps of Commissionaires, 173,366; Canadian Oxygen Ltd., 50,928; Canadian Tire Acceptance Ltd., 115,995; Carol Stoveken Consulting, 46,484; Cashway Building Centres, 54,060; Catholic Family Service of Ottawa, 57,051; Cedargate Construction Ltd., 95,608; Centra Gas, 496,627; Central Bakery of Toronto Limited, 153,552; Changing Ways, 91,949; Charles Ray Enterprises, 130,249; Chemise Empire Ltd., 122,583; Dr. D.M. Child, 45,290; Christian Bros., 91,149; Chubb Security Safes, 46,607; Dr. H.R. Cieslar, 58,961; Cincom Systems of Canada, 297,726; Clarke Institute of Psychiatry, 253,535; Cobourg Public Utilities Commission, 87,904; Cole Business Furniture, 66,411; Community Corrections of London, 1,086,255; Community Counselling Centre, 108,790; Community Justice Alternative of Durham, 51,314; Community Justice Initiatives, 113,631; Community Liaison Services, 79,888; Community Options for Justice, 62,926; Community Oriented Sentencing, 67,505; Community Resource Services-Halton, 574,000; Compugen Systems Ltd., 339,580; Computerland, 81,893; Concerns Canada Divisions Alcohol and Drug, 164,711; Dr. M. Connery, 52,371; Consumers Gas, 656,120; Corporate Foods Limited, 365,633; Correctional Service Canada, 158,356; Dr. Robert Coulthard, 104,156; Country Foods Canada Inc., 539,260; Court Volunteer Support Services, 60,218; CP Express and Transport, 86,399; Crowntek Business Centres Inc., 138,661;
- Dr. H.R.M. Daignault, 67,327; Dale Intermediaries Ltd., 640,550; Dalmar Foods Limited, 585,524; Danhart Sheet Metal Contractor, 74,115; Data General Canada Inc., 44,000; Dave's Wholesale and Jobbers Ltd., 71,922; Dr. M.N. Daya, 126,383; Dearborn Chemical Company Limited, 53,573; Deister Electronics Inc., 50,718; Dr. Mauro Delorenzi, 48,591; Dellcrest Children's Centre, 1,362,626; Desmarais Keenan—Barristers, 75,000; Dex-Data Entry Experts Inc., 53,908; Di-Cor Sales, 47,359; Disposal Services Ltd., 83,098; Diversey Inc., 122,331; DMR Group Inc., 56,385; Dofasco Inc., 637,506; Dom Amodeo Produce Inc., 133,193; Dominion Textile Co. Ltd., 204,751; Donkers Poultry Farm, 56,897; R.A. Doran Clothing Stores Limited, 386,632; Douwe Egberts Coffee Systems Ltd., 251,224; Draco Logging Ltd., 65,988; Drop-In Centre Kingston Inc., 443,960; Dr. P.A. Dubelsten, 164,645; Dunsdon Food Products Ltd., 75,161; Regional Municipality of Durham, 96,186; Durham Telephone Ltd., 54,149; Durhamcrest Community Resource, 532,380; Durhamdale Incorporated, 651,861;
- Eaglerock Youth Centre, 576,812; Elizabeth Fry Society, 2,239,805; Emco Supply, 45,759; Engineered Plastic Sales Corp., 84,849; Dr. Mikhail Epelbaum, 46,500; Ericsson GE Mobile

Communication Canada, 114,711; Ernst and Young, 57,240; Esso Petroleum Canada, 117,941; City of Etobicoke, 183,176; Etobicoke Hydro, 406,972; European Quality Meats and Sausages, 614,612;

- Family Service Association of Metro Toronto, 119,075; Family Services-Richmond Hill, 162,985; Ferguson House, 311,623; Fero Waste Disposal Inc., 77,140; Findlay Foods Kingston Ltd., 60,026; Dr. Robin Fishburn, 110,561; Dr. G. Fisher, 63,670; Fort Albany First Nation, 445,534; Fortune Society of Canada Inc., 78,475; E.S. Fox Limited, 161,279; Frajac Diversified Services Inc., 46,098; Freda's Originals Inc., 112,212;
- G and B Halfway House, 79,000; G and B Masonry, 67,995; G.K. Chemical Specialties Co. Ltd., 256,366; Gainers Inc., 99,638; Galbraith Bail Residence, 413,049; Gasman Services Co. Ltd., 48,334; Dr. Paul D. Gatfield, 85,571; Gay Lea Foods Co-operative Ltd., 83,575; Gifford Contract Homes Ltd., 1,494,685; Dr. D.W. Gilchrist, 44,536; Ginn McLean Hardware Co. Ltd., 137,835; Dr. Graham Glancy, 71,030; Global Upholstery Co. Inc., 54,942; Golden Bay Sportswear Ltd., 69,284; Golden Horseshoe Beverages Ltd., 52,305; Golden Opportunities Youth Residence, 622,294; Dr. S. Goldfarb, 112,706; Grand and Toy Office Products, 106,949; Grand National Trouser Inc., 307,325; D. Grant and Sons Limited, 101,867; Grant Development Corporation, 92,016; Greyhound Lines of Canada Ltd., 189,266; City of Guelph, 238,864; Guelph Hydro, 440,034; Guillevin International Inc., 65,837;
- HIRA Limited General Contractors, 50,060; Hamilton Baking Co. (1988) Ltd., 266,547; Hamilton Hydro Electric System, 284,286; Hamilton-West Association of Volunteer, 46,243; Regional Municipality of Hamilton-Wentworth, 46,242; Harco Co. Ltd., 44,533; Harold Wexler, 48,471; Healthco (Canada) Limited, 50,550; Henry's, 126,146; Henwood Homes, 481,538; Hewitt's Dairy Ltd., 100,222; Hickeson-Langs Supply Co., 1,404,160; Hillcrest International Foods, 74,755; Hobart Canada Inc., 45,179; Hoechst-Roussel Canada Inc., 50,138; Holly Park Meat Packers Inc., 135,899; Hotel Strata Stoney Creek, 182,073; Dr. Stanley W. Hrab, 108,864; Humpty Dumpty Foods Limited, 64,604; Hutchinson Smiley Limited, 203,977; Hyten Mechanical (1985) Limited, 289,891;
- IBM Canada Ltd., 1,221,445; Imperial Tobacco Products Ltd., 866,148; Indian Friendship Centre, 64,794; Industrial Textiles Limited, 59,575; Information Engineering System, 50,472; Ininew Friendship Centre, 399,430; Insta-Care Nursing Service Inc., 99,695; Insta-Data Services Limited, 67,178; Ivik Youth Services Ontario Ltd., 546,075;
- J and D Flanagan Sales and Distribution, 301,816; J.M. Plumbing and Heating Service, 55,542; J.M. Schneider Inc., 51,320; J.N. Construction Limited, 78,082; Ja-Land Ltd. General Contractor, 49,126; Jack Watson Sports Inc., 57,912; Jako Fish Inc., 86,042; John Howard Society, 1,168,247; Dr. Richard L. Johnson, 49,587; Dr. William Johnston, 163,797; T. Jones, 46,739; Dr. Victor P. Juskey, 89,207;
- K-W Counselling, 103,037; Kairos Community Resource Centre, 828,560; Kairos Rehabilitation Program, 59,230; Ke-Shi-la-Ing Resource Centre, 59,316; Ken Anderson Electric Inc., 100,880; Corp. of the Town of Kenora, 61,324; Dr. Rosemary Keogh, 71,182; Kent Volunteers in Corrections, 107,420; Corp. of the City of Kingston, 65,430; Kingston Drop-In Centre, 510,048; Kingston General Hospital, 54,248; Kingston Sexual Behaviour Clinic, 78,850; Kitchener Beverages Ltd., 50,566; KM Video and Security, 49,151; Knoll North America Corp., 156,386; Kodak Canada Inc., 53,917; KW Food Services, 213,272;
- La Fraternité, 365,710; D. LaFreniere Builders Ltd., 486,032; Laidlaw Medical Services Group, 127,209; Leeds and Grenville Youth Custody Services, 396,719; Leo Al's Contracting Walkerton, 79,468; Lewis Bakeries Ltd., 44,829; Lilo Products, 288,134; Logitek International, 71,871; London Public Utilities Commission, 283,523; London Youth Resource Centre, 549,052; Longo Food Service Equipment Inc., 120,787; Dr. Annette C. Lorenz, 49,675; Dr. D.E. Luck, 44,513; Lundy Fence, 174,245;

85

- RJR-MacDonald Inc., 1,667,362; MacDonald-Westburne Electric Ltd., 53,781; MacMillan House, 476,680; Madeira House, 907,343; Maher Contract Sales, 425,689; Maison de Mon Père. 435.898: Maison Decision House, 364,024; Maison P C Bergeron House, 439,212; Malton Pharmacy Ltd., 53,915; Dr. George H. Mann, 80,988; Maple Leaf Foods Inc., 567,616; Margaret Dress Baldwin Ltd., 128,161; Maria Jean Pierre Uniforms Ltd., 57,453; Martinway Contracting Ltd., 105,749; Mayfield Farms Ltd., 70,282; H.J. McFarland Construction Co., 44,591; Dr. A.M. McFarthing, 68,064; McMaster University, 115,061; Mee-Quam Youth Residence, 331,098; Men's Support Services, 607,512; Mennen Canada Inc., 161,916; Mertineit Group Homes Inc., 86,265; Metro Sportswear, 64,946; Metro Toronto Convention Centre, 52,515; Mica Management Resources, 44,290; Microage Computer Centres, 221,416; Middle Way Management Ltd., 147,352; Millbrook Pharmacy Ltd., 48,024; Milner Graphics, 72,439; Milton Hydro Electric Commission, 597,258; Ministries: Attorney General, 596,289; Government Services, 10,528,216; Health, 1,044,707; Management Board, 392,125; Mission Consultants Inc., 62,640; Mister Chemical Ltd., 45,781; Mitsubishi Canada Limited, 46,738; Moe's Mechanical Systems Inc., 91,473; Mooring Lodge, 279,210; Moosonee Transportation Ltd., 68,935; Morton Youth Services, 621,689; Motorola Ltd., 247,790; MSA Canada Inc., 108.810: Dr. W. Mueller, 62.366: Murray Salomon Drugs Ltd., 53.519:
- Nadalin Electric Co. (Ontario), 62,592; Nakogee Service, 131,511; Ne Chee Friendship Centre, 98,685; Dr. David W. Neale, 112,737; New Beginnings (Essex Co.), 1,257,552; Newcombe House, 1,244,746; R. Nicholls Distributors Inc., 44,781; Nickel Centre Residence for Girls, 264,907; Nipissing District Youth Employment, 292,081; Nipissing Food Services, 181,767; Nishnawbe-Aski Nation, 172,142; North Frontenac Community Services, 49,615; Northern Chain Link Inc., 78,014; Northern College of Applied Arts and Technology, 60,406; Northern Communications Services Ltd., 61,189; Northern Industrial Sales and Service, 46,697; Northern Telephone Ltd., 105,835; Northern Youth Centre, 734,060; Northwest Building Centre, 70,999; Nu-Mark Food Services Limited, 92,625; Nu-Wood Construction, 339,315; Nutritional Management Service, 461,575;
- Office Equipment Company of Canada, 76,910; Onesimus Community Resource Centre, 396,840; Ontario Family Guidance Centre, 443,718; Ontario Hydro, 653,859; Ontario Parking Systems London, 52,998; Operation Springboard, 4,540,268; City of Ottawa, 77,971; Ottawa Carleton Community Service Order Program, 172,275;
- P and M Sales, 71,584; P.J. Ward and Associates, 119,576; Pace Contracting, 167,093; Dr. Daniel Paitich, 73,942; T.A. Patterson and Associates, 486,965; Parnell Foods Limited, 1,370,116; Paul From Inc., 54,635; Regional Municipality of Peel, 117,971; Pembroke and Area Community Corrections Council, 77,743; Peter I. Horton Communications, 61,907; Peterborough Information and Volunteer Services, 52,667; Petro-Canada Products, 220,739; Phoenix for Young Offenders Inc., 503,305; Pine Hill Youth Residence, 679,374; Pines Community Resource Centre, 80,794; Dr. E.T. Piscopo and Dr. C.P. Sicoly, 58,287; Dr. L.A. Pistor, 52,503; Pitney Bowes, 220,740; Polaris Consulting Service Ltd., 345,999; Polytarp Products, 112,508; Pope Restaurant Supply, 219,352; Portage Ontario, 2,141,824; Porter Place Inc., 75,650; Prescott Russell and Glengarry, 45,631; Price Daxion, 91,464; Primo Refrigerated Foods, 55,294; Dr. D.A. Prince, 104,695; Project Managers Inc., 45,412; Dr. G.G. Prowse, 123,610; Purolator Courier Ltd., 265,137; Pyramid Chemical Inc., 121,240;
- Quartex Corporation, 109,437; Queen Square Doctors, 95,463; Quinte Meat Products Ltd., 256,168;
- Randy Dowling Produce Co. Ltd., 138,925; Raoul Wallenberg Centres, 590,373; Ray of Hope Inc., 747,029; Reaching Out Inc., 114,474; Red Lake Indian Friendship Centre, 500,193; Redpath Sugars, 72,077; Reed Stenhouse Limited, 134,593; Revelations Group Homes Inc., 433,442; Ricoh Corporation (Canada) Ltd., 57,724; Riviera Finance, 51,281; Robichaud House, 259,479; Robinson House Inc., 414,517; Roebuck Home, 540,778; Roma Fence Ltd., 44,876; Rooney and Mervyn, 54,352; Rothmans Benson and Hedges Inc., 47,914; Rowe Farms

Meats, 54,790; Royal Coffee and Tea Company Ltd., 153,307; Royal Ottawa Hospital, 143,552;

- Dr. Otto Salonen, 45,052; Salvation Army, 5,672,628; Sandra Burles, 44,827; Sandro Steel Fabrication Ltd., 47,381; Sault Ste. Marie Public Utilities Commission, 156,450; Savin Canada Inc., 122,723; Scale Meats Ltd., 61,447; Scarborough Public Utilities Commission, 283,412; Schreiber-Terrace Bay Community Corrections, 46,463; Dr. Duncan Scott, 64,435; Scott Paper Limited, 188,125; Sheard Construction Limited, 58,305; Dr. Abe Shedletzky, 87,543; Shell Canada Products Limited, 155,186; Dr. Robert R. Sheppard, 66,353; Sherwood Windows Limited, 56,739; Shuriken Distributors Inc., 122,442; Dr. David G. Sim. 91.183: Simcoe District Co-op Service, 56,451; Simcoe Hydro Electric Commission, 80,402; Simcoe Mechanical Contracting, 131,317; Six Nations of the Grand River, 95,123; Dr. J. Skillman, 65,894; Sleepmaster Limited, 475,252; Smith Home, 248,249; Solex Industrial Handling Equipment, 90,133; St. John Ambulance, 77,427; St. Lawrence Foods Corp., 50,848; St. Leonard's Society, 2,582,648; St. Mary's General Hospital, 78,221; St. Philip's Community Resource, 133,303; St. Vincent DePaul Home, 466,562; Stacey Brothers, 144,520; Stan Cohn Produce Distributors, 82,479; Dr. E.A. Stasiak, 64,667; Stanford House, 427,641; Steelgate Security Products Ltd., 648,962; Stelco Steel, 62,306; Stewart and Mack Dist. Ltd., 89,991; Stewarts Pharmacy, 80,753; Stonehenge Therapeutic Community, 389,820; Strano Food Service, 100.754: Street Haven at the Crossroads, 115.340: Streetlink, 91.312; Stroli's Strictly Kosher Foods, 45,997; Strongbar Industries Inc., 900,354; Sudbury Hydro, 66,126; Sudbury Youth Residential Centre, 717,416; Summit Food Distributors Inc., 113,896; Summit Foods, 169,799; Sunshine Building Maintenance, 50,184; Sunspun Food Service, 87,185; Sure-Fix Food Equipment Services Ltd., 62,177; Swish Maintenance Limited, 56,934; Systematix, 56,034;
- T.K. Contracting, 60,110; Tannis Trading Inc., 48,641; Taplen Construction (1979) Ltd., 144,649; The Butcher Shoppe, 649,759; The Cambridge Towel Corporation, 282,778; The Hostess Frito-Lay Company, 93,040; The Riverdale Hospital, 244,084; Thorold Hydro-Electric Commission, 118,733; City of Thunder Bay, 49,663; Thunder Bay Hydro, 163,795; Tom Jones Construction Inc., 44,534; Dr. V.E. Tooming, 66,814; City of Toronto, 64,576; Toronto Bail Program, 860,707; Toronto Hospitals Postgraduate, 75,690; Toronto Hydro, 143,570; Toshiba of Canada Ltd., 262,557; Trafalgar Medical Clinic, 116,624; Trillium Footwear Co. Ltd., 644,750; TSC Stores Ltd., 90,980;
- Union Gas Limited, 1,059,628; United Co-operatives of Ontario, 146,080; Universal Disposal Services Limited, 50,135; University of Western Ontario, 73,636;
- Dr. Paul M. Valliant, 50,908; Dr. G.B. Vanallen, 67,081; Vaughan Paper Products Limited, 52,936; Venneri Engineering Limited, 131,222; V O I C C S, 84,050; Voyageur Community Services Inc., 50,000;
- W.D. Lester Construction Services, 134,000; W.J. Stelmaschuk and Associates Ltd., 60,000; W. James Porcher Consulting Ltd., 137,318; Ward and Patch Sports Ltd., 69,250; Dr. Wayne Connelly, 64,972; Wayside, 546,800; Wayside House of Hamilton, 71,976; Weagant for Supplies Ltd., 46,178; Wes's Construction, 93,490; Westbridge Computer Corporation, 64,796; Westburn Central Supply, 115,231; Westburne Electric Supply Ltd., 150,564; Weston Bakeries Limited, 85,512; Dr. Linda Wieland, 53,489; William Proudfoot House, 459,891; Windsor Public Utilities Commission, 45,818; Dr. Bill Winogron, 122,847; Wong's Camera Wholesale, 115,026; Wood-Land Tractor Inc., 45,069; Wycliffe Booth House, 1,283,233;

Xerox of Canada Ltd., 533,451;

- Y.M.C.A. Canada Geneva Park, 152,097; Y.M.C.A./Community Service Order Programs, 231,896; Youth in Conflict with the Law, 126,687;
- I. Zucker, 162,846;

1 Atochem Canada Inc., 53,460; 1st Forms Inc., 71,690; 432105 Ontario Limited, 44,100; Accounts under \$44,000-29,262,605.

Grants, Subsidies, etc. (\$1,247,264): Grants to Persons (\$65,584): Accounts under \$109,000—65,584.

Grants to Non-Commercial Institutions (\$547,942): John Howard Society, 114,870; Salvation Army Canada East, 138,600; Accounts under \$109,000-294,472.

Grants to Compensate for Municipal Taxation (\$633,738): Accounts under \$109,000—633,738.

Less: Recoveries from Other Ministries (\$2,838,850): Community and Social Services, 156,077; Government Services, 177,003; Health, 103,870; Natural Resources, 318,025; Transportation, 1,912,658; Accounts under \$44,000—171,217.

## Statutory (\$9,741)

#### Minister's Salary (\$ Nil)

Hon. Allan Pilkey	Nil
Hon. Mike Farnan April 1, 1991 to July 30, 1991	Nil

## Parliamentary Assistant's Salary (\$9,741)

Jim Wiseman Jim Wiseman August 16, 1991 to March 31, 1992	6,135
Steve Owens April 25, 1991 to August 15, 1991	3,030
Fred Wilson April 1, 1991 to April 21, 1991	576

## Summary of Expenditure

Total Expenditure, Ministry of Correctional Services		\$591,420,040
Statutory		591,410,299 9,741
Employee Benefits Travelling Expenses Other Payments	70,254,619 3,942,689 155,796,179	
Salaries and Wages	361,416,812	

88

## MINISTRY OF CULTURE AND COMMUNICATIONS

Hon. Karen Haslam, Minister Hon. Rosario Marchese, Minister

## **DETAILS OF EXPENDITURE**

#### Voted

#### Salaries and Wages (\$23,368,339)

Temporary Help Services (\$423,161):

Linda Kaye and Associates Ltd., 48,514; Management Board, 174,118; Accounts under \$44,000-200,529.

Payments to Other Ministries (\$231,910): Municipal Affairs, 50,001; Accounts under \$44,000—181,909.

Less: Recoveries from Other Ministries (\$449,924): Citizenship, 232,754; Labour, 68,149; Accounts under \$44,000—149,021.

## Employee Benefits (\$4,121,116)

Payments for: Canada Pension Plan, 335,220; Group Life Insurance, 39,583; Long Term Income Protection, 173,332; Employer Health Tax, 455,343; Supplementary Health and Hospital Plan, 133,364; Dental Plan, 116,404; Public Service Pension Fund, 1,499,871; Unfunded Liability— Public Service Pension Fund, 442,197; Unemployment Insurance, 601,774.

Other Benefits: Maternity Leave Allowances, 81,704; Severance Pay, 181,833; Death Benefits, 15,252; Voluntary Exit Options, 19,826.

Workers' Compensation Board, 40,338.

Payments to Other Ministries (\$49,135): Accounts under \$44,000-49,135.

Less: Recoveries from Other Ministries (\$64,060): Accounts under \$44,000—64,060.

## Travelling Expenses (\$345,809)

Hon. Karen Haslam, 4,326; Hon. Rosario Marchese, 6,373; G. Wilson, 457; Dr. E.M. Todres, 13,274; J. Bond, 15,781; E.K. Charters, 24,788; B. Clubb, 11,104; M.A. Cubberley, 8,814; P. Englebert, 8,389; M. Gordon, 10,191; Y. Grise, 12,332; G. Houle, 10,865; J. Malavoy, 10,520; J. McCalla, 13,587; N. McCallum, 20,465; M. Priest, 8,289; K. Rattray, 10,718; B. Ribout, 17,405; W.A. Ross, 11,100; O. Sawchuk, 9,015; M. Stevens, 12,094; B. Thorson, 11,792; D. Varga, 8,266; I. Wilson, 8,690; M. Zbar, 8,694; Accounts under \$8,000—68,480.

## Other Payments (\$300,395,631)

Materials, Supplies, etc. (\$11,930,221):

Adnet Information System, 77,725; Apple Canada Inc., 66,204; Architect Microsystems Inc., 66,723; Blizzard Courier Service, 184,950; Brubacher Systems, 71,833; Canada Post Corporation, 257,429; Chouinard Associates, 59,736; CM Inc., 114,500; Canadian Imperial Bank of Commerce, 126,892; Compugen Systems Ltd., 332,195; Computer Junction, 114,920; Digital Equipment of Canada Ltd., 308,171; Enhance Systems Inc., 77,976; Ernst and Young, Digital Equipment of Canada Ltd., 308,171; Enhance Systems Inc., 77,976; Ernst and Young, Digital Equipment of Canada Ltd., 308,171; Enhance Systems Inc., 77,976; Ernst and Young, Digital Equipment of Canada Ltd., 308,171; Enhance Systems Inc., 77,976; Ernst and Young, Digital Equipment of Canada Ltd., 308,171; Enhance Systems Inc., 77,976; Ernst and Young, Digital Equipment of Canada Ltd., 308,171; Enhance Systems Inc., 77,976; Ernst and Young, Digital Equipment of Canada Ltd., 308,171; Enhance Systems Inc., 77,976; Ernst and Young, Digital Equipment of Canada Ltd., 308,171; Enhance Systems Inc., 77,976; Ernst and Young, Digital Equipment of Canada Ltd., 308,171; Enhance Systems Inc., 77,976; Ernst and Young, Digital Equipment of Canada Ltd., 308,171; Enhance Systems Inc., 77,976; Ernst and Young, Digital Equipment of Canada Ltd., 308,171; Enhance Systems Inc., 77,976; Ernst and Young, Digital Equipment of Canada Ltd., 308,171; Enhance Systems Inc., 77,976; Ernst and Young, Digital Equipment of Canada Ltd., 308,171; Enhance Systems Inc., 77,976; Ernst And Young, Nature Systems Inc., 77,976; Ernst And Young, Nature Systems Inc., 77,976; Enhance Systems Inc., 77,976; Ernst And Young, Nature Systems Inc., 77,976; Enhance Systems

89

## MINISTRY OF CULTURE AND COMMUNICATIONS - Continued

167,978; Foster Pontiac Buick Ltd., 49,860; Colleen Halverson, 67,730; Hamilton Computer, 57,213; Inter-City Papers, 48,802; Interior Design Group, 50,264; Manufacturer Finance Programs, 166,847; McCaustlin Installations Inc., 142,027; Mediascan Canada Inc., 62,813; Micro Mart Computers Ltd., 49,029; Ministries: Attorney General, 1,024,041; Government Services, 1,162,149; Industry,Trade and Technology, 315,058; Management Board, 104,903; Network Engineering Ltd., 113,237; Ontario Arts Council, 48,967; Ontario Library Service, 53,780; Omnia Communications Inc., 47,465; Onyx Computers Inc., 84,716; Patrick Office Supplies, 84,315; Prior and Prior Associates, 104,041; Professional Computer Products, 85,028; Purolator Courier Ltd., 104,614; Randolph Group Management, 55,500; Receiver General of Canada, 55,000; Reff Incorporated, 175,955; Resomax Management Inc., 70,000; Sidus System Inc., 61,195; Smith Grimley Berg Inc., 57,591; Soma Inc., 65,000; State Contractors, 48,544; Steno Tran Services Inc., 44,103; Toshiba of Canada Limited, 72,910; Triathalon Vehicle Leasing, 48,250; Trottier Communication Marketing Inc., 45,945; University of Toronto Press, 76,313; Webster-Cordell Group Ltd., 85,992; Xerox Canada Limited, 273,806; Dr. Koster, 83,950; Accounts under \$44,000—4,556,036.

#### Less: Recoveries from Other Ministries/Agencies (\$465,583):

Office of the Assembly, 159,224; Čitizenship, 88,780; Management Board, 95,380; Northern Development and Mines, 77,359; Treasury and Economics, 44,840.

## Grants, Subsidies, etc. (\$293,786,710):

Ajax Public Library Board, 129,325; Art Gallery of Hamilton, 194,115; Art Gallery of Ontario, 8,821,586; Ottawa Arts Centre Foundation, 330,967; Association for Native Development, 165,784; Association of Non-Profit Artist, 109,425; Ballet Opera House Corporation, 2,853,327; Barrie Public Library Board, 165,164; Beausoleil Band Council, 175,000; Belleville Public Library Board, 125,833; Brampton Public Library Board, 693,923; Brantford Public Library Board, 811,297; Bruce County Public Library Board, 291,813; Burlington Public Library Board, 358,443; Cambridge Public Library Board, 1,020,001; Le Centre Franco-Ontarien, 484,115; Chatham Public Library Board, 128,781; Church of the Ascension, 120,000; Cinematheque Ontario, 111,500; CJRT-FM Inc., 1,441,493; Canadian Artists Representation Ontario, 166,781; Canadian Book Information Centre, 124,478; Canadian Clay and Glass Gallery, 1,236,900; Canadian Filmmakers Distribution, 130,352; Canadian Music Centre, 116,615; Canadian Opera Company, 163,000; Canada Publishing Corporation, 184,740; Community Information Centre of Metro Toronto, 207,821; Confederation Centre of the Arts, 197,548; Cornwall Public Library Board, 152,107; Cumberland Township Public Library Board, 157,115; Dictionary of Canadian Biography, 212,677; Elgin County Library Board, 169,146; Treasurer Township of Eramosa, 313,500; Essex County Public Library Board, 368,889; Etobicoke Public Library Board, 868,629; Euclid Theatre, 157,700; East York Public Library Board, 356,285; Fiber-Tel Enterprises Inc., 220,000; Fitzhenry and Whiteside Limited, 147,289; Frontenac County Public Library Board, 272,039; Gloucester Public Library Board, 343,148; Guelph Public Library Board, 245,959; Haliburton County Public Library Board, 182,981; City of Hamilton, 194,784; Hamilton Public Library Board, 992,537; Harbourfront Corporation 1990, 115,594; Heritage Canada Foundation, 344,000; Huron County Public Library Board, 238,069; The Interactive Communications Complex, 3,300,000; Township of Ignace, 245,122; Information London, 110,014; Kenora Public Library Board, 418,230; Kent County Public Library Board, 242,667; Key Porter Books Limited, 180,000; Kingston Public Library Board, 240,659; Kitchener Public Library Board, 481,464; Kitchener Housing Inc., 180.000: County of Lambton, 847,988: Lambton County Public Library Board, 455,332: Law Society of Upper Canada, 114,531; Lennox and Addington County Public Library Board, 144,928; City of London, 123,448; London Regional Art, 1,010,000; London Public Library Board, 939,055; Markham Public Library Board, 319,829; McClelland and Stewart Inc., 168,401; McMichael Canadian Art Collection, 5,335,277; Metropolitan Toronto and Region Conservation Authority, 251,877; Metropolitan Toronto Library Board, 1,994,652; Middlesex County Public Library Board, 197,763; Midland Stage Company, 400,223; Mississauga Public Library Board, 1,463,398; Multicultural History Society Ontario, 679,500; City of Nanticoke, 109,745; North Bay Public Library Board, 169,068; Northern Cable Holdings Limited, 511,412; Nepean Public Library Board, 305,690; Newcastle Public Library Board, 124,160; Newmarket

## **MINISTRY OF CULTURE AND COMMUNICATIONS — Continued**

Public Library Board, 368,375; Niagara Falls Public Library Board, 214,947: Norcom Telecommunications Limited, 173,259; Northumberland County Public Library Board, 137,605; National Ballet School, 741,410; National Ballet of Canada, 172,044; National Theatre School of Canada, 209,192; North York Public Library Board, 1,790,667; Town of Oakville, 151,227; Oakville Public Library Board, 290,630; Ontario Arts Council, 43,776,108; Michael Smith Barrister and Solicitor in Trust of Ontario Ballet Theatre, 283,407; Ontario Choral Federation, 141,744; Ontario Crafts Council, 109,601; TV Ontario. 63.734.137; Ontario Federation of Symphony Orchestra, 112,846; Ontario Film Development Corp., 23,406,836; Ontario Heritage Foundation, 2,539,709; Ontario History Studies Series, 173,300; Ontario Historical Society, 337,077; Ontario Library Association, 206,200; Ontario Library Service North, 3,517,344; Southern Ontario Library Service, 5,791,703; Ontario Museum Association, 200,777; Ontario Science Centre, 18,790,572; Oshawa Public Library Board, 357,973; City of Ottawa, 174.870: Ottawa Public Library Board, 1,072,229: Ottawa Ballet, 122,017: Oxford County Public Library Board, 186,790; Regional Municipality of Peel, 426,237; Peterborough Public Library Board, 211,840; Pickering Public Library Board, 156,020; Power Plant, Harbourfront, 116,944; Richmond Hill Public Library Board, 182,332; Rideau Canal Museum Corporation, 350,000; Royal Botanical Gardens, 3,132,084; Royal Ontario Museum, 22,580,399; Sault Ste. Marie Public Library Board, 272,658; Scarborough Public Library Board, 1,718,606; Science North, 6,165,649; St. Catharines Public Library Board, 377,253; St. Catharines Museum, 150,000; St. Mary's Cathedral Parish, 160,189; Stoddart Publishing Company Limited, 120,000; Stormont, Dundas and Glengarry County Public Library Board, 208,897; City of St. Thomas, 150,000; Sudbury Public Library Board, 343,755; Tafelmusik, 245,899; Thunder Bay Public Library Board, 383,496; Theatre Ontario, 324,865; Theatre Aquarius Inc., 560,000; Timmins Public Library Board, 174,729; Toronto Historical Board, 299,878; Toronto Public Library, 2,199,177; University of Toronto Press, 186,096; Val Gagne Communications Association, 141,416; Valley East Public Library Board, 484,796; Vaughan Public Library Board, 229,112; Victoria County Public Library Board, 212,325; Visual Arts Ontario, 212,779; Regional Municipality of Waterloo, 173,023; Waterloo Public Library Board, 200.092; Waterloo Regional Library Board, 155.745; Welland Public Library Board, 140.231; Wellington County Public Library Board, 166,224; Wentworth Public Library Board, 317,863; Whitby Public Library Board, 145,445; City of Windsor, 556,187; Windsor Public Library Board, 680,558; West Parry Sound District Museum, 400,083; York Public Library Board, 431,978; Young People's Theatre, 151,044; 1993 International Choral Festival, 185,000; Accounts under \$109,000-30,144,202.

Less: Recoveries from Other Ministries (\$4,855,717):

Office of the Assembly, 987,340; Management Board, 663,977; Treasury and Economics, 3,195,900; Accounts under \$109,000-8,500.

Total Other Payments	
	Statutory (\$41,557)
	Minister's Salary (\$31,749)
Hon. K. Haslam Hon. R. Marchese	
Par	liamentary Assistant's Salary (\$9,808)

G. Wilson	April 1, 1991 to March 31, 1992	9,808
-----------	---------------------------------	-------

# MINISTRY OF CULTURE AND COMMUNICATIONS - Concluded

## **Summary of Expenditure**

Total Expenditure, Ministry of Culture and Communications		\$328,272,452
Statutory		328,230,895 41,557
Other Payments	300,395,631	
Travelling Expenses	345,809	
Employee Benefits	4,121,116	
Salaries and Wages	23,368,339	
Voted		

.

# OFFICE FOR DISABILITY ISSUES

#### Hon. Elaine Ziemba, Minister

## DETAILS OF EXPENDITURE

Voted

#### Salaries and Wages (\$1,880,137)

Temporary Help Services (\$43,234): Accounts under \$44,000-43,234.

#### Employee Benefits (\$302,252)

Payments for: Canada Pension Plan, 26,018; Group Life Insurance, 3,609; Long Term Income Protection, 9,234; Employer Health Tax, 37,322; Supplementary Health and Hospital Plan, 9,925; Dental Plan, 10,632; Public Service Pension Fund, 105,542; Unfunded Liability—Public Service Pension Fund, 44,417; Unemployment Insurance, 46,923; Accounts under \$44,000—1,183.

Other Benefits: Maternity Leave Allowances, 6,121.

Payments to Other Ministries (\$11,034): Accounts under \$44,000—11,034.

Less: Recoveries from Other Ministries (\$9,708): Accounts under \$44,000—9,708.

## Travelling Expenses (\$19,399)

Accounts under \$8,000-19,399.

#### **Other Payments (\$4,884,716)**

Materials, Supplies, etc. (\$671,821):

Ministries: Attorney General, 52,252; Government Services, 238,599; Accounts under \$44,000-380,970.

Grants, Subsidies, etc. (\$4,212,895):

Barrier Free Design Centre, 210,000; Independent Living Centre, 111,000; Person United for Self-Help in Ontario, 338,150; Royal Canadian Legions, 199,140; Accounts under \$109,000—3,354,605.

## Statutory (\$Nil)

## Minister's Salary (\$Nil)

Hon. E. Ziemba	April 1, 1991 to March 31, 1992	Nil

## Parliamentary Assistant's Salary (\$Nil)

G. Malkowski ...... April 1, 1991 to March 31, 1992 ..... Nil

## **OFFICE FOR DISABILITY ISSUES — Concluded**

## **Summary of Expenditure**

Total Expenditure, Office for Disability Issues	
Other Payments	4,884,716
Travelling Expenses	19,399
Employee Benefits	302,252
Salaries and Wages	1,880,137

Voted

\*

## MINISTRY OF EDUCATION

Hon. Tony Silipo, Minister Hon. Marion Boyd, Minister

## DETAILS OF EXPENDITURE

Voted

#### Salaries and Wages (\$104,406,117)

Temporary Help Services (\$1,944,111):

Management Board, 1,181,143; Manpower Temporary Services, 67,242; Pinstripe Personnel, 96,014; Templus, 63,412; The People Bank, 83,323; Victor Interim, 59,320; Accounts under \$44,000-393,657.

Less: Recoveries from Other Ministries (\$279,230): Management Board, 62,107; Office Responsible for Women's Issues, 217,123.

#### Employee Benefits (\$19,494,994)

Payments for: Canada Pension Plan, 1,497,043; Group Life Insurance, 203,403; Long Term Income Protection, 886,608; Employer Health Tax, 2,025,246; Supplementary Health and Hospital Plan, 771,733; Dental Plan, 668,494; Public Service Pension Fund, 5,628,862; Unfunded Liability— Public Service Pension Fund, 2,481,074; Teachers' Pension Fund, 1,192,412; Unemployment Insurance, 2,624,524.

Other Benefits: Maternity Leave Allowances, 194,994; Attendance Gratuities, 216,824; Severance Pay, 679,688; Death Benefits, 38,017; Voluntary Exit Options, 32,160; VDT Eye Examinations, 86,940.

Workers' Compensation Board, 266,972.

#### Travelling Expenses (\$3,964,870)

Hon. T. Silipo, 131; Hon. M. Boyd, 4,838; T. Martin, 2,243; R. Mitton, 8,267; J. Aarden-Massicotte, 12,554; D. Allen, 8,014; M. Arsenault, 14,127; R. Arsenault, 13,497; P. Bak, 13,382; M. Barriault, 8,114; P. Bartley, 10,262; D. Beauchemin, 10,384; W. Beevor, 11,457; J. Bernard, 9,665; M. Bertsch, 9,870; G. Bigras, 9,960; R. Blake, 21,497; A. Blum, 9,750; M. Boudreau, 9,255; A. Bourdeau-Lamothe, 14,900; J. Breckenridge, 8,561; R. Brule, 15,925; L. Brumer, 13,730; G. Buller, 9,185; G. Cadieux, 14,712; A. Campbell, 10,610; M. Carrier-Fraser, 21,257; C. Castonguay, 13,079; G. Cavanagh, 9,126; M. Chartrand, 13,338; J. Cherier, 16,240; J. Comtois, 27,616; G. Connelly, 8,315; R. Cote, 14,312; M. Couchie, 10,204; R. Courchesne, 13,252; C. Craig, 15,291; R. Crighton, 11,961; J. Cutfeet, 8,222; M. Cyze, 12,228; N. Damaren, 8,065; M. Davidson, 8,054; L. de Crombrugghe, 19,166; J. Debnam, 8,423; D. Ditchfield, 8,498; J. Dojack, 20,530; D. Dottori, 8,676; J. Dumas, 9,367; S. Everett, 18,890; L. Fanjoy, 14,119; P. Ferren, 12,676; C. Fordyce, 9,372; J. Fortin-Lacoste, 8,456; L. Gadoury, 10,303; R. Garrett, 13,720; H. Gascon, 10,769; R. Gauthier, 28,500; P. George, 12,023; N. Gibson, 13,589; R. Godfrey, 8,782; J. Gothard, 10,023; E. Gouthro, 17,477; R. Graham, 9,818; L. Gravel, 10,760; P. Higgins, 8,382; S. Hogan, 9,418; R. Houghton, 22,029; R. Hudon, 17,150; G. Hurtubise, 14,519; W. Jack, 10,019; L. Janveau, 10,879; E. Johnson, 8,629; C. Kerr, 15,170; V. Kovacs, 10,200; M. Labelle, 10,197; D. Lachance, 9,780; D. Lambert, 9,981; J. Lapensee-Crimmins, 9,380; J. Larochelle, 15,263; R. Lavoie, 13,680; G. Lefebvre, 19,091; L. Leger, 16,502; M. Levac, 9,708; J. Lewis, 10,948; N. Lickers, 8,427; C. Lindeman, 12,760; W. Lipischak, 22,113; C. MacDonald, 15,327; J. Malcolm, 14,964; A. Malette, 31,541; K. Manley, 8,821; M. Marchand, 8,391; J. Martin, 9,782; G. Martins, 8,274; B. Matte, 11,378; J. McFadden, 15,448; P. McKeever, 20,286; D. McLeod, 13,463; W. Moffatt, 13,482; C. Monaco, 9,428; D. Moore, 13,471; J. Morris, 16,623; D. Neill, 9,976; D. Nilsson, 10,711; W.

Oatway, 9,590; D. Pace, 8,656; B. Paul, 8,596; D. Payne, 13,359; R. Pearce, 14,325; N. Pelletier, 8,051; R. Perreault, 11,976; M. Piovesan, 10,004; N. Piquette, 8,528; C. Pleizier, 8,258; M. Powell, 13,601; M. Proulx, 8,485; B. Quinn, 10,812; P. Reiller, 20,042; M. Robineau, 19,792; H. Rocque, 18,115; E. Ryan, 8,218; P. Sass, 10,603; R. Saunders, 8,196; P. Sauve, 13,223; R. Sauve, 8,129; J. Scott, 8,896; C. Searle, 8,767; A. Seez, 9,559; S. Slaght, 10,602; A. Smith, 10,727; J. Smith, 18,762; S. Smith, 9,847; R. St-Jean, 8,935; R. Taber, 21,656; R. Tackaberry, 21,008; D. Taylor, 8,699; A. Tellier, 16,335; J. Theoret, 16,250; M. Thomson, 11,767; C. Todd, 9,133; R. Trottier, 9,457; E. Tully, 15,109; A. Vachon, 16,580; R. Vallee, 13,571; S. Van Nuland, 8,669; D. Van Wart, 25,518; P. Varpio, 13,907; A. Vezina, 8,529; L. Vigneault, 15,036; C. Wales, 12,031; C. Wareham, 10,844; M. Watkins, 12,891; M. Webb, 11,656; D. Werner, 8,475; A. Whalen-Griffin, 8,644; D. Wheeler, 13,013; W. Whissell, 12,918; M. Wood, 9,637; P. Workman, 9,739; D. Yapps, 10,876; C. Zufferey, 10,782; Accounts under \$8,000—1,980,508.

#### Other Payments (\$5,415,909,000)

Materials, Supplies, etc. (\$43,429,026):

- A.S.A.P. Courier Service, 104,961; Apple Canada Inc., 54,677; Ara Consulting Group Inc., 222,669; Attridge Transportation Inc., 145,817; Avant Litho Graphics Inc., 480,440;
- Bank of Montreal Receivables Management, 146,299; Barnes Security Service, 132,500; Bell Canada, 407,894; Belleville Utilities Commission, 238,246; Brantford Public Utilities, 133,687; Brantford Travel Centre Ltd., 44,489; Burgess Wholesale Ltd., 68,138; B.D.H. Computer Systems Inc., 72,386;
- C A D Resource Centre, 74,376; C G G Vinyl Specialties, 64,838; Canada Catering Company Ltd., 420,963; Canada Post Corp., 746,480; Canadian Legal Information Centre, 50,309; Canadian National Institute for the Blind, 357,071; Carleton Board of Education, 72,908; Benoit Cazabon, 151,984; Centra Gas Ontario, 296,418; Centre de Leadership en Education, 152,788; Centre franco-ontarien de ressources pédagogiques, 909,658; Charterways Transportation Limited, 45,504; Child Policy Research Centre, 70,510; Clearlight Incorporated, 208,722; Communications L M Inc., 61,628; Compugen Systems Limited, 55,122; Computerland, 70,323; Courseware Solutions Inc., 69,959; Creabec International Inc., 95,150;
- DI Associates Inc., 65,000; Digital Equipment of Canada Ltd., 138,911; Dufferin-Peel R.C.S.S. Board, 283,573; Richard Dufour, 72,606; Dun and Bradstreet Software Services (Canada) Ltd., 59,591; Dunn Consulting, 180,000; Dynapak Music Services Limited, 60,505;
- Editions Du Phare Inc., 61,600; Editions L'Interlignes, 57,446; Elgin County Board of Education, 64,957; Entré Computer Centre, 58,344; Enviro Print, 57,764;
- Financial Systems Implementation Inc., 141,189; First Tran Bus Services, 73,592; Four Star Printing Services Inc., 374,210; Freeman Communications, 65,361; French Language Services, 69,087; Future Grafix Inc., 202,575;
- GB Catering Ltd., 494,655; Genesis Management Consultants International, 59,158; Genest Murray Desbrisay Lamek, 93,126; Grenville Printing and Management, 68,206; Groupware Corporation, 105,732; Guerin Editure Ltée, 87,750;
- Haldimand Board of Education, 48,552; Halton Board of Education, 380,935; Hamilton Board of Education, 305,863; Hastings County Board of Education, 180,752; Hickeson-Langs Supply Company, 86,469; Hicks Morley Hamilton Stewart Storie, 49,412; Humber College of Applied Arts and Technology, 118,475; The Hunt Brothers Ltd., 328,432;
- Information Systems Management Corp., 93,918; Infostream Cables and System Ltd., 67,537; Innova Envelope, 65,049; Inter–City Papers Limited, 203,667; Interactive Image Technologies, 203,882; Interleaf Canada Inc., 83,213; International Business Forms Company, 77,767; IBM Canada Ltd., 74,274;

Johnstone Adams Graphics Ltd., 59,578; J.F. Moore Lithographers Inc., 231,369;

KM Video and Security, 144,180; Kodak Canada Inc., 142,959;

- La Cité Collégiale, 54,479; Laidlaw Transit Ltd., 460,690; Lambton County Board of Education, 62,681; Michel Lamoureaux, 55,513; Pierre Leblanc, 78,479; Le Conseil de l'E.S.C.R. de Gogarna, 61,685; Leeds Transit Sales Ltd., 52,429; Les éditions de la Chenelière, 312,389; Les éditions du Vermillon, 45,825; Logiciel Amso Inc., 52,797; Logicus Inc., 143,104; Logidisque Inc., 60,000; London Board of Education, 127,225; London Floor Service Limited, 127,875; London and Middlesex County R.C.S.S. Board, 91,694;
- Maracle Press Ltd., 104,309; McGraw-Hill Ryerson Ltd., 51,037; Milton Hydro Electric, 310,127; Mindfarers Inc., 59,315; Motorola Information Systems, 174,427; Gisele Myre, 62,006;
- Nipissing District R.C.S.S. Board, 87,494; Nipissing University College, 60,000; Nottawasaga Inn, 57,668; Ontario Audio Library Service, 284,035; Ontario Institute for Studies in Education, 277,867; Ottawa-Carleton French Language Public School Board, 529,065;
- Pal Reading Services Inc., 44,706; Paul Feist Enterprises Ltd., 82,533; Peat Marwick Management Consultants, 54,858; Peel Board of Education, 130,745; People's Computers Inc., 99,808; Phillips Group of Companies, 54,000; Pitney Bowes, 100,515; Postage-By-Phone, 389,500; Precitexte, 268,746; Prescott and Russell County R.C.S.S. Board, 52,084; Prescott and Russell Roman Catholic French Language Board, 55,070; Print Three, 60,723; Prise de Parole, 52,570; Progiciels Interactif 2000 Inc., 58,986; Pronto Copy Centres Ltd., 111,440; Public Utilities Commission, 103,705; Purolator Courier, 233,917;

QMS Canada Inc., 46,836;

- R.J. Thompson Data Systems Ltd., 306,097; R. Rockwell, 53,211; R and M Research, 82,000; Reff Incorporated, 75,328; Reseau Interaction Network, 50,068; Re: Action Marketing Services Ltd., 53,624; Robert J.D. Jones Consulting, 63,768; Donald Rutledge, 45,190;
- Scarborough Board of Education, 233,968; Shantz Coach Lines Ltd., 178,175; Shiva Technologies Inc., 114,276; Snowbird Software Inc., 45,782; Son Blue Turtle Sound, 52,558; Sprint Computer Services Canada, 141,684; Sudbury Board of Education, 543,771; Sudbury District R.C.S.S. Board, 125,173; Synon Canada Ltd., 60,750;
- Telecom Computer Products, 50,499; Telecompute Integrated Systems Inc., 53,932; The Computer Media Group, 83,087; Timiskaming District R.C.S.S. Board, 59,619; Toronto Board of Education, 65,403; Tory Tory DesLauriers and Binnington, 128,501; Toshiba of Canada Ltd., 247,847; Triathlon Vehicle Leasing, 69,068; Tri-Graphic Printing (Ottawa) Ltd., 61,214; TV Ontario, 213,744;
- Union Gas Limited, 457,469; University of Ottawa, 3,564,403; University of Toronto, 237,279; University of Western Ontario, 282,032;
- Versa Management Systems Ltd., 56,866; Vox Communication, 143,709; Voyageur Limousine and Van Service, 158,376;

Wentworth County Board of Education, 111,710; W.V. Wallans Contracting Ltd., 344,773;

Xerox Canada Inc., 626,392;

York Region R.C.S.S. Board, 151,118; York Town Printing, 315,128; Yves Beauchesne, 46,110; Accounts under \$44,000—18,320,636.

Payments to Other Ministries (\$7,866,574):

Attorney General, 789,676; Community and Social Services, 45,374; Government Services, 6,555,510; Labour, 51,794; Management Board, 292,014; Municipal Affairs, 87,523; Transportation, 44,683.

Less: Recoveries from Other Ministries/Agencies (\$10,524,978):

Brant County Board of Education, 107,545; Carleton Board of Education, 360,121; Carleton R.C.S.S. Board, 149,254; Dufferin-Peel R.C.S.S. Board, 440,599; Essex County Board of Education, 86,973; Essex County R.C.S.S. Board, 108,393; Frontenac County Board of Education, 150.924; Frontenac, Lennox and Addington County R.C.S.S. Board, 53.924; Grey County Board of Education, 117,554; Halton R.C.S.S. Board, 123,067; Hamilton-Wentworth R.C.S.S. Board, 201,440; Lakehead Board of Education, 134,513; Lambton County Board of Education, 139,487; Lambton County R.C.S.S. Board, 57,764; Lanark County Board of Education, 67,604; Leeds and Grenville Board of Education, 111,753; Lennox and Addington County Board of Education, 52,802; London Board of Education, 345,475; Ministries: Government Services, 250,350; Skills Development, 257,514; Office Responsible for Women's Issues, 316,944; Muskoka Board of Education, 53,427; Niagara South Board of Education, 96,679; Nipissing Board of Education, 71,024; Nipissing District R.C.S.S. Board, 68,756; Northumberland and Newcastle Board of Education, 163,870; Ottawa R.C.S.S. Board, 91,237; Ottawa-Carleton French Language Board, 159,905; Peterborough County Board of Education, 135,930; Prescott and Russell County R.C.S.S. Board, 74,407; Renfrew County Board of Education, 83,579; Sault Ste. Marie Board of Education, 97,916; Sault Ste. Marie R.C.S.S. Board, 60,063; Simcoe County Board of Education, 346,530; Stormont, Dundas and Glengarry County Board of Education, 67,512; Sudbury Board of Education, 137,777; Sudbury District R.C.S.S. Board, 156,910; Waterloo County Board of Education, 429,738; Waterloo Region R.C.S.S. Board, 152,539; Welland County R.C.S.S. Board, 105,978; Wellington County Board of Education, 107,301; Wellington County R.C.S.S. Board, 49,158; Wentworth County Board of Education, 144,400; Windsor Board of Education, 173,649; Windsor R.C.S.S. Board, 133,243; York Region Board of Education, 194,688; York Region R.C.S.S. Board, 240,944; Accounts under \$44,000-3,293.818.

Grants, Subsidies, etc. (\$5,372,479,974):

Named Grants (\$4,420,055):

Canadian Education Association, 214,500; Centre franco-ontarien de ressources pédagogiques, 897,507; Council of Ministers of Education, 332,048; Ontario Institute for Studies in Education, 2,625,000; Society for Educational Visits and Exchanges in Canada, 208,000; Accounts under \$109,000—143,000.

Miscellaneous Grants, 380,549.

Grants in Lieu of Municipal Taxation, 60,375.

Teachers in Training Bursaries, 13,192.

Program of Educational Exchange, 3,308.

Native Education (\$1,200,500):

Mushekegowuk Council, 272,500; Northern Nishnawbe Education Council, 180,000; Union of Ontario Indians, 144,692; Accounts under \$109,000—603,308.

Official Languages Program (\$6,635,000):

Society for Educational Visits and Exchanges in Canada, 687,500; TV Ontario, 5,805,000; Accounts under \$109,000—142,500.

Ontario Young Travellers Program, 491,907.

## Access Program (\$49,256,685):

Adult Basic Education Association, 150,896; Algonquin College of Applied Arts and Technology, 1,435,464; Cambrian College of Applied Arts and Technology, 2,091,319; Canadore College of Applied Arts and Technology, 732,166; Centennial College of Applied Arts and Technology, 1,058,428; Centre alpha de Timmins Inc., 109,046; Centre alpha j'aime apprendre Inc., 148,799; Centre d'alphabetisation de Prescott, 190,435; Conestoga College of Applied Arts and Technology, 1,467,746; Confederation College of Applied Arts and Technology, 1,176,506; Durham College of Applied Arts and Technology, 1,164,466; Fanshawe College of Applied Arts and Technology, 1,322,727; George Brown College of Applied Arts and Technology, 3,051,673; Georgian College of Applied Arts and Technology, 2,253,760; Groupe d'alpha populaire Le Coin, 120,125; Halton and Peel Industries Advance Training Committee, 289,910; Hamilton and District Labour Council, 543,391; Hamilton Public Library, 119,850; Humber College of Applied Arts and Technology, 1,862,296; Kingston Employment and Youth Service, 150,000; Kingston Literacy, 187,056; La Boîte à lettres de Hearst, 116,761; La Cité Collégiale, 543,639; La Magie des lettres Inc., 185,243; Labour Council of Metro Toronto, 1,613,232; Lambton College of Applied Arts and Technology, 252,996; Le Centre Alec-Acfo Nipissing, 131,841; Le Centre franco-ontarien de ressources en alphabétisation, 125,000; Le Regroupement des groupes francophones d'alphabétisation populaires de l'Ontario. 156,372; Literacy Council of South Timiskami, 109,150; Literacy Link in Eastern Ontario, 150,985; Loyalist College of Applied Arts and Technology, 486,263; Metro Toronto Library Board, 154,509; Metro Toronto Movement for Literacy, 803,583; Metro Toronto Reference Library, 218,020; Mohawk College of Applied Arts and Technology, 1,897,982; Niagara College of Applied Arts and Technology, 1,018,272; North Channel Literacy Council, 303,000; Northeastern Ontario Network, 120,500; Northern College of Applied Arts and Technology, 1,271,432; Ontario Federation of Labour, 1,535,905; Ontario Literacy Coalition, 176,750; Ottawa-Carleton Coalition for Literacy, 120,534; Peel Literacy Guild Inc., 344,076; Sault College of Applied Arts and Technology, 772,341; Seneca College of Applied Arts and Technology, 1,556,776; Sheridan College of Applied Arts and Technology, 1,338,492; Sir Sandford Fleming College of Applied Arts and Technology, 1,129,906; St. Clair College of Applied Arts and Technology, 1,914,108; St. Lawrence College of Applied Arts and Technology, 542,221; Sudbury Youth Employment Services, 167,950; Unemployed Help Centre of Windsor Inc., 250,128; Waterloo Region Literacy Coalition, 122,645; Woodgreen Employment Counselling, 396,500; Accounts under \$109,000-9.603,514.

#### General Legislative Grants (\$4,807,565,748):

Public and Secondary Schools (\$2,604,202,619):

District School Area (D.S.A.) Boards (\$15,163,763):

Airy and Sabine, 192,379; Asquith-Garvey, 412,769; Canfield, 164,114; Caramat, 579,114; Collins, 394,759; Connell and Ponsford, 1,100,136; Foleyet, 644,979; Gogama, 301,336; Mine Centre, 165,619; Missarenda, 839,112; Moose Factory Island, 1,371,372; Moosonee, 2,193,567; Murchison and Lyell, 208,245; Nakina, 948,363; Northern, 3,531,051; Slate Falls, 809,623; Sturgeon Lake, 129,593; Summer Beaver, 207,511; Upsala, 746,314; Accounts under \$109,000—223,807.

#### Boards of Education (\$2,589,038,856):

Atikokan, 3,472,244; Brant County, 47,272,761; Bruce County, 34,712,712; Carleton, 111,337,328; Central Algoma, 10,729,621; CFB Borden, 124,831; Chapleau, 2,782,762; Cochrane-Iroquois Falls, 8,270,970; Dryden, 14,599,489; Dufferin County, 20,429,227; Durham, 128,052,358; East Parry Sound, 18,113,411; Elgin County, 37,805,826; Elgin County, 382,854; Espanola, 8,141,737; Essex County, 41,613,334; Essex County Children's Rehabilitation Centre, 556,033; Fort Frances-Rainy River, 12,841,423; Frontenac County, 50,119,577; Geraldton, 5,093,797; Grey County, 43,703,269; Haldimand, 16,184,471; Haliburton County, 4,302,519; Halton, 72,878,442; Hamilton, 82,927,092; Hastings County,

Hearst, 1,185,310; Hornepayne, 1,924,180; Huron County, 58.684.292: 33,082,207; Kapuskasing, 293,708; Kenora, 9,621,017; Kent County, 40,299,970; Kirkland Lake, 9,212,101; Lake Superior, 8,886,617; Lakehead, 51,473,569; Lambton County, 40,729,532; Lanark County, 29,644,236; Leeds and Grenville, 40,402,540; Lennox and Addington County, 22,797,429; Lincoln County, 63.511,158; London, 116,125,173; Manitoulin, 5,677,667; Metro Toronto School, 25.269.854; Michipicoten, 2,386,452; Middlesex County, 32.297,994; Muskoka, 14,170,612; Niagara Peninsula Crippled Children, 1,125,482; Niagara South, 66,439,026; Nipigon-Red Rock, 3,659,732; Nipissing, 36,051,538; Norfolk, 30.053.748: North Shore, 17.351.981: Northumberland and Newcastle, 60,652,344; Ontario Crippled Children's Centre, 1,733,887; Ottawa, 12,946,771; Ottawa-Carleton French Language Public, 3,116,604; Ottawa Children's Treatment Centre, 553,247; Ottawa-Carleton French Language School, 24,814,611; Oxford County, 39,179,698; Peel, 109,499,565; Perth County, 31,456,578; Peterborough County, 44,637,688; Prescott and Russell County, 15,258,742; Prince Edward County, 12,814,981; Receiver General for Canada, 1,975,623; Red Lake, 5,878,946; Renfrew County, 38,751,940; Sault Ste. Marie, 36,284,700; Simcoe County, 103,755,469; Simcoe Hall Children's School, 253,080; Stormont, Dundas and Glengarry County, 33,840,557; Sudbury, 61,003,226; Timiskaming, 14,154,591; Timmins, 15,289,084; Victoria County, 32,278,038; Waterloo County, 125,781,214; Waterloo North Children's, 633,483; Wellington County, 59.843.298; Wentworth County, 43.283.182; West Parry Sound, 7,517,554; Windsor, 45,976,475; York Region, 66,848,211; Accounts under \$109.000-220.256.

James Bay Lowlands Secondary School Board, 3,283,687.

Protestant Separate School Board for the Town of Penetanguishene, 1,039,880.

Separate Schools—Roman Catholic Separate School Boards (\$2,199,039,562):

Atikokan, 2,003,804; Brant County, 19,364,536; Bruce-Grey County, 20,382,197; Cardiff-Bicroft, 147,500; Carleton, 83,427,002; Chapleau District, 1,953,813; Cochrane-Irog Falls District, 12,073,713; Dryden District, 2,583,754; Dubreuilville, 1,305,001; Dufferin-Peel, 222,313,732; Durham Region, 72,402,003; Elgin County, 9,330,465; Essex County, 60,390,028; Foleyet, 668,788; Fort Frances-Rainy River, 2,929,492; Frontenac-Lennox and Addington, 28.054.771: Geraldton District, 2.268.768; Gogama, 840.643; Haldimand-Norfolk, 13,114,347; Halton, 57,029,716; Hamilton-Wentworth, 92,261,329; Hastings-Prince Edward County, 20,217,298; Hearst District, 8,677,878; Hornepayne, 828,131; Huron-Perth County, 17,790,316; Ignace, 568,270; Kapuskasing District, 15.970.842; Kenora District, 5,400,798; Kent County, 28,580,160; Kirkland Lake District, 6,227,609; Lakehead District, 35,912,757; Lambton County, 31,569,168; Lanark, Leeds and Grenville, 22,527,686; Lincoln County, 34,311,469; London and Middlesex County, 58,918,967; Metro Toronto Separate, 310.483.859; Michipicoten District, 2,299.596; Moosonee, 1,883,638; Nipissing District, 45,128,502; North of Superior District, 5,309,384; North Shore District, 11,682,117; Ottawa, 26,994,542; Ottawa-Carleton French Language Catholic. 3,779,202; Ottawa-Carleton French Language School, 58,379,196; Oxford 11,715,315; Parry Sound, 1,039,331; Peterborough-Victoria-County, Northumberland-Newcastle, 45,395,402; Prescott and Russell County, 8,566,300; Prescott and Russell County, 42,407,744; Red Lake Combined, 1,080,108; Renfrew County, 28,896,284; Sault Ste. Marie District, 32,326,815; Simcoe County, 51,455,095; Stormont, Dundas and Glengarry, 52,642,552; Sudbury District, 99,068,126; Timiskaming District, 12,350,633; Timmins District, 26,986,644; Waterloo County, 80,239,608; Welland County, 52,387,626; Wellington County, 25, 195, 628; Windsor, 61, 300, 862; York Region, 107, 698, 702.

Education Programs—Other (\$23,300,985):

Public and Secondary Schools—Boards of Education (\$17,018,596):

Autoskill International Inc., 399,000; Britannica Learning Materials, 300,000; Broderbund Software Inc., 248,500; Canadian Reprography Collect, 2,000,000; Carleton, 313,576; Dryden, 252,075; Durham, 139,770; Espanola, 170,351; Frontenac County, 181,324; Grev County, 259,679; Halton, 391,780; Hamilton, 292,425; Interactive Image Technologies, 180,000; Lake Superior, 116,993; Lakehead, 484,079; Lambton County, 169,783; Lincoln County, 157,900; London, 566,231; McMaster University, 510,000; Ministry of Community and Social Services, 493,650; Mindfarers Incorporated, 159,000; Niagara South, 181,809; Nipissing, 151,132; North Shore, 142,216; North York, 184,378; Northumberland and Newcastle, 207,359; Ontario Institute for Studies in Education, 200,000; Ontario Leadership Centre, 238,591; Ottawa, 138,776; Ottawa-Carleton French Language Public School, 237,945; Ottawa-Carleton French Language School, 113,084; PC Globe Incorporated, 166,110; Peel. 184,857; Peterborough County, 173,999; Philosoft Incorporated, 225,000; Renfrew County, 189,563; Sault Ste. Marie, 192,638; Scarborough, 236,930; Simcoe County, 472,802; Society for Educational Visits and Exchanges in Canada, 201,400; Stormont, Dundas and Glengarry County, 168,420; Sudbury, 496,497; Timmins, 110,984; Toronto, 170,313; Waterloo County, 439,959; Wellington County, 154,070; Wentworth County, 127,361; Windsor, 163,972; Workers' Compensation Board, 281,009; York Region, 326,877; Accounts under \$109,000-2,954,429.

Separate Schools—Roman Catholic Separate School Boards (\$8,345,749):

Carleton, 195,572; Dufferin-Peel, 420,048; Durham Region, 122,355; Essex County, 439,303; Halton, 192,905; Hamilton-Wentworth, 257,748; Kapuskasing District, 385,057; Kent County, 114,976; Lakehead District, 262,093; Lambton County, 140,526; London and Middlesex County, 268,212; Metro Toronto Separate School Board, 356,119; Nipissing District, 488,326; North of Superior District, 137,078; Ottawa, 139,441; Ottawa-Carleton French Language Catholic, 332,804; Prescott and Russell County, 522,987; Stormont, Dundas and Glengarry County, 109,931; Sudbury District, 458,954; Timiskaming District, 403,855; Timmins District, 369,680; Waterloo County, 257,206; Welland County, 200,650; Windsor, 230,889; York Region, 233,614; Accounts under \$109,000—1,305,420.

Less: Recoveries from Other Ministries/Agencies (\$2,063,360):

Citizenship, 144,100; Colleges and Universities, 170,000; Community and Social Services, 185,000; Health, 170,000; Skills Development, 275,000; Office Responsible for Women's Issues, 1,027,260; Accounts under \$109,000—92,000.

## Capital Grants (\$369,809,146):

Public and Secondary Schools—Boards of Education (\$147,555,180):

Atikokan, 224,966; Brant County, 2,184,150; Bruce County, 2,143,416; Carleton, 6,331,951; Central Algoma, 354,945; Chapleau, 2,214,425; Cochrane-Iroquois Falls, 242,957; Dryden, 659,414; Durham, 15,836,255; East Parry Sound, 258,672; Elgin County, 1,685,828; Espanola, 486,935; Essex County, 2,277,562; Fort Frances-Rainy River, 893,005; Frontenac County, 1,874,540; Grey County, 1,720,504; Halton, 9,633,636; Hamilton, 1,784,626; Hastings County, 4,472,763; Huron County, 422,087; Kenora, 1,072,889; Kent County, 2,016,238; Kirkland Lake, 564,226; Lakehead, 5,687,042; Lambton County, 1,827,254; Lanark County, 833,168; Leeds and Grenville, 2,833,417; Lennox and Addington County, 1,274,523; London, 789,827; Metro Toronto School, 2,635,244; Middlesex County, 1,071,120; Niagara South, 1,928,719; Nipigon-Red Rock, 592,699; Nipissing, 179,977; North Shore, 594,192; Northumberland and Newcastle, 3,412,173; Ottawa, 553,149; Ottawa-Carleton French Language, 2,804,634; Oxford County, 2,203,587; Peel, 13,687,831; Peterborough County, 813,068; Prescott and Russell County, 313,672; Prince Edward County, 489,751; Renfrew County, 4,452,069; Sault Ste. Marie, 704,991; Simcoe County, 220,169; Stormont, Dundas and Glengarry County, 3,563,978;

Sudbury, 1,621,620; Timiskaming, 832,621; Victoria County, 2,340,950; Waterloo County, 6,162,840; Wellington County, 3,747,565; Wentworth County, 4,423,353; West Parry Sound, 750,791; Windsor, 1,725,281; York Region, 14,284,208; Accounts under \$109,000—112,080.

Less: Recoveries from Other Ministries (\$1,268,373): Energy, 1,268,373.

Separate Schools—Roman Catholic Separate School Boards (\$222,253,966):

Brant County, 4,601,350; Bruce-Grey County, 342,612; Carleton, 14,040,557; Chapleau District, 194,831; Cochrane-Iroquois Falls District, 132,523; Dufferin-Peel, 24,392,439; Durham Region, 20,355,031; Essex County, 2,915,829; Frontenac-Lennox and Addington, 4,082,305; Halton, 8,367,110; Hamilton-Wentworth, 10,217,734; Hastings-Prince Edward County, 761,748; Hearst District, 609,999; Huron-Perth County, 542,035; Kapuskasing District, 247,166; Kenora District, 161,450; Kent County, 3,328,162; Kirkland Lake District, 462,497; Lakehead District, 2,757,572; Lambton County, 4,352,394; Lanark, Leeds and Grenville County, 3,185,672; London and Middlesex County, 10,111,963; Metro Toronto Separate School Board, 15,190,043; Nipissing District, 5,004,653; North of Superior District, 432,681; North Shore District, 191,733; Ottawa, 1,383,120; Ottawa-Carleton French Language, 8,972,556; Oxford County, 1,750,187; Peterborough-Victoria-Northumberland-Newcastle, 11,170,550; Prescott and Russell County, 1,092,087; Renfrew County, 1,179,863; Sault Ste. Marie District, 2,386,177; Simcoe County, 11,137,369; Stormont, Dundas and Glengarry, 1,345,857; Sudbury District, 1,023,490; Timiskaming District, 291,656; Timmins District, 2,264,466; Waterloo County, 10,714,861; Welland County, 839,640; Wellington County, 677,114; Windsor, 687,953; York Region, 29,406,035; Accounts under \$109,000-194,597.

Less: Recoveries from Other Ministries (\$1,245,701): Energy, 1,245,701.

Youth Training and Employment (\$109,342,524):

Action Consultation Employment, 531,644; Algonquin College of Applied Arts and Technology, 6,561,361; Alternative Youth Centre for Employment, 627,849; Belleville Youth Employment Counselling Centre (Y.E.C.C.), 140,750; Brampton Youth Employment Centre, 567,129; Brantford and Brant County Y.E.C.C., 864,765; Burlington Y.M.C.A. Youth Employment Services, 511,665; Cambrian College of Applied Arts and Technology, 3,965,680; Canadore College of Applied Arts and Technology, 1,902,307; Centennial College of Applied Arts and Technology, 2,514,501; Centre de consultation pour l'embauche des jeunes (C.C.E.J.), 417,561; Centre for Advancement Work and Living (C.A.W.L.) Youth Employment Counselling, 470,689; Chatham-Kent Y.E.C.C., 130,000; Conestoga College of Applied Arts and Technology, 2,021,471; Confederation College of Applied Arts and Technology, 3,809,041; Cornwall Youth Employment Counselling, 1,388,684; Costi-Itas Immigrant Services, 1,900,298; District of Parry Sound Y.E.S. Inc., 415,416; Durham College of Applied Arts and Technology, 1,792,365; Fanshawe College of Applied Arts and Technology, 2,104,503; George Brown College of Applied Arts and Technology, 2,176,531; Georgian College of Applied Arts and Technology, 4,726,207; Humber College of Applied Arts and Technology, 1,330,741; Job Opportunities for Youth Employment, 2,163,302; John Howard Society Youth Employment Resources Centre, 122,112; John Howard Society Youth and Community Employment Centre (Y.E.C.S.), 1,018,142; Kingston Employment Youth Service, 1,105,824; La Cité Collégiale, 1,813,681; Lambton College of Applied Arts and Technology, 1,679,551; Loyalist College of Applied Arts and Technology, 2,911,851; Lutherwood Y.E.C.C., 682,696; Markdale and District Y.E.C.S., 418,577; Metro Toronto John Howard Society, 480,466; Ministry of Community and Social Services, 2,500,000; Mohawk College of Applied Arts and Technology, 3,238,698; Niagara College of Applied Arts and Technology, 2,952,063; Niagara Falls Y.C.E.S., 110,000; Nipissing District Youth Employment Service, 742,979;

North York Y.M.C.A. Youth Employment Services, 218,663; Northern College of Applied Arts and Technology, 3,274,380; Operation Springboard, 501,413; Oxford Youth Employment Service, 657,689; Parachute Youth Employment Centre, 721,779; Pembroke Youth Employment Counselling Service, 680,148; Peterborough Employment Planning Youth Centre (E.P.Y.C.), 737,581; Red Lake Youth Employment Counselling, 261,431; Red Rock Youth Employment Counselling, 282,693; Sault College of Applied Arts and Technology, 3,137,154; Sault Y.M.C.A. Youth Employment Services, 453,271; Seneca College of Applied Arts and Technology, 1,800,562; Sheridan College of Applied Arts and Technology, 2,292,466; Simcoe and District Youth Employment Centre, 239,160; Sir Sandford Fleming College of Applied Arts and Technology, 3,716,343; Smart Planning for Employment and Career, 292,640; St. Catharines Y.C.E.S., 1,050,518; St. Christopher House, 1,241,734; St. Clair College of Applied Arts and Technology, 4,720,726; St. Lawrence College of Applied Arts and Technology, 3,771,809; St. Stephen's Youth Employment Centre, 1,103,943; Sudbury Youth Employment Service, 1,118,306; Thunder Bay Youth Employment Services, 606,710; Tracks Youth Employment and Resource Centre, 114,000; Tri-County Youth Employment Service, 354,079; Welland Youth and Community Employment Service, 110,000; Woodgreen Employment Counselling Centre, 558,221; Workers' Compensation Board, 208,859; Y.M.C.A. of Metro Toronto, 3,437,228; Y.M.-Y.M.C.A. Employment Services, 1,594,998; Youth Employment Assistance Headquarters, 859,870; Youth Employment Assistance Program, 921,795; Youth Employment Centre, 923,779; Youth Employment Counselling Centre, 295,893; Youth Employment Services, 1,786,355; Youth Employment Services—Nepean, 133,962; Youth Employment Services—Cambridge, 376,284; Youth Employment Teaming Centre, 280,244; Youth Opportunities Unlimited, 712,879; Accounts under \$109,000—981,859.

Total Other Payments		5,415,909,000
	Statutory (\$870,275,497)	
	Minister's Salary (\$16,655)	
	October 15, 1991 to March 31, 1992 April 1, 1991 to October 14, 1991	
Parli	amentary Assistant's Salary (\$9,808)	
Tony Martin	April 1, 1991 to March 31, 1992	
Теа	chers' Pension Fund (\$870,249,034)	
Government Contributions, the Te	achers' Pension Act	
Less: Recoveries from Other Minis	tries	
Interim payment of Unfunded Liab	lity the Teachers' Pension Act 1989	274 024 516

# **PUBLIC ACCOUNTS, 1991-92**

## MINISTRY OF EDUCATION — Concluded

## **Summary of Expenditure**

Statutory		870,275,497
		5,543,774,981
Other Payments	5,415,909,000	
Travelling Expenses	3,964,870	
Employee Benefits	19,494,994	
Salaries and Wages	104,406,117	

# MINISTRY OF ENERGY

Hon. Brian Charlton, Minister Hon. William Ferguson, Minister Hon. Jenny Carter, Minister

## DETAILS OF EXPENDITURE

## Voted

## Salaries and Wages (\$13,401,365)

Temporary Help Services (\$356,976): DGS Personnel, 96,051; Dean Temporaries Ltd., 62,567; Management Board, 80,239; Accounts under \$44,000-118,119.

Payments to Other Ministries (\$116,974): Accounts under \$44,000—116,974.

Less: Recoveries from Other Ministries (\$185,228): Management Board, 116,727; Accounts under \$44,000-68,501.

#### Employee Benefits (\$2,738,668)

Payments for: Canada Pension Plan, 174,741; Long Term Income Protection, 111,237; Employer Health Tax, 258,300; Supplementary Health and Hospital Plan, 83,865; Dental Plan, 74,978; Public Service Pension Fund, 949,045; Unfunded Liability—Public Service Pension Fund, 304,129; Unemployment Insurance, 312,973; Accounts under \$44,000—27,650.

Other Benefits: Maternity Leave Allowances, 45,353; Attendance Gratuities, 55,215; Severance Pay, 308,066; Accounts under \$44,000—448.

Workers' Compensation Board, 37,407.

Payments to Other Ministries (\$22,461): Accounts under \$44,000-22,461.

Less: Recoveries from Other Ministries (\$27,200): Accounts under \$44,000–27,200.

## Travelling Expenses (\$449,192)

Hon W. Ferguson, 5,679; Hon. J. Carter, 1,061; B. Huget, 5,319; G. Davies, 4,665; M. Eliesen, 822;
H.F. Bakker, 8,160; V.J. Black, 13,005; W.S. Chick, 13,842; B. Defoe, 15,626; R. Fry, 8,131; R. Greven, 9,162; E. Grzesik, 8,784; R. Hartogsveld, 9,896; E.W. Stobart, 9,557; A. Storchak, 13,597;
M. Whicher, 10,281; C.D. Winlo, 12,616; C.A. Wolf, 12,912; B. Yang, 11,245; Accounts under \$8,000-274,832.

#### Other Payments (\$39,859,647)

Materials, Supplies, etc. (\$22,616,823):

ADI Ltd., 93,860; Barker Engineering Group Inc., 110,893; C.E. Young Graphic Ltd., 229,923; Canatara Engineering Ltd., 55,596; Canebsco Subscription Services Ltd., 93,005; Cassels, Brock and Blackwell, 88,336; Change Dynamics, 50,124; Coopers and Lybrand Consulting Group, 121,787; Creative Folio Ltd., 108,842; Decima Research Ltd., 47,158; Dory Electric Ltd., 44,340; ECS-Power Systems Inc., 44,000; EPCM Services Ltd., 214,652; Farr and

## MINISTRY OF ENERGY — Continued

Assoc. Reporting Inc., 87,595; Giffels Assoc. Ltd., 102,842; Globe Graphic Communications Inc., 351,678; Golden Promotions, 71,159; Gowling, Strathy and Henderson, 64,304; Greer Galloway Group Inc., 60,804; Hamilton Computer Sales and Rentals, 288,015; Hatch Assoc. Ltd., 232,874; Hickling Corp., 353,364; J.L. Richards and Assoc. Ltd., 160,000; Kilborn Inc., 152,510; Liddle Engineering Ltd., 49,462; MacViro Consultants Inc., 80,530; Maunder and Britnell Inc., 170,528; McNally and Sutherland Inc., 187,364; Media Buying Services Ltd., 651,067; Media Reach Inc., 49,736; Menex Inc., 67,321; Mind's Eve Productions, 53,325; Ministries: Attorney General, 667,771; Colleges and Universities, 4,268,343; Education, 2,514,074; Government Services, 516,219; Health, 1,616,132; Housing, 1,407,381; Management Board, 58,425; Transportation, 134,271; Treasury and Economics, 90,882; Monenco Consultants Ltd., 144,388; MSB Energy Assoc. Inc., 46,590; Ortech International, 119,387; Oscar Parrot Enterprises Ltd., 91,333; Peat Marwick Stevenson and Kellogg, 85,362; Price Waterhouse, 105,146; Quality Exhibits Inc., 131,014; Randolph I, Smith, 52,689; Reff Inc., 205,519; Renaissance Connects, 83,646; Renewable Energy in Canada (REIC) Ltd., 73,532; Richard R. Perdue, 69,300; Ridesic Preisman and Robinson Consultants, 59,642; Sandwell Inc., 63,202; Seneca College of Applied Arts and Technology, 144,032; Senes Consultants Ltd., 68,350; Serials Management Systems Canada Ltd., 58,663; SNC Inc., 110,725; Swiss Print and Graphics Ltd., 49,723; The Young Naturalist Foundation, 91,275; Thorn Press, 274,216; Tory, Tory, DesLauriers and Binnington, 70,707; United Messengers, 101,897; V.B. Cook Co. Ltd., 194,538; Walter Dow Assoc. Ltd., 81,536; Wardrop Engineering Inc., 247,445; Wm. T. Cannon, 52,323; Xerox Canada Inc., 118,681; Accounts under \$44,000-3,875,879.

Less: Recoveries from Other Ministries (\$64,409): Accounts under \$44,000—64,409.

#### Grants, Subsidies, etc. (\$17,242,824):

Alupower Canada Ltd., 133,404; Atikokan Economic Development Corp., 142,800; Beachvilime Ltd., 225,000; Canadian Gas Assoc., 278,363; Canadian Standards Assoc., 322,500; City of Cornwall, 481,610; Detroit Diesel of Canada Ltd., 117,000; Electrolyser Corp. Ltd., 114,134; Energy Educators of Ontario, 385,000; Fairbank Lumber Co. Ltd., 119,136; Federal White Cernent Ltd., 150,000; Ferrous Industry Energy Research Assoc., 150,000; Ford Motor Co. of Canada Ltd., 164,460; Inverpower Controls Ltd., 182,140; McMaster University, 112,000; Metropolitan Toronto and Regional Conservation Authority, 180,000; Northland Power, 1,905,000; Ontario Recreation Facilities Assoc. Inc., 110,000; Ortech International, 142,750; Peel Resource Recovery Inc., 2,100,000; Power Generation Inc., 163,000; PowerLasers Ltd., 250,000; Propane Gas Assoc. Canada Inc., 125,000; Sarnia-Lambton Economic Development Commission, 309,250; St. Joseph Printing Ltd., 163,125; Sudbury Hydro Electric Commission, 154,119; Township of Charlottenburgh, 109,860; Union Gas Ltd., 148,000; University of Toronto, 264,287; Wirral Manufacturing Ltd., 115,000; Accounts under \$109,000—7,965,064.

Less: Recoveries from Other Ministries (\$39,178): Accounts under \$109,000—39,178.

Total Other Payments	
----------------------	--

#### Statutory (\$37,340)

#### Minister's Salary (\$27,586)

Hon. B. Charlton February 14, 1992 to March 31, 1992	Nil
Hon. W. Ferguson August 1, 1991 to February 13, 1992	17,003
Hon. J. Carter April 1, 1991 to July 31, 1991	10,583

#### Parliamentary Assistant's Salary (\$9,754)

B. Huget	April 3, 1991 to March 31, 1992	9,754
----------	---------------------------------	-------

# **PUBLIC ACCOUNTS, 1991-92**

## MINISTRY OF ENERGY — Concluded

## Summary of Expenditure

Total Expenditure, Ministry of Energy	\$56,486,212
Statutory	. 56,448,872
Other Payments	.7
Travelling Expenses	2
Employee Benefits	8
Salaries and Wages 13,401,36	5
Voled	

-----

## MINISTRY OF THE ENVIRONMENT

#### Hon. Ruth Grier, Minister

#### DETAILS OF EXPENDITURE

Voted

#### Salaries and Wages (\$154,598,677)

Temporary Help Services (\$794,268):

DGS Personnel, 63,315; PD Bureau England, 48,221; Pinstripe Personnel Inc., 45,174; Templus, 49,155; Willowtree Consulting, 45,617; Management Board, 222,600; Accounts under \$44,000-320,186.

#### Employee Benefits (\$27,607,536)

Payments for: Canada Pension Plan, 2,157,528; Group Life Insurance, 303,233; Long Term Income Protection, 1,332,696; Employer Health Tax, 3,014,368; Supplementary Health and Hospital Plan, 1,137,439; Dental Plan, 970,191; Public Service Pension Fund, 10,012,717; Unfunded Liability— Public Service Pension Fund, 3,418,990; Unemployment Insurance, 3,915,968.

Other Benefits: Maternity Leave Allowances, 235,833; Attendance Gratuities, 117,453; Severance Pay, 524,641; Death Benefits, 17,896; Voluntary Exit Options, 10,839.

Workers' Compensation Board, 420,866.

Payments to Other Ministries (\$16,878): Accounts under \$44,000—16,878.

## Travelling Expenses (\$4,513,156)

Hon. R. Grier, 7.558; G.S. Posen, 10.758; J.G. Bagshaw, 8,350; N.S. Baranyk, 9,807; J.T. Bassett, 10,750; J. Berkhout, 20,548; R. Boulton, 9,378; J.L. Bourgue, 9,049; R.K. Brown, 11,697; S.M. Burns, 8,120; P.D. Burt, 8,523; H. Cambell, 8,635; A.G. Carpentier, 30,842; J.S. Carter, 16,098; Paul Cinanni, 9,978; W.A. Clark, 14,006; N.I. Conroy, 13,138; J. De Bakker, 9,803; J.A. Deem, 8,342; G. Dinwiddle, 10,382; D. Dumais, 17,109; R.A. Dunn, 10,435; P.A. Elliott, 9,323; R.A. Findlay, 10,547; P.E. Fox, 8,255; E.R. Freistadt, 11,532; J.G. Fry, 12,049; J. Gehrels, 12,080; A. Gibson, 16,870; K.M. Gibson, 10,501; P.J. Gillespie, 18,728; S.I. Grey, 8,272; D.J. Gustafson, 8,696; R. Harber, 8,575; J.R. Harmar, 15,828; R.T. Harris, 8,391; J.G. Herlihy, 21,748; M. Hewitt, 8,705; G.M. Hobson, 13,124; R.C. Hore, 21,704; D.J. Hosfield, 9,186; B.D. Howieson, 9,789; P. Hughes, 9,236; P.A. Inch, 13,546; J.F. Janse, 8,572; M.F. Khoorshed, 24,957; A. Koehl, 9,375; G. LaHaye, 11,257; P.C. Leung, 8,634; T.E. Little, 13,339; M.A. Looby, 11,969; D.L. McIntosh, 22,068; M. McNaughton, 14,586; D.A. McTavish, 15,858; F.M. Mencarelli, 12,870; D.W. Mertes, 12,679; G.B. Mongrain, 18,800; H. Mooij, 25,037; R.D. Mundy, 13,488; J.A. Murphy, 12,703; R. Nadarajah, 13,424; T.M. Nelligan, 8,393; W.M. Page, 13,949; E.W. Piche, 11,459; R.R. Potvin, 10,399; F. Quarisa, 8,014; G.A. Rees, 8,413; K.J. Richards, 16,520; M.G. Santavy, 9,272; G.W. Sauriol, 8,095; R. Savage, 16,677; G.W. Scott, 24,331; D. Shatil, 11,162; I.R. Smith, 9,579; M.J. Spencer, 9,130; J. Stasiuk, 11,773; M. Sutterfield, 25,163; P.G. Telford, 11,170; G.L. Van Fleet, 24,348; B.R. Ward, 11,640; G.G. Warner, 8,707; J. Wesno, 16,967; H.M. Wong, 10,286; M.T. Zakrewski, 14,088; Accounts under \$8,000-3,434,014.

## Other Payments (\$523,776,716)

Materials, Supplies, etc. (\$202,270,051):

- ABS Systems Consultants Ltd., 49,664; Acme Building and Construction Ltd., 10,593,835; Acres International Ltd., 63,739; Adnet Information System, 150,106; AHS Canada Inc., 50,297; AHS/CANLAB, 82,885; Ainley and Associates Ltd., 230,086; Air and Water Technologies Canada, 71,125; A.J. Robinson and Associates Inc., 65,983; Alcan Chemicals, 597,600; Alfa-Laval Limited, 231,297; The Alliance Communications, 82,700; Allied Environmental, 65,556; AMKO Systems Inc., 45,199; AMSKO Canada, 111,242; Anachemia Chemicals Canada Inc., 149,098; Apogee Research International, 119,906; Aquafour Engineering Ltd., 78,550; The Ara Group Inc., 50,070; Arctic Packaging Industries Inc., 54,540; Arthur PUC, 61,608; Asdor Limited, 95,889; Associated Engineering (Ontario) Ltd., 592,885; The Atikokan Hydro Electric Commission, 117,830; Atomic Energy of Canada Ltd., 88,719; Autoland Chrysler (1981) Ltd., 64,039; Axxon Computer Corp., 47,183;
- B. and G. Consulting Services, 57,767; B and L Mettel Ltd., 93,072; B.A.R. Environmental, 147,296; Babbco Office Services Ltd., 92,063; BAKA Communications Inc., 110,368; Barber-Ellis Fine Papers, 62,279; Barker Terp Gibson Ltd., 133,235; Barne Builders, 350,075; Barnes Security Services Ltd., 247,914; BAS Laboratories Ltd., 300,706; Basic Chemicals Ltd., 279,088; Baxter Corp., 59,390; BDH Inc., 117,240; Beak Consultants Ltd., 571,326; Bell Canada, 1,567,581; Bell Data Systems Inc., 44,377; Belleville Public Utilities Commission, 268,123; Big Bear Service Inc., 111,968; Bird and Hale Ltd., 170,330; Bluewater Sanitation, 85,933; Bobcaygeon Hydro, 73,369; Bondar-Clegg and Co. Ltd., 362,209; Bowdens Information Services Ltd., 55,400; Bradford West Gwillimbury, 131,504; Bradson Security Services, 71,902; Brampton, Hydro-Electric and Water Commission, 885,802; Brantford PUC, 465,291; Brian Controls, 44,959; Bronson Electric Co. Ltd., 60,405; Bry-Co. Engineering Ltd., 263,065; Bull HN Information Systems Ltd., 75,768; Burns Fry International Security Services Ltd., 142,358; Business World, 312,471;
- Caledon Laboratories Ltd., 103,462; Cambridge and North Dumfries Hydro Electric Commission, 348,879; Canada Post Corporation, 173,419; Canada Valve, 94,390; Can-Aq Enterprises Ltd., 140,954; Can-Air Manufacturing Inc., 84,099; Can-Am Instruments Ltd., 44,887; Canadian Construction Controls Ltd., 79,876; Canadian Council of Ministers of the Environment, 763,748; Canadian Environmental Technology, 116,749; Canadian Home and Renovation Team Inc., 115,745; Canadian Oxygen Ltd., 49,794; Canadian Protection Services Ltd., 149,055; Canadian Printco Limited, 63,088; Canadian Telephone Group, 126,003; Canadian Tire Acceptance Ltd., 64,722; Canebsco Subscription Services Ltd., 56,704; Cantoc Business Systems Inc., 51,918; Canviro Consultants Ltd., 202,626; Carbon and Filtration Products Co., 83,071; Carleton Place Hydro, 95,085; Cassels, Brock and Blackwell, 85,646; Cayuga Construction and Materials Ltd., 413,593; Centra Gas Ontario Ltd., 232,978; Village of Chalk River, 107,511; Chapleau Hydro Electric Commission, 74,068; Township of Charlottenburgh, 49,675; Crisholm Fleming and Associates, 188,152; Chromatographic Specialties Inc., 128,907; CH2M Hill Engineering Ltd., 484,369; Circul-Aire Inc., 83,738; Cisco Systems Canada Inc., 110,177; City Insurance Offices Ltd., 45,540; Clearway Construction Inc., 485,849; Town of Cobourg, 50,000; Town of Collingwood, 104,337; Computer Talk Technology Inc., 147,874; Compugen Systems Ltd., 285,650; Computerland, 216,729; Concord Environmental, 81,661; Confederation College of Applied Arts and Technology, 222,789; Congress Canada, 46,868; Consumers' Gas System, 404,462; Contidecor Limited, 120,960; Control and Metering, 55,590; C. Portt and Associates, 44,210; Cross Cultural Consulting Inc., 44,155; Crowntek Business Centres, 135,483; Culligan (West) Toronto Limited, 83,847; Cumming Cockburn Limited, 63,915; Curran Contractors Ltd., 106,001; Curry Jefferson Environmental Services, 97,703; Cusco Industries, 86,461;
- Daemar Inc., 51,473; Dale and Company, 210,192; DAR Computer Maintenance, 182,381; Dash Contracting (Ontario) Limited, 69,791; Datafile, 102,627; Datalist, 79,994; David Evans, 55,450; Dean Construction Ltd., 296,513; Delcan, 134,931; Dell Computer Corp., 306,784; Delta Web, 82,317; D.E. Schmidtmeyer, 56,086; Deseronto PUC, 56,935; Diachem, 81,349;

Digital Equipment of Canada Ltd., 166,182; Dionex Canada, 79,104; Dominion Soil Investigation Inc., 195,078; Donnelly W. Hadden, 137,665; Dorado Systems Corporation, 61,601; Douglas G. Chapman, 46,045; Douglas Lintula, 48,235; Dow Chemical Canada Inc., 47,727; Dresdon PUC, 61,372; Dunnville Hydro Electric Commission, 72,099; Duntri Construction Ltd., 227,737;

- Eaglebrook Environmental Corp., 1,814,681; Ecoplastics Limited, 87,456; Eimco Process Equipment, 380,662; Electro Sonic Inc., 67,356; Elmara Construction, 1,590,758; Emsco Ltd., 44,018; Ensco Environmental Services, 7,348,286; Environmental Applications Group Ltd., 108,309; Environmental Training Institute, 64,223; Envirex Inc., 151,474; Enviroclean, 107,344; Ernst and Young Consulting, 267,397; Essex Region Conservation Authority, 129,227; County of Essex, 530,016; Esso Petroleum Canada, 344,393; The Exhibit Store, 129,433;
- F and M Farms, 288,905; Facca Construction Inc., 60,692; Farr and Associates Reporting Inc., 141,282; Fergus PUC, 73,080; F.H. Schaedlich Consulting Ltd., 395,946; First Consulting Group, 95,600; Fisher Scientific Co. Ltd., 566,273; Fitzsimmons, MacFarlane, Slocum and Harpur, 55,420; Flygt Canada Ltd., 358,454; FMC of Canada Ltd., 1,558,637; Folio Instruments, 51,984; Forevergreen Television and Film Productions Inc., 93,000; Frankford Hydro, 55,857; Fraser and Beatty, 44,884; Fryston Canada Inc., 53,123;
- G and H Graphics, 205,077; G and M Excavation, 46,414; The Gabinet Group Inc., 129,662; Garvey, Schubert and Barer, 147,461; General Chemical Canada Ltd., 1,863,977; Genest Murray Desbrisay Lamek, 509,727; Geogard Lining Systems Inc., 67,970; Geomatics International, 105,394; Gibson Welding, 48,151; Gore and Storrie Ltd., 3,295,092; Grand and Toy Ltd., 113,988; Greenwood Contracting Ltd., 87,673; The Greer Galloway Group Inc., 259,526; Greey Lightnin, 1,377,194; County of Grey, 325,927; Groupe Laperriere and Verreault Ontario Inc., 1,418,166; G.T. Wood Co. Ltd., 56,799; City of Guelph, 65,222; Guillevin International Inc., 98,632;
- H and M Trucking, 97,299; Haldimand Hydro Electric Commission, 109,790; The Regional Municipality of Haldimand-Norfolk, 45,343; County of Haliburton, 67,541; Halton Region Conservation Authority, 49,630; Harrington Plumbing and Heating Ltd., 49,704; Harrisons and Crosfield (Canada) Ltd., 312,181; Hatch Associates Ltd., 366,385; Hawkesbury Hydro, 166,374; The Hearn Kelly Printing Co. Ltd., 123,468; Hearst PUC, 78,252; Heath Consultants Ltd., 72,571; Hydro Electric Commision of ABTT, 79,151; Herzig Somerville, 62,412; Hewlett Packard Canada Ltd., 304,711; Hike Metal Products Ltd., 155,273; Hill and Knowlton Canada, 47,565; Holiday Inn, 49,852; Hotz Environmental Services, 73,746; County of Huron Waste Management Master Plan, 44,726; Region of Huronia Septic Service Ltd., 66,376; H. Wellwood and Sons Ltd., 93,256; Hydro Dynamics, 130,638;
- Infonet Computer Sciences Canada, 500,431; Infostream Cables and Systems Ltd., 110,507; Ingersoll PUC, 82,577; Ingersoll-Rand Air Centre, 249,135; The Institute for Research on Public Policy, 48,739; Inter-City Papers Ltd., 104,670; Intera Kenting, 83,294;
- James F. Hickling Management Consultants Inc., 82,528; Jandersam Enterprises Ltd., 52,906; Jayem, 48,938; Jeschem, 66,980; J.L. Richards and Associates Ltd., 49,136; Joe Garcia, 46,300; Johns Scientific, 88,183; Johnson Septic Service Ltd., 44,883;
- Kapur and Martin Associates, 82,340; Kapuskasing PUC, 74,127; Kearney, Perry, McMurrich, 48,642; Kel Research Corporation, 125,365; Kenaiden Contracting Ltd., 8,289,506; Town of Kenora, 73,219; KGS Group, 60,000; Kilborn Inc., 399,963; Township of Kingston, 87,029; Kitchener-Wilmot Hydro Electric Commission, 499,479; Knox Martin Kretch Ltd., 451,908; Kodak Canada Inc., 54,403; Kon Mag Ltd., 1,957,992;
- Lafontaine, Cowie, Buratto and Associates Ltd., 886,948; Laidlaw Waste Systems Ltd., 76,535; Laidlaw Environmental Services Ltd., 583,069; Lakehead University, 484,625; County of

Lambton, 102,956; The Lan Shoppe, 342,171; County of Lanark, 210.823; Lederman and Associates Ltd., 45,006; Leeds and Grenville, 92,348; Levitt-Safety Ltd., 236,987; LGS Group, 103,064; Lindquist, Avey, MacDonald, Baskerville, 71,377; Long Point Region Conservation Authority, 45,330; Lotto Sanitation, 73,197; Louis Bray Construction Ltd., 245,352; Lura Group, 90,888;

- M and M Courier Services Ltd., 56,579; Corporation Mabarex Inc., 247,954; Mackie and Associates Water System Analysts Inc., 58,074; MacLaren Engineers Inc., 114,412; MacLaren Plansearch Inc., 77,652; Macviro Consultants Inc., 163,219; Mandel Scientific Co. Ltd., 53.847; Mann Testing Laboratories Ltd., 680,315; Maple Engineering and Construction Co. Ltd., 1,960,446; Marie Lawrentiw and Associates, 47,281; Markdale Hydro System, 77,761; Village of Markdale, 67,091; Marshall Macklin Monaghan, 170,638; Marshell Fenn Ltd., 406,037; Matheson Gas Products Canada Inc., 158,289; Matthews Contracting Inc., 3,512,079; McCann Computer Systems Ltd., 129,007; McCaustlin Installation Inc., 72,908; Meaford PUC, 66,444; Media Buying Services Ltd., 453,354; Medigas Limited, 96,339; The Mep Company, 82,267; Merley Chains Ltd., 156,462; Metcon Sales and Engineering Ltd., 76,850: Metropolitan Toronto and Region Conservation Authority, 130,386: Municipality of Metro Toronto, 2,052,822; Metropolitan Office Electronics Ltd., 107,783; Michael Fuller, 68,001; Micro Mart, 314,937; Microage Computer Stores, 57,838; Microbest, 48,799; Miller Plastics Ltd., 51.034: Miller Thomson, 50,547; Millipore Ltd., 65,162; Milltronics Ltd., 118,567; Min-Chem Canada Ltd., 54,687; Ministries: Agriculture and Food, 3,586,256; Government Services, 6,541,427; Management Board, 355,405; Municipal Affairs, 2,864,594; Transportation, 2,105,905; Mississauga Electrical Supply Co., 47,246; Mississauga Hydro, 9,083,149; City of Mississauga, 96,379; Mitchell Construction Limited, 8,406,034; M.M. Dillon Ltd., 1,927,939; Moira River Conservation Authority, 70,410; Monteith Ingram Graham Ltd., 49,392; Township of Moore, 58,894; Motorola, 87,752; Mr. Pick-Up Waste Disposal, 99,429; District Municipality of Muskoka, 163,082; MWR and Associates, 124,424;
- Nadeco Limited, 88,026; Nanticoke Hydro Electric Commission, 50,429; NCP Inc., 44,850; Network Court Reporting Ltd., 130,537; Neucom Management Systems, 49,947; Nicholson's Waste Haulage, 282,115; N. McCubbin Consultants Inc., 268,452; North Bay Hydro Electric Commission, 216,420; Norev Canada Inc., 44,619; Nortech Control Equipment Inc., 81,484;
- OE Inc., 204,292; Ogma Consulting Corporation, 47,314; Omega Contractors, 56,541; Ontario Bus Industries, 215,095; Ontario Environmental Training Consortium, 128,513; Ontario Hydro, 8,325,578; Orangeville Hydro, 153,816; Town of Orangeville, 144,386; Ortech International, 954.601: Owen Sound PUC. 71.250:
- Paracel Laboratories Ltd., 76,274; Paroian, Raphael, Courey, Cohen and Houston, 127,452; Parry Sound PUC, 85,066; Town of Parry Sound, 138,222; Peacock incorporated, 139,443; Peat Marwick Stevenson and Kellogg, 115,252; Peat Marwick Thorne, 134,750; Regional Municipality of Peel, 121,842; City of Pembroke, 105,738; Town of Penetanguishene, 200,523; Perkin-Elmer (Canada) Ltd., 326,635; Perth and District Septic Service, 45,885; County of Peterborough, 90,727; Petro-Canada, 445,536; Phyto-TEC Group, 95,867; Piccioni Brothers Construction Ltd., 66,882; Town of Pickering, 57,707; Pilen Construction of Canada, 852,736; Pinkerton of Canada Ltd., 318,491; Pitney Bowes, 78,673; P.J. Ward Associates Ltd., 47,606; City of Port Colborne, 280,524; Town of Port Hope, 260,400; Prairiechem Inc., 79,826; Price Waterhouse, 89,511; Priestap Electric Ltd., 47,187; Primax Business World, 177,071; Prince Edward Region Conservation Authority, 51,423; Printing Unlimited Inc., 60,817; Prior and Prior Associates Ltd., 67,127; Pro-Art Graphics Ltd., 93,740; The Proctor and Redfern Group, 6,655,882; Promac Controls Inc., 62,013; Public Relations Post Inc., 78,520; Pulse Instrumentation Ltd., 92,473; Purolator Courier Ltd., 237,526; Pyman Video Productions Inc., 62,162;

QMS Canada Inc., 46,860;

- R.M.R.S. Systems, 186,250; Raisin Region Conservation Authority, 84,733; Raydel Agri Services, 332,708; RDP Fulfillment Corporation, 222,679; Receiver General for Canada, 918,160; Recycling Development Corporation of Canada, 76,019; Reed Stenhouse Limited, 654,829; Reff Incorporated, 309,576; Reid and Associates Limited, 119,631; Renfrew Hydro Electric Commission, 57,942; Resource Integration Systems Ltd., 60,609; R.E. Winter Associates Ltd., 177,939; Town of Richmond Hill, 51,591; Rideau Valley Conservation Authority, 52,600; Rigo and Rigo Associates Inc., 73,636; R. Nunn, 141,300; Robsystems, 83,057; Rockland Hydro, 80,352; Ron B. Beram, 51,740; Roto-Rooter Sewer Service, 171,587; Rumble Pontiac Buick GMC Ltd., 112,086; Runnalls Plumbing and Industrial Supplies Ltd., 55,449; R.V. Anderson Associates Ltd., 739,761;
- Safety Supply Canada, 58,341; Salcin Haulage, 361,962; Sarnia Hydro, 902,542; Sault Ste. Marie PUC, 320,353; Sault and District Personnel Services, 46,779; Savin Canada Inc., 80,817; Science Applications International Corp., 448,751; Sciex Inc., 483,069; Senes Consultants Limited, 82,552; Shell Canada Products Ltd., 344,184; Sibson and Company, 75,302; Siemens Electric Ltd., 229,110; Simcoe Hydro Commission, 152,816; Smith's Pumping Service, 152,741; Soft Probe Computing Services, 71,651; Soo Foundry and Machine (1980) Limited, 123,986; The South Nation Co-operation Authority, 78,108; Souvenir Canada, 49,444; Spencer L. Pearsall, 300,000; St. Clair Region Conservation Authority, 110,896; St. Mary's PUC, 70,369; Stanchem, 772,962; State Contractors Inc., 1,858,763; Sternson Limited, 64,435; Storgaard and Associates, 78,599; Stratford PUC, 95,004; Sturgeon Falls Hydro Electric Commission, 55,391; Summa Engineering Ltd., 45,751; Sunoco Incorporated, 85,859; Supelco Incorporated, 46,725; Sutherland and Schultz, 1,870,504; Systems Plus, 298,943;
- Tarandus Associates Ltd., 146,858; Taylor Manufacturing Industries Inc., 72,980; Taylor Woodrow Canada Limited, 7,234,130; Technology Transfer, 99,790; Tekran Inc., 129,144; Teledrive Systems Inc., 93,144; Tenet Computer Group Inc., 114,296; Terratec, 158,149; Terris, Edgecombe, Hecker and Wayne, 164,462; Thermo Jarrell Ash (Canada) Limited, 45,081; Thomas Waste Management Limited, 351,848; Thorn Press Ltd., 114,753; Thornbury PUC, 142,717; Thunder Bay Chemicals Ltd., 199,231; Tillsonburg PUC, 72,915; City of Timmins, 57,290; Toshiba of Canada Limited, 153,915; Trenton PUC, 236,604; Trevor Owen Ltd., 102,789; Tri Plan Inc., 262,969; Trow Consulting Engineers Ltd., 84,972; Trow, Dames and Moore, 92,092; Village of Tweed, 74,656;
- UMA Engineering Ltd., 48,201; University of Guelph, 131,839; University of Toronto, 180,537; University of Waterloo, 486,640; University of Western Ontario, 68,221; Union Gas Ltd., 167,777; Upper Thames River Conservation Authority, 270,631;
- V.H.B. Research and Consulting Inc., 276,717; V.W.R. Scientific Canada Ltd., 199,593; Van Waters and Rogers Ltd., 167,058; Vanbots Construction Co. Ltd., 167,293; Vanderloot, Haynes and Baxter, 120,826; Vanzwol Enterprises Inc., 226,435; Varamae Construction Limited, 3,548,386; Varian Canada Inc., 172,963; Verte-Go Consulting Services, 49,364; Victoria Harbour Hydro Electric Commission, 59,623; County of Victoria, 199,548; Victor Pierobon Consultants Ltd., 86,358; Vipra Laboratories Inc., 134,061; VWR Scientific Inc., 66,116;
- Wallaceburg Hydro Electric Commission, 84,747; Wallace and Tiernan, 173,721; Wasaga Beach Hydro Electric Commission, 98,775; W.A. Stephenson Mechanical Contractors Ltd., 52,503; The Waterloo Manufacturing Co. Inc., 79,155; Waterloo North Hydro Electric Commission, 415,157; Webcom Limited, 127,004; The Weldinghouse Inc., 48,820; City of Welland, 83,076; County of Wellington, 840,916; Wesco Canada, 68,488; Township of West Lincoln, 650,395; Westburne Electric Supply Ltd., 74,097; Westburne, 61,120; Westinghouse Canada Inc., 166,634; Weston International Inc., 137,391; Wheatley PUC, 83,128; Township of Wilmot, 67,536; Wye Marsh Wildlife Centre, 107,379;

Y.M.C.A. Geneva Park Conference Centre, 139,571; York University, 118,741; Young's Data Centre Ltd., 56,716;

Zenon Environmental Enterprises Inc., 412,598;

340480 Ontario Limited, 571,967; 617963 Ontario Inc., 236,539;

Accounts under \$44,000-27,291,957.

Less: Provincial Subsidies to Municipalities Qualifying for Assistance on 1991/92 disbursements (\$13,748,572):

Provincial Subsidies on 1991/92 disbursements, 13,748,572.

#### Grants, Subsidies, etc. (\$321,506,665):

Payments to Health Units under the Environmental Protection Act VII (\$5,798,441):

Brant, 127,456; Bruce-Grey-Owen Sound, 485,057; Durham, 170,694; Eastern Ontario, 267,705; Haldimand-Norfolk, 192,203; Haliburton-Kawartha-Pine Ridge, 526,660; Hastings and Prince Edward, 230,685; Huron, 111,852; Kingston, Frontenac and Lennox, 243,577; Leeds-Grenville and Lanark, 336,104; Northwestern, 163,153; Peterborough, 206,060; Renfrew, 201,218; Simcoe, 613,815; Sudbury, 277,937; Thunder Bay, 207,770; Timiskaming, 128,000; Wellington-Dufferin-Guelph, 183,376; York, 215,404; Accounts under \$109,000—909,715.

Payments to Municipalities Qualifying for Assistance-Municipal Projects (\$144,248,773):

Metropolitan, Regional and District Municipalities (\$54,532,982):

Durham, 2,696,193; Haldimand-Norfolk, 8,238,033; Halton, 377,873; Metro Toronto, 3,648,179; Muskoka, 1,316,737; Niagara, 323,157; Ottawa-Carleton, 29,642,095; Sudbury, 2,669,212; Waterloo, 5,621,503.

Cities (\$4,806,841):

Brantford, 432,340; London, 705,045; Timmins, 167,273; Windsor, 3,502,183.

County (\$331,550): Oxford, 331,550.

#### Towns (\$17,255,343):

Alliston, Beeton, Tecumseth and Tottenham, 1,757,687; Blind River, 244,229; Bruce Mines, 1,048,498; Clinton, 137,230; Cobalt, 1,292,337; Fergus, 3,303,498; Hanover, 393,520; Hawkesbury, 145,098; Hearst, 981,188; Kenora, 262,270; Kirkland Lake, 676,042; Lincoln, 221,966; Listowel, 925,947; Longlac, 152,735; Mattawa, 260,643; Paris, 110,025; Parry Sound, 212,150; Smooth Rock Falls, 290,879; Southampton, 602,058; Stayner, 787,318; Sturgeon Falls, 1,219,020; Walkerton, 181,305; Wallaceburg, 685,885; Wiarton, 750,674; Wingham, 613,141.

Townships (\$32,398,592):

Alfred, 5,145,839; Ameliasburgh, 1,778,190; Armstrong, 148,344; Atikokan, 333,994; Bexley, 237,093; Black River-Matheson, 229,300; Camden East, 310,981; Caradoc, 540,359; Carnarvon, 118,575; Clarence, 1,865,002; Colchester South, 472,274; Cornwall, 1,858,063; Emo, 660,817; Enniskillen, 109,006; Ernestown, 903,864; Euphrasia, 145,603; Field, 129,862; Holland, 703,932; Howland, 564,367; Kingston, 279,368; Lancaster, 762,484; Maidstone, 235,761; Manvers, 178,419; Mariposa, 117,646; McDougall, 170,605; Moonbeam, 371,241; Moore, 179,060; North Shore, 446,295; Opasatika, 559,518; Osnabruck, 128,981; Petawawa, 2,656,481; Plummer Additional, 746,189; Roxborough, 117,554; Saugeen, 188,668; Schreiber, 605,647; Sidney, 2,792,365; South Fredericksburgh, 1,160,212; Springer, 170,515; Stanley, 862,227; St. Edmonds, 150,168; Temagami, 903,851; Tilbury North, 1,591,869; Val Rita-Harty, 490,716; West Carleton, 277,287.

Villages (\$17,441,809):

Arthur, 393,924; Chesterville, 634,366; Cobden, 1,149,621; Eganville, 783,976; Elmvale, 785,859; Erin, 268,902; Flesherton, 121,684; Frankford, 336,487; Havelock, 704,247; Hilton Beach, 221,982; Lucan, 3,130,987; Lucknow, 1,420,769; Madoc, 412,192; Newbury, 1,450,906; Petawawa, 182,998; Point Edward, 1,926,663; Rodney, 305,306; Stirling, 148,616; Tiverton, 1,774,473; Weatley, 1,287,851.

Improvement District (\$624,989): Gauthier, 624,989.

Local Service Boards (\$3,633,413): Caramat, 338,767; Dundas, 582,184; Jogues, 298,466; McGarry, 145,031; Moose Factory Island, 1,281,463; Moosonee, 378,835; Tosorontio, 274,663; West Lorne, 334,004.

Public Utilities Commissions (\$7,447,151):

Alliston, 314,236; Campbellford, 227,569; Cobourg, 185,419; Cochrane, 1,524,960; Gananoque, 284,202; Norwich, 2,412,462; Parry Sound, 251,175; Peterborough, 140,027; Prescott, 145,234; Ridgetown, 288,194; Stirling, 306,381; Windsor, 939,000; Tilbury, 428,292.

Ministry (\$1,573,395): Transportation, 1,573,395.

Accounts under \$109,000-4,202,708.

Payments to Municipalities Qualifying for Assistance-Provincial Projects (\$13,871,893): Corporations (\$417,979):

N.K. Becker and Associates Ltd., 220,095; Prince Edward Region Conservation Authority, 197,884.

Regional Municipalities (\$8,728,682): Peel, 3,021,532; York, 5,707,150.

Cities (\$454,814):

London, 324,444; Ottawa, 130,370.

Counties (\$2,012,925): Essex, 535,488; Lambton, 1,477,437.

Towns (\$1,649,145): New Tecumseth, 1,418,500; Thornbury, 230,645.

Township (\$268,998): Sandwich West, 268,998.

Accounts under \$109,000-339,350.

Infrastructure Planning Studies (\$3,600,805): Regional and District Municipalities (\$689,981): Niagara, 288,620; Sudbury, 401,361.

City (\$220,438): Niagara Falls, 220,438.

Town (\$175,126): Markham, 175,126.

Local Service Board (\$117,293): McGarry, 117,293.

Public Utility Commission (\$432,722): London, 432,722.

Accounts under \$109,000-1,965,245.

#### Infrastructure Rehabilitation (\$7,735,997):

Regional and District Municipalities (\$1,855,525): Halton, 789,150; Ottawa-Carleton, 157,987; Peel, 716,232; Sudbury, 192,156.

Cities (\$3,149,642):

Cambridge, 138,185; Cornwall, 124,909; Etobicoke, 674,900; North York, 331,976; Ottawa, 466,496; St. Catharines, 321,475; Toronto, 398,778; Vanier, 149,164; Welland, 199,216; Windsor, 161,561; York, 182,982.

Towns (\$364,560): Markham, 111,565; Niagara-on-the-Lake, 119,361; Smith Falls, 133,634.

Public Utilities Commission (\$803,465): Kingston, 171,857; Owen Sound, 142,338; Smith Falls, 116,708; Windsor, 372,562.

Accounts under \$109,000-1,562,805.

#### Regional Priorities (\$3,541,440): Regional Municipality (\$621,560): Sudbury, 621,560.

Towns (\$1,638,355): Cochrane, 626,872; Kirkland Lake, 1,011,483.

Townships (\$444,758):

Armstrong, 120,500; Atikokan, 115,500; Opasatika, 208,758.

Accounts under \$109,000-836,767.

Less: Recoveries from Other Ministries (\$3,526,440): Northern Development and Mines, 3,526,440.

# Capital Grants for Waste Treatment/Disposal and 3R's-Reduction, Reuse and Recycling (\$40,196,219):

Corporations (\$4,303,358):

Bruce County Area Recycling Committee, 122,071; Canadian Polystyrene Recycling Corporation, 514,598; Custom Cryogenic Grinding Corp., 181,175; Essex Region Conservation Authority, 410,745; Future Farm Supplies (1980) Ltd., 147,119; Kingston Area Recycling Corporation, 389,227; Mid-Huron Landfill Board, 529,349; MSO Construction Ltd., 295,437; Recycle London Inc., 130,008; Recovery Technologies Inc., 327,461; R.T. Recycling Technology Inc., 278,247; Resource Plastics Corp., 314,662; Scarborough Board of Education, 150,570; Scott's Composting Farm Inc., 120,479; St. Joseph Printing Ltd., 122,480; The Peel Board of Education, 152,360; WMI Waste Management of Canada, 117,370.

Metropolitan and Regional Municipalities (\$12,070,944):

Metro Toronto, 4,582,880; Durham, 401,958; Haldimand-Norfolk, 728,385; Halton, 3,360,706; Hamilton-Wentworth, 171,730; Ottawa-Carleton, 388,226; Peel, 610,430; Sudbury, 699,788; Waterloo, 861,838; York, 265,003.

116

# **MINISTRY OF THE ENVIRONMENT — Continued**

Cities (\$3,826,889):

Barrie, 179,264; Brantford, 257,363; Brockville, 307,443; Cornwall, 350,805; Guelph, 350,000; London, 146,521; Nepean, 154,095; North Bay, 304,284; Ottawa, 267,900; Port Colbourne, 528,143; Sault Ste. Marie, 351,338; Scarborough, 238,849; St. Catharines, 253,384; Thunder Bay, 137,500.

Counties (\$1,959,390):

Essex, 1,000,000; Lambton, 696,959; Northumberland, 262,431.

Towns (\$1,272,226):

Alexandria, 242,377; Cobourg, 113,521; Grimsby, 210,129; Lindsay, 173,968; Oakville, 157,816; St. Mary's, 128,005; Vaughan, 246,410.

Townships (\$6,083,083):

Alice and Fraser, 372,500; Bromley, 113,687; Charlottenburgh, 155,100; Faraday, 902,695; McDougall, 3,700,000; Otonabee, 202,263; St. Vincent, 479,482; Terrace Bay, 157,356.

Village (\$300,000): Hensall, 300,000.

Local Service Board (\$479,495): Simcoe, 479,495.

Accounts under \$109,000-9,900,834.

Grants for Municipal Recycling Support (\$25,453,005):

Corporations (\$5,783,937):

Bluewater Recycling Association, 377,280; Bruce County Area Recycling Commission, 208,798; Center and South Hastings Waste, 1,430,513; Essex Region Conservation Authority, 919,895; North Simcoe Waste Management, 244,287; Ontario Northwest Recycling Association, 292,960; Scott's Plains Recycling Inc., 456,753; Muskoka Recycling Association, 340,677; Salvation Army-Booth Centre, 525,380; South Simcoe Waste Management, 160,564; Third Sector Recycling, 331,200; Kingston Area Recycling Corporation, 495,630.

Metropolitan and Regional Municipalities (\$9,793,361):

Durham, 1,630,001; Halton, 1,211,044; Metro Toronto, 6,669,246; Waterloo, 283,070.

Cities (\$3,569,659):

Barrie, 236,079; Brantford, 309,431; Brockville, 125,532; Cornwall, 271,800; London, 653,485; Ottawa, 1,548,362; Sault Ste. Marie, 174,176; Waterloo, 250,794.

County (\$227,212):

Peterborough, 227,212.

Towns (\$2,184,536):

Alexandria, 665,649; East Gwillimbury, 195,631; Fort Erie, 184,950; Newmarket, 413,337; Richmond Hill, 329,378; Vaughan, 229,765; Whitchurch-Stouffville, 165,826.

Townships (\$428,981):

Carrick, 149,809; Goulbourn, 157,520; North Dorchester, 121,652.

Local Service Boards (\$116,624): Cumberland, 116,624.

Accounts under \$109,000-3,348,695.

# **MINISTRY OF THE ENVIRONMENT — Continued**

Municipalities Qualifying for assistance: Beaches Restoration (\$29,999,661):

Corporations (\$1,421,454):

Ausable-Bayfield Conservation Authority, 188,371; Grand River Conservation Authority, 168,034; Maitland Conservation Authority, 201,354; Ontario Hydro, 614,747; Upper Thames River Conservation Authority, 248,948.

Metropolitan and Regional Municipalities (\$12,150,495):

Haldimand-Norfolk, 450,030; Halton, 1,376,891; Metro Toronto, 2,901,585; Muskoka, 3,941,053; Niagara, 3,480,936.

Cities (\$2,828,327):

Chatham, 684,930; Cornwall, 198,643; London, 186,110; Orillia, 1,532,235; Toronto, 113,224; Windsor, 113,185.

Towns (\$11,000,010):

Alliston, Beeton, Tecumseth and Tottenham, 131,571; Carleton Place, 4,036,261; Kemptville, 6,298,545; Richmond Hill, 533,633.

Townships (\$967,693): Edwardsburgh, 198,920; North Plantagenet, 657,538; Thurlow, 111,235.

Local Service Board (\$195,283): Gogama, 195,283.

Accounts under \$109,000-1,436,399.

Municipal Reduction/Reuse Grants (\$249,970): Accounts under \$109,000-249,970.

Grants to the Ontario Waste Exchange Program (\$150,000): Corporations (\$150,000): Ortech International, 150,000.

Grants to the Recycling Council of Ontario (\$576,282): Recycling Council of Ontario, 496,213.

Accounts under \$109,000-80,069.

Grants for Industrial 3R's-Reduction, Reuse and Recycling (\$865,781): Hospital Council of Metropolitan Toronto, 170,967; Protose Separations Inc., 149,135.

Accounts under \$109,000-545,679.

Grant to the Canadian Waste Material Exchange (\$25,000): Accounts under \$109,000-25,000.

Grant to the Conservation Council of Ontario (\$21,000): Accounts under \$109,000-21,000.

Household Hazardous Waste Collection Grants (\$1,045,595): Accounts under \$109,000—1,045,595.

Grant to the Association of Municipal Recycling Co-ordinators (\$117,500): Association of Municipal Recycling Co-ordinators, 117,500.

# **MINISTRY OF THE ENVIRONMENT — Continued**

Grants to Environmental Youth Corps. (\$8,402,608):

Agriculture and Food, 237,363; Natural Resources, 6,052,844; Northern Development and Mines, 226,201; Tourism and Recreation, 454,449; Accounts under \$109,000-1,431,751.

- Grants for Beach Studies (\$7,000): Accounts under \$109,000-7,000.
- Grant to the Dorset Laboratory Daycare and Learning Centre (\$5,000): Accounts under \$109,000—5,000.
- Grants for Excellence in Research Awards (\$7,041): Accounts under \$109,000-7,041.
- Grants to the Ontario Federation of Anglers and Hunters (\$75,000): Accounts under \$109,000-75,000.

Grants for Environmental and Health Protection Research (\$1,511,773): Universities (\$986,151): Guelph, 408,698; Toronto, 191,911; Waterloo, 206,538; Western Ontario, 179,004; Accounts under \$109,000—525,622.

- Grants to Universities for Post Doctoral Fellowships (\$114,430): Accounts under \$109,000—114,430.
- Grants for Public Environmental Educational Projects and Conferences (\$914,277): TV Ontario, 150,000; Accounts under \$109,000—764,277.

Grants for Development of Applied Environmental Technology (\$3,564,934):

Battery Technologies Inc., 207,500; ELI ECO Laboratories Inc., 633,030; Jasmetech Metal Technologies Inc., 152,346; Proactive Recycling Inc., 131,639; Prosep Technologies, 208,845; Solarchem Enterprises Inc., 498,817; Tallon Metal Technologies Inc., 741,277; Unisearch Associates Inc., 164,400; University of Waterloo, 194,779; Accounts under \$109,000-632,301.

- Grants to the Ninety-Nine Operation Skywatch (\$7,500): Accounts under \$109,000-7,500.
- Grant to the Ontario Municipal Engineers Association (\$55,000): Accounts under \$109,000—55,000.
- Grants for Intervenor Funding (\$246,710): Accounts under \$109,000—246,710.
- Less: Recoveries from Other Ministries (\$123,355): Natural Resources, 123,355.
- Grants for Coal Tar Site Investigation (\$122,656): Accounts under \$109,000-122,656.
- Grants for Pesticides Research (\$385,822): University of Guelph, 293,964; Accounts under \$109,000-91,858.

Grants for Compensation Payments under Part IX the *Environmental Protection Act* (\$62,571): Accounts under \$109,000—62,571.

	MINISTRY OF THE ENVIRONMENT — Concluded
	Grant to the Regional Municipality of Haldimand-Norfolk (\$1,992,482): Haldimand-Norfolk, 1,900,000; Accounts under \$109,000—92,482.
	Grant for the Niagara Escarpment (\$2,500,000): The Ontario Heritage Foundation, 2,500,000.
	Grant to the City of Hamilton Waterfront/Capital (\$7,500,000): City of Hamilton, 7,500,000.
	Grant to the Regional Municipality of Waterloo (\$6,400,000): Regional Municipality of Waterloo, 6,400,000.
	Grant to the Township of Woolrich (\$484,294): Township of Woolrich, 484,294.
	Transfer Payments-Ontario Waste Management Corporation, 13,300,000.
Tota	I Other Payments
	Statutory (\$51,311)
	Minister's Salary (\$31,749)
Hon	. R. Grier
	Parliamentary Assistant's Salary (\$19,562)
L. O I. Ma	'Connor       April 1, 1991 to March 31, 1992       9,808         athyssen       April 3, 1991 to March 31, 1992       9,754

# Summary of Expenditure

Total Expenditure, Ministry of the Environment		\$710,547,396
Statutory		710,496,085 51,311
Other Payments	523,776,716	
Travelling Expenses	4,513,156	
Employee Benefits	27,607,536	
Salaries and Wages	154,598,677	
Voted		

# 120

.

# MINISTRY OF FINANCIAL INSTITUTIONS

#### Hon. Brian Charlton, Minister

# DETAILS OF EXPENDITURE

Voted

#### Salaries and Wages (\$35,309,357)

Temporary Help Services (\$1,334,636):

CDI Temporary Services Ltd., 51,548; DGS Personnel, 63,307; Linda Kaye and Assoc. Ltd., 152,610; Management Board, 103,895; Manpower Temporary Services Ltd., 49,020; Pinstripe Personnel Inc., 167,378; Templus, 55,241; Accounts under \$44,000—691,637.

Payments to Other Ministries (\$1,385,055):

Attorney General, 120,876; Consumer and Commercial Relations, 256,198; Correctional Services, 82,422; Housing, 80,856; Industry, Trade and Technology, 90,276; Skills Development, 115,184; Tourism and Recreation, 135,199; Treasury and Economics, 77,222; Accounts under \$44,000—426,822.

Less: Recoveries from Other Ministries (\$530,226):

Consumer and Commercial Relations, 89,779; Industry, Trade and Technology, 85,173; Management Board, 137,221; Treasury and Economics, 56,227; Accounts under \$44,000—161,826.

Less: Recovery from Motor Vehicle Accident Claim Fund, 1,207,647.

### Employee Benefits (\$5,969,801)

- Payments for: Canada Pension Plan, 460,304; Group Life Insurance, 61,384; Long Term Income Protection, 255,403; Employer Health Tax, 670,971; Supplementary Health and Hospital Plan, 183,366; Dental Plan, 164,120; Public Service Pension Fund, 2,183,409; Unfunded Liability— Public Service Pension Fund, 729,282; Unemployment Insurance, 806,507.
- Other Benefits: Maternity Leave Allowances, 119,887; Attendance Gratuities, 32,285; Severance Pay, 144,638; Death Benefits, 15,980; Voluntary Exit Options, 14,675; Accounts under \$44,000-25,000.

Workers' Compensation Board, 4,303.

Payments to Other Ministries (\$400,030): Attorney General, 251,246; Accounts under \$44,000—148,784.

Less: Recoveries from Other Ministries (\$87,646): Accounts under \$44,000-87,646.

Less: Recovery from Motor Vehicle Accident Claim Fund, 214,097.

#### Travelling Expenses (\$575,844)

Hon. B. Charlton, 2,126; S. Owens, 1,931; C. Kang, 9,085; R.A. Simpson, 2,092; R.C. Andrews, 8,460;
 B. Cass, 10,404; B. Eprile, 11,301; P. Hughes, 12,009; G. Jones, 12,560; P. Seguin, 10,262; D.E.
 Stokes, 12,242; W. Vasiliou, 9,773; L.M. Waite, 9,101; D.H. Wrong, 10,265; Accounts under \$8,000-454,233.

# **MINISTRY OF FINANCIAL INSTITUTIONS — Continued**

## Other Payments (\$21,443,358)

Materials, Supplies, etc. (\$21,339,028):

Advocate Placement Ltd., 80,288; Amanda Graphics, 56,192; Ansco Systems Consultants Inc., 119,860; Armstrong and Davison, 82,560; Babbco Office Services Ltd., 100,068; Bassel. Sullivan and Leake, 63,122; Bell Canada, 233,382; Bellmore and Moore, 105,181; Benson, Percival, Brown and Walsh, 98,218; Borden and Elliot, 312,508; Businessland, 223,534; Cadillac Fairview Corp., 46,666; Cognos Inc., 92,475; Compugen System, 454,516; John A. Connidis, 55,000; Coopers and Lybrand Consulting Group, 263,880; Computer Science Corporation Index. 290,964; Dashtech Inc., 71,682; Day Gro Corp., 155,989; Davies, Ward and Beck, 363,688; Deloitte and Touche, 166,736; Dominion Furniture Rental, 105,062; Dominion of Canada General, 45,835; Donaldson, Donaldson, Greenaway, 53,313; Dory Electric Ltd., 58,361; Eckler Partner Ltd., 104,060; Entré Computer Centre, 117,302; Ernst and Young, 343,781: Philp Evans, 80,405: Execway Construction, 81,938: Genest Murray, Desbrisaylamek, 69,026; David Gibson, 114,820; Gilbertson, Davis, Herceg, 46,059; Goodman and Goodman, 45,447; Grand and Toy Ltd., 51,270; Granx Inc., 95,212; Hale MacEwen and Assoc., 60,298; Hamilton Computer Sales and Rentals, 105,632; Heenan Blaikie, 160,254; Hinds Brian and Assoc. Ltd., 139,519; Hogan and Hartson, 87,790; Hutchinson Smiley Ltd., 69,838; IBM Canada Ltd., 413,183; Infonet Media, 52,920; Inter-City Papers Ltd., 48,541; John J. Drury, 79,451; Knoll North America Corp., 205,092; Kodak Canada Inc, 74,670; Lawson McGrenere Wesley Jarvis and Rose, 58,069; LGS Group Inc., 78,000; Lindquist, Avey, MacDonald, 44,770; Lockwood and Assoc., 280,690; Lockwood, Bellmore and Moore, 102,466; McCarthy Tetrault,63,439; McKeon, Poss, Halfnight and Corey, 86,423; Members of Agencies, Boards and Commissions, 554,716; Memorex Telex Inc., 206,331; Ministries: Attorney General, 2,730,717; Consumer and Commercial Relations, 923,789; Government Services, 2,278,662; Management Board, 180,449; Modular Telephone Interface Ltd., 66,914; Murray Weppler Communications, 163,310; Osler, Hoskin, Harcourt, 72.331: Peat Marwick Thorne, 2,485,669; Price Waterhouse, 310,323; Print Three, 68,652; Records + Information Management Services Inc., 93,715; Savin Canada Inc., 77,058; Sills, Madorin, Snyder, Carere, Lackenbauer and Hertzberger, 50,463; Smith, Lyons, Torrance, Stevenson, 51,146; Starsys Consulting Services, 48,647; Stikeman, Elliott, 66,796; Telecommunications Terminal Inc., 124,931; Tory Tory DesLauriers and Binnington, 91,532; Vancity Enterprises Ltd., 119,394; Walker Ellis and Pezzack, 181,179; Bill Weafer, 99,442; Weaver Simmons, 86,276; William Mercer Ltd., 2,095,300; Xerox Canada Ltd., 59,878; ZR Management Systems Inc., 58,000; Accounts under \$44,000-2,564,769.

Less: Recovery from Motor Vehicle Accident Claim Fund, 1,630,806.

Grants, Subsidies, etc. (\$104,330):

Grants to Non-Profit Institutions (\$38,000): Accounts under \$109,000—38,000.

Grants to Other Government Bodies (\$66,330): Accounts under \$109,000—66,330.

#### Statutory (\$42,826)

#### Minister's Salary (\$33,018)

#### Parliamentary Assistant's Salary (\$9,808)

Stephen Owens	. August 16, 1991 to March 31, 1992	6,135
Wayne Lessard	. April 1, 1991 to August 15, 1991	3,673

# PUBLIC ACCOUNTS, 1991-92

# MINISTRY OF FINANCIAL INSTITUTIONS — Concluded

# **Summary of Expenditure**

Voto

Employee Benefits         5,969,801           Travelling Expenses         575,844           Other Payments         21,443,358           63,298,360         63,298,360	Total Expenditure, Ministry of Financial Institutions		\$63,341,186
Employee Benefits         5,969,801           Travelling Expenses         575,844	Statutory		63,298,360 42,826
Employee Benefits         5,969,801           Travelling Expenses         575,844	Other Payments	21,443,358	
Employee Benefits	Travelling Expenses	575,844	
Salaries and Wages	Employee Benefits	5,969,801	
	Salaries and Wages	35,309,357	



# OFFICE OF FRANCOPHONE AFFAIRS

Hon. Gilles Pouliot, Minister

# **DETAILS OF EXPENDITURE**

Voted

# Salaries and Wages (\$1,675,360)

Temporary Help Services (\$2,233): Accounts under \$44,000-2,233.

Payments to Other Ministries (\$48,714): Industry, Trade and Technology, 48,714.

Less: Recoveries from Other Ministries (\$39,678): Accounts under \$44,000—39,678.

## **Employee Benefits (\$265,346)**

Payments for: Public Service Pension Fund, 116,180; Accounts under \$44,000-141,252.

Other Benefits: Accounts under \$44,000-5,600.

Payments to Other Ministries (\$9,456): Accounts under \$44,000—9,456.

Less: Recoveries from Other Ministries (\$7,142): Accounts under \$44,000-7,142.

#### Travelling Expenses (\$50,890)

R. Beauregard, 9,465; Accounts under \$8,000-41,425.

# Other Payments (\$2,071,212)

Materials, Supplies, etc. (\$1,031,712):

Media Buying Services Ltd., 73,893; Ministries: Culture and Communications, 50,533; Government Services, 49,278; 50 Carleton and Associates, 538,848; Accounts under \$44,000-320,619.

Less: Recoveries from Other Ministries (\$1,459): Accounts under \$44,000—1,459.

Grants, Subsidies, etc. (\$1,039,500): Other (\$1,239,500): Accounts under \$109,000—1,239,500.

# **PUBLIC ACCOUNTS, 1991-92**

OFFICE OF FRANCOPHONE AFFAIRS — Concluded			
Less: Recoveries from Other Ministries (\$200,000): Ontario Women's Directorate, 200,000.			
Total Other Payments			
Statutory (\$Nil)			
Minister's Salary (\$Nil)			
Hon. Gilles Pouliot April 1, 1991 to March 31, 1992 Nil			
Parliamentary Assistant's Salary (\$Nil)			
Gilles Bisson April 1, 1991 to March 31, 1992 Nil			

# Summary of Expenditure

# Voted

Т

\$4.062.808
2,071,212
50,890
265,346
1,675,360

# MINISTRY OF GOVERNMENT SERVICES

Hon. Fred Wilson, Minister Hon. Shirley Coppen, Minister Hon. Frances Lankin, Minister

# DETAILS OF EXPENDITURE

Voted

# Salaries and Wages (\$133,244,733)

Temporary Help Services (\$3,204,126):

DGS Group, 86,824; Help Unlimited—Division of 64179 Ontario Ltd., 67,887; Management Board, 1,425,195; Manpower Temporary Services, 138,890; Office Automation Word Processing Personnel and Consultants, 174,082; P.J. Ward Associates, 96,800; TES Contract Services, 50,524; Accounts under \$44,000—1,163,924.

#### Employee Benefits (\$25,821,574)

Payments for: Canada Pension Plan, 1,942,144; Group Life Insurance, 258,407; Long Term Income Protection, 1,208,177; Employer Health Tax, 2,546,317; Supplementary Health and Hospital Plan, 1,057,880; Dental Plan, 884,976; Public Service Pension Fund, 8,566,801; Unfunded Liability— Public Service Pension Fund, 3,130,413; Unemployment Insurance, 3,602,171; Accounts under \$44,000—139,581.

Other Benefits: Maternity Leave Allowances, 204,961; Attendance Gratuities, 79,280; Severance Pay, 1,026,849; Death Benefits, 38,826; Voluntary Exit Options, 53,535.

Workers' Compensation Board, 905,148.

Payments to Other Ministries (\$180,724): Accounts under \$44,000-180,724.

Less: Recoveries from Other Ministries (\$4,616): Accounts under \$44,000—4,616.

#### Travelling Expenses (\$2,807,127)

Hon. F.F. Wilson, 1,262; D.P. Caplice, 3,877; V.A. Gibbons, 4,033; R. Allard, 10,868; B. Anderson, 17,010; A. Arlette, 8,387; J.D. Bedford, 8,719; B. Bellinger, 9,938; R. Bergman, 11,696; D. Campbell, 8,051; C.J. Cannon, 11,991; P. Carrozzi, 10,232; D. Chadha, 9,428; J. Clarke, 16,018; W.D. Cormack, 15,449; V.A. D'Agostino, 8,947; J.C. Disher, 16,653; G. Doyle, 20,310; W. Durham, 13,029; J. Dwyre, 10,219; S. File, 10,612; A.J. Fingernagel, 10,267; R. Foster, 10,356; J. Fulton, 8,002; J. Gauthier, 11,846; A. Gibson, 14,422; R.M. Gotts, 8,146; T.G. Gray, 17,911; W.S. Gray, 10,454; N. Guillemette, 15,189; D. Hibbert, 8,792; T. Hiiback, 8,020; V. Hrdlicka, 18,255; P. Hui, 8,825; W. Kembel, 8,329; D. Kobelka, 11,108; L. Kornas, 17,008; M.M. Krajan, 28,966; H. Kranz, 12,024; M. Krapez, 23,397; W. Kuenzig, 10,002; R.J. Kwok, 10,487; D. Lackovic, 12,852; G. Laivenieks, 12,108; B. Lawrence, 17,376; H. Li, 12,085; G. Lohasz, 17,827; W. MacNeil, 18,203; G.E. Martin, 9,401; J. Matheson, 10,227; D. McChesnie, 13,105; J.M. McGinnis, 8,121; W.H. McLean, 10,962; S. Morris, 9,637; N. Nenoff, 8,461; W.F. Nicholson, 11,557; R.J. Noel, 11,928; E. Olson, 10,655; L. Quan, 14,144; S. Rocca, 8,234; D.L. Sanna, 13,106; D.J. Saunders, 10,847; R.H. Schatz, 11,635; J. Smith, 10,153; W. Sobiski, 8,772; G.R. Spring, 13,101; J. Squissato, 10,238; J.S. Stasiuk, 8,719; B. Tirry, 8,352; J. Vennes, 13,895; F. Watt, 12,093; C. Westerback, 15,723; W.R. Wills, 9,377; Accounts under \$8000-1,945,698.

#### Other Payments (\$617,139,714)

Materials, Supplies, etc., (\$803,167,034):

A.K. Contracting Ltd., 199,793; A.A.F. Canada, 121,475; A.C.C. Encon Inc., 51,654; A-1 General Construction, 90,762; Aalcor Corporation, 163,286; Aarmic Investments Ltd., 60,050; Abelson Siding, 109,740; Abso Blue Prints Ltd., 82,953; Academy Construction Co., 59,215; Accurex Inc., 75,001; Ace Contracting of Sudbury Ltd., 149,177; Ackridge Construction Ltd., 63,995; Acme Building and Construction, 1,686,419; Action Air Conditioning and Refrigeration Inc., 66,729; Active Building Maintenance Ltd., 453,570; Adco Elevator Service Ltd., 99,016; Addiscott Investments Ltd., 1,151,867; Adler Moving Systems, 82,453; Advanced Knowledge Innovations Inc., 80.627; Advance Service, 85.698; AECL Research, 515.904; Ainsworth Electric Co. Ltd., 406,357; Al's Natural Gas and Heating, 78,458; Aladdin Electric Ltd., 44,021; Addershot Landscape, 168,381; Aldgate Construction, 364,888; Alfa Contracting, 70,012; Alger Press Ltd., 67,463; Algoma Central Properties Inc., 213,444; Allandle Construction Ltd., 292,898; H. Allaire and Sons Co. Ltd., 74,793; Allen and Sons Construction, 114,948; Allite Electrical Contracting, 63,000; Allseating Corporation, 524,556; Alpine Janitorial, 106,131; Alta Surity Company, 54,009; Alta Surity Company, Re: Jesco Inc., 45,090; Altoba Development Ltd., 680,116; Altone Investment Limited, 115,729; Alcumicor Ltd., 625,960; Aluminium Home Improvements, 80,888; Richard Altvater and Sons Ltd., 133,080; Amdahl Ltd., 757,855; Amherst Roofing and Sheetmetal, 182,462; AMJ Campbell Van Lines, 89,915; R.V. Anderson Associates, Ltd., 44,988; H.H. Angus and Association Ltd., 48,987; Annmor Building Maintenance Inc., 310,886; Anson Limited Partnership, 116,298; Antares Electronics Inc., 323,409; Anthes Universal Limited, 129,058; Antrim Mechanical Ltd., 991,948; Frank Anzil, 44,774; Aon Inc., 329,937; Apple Fence Inc., 124,743; APV Canada Inc., 60,129; W. Argue, J.F. O'Brien, P.J. Wright, 292,755; Argos Carpet, 76,368; Ariss Construction Inc., 170,981; Artistic Stationery Co. Ltd., 96,253; Asco Construction Ltd., 59,170; Asgo Management Ltd., 228,257; Ashburnham Holdings Ltd., 44,966; Aston-Tate Corp., 100,909; Associated Paving Co., 88,651; Atlantic Packaging Co., 45,775; Atlantis Development Limited, 84,297; Atlantis Real Estate, 1,788,587; Atlantis-Bowgada Holdings Ltd., 283,553; Atlas Engineering and Machine Co., 89.004; Avery Label Systems Inc., 68.050; Avila Investments Ltd., 172,986; Avro Management Ltd., 1,323,361; Axion Development Corporation Ltd., 560,158;

B and B Painting, 164,645; B and H Paper Products Inc., 363,786; B and W Bingley Steel Works, A Division of 140952 Canada Inc., 117,034; BEST Construction of Sudbury Ltd., 267,593; B.G. Realty, 110,103; B.G.S. Systems Inc., 80,103; B.J.B. Letterio Queen's Council in Trust, 538,081; B.W.K. Construction, 192,077; Babbco Office Services Ltd., 191,207; Bach-McDougall Engineers and Contractors Ltd., 177,578; Bacon Engineering Ltd., 144,130; Badenhurst Properties Ltd., 90,265; Baka Communications Inc., 117,829; Balaji Apartments Ltd., 291.825; R.J. Ball Electric, 446.526; Ballintra Construction Ltd., 55.327; J.T. Bangs Construction Ltd., 76,655; Ken Bangma Construction Co. Ltd., 108,038; Bank of Montreal Leasing, 289,012; Bar Ron Heating and Air, 87,299; Barber-Coleman of Canada Ltd., 707,171; Barber-Ellis Fine Papers, 112,474; Bardis Enterprises Ltd., 77,109; Barne Builders, 1,283,855; Barnes Security Services Ltd., 65,697; Baron Looseleaf and Office Products, 79,945; G.H. Barr and Associates, 52,668; Barrington Rockwood Investment Corp., 119,873; Barrydowne Investments Ltd., 58,466; Bay City Contractors, 535,172; Bay Holdings c/o Regent Property Management Ltd., 49,569; Bay Street Atria Ltd., 5,484,540; Bay-Tower Management Ltd., 50,314; Bayfield-Equitable Management Ltd., 482,943; Beagle Construction Inc., 246,415; K.J. Beamish Construction, 356,284; Bearss Grounds Maintenance, 88,035; Beez Construction Ltd., 140,944; Beirsdorf Canada Inc., 49,985; Belair Restoration (Ontario) Inc., 52,490; Belair Restoration (Ottawa) Inc., 76,692; Gerald P. Belanger Architect, 50,427; G.R. Belanger Enterprises Ltd., 1,020,811; Jean-Pierre Belanger, 67,578; Bell Canada, 322,265; Bell Information Systems, 108,112; Belle Bridge Developments Ltd. Century Place, 78,741; Belmont Property Management, 1,923,857; Bemar Construction Ltd., 1,439,367; Bentorswell Construction, 216,590; Benyei Associates, 66,649; Berol Canada Inc., 63,385; Bertram Bros. Construction Ltd., 166,180; Best Cleaning, 56,625; Beta and Associates Inc., 366,989; Beta-Tronic Industrial, 308,582; Better and Brighter Cleaning, 164,662; Bic Inc., 64,617; Biggs and Narciso Construction, 143,035; Binkley Lawn and Garden Care, 57,075; Black and McDonald

Limited, 523,049; Blake, Cassels and Greydon, 45,603; Bluewater Industrial and Commercial Roofing Ltd., 50,037; BMC Software Inc., 146,965; Board of Education, 77,294; Bodeen Construction Ltd., 59,075; Boman Construction, 49,867; Bono General Construction Ltd., 792,683; Boole and Babbage Inc., 92,914; Borins and Associates Property Management Ltd., 129,433; Bowder's Information, 137,190; Bowgada Holdings Limited c/o Atlantis Real Estate Corp., 2,033,313; Bowling Alley Holdings Ltd., 62,687; Boyd Group of Companies, 245,956; Bradleigh Construction Limited, 108,551; Bradsil Ltd., 16,610,040; Bramalea Ltd., 105,827; Brampton Building Cleaning, 102,314; Brandon Electrical and Mechanical Inc., 61,283; Bray Motors Ltd., 74,849; Bromac Construction and Engineering Ltd., 348,129; Brown and Collett Ltd., 260,633; Brown and Huston Ltd., 127,632; Browning-Ferris Industries, 88,983; Bryant Engineering Inc., 150,157; R. Bryford Construction, 96,612; Builtron Ltd., 2,329,840; Burnsteads Electric Plumbing Ltd., 905,089; Burns International Security, 138,669; Bywayer Cumming and Assoc. Inc., 102,785;

C.E.R. Home Renovators, 73,470; CIBC Development Corp., 726,236; CIBC Leasing Limited, 240,106; C.T.G. Inc., 112,297; Commercial and Industrial Painters, 243,112; Cadillac Fairview Corp., 11,369,411; Callegari Construction Ltd., 66,755; Camanor Holdings Ltd., 246,190; Cambrian Alliance Protection Services, 71,466; Camdev Properties Inc., 88,245; Camphor Holdings Limited Re: 713114 Ont. Ltd., 560,761; Camrost Property Management Inc., 429,341; Canada Homes Inc., 75,633; Canada Post Corporation, 64,538; Canada Hydrant Services Ltd., 93,234; Canada Square Management Ltd., 3,670,248; Canada Trust Co., 11,474,088; Canada's Capital Building Services Ltd., 218,626; Canadian Corps of Commissionaries, 111,545; Canadian Asbestos Services Ltd., 185,356; Canadian Engineering and Contracting Ltd., 335,740; Canadian Escalator and Elevator Services Co. Ltd., 107,091; Canadian Exhaust Maintenance, 53,753; Canadian Home and Renovation, 784,492; Canadian Industrial Specialties Ontario Ltd., 47,283; Canadian Pacific, 2,250,379; Canadian Premier Property Investments, 759,500; Canadian Protection Services Ltd., 286,934; Canadian Technical Air Systems, 2,128,659; Canadian Technical Tape Ltd., 49,813; Canam Enterprises, 109,826; Canatana Consulting Ltd., 78,500; Canbuild Management Services, 122.672: Cancam Co-Ownership and Canada Life Assurance Co., 212.484: Canadle Corporation, 71,868; Canlands Development Corp., 55,298; Canpark Services Ltd., 1,101,187; Cantel Inc., 338,209; Car Park Management Services Ltd., 222,838; Carinci Burt Rogers Engineers, 117,241; Carlton Tower Ltd., 87,578; Carmen Contracting, 168,621; J. Carraro Contracting Ltd., 77,321; Carrier Canada Ltd. Hoffmyer Plumbing and Heating, 556,785; Carrier Canada Limited Western Region, 70,447; Cartareal Corporation N.V., 470,759; Carter Property Management Inc., 49,328; Stephen R. Carter Architect Inc., 48,000; Castlerigg Investments Ltd., 61,213; Catherine Holding Ltd. and Legoyeau Holdings Ltd., 141,373; Catholic Cemetaries, 132,505; Caves Mechanical Systems, 84,454; CCF Property Management Division Transactive, 185,771; Cecconi/Eppstadt/Simone Inc., 253,356; Cellnet Canada, 967,567; Cencourse Project Inc., 48,714; Central Airways Ltd., 1,192,732; Central Hospital Foundation, 58,410; Chamberlain Architecture Services Ltd., 78,900; Chamberlain Construction Services Ltd., 826,837; Champlain-Thickson Centre Corp., 606,295; Chas Contracting, 422,922; Cherrigold Ltd., 155,169; Chickadee Investments Ltd., 82,833; Antonio Ciccone Enterprises Inc., 82,148; Circle B. Builders Inc., 908,080; Citadel General Assurance Co., 380,997; Citipark, A Division of Citicom, 219,142; Citipol Security Services Inc., 580,538; City Centre Development Corp., 733,109; City Centre Management Inc., 246,136; City Cleaning Service, 485,552; Cities: Brampton, 4,400,000; Kitchener, 51,524; Stoney Creek, 231,064; Toronto, 798,998; Windsor, 44,754; Claridge Executive Centre, 70,840; John Clark Building Enterprises Ltd., 222,124; Clark Media Products, 59,705; Clow-Darling Ltd., 73,602; Co-operators General Insurance Co., 83,181; Coachlight Realty (1982) Ltd., 248,689; Cochrane Temiskaming Resource, 95,212; Code Properties Ltd., 119,043; Cogent Construction Inc., 301,091; Cognos Incorporated, 145,770; Cole, Sherman and Assoc., 243,792; College of Physicians and Surgeons, 687,666; College Park, 12,333,089; Colonnade Development Inc., 142,829; Comarc Architects Ltd., 162,651; Command Construction, 394,003; Commcorp Financial Services, 164,083; Commercial Cleaning Services, 75,236; Commercial Property, 200,774; Maria Commisso Cleaning, 47,651; Comp-Sci Environmental Inc., 90,000; Compu-Redi, 2,014,616; Compugen, 330,558; Computer Associates Canada

Ltd., 371.228; Compuware Corporation, 139,683; Comro Developments, 638,662; Comshare, 49,708; Comstock Canada, 103,792; Concorde Maintenance Ltd., 60,862; Concordia Management Company, 334,000; Confederation Life Insurance, 117,334; Confertech Canada Inc., 61,862; Congress Canada, 49,085; Consolidated Canadian, 571,978; Consortium Group Ltd., 285,869; Construction Control Group, 51,720; Cook Printing Canada Ltd., 130,039; Cooksville Interiors, 96,676; Cool Team Mechanical Inc., 1,667,234; Cooling Tower Maintenance Inc., 60,574; Cooper Corporation, 1,012,613; Coopers and Lybrand, 47,713; Cornwall Property Consultants, 62,214; Corporation of the Cities: Brantford, 126,244; Cambridge, 641,656; Kitchener, 70,344; Oshawa, 589,141; St. Thomas, 402,583; Stratford, 55,555; Sudbury, 51,789; Thunder Bay, 2,207,423; Welland, 165,429; Windsor, 242,433; Corporation of the Counties: Frontenac, 261,693; Grev, 481,456; Hastings, 205,838; Huron, 235,979; Lennox, 167,143; Northumberland, 92,001; Oxford, 303,935; Perth, 165,218; Peterborough, 1,934,445; United Counties of Stormont, Dundas and Glengarry, 345,686; Wellington, 499,380; Corporation of Towns: Gore Bay, 98,910; Kapuskasing, 194,027; Kenora, 211,183; Kingston, 76,108; New Liskeard, 138,869; Oakville, 51,293; Pickering, 1,324,088; Corp. of the Village of Tweed, 378,471; Corporate National, 2,814,465; Cosmopole Communications Inc., 52,801; Cote and Ryde Construction Ltd., 204,399; Cotswold Precision Co. Ltd., 93,857; Cottingham Place Properties Inc., 106,502; Cougar Electric Ltd., 162,520; Counsel Property Corporation, 739,408; Court House Block Inc., 405,145; Coventry Park of Niagara Ltd., 231,117; Covertite Eastern Ltd., 61,118; CP Express and Transport, 259,981; Crang and Boake/Cannon/Moffat, 3,876,338; Critchley Delean Trussler and Evans Architecture, 125,050; Crown Security Services, 257,002; Crowntek Business Centres Inc., 309,639; F.L. Cullen Plumbing, 63,932; Culligan Water Conditioning, 52,501; Culliton Brothers Ltd., 66,780; Cupido Construction Ltd., 56,938;

D and D Building Ltd., 44,875; DM and M Realty Ltd. and 3M Construction Ltd., 84,047; DRG Casson, 56,076; D.M. Wills Associates Ltd., 57,204; D.E. Carter Construction Ltd., 125,120; D.N. Mitra and Associates Inc., 60,300; D.T.R. Group Inc., 46,077; D and A Carter Property Management in Trust, 545,932; D'Arcy Sweeney Ltd., 73,351; D'Orazio Drain and Watermain Co., 593,474; Dacon Corporation Ltd., 190,312; Daily Commerical News Ltd., 84,229; Dakon Construction Ltd., 90,969; Dale Intermediaries Ltd., 126,394; Danhart Sheet Metal and Contractors Ltd., 247,300; Dante Gasparotto, 52,172; Dareff Developments Ltd., 665,991; Darling Court Development Inc., 329,982; Data Business Forms, 139,751; Data Integrity Inc., 501,280; Datafile Wrightline, 121,631; Datasphere Ltd., 51,349; John G. Davies, 52,105; Owen R. Davis and Co. Ltd. and Danske, 152,889; W.G. Danyliw, 60,025; Davis Webb and Schultz in Trust, 166,008; Davlaur Holdings Ltd., 157,449; DCR Realty Investments Ltd., 57,895; Decima Research Ltd., 66,000; Deeb-Wallans Corporation, 772,087; Del Office Products, 101,300; Dell Computer Corporation, 1,260,591; Dellaire's General Contracting, 69,870; Delmar Contracting Ltd., 1,821,799; Delta Trust Ltd., 150,965; Derry Business Centre Inc., 368,784; Des-Build Development Ltd., 119,994; Desmarais and Frere Ltd., 45,114; Devere Holdings Ltd., 346,801; Dewar Electric, 179,855; Joe Dicarmine, 68,190; Digital Equipment of Canada, 1,149,555; Dilog Computer Products Canada, 90,227; Dirt Busters Carpet Cleaning and Janitorial Services, 110,823; Dixon Ticonderoga Co., 56,603; DMR Group Inc., 227,254; Doane Raymond Pannell, 83,797; Dodge Developments Ltd., 78,355; John E. Dodge Holdings Ltd., 70,781; Dominik Thompson Mallette, 46,950; Dominion Blueline Inc., 108,794; Dominion Soil Investigation, 126,443; Don James and Sons Sand Gravel, 74,978; R.G. Donaldson, 55,797; Doncliffe Construction Ltd., 129,323; H.R. Doorendamp Const. Ltd., 321,810; Double 'M and M' Inc., 271,017; Douro Roofing and Sheet Metal, 167,362; Dover Corp. Canada Ltd., 808,770; Dover Elevator Co., 79,446; Dover Mechanical, 44,969; Drexler Construction Ltd., 137,828; Drivers Jonas (Canada) Ltd., 396,719; Murray Duff Enterprises Ltd., 66,441; Dufferin Cartage and Warehousing, 119,867; Dufferin Construction Company, 960,925; Dun and Bradstreet Software SVC, 325,666; Dundee Restorations, 253,294; Dundas/Edward Centre Inc., 3,216,880; Dunken Builders, 67,244; Dunlop Farrow Inc. Architects, 5,773,289; Dyche MacDonald Day Inc., 52,235; Dyna-Build Construction Inc., 146,811; Dynamic Data Ltd. Computer Systems, 1,047,355;

- E.M. Electrical Services Ltd., 160,200; E.G.M. Cape and Company Ltd., 11,696,050; E.S. Fox Ltd., 84,563; East Hill Construction, 77,877; Edgecombe Group Inc. Re: Playfair Development Ltd., 144,924; Edifax Development Co. Ltd., 434,644; Edward and Jasna Brooks, 46,291; Edwards, 246,913; Effort Trust Company, 191,295; Eldomar Investments Ltd., 331,383; Eldon Industries of Canada Inc., 222,074; Elia Investments (Hamilton) Ltd., 65,770; David Ellis, 98,406; Ellis-Don Construction Ltd., 48,776,014; Ensign Security Services Ltd., 66,137; Enterprise Network Group, 98,426; Enterprise Property Group, 1,709,693; Entré Computer Centre, 65,594; Equity Management, 247,909; Ericsson G.E. Communications, 244,289; Erika Cleaning Service Co. Ltd., 111,030; Erno Manufacturing Co. Ltd., 84,916; Ernst and Young, 212,920; Esselte Pendaflex Canada, 850,597; Esso Petroleum Canada, 45,319; Estate of Elsie Hannah McKay, 18,122,778; Estate of Walter Dziekan, 55,181; Eugene Merikallio, 81,217; Etobicoke Hydro, 1,160,523; Everest Computer System Inc., 63,380; Exeter Roofing and Sheet Metal Co. Ltd., 274,155;
- FHR Construction Ltd., 66,789; Fab-Air Metal Industries Ltd., 99,516; Fabian Engineering Ltd., 45,000; Fairlie Investments Corp., 48,739; Fairview Building Services, 70,608; Falom Incorporated, 124,103; Family and Children's Services of Renfrew County, 72,472; FEL Consultants Ltd., 126,577; Ferdom Construction, 78,013; Ferrowall Sales Ltd., 91,800; Field Aviation East Ltd., 116,945; Ron Field and Son Electric Ltd., 46,894; Fin-Par Enterprises Inc., 197,246; Finelli Contracting Ltd., 64,128; Finspan Construction Ltd., 2,843,149; Firm Associates Consulting Engineering, 56,273; First Base Computer, 62,364; First Choice Building Maintenance, 65,560; First Phase Civic Square Ltd., 97,675; Fisher and Glaister Architects, 201,949; Fleming and Smith Ltd. in Trust, 328,013; Folding Wall Systems, 212,327; Formworks Architect, 170,287; Fort Frances and District Association for the Mentally Retarded, 57,458; Foster Plumbing and Heating, 53,842; Fourth Phase Civic Square Ltd., 235,827; Frasers Clothes Shop Holdings, 81,315; R.A. Free and Associates Inc., 63,509; Bert French and Son Ltd., 2,980,295; Future-Tec Electrical Contractors Inc., 422,594;
- G and B Mahony Investment Ltd., 71,168; G and P Welding and Iron Works, 70,312; GSA Consulting Group Inc., 68,916; G.B. Catering Ltd., 94,043; G.H. Communications Ontario Ltd., 137,601; G.J. Gray and Sons Company Ltd., 68,140; G.V.S. Sheet Metal, 49,759; Gabby Properties Inc., 46,730; Gagro Construction, 60,178; Gal Power Systems Inc., 83,188; Gall Construction Ltd., 74,359; Gallagher's Data Supplies, 64,177; Gamen Paving and Contracting, 128,125; Garden State Holdings Ltd., 179,200; Garritano Bros. Ltd., 90,318; Garvey Construction Ltd., 157,809; GC Data Inc., 196,427; Gencare Services Ltd., 102,918; General Leaseholds Ltd., 2,501,633; George Wimpey Canada Ltd., 560,736; Georgian Heavy Equipment, 102,233; Giffels Associates Ltd., 182,053; F. Girard General Construction, 146,611; Glaser Custom Homes, 86,801; Glazier Electric, 194,424; Glenn Carter and Son Electrical, 72,272; Glenn Crain, David James, 62,176; Glentoran Mechanical, 47,153; Global Upholstery Company Ltd., 73,515; Globe Realty Management Ltd., 52,694; Glover Hill Inc., 428,991; Goal Systems International Inc., 129,611; Goetz Properties (Guelph) Ltd., 68,010; Golden Gate Holdings, 157,150; Golder Associates (Eastern Canada) Ltd., 61,066; Golfside Construction, 330,664; Goodfellow Construction, 1,399,759; Gore Building Ltd., 74,446; Gorf Contracting (1982) Ltd., 722,584; Gough and Associates, 78,526; Gowan Plumbing and Heating, 81,774; Grand and Toy Ltd., 90,786; Grant Development Corporation, 585,458; Grawberg Roofing, 67,352; Great Lakes Construction, 140,745; Great-West Metal (1982) Ltd., 51,213; Green Forest Investments Ltd., 86,211; Greenside Construction Management Ltd., 773,102; Greer Galloway Architects, 50,989; Grey Friars Development Ltd., 1,907,656; H. Griffiths Co. Ltd., 56,327; Grinnell Fire Protection, 61,346; Gugula Smedley Mezzomo, 874,543; Guillevin International Inc., 110,825;
- H. and M. Cherney Realty, 60,328; H. and R. Developments, 5,384,481; H.I.R.A. Ltd., 231,198;
   H.N. Construction Ltd., 1,296,541; Halajian Associates Ltd., 72,588; Hallmark Hotels Ltd., 257,354; Hamilton Computer Sales and Rentals, 455,843; Hammerson Mississauga Inc., 2,140,654; Thomas N. Hammond and Associates, 422,433; Hannivan Homes Ltd., 108,485; Hanscomb Consultants Inc., 110,349; Harjo Management Services Canada Ltd., 85,837; Harry Lennard Architect Inc., 94,837; Harry Westerby Home, 46,562; Heidelberg Canada,

49,880; Hembruff and Dambrowitz Ltd., 286,139; Hermiston Properties Ltd., 272,947; Hi-Tec Security and Investigations, 57,418; Hidden Lanes Development Inc., 60,502; David Hill and Co. Ltd., 360,090; Hilre Investments Limited, 65,914; T.R. Hinan Contractors Inc., 509,933; Hitachi Data Systems, 1,426,042; Hobbs Lienert Partnership, 75,415; Holley Electric Ltd., 110,308; Hollinger Construction Ltd., 62,358; Homestead Building Enterprises, 68,896; Homestead Construction, 196,410; Honey Electric Limited, 49,437; Honeywell Ltd., 2,115,928; Horizon Construction, 182,386; Horizon Development, 155,645; Horizon General Contracting Inc., 805,879; Hudson's General Contracting, 44,739; Humber College of Applied Arts and Technology, 46,327; Hurdon Costruction Co. Ltd., 49,150; Alma Hurst Holdings Ltd., 162,323; Hutchinson Smiley Ltd., 200,742; Hydro Electric Commission of Borough of East York, 635,517; Hyndman Contracting, 96,425;

- I.C.I. Canada Inc., 2,254,682; I.D. Development, 122,117; I.T.S. Tabbing Sales Ltd., 97,528; IBi Group, 59,027; Incon Construction Ltd., 439,284; Indulex Realty Management Inc., 272,054; Info Pro., 214,001; Infobuild Inc., 54,724; Innova Envelope, 488,359; Insituform Central Ltd., 128,700; Integral Systems Inc., 1,778,036; Integrated Protection Inc., 151,367; Intelogic Trace Canada Inc., 77,290; Inter-City Papers Ltd., 1,508,226; Interior Design Collaborative, 190,700; Interior Design Group, 1,888,455; International Business, 10,839,501; International Business Forms C., 76,496; Interpaving Ltd., 178,765; Ivan and Company, 100,567; Ivanhoe Inc., 232,934;
- J. and D. Systems Inc., 244,675; J. and J. Construction, 110,383; J. and J. Contracting Ltd., 88,870; J.D.S. Investments Ltd., 1,110,342; J.G. Cleaning Ltd., 54,138; J.G. Fitzgerald and Sons Ltd., 253,422; J.M.R. Electric Ltd., 523,223; J.N. Construction Ltd., 102,733; J.S.M. Corporation (Ontario) Ltd., 536,701; J.P.C. Wrecking Ltd., 134,478; J.G. Transportation, 570,051; David W. Jackson, 50,236; Jackson and Kroetsch, 619,252; Jasam Janitorial Ltd., 210,780; JDS (Sudbury) Ltd. and Canapen (Sudbury) Ltd., 101,655; Jedd Jones Architect Ltd., 55,523; Jeff G. Perry, Architect, 63,454; Kenneth E. Jenkins, 48,996; Jensen Building Ltd., 56,286; Rolf Jensen and Associates Ltd., 47,000; Jesuit Fathers of Upper Canada, Holdings Corporation, 281,818; JK Technical Services, 53,207; Johanns Graphics Ltd., 110,903; John Deyell Ltd., 119,844; Johnson and Higgins Willis Faber, 893,577; Johnson Controls Ltd., 1,752,127; Johnson's Painting, 57,670; Bryn Jones Management Ltd., 59,816; M.F. Jones Acousitics, 46,653; Tom Jones and Sons Ltd., 290,119; Tom Jones Construction Inc., 7,562,059; Frank Jonkman and Sons Ltd., 254,973; Jopal Group Inc., 130,518; Jordache Construction Services, 203,030; Jordan Construction Management Ltd., 586,812; Joseph Albanese Ltd., 117,567; W. Justein Holdings, 131,599;
- K.W. Paving (1986) Ltd., 46,289; K-Contracts and Commerce, 93,042; Kaneff Properties Ltd., 90,844; Kara Consultants Inc. Engineers and Contractors, 457,390; Keefe Bros. Carpet Ltd., 435,254; Keewatin-Aski Ltd., 70,503; Keith's Plumbing and Heating Inc., 140,480; Kellough Pestl Associates Inc., 82,490; Geo A. Kelson Company Ltd., 3,517,751; Kemp Bay Development Ltd., 80,525; Kemp Holdings Ltd., 53,380; James Kemp Construction Ltd., 82,547; Kemptville Hydro, 186,101; Kennaway Contractors Inc., 118,254; Geo A. Kennedy and Son, 47,742; Kenora Municipal Telephone System, 116,055; Kerob Contracting Inc., 58,603; Kester Electric Supply Inc., 69,240; Key Project Services, 71,238; Key-Tech Data Services Ltd., 297,379; W.R. Key Ltd., 159,655; Kimar Roofing and Sheet, 59,662; Kinross Building Group Ltd., 45,533; Kirakos Kirakou and Thomas, 675,000; Kirkland Partnership Inc., 48,738; Klajnerman Contracting Corp., 121,544; Klaus P. Duda, 45,925; Kleinfeld Mychajlowycz Architects, 99,738; Kleinfeldt Consultants Ltd., 161,689; Knoll North America Corp., 442,058; Kona Builders Ltd., 117,031; Kroma Management Ltd., 49,790; Krow Development Incorporated, 52,547; Krugarand Corporation, 139,000; Walter Kuch and John K. Stephenson Architects, 86,066; Kudlak-Baird Ltd., 1,175,094; KVC Electric (1974) Ltd., 51,557;
- L.B. Project and Construction, 47,817; L.M.D. Contracting, 148,239; La Caisse Populaire De Kapuskasing, 155,008; La Danna Insulation, 201,839; La Rovere Construction Inc., 55,685; Lacelle Renovation Center, 59,587; A. Laffan Heating and Air, 71,238; Laing Property

Corporation, 65,438; Lakehead Roofing and Sheet Metal Co., 107,952; Lakeland Plumbing and Heating, 51,370; Lanca Contracting Ltd., 549,487; Landawn Shopping Centres Ltd., 57,701; Landis and Gyr Powers Ltd., 195,516; Landmark Holdings, 201,761; Landnorth, 183,287; Larry Erwin, 44,303; Laurentian University, 413,736; Law Society of Upper Canada, 49,829; Lawn John's, 47,589; Lea-Don Canada Ltd., 390,710; Learn Inc., 169,000; Leasametric Inc., 70,328; Leduc Electric, 98,549; Lee Mar Developments Ltd., 62,219; Legent, 177,298; Lehndorff Property Management Ltd., 2,152,499; Len Cole Ltd., 149,705; Les Renovations Daniel, 48,122; Lessor Limited, 49,248; Lew's Generator Services, 59,884; Linmac Inc., 102,305; Lintex Computer Group Inc., 69,389; Lipani Sodding, 74,176; Litemor Distributors (Eastern), 288,258; Loaring Group Ltd., 320,954; Logicline, 61,150; London Life Insurance Co., 62,097; Lone Tree Construction, 57,950; Lorne Properties, 118,708; Losani Homes Ltd. and Tommar, 1,549,102; Lucliff Company, 1,443,899; Luigi Bros. Paving Co. Ltd., 1,600,451; Lura Group, 70,983;

M.J.M. Enterprises (500) Inc., 123,279; M.N.T. Builders Ltd., 782,467; M.T.M. Restorations and Construction, 51,924; Macanric Limited, 104,060; Gordon A. MacEachern, 168,095; MacKinnon Courier Services, 159,440; MacLaim Construction Ltd., 129,847; Madeira Painters Ltd., 55,858; Mady Development Corporation, 74,097; Magus Construction Ltd., 734,220; Edward Makauskas Architect Inc., 196,301; David Maki Builders Ltd., 252,864; Mallette-Goring and Assoc. Ltd., 44,748; Manager Software Products, 77,495; Manninger Management Inc., 78,648; Manufacturer Finance Programs Ltd., 748,839; Maple Engineering and Construction Canada Ltd., 565,467; Maplegrove Building Specialties Ltd., 887,794; Marathon Realty Co. Ltd., 1,778,130; Mario Dalla Bona Construction, 75,446; Markborough Properties Inc., 103,886; Markham General Maintenance, 2,646,920; Marksall Signs Ltd., 74,449; Marlow Engineering Co. Ltd., 286,584; Jim Marmino, 55,250; Maron Land Development Inc., 818,902; Marowen Realty Ltd., 127,863; Marshall, Macklin, Monaghan Ltd., 149,684; C.L. Martin and Co. Ltd., 112,800; Martin Sprissler and Wm. A. Smith, 55,159; Martinway Contracting Ltd., 64,840; Marty's Enterprises Ltd., 55,460; V.K. Mason Construction Ltd., 359,336; Massicotte Bros. Construction Ltd., 174,395; Matthews Contracting Inc., 3,710,215; Maxwell Plumbing and Heating Co., 53,978; Mayer, Poulton and Associates, 45,849; McAdoo Group Inc., 128,771; McConnell, Maughan Ltd., 119,256; H.J. McFarland Construction Ltd., 104,376; Dave McKay Construction Ltd., 1,442,537; Alex McCoy Plumbing and Heating, 121,908; Andrew McKenzie Contracting, 78,781; P.C. McNeil Contracting, 89,513; Meadowland Flooring, 62,589; Meadowvale Security Guard Services, 87,793; Media Buying Services Ltd., 298,064; Mediplex Corporation, 57,497; Mela Investments, 142,214; Melloul-Blamey Construction, 176,321; Melvin David Carroll, 764,800; Memorex Telex, 89,425; Memphis-Kendall Inc., 61,949; Merit Holdings Corporation, 159,489; Merit Property Management Ltd., 76,536; Merrill Plumbing and Heating, 230,007; Metcalfe Realty Co. Ltd., 212,001; Meti Telecommunication, 202,925; Metro-East Corporate Centre, 52,318; Metro Gold Structures Ltd., 2,769,563; Metropolitan Maintenance, 392,246; Micro Age Computer Stores, 76,000; Middlesex Supply and Maintenance, 79,197; Mike Moore and Sons Construction Ltd., 77,077; Milner Graphics, 375,472; Minaki and Vermillion Investments Ltd., 104,525; Ministries: Agriculture and Food, 119,493; Attorney General, 1,271,861; Community and Social Services, 118,808; Consumer and Commercial Relations, 47,593; Correctional Services, 2,197,763; Culture and Communications, 87,695; Education, 249,669; Environment, 71,937; Health, 500,384; Management Board, 315,953; Northern Development and Mines, 46,551; Natural Resources, 4,212,208; Transportation, 455,503; Minitel Communications, 68,859; Minnesota Mining and Manufacturing, 89,443; Minuk Construction and Engineering Company, 418,291; Miskellys Electronics Inc., 56,049; Mission Press, 223,165; Mitamar Financial Limited, 48,589; Mitel Corporation, 110,369; Modern Building Cleaning Inc., 476,243; Modular Telephone Interface, 837,060; Moffat Construction (1990) Inc., 429,115; Moffat Kinoshita Associates Ltd., 98,185; Moffatt and White Construction, 379,577; Monarch Construction Ltd., 269,542; Montgomery Kone Elevator Co., 925,898; Montreal Trust, 111,660; Moon-Matz Ltd., 135,583; Mopal Construction Ltd., 115,162; Morehouse Construction Consult, 71,844; Moreland Properties Inc., 124,167; Morgan Construction, 768,886; W.S. Morgan Construction Ltd., 592,751; Morin Insulation and Roofing Ltd., 101,893; Morningview Properties Inc., 55,372; Morrison Financial Services, 55,381; Mort Pedersen Sheet Metal Co., 46,517; Mortlock

Construction, 260,579; Motorola Information Systems, 67,154; Mount-Batten Properties Ltd., 186,022; Multisource Systems, 126,522; Municipalities: Durham, 58,225; Haldimand-Norfolk, 985,192; Metro Toronto, 4,251,962; Sudbury, 898,680;

- NEC Canada, 57,806; N.P.S. Contractors, 105,811; Nadeco Ltd., 298,012; Nadine International Inc., 186,381; Reginald Nalezyty Architect, 176,822; National Bank Leasing Inc., 2,440,184; National Luggage Inc., 118,820; National Trust Company, 446,517; Nedco Ontario, 45,115; K.C. Nelson Holdings Ltd., 111,159; Nepean Protective Services, 62,366; Newman Construction, 859,650; Niagara Falls Hydro, 46,606; Nichols and Servos in Trust, 694,970; Nick Kladisand the Estate of Eric Ganos, 46,550; R.J. Nicol Construction (1975) Ltd., 2,047,422; Noble Scott Company Ltd., 390,936; Nor-West Elevator Co. Ltd., 79,100; Norpro Company, 62,616; Norr Partnership Ltd., 759,817; Nortex Roofing Ltd., 69,990; North American Protection, 100,320; North Bay Plaza Ltd., 213,721; North Halton Construction, 107,207; North Star Building, 46,708; North York Maintenance Ltd., 52,500; Northern Communication, 119,304; Northern Elevator Service Ltd., 206,734; Northern Engineering and Supply, 146,976; Northern Industrial Service, 53,538; Northern Maintenance, 46,830; Northland Construction and Sales Inc., 198,556; Northland Engineering Ltd., 44,671; Northpark Electrical, 59,833; Northshore Contracting, 79,034; Northward Development Corp., 167,339; Northwest Freehold Ltd., 87,350; Nottingham Management Ltd., 1,648,664; Nova Developments, 48,599; Nu Style Construction Company, 1,030,234; Nu-Net, 175,965; Nu-Park Contracting, 94,022; Numont Construction Ltd., 44,231; Nutemp Mechanical Systems Ltd., 168,684; NWD Diesel Power Ltd., 76,736;
- O. Ciccarelli and Son, 104,166; Oakland (E.L.) Management, 113,140; OBUS Forme Ltd., 93,181; Office Equipment Co. of Canada, 183,942; Office Specialty, 165,752; Offsite Records Systems Inc., 404,525; Ogilvie and Hogg Architects, 227,994; OGMA Consulting Group, 172,546; Old Colony Properties Inc. c/o The Effort Trust Co., 448,286; Old Humber Plumbing and Heating Co., 52,040; Oltronics Inc., 187,534; Olympia and York Developments, 1,617,572; Omers Realty Corporation, 162,430; On-Line Canada Inc., 49,115; Ontario Development Corp., 549,226; Ontario Hospital Association c/o Mrs. J. Meadows, 102,095; Ontario Hydro, 57,914; Ontario Institute for Studies in Education, 98,577; Ontario Paving Co. Ltd., 216,008; Opus Construction, 300,492; Ordex Development Ltd., 109,438; Oriac Construction Inc., 130,412; Orillia Drain Services, 77,086; Oshawa Centre Holdings, 198,968; Otis Canada Inc., 92,051; Ottavia Properties Ltd., 225,293; Owen Sound Professional Centre, 84,306; Oxford Centre, 66,899;
- P.J. Electric, 155,521; P.M.E. Contractors, 419,016; Pacific Building Maintenance, 2,574,928; Pacific Security Guard, 64,607; Pakfold Business Forms, 45,281; Pansophic Systems of Canada, 83,164; Panther Security, 91,528; Paragon Engineering Ltd., 137,851; Paragon Homes Ltd., 47,305; Paramet Corporation Ltd., 732,709; Paramet Property Management Ltd., 559,095; Park Home Property Management Ltd., 2,230,607; Parking Authority of City of Hamilton, 246,111; C.C. Parker Consultants Ltd., 168,504; Parnell Construction Corp., 65,997; Partak Limited, 1,856,497; PBK Engineering Ltd., 47,191; Peat Marwick Stevenson and Kellogg, 176,324; Peelcom Developments Inc., 240,094; Pellow Hopwell Pickersgill, 53,867; Pension Fund Realty Ltd., 58,151; Pentel Stationery of Canada Ltd., 179,511; Penton Construction Ltd. 'In Trust', 112,731; Perez Bramalea Ltd., 133,421; Perma-Printing, 68,062; Peter the Plumber, 48,189; Peterborough Paper Converters Inc., 153,625; Peterson Electric Co. Ltd., 51,968; Peto MacCallum Ltd., 94,499; Petro-Canada Products, 87,018; Pfaff Electric Ltd., 253,849; Phercon Computer Systems Inc., 182,763; PHH Homequity Inc., 1,360,416; Pickfords Records Management, 124,912; Pidutti Investment Corporation, 86,161; Pierre-Yves Demers, 72,252; Pinchin and Associates Ltd., 217,273; Pinkerton's of Canada Ltd., 261,947; Pino Drywall Construction, 587,924; Pitney-Bowes of Canada Ltd., 210,570; Plaingrove Construction Ltd., 77,446; Plan Mechanical Ltd., 881,257; Polysar Rubber Corp., 88,562; Postal Promotions Ltd., 60,828; Poxon Consulting Group Ltd., 95,943; Judy and John Prentice, 3,000,000; Presstown Investments Ltd., 63,520; Price Waterhouse Associates, 212,272; Prince Edward Creative, 103,039; Prism Data Services Ltd., 131,223; Pro-Space Storage Inc., 53,243; Proctor and Redfern Group, 47,946; Proctor and Redfern Group Ltd.,

956,472; Proens Ltd., 69,667; Pronto Reproductions, 48,155; Proplan Buildings Ltd., 214,326; Protocols Standards and Communications Inc., 155,120; Provincial Industrial Roofing, 792,238; Provincial Paper and Packaging, 81,412; Purolator Courier Ltd., 506,640;

- Quadsons Construction Ltd., 383,333; Quality Contracting Inc., 53,046; Quality Fabricating, 150,839; Quartex, 113,360; Quiller and Blake Advertising, 173,032; Quinte Aluminum Products, 185,986; Quinte Cliffe Leaseholds Inc., 50,585; Quinte Roofing Ltd., 82,513;
- R.B.M. Janitorial Service, 49,900; R.M.S. Leaseholds Ltd., 210,000; R.F. Real Estate Investments, 865.329: R. and K. Investments (Blenheim) Ltd., 121.224: Racco Industrial Roofing Ltd., 48,444; Receiver General for Canada-Auditor General Control Group, 143,962; Receiver General of Canada-National Film Board of Canada, 62,672; Reed Stenhouse Ltd., 114,746; Reff Inc., 3,731,351; Reg Martin and Sar-Gin, 101,646; Regal Property Management Inc., 228,338; Reichhold Limited, 65,362; Angus Reid Associates Inc., 48,000; Resource Learning Canada, 49,144; Rex Renovation Construction Ltd., 212,224; Ricardo Developments, 81,913; Richard and B.A. Ryan Ltd., 178,025; Richmond Burner Service Ltd., 107,501; Richmond Court Inc., 178,442; Rideau Centre, 172,543; Rison Construction and Eng. Ltd., 614,587; Ritchie Bolton Partnership Architects, 53,181; Riverside Acres Ltd., 249,377; Ron-Von Construction Ltd., 311,727; Robertson-Yates Corp. Ltd., 595,524; J.D. Robinson Construction, 398,754; Rockbrune Brothers Ltd., 48,100; Rockwell Building Services, 125,368; Roma Fence Ltd., 320,840; Romar Niagara Construction, 131,134; Ronalbin Inc., 137,032; Rondar Inc., 251,732; Rosewind Realty (In Trust), 177,160; Ross-Clair, 4,222,226; Rossdale Renovations Ltd., 115,796; Rossland Real Estate Ltd., 211,119; Roxton Contracting Co., 110,470; Roy Edward Johnson, 68,969; Royal LePage in Trust, 936,380; Royal Trust Co., 68,311; Royal Paving Ltd., 61,850; Rozcom Investments Ltd., 45,380; Rozema Construction Ltd., 168,108; Anna Rutgers Corp., 55,075; Rybka Smith and Ginsler Ltd., 152,022;
- S. and E. Mechanical, 92,762; S. and H. Construction (Kenora), 63,236; S. and S. Electrical Services, 48,919; S. and S. Restoration (1978) Inc., 389,810; SIG Mechanical Services Ltd., 88,569; SMR Marketing, 44,153; S.V. Promotion Consultants Inc., 238,496; S.L.B. Excavation Transport, 269,472; S. and H. Construction Ltd., 53,276; Sab Realty Limited, 66,448; Sabb Leasing Inc., 93,924; Sal Dan Developments Ltd., 142,867; Salpam Investments Ltd., 2,440,661; W.M. Salter and Associates Architects, 102,821; Samuel Sarick Anec Investments, 58,087; Samuel Sarick Ltd. Anec Investment, 2,479,074; Samuel Sokoloff, 164,492; Sanitary Maintenance System, 102,963; Sarnia Turf Services, 53,649; Sas Institute Inc., 135,537; Satellite Communication, 134,692; Guy Saumure and Sons Construction Ltd., 149,867; Savin Canada Inc., 197,114; R.F. Schweitzer and Sons, 60,971; Schindler Elevator Corp., 417,899; Scotpage Corporation Ltd., 66,446; Scott Computer Leasing Inc., 121,501; Scythes Inc., 109,837; Seaforth Building Group Ltd., 47,204; Second Phase Civic Square Ltd., 205,718; Select Equipment, 139,249; Select Properties Ltd., 628,502; Servicemaster of Chatham, 172,337; Sendex Environmental Corp., 59,288; Seven Arts Plumbing Ltd., 63,005; Shade O Matic Blind, 47,260; Shanda Construction Ltd., 220,181; Sheard Construction Ltd., 247,324; Sheldon Reproduction Centre, 59,829; Shell Canada Products Ltd., 135,831; Sherwood Windows Ltd., 124,521; Shipp Corporation Ltd., 1,135,168; Shore, Tilbe, Irwin Partners, 75,000; Short Ellis Partnership, 67,511; Siding Doctors Inc., 60,000; Sifton Properties Ltd., 444,557; Simeo Mparoutoglou and Vasiliki, 111,060; Sirlin and Giller Architects, 183,955; Skyline Elevator Inc., 181,760; Russell's Smart in Trust, 107,394; Smith and Anderson, 72,414; Snyder Furniture Ltd., 123,081; Solar Roofing Sheet Metal Ltd., 64,916; Solness Inc., 413,867; Sona Construction Ltd., 457,794; Soo Centre Ltd., 157,468; Southam Communications Ltd., 142,586; Speciaity Chemicals, 134,258; Spectrum Engineering Corp., 72,755; Joe Spina and Sons Enterprises, 65,260; Spoljarnich Construction, 315,916; SPR Developments, 121,033; M. Jerry and Norman C. Springer, 389,700; Sringer and Rosen, 61,311; St. Andrew's Place Sudbury, 165,143; St. Onge Construction, 60,132; Standard Electric (Toronto), 53,210; Stanley Mika Re: Sharbot Development Ltd., 63,653; Starbrite Maintenance, 85,641; State Contractors Inc., 80,454; State Developments Corp., 72,826; Steele Electric Inc., 124,106; Steelgate Security Products, 91,661; Steen Contractors Ltd., 81,599; Stefura, Nicholls, Yallowega, 162,477; R. Stein Construction, 61,403; Stephen Sura

(Canada) Ltd., 595,542; STM Systems Corp., 63,431; George Stone and Sons Ltd., 396,994; Stonehouse and Company, 83,813; Stoney Creek Hydro Commission, 590,314; Storage Technology of Canada Ltd., 235,722; Stren-Lewis, 369,039; Subterra Waterloo Inc., 44,646; Summit Security Co. Ltd., 78,797; Sun Flex of Canada, 76,246; Sun Life of Canada, 85,155; Sutherland-Schultz Ltd., 467,984; Systems Centre, 209,004;

- T. and S. Electric Ltd., 49,368; T.E.C. Leaseholds Ltd., 1,035,870; T.E.S. Contract Services. 87,401; T.M.D. Investments Ltd., 136,304; Tab Products of Canada Ltd., 123,021; Tanco Engineering Ltd., 62,165; Taugher Mechanical and Control, 114,333; Team Effort Services Ltd., 106.154; Tec Partners Ltd., 50.127; Teck Northern Roads Ltd., 60.345; Telecompute Business Centre, 44,000; Telesat Canada, 165,267; Tenex Data Corporation, 1,527,688; Teron Inc., 47.817: Terradyne Construction Ltd., 148,924; TMG Construction Co., 307,308; P. Thibault Construction, 49,162; Michael Thomas Construction, 721,177; Thompson Electric Seeley's Bay, 307,887; Thornton Centre Incorporated, 139,234; Tikal Construction, 66,696; Tillyard and Partners Inc., 534,815; Tiltran Services, 49,463; Time Trek Communications Inc., 412,379; Timeplex Canada Inc., 123,385; Timestone Corporation, 132,149; Tombe Construction Ltd., 192,932; Top Guards, 601,078; Top-Line Roofing and Sheet Ltd., 338,076; Topsail Island Developments Ltd., 118,682; Torkon Group, 55,347; Tormay Properties, 2,145,570; Toronto College Park Ltd., 401,917; Toronto District Heating Corporation, 2,394,475; Toronto Dominion Bank, 283,238; Toronto Mutual Life Insurance Co., 130,461; Toshiba of Canada Ltd., 202,793; TOSI Temporary Office Services, 75,111; Tossell and Caughill, 49,262; Total Power Ltd., 74,914; Totten Sims Hubicki Associates, 113,264; Tower B., 90,044; Town of Markham, 592,110; Townend Stefura Baleshta and Nicholls Architects, 529,764; Township of Brantford, 184,263; Townsend and Son Contracting, 50,029; Trane D'Arcy Sweeney Ltd., 679,232; Trans Power Utility Construction Inc., 244,661; Transition Group Inc., 66.008: Traugott Construction, 897,705: Trevor Harris Partnership Inc., 65.547; Tri-Can Contract Inc., 116,479; Tri-Modern Cleaning Services, 187,246; Triathlon Computer Leasing Inc., 4,689,199; Triathlon Vehicle Leasing, 610,108; Tricount Investments Ltd., 146,866; Trio Roofing Ltd., 176,809; Triple 'C' Exhaust Maintenance, 47,365; Trojan Security and Investigation Services Ltd., 45,643; Trow Consulting Engineers Ltd., 171,723; K.E. Trudeau Service Station, 59,205; Truscan Realty Ltd., 76,611; Tuckahoe Leasing, 948,629; Eric Turner and Associates, 57,717; A.J. Turk Limited in Trust, 119,756; Twigg Holdings Ltd. and Chetemere Investments Ltd., 760,959; Twin City Investments Co., 162,191; Twin Dolphin Technologies, 169,409; Tycho Electrical Ltd., 141,345; Tyglo Consultants Ltd., 65,280;
- Ucliff Company, 73,253; U.M.A. Resource Engineering, 106,797; UNA Power Heating and Air Conditioning Inc., 401,334; Unique Envelope Inc., 74,714; United Co-operatives of Ontario, 59,685; United Counties of Prescott and Russell, 196,592; Universal Granite System Inc., 285,884; University of Toronto Press, 538,607; Upper Canada Consultants, 50,022; Upper Canada Insurance Co., 55,432;
- Valley Water Supply, 171,792; Vanco Management Services, 101,652; Var Group Inc., 47,755; Veldare Investments Ltd., 303,329; Venneri Engineering Ltd., 312,698; Venpower Ltd., 135,371; C.A. Ventin Architect, 56,250; Vertech Corp., 90,714; Victoria Square (Barrie) Ltd., 52,674; Victoria University, 192,106; Victorian Order of Nurses, 161,713; Viking Rideau Corp., 1,139,719; Vince Strano in Trust, 109,488; Vincent Balsamo and Della, 148,905; Virg Hotel Ltd., 49,600; Visual Planning Corp., 127,544;
- WV Wallans Contracting Ltd., 63,520; Wackenhut of Canada Ltd., 319,539; Weir and Foulds in Trust, 170,585; Norman Wade Company Ltd., 66,428; Walker, Wright, Young Assoc. Ltd., 46,187; P.J. Ward Associates, 47,247; Ward Works, 47,441; Wasteco Sanitation, 48,573; Arthur L. Weaver Flooring Ltd., 83,160; Webcom Ltd., 520,146; John D. Weir and Associates Inc., 44,000; LRE Weismiller and James, 46,729; West Arthur Place Ltd., 147,409; Westbridge Systems Corp., 63,436; Westburne Electrical Supply, 381,271; Western Mechanical and Electric, 1,150,935; Westminister Mechanical, 116,437; Westminister Alarm and Signal, 158,819; Weston General Contractors Inc., 91,966; Westor Plumbing and Heating, 340,069; Westphalen Holdings Ltd., 86,372; Whitehall Construction Ltd., 282,259; Wieger De Jong

Construction, 49,510; Wickerns Consulting Services, 50,700; Wight Construction, 56,068; Richard-Wilcox Door Systems, 53,551; Wildav International Development Ltd., 566,112; Wildwood Estates, 827,294; Will-Farn Heating Co. Ltd., 119,943; Windsor Utilities, 258,371; R.E. Winter and Associates Ltd., 82,009; Wilson and Associates, 193,329; Wimpey Construction Ltd., 202,966; A.J. Wing and Sons Construction, 2,919,129; Doug Winter, 60,497; W.M.R. Walder Engineering Inc., 61,823; Woku Investments Ltd., 58,174; Wonnacott Construction Ltd., 69,704; Bob Wood Construction, 317,864; Woodright General Contracting, 87,093; Workers' Compensation Board, 194,345; World Exchange Plaza Inc., 61,615;

Xerox Canada Inc., 530,553;

- Y. and R. General Cleaning, 44,775; York Region Roman Catholic, 1,230,587; Allen M. Young, Architect, 134,133; D.K. Young Construction, 81,604; Yonge-Eglinton Building Ltd., 162,299; Yonge-Eglinton Centre-Management Services, 522,571; Yonge-Eglinton Centre-Canada Square Management Ltd., 674,972; Yongecaster Holdings Inc., 116,629; York Air Conditioning Ltd., 456,105; Donald K. Young Construction, 50,276; Roderick Young, 144,038; Young and Wright Architects, 77,984;
- Z Group, 316,303; Zainab, Pirbhai, Phyllis, Marks, 44,955; Thomas J. Zakos, 146,827; Zaporzan Plumbing and Heating, 54,259; Zaroukian Holdings Ltd., 174,988; P. and G. Zegouris Realty, 102,600; Zeidler Roberts Partnership, 75,000; Zentil Plumbing and Heating, 109,279; Zurich Centre, 6,847,315; Zurich Insurance Co., 217,845;
- 1st Forms Inc., 451,069; 3M Canada, 657,371; 4T Acres Landscaping, 57,225; 5 Fairview Mall Drive Ltd., 147,864; 10 Alcorn Ltd., 189,851; 65 St. Clair Investments Ltd., 191,280; 77 Bloor Street West, 75,300; 101 Mall Ltd., 203,963; 101 Bloor St. W. Ltd., 2,233,101; 111 Merton St., 101,516; 121 Kennedy Management, 139,760; 132 Second Street East Ltd., 113,400; 243 Hemlock Investments, 180,236; 450 Notre Dame Inc., 50,529; 470 Hensall Circle Inc., 109,280; 747 Queen Street Development Inc., 127,616; 890 Yonge Street Ltd., 49,946; 2265-2275 Midland Ltd., 119,953; 3209 Danforth Avenue Holdings, 81,667; 256392 Developments Ltd., 78,124; 286716 Ontario Ltd., 104,680; 355186 Ontario Ltd., 132,269; 356240 Ontario Ltd., 55,160; 377521 Ontario Ltd., 204,445; 477772 Ontario Ltd. and Claude, 58,492; 509186 Ontario Ltd., 77,217; 521971 Ontario Ltd., 360,125; 567302 Ontario Ltd., 167,109; 604842 Ontario Inc. and The Bank, 112,800; 638230 Ontario Ltd., 98,373; 658145 Ontario Ltd., 158,157; 675553 Ontario Ltd., 68,518; 702312 Ontario Inc., 254,193; 716652 Ontario Ltd., 54,360; 722688 Ontario Ltd., 102,230; 733135 Ontario Inc., 1,139,226; 740985 Ontario Ltd., 61,250; 786210 Ontario Ltd., 120,000; 791672 Ontario Inc., 46,983; 820689 Ontario Inc., 93,939; 823724 Ontario Ltd., 69,000; 837690 Ontario Ltd., 121,054; 837690 Ontario Ltd., 131,396; 954100 Ontario Inc., 66,654; Accounts under \$44,000-229,715,890.

Less: Recoveries from Ministries, Agencies and Others (\$232,427,726):

Agriculture and Food, 26,418,308; Office of the Assembly, 4,396,636; Attorney General, 25,229,918; Cabinet Office, 45,074; Citizenship, 1,072,090; Colleges and Universities, 66,399,996; Community and Social Services, 1,503,690; Consumer and Commercial Relations, 5,440,142; Correctional Services, 16,832,378; Education, 8,687,546; Energy, 1,903,385; Environment, 981,440; Financial Institutions, 118,225; Health, 1,275,839; Housing, 1,119,577; Industry, Trade and Technology, 534,396; Labour, 548,184; Management Board, 1,216,681; Municipal Affairs, 3,694,747; Natural Resources, 642,121; Office of the Provincial Auditor, 6,063,823; Revenue, 5,755,437; Office for Seniors' Issues, 203,421; Solicitor General, 1,080,651; Tourism and Recreation, 7,362,354; Transportation, 42,528,135; Office Responsible for Women's Issues, 1,281,986; Surrey Place Centre, 60,834; Accounts under \$44,000-30,712.

Grants, Subsidies, etc. (\$66,873): Accounts under \$109,000-66,873.

Supplementary Retirement Benefits, Allowances, etc. (\$24,151,198):

Insurance Premiums for retired employees and/or their dependents and employer's contributions for agencies where recoveries are credited to Revenue, 23,925,713; The Travel Accident Insurance coverage for accidental death or injury to employees who are travelling on Government of Ontario business, 225,485.

#### Employee Benefits (Government Contributions) (\$22,182,335):

Expenditures (\$931,102,960):

Confederation Life Insurance Company, 65,059,000; Deputy Minister's Pension Fund, 2,590,000; Great-West Life Assurance Company, 83,129,135; Ministry of Revenue, 78,766,960; Provincial Judges Pension Fund, 9,635,000; Public Service Pension Fund, 264,949,447; Receiver General for Canada, 308,252,484; Unfunded Liability—Public Service Pension Fund, 118,720,934.

#### Less: Expenditure Refunds (\$184,776,805):

Employee Payroll Deductions, 160,625,607; Retired Employee Benefits, Revenue Items and Travel Accidental Insurance Premiums, 24,151,198.

### Less: Recoveries from Other Ministries/Agencies (\$724,143,820):

Education Relations Commission, 154,606; Liquor Control Board of Ontario, 7,864.000; Metro Toronto Housing Authority, 1,290,182; Ministries: Agriculture and Food, 17,402,028; Office of the Assembly, 2,622,767; Attorney General, 50,848,386; Cabinet Office. 849,031; Office of the Chief Election Officer, 160,006; Citizenship, 3,450,225; Colleges and Universities, 2,589,066; Community and Social Services, 80,460,331; Consumer and Commercial Relations, 15,681,636; Correctional Services, 63,112,007; Culture and Communications, 6,365,452; Office for Disability Issues, 308,103; Education, 16,774,632; Energy, 2.226.181; Environment, 26,355,749; Financial Institutions, 5,430,187; Office of Francophone Affairs, 258,851; Government Services, 23,343,611; Office for the Greater Toronto Area, 108,744; Health, 92,074,992; Housing, 10,619,690; Industry, Trade and Technology, 5.086.503; Intergovernmental Affairs, 513.706; Labour, 16.917.105; Office of the Lieutenant Governor, 55,369; Management Board, 6,434,140; Municipal Affairs, 3.978.890; Ontario Native Affairs Secretariat, 300.648; Natural Resources, 48.368.662; Northern Development and Mines, 5,227,273; Ombudsman Ontario, 524,901; Office of the Premier, 234,472; Office of the Provincial Auditor, 835,725; Revenue, 34,673,890; Office for Seniors' Issues, 307,104; Skills Development, 3,700,058; Solicitor General, 69,967,249; Tourism and Recreation, 6,297,869; Transportation, 75,831,560; Treasury and Economics, 3,953,507; Office Responsible for Women's Issues, 762,122; The Niagara Parks Commission, 122,614; Ontario Development Corporation, 1,816,125; Ontario Housing Corporation, 2,750,154; Ontario Lottery Corporation, 423,765; Ontario Place Corporation, 71,965; Ontario Waste Management Corporation, 87,504; Pension Fund for the Deputy Ministers, 2,590,000; Teachers' Superannuation Commission, 112.091; Toronto Area Transit Operating Authority, 1,467,564; Workers' Compensation Board, 306,478; Accounts under \$44,000-74,344.

#### Statutory (\$60,276)

#### Minister's Salary (\$47,691)

Hon. Fred Wilson April 22, 1991 to March 31, 1992	29,927
Hon. Shirley Coppen April 1, 1991 to March 31, 1992	15,942
Hon. Frances Lankin April 1, 1991 to April 21, 1991	1,822

#### Parliamentary Assistant's Salary (\$9,808)

Margery Ward Ap	April 1, 1991 to March 31, 1992	9,808
-----------------	---------------------------------	-------

# **PUBLIC ACCOUNTS, 1991-92**

# MINISTRY OF GOVERNMENT SERVICES — Concluded

# **Government Stationery Account-Printing (\$2,777)**

Accounts under \$44,000-2,777.

# **Summary of Expenditure**

Total Expenditure, Ministry of Government Services	\$779,073,424	
Statutory		779,013,148 60,276
Travelling Expenses Other Payments	2,807,127 617,139,714	
Salaries and Wages Employee Benefits	133,244,733 25,821,574	
Voted		

# OFFICE FOR THE GREATER TORONTO AREA

# Hon. Ruth Grier, Minister

# DETAILS OF EXPENDITURE

## Voted

### Salaries and Wages (\$1,018,451)

Temporary Help Services (\$19,200): Accounts under \$44,000-19,200.

#### Employee Benefits (\$143,807)

Payments for: Public Service Pension Fund, 99,111; Accounts under \$44,000-59,019.

Less: Recoveries from Other Ministries (\$14,323): Accounts under \$44,000—14,323.

#### Travelling Expenses (\$22,138)

J.G. Church, 7,102; Accounts under \$8,000-15,036.

#### Other Payments (\$10,656,158)

Materials, Supplies, etc. (\$1,301,070): Goodman and Goodman, 100,000; Ministries: Housing, 208,214; Municipal Affairs, 528,405; The McConnell-Weaver Group Inc., 137,427; Accounts under \$44,000—327,024.

Loans and Investments (\$9,355,088): Advances to Greater Toronto Area Interim Waste Authority, 9,355,088.

## Statutory (\$Nil)

#### Minister's Salary (\$Nil)

Hon. R. Grier	April 1, 1991 to March 31, 1992	Nil
---------------	---------------------------------	-----

# Parliamentary Assistant's Salary (\$Nil)

L. O'Connor April 1, 1991	to March 31, 1992 Nil	
I. Mathyssen April 3, 1991	to March 31, 1992 Nil	

#### **Summary of Expenditure**

Total Expenditure, Office for the Greater Toronto Area	\$11,840,554
Other Payments	10,656,158
Travelling Expenses	22,138
Employee Benefits	143,807
Salaries and Wages	1,018,451
Voled	

# MINISTRY OF HEALTH

Hon. Frances Lankin, Minister Hon. Evelyn Gigantes, Minister

### DETAILS OF EXPENDITURE

Voted

### Salaries and Wages (\$512,949,365)

Temporary Help Services (\$12,622,939):

Account Ability, 90,959; Alert Personnel Services Ltd., 209,467; CDI Temporary Services Ltd., 45,568; Constant Care Health Services, 44,709; CSL Hospital Services Ltd., 179,153; DGS Personnel, 119,684; Helen McLafferty, 44,062; Indranis, 80,865; Linda Kaye and Associates Inc., 132,060; Luciana Hui, 44,079; Kelly Temporary Services Ltd., 134,250; Management Board, 7,804,610; Manpower Services Ltd., 167,298; Medical Personnel Pool, 194,970; M S Employment Consultants Ltd., 168,958; Multicon, 86,169; Office Automation, 89,830; Olsten Personnel, 124,913; P D Bureau England, 62,582; Pinstripe Personnel, 53,034; Placements Plus (1988) Ltd., 53,926; Profile Consultants, 86,851; Quantum E.D.P. Recruiting, 109,996; Eugene Ruthven Associates, 121,131; Templus, 140,533; Temporary Office Services Inc., 65,932; Accounts under \$44,000-2,167,350.

Payments to Other Ministries/Agencies (\$332,140):

Attorney General, 166,442; Community and Social Services, 165,698.

Less: Recoveries from Other Ministries/Agencies (\$7,349,310):

Beechgrove Children's Centre, 53,122; Cabinet Office, 45,816; Community and Social Services, 6,960,737; Housing, 73,064; Office for Disability Issues, 47,069; Ongwanada Hospital, 81,922; Ontario Public Service Employee Union, 47,737; Accounts under \$44,000—39,843.

# Employee Benefits (\$104,563,672)

Payments for: Canada Pension Plan, 7,901,228; Group Life Insurance, 966,041; Long Term Income Protection, 5,094,337; Employer Health Tax, 10,008,412; Supplementary Health and Hospital Plan, 4,406,040; Dental Plan, 3,590,211; Public Service Pension Fund, 33,689,948; Unfunded Liability—Public Service Pension Fund, 11,971,737; Public Service Pension Fund Arrears, 332,853; Unemployment Insurance, 14,141,418; Teachers' Pension Fund, 6,487.

Other Benefits: Maternity Leave Allowances, 1,792,230; Attendance Gratuities, 499,348; Severance Pay, 2,711,185; Death Benefits, 93,893; Voluntary Exit Options, 171,762.

Workers' Compensation Board, 8,591,343.

Payments to Other Ministries (\$65,940): Accounts under \$44,000—65,940.

Less: Recoveries from Other Ministries/Agencies (\$1,470,741):

Ongwanada Hospital, 93,251; Community and Social Services, 1,358,678; Accounts under \$44,000-18,812.

## Travelling Expenses (\$5,539,813)

Hon. Frances Lankin, 2,369; P. Wessenger, 186; M. Decter, 8,675; M. Barkin, 1,229; C. Alexander, 11,929; I. Allesley, 10,809; J. Bailey, 13,034; W.A. Barnett, 8,909; M.A. Bartlett, 11,353; C.A. Bell, 8,936; L. Bell, 12,415; J.M. Bellaire, 9,421; D. Berry, 9,827; A.W. Board, 8,708; B. Bridgehouse,

8.443; D.O. Brown, 8.405; P.F. Brown, 15.772; F.E. Cahoon, 9.498; M. Carroll, 9.759; M. Clark, 10.204; T.J. Cooke, 15,515; M.A. Cordick, 8,109; J.A. Currie, 8,317; R.M. Daly, 15,944; J.H. Danson, 13,622; A.L. Davidson, 8,227; D. Dingwall, 8,215; J.D. Dowdell, 9,559; R.J. Draper, 9,362; H.A. Drouin, 32,177; M.C. Ducharme, 11,905; S.H. Egerton, 13,554; G.L. Ell, 11,665; J.L. Emond, 21,506; L. Fabricius, 19,603; R.B. Forsyth, 8,726; D.N. Fortin, 11,818; H. Gallinger, 10,282; B.C. Gamberg, 17,867; M.I. Gefter, 10,025; M.M. Gerrie, 12,130; R.D. Gibson, 8,389; J.C. Hambides. 9.373; F.E. Hazell, 11,464; G. Huot, 8,100; L.J. Hutchinson, 10,104; J. Inkster, 9,636; M.T. Irvine, 9,512; N.C. Irvine, 10,688; J.M. Jennings, 23,361; L. Jones, 10,089; V.L. Kanga, 9,588; R.P. Kaushal, 8,740; M.J. Kennedy, 20,658; S. Knipfel, 8,253; P.R. Lachance, 9,314; R.E. Landry 14,637; W. Larkin, 15,204; L.K. Leblanc, 8,398; R.A. Leblond, 8,670; P.A. Lee, 10,126; M.F. LeFort, 14,308; R.L.M. Legros, 10,283; J. Lemaire, 14,033; F.D. Loucks, 13,702; A. MacDonald, 12,294; R. MacMillan, 13,553; J.A. MacPherson, 8,173; E. Mahood, 21,319; P.E. Malcolmson, 10,655; M. Manji, 12,970; J. Marriott, 8,948; G. Martin, 11,494; L. Massender, 11,367; E. McBoyle, 8,820; D. McKenna, 9,101; M. McKenna, 8,642; C. Mee, 10,362; A. Moses, 14,274; F.N. Nacsa, 8,767; K.A. O'Reilly, 9,844; P.G. Palmer, 13,733; D. Parison, 12,377; B. Patchett, 15,427; G. Peplinskie, 21,748; J.C. Persaud, 8,058; N.B. Pippin, 9,293; L.A. Pisko-Bezruchko, 17,522; J. Putnik, 9,858; G. Renlund, 17,205; M.E. Riley-Brockman, 11,513; D.N. Sauder, 9,118; R. Schabas, 10,646; A. Sehgal, 12,895; J.P. Shea, 10,830; M.E. Sinclair, 21,731; C.H. Spence, 12,917; J.D. Stewart, 8,477; C.A. Tallas, 10,029; M. Tanguay, 28,004; B. Thompson, 18,288; M. Tino, 9,128; W.L. Wells, 8,863; Accounts under \$8,000-4,326,931.

#### Other Payments (\$16,204,277,030)

#### Materials, Supplies, etc. (\$192,066,719):

- Abbott Laboratories Ltd., 1,476,926; ADGA Engineers and Systems Analysts, 60,818; AHS/ Canlab, 417,099; A.I.M. Electronics Inc., 59,157; Aladdin Synergetics Inc., 337,642; Allards Paint and Body Shop Ltd., 74,053; Allied Medical Instruments Inc., 128,428; Amanda Graphics, 159,364; AMSCO Canada, 57,067; Anacomp Canada Inc., 95,725; Anchor Textiles, 47,025; D. Anderson, 48,283; Anixter Canada Inc., 60,905; Applied Learning (Canada), 118,170; Ardel Medical Inc., 65,107; Associum—Consultants to Management, 64,232; Astral Labour Pool, 51,771; J.D. Atcheson, 90,510; Atkinson, Tremblay and Assoc. Inc., 99,157; AT and T Canada Inc., 45,155; Ault Dairies, 431,612;
- Babbco Office Supplies Ltd., 89,009; J. Bacon, 60,988; Baka Communications Inc., 79,476; G. Balkansky, 85,876; Bank of Montreal, 76,092; Baxter Corporation, 52,355; M. Bay, 160,758; BDH Inc., 45,238; Beatrice Foods (Ontario) Ltd., 811,036; Becton, Dickinson Canada Inc., 174,989; Bell Canada, 5,293,385; Bell and Howell Canada Ltd., 118,929; Bellingham Computer Management Corp., 48,169; Belmont Property Management, 76,458; B. Benda, 67,768; Giuseppa Bentivegna, 100,521; Berger and Hundert, 226,038; J. Beyba, 60,456; BIO/ CAN Scientific Inc., 98,264; Blue Spruce Residence, 186,741; Board of Ophthalmic Dispensers, 68,762; L.S. Bohnen, 116,269; M.N. Bojkovic, 65,739; Borsa Wholesale, 50,116; Boston University, 77,969; Ann Bowlby Consulting, 53,259; Bramview Ford Sales Ltd., 413,434; Bristol Laboratories of Canada, 185,039; Brockville Medical Associates, 236,981; D.C. Brown, 58,736; George Brown College of Applied Arts and Technology, 185,596; Browning-Ferris Industries Ltd., 149,385; Bullock Computer Partners Inc., 66,193; Burgess Computer Services Inc., 306,898; Burgess Wholesale Ltd., 121,042; Burns International Security Services Ltd., 60,444; Businessworld Computer Centre, 90,822;
- The Cambridge Towel Corporation, 70,165; Canada News Wire, 56,198; Canada Post Corporation, 3,746,705; Canadian Corps Commissionaires, 434,417; The Canadian Council on Health Facilities, 82,366; Canadian Helicopters, 8,863,360; Canadian Institute of Law and Medicine, 50,371; Canadian Mental Health Association, 108,470; Canebsco Subscription Services Ltd., 142,412; Cantel Inc., 94,713; Capital Beef Corporation, 125,830; J.F.W. Carr, 47,423; Carsen Medical and Scientific Company Ltd., 49,116; Cassels, Brock and Blackwell, 89,935; Cassidy's Ltd., 85,068; CEA Financial Consulting, 86,072; Centennial Hospital Linen Services, 333,654; CENTRA Gas Ontario Inc., 339,838; Central Gas Ont., 256,012; The Centre for Independent Living in Toronto, 120,000; Centre Medico-Sociale Communautaire,

81,988; CGI Information Systems and Management Consultants Inc., 3,195,053; R.D. Chandrasena, 60,557; Chartwell IRM Inc., 306,502; L. Chatman, 45,780; Chedoke McMaster Hospital, 102,958; Chernos Conway Barristers-at-law, 50,863; Chiefs of Ontario, 220,075; Chiropody/Podiatry Review Committee, 143,681; J. Chmara, 88,687; CKN Computer Consultants, 183,796; Clarke Institute of Psychiatry, 401,092; Clearview Turkey Farms (Malton) Ltd., 73,668; D. Cochrane, 56,041; College of Nurses of Ontario, 129,515; College of Physicians and Surgeons of Ontario, 969,786; Commonwealth Holiday Inns of Canada Ltd., 48,325; Department of Communications, 189,001; Compucare Limited, 48,616; Compugen Systems Ltd., 2,107,985; Computer Associates Canada Ltd., 92,931; Computer Information Centre Ltd., 61,477; Computerland, 47,404; Comshare Limited, 299,128; Connaught Laboratories Ltd., 204,623; Consumers Gas System, 1,133,735; J.P. Cooper, 75,341; Coopers and Lybrand Consulting Group, 290,008; Corporate Foods Ltd., 108,186; CP Express and Transport, 85,378; Crain Drummond Inc., 331,972; I. Crawford, 89,795; Crestline Coach Ltd., 4,258,303; Crowntek Business Centres Inc., 100,514; CSL Hospital Services Ltd., 151,607; Custom Decor, 53,610;

- Dain, 97,693; Dale Intermediaries Ltd., 435,864; Data Business Forms, 2,344,863; Data General (Canada) Inc., 94,230; Datalist, 74,155; Datapunch, 63,204; DC Computer, 81,225; M.B. Decter, 78,262; Del Mechanical Services, 44,666; Derry Foods Ltd., 132,699; Deville Produce Ltd., 47,702; J. Deyell Company, 64,955; Dex-Data Entry Exports Inc., 88,356; Dictaphone Canada Ltd., 228,282; Digital Equipment of Canada Ltd., 775,282; Diversey Wyandotte Inc., 145,433; E. Dixon, 81,799; D'Lux Oxygen Inc., 153,614; DMR Group Inc., 1,016,776; Dobrowolsky and Associates, 49,284; B.J. Dobson, 65,255; Dolnet Computer Management Inc., 73,498; R.A. Doran Clothing Stores Ltd., 73,920; Douwe Egberts Foodservice Ltd., 136,526; Dreezer and Dreezer Inc., 109,475; Drug Trading Company Ltd., 530,037; V. Duff, 73,245; Regional Municipality of Durham, 50,930;
- East York Health Unit, 445,814; EDS of Canada Ltd., 68,008; Edwards-Phillips-Edwards Consultants Systems, 175,954; Eli Lilly and Company, (Canada) Ltd., 77,781; R.V. Eliosoff, 87,882; Township of Elizabethtown, 65,506; P. Emery, 57,509; Emex Systems Inc., 62,449; Ericsson G.E. Mobile, 390,517; M. Erlich, 49,276; Ernst and Young Case Technologies Inc., 462,272; Esso Petroleum Canada, 924,024; Ethnic Ad Inc., 192,870; European Quality Meats and Sausages, 46,252; Everfresh Inc., 47,921; Exclusive Cooling Ltd., 57,587;
- J. Falletta, 69,037; Faxon/SMS Canada, 158,007; H. Fine and Sons Ltd., 51,956; Fisher Scientific Ltd., 200,192; Fitting Words Inc., 73,110; Fitzsimmons Food Service Ltd., 67,548; Flanagan Sales and Distribution Ltd., 386,354; Fleximation Systems Inc., 720,850; Flynn McNeil Raheb and Associates Ltd., 140,563; Forma Scientific, 118,194; J.D. Fox Consulting Services, 138,599; Freeman Rodgers Battagliainc, 631,283; P.K. Frits, 98,832; A. Fumerton, 66,656;
- Gandalf Data Ltd., 116,890; G.B. Catering Limited, 130,743; Gellman Hayward and Partners Ltd., 257,270; General Electric Canada Inc., 53,210; G. Gharakhanian, 96,169; J.P. Gilbert, 52,129; GK Chemical Specialities Company Ltd., 53,360; Global Upholstery Company Ltd., 58,822; Globe Graphic Communications Inc., 102,130; Golden Bay Sportswear Ltd., 55,458; Governing Board of Denture Therapists, 47,330; Government Pharmacy Account, 3,754,544; Grand and Toy Ltd., 311,587; Great War Memorial Hospital, 54,730; GSA Consulting Group Inc., 229,400;
- Hamilton Computer Sales Rentals, 242,665; Hamilton Hydro Electric Systems, 369,754; Regional Municipality of Hamilton, 125,854; Hamilton-Wentworth Department of Health Services, 49,270; Hawk Security Systems, 87,630; Hawkesbury and District General Hospital, 66,032; Y. He, 50,603; Hewlett Packard (Canada) Ltd., 181,090; Hickeson-Langs Supply Company, 1,600,861; R.W. Hill, 51,640; D. Hiltz, 73,953; HKL and Associates Ltd., 111,789; Hoechst Canada Inc., 181,385; Holocene Management Consulting Ltd., 105,782; Honeywell Ltd., 55,710; L. Horak, 76,127; Hosie and Brown Auto Electric Ltd., 72,100; S.G. Houtman, 75,815; Hurley Bros. Ltd., 45,000; Huronia District Hospital, 314,263; Hutchinson Smiley Limited, 508,852; Hydro-Electric Power Commission of Ontario, 545,080;

- IAF Biochem, 384,365; IBI Group, 144,112; I C G Utilities Ontario Ltd., 84,195; Imperial Auto Collision, 59,505; IMS America Ltd., 90,300; Infohouse Systems Inc., 85,501; Information Dimensions Canada Ltd., 56,898; Information Technology Management Services, 120,086; Ingram and Bell Inc., 96,272; Innova Envelope, 60,033; Inter-All General Contracting Inc., 152,138; Inter-City Papers Ltd., 280,628; Intersolv, 49,079; Itsolutions, 213,449;
- John Entwhistle Construction, 49,449; Johns Scientific, 205,581; Johnston Smith Fromkin McCulloch, 272,039; Johnstone and Adams Graphics, 362,250; C. Jones, 71,071; Jones Computer Supplies, 60,942;
- Kendall Canada, 63,441; L.J. Kennedy, 89,795; Kerzner Papazian MacDermid Tremayne Lloyd, 184,695; Key-Tech Data Centres Ltd., 353,232; A.L. Khey, 47,654; J. Kilgour, 53,960; R. King, 60,036; Kingston General Hospital, 637,347; Kitchener-Waterloo Hospital, 59,337; Kodak Canada Inc., 95,786; D. Krstich, 75,321; W.S. Kubiski and Associates, 59,374; M. Kugelmass, 51,413;
- Laidlaw Waste Systems Ltd., 148,874; Lancaster Business Forms Canada Ltd., 178,329; Landis and Gyr Powers Ltd., 113,981; Lange and Fetter Motors Ltd., 201,342; D.W. Latter and Associates, 70,969; L'Aviateur Division 'Octo' Ltee, 50,406; N. Lee, 77,036; L. LePage, 93,968; Lintex Computer Group, 53,233; London Hospital Linen Service Inc., 610,858; London Transit, 47,733; J.D. Looseleaf Bookbinders, 111,969; L. Lozamo, 155,855; B. Lukaszewski-Andziak, 51,167;
- M. MacIntosh, 90,805; R. Mahabir, 55,129; Mallon Hudolin and Associates, 45,554; Management Magic Ltd., 73,881; Manufacturer Finance Programs Ltd., 3,555,788; Maple Leaf Food Service, 643,541; R. Masi, 110,728; Catherine Mather and Associates, 77,367; Matthews Ingham and Lake Inc., 82,182; McCutcheon Business Forms Ltd., 274,543; I.C. McDowell, 48,262; McMaster University, 2,573,898; Media Buying Services Ltd., 1,551,380; Medical Mart Supplies Ltd., 123,582; Mediaas Noront, 74,680; Memorex Telex Inc., 368,555; G. Mersereau, 78,935; H. Merskey, 85,633; Michelin, 48,481; Microage Computer Stores, 46,973; Microbix Biosystems Inc., 178,231; Microfilm Equipment Services Ltd., 185,497; Midhurst Desian Ltd., 52,220; Milburn Interior Supplies, 92,683; Miles Canada Inc., 67,377; A. Miller, 72,942; Millipore (Canada) Ltd., 136,631; Ministries: Office of the Assembly, 90,968; Attorney General, 2,453,077; Culture and Communications, 50,940; Government Services, 16,238,328; Industry, Trade and Technology, 100,000; Management Board, 500,609; Natural Resources, 144,844; Solicitor General, 520,652; Transportation, 65,403; Mirabile Dictu Ltd., 54,000; Mirola Plastics Ltd., 172,749; Mirto Auto Repair Ltd., 48,200; MIS Consultants, 54,625; Mission Consultants Inc., 58,938; Mitel Corporation, 47,990; Modern Cleaners and Launderers Toronto Ltd., 106.018; Modular Telephone Interface Ltd., 138,538; Monserco Ltd., 67,013; L. Monti, 69,534; Moore Business Forms and Systems Ltd., 45,636; D.R. Morand, 50,800; Motorola Ltd., 1.051.388; L. Moy, 51,862; MSC Consulting Group, 182,946; Multicultural Health Coalition, 56,105; B.H. Murphy, 54,230;
- R. Natividad, 52,614; NCS Diagnostics Inc., 86,385; Nedco Ontario, 92,647; Network Computing Devices Inc., 80,714; Network Court Reporting Ltd., 81,355; Niagara Info-Train Systems Ltd., 89,412; Nipissing Area Joint Hospitals Laundry Inc., 344,325; Nipissing Food Services, 73,297; Nishnawbe—Aski Nation, 55,000; Noack and Hanmer Ltd., 67,952; North Bay Civic Hospital, 167,683; North Bay Hydro, 136,279; Northern Meat Packers and Abattoir, 59,389; Northern Telephone Ltd., 51,156; Norwich Packers Ltd., 110,067; Nu-Mark, 52,752;
- O-Two Systems International Inc., 335,229; Oakport Developments, 215,000; Oak Tree Management Consultants Toronto Ltd., 150,333; Oetker Ltd., 60,516; Office Equipment Company of Canada Ltd., 226,969; W.A. Ohman, 82,981; Olympic Foods, 109,620; Omnifax Telautograph Corporation, 122,199; Ontario Cancer Treatment and Research Foundation, 293,579; Ontario Federation of Indian, 57,000; Ontario Hospital Association, 211,193; Ontario Hydro, 87,627; Ontario March of Dimes, 152,145; Ontario Metis and Aboriginal Association, 49,075; Ontario Native Women's Association, 54,000; Ontario Prevention Clearing House,

54,067; Optometry Review Committee, 87,219; Oracle Corporation of Canada, 80,510; Orapro Consulting Inc., 249,542; Organon Teknika, 45,835; Oshawa General Hospital, 54,689; Regional Municipality of Ottawa, 301,689; University of Ottawa, 582,800; E.A. Overton, 57,829;

- Panther Security and Investigation Ltd., 74,235; V. Papukna, 61,903; Paragon Protection Ltd., 143,382; W.D. Parker, 76,868; Parkview Emergency Services Ltd., 738,681; O.L. Paterson, 67,251; Paterson MacDougall, 47,558; K. Patten, 52,225; KPMG Peat Marwick Management Consultants, 78,640; Peat Marwick Thorne, 191,200; L. Peltz, 65,178; Penetanguishene Water and Light, 304,667; C. Pepin, 89,795; Petro Canada Products Inc., 242,971; Pharmacia (Canada) Inc., 134,557; Phercon Computer Systems Inc., 73,355; Phoenix Information Systems Ltd., 59,957; Pitney-Bowes of Canada Ltd., 110,810; Plan Tel Inc., 81,776; Polaris Consulting Services Ltd., 775,641; Policorp, 70,310; Polytarp Products, 135,963; J. Porter, 106,523; Postage by Phone, 44,400; H. Potter, 79,511; R.G. Potter Consulting Services, 96,503; E. Powell, 187,770; Prentice-Hall of Canada Ltd., 65,348; Price Daxion, 235,674; Priority 01 Computer Education Services Inc., 91,663; Prism Data Services Ltd., 279,280; Procter and Gamble Inc., 97,811; Professional Business Systems, 101,134; Professional Computer Consultants Group Ltd., 375,728; Psychiatry On-Call Group, 273,818; Public Utilities Commissions: Kingston, 1,110,661; London, 410,471; St. Thomas, 48,648; Purolator Courier Ltd., 394,159; Pursuit Consulting Group Inc., 103,157; S.J. Purvis, 49,281;
- The Quartex Corporation, 860,900; J. Quattrocchí and Company Ltd., 47,117; Queen's University, 738,306; Quinte Meat Products Ltd., 80,102;
- Raxco Ltd., 105,909; RBJ Health Management Associates, 175,972; Receiver General of Canada, 253,041; Reed Stenhouse Limited, 705,312; Reff Installations Inc., 605,338; Reginald Bennett Canada Inc., 411,075; Reliable Data Entry Services, 164,346; Resource Planning Group Inc., 70,271; Richmond Tower Ltd., 86,435; Regroupement des intervenants—es francophones en santé et en services sociaux de l'Ontario, 46,137; Rivera Hartling Systems Ltd., 438,977; J.D. Robinson, 61,768; Joe Rose Service Ltd., 85,551; M.M. Rowe and Associates, 83,511; Rowland Auto Electric, 195,040;
- Safety Supply Canada, 90,190; Sainthill Levine Uniforms Canada Ltd., 70,958; Sancella Inc., 64,524; Sandoz Canada Inc., 245,685; Sanjay Srivastava, 52,473; Sarnia General Hospital, 55,327; Savin Canada Inc., 71,934; K. Schwartz, 52,835; K.A. Scott, 259,156; Scott Paper Limited, 80,686; D.G. Scroggie, 57,339; Sealcraft Inc., 127,315; Security Card Systems, 658,148; Semi-Tech Microcomputers Ltd., 117,362; Sentinel Vehicles Ltd., 4,392,437; S. Shaul, 63,369; R. Shaw, 63,932; Shell Canada Products Ltd., 639,148; R.R. Sheppard, 52,321; Carolyn Sherk Consultants, 47,597; Shiva Technologies, Inc., 193,460; H. Shuster, 50,583; Sid Lewis Motor Sales Ltd., 50,264; Sidus Systems Canada Inc., 107,944; Sigma Chemical Co. Inc., 46,197; L. Sipos, 57,936; D. Smith, 89,795; Smiths Falls Community Hospital, 61,554; Smyth Fisher Ltd., 50,976; O. Snajdr, 75,831; Soma Office Systems Inc., 47,950; Joseph Sommerfreund, 80,391; Source Consulting, 141,924; Southam Paragon, 65,928; A. Spudas, 65,372; SQL Solutions, 47,415; St. Joseph's Health Centre, 168,042; St. Joseph Printing Ltd., 101,894; St. Joseph's Hospital, 340,509; St. Vincent De Paul Hospital, 91,799; Starsoft Inc., 88,298; J. Stastna, 66,127; N.C. Steinberg, 67,854; Strano Foods Ltd., 198,646; Summit Food Distributors Inc., 70,897; Sunnybrook Hospital, 250,973; Sunoco Inc., 83,833; R.W. Sutherland, 99,342; Swail Group Inc., 201,912; Swish Maintenance Ltd., 57,368; Synerlogic Inc., 136,654; Sypac Systems Integrators, 101,441;
- S. Tanaka, 45,712; Tannis Trading Inc., 48,445; Task Force on use of Provision of Medical Services, 82,824; Taylor and Associates, 64,117; Telecom Computer Products, 208,831; TES Limited, 82,497; Thomas Cook Travel, 47,010; Thorn Press Ltd., 143,365; City of Thunder Bay, 144,365; Thunder Bay Hydro, 177,000; Time Press Litho Limited, 64,624; Timmins District Roman Catholic Separate School Board, 72,098; R. Tipping, 59,699; TLW Enterprise Inc., 117,453; Tormay Properties, 296,907; Toronto Airways Ltd., 217,546; City of Toronto, 725,408; City of Toronto Department of Public Health, 163,998; Toronto Hospitals'

Postgraduate Payroll Association, 745,855; Toronto Hydro, 802,522; Toronto Transit Commission, 441,501; University of Toronto, 226,171; Toshiba of Canada Limited, 63,577; To The Point Offfice Consultants Inc., 146,383; Towne Cartage Ltd., 51,946; Translex Inc., Toronto, 88,786; Z.S. Tretina, 67,314; Trillium Events Inc., 45,000; True Copy Data Systems Ltd., 521,744; Trylon Manufacturing Co. Ltd., 88,177; K. Turner, 51,855; Two Way Communications Inc., 45,018;

- Union Gas Company of Canada Ltd., 749,186; Union of Ontario Indians, 60,000; Unipath Inc., 123,190; Unique Envelope Inc., 86,188; Unisys Canada Inc., 473,318; University Hospital, 350,674; Uptown Data Services Inc., 105,179;
- Victoria Hospital Corporation, 46,577; Varley Reprographic Products Ltd., 64,651; Vogageur Airways, 3,163,346; VWR Scientific, 46,481;
- P.J. Ward Associates Ltd., 285,512; Regional Municipality of Waterloo, 128,753; Waterwood Productions Inc., 47,968; D.M. Webster, 51,660; D.W. Weisstub, 194,139; Ann Welsh Communications, 75,102; Westburne Central Supply Limited, 56,347; Westburne Electric Supply Ltd., 47,626; University of Western Ontario, 3,637,390; Weston Bakeries Ltd., 87,516; Whitby Hydro Electric Commission, 257,389; Whitefish Lake First Nation, 44,300; D.M. Wickware, 73,490; K.W. Wilberforce, 56,246; L. Williams, 45,416; G.H. Wood and Company Ltd., 82,462; Woodlyn Laboratories Ltd., 54,967; Wood and Wood Communications, 78,015;

Xerox of Canada Ltd., 960,665; Xycorp Inc., 99,689;

E. Zeman, 49,346; 830325 Ontario Inc., 205,180; Accounts under \$44,000-37,683,005.

Less: Recoveries from Other Ministries/Agencies (\$1,592,568):

Beechgrove Regional Children's Centre, 81,705; Metro Toronto Forensic Services, 158,407; Ongwanada Hospital, 58,058; Ministries: Citizenship, 76,000; Community and Social Services, 940,913; Francophone Affairs, 57,500; Skills Development, 94,022; Office Responsible for Women's Issues, 54,790; Accounts under \$44,000-71,173.

#### Grants, Subsidies, etc. (\$16,012,210,311):

Clinical, Applied, Operational and Other Health Research (\$12,121,200):

Addiction Research Foundation, 3,556,100; Heart and Stroke Foundation of Ontario, 150,000; Ontario Cancer Treatment and Research Foundation, 1,509,200; Ontario Mental Health Foundation, 6,405,900; Institute of Clinical Evaluative, 500,000.

### Health Resources Development Plan (\$15,602,255):

Canadian Coordinating Office for Health Technology, 134,044; Chiefs of Ontario, 220,000; Health Resources Development, 11,184,887; McMaster University, 340,591; Ministry of Community and Social Services, 596,256; Ontario Mental Health Foundation, 178,551; Robert H. Schaffer and Associates, 185,134; Sunnybrook Health Science Centre, 250,246; University of Toronto, 157,921; University of Western Ontario, 466,014; Victorian Order of Nurses, 398,223; Accounts under \$109,000—1,490,388.

## Grants to Health Facilities—Capital (\$133,657,888):

General Hospitals (\$112,340,936):

Ajax, Ajax and Pickering General, 2,661,114; Blind River, St. Joseph's General, 214,730; Bowmanville, Bowmanville Memorial, 2,546,931; Bracebridge, South Muskoka Memorial, 147,098; Brampton, Peel Memorial, 1,241,913; Brantford, Brantford General, 1,304,654; St. Joseph's General, 925,095; Brockville, Brockville General, 643,321; Burlington, Joseph Brant Memorial, 456,904; Cambridge, Cambridge Memorial, 174,000; Campbellford, Campbellford Memorial, 552,674; Chatham, Chatham Public General, 881,667; Clinton, Clinton Public, 404,250; Collingwood, Collingwood General and Marine, 717,674; Cornwall, Hotel Dieu Hospital, 250,512; Dryden, Dryden District General, 615,328; Durham, Durham Memorial, 112,215; Fort

Erie, Douglas Memorial, 292,563; Fort Frances, Riverside Health Care Facility, 436,071; Georgetown, Georgetown and District Memorial, 312,592; Hamilton, Hamilton Civic, 2,572,434; St. Joseph's, 1,003,082; Hanover, Hanover and District, 376,834; Hornepayne, Hornepayne Community, 245,022; Iroquois Falls, Anson General, 607,535; Kenora, Lake of the Woods District, 274,366; Kingston: Hotel Dieu, 1,561,762; Kingston General, 2,040,633; Kirkland Lake, Kirkland and District, 293,229; Kitchener, Kitchener Waterloo, 203,937; St. Mary's General, 151,926; Learnington, Learnington District Memorial, 234,334; Lindsay, Ross Memorial, 1,007,126; Listowel, Listowel Memorial, 165,100; London, St. Joseph's, 400,096; Victoria, 527,054; Markdale, Centre Grey General, 164,580; Markham, Markham-Stouffville, 2,167,122; Midland, Huronia District, 1,887,334; Moosonee, James Bay General, 192,614; Newbury, Four Counties General, 159,933; Niagara Falls, Greater Niagara General, 1,639,857; Nipigon, Nipigon District Memorial, 8,926,424; North Bay, North Bay Civic, 190,460; North Bay District Health Centre, 150,340; St. Joseph's General, 936,244; Oakville, Oakville-Trafalgar Memorial, 2,623,027; Orillia, Orillia Soldiers Memorial, 560,233; Oshawa, Oshawa General, 2,127,502; Ottawa, Hospital Montfort, 1,716,316; Ottawa Civic, 1,454,000; Ottawa General, 3,913,652; Riverside, 993,742; Salvation Army Grace, 1,299,399; Parry Sound, Parry Sound District General, 255,433; Penetanguishene, Penetanguishene General, 1,542,406; Peterborough, Peterborough Civic, 713,359; Picton, Prince Edward Community Memorial, 400,974; Red Lake, Red Lake Margaret Cochenour Memorial, 178,710; Renfrew, Renfrew Victoria, 270,083; Richmond Hill, York Central, 215,190; Sarnia, Sarnia General, 486,049; St. Joseph's, 1,086,787; Sault Ste. Marie, Sault Ste. Marie General, 336,205; Sioux Lookout, Sioux Lookout General, 148,128; St. Catharines, Hotel Dieu, 863,609; St. Catharines General, 1,240,242; St. Marys, St. Marys Memorial, 409,168; St. Thomas, St. Thomas Elgin, 280,000; Strathroy, Strathroy General, 870,549; Sturgeon Falls, West Nipissing General, 472,747; Sudbury, Laurentian, 200,000; Thunder Bay, General Hospital of Port Arthur, 411,370; St. Joseph's General, 277,330; Timmins, Timmins District Hospital, 5,873,509; Toronto, Etobicoke General, 516,613; Humber Memorial, 384,732; Mount Sinai, 223,231; North York Branson, 155,955; North York General, 158,498; Northwestern General, 6,371,335; Queensway General, 150,257; Princess Margaret, 1,645,964; Scarborough Centenary, 229,000; Scarborough General, 399,475; St. Michael's, 801,010; Sunnybrook Medical Centre, 10,107,311; Toronto General, 6,432,000; Women's College, 1,456,971; Wiarton, Bruce Peninsula and District Memorial, 689,357; Winchester, Winchester District Memorial, 649,325; Windsor, Hotel Dieu, 4,092,663; Metropolitan General, 347,701; Windsor West Hospital Centre Inc., 1,235,978; Accounts under \$109,000-2,103,157.

## Convalescent and Rehabilitation Hospitals (\$2,003,897):

Oshawa, Grandview Rehabilitation and Treatment Centre, 110,834; St. Catharines, Niagara Peninsula Rehabilitation Centre, 146,454; Toronto, Hillcrest Hospital, 782,766; Hugh McMillan Medical Centre, 336,289; Providence Hospital, 207,126; St. John's Hospital, 137,778; Accounts under \$109,000-282,650.

Chronic Hospitals (\$4,717,492):

Kingston, St. Mary's of the Lake, 129,878; Kitchener, Freeport, 1,450,000; London, St. Mary's, 164,000; Ottawa, Perley, 158,107; St. Vincent, 172,738; St. Catharines, Shaver, 874,364; Sudbury, Algoma, 488,895; Thunder Bay, Hogarth Westmount, 1,146,211; Accounts under \$109,000—133,299.

### Community Health Centres (\$13,954,892):

Cornwall, Centre de Sante, 350,000; Guelph, Wellington Dufferin District Health Centre, 127,000; Ottawa, Dalhousie Health Service, 1,600,000, Thunder Bay, Ogden East End, 576,000; Toronto, East End Health Services, 2,216,539; Lakeshore Area, 226,025; Lawrence Heights, 3,700,000; Parkdale Activity, 1,478,065; Planned Parenthood Community Health Centre, 137,856; Yonge Eglinton Health Centre.

900,000; Vanier, Sandy Hill Community Health Centre, 1,000,000; Windsor, Sandwich Health Centre, 143,930; Teen Health Centre, 1,321,902; Accounts under \$109,000-177,575.

Colleges and Universities (\$3,515,650):

Hamilton, McMaster University, 842,650; Kingston, Queen's University, 2,673,000.

Community Health Services (\$1,274,900):

Hamilton, Canadian Mental Health, 150,000; London, Comprehensive Health Services, 1,124,900.

Less: Recoveries from Other Ministries/Agencies (\$4,149,879): Energy, 1,616,132; Northern Development and Mines, 2,533,747.

#### Operations of Hospitals (\$7,192,962,914):

Aiax. Aiax and Pickering General, 23,901,225; Alexandria, Glengarry Memorial, 5,074,121; Alliston, Stevenson Memorial, 8,342,651; Almonte, Almonte General, 5,220,437; Arnprior, Arnprior and District Memorial, 7,739,881; Atikokan, Atikokan General, 3,173,288; Barrie, Royal Victoria, 47,037,966; Barry's Bay, St. Francis Memorial, 4,526,311; Belleville, Belleville General, 51,658,193; Blind River, St. Joseph's General, 5,345,166; Bracebridge, South Muskoka Memorial, 12,788,494; Brampton, Peel Memorial, 81,746,662; Brantford, Brantford General, 46,123,017; St. Joseph's Hospital, 16,102,826; Brockville, Brockville General, 18,840,145; St. Vincent De Paul Hospital, 10,175,977; Burlington, Joseph Brant Memorial, 50,306,641; Cambridge, Cambridge Memorial, 41,548,889; Campbellford, Campbellford Memorial, 7,791,294; Carleton Place, Carleton Place and District Memorial, 4,325,949; Chapleau, Chapleau General, 3,232,611; Chatham, Public General Hospital, 31,281,111; St. Joseph's Hospital, 19,903,462; Chesley, Chesley and District Memorial, 1,997,667; Clinton, Clinton Public Hospital, 5,524,543; Cobourg, Cobourg District General, 11,881,878; Cochrane, Lady Minto Hospital, 7,223,844; Collingwood, General and Marine Hospital, 13,039,643; Cornwall, Cornwall General, 21,021,651; Hotel Dieu Hospital, 26,419,634; Deep River, Deep River Hospital, 3,745,860; Dryden, Dryden District General, 8,101,872; Dunnville, Haldimand War Memorial, 7,023,733; Durham, Durham Memorial, 3,086,844; Elliot Lake, St. Joseph's General, 11,363,957; Englehart, Englehart and District, 3,246,516; Espanola, Espanola General, 5,163,528; Exeter, South Huron Hospital, 3,685,055; Fergus, Groves Memorial Community, 8,895,888; Fort Erie, Douglas Memorial, 8,314,183; Fort Frances, Riverside Health Care Facility, 15,194,813; Geraldton, Geraldton District, 5,511,241; Goderich, Alexandra Marine and General, 10,894,649; Grimsby, West Lincoln Memorial, 10,720,255; Guelph, Guelph General, 28,612,247; St. Joseph's, 26,080,981; Hagersville, West Haldimand General, 6,716,606; Halton Hills, Georgetown and District Memorial, 11,820,611; Hamilton, Chedoke-McMaster Hospitals, 149,701,103; Hamilton Civic Hospital, 207,478,260; St. Joseph's Hospital, 137,168,189; St. Peter's Hospital, 21,694,771; Hanover, Hanover and District Hospital, 8,547,217; Hawkesbury, Hawkesbury and District General, 11,836,251; Hearst, Notre Dame Hospital, 8,255,721; Hornepayne, Hornepayne Community, 2,500,076; Huntsville, Huntsville District Memorial, 13,497,324; Ingersoll, Alexandra Hospital, General Hospital, 4,670,256; 8.561.799: Iroquois Falls, Anson Kapuskasing. Sensenbrenner Hospital, 9,529,506; Kemptville, Kemptville District Hospital, 5,315,489; Kenora, Lake-of-the-Woods Hospital, 15,692,936; Kincardine, Kincardine and District General, 6,225,728; Kingston, Hotel Dieu Hospital, 52,039,776; Kingston General, 109,734,430; St. Mary's-of-the-Lake, 18,859,562; Kirkland Lake, Kirkland Lake and District, 12,923,999; Kitchener, Freeport Hospital, 26,369,859; Kitchener-Waterloo Hospital, 80,853,164; St. Mary's General, 39,933,229; Learnington, Learnington District Memorial, 14,218,455; Lindsay, Ross Memorial, 26,406,660; Listowel, Listowel Memorial, 7,262,511; Little Current, Manitoulin Health Centre, 7,958,062; London, Parkwood Hospital, 29,483,422; St. Joseph's Health Centre, 113,182,573; St. Mary's Hospital, 11,659,018; University Hospital, 110,079,383; Victoria Hospital, 195,480,156; Manitouwadge, Manitouwadge General, 2,466,916; Marathon, Wilson Memorial General,

2,717,710; Markdale, Centre Grey General, 4,099,416; Markham, Markham Stouffville Hospital, 37,244,870; Matheson, Bingham Memorial, 3,204,022; Mattawa, Mattawa General, 3,279,362; Meaford, Meaford General, 6,123,289; Midland, Huronia District Hospital, 14,427,793; Milton, Milton District Hospital, 12,648,084; Mississauga, Credit Valley Hospital, 79,570,982; Mississauga Hospital, 89,342,389; Moosonee, James Bay General, 6,883,822; Mount Forest, Louise Marshall Hospital, 4,257,805; Napanee, Lennox and Addington County General, 8,440,939; New Liskeard, Temiskaming Hospital, 12,590,650; Newbury, Four Counties General, 4,958,117; Newcastle, Bowmanville Memorial Hospital, 14,068,314; Newmarket, York County, 52,554,875; Niagara Falls, Greater Niagara General, 40,824,923; Niagara-on-the-Lake, Niagara-on-the-Lake General, 3,099,405; Nipigon, Nipigon District Memorial, 2,983,255; North Bay, North Bay Civic Hospital, 27.200,202; North Bay and District Health Centre, 123,111; St. Joseph's General Hospital, 21,498,930; Oakville, Oakville-Trafalgar Memorial, 46,245,108; Orangeville, Dufferin Area Hospital, 13,328,020; Orillia, Orillia Soldiers' Memorial, 31,489,977; Oshawa, Oshawa General, 95,261,735; Ottawa, Children's Hospital of Eastern Ontario, 57,320,943; Elisabeth Bruyere Health Centre, 20,602,064; Hospital Montfort, 31,630,300; Ottawa Civic, 191,656,377; Ottawa General, 114,999,291; Perley Hospital, 11,936,870; Queensway-Carleton Hospital, 36,074,082; Riverside Hospital, 36,019,343; Royal Ottawa Rehabilitation Unit, 17,741,058; Salvation Army Grace General, 24,547,520; St. Vincent, 36,786,418; Owen Sound, Grey Bruce Regional Health Unit, 51,125,542; Palmerston, Palmerston General, 4,334,884; Paris, Willett Hospital, 7,214,962; Parry Sound, Parry Sound General, 11,105,848; St. Joseph's, 4,714,434; Pembroke, Pembroke Civic, 12,250,680; Pembroke General, 15,616,081; Penetanguishene, Penetanguishene General, 7,986,800; Perth, Great War Memorial, 8,211,794; Peterborough, Peterborough Civic, 51,218,208; St. Joseph's General, 32,258,386; Petrolia, Charlotte Eleanor Englehart Hospital, 7,797,199; Picton, Prince Edward County Memorial, 7,371,130; Port Colborne, Port Colborne General, 10,218,672; Port Hope. Port Hope and District, 5,455,490; Red Lake, Margaret Cochenour Memorial, 3,859,853; Renfrew, Renfrew Victoria Hospital, 8,963,841; Richmond Hill, York Central, 42,836,752; Sarnia, Sarnia General, 38,721,951; St. Joseph's, 38,186,576; Sault Ste. Marie, Plummer Memorial Public, 40,711,839; Sault Ste. Marie General Hospital, 32,734,932; Scugog, Community Memorial, 5,818,101; Seaforth, Seaforth Community, 4,555,966; Shelburne, Shelburne District, 2,901,821; Simcoe, Norfolk General, 20,710,215; Sioux Lookout, Sioux Lookout General, 4,633,125; Smiths Falls, Smiths Falls Community, 14,170,050; Smooth Rock Falls, Smooth Rock Falls Hospital, 2,928,105; Southampton, Saugeen Memorial, 4,341,199; St. Catharines, Hotel Dieu Hospital, 40,775,691; St. Catharines General, 49,427,811; Shaver Hospital for Chest Disease, 10,029,046; St. Mary's, St. Mary's Memorial, 4,807,216; St. Thomas, St. Thomas Elgin General, 38,935,681; Stratford, Stratford General, 32,424,882; Strathroy, Strathroy Middlesex General, 13,179,508; Sturgeon Falls, West Nipissing General, 10,176,261; Sudbury, Laurentian Hospital, 48,497,341; Sudbury General, 46,554,810; Sudbury Memorial, 36,762,865; Sudbury Memorial Hospital, Copper Cliffe, 412,412; Terrace Bay, McCausland Hospital, 3,207,309; Thornhill, Vaughan Glen, 6,775,505; Thunder Bay, General Hospital of Port Arthur, 31,257,428; Hogarth-Westmount Hospital, 14,017,419; McKellar General, 47,463,748; St. Joseph's General, 25,011,605; Tillsonburg, Tillsonburg District Memorial, 14,405,410; Timmins, Porcupine General, 8,255,317; St. Mary's General, 26,568,447; Timmins District, 443,411; Toronto, Baycrest, 34,100,672; Bloorview Children's Hospital, 10,603,699; Casey House Hospice, 2,860,972; Central Hospital, 17,763,133; Clarke Institute of Psychiatry, 30,449,900; Doctor's Hospital, 37,251,701; Donwood Institute, 5,423,655; Etobicoke General, 56,660,688; Hillcrest, 5,867,960; Hospital for Sick Children, 187,944,704; Hugh MacMillan Medical Centre, 14,434,611; Humber Memorial, 42,912,727; Lyndhurst, 9,151,139; Mount Sinai, 113,937,251; North York Branson, 53,431,208; North York General, 74,792,572; Northwestern General, 37,707,252; Ontario Hospital Association, 5,672,000; Orthopaedic and Arthritic Hospital, 15,492,497; Princess Margaret, 61,659,806; Providence Hospital, 22,557,957; Queen Elizabeth, 46,924,533; Queensway General, 43,004,243; Riverdale, 44,170,855; Runnymede Chronic Care Hospital, 7,659,478; Salvation Army Grace,

10,505,210; Scarborough Centenary, 92,018,215; Scarborough General, 94,083,327; Scarborough Grace General, 48,491,411; St. Bernard's Convalescent, 2,235,522; St. John's, 12,224,111; St. Joseph's Health Centre, 97,415,218; St. Michael's Hospital, 141,977,733; Sunnybrook Medical Centre, 190,019,822; Toronto East General, 100,686,555; Toronto Hospital Corporation, 359,274,693; Wellesley, 107,708,339; West Park Hospital, 35,870,021; Women's College, 67,909,444; York Finch General, 43,299,355; Trenton, Trenton Memorial, 16,849,233; Uxbridge, Cottage Hospital, 5,249,676; Walkerton, County of Bruce General, 8,288,249; Wallaceburg, Sydenham District, 9,876,867; Wawa, Lady Dunn General, 3,592,309; Welland, Welland County General, 37,708,772; Whitby, Whitby General, 11,530,290; Wiarton, Bruce Peninsula Health Service, 4,840,780; Winchester, Winchester District Memorial, 11,479,794; Windsor, Hotel Dieu of St. Joseph, 56,206,251; Metropolitan General, 47,104,650; Salvation Army Grace, 38,852,178; Western (I.O.D.E. Unit), 41,525,033; Western Hospital Centre Riverside, 10,041,022; Wingham, Wingham and District, 8,244,951; Woodstock, Woodstock General, 24,234,801.

Less: Recoveries from Other Ministries/Agencies (\$878): Accounts under \$109,000-878.

Operation of Related Facilities (\$387,643,738):

Belleville, Belleville General Hospital, 526,600; Brampton, Peel Memorial Hospital, 562,300; Brantford, Lansdowne Children's Centre, 785,400; Cambridge, Cambridge Memorial Hospital, 314,000; Chatham: Kent County Children's Treatment Centre, 1.332,417; St. Joseph's Hospital, 114,696; Cobourg, Sidbrook Private Hospital, 1,300,646; Cornwall, Cornwall General Hospital, 529,518; Hotel Dieu Hospital, 144,792; Guelph, Homewood Sanitarium (9020), 22,392,040; Hamilton, Chedoke-McMaster Hospitals, 326,300; Kapuskasing, Sensenbrenner Hospital, 280,217; Kingston, Institute of Psychotherapy, 677,861; Kingston General Hospital, 373,700; Kitchener, Kitchener-Waterloo Hospital, 299.300: Rotary Children's Centre, 1.862.000; Lakefield, Lakefield Private Hospital. 321,260; London, Dale Centre, 234,800; Grace Villa, 2,672,567; Thames Valley Children's Centre, 3,388,106; Victoria Hospital, 953,400; Mississauga, Erinoak Children's Treatment Centre, 2,610,188; Mississauga Hospital, 1,050,500; Moonsonee, Moose Factory General Hospital, 4,084,815; New Liskeard, Temiskaming Hospital, 152,366; Newmarket, York County Hospital, 388,800; Niagara Falls, Greater Niagara General Hospital, 306,400; North Bay, North Bay Civic Hospital, 346,148; Oshawa, Grandview Children's Treatment Centre, 1,489,800; Oshawa General Hospital, 235,700; Ottawa, Canadian Red Cross Society, 82,326,711; Children's Hospital of Eastern Ontario, 249,956; Elisabeth Bruvere Health Centre, 123,269; National Defence Medical Centre, 8,959,334; Ottawa Children's Treatment Centre, 2,207,365; Ottawa General Hospital, 684,508; Ottawa Royal (Psychiatric) Hospital, 24,950,321; The M.I.S. Group, 326,996; Penetanguishene, Beechwood Private Hospital, 625,922; Perth, Wisemans Private Hospital, 1,052,577; Peterborough, Five Counties Children's Treatment Centre, 1,803,114; Peterborough Civic Hospital, 399,800; Richmond Hill, York Central Hospital, 173,100; Sarnia, Sarnia and District Children's Centre, 1,544,200; Sault Ste. Marie, Plummer Memorial Public Hospital, 238,367; Rotary Children's Centre, 727,500; Sault Ste. Marie General Hospital, 303,104; Sioux Lookout, Nursing Stations, 1,080,687; Sioux Lookout Federal Hospital, 3,633,288; St. Catharines, Niagara Peninsula Children's Centre, 1,621,700; Niagara Peninsula Rehabilitation, 3,807,900; Sudbury: Laurentian Hospital, 289,184; Sudbury Algoma Hospital, 6,504,382; Thornhill, Shouldice Hospital, 3,331,240; Thorold, Maplehurst Hospital, 1,211,072; Thunder Bay, Accueil Francophone De Thunder Bay, 322,413; George Jeffrey Children's Treatment Centre, 1,216,490; McKellar General Hospital, 114,867; Organization for the Multi Disabled, 167,000; Timmins, Cochrane Temiskaming Association, 656,700; St. Mary's General Hospital, 179,497; Toronto, Bellwood Health Services Inc., 1,399,493; Community Head Injury Rehabilitation, 200,000; Council of Chronic Care Hospital, 267,500; Dewson Private Hospital, 917,549; Don Mills Surgical Unit Limited, 1,087,561; Ernst and Young, 543,833; Fraser and Beatty, 336,518; Holden, Day and Wilson, 30,000,000; Hospital Council for Metro Toronto, 126,481; Hospital for

Sick Children, 1,380,112; Hugh MacMillan Medical Centre, 1,371,616; M.O.R.E., 1,570,300; North York General Hospital, 1,047,000; Ontario Cancer Treatment and Research Foundation, 131,312,339; Ontario Hospital Association, 3,405,879; Runnymede Chronic Care Hospital, 194,660; Scarborough Centenary Hospital, 198,000; Scarborough General Hospital, 183,300; St. Joseph's Infirmary, 1,260,722; Sunnybrook Medical Centre, 306,400; Toronto Rehabilitation Centre, 4,921,237; University of Toronto-Eye Bank, 377,500; 570081 Ontario Ltd., (Institute of Traumatic Restorative Surgery), 339,379; Welland, Welland County General Hospital, 524,859; Windsor, Children's Rehabilitation Centre of Essex, 998,026; Remedial Speech Children's Treatment Centre, 252,104; Woodstock, Woodstock General Hospital, 255,800; Woodstock Private Hospital, 684,438; Accounts under \$109,000–1,291,931.

Grants to Compensate for Municipal Taxation (\$4,067,550):

Toronto, Toronto Hospital Corp., 129,900; Accounts under \$109,000-3,937,650.

## Clinical Education (\$199,951,869):

Collingwood, General and Marine Hospital, 111,584; Fort Frances, Riverside Health Care, 154,262; Hamilton, Chedoke-McMaster Hospitals, 20,097,537; Hamilton Civic, 1,372,602; McMaster University, 2,973,052; St. Joseph's Hospital, 1,075,773; Kenora, Lake-of-the-Woods Hospital, 196,461; Kingston, Hotel Dieu Hospital, 2,840,880; Kingston General Hospital, 13,859,958; Queen's University, 922,065; London, St. Joseph's Health Centre, 6,213,492; University Hospital, 6,637,596; University of Western Ontario, 1,266,074; Victoria Hospital, 12,454,495; Mount Brydges, Southwest Middlesex Health Centre, 566,744; Ottawa, Children's Hospital of Eastern Ontario, 17,931,611; Elisabeth Bruyere Health Centre, 1.033,174; Ottawa Civic Hospital, 2,488,916; Ottawa General Hospital, 2,100,084; Royal Ottawa Rehabilitation Unit, 665,746; University of Ottawa, 2,506,504; Sturgeon Falls, West Nipissing General, 140,778; Thunder Bay, McKellar General Hospital, 262,236; Toronto, Clarke Institute of Psychiatry, 1,000,683; Clinical Education, 1,449,073; Clinical Education Nurses, 587,604; Doctors Hospital, 561,372; Hospital for Sick Children, 2,412,169; Mount Sinai Hospital, 2,004,539; North York Branson Hospital, 398,193; North York General Hospital, 949,025; Post Graduate Payroll Toronto General, 57,149,338; Princess Margaret Hospital, 702,604; St. Michael's Hospital, 2,663,574; Sunnybrook Medical Centre, 3,013,261; The Michener Institute, 11,640,387; Toronto General Hospital, 10,083,493; University of Toronto, 4,106,933; Wellesley Hospital, 1,894,959; Women's College Hospital, 1,014,404; Wingham, Wingham and District Hospital, 118,967; Accounts under \$109,000-329,667.

Grants to Compensate for Municipal Taxation—Psychiatric Hospitals (\$323,100).

Extended Care Program (\$512,203,551).

Payments made for services and for care provided by physicians and practitioners under the Health Insurance Plan (\$5,348,163,959).

Ontario Drug Benefit Plan (\$834,401,105).

Health Promotion Program (\$6,561,789):

Brant County Health Unit, 265,000; East York Health Unit, 132,500; Health Promotion Program, 1,289,218; Laurentian University, 265,000; Ontario Prevention Clearing House, 716,604; Regional Municipality of Ottawa-Carleton, 152,497; Smoking and Health Action Foundation, 140,000; Wequedong Lodge of Thunder Bay, 128,600; Regional Municipality of York, 265,000; Accounts under \$109,000–3,207,370.

## Home Care Assistance (\$450,786,571):

Belleville, Hastings and Prince Edward, 9,154,632; Brampton, Peel Regional, 14,718,336; Brantford, Brant County, 7,760,816; Brockville, Leeds, Grenville, 9,432,330; Burlington, Halton Region, 11,123,014; Chatham, Kent-Chatham, 6,949,250; Clinton, Huron County,

2,630,872; Cornwall, Eastern Ontario, 15,574,876; Guelph, Wellington-Dufferin, 11,821,525; Hamilton, Hamilton-Wentworth, 23,873,261; Huntsville, Muskoka-East Parry Sound, 4,658,020; Kenora, Northwestern, 4,058,802; Kingston, Kingston, Frontenac, 12,597,715; Kirkland Lake, Timiskaming, 2,230,796; Lindsay, Haliburton, Kawartha, Pine Ridge District, 10,125,669; London, Middlesex-London, 19,052,266; Midhurst, Simcoe County, 13,353,658; Newmarket, York Regional, 10,711,203; North Bay, North Bay and District, 6,975,750; Oshawa, Durham Region, 12,456,814; Ottawa, Ottawa Carleton, 44,289,817; Owen Sound, Grey-Bruce, 9,136,486; Parry Sound, Parry Sound, 1,802,274; Pembroke, Renfrew County, 9,419,624; Peterborough, Peterborough, 7,214,360; Sarnia, Sarnia Lambton, 5,547,090; Sault Ste, Marie, Algoma, 5,628,251; Simcoe, Haldimand-Norfolk, 8.856.679: St. Catharines, Niagara Region, 12.369.199: St. Thomas, Elgin-St. Thomas, 4,358,266; Stratford, Perth County, 2,650,046; Sudbury, Sudbury and District, 11,326,670; Thunder Bay, Thunder Bay, 4,867,167; Timmins, Porcupine, 3,848,878; Waterloo, Waterloo Regional, 12,697,218; Willowdale, Metropolitan Toronto, 77,629,506; Windsor, Windsor-Essex, 15,850,572; Woodstock, Oxford County, 3,785,719; Accounts under \$109,000-249,144.

Arthritis Society—Ontario Division (\$3,738,661).

Placement Coordination Services (\$5,891,200):

Brampton, Peel Regional, 382,772; Brantford, Victorian Order of Nurses, 184,220; Brockville, Leeds, Lanark and Grenville, 224,261; Chatham, Victorian Order of Nurses, 164,589; Cornwall, Eastern Counties, 273,570; Guelph, St. Joseph's Hospital, 230,580; Hamilton, Victorian Order of Nurses, 397,119; Kingston, Kingston Frontenac, 167,404; Kitchener, St. Mary's General Hospital, 282,692; London, Victorian Order of Nurses, 543,620; Newmarket, York Branch Victorian Order of Nurses, 245,486; Oakville, Placement Coordination Service of Halton Inc., 224,538; Oshawa, Durham Region Placement Coordination, 214,333; Ottawa, Ottawa-Carleton Placement Coordination, 511,295; Peterborough, Family Counselling Service, 192,435; Sarnia, Victorian Order of Nurses, 227,129; Sault Ste. Marie, Victorian Order of Nurses, Algoma, 182,518; Simcoe, Norfolk General Hospital, 141,433; Sudbury, Manitoulin Sudbury District Placement Coordination Service, 248,392; Thorold, Niagara Placement Coordination, 301,805; Thunder Bay, Thunder Bay District Placement, 199,513; Timmins, Placement Coordination Service Porcupine Health Unit, 149,305; Windsor, Victorian Order of Nurses, 208,612.

Less: Recoveries from Other Ministries/Agencies (\$6,421): Accounts under \$109,000—6,421.

#### Underserviced Area Plan (\$15,119,717):

W.H. Abelson, 110,080; Canadian National Institute for the Blind, 118,863; V. Cheng, 138,770; Lady Dunn General Hospital, 225,020; Leamington, Leamington District Memorial Hospital, 114,929; A.G. Letourneau, 134,926; J.I. Mallett, 148,173; Media Buying Services Ltd., 128,522; K.C. Middlemiss, 136,666; D.A.D. Milne, 142,661; Nipigon District Memorial Hospital, 165,653; Northern Outreach Program, 782,139; Notre Dame Hospital, 120,176; Parry Sound District General Hospital, 234,202; St. Mary's General Hospital, 120,029; Township of Rutherford and George Island, 137,137; J.D. Taylor, 172,078; J.E.H. Von Herbing, 164,712; The Wright Clinic, 134,374; Accounts under \$109,000—11,690,607.

Northern Travel Program (\$11,480,774).

Independent Health Facilities (\$4,551,517).

Provincial Aid re: Homes for Special Care (\$73,392,321).

Community Mental Health Facilities (\$138,547,456):

Alliston, Stevenson Memorial Hospital, 304,880; Atikokan, Atikokan General Hospital, 235,071; Aurora, New Directions, 302,631;

- Barrie: Co-operative Housing Program, 194,281; Community Awareness Program, 142,574;
  Royal Victoria Hospital, 833,923; Belleville, Belleville General Hospital, 745,391;
  Community Mental Health Program, 640,361; Quinte and Region Community, 181,089;
  Quinte Clubhouse, 113,483; Youth Habilitation (Quinte), 220,984; Bracebridge,
  Community Mental Health Services, 1,159,728; Brampton, Friends and Advocates-Peel,
  242,828; Peel Activities Rehabilitation, 759,242; Peel Memorial Hospital, 619,839;
  Brantford, Alternatives, 392,514; Brantford General Hospital, 169,330; Brantford
  Psychiatric Day Therapy, 435,771; Ethnic Counselling Network, 160,581; Brockville,
  Brockville Friendship Centre, 412,338; Leeds and Grenville Community Mental Health,
  406,765; Leeds Grenville Phased Housing, 894,100; Burlington, Joseph Brant Memorial
  Hospital, 737,789; Summit Halfway House Inc., 430,383;
- Cambridge, Cambridge Memorial Hospital, 617,975; Campbellford, Campbellford Memorial Hospital, 242,051; Chatham, Post Hospital Assertive Community Program, 207,106; Public General Hospital, 757,361; Rehabilitation Action Program, 228,423; Residential Services, 564,849; William House, 446,696; Cobourg, Cobourg District General Hospital, 481,982; Cochrane, Minto Counselling Centre, 516,694; Collingwood, General and Marine Hospital, 530,319; Cornwall: Chez Soi Residence, 336,485; Cornwall General Hospital, 1,394,117;
- Downsview, Community Occupational Therapy Association, 2,812,000; Youth Clinical Service, 518,825; Dryden, Dryden District General Hospital, 268,378; Dunnville, True Experience Housing, 174,488; True Experience Work Program, 147,988;

Etobicoke: Mental Health Centre, 432,834; Friends and Advocates Centre, 925,126;

- Fonthill, Niagara Clubhouse, 112,376; Niagara Housing Program, 279,394; Fort Frances, Anishinabeg Community Counselling, 165,633; Canadian Mental Health Association Clubhouse, 399,628; Riverside Health Care Facility, 562,367;
- Geraldton, North of Superior Community Mental Health, 447,976; Goderich, Alexandra Marine and General, 805,286; Guelph, Community Mental Health Clinic, 133,082; Community Mental Health Council, 2,423,371; Guelph/Wellington Group Home, 184,050; Homes for Psychiatric Rehabilitation, 237,173; One to One Support Program, 121,377; Wellington County Psychoger, 190,922;
- Haliburton, Haliburton County Counselling, 160,666; Hamilton, Canadian Mental Health Assoc., 748,893; Community Social Vocational Rehabilitation Schizophrenia Inc., 1,369,671; Mental Health Promotion, 259,788; St. Joseph's Hospital, 1,316,827; Supportive Housing Program, 226,914; Wellington Psychiatric Outreach, 413,007; Hawkesbury, Hawkesbury and District General, 877,731;

Inglewood, Peace Ranch, 176,636;

- Kapuskasing: Hearst/Kapuskasing/Smooth Rock Counselling Service, 686,924; Supportive Independent Living, 341,326; Kenora, Kenora Community Residential Resources, 464,990; Lake-of-the-Woods Hospital, 887,571; Northland Outreach Program, 262,707; Kingston: Community Activity Centre, 331,392; Community Crisis Service, 278,439; Mental Health Home Services, 791,708; Kirkland Lake: Community Contact/Community Mental Health Association, 202,690; Timiskaming Mental Health Program, 719,749; Kitchener: Cambridge Club, 192,531; Kitchener-Waterloo Hospital, 722,045; Ontario March of Dimes, 180,478; Waterloo Regional Homes, 824,274;
- Learnington, Learnington District Memorial, 218,360; Lindsay, Canadian Mental Health Assoc., 225,164; Ross Memorial Hospital, 449,092; London, Extended Campus Programs University of Western Ontario, 451,165; Men's Mission and Rehabilitation, 160,509; University Hospital, 742,110; Victoria Hospital, 613,443; Western Ontario Therapeutic,

1,084,168; Wotch—Exeter Centre, 234,903; Wotch Activity Learning Centre, 151,814; Wotch Housing Program, 286,146; Wotch Permanent Housing, 293,917; Lucan, Crest Centre, 674,838;

- Midland, Wendat Committee Support Program, 262,888; Mississauga, Credit Valley Hospital, 338,070; Mississauga Hospital, 1,128,279; Supportive Housing In Peel, 1,106,397; Moosonee, James Bay General Hospital, 289,009;
- Napanee, Lennox and Addington County, 346,756; Newmarket, Co-ordinating Advisory Committee, 238,647; York County Hospital, 119,770; York Support Services, 481,636; Niagara Falls, Greater Niagara General, 323,220; North Bay, Canadian Mental Health Assoc./Nipissing, 538,086; CMHA North Bay Housing Program, 246,327; CMHA/North Bay Branch Drop-In, 173,230; Community Mental Health Case Management Program, 335,995; North Bay Community Housing, 202,628; Rehabilitation Resources, 134,105; North York, Friends and Advocates of North York, 333,716; Seneca College of Applied Arts, 216,788;
- Oakville, Halton Work Programme, 592,351; North Halton Mental Health, 540,327; Oakville Re-entry Homes, 229,212; Oakville-Trafalgar Memorial, 556,095; Oasis, 303,886; Orillia, Orillia Soldiers' Memorial, 529,494; Oshawa, COPE, 229,146; Education and Family Support, 111,000; Housing Program Co-operative Residence, 1,708,201; Oshawa General Hospital, 1,208,561; Whitby Clubhouse, 303,843; Ottawa, Causway Work Centre II, 419,597; Children's Hospital of Eastern Ontario, 156,055; Community Progress, 446,713; Family Service Centre Social, 210,168; Hopital Montfort, 547,031; Northern Ontario Francophone, 745,989; Ottawa Civic Hospital, 141,010; Ottawa General Hospital, 1,276,030; Queensway-Carleton Hospital, 156,055; Regional Case Management Program For Ottawa, 302,502; Royal Ottawa (Psychiatric) Hospital, 167,800; Salus Corporation Residential Care, 965,788; Owen Sound, Brooke House, 220,650; Bruce Primary Counselling, 260,988; Community Network Support Team, 162,519; Grey Bruce Community Housing, 167,657; Grey Primary Counselling, 226,140; Grey-Bruce Community Health, 177,348; Union Place, 395,003;
- Pembroke, Pembroke General Hospital, 676,957; Renfrew County and District Health, 175,725; South Renfrew Mental Health, 259,705; Peterborough, CMHA/Peterborough, 468,438; Peterborough Civic Hospital, 819,876;
- Red Lake, Margaret Cochenour Memorial, 278,340; Renfrew, Renfrew Victoria Hospital, 154,606; Richmond Hill, York Central Hospital, 534,810;
- Sarnia, CMHA/Supportive Housing Options, 150,149; Community Integration Program, 419,284; Lambton Health Unit Community Mental Health, 139,174; Mental Health Sarnia Lambton, 167,594; Sarnia General Hospital, 321,972; Sault Ste. Marie, Algoma Community Psychiatric Case Management, 291,724; Canadian Mental Health (Sault Ste. Marie), 169,206; Canadian Mental Health Association, 292,141; Plummer Memorial Public, 1,193,939; CMHA/Club 90, 111,092; Scarborough, Mental Health Coordinating Group, 215,862; Simcoe, Abel Enterprises, 206,222; Adult Mental Services Haldimand, 771,940; Sioux Lookout, Sioux Lookout General Hospital, 259,182; Smiths Falls, Community Mental Health Service, 696,896; Southampton, Bruce Shoreline Family, 339,532; St. Catharines, Niagara Community Mental Health, 413,243; St. Catharines General Hospital, 340,041; St. Thomas, CMHA/Elgin, 235,945; Mental Health Elgin Cooperative, 341,455; Stratford, Perth County Branch Housing, 489,175; Stratford General Hospital, 574,933; Strathroy, S.E.A.R.C.H. Community Services, 219,887; Sturgeon Falls, West Nipissing General Hospital, 234,914; Sudbury, Canadian Mental Health Association, 389,350; Sudbury Algoma Hospital, 2,108,024; Sudbury General Hospital, 1,699,677;

Thornhill, The Chaitikvan Foundation, 329,014; York Region Mental Health, 335,919; Thunder Bay, Alpha Court Non-Profit Housing Corporation, 320,117; Alpha Court Non-Profit Housing, 320,417; C.M.H.A.-New Directions, 393,379; Dilico Ojibway Child and Family, 137,800; McKellar General Hospital, 379,055; Mental Health-Cooperative Housing, 203,978; Rehabilitation Action Program, 222,139; Transitional Employment Program, 122,944; Wequedong Lodge, 221,180; Timmins, C.M.H.A. Housing Program, 381,280; CMHA-Intrepid Place Program, 247,690; St. Mary's General Hospital, 485,572; Toronto, Adjustment Into Society Inc., 264,196; Among Friends Centre, 166,725; Anglican House Transitional M12, 324,421; Anglican Houses Whitby, 314,246; Anglican Houses Wilkinson, 409,384; Applause Community Development Corp., A - Way Express, 405,765; Baycrest Hospital, 829,744; Bayview Community Services, 297,057; Boundless Adventures Inc., 275,007; Case Management Hostels, 2,287,191; Clarke Institute of Psychiatry; 321,671; Co-ordinator Mental Health, 278,033; Community Housing Alternatives, 1,423,325; Community Housing Support Services, 385,225; Connect Housing Service, 587,807; East York Mental Health, 205,574; Eden Community House, 351,614; Etobicoke General Hospital, 466,126; Evac, Toronto, 301,338; George Brown College For Youth, 271,994; George Brown College Rehabilitation, 348,813; Gerstein Centre, 1,591,123; Getting In Touch, 148,874; Homeward Mental Health Project, 328,319; Hong Fook Mental Health Service, 653,961; Hospital for Sick Children, 1,000,935; Hostel Outreach Program, 304,436; Houselink Community Homes Inc., 482,548; Humber Memorial Hospital, 886,933; Incest Survivor Group, 155,684; Madison Avenue Residence, 1,062,134; Margaret Fraser House, 483,708; Mental Health Coordinating, 138,785; Mental Health Program Place, 1,112,018; Mental Health Ontario-Community Development, 1,937,450; Mount Sinai Hospital, 153,105; New Outlook Central Toronto, 184,308; North York Branson Hospital, 140,627; North York General Hospital, 534,540; Northwestern General Hospital, 505,051; Ontario Association Distress Centre, 214,115; Ontario Friends of Schizophrenia, 211,135; Opportunity for Advancement, 172,768; Parkdale Activity and Recreation, 687,809; Progress Place Club House, 1,185,486; Progress Place Co-operative Living, 392,174; Progress Place Co-operative, 556,355; Regeneration House, 717,025; Rehabilitation Action Program, 320,054; Salvation Army Day Care, 495,146; Salvation Army Transition Employment Program, 169,760; Scarborough Apartments, 144,506; Scarborough Centenary Hospital, 603,217; Scarborough General Hospital, 717,049; Scarborough Grace General Hospital, 311,225; Sistering, 566,706; St. Christopher House, 225,505; St. Joseph's Health Centre, 519,919; Street Haven Joubert House, 113,621; Street Health, 271,933; Sunnybrook Medical Centre, 414,364; Supportive Housing Coalition, 307,380; Toronto East General Hospital, 1,506,887; Toronto Hospital Corporation, 1,540,015; Trinity Square Café, 272,022; West Humber Homes, 539,821; West Park Hospital, 238,454; Women's College Hospital, 1,000,012; Women's Counselling Referral, 340,685; Woodgreen Community Centre, 138,570; York Finch General Hospital, 133,930; 416 Drop-In Centre, 293,432;

Vanier, Hebergement Renaissance Inc., 325,925;

Wallaceburg, Sydenham District, 136,994; Waterloo, Aftercare Service Co-ordination, 522,224; Victoria House—Social and Recreation, 184,108; Welland, Gateway Residence of Niagara, 254,743; Welland County General, 415,730; Weston, Etobicoke Mental Health, 387,537; Whitby, Colborne House, 184,313; McKay House, 589,799; Wiarton, Bruce Peninsula Co-operative Residence, 338,486; Willowdale, Bayview Apartments, 169,796; Windsor, Canadian Mental Health Cooperation, 338,910; Community Affirmative Management Program, 912,851; Psychiatric Support Services, 263,607; The Hospice of Windsor, 111,830; Western (I.O.D.E. Unit), 905,640; Windsor Y.M.-Y.W.C.A., 383,485; Woodstock, Woodstock General Hospital, 118,878; 24 Hour Support Program, 300,085. Accounts under \$109,000—6,966,635.

Ontario Mental Health Foundation (\$480,800).

Alcohol and Drug Dependency (\$58,080,434):

Aurora, Addiction Services for York, 493,819; Barrie, Royal Victoria Hospital, 767,178; Simcoe Outreach Services, 473,168; Belleville, Addictions Training Assessment, 204,959; Blind River, Anishnable Naadmaagi, 364,060; Bracebridge, Addiction Outreach for Muskoka, 191,082; Brampton, Assessment Referral Case Management, 394,742; Peel Memorial Hospital, 406,301; Brantford, Alcohol/Drug Abuse Assessment Referral Centre, 361,763; Brant Alcove Rehabilitation, 193,221; Brockville, Brockville General Hospital, 184,580; Burlington, Halton Adapt Youth Program, 190,519; Halton Alcohol and Drug Addiction, 526,388; Carleton Place, Carleton Place Alwood Recreation, 592,847; Chatham, Kent County Alcohol and Drug Assessment, 392,185; Clinton, Huron Addiction Assessment, 210,153; Cornwall General Hospital, 578,767; Eastern Ontario Addictions, 187,541; Elliot Lake, Addiction Counselling, Family, 163,034; St. Joseph's General Hospital, 771,587; Geraldton, North of Superior Assessment, 222,709; Guelph, Community Alcohol and Drug Services, 1,181,528; Stonehenge Therapeutic, 604,265; Hamilton, Assessment and Referral Centre, 441,972; Alternatives for Youth, 292,771; Hamilton Civic Hospital, 621,609; Hamilton Detox Drop-In, 164,186; St. Joseph's Hospital, 511,319; Hearst, La Maison Renaissance Inc., 708,919; Kapuskasing, North Cochrane Addiction Service. 526,358; Kenora, Lake-of-the-Woods Hospital, 894,227; Sacred Circle-People Spirit, 577,961; Sacred Circle-Youth Addiction, 229,501; Kingston, Alcohol Referral Centre, 336,600; Hotel Dieu Hospital, 649,367; Options for Change, 277,338; Kirkland Lake, Harmony House Inc., 307,675; Timiskaming Alcohol Assessment, 162,313; Kitchener, Alcontrol Homes, 310,550; Kitchener-Waterloo Hospital, 610,771; St. Mary's General Hospital, 292,384; London, Drug and Alcohol Registry, 600,000; St. Joseph's Health Centre, 613,150; Milton, Hope Place for Women, 503,150; Muskrat Dam, Revered Tommy Beardy Memorial, 413,000; Napanee, Lennox and Addington County, 234,614; North Bay, Nipissing Detox Centre; 688,942; Nipissing District Drug Alcohol, 312,138; St. Joseph's Centre Alcohol, 1,516,191; Opasatika, Maison Arc-en-ciel, 415,259; Oshawa, Oshawa General Hospital, 125,307; Ottawa, Addiction Assessment South of Ottawa, 351,449; Amethyst Women's Addictions, 388,512; Centretown Community Health, 292,495; Elisabeth Bruyere Health Centre, 829,381; Royal Ottawa (Psychiatric) Hospital, 845,113; Royal Ottawa Hospital Youth, 156,316; Rideau Institute, 115,967; Rideauwood Institute, 548,857; Owen Sound, Alcohol Assessment and Referral, 251,333; Grey Bruce Regional Health, 650,074; Youth Addictions Services, 204,468; Pembroke, Alcohol and Drug Assessment, 196,637; Peterborough, Fourcast Incorporated Substance Abuse, 387,586; Port Colborne, Port Colborne General, 742,032; Red Lake, Alcohol Counselling Service, 113,824; Renfrew, Pathways Alcohol and Drug, 212,348; Sarnia, Sarnia General, 111,040; Sault Ste. Marie, Alcohol Substance Abuse Rehabilitation, 258,698; Plummer Memorial Public, 858,387; Algoma Health Unit Assessment, 176,663; Alternatives for Youth, 200,863; Simcoe, Addiction Assessment, 428,695; Norfolk General Hospital, 562,321; Sioux Lookout, Sioux Lookout General, 209,294; Smiths Falls, Tri County Addictions, 422,988; Smooth Rock Falls, Smooth Rock Falls, 412,745; St. Catharines, Alcohol and Drug Treatment Centre, 307,176; Hotel Dieu Hospital, 1,108,369; Niagara Alcohol and Drug Assessment, 130,645; Niagara Alcohol and Drug Association, 248,363; St. Thomas, Thames Valley Addiction Referral, 259,882; Stratford, Perth Addiction Centre Inc., 291,810; Sudbury, Northern Residential Treatment, 442,191; Robins Hill Aftercare Service, 156,553; Sudbury Algoma Hospital, 1,821,417; Salvation Army Addiction, 261,686; Thamesville, Westover Treatment Centre, 1,074,018; Thunder Bay, St. Joseph's General Hospital, 2,327,851; Thunder Bay Alcohol Assessment and Referral Follow-Up, 127,639; Weendahmagen Alcohol/Drug Abuse, 265,694; Timmins, Jubilee Centre, 545,434; South Cochrane Addiction Service, 310,715; Toronto, Addiction Research Foundation, 632,566; Community Addictions Outreach Program, 270,517; Community Old Persons Alcohol, 231,353; Doctors Hospital, 805,982; Donwood Institute, 408,465; Humber Memorial Hospital, 521,108; Jean Tweed Treatment Centre, 989,352; Miscellaneous Detox, 1,370,854; Prevention Education and Information, 132,814; Renascent Fellowship, 2,044,775; St. Vincent De Paul Ozanam, 135,942; St. Joseph's Health Centre, 491,765; St. Michael's Hospital, 626,690; Toronto East General, 883,259; Toronto Hospital Corporation, 720,566; Y.M.C.A. of Metro Toronto Youth, 515,784;

Vanier, Francophone Adolescent Addiction, 181,970; Fraternity House Inc., 764,781; Welland, Homes for Reflection, 342,791; Williamstown, Mount Carmel House Treatment Centre, 468,160; Windsor, Brentwood Recovery Home, 850,758; Western Hospital Centre, 960,186; Woodstock, Maplewood Counselling, 173,639; Accounts under \$109,000—954,860.

# Addiction Research Foundation (\$36,983,215).

Official Local Health Agencies—Operating Grants under the Public Health Act (\$186,401,709):

Belleville, Hastings and Prince Edward Counties Health Unit, 3,299,572; Bracebridge, Muskoka-Parry Sound Health Unit, 2,535,035; Brampton, Peel Regional Health Unit, 10,061,576; Brantford, Brant County District Health Unit, 2,770,414; Brockville, Leeds, Grenville and Lanark District Health Unit, 3,333,087; Chatham, Kent-Chatham Health Unit, 2,140,852; Clinton, Huron County Health Unit, 1,465,569; Cobourg, Haliburton, Kawartha, Pine Ridge Health Unit, 4,070,373; Cornwall, Eastern Ontario Health Unit, 3,403,269; Etobicoke, City of Etobicoke Health Unit, 3,471,891; Fergus, Wellington-Dufferin-Guelph Health Unit, 2,640,965; Hamilton, Hamilton-Wentworth Health Unit, 9,514,803; Kenora, Northwestern Health Unit, 3.051,564; Kingston, Kingston, Frontenac, Lennox Health Unit, 3,760,066; Kirkland Lake, Timiskaming Health Unit, 1,377,361; Kitchener, Waterloo Regional Health Unit, 5,601,572; London, Middlesex-London Health Unit, 7,528,188; Midhurst, Simcoe County Health Unit, 5,342,172; Newmarket, York Regional Health Unit, 7,314,942; North Bay, North Bay and District Health Unit, 2,713,839; Oakville, Halton Regional Health Unit, 4,882,416; Oshawa, Durham Regional Health Unit, 5,442,427; Ottawa, Ottawa-Carleton Regional Health Unit, 15,446,164; Owen Sound, Bruce-Grey Owen Sound Health Unit, 3.034,509; Pembroke, Renfrew County Health Unit, 2.404,765; Peterborough, Peterborough County Health Unit, 2,328,851; Sarnia, Lambton Health Unit, 2,316,232; Sault Ste. Marie, Algoma Health Unit, 2,988,666; Scarborough, City of Scarborough Health Unit, 4,841,196; Simcoe, Haldimand-Norfolk Health Unit, 2,013,546; St. Thomas, Elgin-St. Thomas Health Unit, 1,899,503; St. Catharines, Niagara Region Health Unit, 6,424,030; Stratford, Perth District Health Unit, 1,612,113; Sudbury, Sudbury and District Health Unit, 5,741,942; Thunder Bay, Thunder Bay District Health Unit, 3,321,692; Timmins, Porcupine Health Unit, 3,529,365; Toronto, Borough of East York Health Unit, 2,747,657; City of York Health Department, 2,036,763; Toronto City Health Department, 13.994.176; Willowdale, North York Health Department, 6.916.328; Windsor, Metro Windsor-Essex Health Unit, 5,234,213; Woodstock, Oxford County Health Unit, 1.848.045.

## Family Planning (\$17,610,861):

Belleville, Hastings and Prince Edward Counties Health Unit, 268,391; Bracebridge, Muskoka-Parry Sound Health Unit, 201,201; Brampton, Peel Regional Health Unit, 1,264,230; Brantford, Brant County District Health Unit, 299,071; Brockville, Leeds, Grenville and Lanark District Health Unit, 406,173; Chatham, Kent-Chatham Health Unit, 191,362; Cobourg, Haliburton, Kawartha, Pine Ridge Health Unit, 270,653; Cornwall, Eastern Ontario Health Unit, 357,304; Etobicoke, City of Etobicoke Health Unit, 355,427; Fergus, Wellington-Dufferin-Guelph Health Unit, 408,970; Hamilton, Hamilton-Wentworth Health Unit, 677,528; Kenora, Northwestern Health Unit, 291,531; Kingston, Kingston, Frontenac and Lennox Health Unit, 285,604; Kirkland Lake, Timiskaming Health Unit, 118,075; Kitchener, Waterloo Regional Health Unit, 415,525; London, Middlesex-London Health Unit, 529,065; Midhurst, Simcoe County Health Unit, 640,295; Newmarket, York Regional Health Unit, 409,054; North Bay, North Bay and District Health Unit, 297,960; Oakville, Halton Regional Health Unit, 300,811; Oshawa, Durham Regional Health Unit, 494,008; Ottawa, Ottawa-Carleton Regional Health Unit, 708,694; Owen Sound, Bruce-Grey Owen Sound Health Unit, 259,417; Peterborough, Peterborough County Health Unit, 216,415; Sarnia, Lambton Health Unit, 273,526; Sault Ste. Marie, Algoma Health Unit, 282,270; Scarborough, City of Scarborough Health Unit, 619,531; Simcoe, Haldimand-Norfolk Health Unit, 238,149; St. Thomas, Elgin-St. Thomas Health Unit, 139,520; St. Catharines, Niagara Regional Health Unit, 702,437; Stratford, Perth District Health Unit, 170,436;

Sudbury, Sudbury and District Health Unit, 322,294; Thunder Bay, Thunder Bay District Health Unit, 352,617; Timmins, Porcupine Health Unit, 271,423; Toronto, Borough of East York Health Unit, 456,996; City of York Health Department, 175,029; Toronto City Health Department, 2,529,874; Willowdale, North York Health Department, 684,288; Windsor, Metro Windsor-Essex Health Unit, 441,069; Accounts under \$109,000-284,638.

## Speech and Audiology Programs (\$3,383,054):

Bracebridge, Muskoka Spa, 181,394; Kenora, Northwestern Spa, 275,965; Kingston, Kingston, Frontenac and Lennox, 169,209; Kirkland Lake, Timiskaming Spa, 228,282; North York, The Aphasia Centre—North, 572,632; Sault Ste. Marie, Algoma Spa, 157,214; Timmins, Porcupine Spa, 243,158; Toronto, Canadian Hearing Society, 612,369; Speech Foundation of Ontario, 561,124; Accounts under \$109,000—381,707.

#### Outbreaks of Diseases (\$24,544,258):

Government Pharmacy Account, 23,747,513; National Food Distribution Centre for the Treatment of Hereditary Metabolic Diseases Inc., 508,732; Accounts under \$109,000-288,013.

## AIDS Prevention and Control (\$13,604,731):

Belleville, Hastings and Prince Edward, 142,412; Brampton, Peel Regional Health Unit, 555,448; Brantford, Brant County District Health Unit, 115,065; Brockville, Leeds, Grenville and Lanark, 111,454; Chatham, Kent-Chatham Health Unit, 110,040; Etobicoke, City of Etobicoke Health Unit, 158,448; Fergus, Wellington-Dufferin Health Unit, 114,113; Guelph, AIDS Committee of Guelph, 162,427; Hagersville, Chiefs of Ontario, 260.926: Hamilton, Hamilton AIDS Network, 278,497; Hamilton-Wentworth Health Unit, 335,462; Kingston, Kingston AIDS Project, 125,633; Kingston Frontenac Lennox and Addington, 197,181; Kitchener, AIDS Committee Cambridge, 151,311; Waterloo Regional Health Unit, 496.585; London, AIDS Committee of London, 299.896; Middlesex-London Health Unit, 156,040; Midhurst, Simcoe County Health Unit, 329,019; Newmarket, York Region Health Unit, 313,086; North Bay, North Bay and District Health Unit, 139,123; Oakville, Halton Region Health Unit, 137,846; Oshawa, Durham Regional Health Unit, 204,864; Ottawa, AIDS Committee of Ottawa, 381,346; Ottawa-Carleton Regional Health Unit, 639,453; Peterborough, Peterborough AIDS Resource, 160,488; St. Catharines, AIDS Committee of Niagara, 160,991; Niagara Regional Health Unit, 291,302; Sudbury, AIDS Committee of Sudbury, 278,176; Sudbury and District Health Unit, 152,548; Thunder Bay, AIDS Committee of Thunder Bay, 309,635; Thunder Bay District Health Unit, 109,848; Toronto, AIDS Committee of Toronto, 366,522; AIDS Community Based, 119,897; Black Coalition of AIDS Prevention, 120,193; Borough of East York Health Unit, 155,892; Hemophilia Ontario, 247,818; Toronto City Health Department, 1,494,720; Toronto People With AIDS Foundation, 314,548; Willowdale, North York Health Unit, 350,016; Windsor, AIDS Committee of Windsor, 247,416; Metro Windsor Essex Health Unit, 175,552; Accounts under \$109.000-2.633.494.

Tuberculosis Prevention (\$1,198,702):

Government Pharmacy Account, 1,103,731; Accounts under \$109,000-94,971.

#### Venereal Disease Control (\$445,196):

City of Toronto, 225,000; Government Pharmacy Account, 136,220; Accounts under \$109,000-83,976.

Association of Local Official Health Agencies (\$265,292).

Ontario Council on Community Health Accreditation (\$68,100): Accounts under \$109,000—68,100.

Ontario Public Health Association (\$59,800).

Miscellaneous Grants (\$49,550).

Laboratory Proficiency Testing (\$2,350,679): Ontario Medical Association, 2,350,679.

Payments to Ambulance Service Local Government (\$39,657,950):

Kenora, Township of Sioux Narrows, 393,008; Longlac, Longlac Volunteer Ambulance, 111,531; Massey, Municipality of Massey Ambulance, 111,606; Minden, Haliburton County Ambulance, 1,079,133; Nakina, Nakina Volunteer Ambulance, 122,038; Noelville, Noelville Ambulance Service, 145,983; South River, South River Ambulance, 175,859; Temegami, Temegami Ambulance Service, 178,626; Toronto, Municipality of Metro Toronto Ambulance, 36,376,514; Wasaga Beach, Town of Wasaga Beach, 527,713; White River, White River Ambulance, 176,716; Accounts under \$109,000—259,223.

Payments for Ambulance and Related Emergency Services (\$167,189,587):

Public Hospitals and Private Operators:

Ajax, Ajax and Pickering General, 1,601,555; Alexandria, Alexandria and District, 350,438; Alfred, Alfred and District Ambulance, 233,447; Alliston, Stevenson Memorial Hospital, 533,233; Almonte, Almonte General, 369,038; Amherstburg, Amherstburg Anderson, 392,765; Ancaster, Township of Ancaster, 435,220; Atikokan, Atikokan General, 196,822; Bancroft, 674109 Ontario Inc. (Ambulance), 518,528; Barrie, Royal Victoria, 2,663,053; Barry's Bay, St. Francis Memorial, 370,102; Beaverton, Beaverton Ambulance, 2,490,637; Belleville, Belleville General, 424,711; City Ambulance of Quinte Ltd., 1,678,753; Lasalle Ambulance Service, 596,018; Blind River, St. Joseph's General, 391,669; Bobcaygeon, Bobcaygeon Ambulance, 373,276; Bolton, Bolton and District, 246,262; Bracebridge, Muskoka Ambulance. 1,549,664; Bradford, Lewis Ambulance, 447,570; Brampton, Peel Memorial, 193,189; Brantford, Brant County Ambulance, 1,980,411; Brigden, Parkway Ambulance Service, 239,923; S.B. Brigden and District Ambulance, 298,981; Brockville, Brockville General, 638,546; Burlington, Joseph Brant Memorial, 157,984; Cambridge, Cambridge Memorial, 1,225,773; Campbellford, Campbellford Memorial, 708,381; Carleton Place, Alan Barker Ambulance, 155,215; Carleton Place and District Memorial, 260,000; Carleton Place/Richmond Ambulance, 662,980; Chapleau, Chapleau General, 217,185; Chatham, Chatham and District Ambulance, 2,204,094; Chatham and District Ambulance, 110,017; Cobourg, Lakeshore Emergency Service, 1,366,776; Cochrane, Lady Minto Hospital, 354,249; Colborne, Rutherford's Ambulance, 218,797; Collingwood, McKechnie Ambulance Service, 956,874; Dashwood, Hoffmans Ambulance, 440,270; Deep River, Deep River Hospital, 234,891; Delhi, Murphy Ambulance, 303,108; Dryden, Dryden District General, 230,547; Dunnville, Haldimand War Memorial, 433,890; Durham, Durham Memorial, 403,658; Elliot Lake, Elliot Lake Ambulance Service, 334,961; St. Joseph's General, 201,298; Englehart, Englehart and District, 260,816; Espanola, Espanola Ambulance Service, 560,021; Forest, Forest District Ambulance, 512,708; Fort Frances, Riverside Health Care Facility, 970,672; Gananoque, Gananoque Provincial Service, 481,477; Georgetown, Georgetown Volunteer Ambulance, 261,001; Geraldton, Fawcett Ambulance, 323,698; Glencoe, Lambton Middlesex/Glencoe, 557,429; Goderich, Alexandra Marine and General, 565,094; Grimsby, West Lincoln Ambulance, 610,959; Guelph, Royal City Ambulance, 1,772,025; Hagersville, West Haldimand General, 630,764; Haileybury, Buffam Ambulance, 731,767; Hamilton, Chedoke-McMaster Hospitals, 323,021; Flamborough District Ambulance, 1,056,689; Fleetwood Ambulance, 2,957,592; Hamilton Civic, 781,214; Superior Ambulance Service, 3,921,230; 501781 Ontario Ltd., 132,514; Hanover, Hanover and District, 410,489; Harrow, Harrow Ambulance Service Ltd., 400,202; Hawkesbury, Noel Ambulance, 799,677; Hearst, Notre Dame, 341,643; Hornepayne, Hornepayne Community, 222,188; Huntsville, Huntsville District Memorial, 1,089,873; Ignace, Mary Berglund Community Health Centre, 140,612; Iroquois Falls, Anson General, 304,892; Kanata, Arnprior and Kanata Ambulance, 1,034,175; Kapuskasing,

Sensenbrenner, 428,519; Kenora, Lake-of-the-Woods, 1,080,625; Kingston, Hotel Dieu, 2.954,027; Kirkland Lake, Kirkland Lake and District, 678,933; Kitchener, Kitchener-Waterloo Regional Ambulance, 2,496,038; Langton, Verhoeve Ambulance, 184,292; Leamington, SunParlour Ambulance, 2,372,298; Lindsay, Lindsay and District Ambulance, 1,620,971; Listowel, Listowel Memorial, 312,869; Little Current, Manitoulin Ambulance, 1,107,863; London, Thames Valley Ambulance, 3,260,330; Thames Valley Medic-Aid Ltd., 132,514; Victoria Hospital, 201,490; Lucan, Lucan Ambulance, 227,853; Lyndhurst, North Leeds Ambulance, 209,713; Mactier, Jordan's Ambulance, 224,039; Manitouwadge, Manitouwadge General, 322,270; Marathon, Wilson Memorial General, 316,736; Markdale, Centre Grey General, 267,475; Matheson, Bingham Memorial, 183,065; Mattawa, Mattawa General, 143,387; Meaford, Meaford General, 510,780; Midland, Midland and District Ambulance, 1,066,666; Moosonee, James Bay General, 648,148; Mount Forest, Mount Forest Ambulance Service, 651,350; Newmarket, York County, 1,053,515; Niagara Falls, Greater Niagara General, 194,563; Niagara-on-the-Lake, Niagara-on-the-Lake General Hospital, 394,083; Nipigon, Nipigon District Memorial, 464,625; Nobleton, Nobleton Ambulance, 455,078; North Bay, North Bay Civic, 2,192,121; Northbrook. Northbrook Area Volunteer, 127,189; Oakville, District of Halton and Mississauga, 6,537,730; Orangeville, Dufferin Area, 960,058; Oshawa, Oshawa General, 171,685; Ottawa, Elisabeth Bruyere Health Centre, 1,722,378; Ottawa General, 584,768; Parham Ambulance, 277,617; Owen Sound, Grey Bruce Regional Health, 118,783; Owen Sound Emergency Service, 2,070,267; Palmerston, Palmerston General, 396.039: Parkhill, North Middlesex Ambulance Ltd., 248,937; Parry Sound, Parry Sound General, 1,136,804; Pembroke, Pembroke General, 1,133,985; Upper Ottawa Valley Ambulance, 400,630; Perth, Great War Memorial, 642,914; Peterborough, Peterborough Civic, 1,816,659; Petrolia, Petrolia District Ambulance, 360,470; Port Colborne, Port Colborne Ambulance, 763,903; Port Rowan, Medical Centre Management Board Ambulance, 198,196; Prescott, Osgoode and District Ambulance, 362,968; St. Lawrence and District Ambulance, 157,448; St. Lawrence and District Ambulance, 4,517,080; Red Lake, Margaret Cochenour Memorial, 373,436; Rockland, Rockland and Orleans Ambulance, 1,241,735; Rodney, Rodney Ambulance, 399,981; Sarnia, Sarnia General, 1,144,551; Sault Ste. Marie, Plummer Memorial Public, 2.016.785; Schreiber, North Shore Ambulance Service, 150,840; Seaforth, Seaforth and Clinton Ambulance, 446,473; Shelburne, Shelburne District, 420.398; Simcoe, Green's Ambulance, 1,298,001; Sioux Lookout, Sioux Lookout General, 464,284; Smithville, Books Ambulance, 200,537; Smooth Rock Falls, Smooth Rock Falls Hospital, 150,157; St. Catharines, Hotel Dieu, 1,820,632; St. Mary's, St. Mary's Hospital, 198,475; St. Thomas, St. Thomas Elgin General, 1,066,216; Stratford, Stratford Ambulance, 455,636; Stratford General, 644,088; Strathroy, Denning Brothers Ambulance, 662,143; Streetsville, Lee Ambulance Service, 1,063,830; Sturgeon Falls, West Nipissing General, 498,674; Sudbury, Sudbury and District Ambulance, 3,787,359; Sudbury General Hospital, 221,698; 900378 Ontario Ltd., 141,243; Terrace Bay, McCausland Hospital, 273,667; Thedford-Gilpin, A696233 Ontario Ltd., 202,765; Thunder Bay, McKellar General Hospital, 518,919; Thunder Bay Ambulance Service, 132,514; Thunder Bay Ambulance Service, 2,049,719; Tillsonburg, Tillsonburg District Memorial, 310,094; Timmins, Corp. of City of Timmins, 145,496; Porcupine Area Ambulance, 1,406,598; St. Mary's General Hospital, 113,328; Toronto, Air and Out of Province Ambulance, 26.313.390; Metro Toronto District Health Council, 137,686; Ontario Council of the Order of St. John, 368,239; Sunnybrook Medical Centre, 393,740; Toronto Hospital Corporation, 403,519; Trenton, Rushnell Ambulance, 744,036; Uxbridge, Uxbridge/ Stouffville Ambulance, 1,084,525; Walkerton, County of Bruce General, 783,768; Wallaceburg, Sydenham District Hospital, 803,121; Wawa, Lady Dunn Hospital, 252,065; Whitby, Whitby Ambulance, 1,524,959; Wiarton, Bruce Peninsula Health Service, 393,885; Windsor, Salvation Army Grace Hospital, 348,215; Wingham, Wingham and District Hospital, 484,072; Woodstock, Woodstock Ambulance

Operating, 1,537,346; Zurich, Zurich Ambulance Service, 258,478; Accounts under \$109,000-3,726,326.

#### Assistive Devices (\$85,735,859):

Aerocare Home Medical Ltd., 213,424; Amherst Home Health Care Centre, 398,393; ARS Vitalaire, 1,219,810; Audiology Centre, 168,509; Audiology Clinic, 112,934; Audiology Services, 132,576; A.G. Neale Ltd., 152,717; Barrie Hearing Aid Centre, 121,609; Beltone Better Hearing Centre, 143,219; Beltone Hearing Aid Service, 377,794; Benford Medical Surgical Supplies Ltd., 157,617; Big V Pharmacies Co. Ltd., 231, 204; Bloorview Children's Hospital, 385,024; Brampton Hearing Aid Services Ltd., 442,685; Brant Arts Dispensary Ltd., 168,572; Burrows Medical Oxygen Ltd., 795,589; B.A. Hall and Associates Ltd., 123,604; Calmar Orthopaedics, 248,204; Canada Care Home Health Inc., 764,233; Canada Hearing Centre Ltd., 109,094; Canadian Centre for Prosthetics Inc., 409,917; Canadian Hearing Society, 1,952,096; Canadian Home Therapy Ltd., 235,648; Canadian Medical Gases Inc., 192,945; Capital Ostomy Corner, 249,495; Cardio-Pulmonary Services Inc., 196,062; Care-Plus, 923,516; Centre for Sight Enhancement, 681,150; Chedoke-McMaster Hospital/Prosthetics and Orthotics, 1,484,386; Children's Hospital of Eastern Ontario, 589,584; Children's Rehabilitation Centre of Essex County, 327,276; City Hearing Aid Centre, 164,670; Clark Ostomy Supply Co., 172,320; Clinical Orthotic Consultants, 240,553; Conval-Aid Inc., 841,623; Cowell Home Health Care and Fitness Supplies Inc., 870,658; Custom Orthotics of London, 328,015; Dale's Pharmacy Ltd., 363,978; Davidson Hearing Aid Centre Ltd., 339,524; Db Audiology Clinic, 140,487; Dean Russell Ltd., 235,244; Dell Pharmacy, 366,897; Design Prosthetic Appliance Company, 160,828; Dominion Hearing Aid Clinic, 162,144; Don Mills Hearing Aids, 129.351: Doncaster Home Health Care Centre, 6.397.864: Doncaster Medical, 537.415: Durham Medical (1983) Ltd., 439,217; Ellis Hearing Aid Service, 138,165; Erinoak Serving Young People With Physical Disabilities, 339,424; Five Counties Children's Centre, 157,852; Freeport Hospital, 176,719; Gene Morell, 193,466; Gordner's Pharmacy Ltd., 132,355; G.A. Ingram Company (Canada) Ltd., 737,990; Hamilton Prosthetics and Orthotics of London, 288,484; Handicaps Mobile Supplies and Repair, 715,312; Harold K. Arnold Hearing Aids Ltd., 326,304; Harwill Mobility Products, 186,555; Headley Medical Supplies, 929,519; Health Care I.D.A. Pharmacy, 134,314; Hearing Aid Centre, 209,548; Hearing Aid Dispensary of Burlington, 206,527; Hearing Care Centre, 116,546; Hearing Clinic, 441,690; Hearing Institute Ltd., 375,008; Hewitt Therapy Services Inc., 260,621; Hitchon's Hearing Centre, 167,717; Home Health and Medical Supplies, 111,337; Hospital for Sick Children, 460,943; House of Kraft, Orthopaedic Institute Ltd., 423,798; Hugh MacMillan Rehabilitation Centre, 2,474,247; Hugh Walter Barclay Orthotics Inc., 119,159; Hunt's Convalescent Equipment Ltd., 456,713; Icher Hearing Centres Ltd., 111,140; Imperial Optical Ltd., 228,845; Inter-City Medigas Inc., 545,449; Jobst Service Centre, 149,886; K and H Audiology Services, 173,793; Kawartha Orthopaedic Services, 248,659; Kelly's Drug Store, 147,017; Kingston General Hospital, 435,759; Kingston Hearing Centre, 181,382; Kingston Oxygen and Medical Supply, 387,546; Kintech Orthopaedics Ltd., 263,584; Lakeshore Paramedical, 111,800; Lakeside Homecare Services Ltd., 361,591; Lambton Professional Home Health Care Corp., 174,201; Laurentian Hospital, 260,824; Learnington Medical Supplies and Services, 127,560; Leckie Hearing Services, 157,823; Lewis and Krall Pharmacy Ltd., 200,196; Limestone Medical Inc., 275,595; London Audiology Consultants, 109,570; London Ear Clinic, 244,176; London Ostomy Centre, 547,745; London Prosthetics Company Ltd., 375,274; Major Medical Supplies Ltd., 433,313; McCall Drug Company Ltd., 134,354; McIntyre Hearing Aid Service, 179,993; Medicair, Homecare Equipment and Service Ltd., 206,365; Medical Arts Pharmacy, 198,188; Medical Centre Drugs, 137,737; Medical Mart Supplies Ltd., 324,278; Medigas Inc., 1,138,860; Miloco, 139,457; Mississauga Hearing Aid Centre, 244,600; Motion Specialties, 3,109,327; New Reflection Mastectomy Boutique, 123,522; Niagara Prosthetics and Orthotics, 488,371; North Bay Audiology Clinic, 178,706; North Eastern Amputee and Orthopaedic Supply Centre, 146,551; Ontario Medical Supply, 188,915; Ontario Ostomy Supply, 484,037; Orthopaedic Appliance Research Ltd., 206,570; Orthopaedic Services, 818,804; Oxy-Med Ltd., 304,113; Parker Pharmacy, 309,249;

Parkwood Hospital, 150,503; Pharmashield Dispensary Ltd., 169,563; Preston Medical Pharmacy, 128,840; Professional Hearing Service, 426,425; Professional Mobility and Medical Supplies, 259,209; Professional Respiratory Home Care Service Corporation, 435.483: Prosthetics Arts, 410,856; Prosthetics/Orthotics Ltd., 371.826; Protechnique Orthopaedic Appliance Laboratory, 353,066; Regional Hearing Consultants Inc., 311,764; Rehabilitation Centre, 471,092; Reid's Respiratory Services Company Ltd., 215,551; Respircare Inc., 1,046,977; Riverdale Prosthetics, 124,194; Robillard Hearing Aid Centre, 291,254; Sarnia and District Children's Treatment Centre, 112,052; Sault Ste, Marie Audiology, 113,205; Schlemmer Hearing Aid Service, 132,054; School of Optometry-Centre For Sight Enhancement, 500,076; Sheridan Hearing Service, 113,213; Shopper's Drug Mart, 1,764,193; Shopper's Home Health Care Centre, 773,620; Simcoe Hearing Aid Centre, 125.733: Sound Communication, 176,383; Sound Hearing Inc., 126,819; Specialty Food Shop, 126,100; Spectrum Orthopaedic Services Inc., 198,817; Starkman Surgical Supply Ltd., 501,698; Stephen L. Grundy Company, 123,129; Sunnybrook Centre For Independent Living, 956,329; Thames Valley Children's Treatment Centre, 431,391; Thanberst Hearing Aid Service, 176,342; Therapist's Choice Medical Supplies Inc., 604,764; Therapy Supplies and Rental Ltd., 2,277,407; Thomas Specialty Health Care, 134,125; Thunder Bay Orthopaedic Inc., 417,487; Toronto Orthopaedic Appliance Services, 392,519; Truppe Health Care Products and Service Ltd., 338,386; T. Eaton Company Limited, 590,365; Ultramatic Mobility Freedom II Inc., 1,685,323; Union Hearing Aid Centre Ltd., 272,954; Upper Canada Hearing and Speech Centre, 198,920; Ventor Inc., 187,430; Warren's Respiratory Therapy Services, 110,402; Webb Ocular Prosthetics, 375,735; West Park Hospital, 194,515; West Park Prosthetic Manufacturing Ltd., 609,400; Wilder Medical Supply Ltd., 366,491; W. Ross MacDonald School, 137,801; Zenatone Corp., 228,387; Accounts under \$109,000-13,800,979.

Canadian Diabetes Association (\$854,800).

#### District Health Councils (\$14,387,471):

Barrie, County of Simcoe, 417,139; Brampton, Peel, 575,678; Brantford, Brant County, 384,673; Chatham, Kent County, 372,535; Cornwall, Eastern Ontario, 437,017; Fonthill, Niagara, 435,279; Guelph, Wellington-Dufferin, 400,226; Hamilton, Hamilton Wentworth, 736,257; Keewatin, Kenora Rainy River, 401,053; Kingston, Kingston Frontenac Lennox, 692,639; London, Thames Valley, 563,036; Oakville, Halton, 467,459; Oshawa, Durham Regional, 452,379; Ottawa, Ottawa-Carleton, 891,542; Owen Sound, Grey Bruce, 484,978; Parry Sound, West Muskoka-Parry Sound, 560,119; Peterborough, Haliburton-Kawartha, 476,105; Sarnia, Lambton District, 532,916; Sault Ste. Marie, Algoma, 401,066; Smiths Falls, Rideau Valley, 418,577; Sudbury, Manitoulin-Sudbury, 500,556; Thunder Bay, Thunder Bay, 386,524; Timmins, Cochrane, 556,602; Toronto, Metro Toronto, 1,294,071; Townsend, Haldimand-Norfolk, 534,373; Waterloo, Waterloo, 524,536; Windsor, Essex County, 407,196; Accounts under \$109,000—82,940.

#### Health Innovation Fund (\$7,689,128):

Addiction Research Foundation, 148,529; Chedoke McMaster Hospital, 186,262; Clarke Institute of Psychiatry, 296,786; Community Resource Centre, 163,284; East Region Mental Health Services, 135,054; Halton Hospital in the Home Program, 180,719; Lake of the Woods District Hospital, 457,717; Lakeshore Area Multi-Services Project Inc., 306,743; Leeds, Grenville and Lanark District Board of Health, 228,195; Leeds-Grenville Canadian Mental Health Association, 171,107; Madame Vanier Children Services, 430,313; McMaster University, 164,058; Mocreebec Association, 116,618; North York Hospital in the Home Program, 567,943; Oakville-Trafalgar Memorial Hospital, 111,032; Ontario Mental Health Foundation, 150,000; Ontario Prevention Clearinghouse, 141,400; Hospital in the Home for the Region of Peel, 322,551; Regional Municipality of Peel, 109,463; Prescott County Hospital, 598,320; St. Joseph Health Centre of London, 292,330; Metropolitan Toronto Library Board, 173,685; University of Western Ontario, 110,264; Accounts under \$109,000—2,126,755.

# **PUBLIC ACCOUNTS, 1991-92**

## MINISTRY OF HEALTH — Continued

Total Other Payments		16,204,277,030
----------------------	--	----------------

Statutory (\$71,416)

#### Minister's Salary (\$31,749)

Hon. F. Lankin	. April 22, 1991 to March 31, 1992	29,927
Hon. E. Gigantes	. April 1, 1991 to April 21, 1991	1,822

## Parliamentary Assistant's Salary (\$6,925)

P. Wessenger August 16, 1991 to March 31, 1992	6,135
B. Frankford April 1, 1991 to May 8, 1991	790

#### **Government Pharmacy Account (\$32,742)**

#### Purchases:

Abbott Laboratories Ltd., 394,683; AHS/Canlab, 78,528; Alcon Canada Inc., 57,451; Allied Medical Instruments Inc., 190,509; Apotex Inc., 280,851; Ayerst McKenna and Harrison Inc., 161,220; Becton Dickinson Canada Inc., 88,857; Bio Nuclear Diagnostics Inc., 136,401; Boyle-Midway (Canada) Ltd., 50,843; Bradcan Inc., 61,379; Bristol Laboratories of Canada, 257,167; Canadian Exim Corporation Ltd., 66,168; Ciba-Geigy Canada Ltd., 186,332; Colgate-Palmolive Canada, 184,529; Connaught Laboratories Ltd., 20,772,195; Crown Paper, 50,868; Cyanamid Canada Inc., 326,377; Diamed Lab Supplies Inc., 45,781; Druggists' Corporation Ltd., 181,917; Gallimore Enterprises Inc., 117,491; Glaxo Canada Inc., 439,535; Hoffman-La Roche Ltd., 180.724; IAF Biovac Inc., 923,805; ICN Canada Ltd., 73,061; Ingram and Bell Inc., 170,385; Johns Scientific, 74,114; Lander Company Canada Ltd., 398,138; McNeil Pharmaceutical (Canada) Ltd., 287,265; Medical Mart Supplies Ltd., 118,042; Medical Textiles Marketing Inc., 90.735; Medicom Products, 65.468; Merck Frosst Canada Inc., 3.664.015; Merrell Dow Pharmaceuticals (Canada) Inc., 612,353; Miles Canada Inc., 48,114; Novopharm Ltd., 386,251; Odonto Corporation Limited, 89,778; Ortho-McNeil Inc., 65,563; Parke-Davis Canada Inc., 171,789; Pfizer Canada Inc., 107,296; Pharmascience Inc., 312,240; Phoenix Biomedical, 56,857; Price Daxion, 72,433; Procter and Gamble Inc., 170,809; Protector Canada Inc., 64,458; Purdue Frederick Inc., 97,778; Rhone-Poulenc Rorer Canada Inc., 768,096; Rougier Inc., 78,585; Sandoz Canada Inc., 85,672; Smith and Nephew Inc., 77,333; Smithkline Beecham Pharma Inc., 485,412; Starkman Surgical Supply Ltd., 71,076; J. Stevens and Son Company Ltd., 51,200; Taro Pharmaceuticals Inc., 134,145; Technilab Inc., 115,581; Upjohn Company of Canada, 46,061; Warner-Lambert Canada Inc., 61,582; Whitehall-Robins Inc., 112,885; Wyeth Ltd., 106,027; 3M Canada Inc., 60,444; Accounts under \$44,000-1,201,844.

Government Pharmacy Account	35,886,496
Less: Distribution and cash sales	35,853,754
Excess of purchase over distribution and cash sales	32,742

# PUBLIC ACCOUNTS, 1991-92

# MINISTRY OF HEALTH — Concluded

## Summary of Expenditure

Total Expenditure, Ministry of Health		\$16,827,401,296
Statutory		16,827,329,880 71,416
Employee Benefits Travelling Expenses Other Payments	5,539,813	
Salaries and Wages		

# MINISTRY OF HOUSING

Hon. Evelyn Gigantes, Minister Hon. Dave Cooke, Minister

## DETAILS OF EXPENDITURE

Voted

### Salaries and Wages (\$66,401,548)

Temporary Help Services (\$2,235,303):

Consider Us Personnel Inc., 48,626; D.G.S. Group, 159,414; Linda Kaye and Associates Inc., 84,388; Ministries: Attorney General, 63,832; Management Board, 1,006,600; PD Bureau (England), 58,295; TOSI Temporary Office Services Inc., 144,776; Victor Temporary Services, 63,526; Accounts under \$44,000—605,846.

#### Employee Benefits (\$11,312,069)

Payments for: Canada Pension Plan, 946,475; Group Life Insurance, 120,548; Long Term Income Protection, 523,365; Employer Health Tax, 1,257,950; Supplementary Health and Hospital Plan, 428,461; Dental Plan, 370,421; Public Service Pension Fund, 3,978,575; Unfunded Liability— Public Service Pension Fund, 1,325,626; Unemployment Insurance, 1,743,063; Accounts under \$44,000—11,323.

Other Benefits: Maternity Leave Allowances, 260,859; Attendance Gratuities, 48,400; Severance Pay, 370,314; Death Benefits, 4,334; Voluntary Exit Options, 3,306.

Workers' Compensation Board, 12,283.

Less: Recoveries from Other Ministries (\$93,234): Accounts under \$44,000—93,234.

### Travelling Expenses (\$2,591,390)

Hon. E. Gigantes, 822; Hon. D. Cooke, 6,477; M. Harrington, 353; D. Burns, 698; T. Anderson, 13,367; C. Ashmore, 9,187; J. Babineau, 46,074; V.L. Banton, 8,980; A.R. Barnes, 8,249; J. Beckingham, 15,383; T.B. Beernink, 9,327; L. Blanchard, 23,135; W. Burningham, 6,895; W. Butcher, 19,848; D. Carlson, 13,570; M. Catahan, 10,544; S. Charlebois, 9,032; J. Childs, 13,768; K. Chislett, 14,347; A. Cox, 32,131; C. Daffern, 16,262; D.L. Davis, 14,220; C. Doherty, 19,324; P. Donnelly, 13,192; A.J. Durbacz, 15,776; A.J. Elias, 10,203; V.H. Evans, 18,157; D. Forester, 10,742; J.L. Girouard, 11,577; K.M. Giroux, 13,698; R. Glass, 13,075; L. Green, 10,421; M. Hagerman, 8,337; K. Hamilton, 14,821; R. Hennessy, 12,291; D.J. Herrington, 11,700; S.E. Humphrey, 9,690; T. Jones, 13,394; H. Kamphof, 12,424; J. Kerluck, 8,541; E. King, 12,394; M. Komendat, 9,199; M. Laing, 36,315; L. Landry, 16,505; P. Larouche, 9,327; C. Laundry, 8,578; R.J. Lefebvre, 8,397; A. Lever, 11,903; J. MacIsaac, 10,125; V. Makila, 10,532; R. Marsden, 13,279; C.H. Martin, 11,801; H. Martin, 12,281; M.J. Matiasek, 8,709; S.C. McElroy, 8,585; H.C. McEwen, 9,599; R. Metzger, 12,935; J. Middaugh, 9,458; L. Morrison, 10,111; M. Nock, 20,387; D. Pianosi, 10,283; D.S. Plummer, 12,729; D. Prosia, 9,747; L. Ramkhalawansingh, 8,586; M. Riopelle, 24,242; G. Rowat, 8,428; D. Saumur, 8,917; F. Scally, 18,806; P. Schafft, 9,707; I. Shulist, 9,087; M. Simonato, 8,130; J. Sloan, 17,467; H. Snyder, 34,817; H.W. Speck, 9,251; V. St. Pierre, 16,718; N.V. Stewart, 14,735; T.W. Studden, 22,134; D.W. Sunohara, 11,584; B.J. Sutherland, 24,582; R.C. Sutherland, 9,299; R. Sweeney, 8,552; K.W. Tilden, 12,785; T.C. Timson, 10,820; N. Trudel, 9,590; S. Upton, 8,314; R.G. Warner, 19,130; S. Weisberg, 8,895; A. Wheeler, 9,112; W.G. Williams, 12,583; D.A.M. Wilson, 9,978; D.R. Wright, 10,281; Accounts under \$8,000-1,411,649.

#### Other Payments (\$767,337,338)

Materials, Supplies, etc. (\$26,059,703):

Amanda Graphics Ltd., 139,587; Argue and Associates, 77,000; Asgard Systems Inc., 61,767; Babbco Office Services Ltd., 181,282; Bell Canada, 607,694; Bowdens, 45,531; Bullock Computer Partners, 81,275; Café Coco, 50,858; Canada Mortgage and Housing Corp., 185,102; Canada Post Corp., 792,522; Canadian Urban Institute, 59,189; Co-Op Housing Association of Ontario, 60,132; College Park Management Office, 92,768; Compugen Systems Ltd., 284,092; Computer Assist, 70,305; Computer Corp. of America, 74,691; Computerland, 510,524; Contractors Network Corp., 81,080; Crowntek Business Centres Inc., 685,333; D.G.S. Group, 63,089; Datatech Systems Ltd., 152,884; DI Associates Inc., 46,083; Dino Chiesa Consultant, 134,384; Dunn and Bradstreet, 576,440; Ernst and Young, 240,793; Ethnic Ad Inc., 48,803; Evelyn Brown Barrister and Solicitor, 107,367; Glenwood Appraisal Services, 205,131; Grand and Toy Ltd., 62,694; Harris Adacom Inc., 63,246; Hemson Consulting Ltd., 79,978; Hinds Brian Associates Ltd., 280,895; Hydra Computing Services, 57,625; Informetrical Research Group, 61,000; Inter-City Papers Ltd., 148,035; Interior Design Group, 165,659; ISM Information Systems, 582,098; J.T. Bowes Appraisal Corp., 75,540; KCL Data. 337.661: Kodak Canada Ltd., 82,021; L'École de Langues de la Cité, 51,378; Lingua Inc. Traductions, 62,121; Lintex Computer Group Inc., 90,950; M.R. Byrne and Associates Ltd., 50,982; Marshall Macklin Monaghan Ltd., 46,096; McCann Computer Systems Ltd., 159,166; Media Buying Services Ltd., 46,376; Megalith Technologies, 57,233; Metex Systems Inc., 113,797; Micro Mart, 89,664; Ministries: Attorney General, 2,942,907; Government Services, 2.862.387: Management Board. 217.116: Revenue, 143.381; N. Barry Lyon Consultants Ltd., 73,274; National Computer Professionals Inc., 121,960; Neucom Management Systems Inc., 110,214; Ontario Building Officials Association, 124,055; Ontario Non-Profit Housing Association, 66,615; Paulette N. Zulianello, 54,112; Perfect Printing Co. Ltd., 72,583; Polaris Consulting Services, 98,962; Postage By Phone, 206,300; Professional Computer Consultants Group Ltd., 51,000; Proteus Computer Systems Inc., 67,668; Purolator Courier Ltd., 160,471; Publications, Statistics Canada, 44,732; Reff Inc., 195,435; Robert Caplan, 139,249; Robert Kinghorn, 54,000; S K F Consulting, 90,176; STM Systems Corp., 967,763; Savin Canada Inc., 178,781; Standard Electric (Toronto, 1985) Inc., 687,528; Swansea Computer Specialists, 88,740; Telecompute Integrated Systems, 89,056; The Printing Market Ltd., 104,923; Training and Development Associates, 138,846; W.R. Kellough and Associates (Canada) Inc., 72,542; Western Management Consultants, 224,528; Xerox Canada Inc., 670,402; Xycorp Inc., 74,116; Accounts under \$44,000-6,385,960.

Less: Recoveries from Other Ministries (\$161,174): Skills Development, 161,174.

#### Grants, Subsidies, etc. (\$447,907,470):

ACLI Etobicoke Homes and Co-Op, 2,383,357; Access Better Living Inc. Group, 130,065; Adam Oliver Housing Co-Op, 549,965; Adult Cerebral Palsy Institute of Metropolitan Toronto, 178,216; Ajax Municipal Housing Corp., 1,667,863; Alexandria Non-Profit Housing Corp., 402,292; Algoma Residential Co-Op Inc., 136,998; All Saints Homes for Tomorrows Society, 637,808; Almonte Community Development Corp., 178,373; Alpha-Court Non-Profit Housing Corp., 337,198; Amherstburg Co-Op Homes Inc., 403,576; Amherstburg Non-Profit Seniors Housing Corp., 388,208; Anchorage Homes Services and Initiative Inc., 350,001; Anglican Houses, 1,150,471; Angus Legion Gardens Senior Citizen Complex, 473,769; Anselma House, 170,134; Arbour Village Co-Op Homes Inc., 620,883; Arkona Lions Non-Profit Housing Inc., 119,423; Armagh House, 176,104; Asher Christian Seniors Inc., 417,440; Ashwood Co-Op Homes Inc., 419,774; Atahvalpa Co-Op Homes (1987) Inc., 288,728; Atikokan Crisis Centre, 185,080; Azilda Senior Citizens Non-Profit Housing Corp., 193,224;

B'nai Brith of Canada, 2,239,955; Banbury Cross Housing Co-Op, 520,547; Bancroft Bible Chapel Non-Profit Housing, 347,619; Barrie Municipal Non-Profit Housing Corp., 3,290,705; Bastard and South Burgess Non-Profit Housing Corp., 145,513; Beek Lindsay Seniors Residences Cornwall Inc., 389,245; Beendigan Inc., 445,213; Belle River Co-Op Homes Inc., 332,331;

168

Belleville Emmanuele Residences, 432,125; Belleville Non-Profit Housing Corp., 595,613; Belmore Non-Profit Housing Corp., 121,952; Bethany Co-Op Homes Inc., 689,236; Bethel Seniors Apartment Sarnia Inc., 325,613; Bethlehem Housing Project of Niagara, 339,622; Better Canada Homes Non-Profit Corp., 481,320; Better Living Residential Co-Op, 440,520; Bogart Creek Co-Op, 625,902; Bonaventure Place Housing Co-Op, 474,333; Borilia Co-Op Homes Inc., 451,638; Bracebridge Municipal Non-Profit Housing Corp., 193,764; Branch #133 Legion Village, 192,127; Briar Rose Co-Op Homes Inc., 253,970; Bruce County Non-Profit Housing Corp., 146,947;

- CRC Self Help Inc., 1,455.542; Cambridge Non-Profit Housing Corp., 1,394,953; Canada Mortgage and Housing Corp. Mortgage Administration-Project 5933, 1,592,542: Canadian Mental Health Association-Elgin Branch, 115.324; Canadian Mental Health Association-Perth County, 191,751; Canadian Mental Health Association-Peterborough, 1.012.202: Canadian Mental Health Association-Welland, 115,103; Caputo Sarlo and Irwin in Trust, 300.000; Cardinus Housing Co-Op, 703,337; Casa Bella Senior Citizens Apartment Inc., 435,564; Castle Arms Non-Profit Apartment Corp., 549,183; Castlegreen Co-Op Inc. and CMHC Project 5910, 375,988; Cencourse Project Inc., 257,923; Centre for Equality Rights in Accomodation, 275,000; Centre Ste-Thérèse, 224,604; Centretown Citizens Corp., 1,884,494; Centreville '1' and '2', 183,386; Charles Darrow Housing Co-Op, 1,089,300; Chatham Hope Non-Profit Housing Corp.-Phase 1, 1,337,828; Chelsea Green Home Society, 306,554; Cheshire Homes Foundation, 131,400; Christian Horizons, 175,356; Church of the Atonement (Alderwood) Senior Citizens Project, 147,853; City of Hamilton, 660,539; City of Hamilton Municipal Non-Profit Housing Corp., 2,668,492; City of Kitchener, 132,223; City of London, 285,278; City of Niagara Falls Non-Profit Corp., 1,142,609; City of Ottawa, 2,874,725; City of Ottawa Non-Profit Housing Corp., 12,948,872; City of Thunder Bay Non-Profit Housing Corp., 2,743,158; City of Toronto Non-Profit Housing Corp., 13,765,617; City of Windsor, 117,755; Clairvue Housing Co-Op, 380,651; Clifford Housing Corp., 157,873; Cobourg Non-Profit Housing Corp., 935,861; Cochrane Housing Support Services Inc., 295,541; College Green Co-Op Homes Inc., 643,698; Columbus Club of Sault Ste. Marie-Phase-2, 506,872; Columbus Estates of Chatham Inc., 1,054,493; Columbus House (Pembroke) Inc., 123,699: Columbus Non-Profit Housing of Strathroy, 155,421; Columbus Place Inc., 387,160; Community Living Association for South Simcoe, 133,367; Community Living Timmins/ Integration Communaitaire, 157,144; Community Works Non-Profit Housing Corp., 930,671; Collingwood Municipal Non-Profit Housing, 528,715; Co-op d'habitation Voisins Inc., 172,759; Copernicus Lodge and CMHC, 117,663; Coral Non-Profit Homes (Barrie) Inc., 426,516; Corktown Co-Op Homes Inc., 490,344; Cornwall Municipal Non-Profit Housing Corp., 682,929; Cornwall Non-Profit Housing Corp.—Phase III, 599,221; Country Spirit Co-Op Homes Inc., 272,604; Crisis Centre North Bay, 350,105; Cypriot Homes of the Kitchener-Waterloo Area, 737,211;
- Dalhousie Non-Profit Housing Co-Op, 242,536; Delaware Lions Non-Profit Apartment Corp., 127,223; Dereham Forge Housing Co-Op, 294,484; Dorothy Klein Seniors Housing, 1,497,483; Drumbo and District Housing Corp., 206,831; Dryden Municipal Non-Profit Housing Corp., 370,173; Dufferin Association for Community Living, 160,783; Dufferin Gardens Co-Op Homes Inc., 210,301; Duffin's Creek Co-Op Homes, 868,894; Dundas Valley Non-Profit Housing Corp., 588,129; Dunnville Non-Profit Housing Corp., 3,857,454;
- EFBC Non-Profit Housing Corp., 578,153; Ebony Group Community Homes of Hamilton, 211,042; Ecuhome Corp., 306,393; Edenwood Seniors Village Inc., 475,715; Eileen Tallman Co-Op Homes of Ottawa-Carleton, 117,706; Elliot Lake Municipal Non-Profit Housing Corp., 160,167; Ellwood House Inc., 266,517; Embro Seniors Housing Corp., 190,663; Emily Murphy Non-Profit Housing Corp., 509,424; Emmanuel Lutheran Manor Victoria Village, 815,721; Eramosa Non-Profit Housing Corp., 146,077; Erin Court Co-Op Homes Inc., 3,007,225; Espanola Non-Profit Housing Corp., 340,878; Evangel Hall Non-Profit Housing Corp., 657,567; Exandarea Meadows Housing Co-Op, 225,707;

- Faith Non-Profit Housing Corp. (Fort Frances) Inc., 354,781; Family Transition Place, 123,323; Federation of Metro Tenants' Association, 116,667; First Erdelyi Non-Profit Housing Corp., 559,785; First Place Hamilton Senior Citizen Project, 129,540; First Step Non-Profit Homes of Toronto, 260,264; Forest Quarter Family Residence Inc., 173,107; Formosa Seniors Non-Profit Housing Corp., 246,437; Frontier's Foundation (Operation Beaver), 499,776; Fort Erie Municipal Non-Profit Housing Corp., 523,198; Fort William Legion Branch #6 Housing, 342,047; Forum Italia Non-Profit Housing Corp., 4,035,514; Foyer Richelieu, 256,823; Fraser and Beatty Barristers and Solicitors, 2,448,000; Fred Victor Mission, 993,045; Friuli Benevolent Corp., 1,220,531;
- GT Senior Apartment of Arnprior Inc., 197,603; Gananoque Housing Inc., 137,427; Genesis (London) Housing Co-Op Inc., 270,913; George Jeffrey Childrens Treatment Centre, 124,744; Geraldton Municipal Non-Profit Corp., 207,875; Gerousia Inc., 109,187; Gilzean's Creek Housing Co-Op, 254,496; Glen Davis Equities Ltd., 608,994; Glen Gardens Housing Co-Op Inc., 874,064; Glencoe District Lions Non-Profit Housing, 165,884; Glengarry Non-Profit Housing Corp., 1,781,389; Gloucester Municipal Non-Profit Housing, 810,732; Gloucester Non-Profit Housing Corp., 255,998; Grace Hartman Housing Corp., 1,096,756; Grace Retirement and Community Enterprises Inc., 115,735; Grachanica Non-Profit Housing Corp., 203,862; Grand River Non-Profit Housing Corp., 307,854; Gravenhurst Non-Profit Housing Corp., 166,850; Greek Orthodox Community of The Holy Trinity Church Non-Profit Housing Corp., 145,496; Grenville Street Co-Op Housing, 339,000; Grey Bruce Community Health Corp., 149,182; Guelph Services for the Physically Disabled, 143,078;
- H.O.P.E. (Housing Our People Economically), 659,905; Habitat Boreal Inc., 500,559; Half Way House, 172,211; Haliburton Community Housing Corp., 259,056; Halton Adolescent Support Services, 119,814; Halton Development and Non-Profit Housing Accomodation Corp., 1,664,588; Hamilton Baptist Non-Profit Homes, 1,356,030; Hamilton East Kiwanis Non-Profit Homes, 479,875; Hamilton Portuguese Community Homes Inc., 522,257; Harbour Channel Housing Co-Op, 1,216,610; Hawkesbury Housing Corp., 200,463; Hawkesbury Non-Profit Housing Corp., 409,840; Hazeldean Housing Co-Op, 1,039,765; Hearst Kapuskasing and Smooth Rock Falls Counselling Services, 151,279; Hearst Municipal Non-Profit Le foyer de l'Assomption, 114,777; Heathercross Charitable Foundation, 172,247; Heimathof Retirement Home Inc., 407,969; Hellenic Home for the Aged Inc., 429,928; Hiatus House, 338,339; Hillside Place-Peel Non-Profit Housing Corp., 131,289; Holy Cross Villa Non-Profit Housing Corp., 285,206; Homes First Society, 1,849,920; Homeward Family Shelter, 372,554; Hope Seniors Centre—Danforth, 546,195; Hostel Services (Durham Region) Inc., 462,178; House of Compassion, 183,246; House of Friendship of Kitchener, 723,463; Houselink Community Home (63 Alhabra Ave.), 630,565; Houselink Community Homes, 697,197; Houses Opening Today Toronto Inc., 377,059; Housing Development Resource Centre, 140,000; Housing Help/ Aide Logement, 140,000; Huntsville Legion Seniors Manor Inc., 350,245;
- ITCA Community Involvement Inc., 494,494; Indo-Canadian Non-Profit Housing Corp., 436,986; Ingamo Family Homes, 296,359; Innstead Co-Op Inc., 265,746; Integrative Housing, 262,757; Inter-Faith Homes Corp., 451,844; Italian Canadian Benevolent Seniors Apartments Corp., 2,098,999;
- Jack Goodlad Senior Citizens Residence Corp., 1,531,490; Jaycees Brantford Non-Profit Homes Corp., 294,626; Jessie's Centre Non-Profit Homes, 420,704; John Fitzpatrick Steelworkers Housing Co-Op Inc., 2,263,079;
- K-W Habilitation Services, 213,053; Kalmar Co-Op and CMHC, 125,442; Kashadaying Residence Inc., 241,722; Kay Bee Seniors Non-Profit Housing, 169,988; Keith Whitney Homes Society, 1,683,503; Kenneth Crescent Non-Profit Homes Inc., 737,136; Kenogamisis Non-Profit Housing Corp., 153,921; Kenora Municipal Non-Profit Housing Corp., 1,370,745; Kingston Co-Op Homes Inc., 120,260; Kingston Homebase Non-Profit Housing, 194,588; Kingston Municipal Housing Non-Profit Organization, 405,925; Kingston Municipal Non-Profit Housing

Corp. (Town Homes Kingston), 144,221; Kinsmen Court Home for Men and Women, 266,503; Kirkland Lake Non-Profit Housing Corp., 482,438; Kitchener Alliance Community Homes Inc.—Westmount Lane, 1,296,253; Kitchener Housing Inc., 1,643,970; Kitchener-Waterloo Y.W.C.A., 587,503;

- LIUNA (Hamilton) Association, 1,337,663; La Co-Op d'habitation La Chaumière Inc., 214,006; La Paz Co-Op Homes Inc., 998,267; La Place Saint-Laurent, 340,203; La Résidence Richelieu Windsor Inc., 434,395; La Résidence La Joie à but non-lucratif de Ste Albert Inc., 231,939; La Societé Nolin de Sudbury Inc., 429,625; La Vérendrye Non-Profit Housing Corp. Inc., 578,103; Lakehead Christian Senior Citizen Apartment Inc., 358,773; Lancaster and District Non-Profit Housing Inc., 215,258; Learnington Municipal Non-Profit Housing Corp., 472,720; Leeds and Grenville Phased Housing, 109,443; Legion Village—96 Seniors Residence, 375,102; Leta Brownscombe Co-Op Homes Inc., 738,494; Lindsay Non-Profit Housing Corp., 524,706; Lions Douglas Heights Seniors Residence, 610,915; Lions' Club of Sault Ste. Marie Housing Corp., 515,891; Logement à but non-lucratif de la Corp. du village d'Alfred, 182,510; Lois Miller Co-Op Housing, 392,827; London Multicultural Housing Corp., 559,500; London Polonia Towers Inc., 413,803; London Second Stage Housing Committee, 430,084; Long Point Area Non-Profit Housing Corp., 468,198; Los Andes of Hamilton Co-Op Inc., 832,735; Loughborough Housing Corp., 442,818; Loyola Arrupe Corp., 1,658,702; Lucan Community Non-Profit Apartment Corp.-Lions Parkview Place, 251,284; Lutheran Community Housing Corp., 400,240; Lutheran Social Services (Owen Sound) Inc., 595,991;
- Machell's Corners Housing Co-Op, 230,649; Machin Municipal Non-Profit Housing Corp., 345,456; Madison Avenue Residences for Psychiatric Patients, 186,025; Main Stream, 235,603; Maison Fraternité (St. Cantin), 144,253; Maisons Co-Op St. Jacques Inc., 268,728; Manitouwadge Family Housing II, 272,661; Manitouwadge Municipal Non-Profit Housing Corp., 380,307; Maple Glen Housing Co-Op Inc., 361,548; Maple Heights Non-Profit Housing Corp., 227,891; Marathon Municipal Non-Profit Housing Corp., 760,381; Marconi Non-Profit Housing Corp., 1,207,779; Marmora District Non-Profit Housing Corp., 249,210; Mary Centre of the Archdiocese of Toronto, 122,518; Masaryktown Non-Profit Residences Inc., 2,106,949; Mason's Landing-Peel Non-Profit Housing Corp., 116,242; Massey Centre for Women, 653,752; Matrix Affordable Home for the Disadvantaged, 291,954; Maurice Coulter Housing Co-Op, 1,301,694; Meadowdale Community Housing Co-Op, 580,315; Melbourne Housing Corp., 214,429; Men's Support Services of York Region, 249,555; Menno Lodge of Aylmer Inc. Housing Committee, 201,326; Metro Tenants Legal Services, 128,011; Metropolitan Toronto Association for the Mentally Retarded, 1,131,873; Metropolitan Toronto Housing Co. Ltd., 22,553,439; Millbrook Non-Profit Housing Corp., 146,904; Milton Community Homes Inc., 376,510; Mimico Co-Op Homes, 1,881,622; Mission Services, 113,932; Moonstone Co-Op Homes Inc., 355,765; Moosonee Non-Profit Housing Corp., 1,134,183; Morley Municipal Housing Corp., 159,730; Mount Forest Non-Profit Housing Corp., 383,266; Mount Lakeview Non-Profit Housing Corp., 132,762; Mutually Assisting Residential Community, 166,814;
- Nainstay Group Home, 251,787; National Council of Jewish Women of Canada Inc., 279,609; Nepean Housing Corp., 1,351,597; New Beginnings Housing Project of Chatham, 132,834; New Generation Co-Op Homes, 373,023; New Haven Manor-Peel Non-Profit Housing Corp., 653,521; New Hope Housing Community Centre, 403,169; New Leaf Living and Learning Together Inc., 736,622; New Liskeard Non-Profit Housing Corp., 443,175; Niagara Neighbourhood Housing Co-Op Inc., 1,020,422; Nipigon Non-Profit Housing Corp., 125,706; North Bay Municipal Non-Profit, 652,909; North Hastings Non-Profit Housing, 132,578; Northern Regional Residential Treatment Program for Women, 121,159; North York Women's Shelter, 131,585; Northtown Co-Op Homes Inc., 666,382;
- Oakville Re-entry Homes Inc., 109,137; Oakwil Non-Profit Homes Corp., 414,290; Odell-Jalna Residences of London, 1,082,845; Ontario Housing Corp., 72,567,854; Ontario Metis and Aboriginal Association, 2,475,186; Open Door Concepts Welland Inc.—Canal View Homes, 813,736; Opeongo Non-Profit Community Development Inc., 409,534; Optimism Place Second Stage Residences Phase 2, 295,173; Organization for the Multi-Disabled (Thunder-

Bay) Inc., 162,002; Orion Co-Op Housing Corp., 493,562; Oshawa and District Association for Community Living, 398,948; Oshawa Branch #43 Legion Senior Citizen Manor Corp., 550,824; Oshawa Y.W.C.A., 665,172; Otonabee Municipal Non-Profit Housing Corp., 118,366; Ottawa Salus Corp., 141,165; Ottawa Vietnamese Non-Profit Residence Corp., 465,426; Ottawaska Housing Corp., 227,751; Our Lady of Smolensk Russian Orthodox Retirement Centre, 467,112; Owen Sound Municipal Non-Profit Housing Corp., 1,003,053;

- PAM Gardens Non-Profit Housing Inc.—Pondsview Point, 1,027,616; Parkview Retirement Village Community Association of York Region, 188,228; Parry Sound Friends of the Physically Handicapped, 264,235; Participation Lodge—Holland Centre, 161,205; Peace Ranch Inc., 162,552; Peel Non-Profit Housing Corp., 21,906,592; Percy Township Non-Profit Housing Corp., 189,644; Peterborough Young Women's Christian Association, 266,635; Phoenix Second Stage Non-Profit Housing, 339,482; Physically Handicapped Adult Residence Association, 719,255; Picton Seniors Non-Profit Housing, 294,100; Port Burwell Non-Profit Housing Corp., 155,324; Port Hope Municipal Non-Profit Housing Corp., 340,380; Porto Village Non-Profit Housing, 363,484; Prism Co-Op Homes Inc., 451,114; Project 441 Non-Profit Homes Corp. (Barrie), 383,892;
- Rakoczi Villa Non-Profit Housing Corp., 1,856,133; Red Rock Municipal Non-Profit, 151,365;
  Redlake Municipal Non-Profit, 616,814; Regeneration House Inc., 220,242; Region of York Housing Corp., 931,505; Regional Municipality of Durham Non-Profit, 279,404; Regional Municipality of Ottawa-Carleton, 160,000; Regional Municipality of Sudbury, 132,260;
  Residences Mutuelles (Legion #225), 148,485; Richmond Hill Co-Op Homes Inc., 1,395,417;
  Richmond Hill Ecumenical Homes Corp., 5,733,028; Ridley Terrace Non-Profit Homes Inc., 658,230; River Park Non-Profit Housing Corp., 1,410,150; Riverdale Housing Action Group, 323,779; Rockview Seniors Co-Op Homes Inc., 477,919; Rosetown Municipal Non-Profit, 775,921; Royal Oaks Co-Op Inc., 822,565;
- Saint Luke's Dixie Senior Residence Corp., 110,448; Saint Lukes Place, 155,563; Salvation Army Childrens Village, 184,561; Salvation Army-Mens Hostel, 279,793; Sampaguita Fillipino Village of Mississauga, 193,671; Sandhills Co-Op Homes Inc., 811,260; Saorsie Co-Op Homes Inc., 687,620; Scarborough Heights Co-Op, 1,460,415; Settlers Private Non-Profit Housing Corp., 365,415; Seven Maples Co-Op Homes Inc., 135,224; Shamrock Co-Op Homes, 1,479,599; Sionito Community Development Corp., 130,224; Society of St. Vincent de Paul, 188,796; Sons of Italy (Hamilton), 1,187,476; South Common Court-Peel Non-Profit Housing Corp., 128,451; South Niagara Gateway Family Homes Corp., 589,206; Spirit of 1919 Housing Co-Op Inc., 546,521; Spruce Court Co-Op and CMHC-Project 30594, 145,000; Spruce Lodge Non-Profit Housing Corp., 535,395; St. Andrew Thomas Senior Housing Project, 342,579; St. Catharines Association for Community Living, 111,019; St. Catharines Senior Citizens Residences Inc., 368,514; St. Clair O'Connor Community Inc., 300,382; St. Demetrius (Ukrainian Catholic) Building Corp., 220,113; St. George Non-Profit Housing Co-Op, 154,737; St. Isidore Non-Profit Housing Corp., 204,241; St. John's Retirement Homes, 617,477; St. John's Senior Citizens' Home, 261,844; St. Joseph's Non-Profit Housing, 272,000; St. Joseph's Non-Profit Housing Corp., 806,134; St. Jude Homes for the Homeless, 1,033,365; St. Mark's Non-Profit Housing Corp., 1,280,273; St. Mary's Senior Residence Brampton, 1,587,768; St. Matthew's (Richmond Hill) Homes, 406,500; St. Matthews Bracondale House, 319,737; St. Michael's Halfway Homes, 424,227; St. Thomas-Elgin Association for Community Living, 163,996; St. Vladimir's Russian Residence Inc. Russian Orthodox Church, 605,094; Staanworth Non-Profit Housing Corp., 349,748; Stamford Kiwanis Non-Profit Homes, 284,636; Stephenson Senior Link Homes, 2,614,580; Stoney Creek Non-Profit Housing Corp., 1,346,956; Strathroy and District Christian Retirement Association, 148,589; Street Haven at the Crossroads, 340,225; Sts. Peter and Paul Ukrainian Community Homes, 344,444; Sturgeon Falls Municipal Non-Profit Housing Corp., 814,146; Sunrise Seniors Place (Oshawa-Durham) Inc., 1,086,784; Sunshine Homes Non-Profit Inc., 869,592; Suomi Koti of Thunder Bay Inc., 526,361; Supportive Housing Coalition-1236 Dundas, 6.451.548;

- TC Douglas Housing Co-Op, 112,776; Tamil Co-Op Homes Inc., 1,113,738; Tannenhof Co-Op Homes, 671,111; Tansley Park Community Homes, 313,637; Tay Valley Housing Corp., 229,647; Temagami Non-Profit Housing Corp., 126,308; Terra Bella Non-Profit Housing Corp., 2,546,698; The City of Toronto, 114,476; The Five Arches Non-Profit Housing Corp., 327,186; The Golden Sunshine Municipal Non-Profit Housing Corp., 174.323; The Reena Foundation, 822,858; The Regional Municipality of Metro Toronto, 200,000; The Salvation Army, 158,168; The Township of Osgoode Non-Profit Housing Corp., 117,382; Thorne View Co-Op Homes Inc., 268,431; Thornhill St. Lukes Seniors Home Inc. Corp., 981,674; Thorold Municipal Non-Profit Housing Corp., 630,773; Tillsonburg Non-Profit Housing Corp., 396,050; Toronto Dominion Bank, 354,192; Toronto Lithuanian Senior Citizens Inc., 222,869; Town of Blind River Non-Profit, 266.503; Town of Haldiman Non-Profit Housing Corp., 217.693; Town of Hearst Non-Profit Housing Corp., 738,185, Town of Sioux Lookout Non-Profit Housing Corp., 823,092; Township of Roxborough Non-Profit Housing Corp., 159,650; Trent Maira Co-Op Estates, 135,334; Trenton Memorial Lodge, 545,156; Trenton Non-Profit Housing Corp., 1,378,427; Trillium Place Housing Co-Op of Woodstock Inc., 209,365; Trinity Housing of Cobourg Corp., 341.778; Triple Link Housing, 415.728; Troy Village Housing Co-Op, 119.655;
- Ukrainian Non-Profit Homes Corp. of Niagara, 416,758; Ukrainian Senior Citizens Complex of Sudbury Inc., 343,954; United Tenants of Ontario, 245,000; Upper Canada Lodge B'nai Brith Senior Citizens Foundation, 201,228;
- Van Kleek Senior Citizens Manor Hill, 416,161; Velleman Non-Profit Housing Corp., 127,169; Vesta Co-Op Housing Inc., 240,722; Victoria Park Community Homes Inc., 2,805,264; Villa Ciociara Senior Citizens Apartments Corp., 233,064; Villa Luso Non-Profit Housing Corp., 367,667; Villa Otthan, 2,164,813; Vineyard Village Non-Profit Homes of Stratford, 477,167;
- Walden Municipal Non-Profit Housing Corp., 273,313; Wallaceburg Municipal Non-Profit Housing Corp., 965,421; Walton Place (Scarborough) Inc., 1,389,555; Waterloo Region Non-Profit Housing Corp., 450,447; Waterloo Regional Homes for Mental Health, 265,561; Wawel Villa Inc. Senior Citizens Centre, 143,670; Weller Non-Profit Homes, 327,736; Wesley Urban Ministries Inc., 116,277; West Carleton Non-Profit Housing Corp., 174,121; West Nipissing Municipal Non-Profit Corp., 895,207; Westglen Co-Op Homes of Brantford Inc., 448,038; Westwood Place Co-Op Home, 447,197; Whiteoak Heritage Housing Co-Op, 392,609; Widworthy Charitable Foundation, 262,370; Wilcox Creek Co-Op, 1,068,498; Willowside Housing Co-Op Inc., 476,512; Windsor Municipal Non-Profit Housing Corp., 4,941,743; Windsor Y Residence, 767,000; Winona Housing Co-Op, 110,694; Women in Crisis, 125,237; Women in Crisis (Algoma Inc.), 198,228; Women in Transition, 121,062; Women's Centre Grey and Bruce Inc., 175,056; Women's Community Co-Op, 600,056; Wonderland Non-Profit Housing Corp., 265,493; Woodgreen Community Housing Inc., 603,040; Woodrose Co-Op Homes Inc., 382,908; Woodstock and District Developmental Services, 157,879; Woodstock Non-Profit Housing Corp., 532,898; Wotch Permanent Housing, 341,131;

Xeorixs Homes, 129,879;

Y.W.C.A. of Metropolitan Toronto, 1,805,490; Y.W.C.A. of St. Thomas Woman's Place, 145,715; Youth Habilitation Quinte Inc., 438,864; Youth Housing (Markham), 110,410; YSM Genesis Place Homes Inc., 559,253; Yule Manor Co-Op Homes Inc., 810,725;

Zahev Charitable Foundation, 178,692;

442534 Ontario Inc., 126,520;

Accounts under \$109,000-18,430,510.

## Others (\$39,877,381):

Ontario Home Renewal Program, 6,372,038; Ontario Rental Conversion Loans, 5,660,209; Ontario Rental Supply Program, 478,779; Ontario Low Rise Rehabilitation Program,

# **PUBLIC ACCOUNTS, 1991-92**

# MINISTRY OF HOUSING — Concluded

23,027,527; Housing Acquisition and Renovation, 107,442; Development Assistance—Social Housing Loans, 4,231,386.
Less: Recoveries from Ontario Housing Corporation (\$21,819,999): Financial and Administrative Services, 11,190,199; Social Housing Programs Administrative Services, 10,629,800.
Ontario Housing Corporation (\$275,264,767): Subsidies in the form of contributions to Ontario Housing Corporation to finance its operations, 275,264,767.
North Pickering Development Corporation (\$209,190): Advances to North Pickering Development Corporation to finance its operations, 209,190.
Total Other Payments
Statutory (\$41,557)
Minister's Salary (\$31,749)
Hon. E. Gigantes         August 1, 1991 to March 31, 1992         21,166           Hon. D. Cooke         April 1, 1991 to July 31, 1991         10,583
Parliamentary Assistant's Salary (\$9,808)
M. Harrington

# Summary of Expenditure

847,642,345 41,557
8 9

# MINISTRY OF INDUSTRY, TRADE AND TECHNOLOGY

Hon. Ed Philip, Minister Hon. Allan Pilkey, Minister

#### **DETAILS OF EXPENDITURE**

Voted

#### Salaries and Wages (\$32,052,385)

Temporary Help Services (\$667,042):

Creative Personnel Inc., 48,370; Management Board, 249,835; The People Bank, 103,158; Pinstripe Personnel Inc., 45,799; Accounts under \$44,000-219,880.

#### Employee Benefits (\$5,449,746)

- Payments for: Canada Pension Plan, 408,156; Group Life Insurance, 66,527; Long Term Income Protection, 243,094; Employer Health Tax, 609,338; Supplementary Health and Hospital Plan, 209,520; Dental Plan, 166,263; Public Service Pension Fund, 2,045,255; Unfunded Liability— Public Service Pension Fund, 692,248; Unemployment Insurance, 719,199.
- Other Benefits: Maternity Leave Allowances, 104,361; Severance Pay, 118,992; Death Benefits, 5,455; Voluntary Exit Options, 3,029; Accounts under \$44,000—54,024.

Workers' Compensation Board, 4,285.

#### Travelling Expenses (\$2,181,953)

Hon. E. Philip, 10,425; Hon. A. Pilkey, 6,863; N. Jamison, 4,446; B. Ward, 1,677; T. Armstrong, 13,693; D. Allison, 8,325; H. Bauman, 13,413; J. Bass, 14,016; F. Bayer, 26,251; J. Blanchard, 14,769; S. Bruce, 16,586; E. Calisi, 9,039; W. Carradine, 23,821; O. Carroll, 17,299; S. Chan, 10,303; R. Cheetham, 22,661; D. Cooke, 18,919; D. Counsell, 8,888; L. Crispino, 32,579; W. Dauphinee, 22,890; R. Decent, 8,809; G. Desjardins, 8,309; J. Donoghue, 10,410; G. Doucet, 43,775; H. Duerr, 16,712; I. Fawcett, 10,366; V. Fountain, 14,255; J. Gies, 8,014; E. Gomes, 17,927; G. Gow, 16,208; D. Grant, 13,093; G. Hanus, 19,893; K. Harris, 18,946; R. Homer, 8,187; R.C. Howard, 35,444; R.N. Howard, 11,689; P. Howell, 9,256; G. Hutchison, 19,463; H. Idler, 29,736; W. Jamieson, 9,776; W. Long, 17,419; S. MacDonald, 28,312; C. MacFarlane, 8,522; C. MacKay-Lassonde, 36,361; D. Martinovich, 21,710; C. Masters, 53,539; B. Marvel, 13,062; D. McArthur, 9,549; J. McClure, 46,968; K. McLellan, 13,033; B. Ng, 26,567; R. Nixon, 15,685; C.K. Pan, 19,255; N. Rolfe, 8,151; E. Rupprecht, 9,902; P. Sadlier-Brown, 10,380; R. Sawchuck, 21,393; R Sears, 51,777; F. Sheehy, 18,526; S. Singh, 34,696; R. Smart, 16,804; A. Szende, 40,367; P. Tessier, 13,391; J. Thompson, 25,308; N. Tullo, 26,276; Dr. Vedanand, 13,943; M. Vokes, 20,064; R. Wagner, 32,443; A. Wahba, 40,659; M. Walmsley, 11,913; T. Wells, 24,557; J. Wessinger, 20,284; A.B. Wilson, 16,937; B. Wilson, 8,516; P. Wong, 28,470; I. Wright, 15,109; Accounts under \$8.000-734.974.

#### Other Payments (\$228,809,392)

Materials, Supplies, etc. (\$38,188,695):

ABS System Consultants Ltd., 339,956; ARA Consulting Group Inc., 65,750; Arthur Anderson and Co., 97,480; Arthur Donner Consultants, 50,550; Bedows and Company Ltd., 668,244; Bell Canada, 341,594; G.L. Bennett, 45,207; Bit Service GmbH, 107,343; Bloc—Notes, 51,010; Sean Brady, 66,028; Brian Rose Consulting Services, 98,134; British Telecom, 94,176; Bullock Computer Partners Inc., 49,956; Burns Fry Limited, 190,937; Canada Consulting Group Inc., 407,950; Canada Post Corporation, 205,018; Canadian Consulate General.

## MINISTRY OF INDUSTRY, TRADE AND TECHNOLOGY — Continued

45,990; Canadian Embassy-Washington, 225,992; Canebsco Subscription Services Ltd., 154,265; Cassels, Brock and Blackwell, 73,675; Chan-Ziegler Consulting Inc., 120,224; Chartwell I.R.M. Inc., 75,515; Chemical Bank, 3,334,446; Chestersons Residence, 54,600; Chi Wo Management Ltd., 429,000; Concord Graphics Inc., 129,349; Crowntek Business Centres Inc., 51,279; DGS Information Consultants, 44,817; James Dingwall, 59,585; Doane, Raymond, Pannell, 110,191; Dun and Bradstreet Software, 99,695; Dynaword Incorporated, 82,443; Stephen Eisen, 49,600; Empire Blue Cross/Blue Shield, 48,955; Entré Computer Centre, 141,692; Ernst and Young Consulting, 459,654; Financial Systems, 47,974; France-Telecom, 48,162; Franklin Property Co., 48,271; Hans Frick, 60,951; Friend and Falche, 48,750; Flektro Fuchs, 62,320; Fuller Perser, 668,146; Galer and MacMillan, 341,953; G.B. Catering Limited. 80.609; General Printers, 67,525; Girl Friday, 113,917; Greg Lee and Associates, 45,000; Genville Printing, 228,086; G.S.I. International Consulting, 74,339; H.A. Simons Ltd., 52,500; Hang Lung, 645,050; Herald Press, 106,058; Hogan and Hartson, 808,871; Homat Corporation, 101,695; Hutchinson Estate Agents Ltd., 945,840; IBM Canada Ltd., 92,716; Institute for Space and Terrestrial Science, 423,538; I.P.T. Associates, 90,982; Jaakko Poyry, 48,000; Diana L. Jervis Read, 49,422; J and L Information Systems, 48,216; Jones, Day, Reavis and Poque, 46,601; Joseph R. Day Realty Corp., 402,451; J.S. and Associates Inc., 94,477; Karesch, 44,081; Kerger GmbH, 79,027; Kestrel Technology Inc., 150.808: Key Publishers Co. Ltd., 62,270; King West Communications, 266,304; KM International Advertising Inc., 148,446; Kokusai Denshin Densa Kabushiki Kaisha, 56,093; Miren Letemendia, 75,340; The Lurie Company, 130,417; Maguire/Thompson Partners, 194,956; McCann Computer Systems Ltd., 55,250; Media Buying Services, 127,021; Media Concepts Communications, 69,392; Ministries: Attorney General, 933,275; Government Services, 1,610,004; Management Board, 135,806; Tourism and Recreation, 58,068; Treasury and Economics, 152,698; MLH Income Realty Partnership, 49,995; OCTET Micro-Informatique, 47,708; Ontario Science Centre, 50,965; On-Trak Services, 44,407; Overseas Courier Service, 83,668; Bertram Paquet, 46,168; PCanada Systems Inc., 115,220; Peat Marwick Stevenson and Kellogg Ltd., 80,000; Phoenix Information Systems, 65,180; Pitney Bowes, 68,370; Price Waterhouse, 148,316; Promanad Communications Inc., 211,992; Prospectus Investment and Trade Partnerships Incorporated, 117,650; Provincial Graphics Inc., 80.764; Receiver General of Canada, 329,638; Redma Consultants Limited, 59,539; Reff Incorporated, 115,006; Richardson Greenshields of Canada Limited, 60,000; Ricoi Emballage Services, 48,188; Riviera Finance Inc., 74,722; R.M. Bradley and Co. Inc., 170,409; RMRS Systems, 100,000; The Royal Bank of Canada, 109,819; Sage Realty Corp., 293,887; Sarson and Associates Limited, 82,410; Simone Hubers and Associates, 76,193; Elliott Stikeman, 492,266; Summit Data Systems, 75,627; Sutton Place Hotel, 73,470; Systematik Consultants Inc., 63,920; Tenet Computer Group Inc., 46,577; The Group for Design in Business, 50,000; TNT Skypak Inc., 61,535; Toronto Harbour Commissioners, 72,959; Tory Tory DesLauriers and Binnington, 436,686; Toshiba of Canada Ltd., 68,017; Toyo Fredassan, Kabushiki Kaisha, 159,499; Training To Go Inc., 79,020; TV Ontario, 60,230; Unitel, 96,066; Unilink, 60,851; University of Waterloo, 127,915; Vickers and Benson Companies Ltd., 539,152; World Trade Centre Building K.K., 284,866; Xerox Canada Inc., 240,041; Xycorp Inc., 86,082; Accounts under \$44,000-13,423,313.

Less: Recoveries from Other Activities (\$51,587): Accounts under \$44,000—51,587.

Foreign Service Allowances (\$2,313,726):

J. Bass, 78,545; J. Blanchard, 35,312; D. Bond, 1,499; J. Brady, 60,968; W. Carradine, 113,762; L. Crispino, 73,323; C. Dickson, 2,642; J.B. Donoghue, 37,021; G. Doucet, 111,440; T. Gain, 18,585; D. Grant, 35,907; G. Hanus, 49,891; R.C. Howard, 39,314; R.N. Howard, 119,952; G. Hutchison, 91,868; H. Idler, 110,685; G. Jones, 17,936; W. Long, 65,138; S. MacDonald, 81,689; C. Masters, 150,780; R. McCague, 78,524; P. McDonald, 54,536; B. Ng, 77,981; R. Nixon, 37,540; C.K. Pan, 87,195; K. Rao, 35,642; R. Sears, 234,683; F. Simpkins, 25,702; J. Sutton Straus, 20,685; A. Szende, 113,486; Dr. Vedanand, 746; R. Wagner, 76,328; T. Wells, 12,308; A.B. Wilson, 96,686; B.J. Wilson, 65,427.

# **PUBLIC ACCOUNTS, 1991-92**

# MINISTRY OF INDUSTRY, TRADE AND TECHNOLOGY - Continued

Grants, Subsidies, etc. (\$188,306,971): The Pauline McGibbon Award, 5,000.

Grants in Support of Trade Development, 62,500.

Grant to Jiangsu Centre, 40,822.

Ontario International Marketing Intern Grants, 598,009.

Less: Recoveries from Other Ministries (\$299,004): Skills Development, 299,004.

Trade Expansion Fund, 2,899,921.

Asia Pacific Foundation, 200,000.

International Disaster Relief (\$200,000): Canadian Red Cross Society, 200,000.

John B. Aird Scholarship, 5,000.

International Activity, 10,000.

Centre for Manufacturing Studies (\$1,046,886): Sir Sanford Fleming College, 1,046,886.

Community Small Business Centres, 112,500.

Grants in Support of Industrial Development, 231,580.

Grants in Support of Small Business, 296,363.

Grants to Sector Associations, 262,300.

Hamilton Business Advisory Centre, 65,000.

Toronto Business Development Centre, 227,100.

University Small Business Network, 324,092.

Youth Entrepreneurship Fund, 95,017.

Ortech Corporation (\$6,876,000): Capital Equipment (\$1,676,000): Ortech International, 1,676,000.

> General (\$5,200,000): Ortech International, 5,200,000.

Eastern Ontario Economic Development Program (\$1,622,790): Capital Grants (\$1,104,691): City of Cornwall, 342,658; City of Kingston, 192,560; Town of Cobourg, 115,183; Township of Pittsburg, 229,200; Accounts under \$109,000-225,090.

Program Grants (\$518,099): Accounts under \$109,000-518,099.

# **PUBLIC ACCOUNTS, 1991-92**

# MINISTRY OF INDUSTRY, TRADE AND TECHNOLOGY - Continued

Grant to Energy and Chemical Workers Union, 85,000.

Less: Recoveries from Other Ministries (\$35,000): Energy, 25,000; Labour, 10,000.

Program Grants Recovery Plan, 267,460.

Program Grants for Marketing and Management Personnel, 145,466.

Border Community Assistance Fund (\$692,854):

St. Catharines and District Chamber of Commerce, 213,650; Accounts under \$109,000-479,204.

Grants in Support of Northern Industry, 13,485.

Building Product Information Bureau, 78,263.

Grant to Forintek Canada Corp., 161,542.

Less: Recoveries from Other Ministries (\$80,771): Natural Resources, 40,386; Northern Development and Mines, 40,385.

Consortia Assistance, 13,081.

Business Exchange—Capital Ambassadors, 24,060.

Technology Fund Grants (\$81,724,933):

Centres of Excellence (\$40,837,410):

Information Technology Research Centre, 7,248,400; Institute for Space and Terrestrial Science, 7,960,627; Manufacturing Research Corporation, 6,462,000; Ontario Centre for Materials Research, 8,357,400; Ontario Laser and Lightwave Research Centre, 3,746,393; Telecommunications Research Institute, 5,550,000; Waterloo Centre for Groundwater Research, 1,512,590.

University Research Incentive Fund (\$6,744,741): Ministry of Colleges and Universities, 6,744,741.

Industry Research Projects (\$21,333,974):

Adcom Electronics Ltd., 204,727; CIBA-Geigy Canada Ltd., 538,598; Cognos Inc., 968,520; Connaught Laboratories Ltd., 3,200,307; Formtech Inc., 1,160,944; Gennum Corp., 998,496; Imax Corporation, 977,769; I.S.G. Technologies Inc., 129,852; Jacmorr Manufacturing Ltd., 265,831; Mitel Corp., 1,734,848; Mosaid Technologies Inc., 796,376; Newbridge Networks Corp., 785,995; Ontario Hydro, 2,000,000; Pylon Electronic Development, 406,359; Quantified Signal Imaging Inc., 532,478; Sciex Division of MDS Health Group Inc., 3,196,637; Semex Canada, 1,097,547; Telesat Mobile Inc., 541,976; The Toronto Hospital, 145,105; Ultra Lasertech Inc., 189,569; Unitron Industries Ltd., 421,409; University of Ottawa, 648,100; Accounts under \$109,000—392,531.

Centres of Entrepreneurship (\$900,000): Ministry of Colleges and Universities, 900,000.

Technology Personnel Program, 4,583,125.

Baden Wuerttemberg Agreement, 579,410.

# MINISTRY OF INDUSTRY, TRADE AND TECHNOLOGY - Continued

Technology Adjustment Research Project (\$845,543): Ontario Federation of Labour, 845,543.

Rhone Alpes Agreement (\$511,257): I.S.G. Technologies Inc., 222,927; Ontario Centre for Materials Research, 288,330.

Radarsat Agreement (\$5,000,000): Receiver General for Canada, 5,000,000.

Telepresence Project (\$389,473): Information Technology Research Centre, 389,473.

## Ontario Development Corporation (\$53,803,703):

Contribution to Ontario Development Corporation to finance its operations, 11,762,392; Guarantees Honoured, 26,554,374; Interest Incentive, 770,000; Repayable Grants, 11,200,000; Guarantee Interest Subsidy, 16,937; Anti-Recession Program Capital, 3,500,000.

Northern Ontario Development Corporation (\$3,377,186):

Contribution to Northern Ontario Development Corporation to finance its operations, 1,726,103; Guarantees Honoured, 509,359; Interest Incentive, 1,018,000; Guarantee Interest Subsidy, 123,724.

Eastern Ontario Development Corporation (\$3,033,951):

Contribution to Eastern Ontario Development Corporation to finance its operations, 1,103,886; Interest Incentive, 1,841,000; Guarantee Interest Subsidy, 89,065.

Innovation Ontario Corporation (\$16,285,829):

Contribution to Innovation Ontario Corporation to finance its operations, 2,201,333; Preventure Technology Assistance, 14,084,496.

Other Transactions (\$8,701,872):

Guarantees Honoured—Industrial Assistance Program (\$2,529,091): Ontario Development Corporation, 2,529,091.

Guarantees Honoured—Youth Venture Program (\$2,431,376): The Royal Bank of Canada, 2,421,768; Accounts under \$109,000—9,608.

Guarantees Honoured—Student Venture Program (\$505,699): The Royal Bank of Canada, 505,652; Accounts under \$109,000—47.

Trade Expansion Fund Repayable Grants, 1,642,772.

Industrial Assistance Capital Repayable Grants (\$1,592,934): Ontario Development Corporation, 894,677; Ortech International, 698,257.

Loans and Advances (\$5,132,181):

Loans for Special Industrial Assistance (\$5,132,181): Ontario Development Corporation, 5,132,181.

# MINISTRY OF INDUSTRY, TRADE AND TECHNOLOGY - Concluded

# Statutory (\$113,114,777)

# Minister's Salary (\$31,749)

Hon. Ed Philip	. August 1, 1991 to March 31, 1992	21,166
Hon. Allan Pilkey	. April 1, 1991 to July 31, 1991	10,583

## Parliamentary Assistant's Salary (\$15,943)

N. Jamison April 1,1991 to March 31, 1992	9,808
B. Ward August 16, 1991 to March 31,1992	6,135

# Ontario Aerospace Corporation (\$49,000,000)

Loan to Corporation		00
---------------------	--	----

# Advances to the Ontario Development Program (\$35,599,238)

Loan Program	6,058,791
Losses on Loans	9,540,447

# Advances to the Northern Ontario Development Program (\$15,484,247)

Loan Program	0,957
Losses on Loans	3,290

## Advances to the Eastern Ontario Development Program (\$12,983,600)

Loan Program	1,472,424
Losses on Loans	1,511,176

## **Summary of Expenditure**

Total Expenditure, Ministry of Industry, Trade and Technology		\$381,608,253
Statutory		268,493,476 113,114,777
Other Payments	228,809,392	
Travelling Expenses	2,181,953	
Employee Benefits	5,449,746	
Salaries and Wages	32,052,385	
Voted		

# MINISTRY OF INTERGOVERNMENTAL AFFAIRS

#### Hon. Bob Rae, Minister

## DETAILS OF EXPENDITURE

#### Voted

## Salaries and Wages (\$3,640,209)

Temporary Help Services (\$121,657): Adia Canada Ltd.,79,494; Accounts under \$44,000-42,163.

Payments to Other Ministries (\$ 390,336):

Attorney General, 127,256; Cabinet Office, 45,001; Education, 60,282; Industry, Trade and Technology, 66,652; Accounts under \$44,000—91,145.

Less: Recoveries from Other Ministries (\$131,188): Cabinet Office, 54,325; Management Board, 44,517; Accounts under \$44,000—32,346.

### Employee Benefits(\$673,356)

Payments for: Canada Pension Plan, 45,352; Employer Health Tax, 67,795; Public Service Pension Fund, 241,571; Unfunded Liability—Public Service Pension Fund, 88,043; Unemployment Insurance, 73,494.

Other Benefits: Accounts under \$44,000-130,438.

Payment to Other Ministries (\$54,103): Accounts under \$44,000—54,103.

Less: Recoveries from Other Ministries (\$27,440): Accounts under \$44,000–27,440.

## Travelling Expenses (\$260,917)

Hon. B. Rae,1,362; R. Marchese, 6,232; J. Rose, 13,118; J. Wolfson, 4,579; S. Bornstein, 44,952; C. Bredt, 13,705; D. Gillis, 9,159; H. Intscher, 23,711; M. Matsui, 12,007; A. Patt, 10,023; K.A. Ritchie, 20,952; Accounts under \$8,000—101,117.

#### Other Payments (\$2,715,171)

Materials, Supplies, etc. (\$1,928,455):

Bell Canada, 52,847; Entré Computer Centre, 73,093; Environics Research Group Ltd., 246,274; Milner Graphics, 69,458; Ministry of Government Services, 359,011; Ottawa Business Interiors, 51,557; 3R Computer Systems and Services Inc., 60,238. Accounts under \$44,000-1,035,756.

Less: Recoveries from Other Ministries (\$19,779): Accounts under \$44,000—19,779.

# **PUBLIC ACCOUNTS, 1991-92**

# MINISTRY OF INTERGOVERNMENTAL AFFAIRS — Concluded

Grants, Subsidies, etc. (\$786,716): Canadian Intergovernmental Conference Secretariat, 492,570; Accounts under \$109,000- 294,146.
Total Other Payments
Statutory (\$6,135)
Minister's Salary (\$Nil)
Hon. Bob Rae April 1,1991 to March 31,1992 Nil
Parliamentary Assistant's Salary (\$6,135)
Rosario Marchese         6,135
Summary of Expenditure

Total Expenditure, Ministry of Intergovernmental Affairs		\$7,295,788
Statutory		7,289,653 6,135
Other Payments	2,715,171	
Travelling Expenses	260,917	
Employee Benefits	673,356	
Salaries and Wages	3,640,209	

Voted

# MINISTRY OF LABOUR

### Hon. Bob Mackenzie, Minister

## **DETAILS OF EXPENDITURE**

#### Voted

#### Salaries and Wages (\$105,313,796)

Temporary Help Services (\$3,223,746):

Bilingual Plus, 136,470; CDI Temporary Services Ltd., 48,708; Creative Personnel Inc., 382,960; H T D I Associates, 53,917; Information Systems Network, 158,009; Management Board, 795,018; Manpower Temporary Services, 200,342; The People Bank, 185,228; Pinstripe Personnel, 421,558; Quantum Management Services, 69,629; Temporary Office Services Inc., 498,979; Accounts under \$44,000—272,928.

Payments to Other Ministries/Agencies (\$836,917):

Attorney General, 73,791; Community and Social Services, 243,197; Correctional Services, 46,274; Culture and Communications, 47,230; Industry, Trade and Technology, 47,951; Skills Development, 190,279; Transportation, 54,774; Accounts under \$44,000—133,421.

Less: Recoveries from Other Ministries/Agencies (\$785,395):

Office for Disability Issues, 48,237; Government Services, 65,594; Management Board, 369,332; Office Responsible for Women's Issues, 50,249; Accounts under \$44,000-251,983.

### Employee Benefits (\$18,335,128)

Payments for: Canada Pension Plan, 1,363,361; Group Life Insurance, 184,796; Long Term Income Protection, 814,137; Employer Health Tax, 2,020,158; Supplementary Health and Hospital Plan, 666,902; Dental Plan, 577,336; Public Service Pension Fund, 6,564,035; Unfunded Liability— Public Service Pension Fund, 2,236,663; Unemployment Insurance, 2,500,621.

Other Benefits: Maternity Leave Allowances, 304,813; Attendance Gratuities, 67,738; Severance Pay, 668,131; Accounts under \$44,000—34,956.

Workers' Compensation Board, 321,942.

Payments to Other Ministries/Agencies (\$39,484): Accounts under \$44,000—39,484.

Less: Recoveries from Other Ministries/Agencies (\$29,945): Accounts under \$44,000—29,945.

#### Travelling Expenses (\$6,279,078)

Hon. B. Mackenzie, 7,191; S. Murdock, 1,386; G.M. Thomson, 6,587; B. Albanese, 20,663; N. Alboim, 9,041; M. Alchuk, 12,360; G. Allan, 11,577; A. Alle, 12,481; R. Armstrong, 10,944; B. Arnott, 12,303; L. Avedon, 9,637; R. Balbaa, 9,082; R. Banks, 12,506; D. Bates, 9,038; J. Bauch, 12,301; D. Bechard, 13,438; P. Belanger, 10,163; J. Benard, 9,087; F. Berenbaum, 9,335; J. Berger, 11,707; F. Berry, 22,165; R. Bertrand, 11,746; B. Bhatt, 8,351; M. Bibeau, 9,920; G. Binmore, 8,383; D. Blackman, 12,877; V. Blanchard, 19,313; R. Bourret, 9,765; J. Bowman, 24,709; G.H. Boyce, 11,545; S. Boychuk, 12,619; G. Brown, 11,019; M. Brunner, 10,414; P. Bucik, 14,799; L. Burkart, 12,981; J. Caldwell, 11,333; M. Caron, 14,787; M. Castonguay, 9,600; D. Chambers, 10,046; M. Chappell, 9,062; L. Church, 19,005; G. Clark, 17,155; D. Cochrane, 10,178; H. Conroy, 10,268; J.W. Cormier, 22,286; W. Correll, 9,084; S. Craig, 17,975; V. Crew, 10,923; G. Crossman,

## **MINISTRY OF LABOUR** — Continued

14,588; M.E. Cummings, 10,806; D. Curts, 8,255; A. Cutz, 10,720; F. DaSilva, 20,307; W.K. Davis, 19.205; W. Davis, 20,981; J. DeWinter, 10,062; B. Deck, 12.884; S. Dennis, 8.104; K. Deveaux, 19,692; M.M. Djivre, 18,594; J. Dokuchic, 9,242; M. Donat, 13,508; M. Douglas, 11,640; B. Dresner, 11,796; J. Durante, 9,348; B. El-Nasrallah, 13,110; D. Exner, 14,799; D. Farraway, 12.861; P. Faustino, 16.022; W. Fell, 11.851; F.H. Fleming, 8,168; J.C. Fleming, 13.732; R. Fox, 10,711; R. Framingham, 23,358; P. Fuhry, 12,433; A. Gallagher, 10,945; G. Giasson, 13,993; J. Gladu, 11,749; D. Godard, 11,249; R.W. Goddard, 8,971; C. Greenaway, 15,266; J. Greenberg, 25,313; T. Gregor, 11,008; M. Grossman, 10,558; A. Gryska, 8,414; R. Grzela, 14,132; R. Gurevitch, 29,842; N. Guthrie, 8,512; R. Haber, 8,233; J. Halonen, 25,068; A. Harte, 21,985; M. Hassan, 13,877; A. Heritage, 26,749; B. Hershorn, 12,251; W. Hitchman, 17,855; D. Howe, 18,862; E. Hudson, 13,954; E. Hunt, 12,000; D. Hus, 8,220; P. Husistein, 12,184; G. Hussey, 21,904; W. Jackson, 32,741; B. Janisse, 15,029; D. Johansen, 10,994; H. Jurchuk, 22,962; J. Kellett, 13,885; P. Kivisto, 18,223; H. Kole, 10,737; B. Kramer, 9,610; S. Kulczycki, 9,582; R. Laframboise, 17,829; B. Landon, 22,089; H.K. Laverdiere, 15,385; D. Leach, 11,497; G. Lee, 11,097; S. Lemay, 8,692; B. Lemire, 10,559; J. Leonard, 19,160; R. Leray, 10,048; D. Leung, 8,734; C. Libbey, 12,678; W. Lloyd, 16,553; F. Long, 17,429; S. Longboat, 8,519; K. Machado, 9,071; A. Madden, 14,982; C. Marchand, 8,100; C. Margarit, 14,778; B. Martin, 8,019; J. Mather, 19,006; D. McBride, 8,266; P. McCauley, 8,567; A. McCuaig, 15,596; S. McEwen, 8,277; G. McKerral, 19,965; B. McMurray, 16,318; D. McPhail, 12,104; J.E. McVeigh, 18,223; A. McWilliam, 12,345; G. Medeiros, 12,757; E. Merkley, 8,298; T. Merla, 8,677; P. Metcalf, 12,427; T. Millard, 10,766; J.D. Miller, 18,549; J. Mitchell, 22,324; R. Mitchell, 14,276; D. Mittelstaedt, 9,614; W. Mortensen, 12,105; B. Mutuchky, 43,264; M. Nagalingam, 11,839; A. Naples, 15,539; M. Nagvi, 13,374; D. Nelson, 18,377; C. Nichols, 12,637; S. Nicholson, 11,641; J. Noonan, 8,558; B.A. Nurse, 15,798; B. O'Brien, 15,828; M. O'Keeffe, 13,533; R. Onyschuk, 15,244; P. Osborne, 9,885; P. Ostrom, 23,253; T. Owens, 9,131; W. Owens, 9,624; M. Paczynski, 9,914; V. Pakalnis, 21,554; G. Paquette, 17,033; T. Parker, 18,781; D. Patterson, 9,423; R. Pearson, 16,712; G. Phillips, 15,173; T. Phillips, 22,945; S. Pikor, 10,566; M. Pitchford, 8,273; I.M. Plummer, 16,378; B. Powers, 20,655; K. Pride, 10,572; R. Pryor, 16,080; H. Przybyszewska, 8,029; G. Reeds, 27,862; F. Reilly, 19,728; M. Reiser, 8,079; N. Richardson, 11,883; L. Ringwood, 8,248; S. Robbins, 13,553; K. Rothney, 11,566; M. Ryan, 16,560; D. Sahai, 14,439; F. Sampson, 9,708; W. Sanginesi, 20,406; W. Schilke, 9,914; D. Sheppard, 21,446; M. Simon, 24,173; D. Skogstad, 9,406; R. Sloan, 12,577; D. Spina, 8,571; T. Stevenson, 21,695; H. Stewart, 23,779; L. Stickland, 8,660; D. Strang, 16,952; G. Surdykowski, 8,184; D. Talbot, 11,329; G. Tanner, 21,568; A. Thibert, 15,474; W. Thompson, 9,007; B. Thomson, 17,881; J. Tonellato, 20,078; G. Udasco, 23,459; R. Unger, 12,076; M. Van Suchtelen, 12,850; A. Vigar, 14,757; H. Vogt, 13,012; W. Waddell, 8,537; N. Walia-Nault, 8,697; D. Walli, 18,549; J. Walsh, 8,224; T.S. Waraich, 18,497; K. Wehrenberg, 8,669; F. Westerlaken, 11.171; L. Westlake, 9.923; P. Whyte, 12.790; J. Wilkinson, 10.612; D. Wilson, 15.253; J.M. Witherow, 10,831; P. Wolters, 12,728; W. Woolnough, 14,893; W. Woychuk, 10,746; R. Wright, 18,493; G. Zuk, 13,835; Accounts under \$8,000-3,097,689.

#### Other Payments (\$104,303,049)

Materials, Supplies, etc. (\$38,238,309):

Adjudication Services Ltd., 72,017; Allseating Corp., 123,863; AMS Management Systems Canada Inc., 178,831; Antares Electronics Inc., 265,385; Baka Communications Inc., 159,019; Bali Moving Inc., 88,811; A. Barrett, 44,810; Barry Fisher Arbitrations, 48,774; Bell Canada, 1,076,189; L. Binette, 53,659; R. Blair, 86,869; CGI Group, 92,267; Canada Post Corp., 463,880; Canebsco Subscription Services Ltd., 127,848; N. Carlan, 76,163; Cavalluzzo Hayes and Shilton, 67,527; CAW TCA Canada, 46,792; Canadian Facts, 82,763; Canadian Liquid Air Ltd., 47,384; Joyce Furniture Inc., 94,290; Commerce Press Inc., 77,443; Compugen Systems Ltd., 685,667; Computer Aid Accessories, 106,446; Computer Task Group of Can. Inc., 83,598; Crowntek Business Centres Inc., 288,163; Dale Intermediaries Ltd., 152,631; Datafile/ Wrightline, 46,462; Datatech Systems Ltd., 116,757; Digital Equipment of Canada Ltd., 907,680; Dionex Corp., 64,755; Dispute Services, 86,667; N.V. Dissanayake, 105,698; Ethnic Advertising Inc., 55,722; F.T. Collict and Assoc. Inc., 58,870; Fern Resort Ltd., 57,194; Globe Graphic Communications, 157,690; Gorsky Arbitration Services Ltd., 115,321; Grand and Toy Ltd., 113,600; Hamilton Computer Sales and Rentals, 200,851; Hewlett Packard Canada Ltd.

## MINISTRY OF LABOUR — Continued

276,057; Holiday Inn, 71,580; Horizon Construction Services, 208,373; Howarth and Smith Ltd., 49,670; Hutchinson Smiley Ltd., 103,149; Imperial Press, 97,712; Inter-City Papers Ltd., 205,829; Interleaf Canada Inc., 60,479; J. and D. Systems, 287,366; John Deyell Co. Ltd., 82,882; Kaneff Group of Companies, 60,000; W. Kaplan, 106,200; Kirkwood Arbitration Services Ltd., 45,041; P. Klym, 45,880; Knoll North America Corp., 1,233,707; Labour Disputes Resolutions Ltd., 45,328; J. Laniel, 60,392; Levitt Safety Ltd., 62,614; Manufacturer Finance Programs, 2,100,553; Markid Business Products, 46,853; M.B. Keller Assoc., 60,488; Media Buying Services Ltd., 739,631; Metropolitan Toronto Police, 58,565; Michael Bendel Arbitration Services, 47,784, Mid North Motors, 65,703; Ministries: Office of the Assembly, 87,070; Attorney General, 3,034,837; Government Services, 4,498,205; Management Board, 309,931; Solicitor General, 50,559; Modular Telephone Interface, 183,272; D.C. Montrose, 49,082; Mutual Life Assurance Co. of Canada, 235,672; National Computer, 60,775; Northern Telephone Ltd., 73,045; Orapro Consulting Inc., 220,899; M.F. O'Toole, 55,458; Jennifer Penny, 67,200; Perkin-Elmer Canada Ltd., 216,983; Phillips Electronics Ltd., 68,002; Plan 9 Productions, 48,456; Price Waterhouse, 145,942; Provincial Graphics, 51,191; Public Good, 75,636; Purolator Courier Ltd., 126,380; R.D. Joyce Assoc. Ltd., 48,905; R.J. Roberts Inc., 77,822; Rewco Printing Group, 50,761; Rosewind Realty Ltd., 530,701; Royal Trust Corp. of Canada, 366,244; RPR Murphy McGuire Inc., 54,000; Sack Goldblatt Mitchell, 153,363; Samuels Arbitration Services Ltd., 89,075; Savin Canada Inc., 226,189; Shiva Technologies Inc., 109,445; Sidus Systems Canada Inc., 257,336; Snowdon Emmerson, 77,331; Solarcomp Services, 252,830; Soma Inc., 276,102; Springate Arbitrations Ltd., 44,618; SQL Power Systems Inc., 84,028; SRI Strategic Resources Inc., 117,751; D. Stanley, 75,357; Susan Stewart, 92,961; Telecom Computer Products, 60,164; Thistle Printing Ltd., 44,076; Thomson Professional Publishing Canada, 44,044; To The Point Office Consultants Inc., 108,533; Tory Tory DesLauriers and Binnington Barristers Solicitors, 53,446; Toshiba of Canada, 44,116; Triathlon Vehicle Leasing, 507,935; Richard L. Verity, 100,051; Vinny Lam and Associates Inc., 56,063; M.V. Watters, 63,594; Webcom Ltd., 49,983; Western Management Consultants, 67,706; J.A. Willes, 51,763; William Edwards Advertising Inc., 163,068; Winkler, Filion and Wakely, 49,494; Workers' Compensation Board, 111,513; Xerox Canada Inc., 254,893; Xycorp Inc., 53,853; Zentronics Division of Westburne Industrial Enterprises Ltd., 78,727; Accounts under \$44,000-11,238,264.

Less: Recoveries from Other Ministries (\$606,583): Management Board, 541,892; Accounts under \$44,000-64,691.

Grants, Subsidies, etc. (\$66,064,740):

Grants for Wage Protection Fund (\$32,599,418): Ministry of Treasury and Economics, 32,599,418.

Grants for Program for Older Worker Adjustment, (\$12,145,934):

Assurance-Vie Desjardins (Administrator), 11,694,187; Industrial Alliance Life Insurance Co. (Administrator), 451,747.

Grants for Transitions (\$10,939,220):

Academy of Learning, 2,986,615; Career Development Institutes Ltd., 309,583; Durham Business Computer College, 256,798; F.I.C.C. Inc., 1,028,995; Humber College, 134,238; McGraw Hill Continuing Education Centre, 183,966; Park Business College, 113,069; Toronto School of Business, 1,410,743; University of Toronto, 116,663; Accounts under \$109,000-4,398,550.

Grants to Workplace Health and Safety Agency, 3,453,100.

Grants for Labour Adjustment Committees (\$3,364,298):

Citizen Action Group, 150,000; Community Opportunities Development Assoc., 154,963; General Tire Canada, 122,415; London Unemployment Help Centre, 156,965; Metro Labour Education and Skills Training Centre, 250,000; Murray Axmith and Associates,

# **MINISTRY OF LABOUR** — Continued

138,312; Unemployed Help Centre of Windsor, 182,385; Workers' Educational Association, 120,000; Accounts under \$109,000–2,089,258.

Grants for Help Centres (\$1,971,491):

Jobline, A Division of the Centre for Employable Workers, 172,881; London Unemployment Help Centre, 156,110; Niagara Falls Occupational Help and Development Centre, 250,000; Oshawa and District Unemployed Help Centre, 160,000; Working Centre, 130,000; Accounts under \$109,000-1,102,500.

Grants for Improved Labour Relations Practices, Occupational Health Clinics, and Others (\$1,003,601):

Law Society of Upper Canada, 400,000; Ontario Federation of Labour, 5,000; Accounts under \$109,000-598,601.

Grants for Workers' Compensation Board Training Initiatives (\$475,000): Ontario Federation of Labour (Administrator), 475,000.

Grants for Ontario Training and Adjustment Board (\$205,000): Accounts under \$109,000—205,000.

Grants for Experience 1991 (\$28,658): Accounts under \$109,000-28,658.

Grants for Blind Workers' Compensation (\$5,520): Accounts under \$109,000-5,520.

Less: Recoveries from Other Ministries (\$126,500): Accounts under \$109,000—126,500.

## Statutory (\$1,626,131)

### Minister's Salary (\$31,749)

#### Parliamentary Assistant's Salary (\$9,808)

## Mine Rescue Training (\$1,584,574)

Salaries and Wages (\$655,139).

Employee Benefits (\$105,242):

Payments for: Canada Pension Plan, 8,039; Group Life Insurance, 1,058; Long Term Income Protection, 6,017; Employer Health Tax, 13,180; Supplementary Health and Hospital Plan, 4,806; Dental Plan, 3,708; Public Service Pension Fund, 33,309; Unfunded Liability—Public Service Pension Fund, 14,238; Unemployment Insurance, 15,031.

Other Benefits: Miscellaneous Benefits, 549.

Ministry Transfers, 3,660.

Workers' Compensation Board, 1,647.

## MINISTRY OF LABOUR — Concluded

Travelling Expenses (\$98,524):

E.H. Gulliver, 9,216; J. Hagan, 17,703; P. Lefebvre, 12,871; M. Smith, 14,139; Accounts under \$8,000-44,595.

Other Payments (\$725,669):

Materials, Supplies, etc.(\$725,669):

Ministry of Government Services, 77,140; MSA Canada Inc., 82,156; Safety Supply Canada, 223,148; Accounts under \$44,000—343,225.

# **Summary of Expenditure**

Salaries and Wages         105,313,79           Employee Benefits         18,335,12	
Travelling Expenses 6,279,07	8
Other Payments	9
	234,231,051
Statutory	. 1,626,131
Total Expenditure, Ministry of Labour	\$235,857,182

# OFFICE OF THE LIEUTENANT GOVERNOR

#### Hon. Henry N.R. Jackman, Lieutenant Governor

# DETAILS OF EXPENDITURE

Voted

#### Salaries and Wages (\$432,699)

Temporary Help Services (\$8,763): Accounts under \$44,000-8,763.

## **Employee Benefits (\$55,370)**

Payments for: Canada Pension Plan, 7,315; Group Life Insurance, 1,045; Long Term Income Protection, 2,208; Employer Health Tax, 8,421; Supplementary Health and Hospital Plan, 3,436; Dental Plan, 3,836; Public Service Pension Fund, 11,735; Unfunded Liability—Public Service Pension Fund, 4,245; Unemployment Insurance, 13,044; Accounts under \$44,000—85.

## Other Payments (\$192,574)

Materials, Supplies, etc. (\$73,774): Accounts under \$44,000-73,774.

Expenses (\$118,800): His Honour Henry N.R. Jackman, discretionary allowance, 118,800.

#### Summary of Expenditure

# Voted 432,699 Employee Benefits 55,370 Other Payments 192,574 Total Expenditure, Office of the Lieutenant Governor \$680,643



A COLOR

# MANAGEMENT BOARD

Hon. Tony Silipo, Minister Hon. Frances Lankin, Minister

## **DETAILS OF EXPENDITURE**

Voted

#### Salaries and Wages (\$71,543,554)

Temporary Help Services (\$5,524,188):

Linda Kaye and Assoc., 86,448; Management Board, 4,955,468; P.D. Bureau, 57,471; Pinstripe Personnel Inc., 57,399; Shannon, 88,732; The People Bank, 49,551; Toronto Temporaries, 46,483; Accounts under \$44,000—182,636.

#### Payments to Other Ministries/Agencies (\$9,445,136):

Agriculture and Food, 234,052; Attorney General, 265,801; Cabinet Office, 70,939; Citizenship, 299,843; Colleges and Universities, 79,565; Community and Social Services, 710,122; Consumer and Commercial Relations, 480,193; Correctional Services, 321,294; Culture and Communications, 88,242; Office for Disability Issues, 44,540; Education, 116,600; Energy, 116,726; Environment, 521,673; Financial Institutions, 127,021; Government Services, 720,719; Health, 353,979; Housing, 478,071; Industry, Trade and Technology, 382,989; Intergovernmental Affairs, 44,517; Labour, 443,044; Municipal Affairs, 63,321; Natural Resources, 389,948; Northern Development and Mines, 400,769; Office of the Premier, 83,182; Ontario Development Corporation, 70,709; Ontario Women's Directorate, 51,507; Revenue, 242,245; Skills Development, 271,106; Solicitor General, 737,002; Tourism and Recreation, 151,023; Transportation, 758,669; Treasury and Economics, 279,308; Accounts under \$44,000—46,417.

Less: Recoveries from Other Ministries (\$1,645,340):

Agriculture and Food, 67,328; Consumer and Commercial Relations, 60,377; Culture and Communications, 83,188; Health, 83,783; Industry, Trade and Technology, 59,357; Municipal Affairs, 64,302; Northern Development and Mines, 752,368; Tourism and Recreation, 238,338; Accounts under \$44,000—236,299.

#### Employee Benefits (\$7,968,772)

Payments for: Canada Pension Plan, 914,595; Group Life Insurance, 57,896; Long Term Income Protection, 132,618; Employer Health Tax, 1,027,620; Supplementary Health and Hospital Plan, 149,129; Dental Plan, 160,331; Public Service Pension Fund, 1,875,400; Unfunded Liability— Public Service Pension Fund, 609,426; Unemployment Insurance, 1,566,561; Accounts under \$44,000-27,077.

Other Benefits: Maternity Leave Allowances, 101,875; Severance Pay, 280,655.

Workers' Compensation Board, 322,526.

Payment to Other Ministries (\$1,076,972):

Community and Social Services, 102,941; Consumer and Commercial Relations, 48,144; Correctional Services, 45,016; Government Services, 116,480; Labour, 55,408; Skills Development, 45,852; Solicitor General, 99,118; Transportation, 50,214; Accounts under \$44,000—513,799.

## **MANAGEMENT BOARD** — Continued

Less: Recoveries from Other Ministries (\$333,909):

Northern Development and Mines, 143,001; Tourism and Recreation, 45,284; Accounts under \$44,000-145,624.

#### Travelling Expenses (\$275,979)

G. Carr, 2,197; S. Lal, 2,671; Accounts under \$8,000-271,111.

#### Other Payments (\$27,306,062)

#### Materials, Supplies, etc. (\$19,127,538):

Abco Office Installations, 47,472; Avebury Research and Consulting Ltd., 95,500; Bell Canada, 45,264; Bowne of Toronto, 102,850; Chartwell I.R.M Inc., 60,984; Compucentre, 52,150; Compugen System Ltd., 878,566; Continuous Improvement Services Inc., 89,658; Coopers and Lybrand Consulting Group, 95,150; Crowntek Business Centres, 462,191; Day Advertising Group, 2.304.080: Deloitte and Touche Management Consultants, 49.500: Devlin and Associates Inc., 90,651; Equity Associates, 132,107; Ethnic Ad Inc., 726,596; Fraser and Beatty, 291,828; G.B. Catering Ltd., 87,007; Genest Murray Desbrisay Lamek, 148,536; Grand and Toy, 44,845; H and R Development, 180,000; Hamilton Computer Sales and Rentals, 44,515; Hicks Morley Hamilton Stewart Storie, 420,157; Infobuild Inc., 80,249; Interior Design Group Ltd., 107,548; Key Learning Group, 99,858; Knoll North America Corp., 410,859; Liguor Licence Board of Ontario, 62,488; Lowe-Martin Inc., 45,370; Media Buying Services Ltd., 341,547; Ministries: Attorney General, 703,959; Cabinet Office, 52,113; Citizenship, 123,957; Community and Social Services, 232,759; Consumer and Commercial Relations, 239,373; Office for Disability Issues, 54,453; Education, 155,691; Government Services, 1,981,246; Health, 219,733; Labour, 368,600; Natural Resources, 243,429; Solicitor General, 145,881; Skills Development, 289,195; Transportation, 436,346; Treasury and Economics, 869,161; Niagara Institute, 61,263; Ontario Institute for Studies in Education, 58,330; PC Canada Networks Inc., 165,240; Peat Marwick and Partners, 102,096; Peat Marwick Thorne Inc., 117,666; People Tech Consulting Inc., 175,381; Queen's Courier Inc., 45.034; Queen's Landing Inc., 56.716; Queen's University, 60.000; Receiver General for Canada, 68,124; Regal Constellation Hotel, 86,008; RLS Technologies Inc., 87,443; Socio-Cultural Research and Training, 55,204; Spencer Stuart and Assoc. (Canada) Ltd., 56,727; Stark Consulting, 54,850; Stringer, Brisbin, Humphrey, 208,671; The Alexander Consulting Group Ltd., 73,367; The Caldwell Partners International, 80,994; The Mancino Group, 50,500; The Pillar and Post, 49,452; Tower Litho Co. Ltd., 106,753; University of Toronto, 109,830; Ventura Inn, 49,408; Web Offset Publications Ltd., 338,387; Winkler, Filion and Wakely, 321,239; Xerox Canada Inc., 106,204; Accounts under \$44,000-4,445,683.

#### Less: Recoveries from Other Ministries (\$1,776,454):

Agriculture and Food, 69,553; Citizenship, 57,863; Community and Social Services, 85,680; Consumer and Commercial Relations, 48,824; Correctional Services, 225,806; Education, 64,536; Environment, 84,901; Government Services, 103,665; Health, 308,503; Housing, 64,621; Labour, 52,403; Natural Resources, 122,374; Revenue, 148,885; Skills Development, 50,252; Solicitor General, 86,270; Accounts under \$44,000—202,318.

#### Grants, Subsidies, etc., (\$8,178,524):

Summer Experience Program (\$7,963,424):

Ministries: Agriculture and Food, 571,400; Attorney General, 127,977; Citizenship, 369,050; Colleges and Universities, 250,502; Community and Social Services, 588,421; Culture and Communications, 759,358; Education, 1,040,206; Health, 145,312; Housing, 161,174; Labour, 176,415; Municipal Affairs, 116,100; Natural Resources, 1,785,810; Solicitor General, 134,118; Tourism and Recreation, 1,169,655; Accounts under \$109,000—567,926.

# MANAGEMENT BOARD — Concluded

Other (\$215,100): Niagara Institute, 149,300; Accounts under \$109,000-65,800.

# **Recoveries from Other Ministries and Agencies (\$38,384,276)**

Agriculture and Food, 328,593; Office of the Assembly, 566,655; Attorney General, 2,025,933; Cabinet Office, 173,518; Office of the Chief Election Officer, 371,053; Citizenship, 308,431; Colleges and Universities, 390,754; Community and Social Services, 1,275,830; Consumer and Commercial Relations, 512,005; Correctional Services, 657,260; Culture and Communications, 301,593; Education, 1,408,042; Energy, 128,817; Environment, 530,844; Financial Institutions, 295,390; Government Services, 2,319,747; Health, 8,124,443; Housing, 1,178,016; Industry, Trade and Technology, 392,422; Labour, 1,049,274; Management Board, 5,140,295; Metro Toronto Housing Authority, 754,261; Municipal Affairs, 374,186; Natural Resources, 853,491; Northern Development and Mines, 280,157; Ontario Development Corporation, 70,899; Ontario Women's Directorate, 53,432; Revenue, 6,874,582; Skills Development, 126,804; Solicitor General, 328,807; Tourism and Recreation, 359,424; Transportation, 277,627; Treasury and Economics, 233,984; Accounts under \$44,000—317,707.

# Statutory (\$30,974)

## Minister's Salary (\$21,166)

Hon. Tony Silipo	August 1, 1991 to March 31, 1992	21,166
Hon. Frances Lankin	April 1, 1991 to July 31, 1991	Nil

#### Parliamentary Assistant's Salary (\$9,808)

Kimble Sutherland Augu	6, 1991 to March 31, 1992	6,135
Paul Johnson April	991 to August 15, 1991	3,673

Total Expenditure, Management Board	\$68,741,0	65
Statutory	68,710,0 	
Less: Recoveries from Other Ministries and Agencies	107,094,3 	
Salaries and Wages Employee Benefits Travelling Expenses Other Payments	71,543,554 7,968,772 275,979 27,306,062	
Salaries and Wages	71,543,554	

# MINISTRY OF MUNICIPAL AFFAIRS

#### Hon. Dave Cooke, Minister

# DETAILS OF EXPENDITURE

Voted

#### Salaries and Wages (\$22,752,817)

Temporary Help Services (\$451,106): Management Board, 308,536; Accounts under \$44,000—142,570.

#### Employee Benefits (\$4,452,765)

Payments for: Canada Pension Plan, 304,645; Group Life Insurance, 48,860; Long Term Income Protection, 186,903; Employer Health Tax, 456,154; Supplementary Health and Hospital Plan, 156,721; Dental Plan, 143,431; Public Service Pension Fund, 1,711,911; Unfunded Liability— Public Service Pension Fund, 561,017; Unemployment Insurance, 566,537; Accounts under \$44,000—442.

- Other Benefits: Maternity Leave Allowances, 132,252; Attendance Gratuities, 47,677; Severance Pay, 223,291; Death Benefits, 13,048.
- Less: Recoveries from Other Ministries (\$100,124): Accounts under \$44,000—100,124.

#### Travelling Expenses (\$1,046,065)

Hon. D. Cooke, 9,572; W. Ferguson, 1,380; D. Hobbs, 7,064; A. Ahmed, 9,229; K.K. Alexander, 8,088;
D. Allan, 8,106; R.J. Bart, 15,302; P.W. Boles, 8,510; T. D'Souza, 8,610; A.A. Erickson, 12,244; R. Farrow, 8,523; S. Fleck, 19,240; S.A. Hope, 19,906; M.G. Jamieson, 8,952; P. Johnston, 9,930; S. Kekkas, 15,036; N. Kotecha, 9,996; B. Lo, 10,288; J.W. MacLaren, 11,787; J.A. Mascarenhas, 12,328; J.N. McDiarmid, 8,570; J. McReynolds, 13,183; J.P. Newton, 9,225; E. O'Connor, 17,116;
L. Perron, 11,091; J.R. Ramsaran, 10,278; G.C. Raptopulos, 9,131; D.B. Riddell, 15,100; P.S. Ross, 11,245; J. Rowat, 12,778; T. Ryall, 10,544; I. Smith, 15,055; G.W. Soyatt, 14,764; Accounts under \$8,000—673,894.

#### Other Payments (\$1,050,755,241)

Materials, Supplies, etc. (\$8,730,393):

A J Diamond and Partners, 85,188; Amanda Graphics Limited, 88,157; Bell Canada, 208,567; Berridge Lewinberg Greenberg, 325,000; Compugen Systems Ltd., 126,405; Datatech Systems Ltd., 58,242; Georgian College of Applied Arts and Technology, 51,732; Hinds Brian Associates Ltd., 74,263; IBI Group, 785,316; IBM Canada Ltd., 54,675; Infonet Computer Sciences, 1,428,809; J.F. Moore Lithographers Inc., 65,514; James McLaren, 70,350; Lincoln Graphics Inc., 70,341; McMillan Binch Barristers and Solicitors, 67,301; Media Buying Services Ltd., 68,999; Micro Mart, 69,362; Ministries: Attorney General, 1,184,464; Government Services, 551,097; Housing, 307,368; Management Board, 89,450; Mr. Rosaire Léger, 98,959; Oracle Corp. Canada, 109,801; Reff Inc., 73,698; Standard Electric (Toronto) Ltd., 82,087; T.G. Hillis Associates, 56,812; Telecompute Integrated Systems, 65,312; The Butler Group Inc., 55,018; Triathlon Vehicle Leasing, 94,000; Accounts under \$44,000— 2,264,105.

Less: Recoveries from Other Ministries (\$116,100): Skills Development, 116,100.

Grants, Subsidies, etc. (\$1,042,140,948): Boroughs (\$5,321,308): East York, 3,154,464; York, 2,166,844.

Cities (\$411,192,768):

Barrie, 4,503,841; Belleville, 4,953,964; Brampton, 4,435,108; Brantford, 9,893,888; Brockville, 2,704,767; Burlington, 3,083,614; Cambridge, 4,858,585; Chatham, 6,491,299; Cornwall, 6,565,983; Elliot Lake, 5,228,079; Etobicoke, 8,304,607; Gloucester, 5,266,269; Guelph, 6,303,849; Hamilton, 13,942,202; Kanata, 1,363,230; Kingston, 8,433,179; Kitchener, 6,920,703; London, 27,941,883; Mississauga, 9,226,896; Nanticoke, 410,684; Nepean, 4,600,264; Niagara Falls, 2,333,009; North Bay, 13,146,972; North York, 13,075,028; Orillia, 3,148,894; Oshawa, 5,898,323; Ottawa, 22,144,185; Owen Sound, 2,616,053; Pembroke, 2,123,735; Peterborough, 7,456,267; Port Colborne, 1,512,232; Sarnia, 6,521,057; Sault Ste. Marie, 22,906,381; Scarborough, 11,785,360; St. Catharines, 7,163,834; St. Thomas, 4,438,941; Stoney Creek, 891,630; Stratford, 3,139,498; Sudbury, 9,941,375; Thorold, 444,440; Thunder Bay, 30,098,278; Timmins, 10,734,150; Toronto, 39,292,495; Trenton, 2,598,252; Vanier, 3,035,307; Vaughan, 2,359,633; Waterloo, 1,712,882; Welland, 2,974,506; Windsor, 25,650,711; Woodstock, 2,036,217; York, 4,580,229.

#### Counties (\$18,868,869):

Brant, 238,332; Bruce, 1,107,991; Dufferin, 302,989; Elgin, 453,046; Essex, 1,070,006;
Frontenac, 459,676; Grey, 792,991; Haliburton, 301,518; Hastings, 875,577; Huron, 1,033,084; Kent, 851,064; Lambton, 1,303,895; Lanark, 683,010; Leeds and Grenville, 454,752; Lennox and Addington, 438,631; Middlesex, 602,184; Northumberland, 594,307; Oxford, 2,352,529; Perth, 317,674; Peterborough, 628,120; Prince Edward, 496,047; Renfrew, 849,294; Simcoe, 1,211,831; Victoria, 781,663; Wellington, 668,658.

District Municipality of Muskoka, 2,122,383.

Improvement Districts (\$117,094): Matachewan, 117,094.

Municipality of Metropolitan Toronto, 143,088,542.

#### Regional Municipalities (\$218,663,304):

Durham, 18,829,866; Haldimand-Norfolk, 4,872,191; Halton, 14,642,596; Hamilton-Wentworth, 29,724,348; Niagara, 23,753,483; Ottawa-Carleton, 27,808,412; Peel, 31,971,655; Sudbury, 23,780,837; Waterloo, 24,571,513; York, 18,708,403.

#### Towns (\$131,086,303):

Ajax, 855,859; Alexandria, 397,882; Alliston, Beeton, Tecumseth, Tottenham, 2,033,555; Almonte, 492,144; Amherstburg, 1,064,186; Ancaster, 406,555; Aurora, 564,910; Aylmer, 560,846; Belle River, 354,679; Blenheim, 490,931; Blind River, 1,019,826; Bracebridge, 414,902; Bradford, 420,748; Bradford West Gwillimbury, 933,730; Brighton, 292,523; Bruce Mines, 188,980; Cache Bay, 130,592; Caledon, 843,233; Campbellford, 362,196; Capreol, 406,118; Carleton Place, 800,400; Chesley, 233,630; Clinton, 655,586; Cobalt, 462,374; Cobourg, 1,272,010; Cochrane, 1,176,332; Collingwood, 1,308,555; Deep River, 319,120; Deseronto, 463,490; Dresden, 425,012; Dryden, 2,015,682; Dundas, 984,048; Dunnville, 736,429; Durham, 364,248; East Gwillimbury, 399,613; Englehart, 538,590; Espanola, 1,224,946; Essex, 665,743; Exeter, 1,042,890; Fergus, 681,317; Flamborough, 626,512; Forest, 356,171; Fort Erie, 1,813,904; Fort Francis, 3,634,289; Gananoque (Separated), 649,270; Georgina, 1,171,873; Geraldton, 1,112,088; Goderich, 1,160,628; Gore Bay, 189,912; Gravenhurst, 411,690; Grimsby, 676,814; Haileybury, 1,978,294; Haldimand, 521,380; Halton Hills, 1,120,667; Hanover, 709,507; Harriston, 414,568; Harrow, 380,906; Hawkesbury, 1,072,143; Hearst, 2,200,077; Huntsville, 455,869; Ingersoll, 870,496; Innisfil, 1,530,944; Iroquois Falls, 1,643,430; Jaffray and Melick,

409.266; Kapuskasing, 2,543,110; Kearney, 160,787; Keewatin, 580,143; Kemptville, 334.213: Kenora, 3.186.762; Kincardine, 1.151.747; Kingsville, 580.914; Kirkland Lake, 5,474,176; Learnington, 1,223,044; Lincoln, 618,540; Lindsay, 1,689,894; Listowel, 414,520; Little Current, 455,849; Longlac, 974,678; Marathon, 1,145,632; Markham, 2,243,449; Massey, 214,596; Mattawa, 530,601; Meaford, 777,796; Midland, 1,253,320; Milton, 706.337; Mitchell, 487.827; Mount Forest, 384.482; Napanee, 713.343; New Liskeard, 1,868,196; Newcastle, 912,928; Newmarket, 1,139,781; Niagara-on-the-Lake, 751,428; Nickel Centre, 1,168,749; Oakville, 2,294,483; Onaping Falls, 1,229,455; Orangeville, 1,367,592; Palmerston, 551,735; Paris, 934,789; Parkhill, 244,501; Parry Sound, 2,204,284; Pelham, 445,984; Penetanguishene, 998,540; Perth, 743,682; Petrolia, 775,570; Pickering, 1,395,621; Picton, 636,143; Port Elgin, 996,985; Port Hope, 1,601,098; Powassan, 226,064; Prescott, 904,147; Rainy River, 328,308; Rayside-Balfour, 1,771,281; Renfrew, 1,687,432; Richmond Hill, 1,718,620; Ridgetown, 443,219; Rockland, 564,428; Seaforth, 352,982; Shelburne, 393,331; Simcoe, 447,235; Sioux Lookout, 1,044,850; Smiths Falls, 1,303,406; Smooth Rock Falls, 462,928; Southampton, 620,610; Stayner, 254,162; St. Marys (Separated), 528,174; Strathroy, 1,140,603; Sturgeon Falls, 2,061,106; Tecumseh, 784,528; Thessalon, 363,748; Thornbury, 201,178; Tilbury, 484,714; Tillsonburg, 620,260; Valley East, 2,185,453; Vankleek Hill, 245,088; Walden, 1,066,880; Walkerton, 571,503; Wallaceburg, 1,779,916; Wasaga Beach, 662,305; Westminster, 226,814; Whitby, 1,130,124; Whitchurch-Stouffville, 320,582; Wiarton, 472,459; Wingham, 495,453.

#### Townships (\$77,948,658):

- Airy, 130,907; Aldborough, 116,986; Alfred, 158,597; Alice and Fraser, 149,036; Amabel, 454,457; Ameliasburgh, 218,084; Anderdon, 301,483; Anson, Hindon and Minden, 312,303; Armour, 186,947; Armstrong, 249,869; Assiginack, 268,976; Atikokan, 1,552,475; Augusta, 160,701;
- Bagot and Blythfield, 131,596; Bangor, Wicklow and McClure, 118,321; Bastard and South Burgess, 177,254; Bathurst, 114,113; Bayham, 155,913; Beardmore, 223,587; Beckwith, 186,775; Bedford, 130,317; Belmont and Methuen, 168,502; Biddulph, 138,577; Billings, 223,329; Black River-Matheson, 711,163; Blandford-Blenheim, 155,039; Bonfield, 193,651; Bosanquet, 274,714; Brant, 183,591; Brantford, 237,219; Brock, 568,517; Burford, 147,841; Burleigh and Anstruther, 153,851;
- Caldwell, 380,136; Caledonia, 114,994; Cambridge, 248,744; Camden East, 182,595; Caradoc, 148,228; Cardiff, 110,736; Carling, 248,824; Carnarvon, 244,517; Carrick, 123,061; Casimir, Jennings and Appleby, 277,170; Cavan, 163,310; Chapleau, 1,121,120; Chapple, 120,811; Charlottenburgh, 358,445; Chatham, 241,614; Chisholm, 152,753; Christie, 153,097; Clarence, 563,001; Colchester North, 126,805; Colchester South, 375,142; Collingwood, 261,989; Cornwall, 304,209; Cosby, Mason and Martland, 261,396; Crosby South, 124,561; Cumberland, 1,110,216;
- Delaware, 168,840; Delhi, 326,013; Douro, 135,717; Dover, 143,217; Drummond, 135,454; Dubreuilville, 224,335; Dummer, 127,121; Dunwich, 140,097; Dymond, 193,792; Dysart Et Al, 426,217;
- Ear Falls, 489,493; East Ferris, 367,844; East Zorra-Tavistock, 409,304; Edwardsburgh, 204,829; Elizabethtown, 277,305; Ellice, 158,723; Elma, 235,098; Emily, 219,474; Emo, 245,375; Enniskillen, 122,471; Ennismore, 148,521; Eramosa, 150,759; Erin, 174,438; Ernestown, 421,804; Essa, 397,951;
- Fauquier-Strickland, 405,907; Fenelon, 226,335; Field, 125,769; Finch, 147,405; Foley, 262,835; Front of Leeds and Lansdowne, 203,311; Front of Yonge, 202,888;

- Galway and Cavendish, 130,351; Georgian Bay, 202,108; Glackmeyer, 127,057; Glanbrook, 308,105; Goderich, 109,762; Golden, 731,262; Gosfield North, 129,029; Gosfield South, 421,174; Goulbourn, 444,556; Grey, 137,031;
- Hagar, 144,102; Hagarty and Richards, 117,972; Hallowell, 301,983; Hamilton, 354,067; Harvey, 205,209; Harwich, 337,545; Hawkesbury East, 221,070; Hawkesbury West, 132,375; Hay, 126,692; Himsworth North, 344,367; Himsworth South, 161,051; Holland, 111,736; Hope, 122,184; Hornepayne, 612,970; Howick, 312,947; Howland, 317,921; Hullet, 148,062; Humphrey, 270,122; Hungerford, 130,399; Huron, 195,270;

Ignace, 682,075; Innisfil, 119,117;

James, 120,477; Johnson, 181,562;

- Kaladar, Anglesea and Effingham, 110,496; Kenyon, 168,462; Keppel, 149,722; Kincardine, 200,255; King, 251,880; Kingston, 1,898,706; Kitley, 112,583;
- Laird, 113,962; Lake of Bays, 144,469; Lancaster, 309,788; Larder Lake, 395,266; Lavant, Dalhousie and North Sherbrooke, 105,994; Lobo, 133,336; Lochiel, 210,002; Logan, 114,111; London, 174,633; Loughborough, 200,477;
- MacDonald, Meredith and Aberdeen Additional, 192,421; Machar, 117,656; Machin, 166,975; Maidstone, 657,368; Malahide, 571,923; Malden, 205,654; Manitouwadge, 1,159,007; Manvers, 144,526; Mara, 259,716; Mariposa, 268,214; Marmora and Lake, 126,972; Maryborough, 122,799; Matilda, 171,689; Mattice-Val Cote, 197,692; McDougall, 278,840; McGarry, 320,580; McKellar, 216,883; McNab, 216,243; Medonte, 177,047; Mersea, 457,157; Michipicoten, 1,429,370; Minto, 168,336; Mono, 144,023; Montague, 185,388; Moonbeam, 322,173; Moore, 412,824; Mornington, 203,002; Morris, 122,005; Mountain, 154,516; Murray, 200,044; Muskoka Lakes, 371,934;
- Nakina, 369,370; Neebing, 123,563; Nichol, 124,218; Nipigon, 487,149; Nipissing, 185,675; Norfolk, 217,997; North Dorchester, 481,411; North Dumfries, 114,490; North Fredericksburgh, 158,112; North Plantagenet, 216,181; Norwich, 431,169; Nottawasaga, 171,250;
- Oliver, 214,713; Opasatika, 150,203; Ops, 115,340; Orillia, 297,888; Oro, 263,536; Osgoode, 423,689; Osnabruck, 299,855; Otonabee, 161,783; Oxford-on-Rideau, 180,951;
- Paipoonge, 273,196; Peel, 120,275; Pelee, 141,557; Percy, 150,967; Perry, 233,250; Petawawa, 247,128; Pickle Lake, 463,614; Pittsburgh, 329,180; Plummer Additional, 108,259; Plympton, 222,534; Portland, 242,417; Puslinch, 140,811;
- Raleigh, 553,125; Ramsay, 111,625; Ratter and Dunnet, 210,945; Rear of Leeds and Lansdowne, 170,079; Red Lake, 790,320; Red Rock, 441,066; Richmond, 197,203; Rideau, 292,919; Rochester, 129,581; Roxborough, 204,264; Russell, 465,351; Rutherford and George Island, 110,977;
- Sandwich South, 200,234; Sandwich West, 1,086,015; Saugeen, 109,208; Schreiber, 615,430; Scugog, 485,335; Seymour, 210,191; Shedden, 218,906; Sherborne Et Al, 210,658; Sherwood, Jones and Burns, 138,443; Shuniah, 300,910; Sidney, 469,155; Smith, 317,486; Sombra, 276,618; Somerville, 147,039; South Dumfries, 160,251; South Elmsley, 132,100; South Plantagenet, 142,184; South-West Oxford, 277,127; Southwold, 135,829; Springer, 331,148; St. Edmunds, 145,865; St. Joseph, 226,839; Stafford, 192,382; Stanhope, 135,512; Stephen, 337,902; Stormont, Dundas and Glengarry, 1,042,188; Storrington, 200,335; Strong, 144,554;

Tay, 416,539; Temagami, 1,511,882; Terrace Bay, 674,360; The Archipelago, 576,769; The North Shore, 463,608; The Spanish River, 211,153; Thessalon, 114,821; Thurlow, 164,398; Tilbury East, 364,383; Tilbury North, 117,411; Tilbury West, 146,704; Tiny, 559,241; Tuckersmith, 313,883; Turnberry, 116,231;

Uxbridge, 646,213;

Val Rita-Harty, 207,050; Verulam, 147,058; Vespra, 344,626;

Wainfleet, 279,978; Wallace, 146,339; Wellesley, 206,266; West Carleton, 428,932; West Garafraxa, 110,648; West Lincoln, 380,046; Westmeath, 135,995; White River, 278,957; Williamsburgh, 247,269; Wilmot, 251,630; Winchester, 364,294; Woolwich, 800,405;

Yarmouth, 298,434;

Zorra, 154,469.

#### Villages (\$11,424,073):

Ailsa Craig, 466,985; Arthur, 182,405; Bancroft, 224,437; Barry's Bay, 166,110; Bath, 130,649; Blyth, 178,908; Bobcaygeon, 151,369; Brussels, 111,669; Burk's Falls, 208,459; Cardinal, 156,350; Casselman, 164,688; Chalk River, 125,620; Chesterville, 182,040; Cobden, 140,085; Colborne, 367,903; Creemore, 114,511; Dundalk, 164,100; Eganville, 175,313; Elora, 176,790; Fenelon Falls, 167,616; Frankford, 195,208; Glencoe, 221,559; Grand Valley, 109,537; Hastings, 182,339; Havelock, 148,250; Hensall, 146,340; Hilton Beach, 146,152; Iron Bridge, 132,196; L'Orignal, 157,186; Lakefield, 345,322; Lanark, 107,813; Lucan, 216,687; Madoc, 146,872; Markdale, 174,517; Marmora, 165,447; Merrickville, 149,237; Mildmay, 109,387; Millbrook, 260,666; Milverton, 248,626; Morrisburg, 273,723; Norwood, 174,243; Paisley, 245,560; Petawawa, 383,011; Point Edward, 199,515; Port Burwell, 113,074; Port McNicoll, 259,189; Port Stanley, 530,442; Rockcliffe Park, 172,911; South River, 185,652; St. Clair Beach, 200,049; Stirling, 226,204; Sundridge, 160,094; Teeswater, 110,213; Thamesville, 153,887; Tweed, 271,461; Victoria Harbour, 196,829; Wheatley, 167,654; Winchester, 149,170; Wyoming, 131,844.

#### Others (\$19,690,268):

Association of Municipalities of Ontario, 120,000; Cochrane Iroquois Falls Board of Education, 137,973; Conservation Land Program, 1,653,170; Grand River Conservation Authority, 329,333; Grey and Sauble Conservation Authority, 143,222; Halton Region Conservation Authority, 130,119; Hamilton Region Conservation Authority, 204,523; Inter-Governmental Committee on Urban and Regional Research, 126,830; Lakehead Board of Education, 246,764; Managed Forest Tax Rebate Program, 4,530,453; Metropolitan Toronto Region Conservation Authority, 593,659; Ministry of Treasury and Economics, 2,965,280; Moosonee Development Area Board, 1,540,402; Ottawaska Housing Corp., 1,055,716; United Counties of Prescott and Russell, 1,087,552; Upper Thames River Conservation Authority, 123,132; Accounts under \$109,000-4,702,140.

Less: Recoveries from Other Ministries (\$9,254,546):

Natural Resources, 8,979,683; Office Responsible for Women's Issues, 274,863.

Other Transactions (\$11,871,924):

Property Tax Rebates, 8,844,079; Commercial Area Improvement Program (Net Interest), 563,618; Regional Infrastructure Loans—Ontario Housing Action Program (Net Interest), 2,333,047; Shoreline Property Assistance Loans (Net Interest), 131,180.

Total Other Payments	
----------------------	--

# PUBLIC ACCOUNTS, 1991-92

# MINISTRY OF MUNICIPAL AFFAIRS --- Concluded

# Statutory (\$30,570)

# Minister's Salary (\$21,166)

Hon. D. Cooke	. August 1, 1991 to March 31, 1992	21,166
---------------	------------------------------------	--------

# Parliamentary Assistant's Salary (\$9,404)

D. Drainville August 16, 1991 to March 31, 1992	6,135
W. Ferguson April 1, 1991 to July 31, 1991	3,269

# Summary of Expenditure

Total Expenditure, Ministry of Municipal Affairs		\$1,079,037,458
Statutory		30,570
Other Payments	1,050,755,241	1.079.006.888
Travelling Expenses		
Salaries and Wages Employee Benefits	22,752,817 4,452,765	
Voled Salaries and Wages	22 752 817	

200

# PUBLIC ACCOUNTS, 1991-92

# **ONTARIO NATIVE AFFAIRS SECRETARIAT**

# Hon. C.J. (Bud) Wildman, Minister

## **DETAILS OF EXPENDITURE**

Voted

#### Salaries and Wages (\$2,457,714)

Temporary Help Services (\$87,741): Accounts under \$44,000-87,742.

## Employee Benefits (\$449,251)

- Payments for: Canada Pension Plan, 24,949; Group Life Insurance, 3,613; Long Term Income Protection, 11,565; Employer Health Tax, 35,841; Supplementary Health and Hospital Plan, 9,157; Dental Plan, 9,067; Public Service Pension Fund, 175,674; Unfunded Liability—Public Service Pension Fund, 36,299; Unemployment Insurance, 43,898.
- Other Benefits: Maternity Leave Allowances, 4,493; Severance Pay, 8,506; Miscellaneous Benefits, 5,649.

Payments to Other Ministries (\$80,540): Accounts under \$44,000-80,540.

#### Travelling Expenses (\$283,351)

L.C. Hansen, 18,289; L.R. Kohsed-Currie, 12,520; M.R. Krasnick, 16,004; C.L. Lachapelle, 9,275; V.P.
 Lytwyn, 13,888; D. Mackey, 18,874; M.M. Podlog, 10,848; R.M. Potvin, 19,713; W.C. Seitz, 8,810;
 W. Smith, 11,578; R.B. Watts, 8,146; Accounts under \$8,000—135,406.

## Other Payments (\$27,787,688)

Materials, Supplies, etc. (\$2,419,214):

Ariontha Inc., 63,050; L. Girman, 168,162; Ian B. Cowie and Associates, 108,895; Lowe-Martin Co. Inc., 61,952; Ministries: Attorney General, 362,514; Government Services, 205,958; Natural Resources, 91,207; J.P. Nicholson, 45,377; Olivetti Systems and Network Co., 108,250; Paterson, MacDougal, 157,324; R.G. Rosehart, 46,142; Sack Goldblatt Mitchell, 115,297; Accounts under \$44,000—885,086.

Grants, Subsidies, etc. (\$10,894,277):

Support for Tripartite and Aboriginal negotiations between Governments and Native Groups (\$1,804,225):

Chiefs of Ontario, 1,118,125; Indian Commission of Ontario, 326,712; Nishnawbe Aski Nation, 117,898; Union of Ontario Indians, 120,248; Accounts under \$109,000-252,492.

Less: Recoveries from Other Ministries (\$131,250): Accounts under \$109,000—131,250.

Ontario Native Council on Justice (\$56,598): Ontario Native Council on Justice, 316,700.

Less: Recoveries from Other Ministries (\$260,102): Accounts under \$109,000—260,102.

# **ONTARIO NATIVE AFFAIRS SECRETARIAT — Continued**

Native Economic Participation (\$203,080):

Ontario Metis and Aboriginal Association, 147,580; Accounts under \$109,000-55,500.

Chiefs of Ontario, 277,620.

Ontario Native Women's Association, 422,100.

Ontario Federation of Indian Friendship, 506,415.

#### Community Agreement (\$1,924,800):

Teme-Augama Anishnabai, 1,719,800; Wendaban Stewardship Authority, 135,000; Accounts under \$109,000—70,000.

Expediting Land Claims and Self-Government Initiatives (\$4,951,429):

Algonquins of Golden Lake, 418,537; COC Relationship Conference, 130,125; Grand Council Treaty #3, 206,833; ICO Land Claim Component, 135,000; Islington Band #29, 154,150; Mohawk Council of Akwesane, 212,261; Nishnawbe Aski Nation, 638,640; North Shore Tribal Council, 413,333; Ontario Native Women's Association, 250,000; Ontario Federation of Indian Friendship, 150,000; Shoal Lake #39 Band, 111,000; United Indian Councils Mississauga, 366,182; Whitefish Bay First Nation, 173,674; Windigo Tribal Council, 180,200; Accounts under \$109,000—1,550,694.

Less: Recoveries from Other Ministries (\$139,200): Accounts under \$109,000—139,200.

Ontario Metis and Aboriginal Association, 210,700.

Aboriginal Consultation and Negotiation Fund (\$517,265):

Ministries: Citizenship, 150,000; Correctional Services, 135,000; Health, 125,000; Accounts under \$109,000—107,265.

Accounts under \$109,000-20,045.

#### Capital (\$14,478,236):

Anti-Recession Programs-Provincial Projects (\$14,478,236):

Islington (Whitedog) First Nation, 500,000; Ministries: Housing, 300,000; Northern Development and Mines, 12,929,225; Ojibways of Pic River First Nation, 129,610; Wabaseemoong Independent Nation, 500,000; Accounts under \$109,000—119,401.

Less: Recoveries from Other Ministries (\$4,039): Accounts under \$44,000—\$4,039.

<b>Total Other Payments</b>		
-----------------------------	--	--

#### Statutory (\$9,808)

#### Minister's Salary (\$Nil)

Hon. C.J. (Bud) Wildman ..... April 1, 1991 to March 31, 1992 .... Nil

# Parliamentary Assistant's Salary (\$9,808)

D. Winninger ...... April 1, 1991 to March 31, 1992 ...... 9,808

# **PUBLIC ACCOUNTS, 1991-92**

# **ONTARIO NATIVE AFFAIRS SECRETARIAT — Concluded**

Total Expenditure, Ontario Native Affairs Secretariat		\$30,987,812
Statutory		30,978,004 9,808
Employee Benefits Travelling Expenses Other Payments	449,251 283,351 27,787,688	
Salaries and Wages	2,457,714	

# MINISTRY OF NATURAL RESOURCES

#### Hon. C. J. (Bud) Wildman, Minister

#### DETAILS OF EXPENDITURE

#### Voted

#### Salaries and Wages (\$305,188,589)

Temporary Help Services (\$1,441,907):

CDI Temporary Services Ltd., 69,058; DGS Personnel, 45,712; Kelly Temporary Services Ltd., 53,069; Management Board, 742,580; Manpower Temporary Services, 51,984; Office Force Limited, 51,386; The People Bank, 61,353; Accounts under \$44,000—366,765.

#### Employee Benefits (\$52,933,376)

 Payments For: Canada Pension Plan, 4,697,072; Group Life Insurance, 479,398; Long Term Income Protection, 2,110,300; Employer Health Tax, 5,952,329; Supplementary Health and Hospital Plan, 2,375,302; Dental Plan, 1,974,677; Public Service Pension Fund, 16,268,980; Unfunded Liability— Public Service Pension Fund, 5,905,883; Unemployment Insurance, 8,495,894.

Other Benefits: Maternity Leave Allowances, 402,748; Attendance Gratuities, 404,628; Severance Pay, 422,165; Voluntary Exit Options, 119,643; Accounts under \$44,000-22,721.

Workers' Compensation Board, 3,301,636.

#### Travelling Expenses (\$15,049,553)

- Hon. C.J. Wildman, 3,727; L. Wood, 2,626; G. Tough, 8,939; K. Abraham, 8,179; V. Ahvonen, 10,631; I. Appaqag, 9,059; K. Aquino, 10,015; E. Ashead, 11,078; J.R. Atkinson, 11,764;
- D. Balsillie, 9,643; B.A. Barkley, 8,431; J. Beardy, 8,439; R.W. Beecher, 13,139; M. Benoit, 9,271; T.N. Benoit, 10,142; D.J. Beukeiman, 11,664; A.R. Bisset, 13,530; B.R. Blais, 11,771; J. Blaney, 18,038; G.J. Boegh, 11,207; R. Bonenberg, 9,756; J.G. Boufford, 17,072; J. Breckenridge, 35,684; W.P. Brook, 12,255; D.S. Brown, 9,092; M. Buck, 9,916; R. Buck, 13,767; V.E. Bursey, 8,283;
- B. Callaghan, 8,780; R.F. Calvert, 12,272; T.E. Campbell, 19,705; J.R. Cary, 11,203; M. Chambers, 11,698; R.B. Chang, 10,513; J.R. Chevalier, 28,929; J.F. Christian, 10,869; J.J. Churcher, 14,992; A. Citro, 10,436; A. Clark, 11,615; C.D. Cameron, 34,864; R.M. Clouthier, 17,158; W.J. Cook, 10,306; B. Coombs, 16,421; B.W. Costello, 8,966; R. Crowell, 18,683; M.M. Crystal, 11,331; A. Currie, 8,388;
- J.C. Dadds, 8,072; D.A. Dasti, 11,259; J.C. Davies, 11,067; A.J. Denys, 12,353; R. Desjardine, 8,410;
   R. Deutsch, 14,486; D. Deyoe, 19,888; C. Dikland, 13,561; D.P. Dodge, 13,353; M. Donkervoort, 14,259; S. Duckett, 12,469; G.A. Duckworth, 10,686; F. Dunn, 11,889;
- R. Elliott, 16,141; W.E. Everall, 12,320; R.W. Evers, 9,971;
- A.R. Farrer, 16,583; S.B. Feilders, 23,699; D.L. Ferguson, 12,584; C. Fox, 9,405;
- P.R. Gagnon, 15,336; R. Galloway, 18,466; W.D. Gartley, 8,420; W.C. Gilmore, 8,587; P. Gonsalves, 8,104; J.F. Goodman, 10,837; D. Gordon, 9,494; M. Gordon, 8,757; J.F. Gosnell, 9,148; L. Gravelines, 16,958; J.R. Grayston, 8,502; R.B. Greenwood, 19,572; G.W. Greer, 8,553; R.W. Groves, 19,734;

- F. Hall, 9,791; E.S. Hambly, 9,309; R.H. Hanlan, 8,359; C.E. Hansson, 8,907; D.A. Harasymiw, 22,134;
  A.M. Harjula, 17,380; R.J. Harrison, 9,396; S. Harvey, 12,715; J. Hayden, 8,813; M.J. Healey, 13,409; K.W. Hearnden, 14,924; T.N. Hill, 9,513; R. Hilton, 18,347; P.B. Hogan, 10,003; A.S. Holder, 14,614; P.F. Holder, 14,993; D. Howell, 8,863; R.D. Hunter, 21,753;
- N. Iles, 14,216; T.R. Isherwood, 28,739; E.P. Iskra, 10,160;
- D.R. Johnston, 12,486; D.J. Johnstone, 8,354; R. Jones, 10,793; C. Jones-Davey, 8,686; D. Joyce, 19,322;
- J. Kapron, 17,493; F. Kennedy, 38,086; J.R.E. Kenrick, 20,751; W. Kissick, 18,737; H. Kling, 8,293; D.E. Kloss, 15,950; J. Kolodziej, 8,272; C. Krishka, 10,711; W.R. Kuzenko, 10,366;
- D. Ladouceur, 12,953; C. Laing, 12,556; E.F. Lambrechts, 17,576; W.R. Lannin, 18,587; C.F. Lauer, 8,721; E. Lavalley, 14,594; Y. Lavalley, 20,875; K. Leclaire, 10,503; C. Lemon, 10,772; R.A. Lessard, 9,769; M.G. Lewis, 15,905; H.A. Liljalehto, 12,578; L.H. Lingenfelter, 18,166; J.A. Lipinski, 8,753; M. Litchfield, 16,170; B. Little, 10,845; S. Lumb, 8,208;
- J.F. MacDonald, 9,503; C. Mack, 9,240; G. MacMillan, 9,268; J.L. Maffei, 15,367; B. Maher, 12,040;
  W.D. Mansell, 23,542; D.P. Marinigh, 15,231; C. Mason, 12,292; F. Matejka, 18,159; A.G. Mathews, 18,258; P. McBay, 10,129; T.G. McCarthy, 13,491; G.N. McCauley, 21,359; P.A. McDonald, 10,551; G.N. McGeachy, 9,810; D. McGowan, 12,870; D.E. McHale, 24,024; P.L. McKeen, 8,200; G.R. McLeod, 10,869; W. McNab, 10,229; J. McNicol, 14,340; I. Mettam, 10,237; M.S. Millar, 10,704; J. Miller, 21,714; W.H. Mills, 10,314; S.V. Millson, 10,458; P. Mongraw, 18,254; C.R. Mumford, 8,785; G.P. Munro, 16,674; E.E. Murphy, 32,710; A.R. Muzzi, 9,950;
- N.W. Nakamura, 15,568; C. Nelson, 9,289;
- G. Oldford, 28,095; J.E. Osborn, 13,701;
- J. Park, 20,513; D. Parker, 12,549; R.B. Parry, 8,933; A. Perera, 16,160; F. Pinto, 9,452; B.A. Prince, 15,874; G.G. Pyzer, 13,128;
- A. Quinn, 10,854;
- M.A. Reed, 9,303; M. Reed, 9,203; S. Reid, 9,548; N.R. Richards, 10,317; R.A. Riley, 37,013; M.E. Roach, 11,080; B.A. Robson, 14,699; G.K. Rodgers, 8,419; E.A. Ross, 18,404; J.T. Rudolph, 11,531; M.F. Rush, 8,090; A. Ryan, 8,017; R.A. Ryder, 10,964;
- B.A. Sandilands, 8,740; J. Sargent, 13,266; W.E. Sault, 19,162; R. Schroeder, 10,430; W.D. Scott, 8,608; D. Semkiw, 9,179; D.E. Shewen, 17,426; K.E. Simons, 8,187; C.D. Simpson, 10,132; A.J. Sippel, 10,065; J. Skelton, 21,744; L. Skinkle, 13,860; B.W. Smith, 13,369; G. Smith, 9,484; G.N. Smith, 12,595; D. Snedden, 11,140; S.A. Spear, 8,161; R. Steedman, 9,782; N.H. Stephenson, 33,608; A. Stewart, 15,842; G. Stiletto, 8,599; B. Stivani, 9,034; W.J. Straight, 10,446; T. Sullivan, 10,163; F.D. Swant, 18,701;
- J.T. Taylor, 9,781; S.M. Thatcher, 8,901; A.G. Thomas, 10,179; B.I. Thompson, 10,597; R.I. Thompson, 16,351; G. Thomson, 8,539; W.R. Thornton, 13,701; S.J. Toole, 23,250; W.D. Towill, 9,103; F.J. Travers, 10,241; M. Turner, 9,125; C.V. Turnpenny, 12,380; T.J. Tworzyanski, 9,185;

P.W. Uhlig, 12,227;

P.W. Varrin, 8,846; G. Vaughan, 11,945; R. Vollebekk, 10,736; W. Vonk, 17,128; R.J. Vrancart, 9,461;

R. Wagner, 18,797; J.M. Waldram, 46,182; H. Walsh, 13,496; L. Walton, 8,116; N. Ward, 15,750; P. Ward, 21,223; P. Waring, 17,393; B.W. Warwick, 9,691; W.R. Watt, 13,262; D.G. Watton, 10,227; V.H. Wearn, 10,729; R.E. Wheeler, 9,024; G.R. Whitney, 14,320; K. Widdifield, 24,491; J.C.

206

Williamson, 8,514; M. Willick, 27,987; F. Wilson, 24,816; G.K. Winterton, 27,051; E. Wires, 8,909; G.T. Woods, 17,960; E.A. Wright, 14,556; L. Wright, 21,054;

H. K. Yoshida, 8,658;

V. Zakrzewski, 8,506; D. Zemba, 8,166; Accounts under \$8,000-11,568,661.

#### Other Payments (\$336,858,982)

#### Materials, Supplies, etc. (\$273,971,177):

A and R Greenhouses Limited, 243,476; Advantage Design and Advertising Ltd., 101,654; Abitibi Helicopters Limited, 270,203; Abitibi-Price Incorporated, 5,731,324; Abso Blue Prints Ltd... 49,559: Ace Auto Leasing Ltd., 506,825; Bernie F. Achtman, 90,650; Acklands Limited, 206.717: Acme Building and Construction Ltd., 85,408; Acres International Ltd., 165,419; Adler Moving Systems, 104,119; AGA-MAK-KI-MI-SA-BAI Greenhouse Ltd., 500,404; Agassiz Forestry and Environmental Services, 55,108; Agfa Canada Inc., 52,861; Aggregate Producers' Association, 53,160; Agric Air Inc., 83,108; Aidie Creek Gardens Inc., 263,258; Air Creebec Inc., 566,708; Air Muskoka Ltd., 513,187; Airborne Sensing Corporation, 100,159; Airlane Motor Hotel, 57,113; Airquest Resource Surveys Ltd., 93,327; Peter Aitken Trucking, 113,799: Leo Alarie and Sons Ltd., 133,912; Algoma Business Services, 94,226; The Algoma Steel Corporation Ltd., 143,630; Algoma Telephone Systems, 161,062; Algonquin First Nation, 78,842; Algonquin Forestry Authority, 1,315,818; Algonquin Reforestation, 44,692; Greg Allan, 151,746; Allseating Corporation, 80,239; Alpine Graphic Productions Limited, 50,149; Alpine Helicopters Ltd., 660,663; Amtelecom Inc., 47,795; Anchor Textiles, 204,390; And Son Contracting Enterprises Inc., 102,483; Anderson Bros. Timber, 49,886; Angus Fire Armour Ltd., 368,388; Anixter Canada Inc., 50,541; Antares Electronics Inc., 169,664; Apple Canada Inc., 1,179,753; Aquafarms Canada Ltd., 125,502; Arbell Inc., 45,207; Arbor International Inc., 1,830,240; Arcop Architects Inc., 85,051; Armor Construction, 56,213; Armstrong Motors, 133,277; Armstrong Resources Development, 130,801; Armtec Inc., 212,395; Arnav Systems Inc., 45,173; Arnone Transport, 156,149; Art's Repair Centre, 54,133; Arthur Chrysler Plymouth Limited, 152,467; Askes Bros. Construction Ltd., 95,536; Association of Tree Farmers of Ontario, 45,179; Atikokan Aero Service Ltd., 108,942; Atkinson and Huizer Biosurveys, 60,160; Atkinson's Service Garage (Dorion), 77,720; Atlantic Industries (Canada) Ltd., 56,439; Aurora Database Consulting, 53,090; Austin Environmental Services, 46,204; Avant Litho Graphics Inc., 431,693; Avery Construction, 177,954; Aviall, 245,640; Avis Rent-A-Car, 204,448; Awood Air Ltd., 462,793;

- B and J Equipment Rentals Limited, 201,202; B and S Emblem Limited, 115,705; Bali Moving Inc., 81,574; Barino Construction Ltd., 62,686; Barkman Construction and Supply Ltd., 182,569; J.D. Barnes Limited, 329,136; Ronald Barrett and Jean Barrett, 85,300; Ronald F.G. Barrett, 100,000; Basco Steel Products Ltd., 44,924; Bay Marine, 45,992; Bearskin Lake Air Service Ltd., 1,215,012; Beaver Lumber Company Limited, 274,579; G.R. Belanger Enterprises Ltd., 77,546; Belanger Lincoln Mercury Sales Ltd., 178,002; Bell Canada, 4,169,497; Claude Bellaire, 54,220; Belleville Tree Service, 125,620; Benchmark Construction, 316,156; Gerald Best Excavating Ltd., 122,492; Best Western Water Tower Inn, 71,420; Biloski Contractors Ltd., 90,861; Binkley Lawn and Garden Care Inc., 321,962; Bisco, 178,028; A.L. Blair Construction and Trip Ready Mix Ltd., 61,624; Blazecka's Greenhouses Inc., 253,965; Joseph E. Bliss, 80,000; Blue-Con Inc., 148,781; Boise Cascade Canada Ltd., 5,436,849; Amy Jean Bolduc, 356,165; Bonair Aviation Ltd., 76,907; Booth Aquatic Research Group Inc., 54,494; Borden Boothby and Co. Ltd., 229,268; Bradleigh Construction Limited, 133,819; Brinkman and Associates Forest Renewal Centre Inc., 706,474; Brinkman and Associates Reforestation Ltd., 78,192; Brissenden Equipment Sales Inc., 68,461; Broland Enterprises Inc., 342,876; Brooks Marketing, 316,239; Vivian Brownell, 45,219; Bruno's Contracting (Thunder Bay), 98,395; Buchanan Forest Products Ltd., 703,462; Burlington Hydro Electric, 55,708;
- C and C Plumbing and Excavating Ltd., 45,033; La Caisse Populaire de Kapuskasing, 128,431; Caisse Populaire D'Amos and Boreal, 103,321; Cambrian Business Products Limited, 59,598;

Cambrian Ford Sales (1975) Limited, 52,490; Campbell Helicopters, 2,438,554; Campbell Scientific Canada Corp., 64,367; Camroy Construction Limited, 88,440; Canada Post Corporation, 757,690; Canadair Ltd., 678,409; Canebsco Subscription Services Ltd., 62,486: Cantech Construction Ltd., 52,866; Cantel, 110,892; Cargill Fertilizer, 56,236; Cashway Building Centres, 256,552; CCS Construction, 123,500; Canadian Airlines International, 67,920; Canadian Forestry Equipment Limited, 121,530; Canadian Helicopters, 1,833,976; Canadian Imperial Bank of Commerce, 48,849; Canadian Interagency Forest Fire Centre, 54,625; Canadian Mat Rentals and Janitorial, 96,785; Canadian Pacific Forest Products, 12.658.891: Canadian Territorial Helicopters, 1.264.225: Canadian Tire Associate Stores, 367,924; Canadian Wildlife Federation, 44,180; Cellnet Canada, 68,289; Cemtech Ltd., 137,269; Centennial Plymouth Chrysler (1973), 213,906; Centra Gas, 69,056; The Centre for High Performance, 114,873; CGI Information Systems, 165,276; Champlain Air Surveys Ltd., 186,881; Chan Ziegler, 329,057; Chapleau Supermarket Ltd., 89,679; Gord Chapman, 117,471; Charlez Translation Limited, 44,774; Chartwell Irm Incorporated, 466,366; Chenier Motors Limited, 54,487; Sam Chrest, 115,691; City Motors, 89,951; Clarm-Aire Ltd., 208,276; Clemmer Industries Limited, 66,614; Clow Darling Ltd., 50,159; Cochrane Public Utilities, 148,282; The Codville Company, 51,700; Cole Business Furniture, 278,560; Collegiate Planting Services Ltd., 56,246; Collins Home Hardware, 124,575; Colour Prints, 54,426; Com-Jet International, 611,038; Comdisco Canada Ltd., 108,129; Commcorp Financial Services, 55,458; Commercial Builders, 114,200; Compucentre, 90,293; Compugen Systems Ltd., 492,720; Compuserve Data Technologies, 90,000; Compustock Software House Ltd., 44,471; Computerland, 296,568; Comtronic Computer Centre, 168,726; Conair Aviation Ltd., 48,444; Connaught Laboratories Limited, 65,877; Conservation Authorities: Ausable-Bayfield, 45,851; Catargui Region, 88,474; Grand River, 124,478; Lake Simcoe Region, 135,976; Lakehead Region, 60,761; Lower Trent Region, 76,131; Maitland Valley, 54,316; Metro Toronto and Region, 126,980; Moira River, 104,897; Niagara Peninsula, 93,864; Rideau Valley, 115,920; Constance Lake First Nations, 128,651; Fred J. Cook Construction, 90,854; Cook Lake Nurseries Ltd., 243,642; Coopers and Lybrand Limited, 188,259; Copytrox Limited, 49,252; Cousineau Brothers, 78,923; Crains' Construction Ltd., 92,868; Creekside Nursery Limited, 61,751; Brad Cross, 59,717; Crowntek Business Centres Inc., 254,489; Cummstar Ltd., 44,865; Custom Helicopters Ltd., 187,353; Rejean Cyr, 91,380;

- D M R Group Inc., 104,064; D'Amours Contracting, 211,712; Dale and Company Ltd., 459,840; Daneff's Food Market, 109,082; Dansk Marine Electronics Ltd., 45,099; Dap Electronique Canada Limitée, 174,531; Dasj Metals Ltd., 74,468; Davis and Henderson Ltd., 81,592; De Havilland Inc., 135,482; J.F. Deady, 49,404; Decity Systems Inc., 91,354; Leon Degagne Ltd., 62,708; Dell Computer Corporation, 151,054; Delta Helicopters Ltd., 2,064,046; Dendron Resource Surveys Ltd., 350,367; Derden Forest Products, 122,500; Derose Grocery, 55,203; Derouard Motor Products Ltd., 79,981; Digital Equipment of Canada Ltd., 3,499,478; Dingwall Ford Sales Ltd., 65,854; Bob Dionisi and Sons Ltd., 49,111; Dwayne Harty-Diorama Artist, 78,881; Dipix Technologies Inc., 95,856; Diplock Floor Ltd., 269,130; T.A. Dixon Construction, 73,898; Dominion Chain, 46,736; Domtar Forest Products, 3,265,435; Domtar Packaging Corrugated, 106,953; Double SS Construction, 68,412; Douglas Lincoln Mercury Sales Ltd., 95,612; Dubreuil Forest Products Limited, 942,157; Dennis M. Dumphy, 77,306; Duncanson Investment Research Inc., 142,000; Dundurn Press Ltd., 74,350; Glen Dunlop Plumbing and Heating, 144,311; Lucien Dupuis Contracting Ltd., 50,308; Dyplex Communications Ltd., 542,368;
- Eastview Pontiac Buick Ltd., 100,002; Ecological Services for Planning, 289,038; E.B. Eddy Forest Products Limited, 3,351,852; Electro Sonic Inc., 49,881; R.M. Elliott Construction Sault Ste. Marie, 780,878; Energreen Enterprises Inc., 1,362,298; Environmental Systems Research, 52,505; Epson Canada Ltd., 67,948; Equipment World Inc., 104,812; Ericsson Ge Mobile Communications, 264,082; Erjac Inc., 129,125; Ernst and Young Management Consultant, 483,325; Esri Canada Ltd., 204,711; Essa Ltd., 60,741; Esso Petroleum Canada, 3,131,469; Eurocopter Canada, 154,170; Exclusive Communications, 194,096; Exucon Construction Co. Ltd., 299,478;

- Faragher Lumber, 50,654; C.A. Farmer Cartage Ltd., 76,798; Farr and Associates Reporting Inc., 54,910; Federation of Ontario Naturalists, 176,694; Field Aviation Co. Ltd., 251,201; Field Aviation Parts Sales Ltd., 612,484; Field Lumber Ltd., 88,403; Wayne Finch Construction Ltd., 180,869; Jack Findlay Motors Ltd., 295,923; First City Trust Equipment, 171,586; Fisher Scientific Ltd., 69,488; Fisons Western Corporation, 61,742; J.F. Fitzpatrick Industries Inc., 59,147; Sir Sandford Fleming College, 125,710; Flight Safety, 65,300; Flying Colour, 53,995; Wai-Keung Fong, 66,674; Forest and Marine Financial Corp., 415,457; Forest Engineering Research, 170,900; Forest Protection Ltd., 191,794; Forest Technology Systems Ltd., 211,358; Forestply Industries Inc., 68,840; Formac, 225,178; Fort William First Nation, 87,993; Fortron International Inc., 88,048; Four Seasons Aviation Ltd., 91,828; Franklin Net and Twine Ltd., 45,797; The Friends of Algonquin Park, 56,956; Frontier Helicopters Ltd., 1,405,448; Frontier Reforestation Inc., 102,870;
- G and A Logging Ltd., 145,884; G.B. Catering Service Limited, 108,948; Gamble Bus and Construction Co. Ltd., 107,928; Gear Up for Outdoors Ltd., 67,154; Geneq Inc., 91,486; General Airspray Limited, 44,012; General Chemical Canada Ltd., 164,965; Gentian Electronics Ltd., 84,849; Geomatics International Inc., 249,403; Gerry's Job-Site Trailers, 98,855; Get Info, 65,100; Gilbertson Enterprises, 170,852; Glanford Aviation Ltd., 46,149; Glass Employees Limited, 59,397; Glenayre Distribution, 61,567; Glenayre Electronics Ltd., 44,197; Glenview Iron and Metal Ltd., 52,350; Goodfellow Construction Ltd., 2,883,449; Goodfellow Inc., 235,046; Goodyear Go Centre, 97,002; Gordon Trailer Sales and Rentals, 110,147; Gough Masonry Ltd., 55,418; Grand and Toy Ltd., 201,937; Grant Development Corporation, 553,260; Great Slave Helicopters Ltd., 738,057; Great West Timber Limited, 1,052,390; Green Airways Limited, 52,718; Greentek Contracting, 72,696; Greenwood Maintenance, 99,018; Greer Galloway Group, 47,200; Grenfell Contracting Ltd., 49,510; Grinnell Fire Protection Systems, 679,218; Grundy's Nurseries Inc., 224,540; Guillevin International Inc., 68,532;
- Hakmet Ltd., 104,414; Hamilton Computer Sales and Rentals, 1,862,334; Hamilton Naturalists' Club, 48,258; Hamilton—Wentworth Protection Services, 55,826; Harvest Builders, 69,663; Has Marketing, 48,833; Haveman Bros. Forest, 182,703; Hearst Forest Management Inc., 3,991,065; Lavern Heideman and Sons Ltd., 69,980; Heli-North Aviation Inc., 206,194; Henry's, 76,907; Hicks and Lawrence Ltd., 1,146,129; Highland Ford Sales Limited, 80,833; Highland Helicopters Ltd., 922,695; Hike Metal Products Ltd., 181,829; George O. Hill Supply Ltd., 74,088; Hill's Greenhouses Limited, 412,911; Hodwitz Enterprises Ltd., 356,482; Hogan Office Equipment Limited, 51,308; Holiday Inn Cambridge, 72,594; Holman Design Limited, 200,652; Hotchkiss Forestry Enterprises, 393,218; Houde's Supermarket, 92,071; Hough Stansbury Woodland Ltd., 241,742; Houser Henry Loudon and Syron, 1,093,292; Hudson/ James Bay Cree Outfitters, 58,000; Huisson Aviation (1989) Limited, 1,968,303; The Huntsville Planning Mills, 46,741; Hurley Bros. Ltd., 47,731; Hurontario Telephones Limited, 48,479; Earl Hyatt, 46,606; Hysperus Systems Inc., 180,372;
- IBM Canada Ltd., 77,489; I C G Liquid Gas Ltd., 56,386; I C G Propane, 127,232; I G A Food Stores, 205,075; The Ideal Printing Company Ltd., 273,186; Inmac Inc., 58,136; Inter-City Papers Limited, 124,622; Intercity Ford Sales Limited, 240,407; Intercity Industrial Supply (1980), 48,608; Islington Band #29, 107,899; Itsolutions, 48,898;
- J and J General Store Ltd., 101,435; J.N. Construction Ltd., 87,937; Jacksic Bros., 100,082; James Bay Travel Ltd., 93,915; Jamesview Builders and Electrical Services Limited, 181,402; Jamot Lumber Company Limited, 68,451; Jefdin Enterprises Ltd., 54,683; Jellien Nurseries Armstrong Ltd., 69,364; Johnson Diversified Canada Inc., 51,798; Robert G. Johnson, 333,742; Jones Direct Mail Services Ltd., 95,669;
- KBM Forestry Consultants Inc., 513,445; K C E Microcomputers Inc., 97,163; K G S Group, 163,372; K-W Food Services, 50,281; Kadoke Display Ltd., 294,407; Kanter Yachts, 150,791; Kap Aviation Service, 86,896; Kast Construction Ltd., 95,425; V. Kelner Airways Ltd., 1,476,881; Kenabeek Contractors Ltd., 48,855; Kiashke River Native Development, 109,406;

Kimberly-Clark of Canada Limited, 3,047,305; Klean Auto Leasing, 70,347; Leonoff Klohn Ltd., 117,604; Fred Klug, 297,114; Knight Security and Investigation, 78,329; Knoll North America Corp., 924,978; Knowles Building Centre, 44,116; Kodak Canada Inc., 110,383; Kuipers Construction Ltd., 147,568; Kylden Incorporated, 271,153;

- L and E Contracting (Dryden) Ltd., 49,359; L.S. Silviculture Inc., 351,269; M.J. Labelle Co. Ltd., 175,660; Lac La Croix Band Council, 50,471; Lac La Croix Quetico Air Services, 67,061; K.T. Lacarte Construction, 239,748; Lackie Industrial Contractors Ltd., 76,367; Lafleur Gardens Limited, 234,114; Daniel Lafond, 115,982; Theo Lafond, 83,179; D. Lafreniere Equipment Ltd., 88,629; Lajambe Forest Products Ltd., 663,775; Lake Erie Fish Packers and Processors, 376,435; Lakehead Brush Cutting, 53,932; H. Lampi Sand and Gravel, 97,140; Landseaair, 54,586; Langford Inc., 670,072; Langreen (1984) Ltd., 1,063,866; Landsdowne House Indian Band, 58,320; Ray Laquerre, 126,710; Martin G. Lautaoja Construction Ltd., 68,322; Lava Mountain Ltd. and K L E D A Corp., 498,166; Lawrence's Springwater Farms Inc., 131,676; Leavens Aviation Inc., 111,587; Lebel Chain Saw Auto Repairs, 56,237; Leroy Construction Equipment Rental, 102,822; Logicsys Technologies Inc., 353,201; Long Beach Helicopters Ltd., 70,695; Long Point Bird Observatory, 169,764; Longwood Forestry Services, 93,643; Lotek Engineering Inc., 95,549; Loudon Bros. Limited, 70,055; Louis A. Low, 103,916; Lowerys Ltd., 51,306; Lynch Contracting Service, 87,500; Lynval Contracting Ltd., 68,293; Lyons Ready Mix Co., 186,212;
- M P Truck Service and Repair, 48,905; Macbro Drilling and Blasting Limited, 60,867; Maitland Lewis Motors Ltd., 49,129; Malette Lumber, 3,090,026; Francis L. Manion Ltd., 104,211; Manitoulin Transportation, 84,494; Manta Industries Ltd., 68,805; Manufacturer Finance Programs Ltd., 3,491,424; Maple Ridge Aggregates Limited, 66,178; Marathon Reforestation, 160,415; Marriott Canadian Management Ltd., 46,434; Marshall Macklin Monaghan Limited, 1,966,986; J.E. Martel and Sons Lumber Limited, 1,007,492; B.H. Martin Consultants Ltd., 45,190; Martin Mills Inc., 303,309; Mascioli Construction Co. Ltd., 47,282; Matcam Forestry Consultants Inc., 75,965; Mattamagami First Nation No. 71, 148,720; Bud Matton Theatrical Agency Ltd., 54,243; John Matzig, 84,239; Maxtower Company Limited, 134,854; McAllister and Company, 84,213; Tom McDonald Fuels Ltd., 50,866; McElhanney Geosurveys Ltd., 73,235; McGovarin Paving, 48,957; E.D. McKay, 65,104; McKeen Brothers Motors, 67,827; McKellar Marine Centre, 112,400; McKenzie Forest Products Inc., 1,049,735; McKerlie-Millen (Ontario), 46,142; William McKinstry Limited, 90,331; McLeod Bros. Mechanical, 592,998; McQuarrie Hill Law Firm, 70,032; McRae Lumber Co. Ltd., 107,598; Meadowside Lumber and Caisse, 386,994; Media Buving Services Limited, 475,163; Mert's Enterprise, 421,872; Metal Craft Marine, 48,400; Meti Telecommunication, 108,853; Metro Plymouth Chrysler Ltd., 76,313; Micro Market Inc., 54,376; Micro Matters Inc., 58,125; Micro Age Computer Stores, 651,255; Microbest Computers Inc., 86,804; Mid-Canada Television System, 51,701; Midwest Helicopters Ltd., 2,188,797; Milani Outdoor Fabric Inc., 54,226; Milano Trailers, 97,805; W.M. Milburn and Sons Limited, 81,121; Harry Miller Construction Ltd., 78,588; Miller Paving Ltd., 135,892; Miller Precast Ltd., 44,187; Millson Forestry Service, 64,473; Milner Graphics, 68,744; Minister of Finance and Corporate Relations, B.C., 411,067; Ministries: Attorney General, 1,655,521; Correctional Services, 360,421; Environment, 255,291; Government Services, 3,603,397; Health, 76,042; Management Board, 227,002; Transportation, 788,765; Monarch Industries Limited, 44,512; Monsanto Canada Inc., 1,247,873; Moore Business Forms, 79,141; Moose Creek Co., 225,671; Motorola Limited, 4,572,261; Mulholland Webster in Trust, 239,543; Multitask Software, 47,193; Munck Cranes Inc., 98,184; Hugh Munro Construction Ltd., 553,711; Mel Murdoch Ltd., 251,016; Murray Bros. Lumber Company Limited, 45,700; Muskoka Containerized Services Ltd., 106,349;
- Nahanni Helicopters Ltd., 97,064; Nakina Outpost Camps and Airservice, 139,268; Natural Water Supply, 700,201; Nature Conservancy of Canada, 112,638; Navair Limited, 44,471; The Nelson Paint Co., 124,512; Joe Neniska, 72,874; Netland Computer Services Inc., 61,792; New Forest Contractors Inc., 2,170,519; New Generations II, 45,928; New North Greenhouses Inc., 452,546; Nipissing Resource Consultants Ltd., 123,650; James D. Nisbet, 80,518; Terry Noble, 45,821; Norco Manufacturing Corporation, 51,953; Normick Perron Inc., 338,552; North

Bay Chrysler Ltd., 53,416; North Central Helicopters Ltd., 60,103; North East Air Services, 116,057; North Shore Air, 1,492,586; North Shore Environmental Services, 63,544; North Star Computer Ltd., 116,871; North West Company Inc., 78,539; Northeast Microcomputer Ltd., 156,533; Northern Clonal Forestry Centre, 662,508; Northern College of Applied Arts and Technology, 64,840; Northern Communication Services, 65,765; Northern Greenhouse Farms Ltd., 905,387; Northern Pressure Treated Wood Ltd., 134,286; Northern Spirit 2000, 88,029; Northern Telephone Limited, 656,534; Northern Wood Preservers,114,418; Northland Air Manitoba, 71,723; Northland Engineering Limited, 136,070; Northland Enterprises Limited, 48,083; Northway Map Technology Limited, 1,573,564; Northwest Marine Technology Inc., 86,793; The Northwest Nursery, 63,694; Government of the Northwest Territories, 875,851; The Bank of Nova Scotia, 120,621; Norway House General Enterprises, 207,240; Nu-Style Construction Co. 1988 Ltd., 384,279;

- Oakville Hydro-Electric Commission, 94,197; Odnokon Construction Limited, 179,578; Office Equipment Co. of Canada, 130,197; Office Specialty, 44,569; Ogilvie, Ogilvie and Company, 81,088; Ojibways of Onegaming, 52,770; Ontario Federation of Anglers and Hunters, 440,277; Ontario Fish Producers Association, 114,338; Ontario Forestry Association, 180,717; Ontario Helicopter Services Limited, 136,366; Ontario Hydro, 1,806,859; Ontario North Engineering, 88,677; Ontario Northland, 243,215; Oracle Corporation Canada Inc., 1,033,165; Ottawa-Carleton Wildlife Centre Inc., 192,712; Simon Ouellette Contracting Co. Ltd., 95,384; Outboard Marine Corporation of Canada Limited, 240,466; Outland Reforestation Inc., 853,547; Overfield Silviculture Inc., 196,890; Oxford Air Services Ltd., 187,520;
- PDM National Helicopters Inc., 235,585; Wilfred Paiement Lumber, 195,674; Wayne Palson, 56,015; Paper Tree Planters, 276,446; Paramount Air Ltd., 516,091; C.D. Payette and Sons, 72,611; KPMG Peat Marwick Stevenson and Kellogg, 62,640; Peat Marwick Thorne, 76,182; Peawanuck Development Corporation, 145,247; Peawanuck Petroleum, 54,255; Pegasus Helicopters Inc., 70.085; Pelmorex Broadcasting Inc., 46,586; Pendulum Contractors, 340,453; Petro-Canada Enterprises Inc., 1,757,898; Phase 4 Electrical Contractor Ltd., 332,812; Phoenix Enterprises, 99,065; Pineland Timber Company Limited, 2,579,724; Pinkerton Construction, 79,879; Pioneer Construction Inc., 57,060; Pitney Bowes, 381,295; Planning Initiatives Ltd., 164,975; Plant Products Company Ltd., 44,198; Plourde Logging, 75,268; Francine Poirier, 53,714; J.P. Poisson, 60,900; Polar North Transport, 57,325; Polar Power Line Ltd., 45,785; Alton Pollard Ltd., 104,995; Polytarp Products, 68,645; Port-A-Room Manufacturing Ltd., 206,389; Postage by Phone, 123,100; Primax Computer Corporation, 165,725; Print Three Inc., 46,225; Prior and Prior Associates Ltd., 371,429; Professional Computer Products Inc., 80,394; Project Truck Rentals Limited, 85,442; Promark, 94,686; Franklin Prouse Motors Ltd., 49,153; The Provincial Treasurer of Alberta, 380,985; Mike Prpich Logging, 261,557; Purolator Courier Ltd., 354,394;

## Quebec and Ontario Paper Co. Ltd., 5,193,706;

- Radarsat International Inc., 112,708; Ramada Inn, 91,636; The Randolph Group, 68,500; Ratcliff Airways Ltd., 94,211; Receiver General for Canada, 1,869,759; Red Rock Band, 77,747; Reed Stenhouse Limited, 560,581; Regal Constellation Hotel, 100,156; F.J. Reinders and Associates Canada, 422,201; Relational Solutions, 79,485; Remote Helicopters Ltd., 282,339; Resource Information Systems Inc., 144,980; J.L. Richards and Associates Ltd., 91,027; Richmond Tower Ltd., 139,959; Rinas Treeplanting, 48,889; M.K. Rittenhouse and Sons Ltd., 51,118; Ro-Von Construction Ltd., 94,697; Dennis Robinson Ltd., 70,977; Rockwell International, 50,179; Rolling Lake Holdings Limited, 156,204; Rose Drilling Enterprises Inc., 155,042; Rosslyn Service Ltd., 49,218; Roy's Lumber and Mining Timber Ltd., 81,678; Royal Aerospace, 86,468; The Royal Bank of Canada and Northern Forest Services, 61,629; Royal LePage, 46,501; Royal Ontario Museum, 102,820; Royel Paving Limited, 50,517; Rugby Lake Cedar Works, 141,354; Ryan Helicopters Inc., 57,372; Ryken Helicopters Ltd., 322,439;
- Sabourin Air, 244,225; Paul Sadlon Motors Inc., 63,426; Safety Supply Canada, 48,565; Sanders Greenhouses, 85,378; Sandwell Inc., 138,735; Sar-Gin Developments (Sault) Ltd., 63,840;

Saskatchewan Parks and Renewable Resources, 861,150; Saugeen Road Spraving Co. Ltd., 57,420; The Sault College of Applied Arts, 952,231; Sault Ste, Marie Public Utilities, 85,742; Savin Canada Inc., 75,863; Scarboro Colour Labs Ltd., 134,297; F.H. Schaedlich Consulting Limited, 60,000; Schmidt's Contracting, 102,428; Scott National Co. Ltd., 45,253; Scucog Signs, 91,128; Sea Mark Industries (1984) Inc., 56,812; Seal-On Paving Ltd., 86,009; Seed Cone Collection, 1,124,185; Nicol G. Seguin, 97,440; Sei Industries Ltd., 83,535; C.A. Sellers Cleaning Service, 46.013; Senabex Peat Moss Inc., 62,320; T and K Sharp Construction, 143,361; Shaw Lumber, 56,055; Shaw Milling Limited, 45,839; Shel/Don Reproduction Centre Ltd., 61,921; Shell Canada Products Ltd., 4,466,294; Sherwood Forestry, 347,696; Shewchuk Enterprises Ltd., 61,195; Sidus Systems Canada Inc., 256,338; Silva Forest Enterprises, 421,011; Silvilog Inc., 70,000; Silvitech Services, 75,000; Simcoe Nautavac, 51,315; Skycraft Air Transport Inc., 178,043; Skytech Aviation Ltd., 350,214; Keith Smith, 50,877; Sobotec Ltd., 68,202; Soma Inc., 182,000; Somerville National Leasing and Rental Limited, 892,448; Soo Van and Storage, 56,141; Spectranalysis Inc., 298,796; Spencer-Lemaire Industries Ltd., 91,084; Spruce Falls Inc., 5,251,129; St. John Ambulance-Ontario Council, 64,647; St. Mary's Paper Inc., 273,463; Standard A.G. Helicopter Inc., 72,224; Standard Auto Glass Canada Limited, 107,846; Stead and Lindstrom (1977) Ltd., 1,105,352; Steel Tower Erectors, 135,518; George Stone and Sons, 220,782; Stoneleigh Motors Ltd., 45,770; Storage-Plus Systems Ltd., 52,610; Storforsen Resources, 90,117; Stratton Equipment Sales and Service, 1,104,145; Sturgeon Falls Brush Spraying and Cutting Ltd., 207,585; Sunex Aero Engines Ltd., 393,707; Sunoco Credit Card Centre, 67,926; Sunoco Inc., 67,392; Superior Forest Management Ltd., 2,129,007; Superior Propane, 330,727; Superior Safety, 62,442; Supermarine Aircraft Inc., 149,796; Supra Steel Construction Services, 716,807; Sure-Way Aerial Applications Ltd., 45,429: Swish Maintenance Limited, 110,695: Swiss Print and Graphics Limited, 150,172:

- T C T Canada, 339,949; TGM Construction Co., 132,290; TV Ontario, 50,093; T and T Resource Management, 69,424; Taiga Resource Management, 228,761; Tait Bros. Contracting Ltd., 57,778; Tamarac Nurseries Ltd., 238,654; Tasman Helicopters Ltd., 485,506; Techniculture Inc., 224,718; Telecompute Business Centre, 68,629; Temagami Transport Ltd., 56,569; Tembec Forest Products 1990 Inc., 597,311; Tembec Forest Products Inc., 84,593; Terra Surveys Limited, 1,678,882; Thaw Computer Technology Inc., 73,839; Serge Thibeault Construction, 52,537; B. Thomas Bulldozing Inc., 173,762; Tilden Rent-A-Car, 48,329; Timber Wolf Forest Management, 48,331; Timberwolf Reforestation, 128,142; Time Computer Products, 81,856; Timm Enterprises Ltd., 44,484; Timmins Automotive Ltd., 89,927; Timmins Forest Products, 44,507; Timmins Garage Co. Limited, 80,603; Today's Business Products Ltd., 47,862; Torgan Contracting, 110,132; Toshiba of Canada Limited, 86,862; Towland-Hewitson Construction Ltd., 284,169; Track-Corp. Equipment Ltd., 479,462; Trappers Restaurant, 86,777; Treeline Reforestation, 684,058; Trees for Tomorrow Inc., 68,607; A. Tremblay Contracting Ltd., 169.349; Tri-Committee on the Utilization of Computers in Public Works, 50,000; Trimarine Canada Ltd., 97,668; Trimrite Contracting Ltd., 71,432; Trojan Business Systems Inc., 175,421; Trow Ontario Ltd., 132,045; Kevin E. Trudeau, 72,372;
- Uniroyal Centres-Brantford, 100,472; United Co-operatives of Ontario, 168,354; United Van Lines (Canada) Ltd., 52,102; Universities of: Guelph, 586,810; Lakehead, 682,765; Laurentian, 228,000; Laval, 100,581; Ottawa, 306,484; Queen's, 173,109; Toronto, 813,569; Trent, 46,352; Waterloo, 158,639; Western Ontario, 47,835; Upper Canada Forestry Consulting, 141,999; Uscan Aviation Sales Ltd., 413,603;
- Valhalla Inn, 90,349; Jack Van Geel Plumbing and Heating, 110,974; Van-Till Landscaping Ltd., 469,544; Vancouver Helicopters Inc., 155,427; Vancouver Island Helicopters Ltd., 1,370,081; Vanden Bussche Irrigation and Equipment Limited, 139,829; Varley Reprographic Products Ltd., 45,436; Vaughan Hydro-Electric Commission, 134,945; Via Computer, 141,473; Video Mart, 99,430; Viking Air Limited, 199,807; Viking Helicopters Limited, 169,587; VMap Competitive Research Fund, 1,300,000; Voyageur Airmotive Ltd., 235,459; VWR Scientific Inc., 46,472;

Norman Wade Company Limited, 76,349; Wajax Industries Limited, 1,484,256; Walsh Nursery Ltd., 57,257; Walsten Air Service, 105,051; Wardrop Engineering Inc., 94,049; Webb's Greenhouse, 196,585; Webcom Ltd., 84,652; Weber Industrial Supply Company Inc., 66,204; Weenusk First Nation, 83,695; John Wehrstedt, 70,136; Weir and Foulds, 50,000; Weldo Plastics Ltd., 47,245; Wellair Concepts Inc., 574,025; Wellington Bros. Construction Ltd., 264,137; Wendaban Stewardship Authority, 70,000; West End Motors (Fort Frances) Inc., 86,244; West Trucking, 59,096; Westbridge Lease Corporation, 70,035; Westburne, 161,670; Wikwemikong Development Commission, 604,221; Wildlife Habitat, 82,358; The Wilkie Group, 101,367; Wills Transfer Limited, 106,056; Wilson Chevrolet Oldsmobile Ltd., 236,567; Wilson's Helicopter Transit Inc., 78,346; Wilson's Stationery Office, 138,083; Winkler Filion and Wakely, 96,967; Wipaire Inc., 111,328; Wood-Land Tractor Inc., 60,591; Ed Wunsch Forest Products Ltd., 98,039;

Xerox Canada Inc., 1,348,125;

Yamaha Motor Canada Ltd., 50,769; Yarzab Brothers Limited., 70,294; Y.M.C.A. Geneva Park Conference Centre, 81,471;

Zeecon Cons Ltd., 60,345; Zentronics, 284,436; Zimmer Air Services Inc., 229,135;

- 747 Developments, 63,840; 510949 Ontario Ltd., 58,330; 531689 Ontario Inc., 445,118; 570318 Ontario Inc. (Amin Bashir), 47,380; 657405 Ontario Ltd., 268,115; 680089 Ontario Inc., 67,577.
- Municipal Payments (\$1,080,955): Cities (\$455,261): Kingston, 87,626; London, 89,047; Thunder Bay, 176,936; Toronto, 101,652.

Municipality (\$53,608): District Municipality of Muskoka, 53,608.

Towns (\$336,336): Dryden, 70,535; Kenora, 58,138; Westminster, 207,663.

Townships (\$165,750): Airy, 53,208; Nickel Centre, 60,160; Oro, 52,382.

Villages (\$70,000): Port Stanley, 70,000.

Accounts under \$44,000-62,360,259.

Less: Recoveries from Other Ministries (\$54,342,845):

Environment, 6,124,763; Government Services, 499,143; Health, 201,077; Management Board, 2,364,743; Northern Development and Mines, 10,835,104; Solicitor General, 1,085,919; Transportation, 92,132; Treasury and Economics, 33,013,040; Accounts under \$44,000—126,924.

Grants, Subsidies, etc. (\$62,887,805):

Conservation Authorities (\$50,574,977):

Ausable-Bayfield, 1,384,191; Cataraqui Region, 1,498,631; Catfish Creek, 526,921; Central Lake Ontario, 655,326; Credit Valley, 2,204,903; Crowe Valley, 340,610; Essex Region, 1,431,537; Ganaraska Region, 480,309; Grand River, 5,590,238; Grey Sauble, 1,061,158; Halton Region, 3,118,904; Hamilton Region, 1,308,817; Kawartha Region, 364,349; Kettle Creek, 344,130; Lake Simcoe Region, 958,377; Lakehead Region, 619,345; Long Point Region, 722,965; Lower Trent Region, 564,040; Lower Thames Valley, 3,039,947; Maitland Valley, 1,053,225; Mattagami Region, 1,153,598; Metro Toronto and Region.

6,283,698; Mississippi Valley, 797,002; Moira River, 660,292; Napanee Region, 254,712; Niagara Peninsula, 1,258,792; Nickel District, 531,982; North Bay Mattawa, 1,208,849; Nottawasaga Valley, 1,114,210; Otonabee Region, 559,207; Prince Edward Region, 374,395; Raisin Region, 1,135,758; Rideau Valley, 1,308,915; Saugeen Valley, 1,513,000; Sault Ste. Marie Region, 334,663; South Nation River, 978,758; St. Clair Region, 2,034,716; Upper Thames River, 1,656,227; Accounts under \$109,000—148,280.

#### Other (\$12,312,828):

Aerial Spraying (\$2,237,297):

Conservation Authority Niagara Peninsula, 146,207; Haldimand-Norfolk, 167,022; Gypsy Moth Management, 1,256,804; Accounts under \$109,000-667,264.

Trees Ontario, 150,000.

Conservation Land Tax Rebates, 4,366,838.

Managed Forest Tax Reduction Program, 4,477,184.

Accounts under \$109,000-1,081,509.

Total Other Payments	
----------------------	--

#### Statutory (\$141,557)

#### Minister's Salary (\$31,749)

Hon. B. Wildman	April 1, 1991 to March 3	1, 1992	
-----------------	--------------------------	---------	--

# Parliamentary Assistant's Salary (\$9,808)

L. Wood	April 1, 1991 to March 31, 1992	9,808
---------	---------------------------------	-------

## Algonquin Forestry Authority (\$100,000)

Advances to the Algonquin Forestry Authority ..... 100,000

Total Expenditure, Ministry of Natural Resources		\$710,172,057
Statutory		710,030,500 141,557
Other Payments	336,858,982	
Travelling Expenses	15,049,553	
Employee Benefits	52,933,376	
Salaries and Wages	305,188,589	
Voted		

# MINISTRY OF NORTHERN DEVELOPMENT AND MINES

Hon. Shelley Martel, Minister—Northern Development Hon. Gilles Pouliot, Minister—Mines Hon. Shelley Martel, Minister—Mines

# DETAILS OF EXPENDITURE

#### Voted

## Salaries and Wages (\$32,826,057)

Temporary Help Services (\$350,689):

Management Board, 161,616; T.E.S. Contract Services Inc., 69,909; Accounts under \$44,000-119,164.

Less: Recoveries from Other Ministries (\$500,878): Treasury and Economics, 500,878.

## Employee Benefits (\$5,505,466)

Payments for: Canada Pension Plan, 473,542; Group Life Insurance, 60,070; Long Term Income Protection, 260,968; Employer Health Tax, 643,257; Supplementary Health and Hospital Plan, 211,225; Dental Plan, 182,386; Public Service Pension Fund, 1,863,045; Unfunded Liability— Public Service Pension Fund, 663,974; Unemployment Insurance, 851,016.

Other Benefits: Maternity Leave Allowances, 43,954; Attendance Gratuities, 32,775; Severance Pay, 77,337; Voluntary Exit Options, 22,441.

Workers' Compensation Board, 161,778.

Less: Recoveries from Other Ministries (\$42,302): Accounts under \$44,000—42,302.

#### Travelling Expenses (\$3,094,547)

Hon. S. Martel, 21,154; Hon. G. Pouliot, 5,196; G. Bisson, 8,362; B. Smith, 21,984; A. Anderson, 18,615; P. Barber, 8,813; M. Barker, 35,901; G. Beakhouse, 9,278; R. Beard, 19,058; E. Belfry, 12,610; T. Buszynski, 16,956; D. Cameron, 8,710; R. Campbell, 13,578; C. Carloss, 8,918; C. Carter, 15,857; D. Chaters, 11,526; D. Cholette, 15,116; D. Clute, 9,511; D. Constable, 8,504; M. Couse, 16,729; D. Cowan, 18,072; K. Dahl, 43,849; D. De Launay, 11,251; D. Desjardins, 12,811; A. Dimatteo, 11,604; B. Dressler, 13,422; B. Dussiaume, 9,614; R. Fabbro, 12,205; D. Feldbruegge, 13,407; K. Fenwick, 20,154; G. Fildes, 9,104; J. Forbes, 8,643; D. Galloway, 14,195; J. Gammon, 43,988; G. Garant, 13,630; R. Gashinski, 22,192; P. Giblin, 11,377; M. Gravel, 9,004; M. Hailstone, 8.965; M. Hall, 18,718; J. Hambleton, 8,788; D. Head, 11,453; K. Heikkinen, 18,397; P. Hinz, 8,965; G. Holman, 13,551; P. Hum, 9,391; M. Irvine, 15,070; D. Janes, 10,547; C. Janiuk, 16,011; P. Johnson, 18,074; J. Kantovaara, 13,425; J. Kennedy, 20,837; C. Kerr, 10,244; M. Klugman, 23,234; D. Kochanowski, 21,794; L. Koff, 8,198; A. Lalonde, 33,387; E. Lane, 20,424; M. Lavigne, 11,022; R. Levesque, 18,506; P. Lightfoot, 11,096; D. Little, 10,261; O. Luther, 8,525; B. MacKasey, 14,643; A. Malo, 12,822; D. Mann, 13,891; T. Marcolini, 22,217; D. May, 9,275; D. Maynard, 12,969; C. McDonald, 12,780; B. McIlwaine, 20,792; J. McIntosh, 12,704; M. McLeod, 10,966; R. Mellow, 10,138; R. Milligan, 16,431; V. Milne, 9,425; D. Moorhouse, 25,585; M. Morin, 11,665; T. Muir, 19,975; J. Newsome, 11,083; J. Norwood, 14,063; G. Ormerod, 8,327; L. Owsiacki, 18,257; B. Parker, 12,544; R. Pong, 10,698; R. Poulin, 12,389; H. Rabski, 14,685; S. Rivett, 8,812; H. Robertson, 8,754; D. Rowell, 8,219; G. Seim, 13,784; K. Shaw, 11,486; E. Solonyka, 10,018; A. Sorensen, 45,040; K. Steele, 8,384; S. Stepinac, 8,022; D. Stone, 9,661; J.

## MINISTRY OF NORTHERN DEVELOPMENT AND MINES — Continued

Thibert, 23,950; L. Trudel, 8,367; A. Valentini, 14,768; J. Vandeligt, 8,537; D. Wadge, 9,388; K. Waisglass, 10,662; D. Walters, 18,351; B. Webb, 12,536; S. Willis, 25,032; J. Wood, 28,732; S. Yakub, 8,378; Accounts under \$8,000—1,501,561.

#### Other Payments (\$315,153,583)

#### Materials, Supplies, etc. (\$151,008,527):

A.C.A. Howe International, 137,221; ACME Printer Limited, 125,069; AMS Management Systems, 127,580; Aurora Environmental Surveys, 77,117; Aurora Health Systems, 58,198; Bell Canada, 211,052; Cadcorp Inc., 47,550; Canada Post Corporation, 102,279; Cartech, 133.152: CGI Group, 155,871; Gerald J. Charney, 65,674; D.F. Elliot Engineering Ltd., 142,686; Digital Equipment of Canada Ltd., 587,034; DMR Group Inc., 71,637; E.B. Eddy Forest Products Ltd., 344,518; Engelhard Canada Limited, 62,342; Equipment Planning Association Ltd., 307,695; Esso Petroleum, 59,782; Faxon/SMS Canada, 51,156; George Pratt and Associates. 435,322; Golder Associates Limited, 234,003; Hamilton Computer Sales and Rental, 168,810; Heritage House Graphics Inc., 56,978; IBI Group, 392,574; Ideal Printing Company, 118,373; Intercontinental Maps and Charts, 136,858; Journal Printing, 120,977; KPMG Peat Marwick Thorne, 49,380; Long Year Canada Inc., 57,331; Lord Cultural Resources, 112,126; McAllister and Company, 134,329; McEwen and Gordon, 150,652; Media Buying Services, 115,754; Micro Age Computer Centre, 90,463; Ministries: Attorney General, 501,859; Government Services, 2,116,469; Health, 48,577; Industry, Trade and Technology, 173,081; Management Board, 962,257; Municipal Affairs, 48,540; Natural Resources, 4,683,246; Transportation, 123,263,157; Norman Wade, 61,283; Northern Telephone Limited, 146,344; Ontario Northland Telecommunication, 48,609; Paragon Industrial, 141,786; PDM Information Technology, 176,191; Perfect Auto Collision and Repair, 60,019; Pitney Bowes Canada Ltd., 126,608; QMS Canada Inc., 59,990; Randolph Group, 75,000; Receiver General of Canada, 141,067; Red Electronics, 421,303; Royal Bank of Canada, 53,489; Royal Ontario Museum, 45,955; State of the Art Productions, 47,706; Savin Canada Limited, 56,282; Steffen Robertson and Kirsten (B.C.) Inc., 45,655; Telefix Canada Inc., 46,498; The Signature Group Inc., 128,858; Unilink International Media, 47,536; United Van Lines, 45,699; Unitel, 354,920; University of Waterloo, 69,465; Wandel and Goltermann, Inc., 56,975; World Wide Travel Services, 53,123; Xerox Canada Inc., 213,369; Accounts under 44,000-11,246,068.

Less: Recoveries from Other Ministries/Agencies (\$2,014,578):

Treasury and Economics, 183,373; Accounts under \$44,000-1,831,205.

Grants, Subsidies, etc. (\$179,916,256):

Algoma Central Railway, 12,400,000; Anishinabe Communities Economic Development Corporation, 213,000; Armstrong Resource Development Corporation, 182,221; Municipality of Assiginack, 250,000; Township of Atikokan, 779,138; Township of Barclay, 235,019; Battle Mountain (Canada) Inc., 300,000; Bearskin Lake First Nation, 924,100; Beaverhouse Resources Ltd., 300,000; BGLN Economic Development Corporation, 145,066; Big Trout Lake First Nation, 1,197,067; Town of Blind River, 1,157,568; Town of Bruce Mines, 112,381; Cambrian College of Applied Arts and Technology, 158,800; Canamax Resources Inc., 272,755; Township of Carnarvon, 397,797; Cat Lake First Nation, 183,800; Champion Bear Resources Ltd., 390,225; Chapleau Cree First Nation, 693,903; Township of Chapleau, 277,720; Town of Charlton, 119,456; Claude Rundle Gold Mine Inc., 116,953; Town of Cobalt, 534,788; Town of Cochrane, 121,793; Confederation College of Applied Arts and Technology, 519,760; Deak Resources Corporation, 205,251; Deer Lake Band, 127,800; Township of Dorion, 132,121, Town of Dryden, 1,734,552; Township of Dubreuilville, 2,113,150; Township of Dymond, 149,215; Eabametoong First Nation, 193,008; Eagle Lake Band #27, 137,350; Township of Ear Falls, 846,128; Town of Elliot Lake, 1,527,780; Municipality of Emo, 139,604; Town of Englehart, 125,000; Exsics Exploration Ltd., 136,448; Town of Fort Frances, 488,000; Fort Severn First Nation, 200,000; Freewest Resources Inc., 574,481; Frontiers Foundation Inc., 141,385; Garden River First Nation, 1,593,960; Granges Incorporated, 129,496; Grassy Narrows First Nation, 607,055; Town of Haileybury, 381,264; Town of Hearst, 525,000;

# MINISTRY OF NORTHERN DEVELOPMENT AND MINES --- Continued

Homestake Canada Ltd., 122,434; Township of Hornepayne, 132,876; Township of Howland. 119,802; Township of Ignace, 1,826,618; Township of Jaffray and Melick, 112,500; Town of Kapuskasing, 419.454; Kasabonika Lake Band, 905.790; Kennecott Canada Ltd., 300.000; Town of Kenora, 2,897,498; Kettle and Stony Point First Nation, 1,210,000; Kingfisher Lake First Nation, 238,612; Town of Kirkland Lake, 127,894; Lac La Croix First Nation, 131,933; Lac Minerals Ltd., 140,711; Lac Seul First Nation, 269,915; Lakehead University, 358,628; Lansdowne House First Nation, 171,714; Township of Larder Lake. 213.000: Laurentian University, 614,022; Legacy Exploration Ltd., 140,700; Town of Little Current, 164,829; Long Lake Band #58, 730,272; Town of Longlac, 186,775; Township of Machin, 523,782; Township of Manitouwadge, 241,623; Town of Marathon, 338,487; Matawa First Nation Economic Development Corporation, 599,207; Township of Michipicoten, 284,809; Mineral Research Canada, 203,010; Mining Research Directorate, 150,000; Ministries: Agriculture and Food, 537,621; Community and Social Services, 6,200,134; Environment, 3,458,658; Health, 3,668,147; Housing, 461,185; Natural Resources, 3,126,184; Transportation, 5,923,483; Township of Moonbeam, 724,531; Moose Factory Recreation Association, 290,000; Moosonee Development Area Board, 180,607; Mushkegowuk Council, 234,883; Muskrat Dam First Nation, 141,000; Town of New Liskeard, 177,365; New Slate Falls First Nation, 129,600; Nipigon District Memorial Hospital, 165,000; Township of Nipigon, 497,480; Nishnawbe-Aski Nation, 2,772,000; Northeastern Ontario Oncology Program, 150,000; Northern Ontario Heritage Fund Corporation, 30,000,000; Northfield Minerals Inc., 300,000; Northwestern Ontario Development Network, 134,653; Ojibway 1850 Treaty Council, 452,202; Ontario Northland Transportation Commission, 22,798,400; Osnaburgh Band, 258,750; Parry Sound Area Trails Council, 227,800; Town of Parry Sound, 673,226; Township of Pickle Lake, 565,509; Pikangikum First Nations, 180,000; Town of Powasson, 224,992; Pwi-Di-God-Zing-Ne-Yaa-Zhing Advisory Services, 810,000; Queenston Mining Inc., 268,430; Town of Rainy River, 270,600; Township of Red Lake, 927,250; Township of Red Rock, 437,548; Royal Ontario Museum, 158,225; Township of Rutherford and George Island, 111,215; Sachigo Lake Band, 142,500; Sandy Lake First Nation, 2,125,634; City of Sault Ste. Marie, 3,309,448; Serpent River First Nation, 115,972; Township of Shedden, 1,124,797; Shequiandah First Nation, 301,340; Sheshegwaning Band of Manitoulin, 150,000; Shibogama Area Tribal Council, 233,542; Shibogama First Nations Council, 313,440; Shoal Lake Band #39, 283,526; Municipality of Shuniah, 196,991; Town of Sioux Lookout, 449,278; Town of Sioux Narrows, 348,514; Township of South River Village and Machar, 246,324; Township of Springer, 192,964; Stanjikoming First Nation, 336,600; Town of Sturgeon Falls, 460,200; Sudbury Contact Mines Ltd., 216,195; Sudbury Finnish Resthome, 240,000; City of Sudbury, 169,670; Township of Tehkummah, 503,000; Temagami and Latchford Economic Development Corporation, 191,641; Township of Temagami, 226,332; Teme-Augama Anishnabai Bear Island Band, 122,464; Township of Terrace Bay, 420,143; City of Thunder Bay, 250,958; Timmins Nickel Inc., 300,000; City of Timmins, 1,637,141; University of Toronto, 185,155; University of Western Ontario, 307,744; Valerie Falls Power Inc., 150,000; Wabigoon Local Services Board, 364,869; Wapekeka First Nation, 111,000; Wauzhushk Onigum Nation, 364,088; Webequie First Nation, 357,714; West Bay First Nation, 775,814; West Parry Sound Board of Education, 176,800; West Parry Sound District Museum, 381,580; Whitefish Lake First Nation, 107,000; Wikwemikong Unceded Indian Reserve, 426,700; Windigo Tribal Council, 153,027; Wunnumin Lake First Nation, 272,461; Accounts under \$109,000-25,468,759.

Less: Recoveries from Other Ministries/Agencies (\$13,756,622):

Ontario Native Affairs Secretariat, 12,929,225; Tourism and Recreation, 137,543; Office Responsible for Women's Issues, 459,032; Accounts under \$109,000-230,822.

# PUBLIC ACCOUNTS, 1991-92

# MINISTRY OF NORTHERN DEVELOPMENT AND MINES — Concluded

#### Statutory (\$52,140)

#### Minister's Salary (\$42,332)

Hon. S. Martel .	April 1, 1991 to March 31, 1992 31,749
	April 1, 1991 to July 31, 1991 10,583
	Parliamentary Assistant's Salary (\$9,808)

G. Bisson
-----------

Statutory Total Expenditure, Ministry of Northern Development and Mines		\$356,631,793
		356,579,653 52,140
Other Payments	315,153,583	
Travelling Expenses	3,094,547	
Salaries and Wages Employee Benefits	32,826,057 5,505,466	
voted		

# **OMBUDSMAN ONTARIO**

## Roberta Jamieson, Ombudsman

## DETAILS OF EXPENDITURE

#### Voted

#### Salaries and Wages (\$5,392,467)

Temporary Help Services (\$190,403): Pinstripe Personnel, 55,503; Accounts under \$44,000—134,900.

Less: Recoveries from Other Ministries (\$26,049): Accounts under \$44,000—26,049

#### Employee Benefits (\$1,240,077)

Payments for: Canada Pension Plan, 77,874; Group Life Insurance, 12,507; Long Term Income Protection, 26,513; Employer Health Tax, 104,138; Supplementary Health and Hospital Plan, 35,363; Dental Plan, 41,410; Public Service Pension Fund, 342,440; Unfunded Liability—Public Service Pension Fund, 145,802; Legislative Assembly Retirement Allowances, 11,494; Unemployment Insurance, 139,568.

Other Benefits: Maternity Leave Allowances, 28,358; Severance Pay, 278,526.

Workers' Compensation Board, 239.

Less: Recoveries from Other Ministries (\$4,155): Accounts under \$44,000—4,155.

#### Travelling Expenses (\$186,600)

Roberta Jamieson, 17,487; P. Eyler, 13,289; I.R. Knudson, 11,970; Accounts under \$8,000—143,854.


#### Other Payments (\$2,804,708)

Materials, Supplies, etc. (\$2,804,708):

Vatad

AES Company, 64,903; Bell Canada, 201,143; CANSYS, 55,571; East Humber Systems Sales Limited, 46,126; Ryan MacDonald Edwards Advertising, 309,022; Ministries: Government Services, 49,610; Solicitor General, 69,969; Victoria University, 1,046,103; Wang Canada Limited, 54,056; Accounts under \$44,000—908,205.

Total Expenditure, Ombudsman Ontario	\$9,623,852
Other Payments	2,804,708
Travelling Expenses	186,600
Employee Benefits	1,240,077
Salaries and Wages	5,392,467



# OFFICE OF THE PREMIER

# Hon. Bob Rae, Premier and President of the Council

# DETAILS OF EXPENDITURE

# Voted

# Salaries and Wages (\$1,832,302)

Temporary Help Services (\$29,130): Accounts under \$44,000-29,130.

Less: Recoveries from Other Ministries (\$165,751): Government Services, 109,728; Treasury and Economics, 56,023.

# **Employee Benefits (\$313,300)**

Payments for: Public Service Pension Fund, 164,510; Accounts under \$44,000-183,217.

Other Benefits: Accounts under \$44,000-8,511.

Workers' Compensation Board, 116.

Less: Recoveries from Other Ministries (\$43,054): Accounts under \$44,000—43,054.

# Travelling Expenses (\$38,284)

Hon. Bob Rae, 8,869; David Agnew, 4,821; Accounts under \$8,000-24,594.

# Other Payments (\$407,162)

Materials, Supplies, etc. (\$407,162): Aird and Berlis, 45,246; Ministry of Government Services, 177,188; Xerox Canada Inc., 52,974; Accounts under \$44,000-212,413.

Less: Recoveries from Other Ministries (\$80,659): Accounts under \$44,000—80,659.

# Statutory (\$45,240)

# Premier's Salary (\$45,240)

# **PUBLIC ACCOUNTS, 1991-92**

# **OFFICE OF THE PREMIER** — Concluded

Total Expenditure, Office of the Premier		\$2,636,288
Statutory		2,591,048 45,240
Other Payments	407,162	
Employee Benefits Travelling Expenses	313,300 38,284	
Salaries and Wages	1,832,302	

# OFFICE OF THE PROVINCIAL AUDITOR

## Jim F. Otterman, Acting Provincial Auditor

## DETAILS OF EXPENDITURE

Voted

#### Salaries and Wages (\$5,193,635)

Temporary Help Services (\$17,423): Accounts under \$44,000-17,423.

Less: Recoveries from Other Ministries/Agencies (\$172,667): Treasury and Economics, 78,623; Accounts under \$44,000—94,044.

## Employee Benefits (\$998,038)

Payments for: Canada Pension Plan, 70,260; Group Life Insurance, 9,635; Long Term Income Protection, 22,412; Employer Health Tax, 109,190; Supplementary Health and Hospital Plan, 24,980; Dental Plan, 26,963; Public Service Pension Fund, 381,346; Unfunded Liability—Public Service Pension Fund, 120,911; Unemployment Insurance, 130,782.

Other Benefits: Maternity Leave Allowances, 6,697; Attendance Gratuities, 27,317; Severance Pay, 62,879; Voluntary Exit Options, 33,288.

Less: Recoveries from Other Ministries/Agencies (\$28,622): Accounts under \$44,000-28,622.

#### Travelling Expenses (\$164,848)

D.F. Archer, 1,532; Accounts under \$8,000-163,316.

## **Other Payments (\$1,537,163)**

Materials, Supplies, etc. (\$1,487,163):

Bay Street Atria Limited, 882,077; Collins Barrow—Maheu Noiseux, 81,470; Coopers and Lybrand, 71,628; Doane Raymond Pannell, 77,462; KPMG Peat Marwick Thorne, 51,604; Osgoode Technical Translations, 50,074; Accounts under \$44,000—272,848.

Grants, Subsidies, etc. (\$50,000): Accounts under \$109,000—50,000.

#### Statutory (\$115,936)

# PUBLIC ACCOUNTS, 1991-92

# **OFFICE OF THE PROVINCIAL AUDITOR — Concluded**

Statutory	115,936
	7,893,684
Other Payments	,163
Travelling Expenses	.848
	.038
Salaries and Wages 5,193	,635

# MINISTRY OF REVENUE

Hon. Shelley Wark-Martyn, Minister

## DETAILS OF EXPENDITURE

Voted

#### Salaries and Wages (\$187,397,376)

Temporary Help Services (\$5,803,235): Management Board, 5,722,674; Accounts under \$44,000-80,561.

#### Employee Benefits (\$35,519,988)

Payment for: Canada Pension Plan, 2,633,800; Group Life Insurance, 381,656; Long Term Income Protection, 1,842,310; Employer Health Tax, 3,573,882; Supplementary Health and Hospital Plan, 1,553,269; Dental Plan, 1,285,787; Public Service Pension Fund, 12,728,624; Unfunded Liability— Public Service Pension Fund, 4,543,076; Unemployment Insurance, 4,969,526.

Other Benefits: Maternity Leave Allowances, 513,406; Attendance Gratuities, 164,376; Severance Pay, 869,190; Death Benefits, 29,815; Voluntary Exit Options, 150,004.

Workers' Compensation Board, 322,940.

Less: Recoveries from Other Ministries (\$41,673): Accounts under \$44,000-41,673.

#### Travelling Expenses (\$5,227,907)

Hon. Shelley Wark-Martyn, 10,593; P. Johnson, 279; M. Noble, 2,411; E. Anderson, 14,763; N. Anderson, 10,465; S. Ashton, 10,513; P. Babic, 9,577; J. Barretto, 14,640; A.J. Belanger, 15,993; J.T. Boivin, 8,488; C.A. Bott, 12,809; B.S. Bridgwater, 12,200; J. Brockman, 8,986; P. Busby, 9,872; O. Caltagirone, 8,278; G.R. Cameron, 11,209; D.J. Carmichael, 9,645; P. Chiong, 11,462; J. Cipparrone, 9,177; J. Cote, 13,273; L. Courvoisier, 11,598; W.E. Covert, 17,530; B. Dargel, 8,779; C. Davis, 8,699; D. Dias, 10,329; P. Doherty, 9,320; R. Dubis, 9,974; G.G. Dupont, 9,943; A. Durk, 11,152; D.G. Eckenswiller, 14,034; B. Edwards, 15,540; G. Edwards, 12,692; N. Egerton-Jones, 12,229; P. Ellison, 12,066; H. Fennema, 10,467; D. Gabriel, 12,341; G. Georgei, 10,992; D.E. Graham, 10,842; J. Hall, 10,968; C.G. Harvey, 10,081; K. Helget, 14,967; G.D. Hilson, 8,873; D.C. Hobson, 13,791; A.O. Hogg, 9,640; S. Huff, 9,088; S.J. Ivanoff, 8,864; D. Kee, 9,521; M. Ladha, 8,364; W.L. Lau, 15,500; R. Lavigne, 16,939; F. Longe, 8,559; J.R. Low, 9,186; J.R. Lucas, 12,999; D. Maguire, 9,151; S. Mahajan, 8,552; P.G. Masse, 8,186; J. McKesey, 11,746; D. McLeod, 10,010; B.F. McParland, 12,415; A.J. Miranda, 9,821; T.L. Mosolf, 10,461; M. Murray, 13,680; D. Pagett, 11,535; T. Phull, 8,964; M. Pilkington, 9,000; Y. Poulin, 11,041; D. Rahaman, 17,685; D.C. Ramalho, 10,382; C. Roach, 10,011; A.F. Sankar, 9,987; L.R. Serre, 12,445; P.D. Settimi, 8,186; B. Shaw, 8,025; H.S. Singh, 8,088; M. Snow, 8,105; J.W. Stewart, 11,492; D. Taneja, 13,181; S. Toledano, 21,790; C. Tsang, 9,131; D.H. Van Rijt, 11,366; C. Verre, 9,720; G. Vetro, 10,771; T.S. Wang, 13,945; T.V. Watson, 8,571; I. Watters, 11,354; R. Wheaton, 11,022; K.J. Wilson, 11,566; C.Y. Wong, 9,151; D. Wright, 19,621; W. Wu, 8,219; I.B. Wyse, 8,889; A. Yeo, 10,799; A. Yeung, 8,079; S.S. Zenz, 10,847; Accounts under \$8,000-4,200,417.

#### Other Payments (\$652,757,936)

Materials, Supplies, etc. (\$45,287,511):

Ad Technologies Inc., 113,368; Allseating Corporation, 55,542; Atlantic Computer Systems, 154,460; Bell Canada, 1,629,155; BGS Systems, 163,365; BMC Software Inc., 53,726;

## MINISTRY OF REVENUE — Continued

Burgard Robinson, 46,374; C C H Canadian Ltd., 67,383; Cambrian-Parsons, 66,945; Canada Post Corporation, 6,117,940; Candle Corporation, 200,466; CGI Information Systems and Management Consultants, 137,943; Chartwell I.R.M. Inc., 89,775; Chernos, Conway, 1,688,067; Churchill LePage and Company, 100,680; Compu-Redi, 59,944; Compugen System Ltd., 761,481; Computer Action Inc., 101,736; Computer Associates, 160,134; Computer Associates Canada Ltd., 76,913; Computerland, 400,600; Conpuware Corporation, 97,782; Contractors Network Corporation, 166,449; CP Express and Transport, 108,226; Crain-Drummond, 83,851; Crescent Systems, 49,663; CSC Index Inc., 84,085; Cusi Operation and Maintenance Services, 84,841; DGS Personnel, 104,840; Dale Intermediaries Ltd., 51,579; Data Business Forms, 128,055; Datalist, 126,955; Davis, Webb and Schulze, 503,634; Dynamic Data Limited, 57,276; Emex Systems Inc., 232,137; Enumeration Travel, 193,959; Ernst and Young Consulting, 246,789; Ethnic Ad Inc., 220,115; Fabco, Division G.A. Blanco Distributing (Canada) Ltd., 59,110; G P Systems Consultants Ltd., 64,163; Goldwing Systems Resources Inc., 175,234; Gowling, Strathy and Henderson, 50,855; GSI International Consulting, 225,123; Hamilton Computer Sales, 118,174; Hindsbrian Associates Ltd., 130,360; Hutchinson Smiley Ltd., 140,638; IBM Canada Ltd., 6,773,767; Imperial Oil Ltd., 127,736; Infobuild Inc., 45,600; Innova Envelope, 190,137; Inter City Papers Limited, 83,699; Jacklyn Industries, 101,030; Janet R. Brazill, 97,295; Johnstone/Adams Graphics Ltd., 63,993; Jones Direct Mail Services Ltd., 80,769; KM Mailing Services Inc., 44,124; Knoll North America Corporation, 45,673; Kodak Canada Inc., 110,214; Lancaster Business Forms Canada Ltd., 123,983; Lang Michener Honeywell Wotherspoon, 229,350; Lindex Computer Group Inc., 58,218; Magill Business Forms, 82,165; Marble Associates, 247,480; McCaustlin Installation Inc., 70,375; Media Buying Services Ltd., 1,377,815; Microage Computer Stores, 77,608; Ministries: Attorney General, 1,351,973; Consumer and Commercial Relations, 113,040; Government Services, 7,041,825; Health, 171,047; Treasury and Economics, 256,139; Modular Telephone Interface Ltd., 122,028; Natco Leasing, 463,066; NCR Canada Ltd., 71,103; Newport Leasing Limited, 79,273; Norman Wade Co. Ltd., 102,694; Pansophic Systems of Canada Ltd., 153,458; Petro Canada Products, 143,262; Phoenix Information Systems Ltd., 54,626; Pitney Bowes of Canada, 95,015; Platinum Technology Inc., 107,056; Polaris Consulting Services Ltd., 126,334; Postage by Phone, 117,500; Procom Professional Computer Consultants Group Ltd., 354,666; Professional Computer Consultants Group, 58,982; Purolator Courier Ltd., 75,252; Ranfeld Rapid Reproductions Inc., 67,821; Real Time Datapro Ltd., 53,999; Receiver General for Canada, 58,664; Reed Stenhouse, 97,386; Robert John Rutherford Electric Co. Ltd., 44.839; SAS Institute (Canada) Inc., 53,060; Savin Canada Incorporated, 95,041; Scan-Optics (Canada) Ltd., 235,883; Seromski's Mailing and Fulfillment Services Limited, 87,908; Shell Canada Limited, 162,668; South Paragon Graphics Ltd., 84,252; St. Joseph Printing Ltd., 57,731; Stirling Douglas Group Inc., 45,047; Storagetek Canada Inc., 386,221; Strategic Resources Inc., 265,521; Swansea Computer Specialists, 87,481; Tec Partners Limited, 46,953; Tenex Data Corporation, 88,030; City of Thunder Bay, 72,158; TLW Enterprises Inc., 73,088; Toshiba of Canada Ltd., 143,087; TVJ Enterprises, 103,946; Unique Envelope Inc., 189,352; Unisys Canada Inc., 164,399; Walker Interactive Systems, 90,123; Workers' Compensation Board, 72,254; Xerox of Canada Ltd., 238,442; Accounts under \$44,000-5,282,897.

Grants, Subsidies, etc. (\$607,528,476):

Small Business Development Corporations (\$7,178,736):

A. Adam, 268,365; B.L. Beckford, 110,000; J. Buscarino, 175,000; G.W. Clarke, 162,000; R.M. Doris, 1,371,313; L. Gelentso, 125,000; D.B. MacNaughton, 300,000; D.J. McDougall, 150,000; J. Penturn, 332,150; R. Sniderman, 375,000; A. Vanderlaan, 157,500; D. Wright, 125,000; Accounts under \$109,000—3,527,408.

Employee Share Ownership Plan, 3,762.

Guaranteed Annual Income Payments, 88,411,408.

Institute of Municipal Assessors, 35,000.

## MINISTRY OF REVENUE — Continued

Property Tax Grants, 452,789,222.

Sales Tax Grants, 59,110,348.

Less: Recoveries from Other Ministries (\$58,051): Skills Development, 58,051.

## Statutory (\$13,395,563)

#### Minister's Salary (\$31,749)

Hon. Shelley Wark-Martyn ...... April 1, 1991 to March 31, 1992 ..... 31,749

#### Parliamentary Assistant's Salary (\$9,808)

P. Johnson	August 16, 1991 to March 31, 1992	6,135
A. Perruzza	April 1, 1991 to August 15, 1991	3,673

#### Province of Ontario Savings Office (\$13,354,006)

Salaries and Wages (\$7,609,359): Temporary Help Services (\$1,046,211): Management Board, 1,046,211.

Employee Benefits (\$1,388,225):

Payments for: Canada Pension Plan, 114,744; Group Life Insurance, 14,602; Long Term Income Protection, 71,826; Employer Health Tax, 137,776; Supplementary Health and Hospital Plan, 69,332; Dental Plan, 57,405; Public Service Pension Fund, 425,364; Unfunded Liability— Public Service Pension Fund, 173,793; Unemployment Insurance, 208,298.

Other Benefits: Maternity Leave Allowances, 41,171; Attendance Gratuities, 23,702; Severance Pay, 39,943; Voluntary Exit Options, 7,032.

Workers' Compensation Board, 3,237.

Travelling Expenses (\$74,754): G.M. Martin, 9,918; J. Weir, 25,067; Accounts under \$8,000-39,769.

Other Payments (\$4,281,668):

Materials, Supplies, etc. (\$4,281,668):

ISM Information Systems Management Corporation, 1,450,960; Ministries: Government Services, 1,679,735; Municipal Affairs, 120,992; Receiver General for Canada, 120,153; Accounts under \$44,000—909,828.

227

# MINISTRY OF REVENUE --- Concluded

#### **Summary of Expenditure**

Employee Benefits         35,519,988           Travelling Expenses         5,227,907           Other Payments         652,757,936           880,903,20         880,903,20	Total Expenditure, Ministry of Revenue		\$894,298,770
Employee Benefits         35,519,988           Travelling Expenses         5,227,907	Statutory		880,903,207 13,395,563
Employee Benefits	Other Payments	652,757,936	
Employee Benefits	Travelling Expenses	5,227,907	
Salaries and Wages	Employee Benefits	35,519,988	
	Salaries and Wages	187,397,376	

# **OFFICE FOR SENIORS' ISSUES**

#### Hon. Elaine Ziemba, Minister

## DETAILS OF EXPENDITURE

Voted

#### Salaries and Wages (\$2,107,464)

Temporary Help Services (\$24,277): Accounts under \$44,000-24,277.

#### Employee Benefits (\$342,222)

Payments for: Canada Pension Plan, 29,443; Group Life Insurance, 3,523; Long Term Income Protection, 7,437; Employer Health Tax, 36,642; Supplementary Health and Hospital Plan, 7,403; Dental Plan, 8,113; Public Service Pension Fund, 88,314; Unfunded Liability—Public Service Pension Fund, 84,829; Unemployment Insurance, 52,939; Accounts under \$44,000—4,056.

Other Benefits: Maternity Leave Allowances, 4,030; Attendance Gratuities, 522; Severance Pay, 1,336.

Payments to Other Ministries (\$13,635): Accounts under \$44,000—13,635.

#### Travelling Expenses (\$53,200)

T.P. Adams, 737; Accounts under \$8,000-52,463.

#### Other Payments (\$5,432,036)

Materials, Supplies, etc. (\$2,912,587):

Bayweb Limited, 186,983; Ministry of Government Services, 1,650,029; The Senior Citizen's Consumer Reform, 75,794; Accounts under \$44,000–999,781.

Grants, Subsidies, etc. (\$2,519,449):

Our Lady of Mount Carmel, 169,924; The Royal Canadian Legion, 229,459; Accounts under \$109,000-2,120,066.

#### Statutory (\$Nil)

### Minister's Salary (\$Nil)

Hon. Elaine Ziemba April 1, 1991 to March 31, 1992 Nil	Hon. Elaine Ziemba	April 1, 1991 to March 31, 1992	Nil
--	--------------------	---------------------------------	-----

#### Parliamentary Assistant's Salary (\$Nil)

Gary Malkowski April 1, 1991 to March 31, 1992	Nil
Jenny Carter August 12, 1991 to March 31, 1992	Nil

## 230

Voted

# **PUBLIC ACCOUNTS, 1991-92**

## **OFFICE FOR SENIORS' ISSUES — Concluded**

## Summary of Expenditure

Salaries and Wages	2,107,464
Employee Benefits	342,222
Travelling Expenses	53,200
Other Payments	5,432,036
Total Expenditure, Office for Seniors' Issues	\$7,934,922

# MINISTRY OF SKILLS DEVELOPMENT

#### Hon. Richard Allen, Minister

#### DETAILS OF EXPENDITURE

Voted

#### Salaries and Wages (\$20,035,443)

Temporary Help Services (\$723,403):

Kelly Temporary Services, 114,226; Management Board, 59,274; Manpower Temporary Services Ltd., 117,012; Neucom Management Services Inc., 64,213; Olsten Personnel, 141,739; Accounts under \$44,000—226,939.

Payments to Other Ministries (\$141,107): Accounts under \$44,000-141,107.

Less: Recoveries from Other Ministries (\$896,542):

Community and Social Services, 61,831; Financial Institutions, 115,184; Labour, 209,144; Management Board, 265,737; Treasury and Economics, 93,362; Accounts under \$44,000—151,284.

### Employee Benefits (\$3,896,312)

Payments for: Canada Pension Plan, 298,780; Group Life Insurance, 42,686; Long Term Income Protection, 199,265; Employer Health Tax, 385,662; Supplementary Health and Hospital Plan, 157,098; Dental Plan, 131,568; Public Service Pension Fund, 1,389,989; Unfunded Liability— Public Service Pension Fund, 601,042; Unemployment Insurance, 536,332.

Other Benefits: Maternity Leave Allowances, 46,437; Attendance Gratuities, 8,828; Severance Pay, 163,464; Death Benefits, 2,150; Voluntary Exit Options, 5,105; Accounts under \$44,000—62,797.

Payments to Other Ministries (\$23,541): Accounts under \$44,000-23,541.

Less: Recoveries from Other Ministries and Agencies (\$158,432): Management Board, 44,886; Accounts under \$44,000—113,546.

## Travelling Expenses (\$860,820)

Hon. R. Allen, 18,049; A. Perruzza, 1,112; B. Ward, 316; T. Sosa, 9,067; C.E. Beaney, 8,173; S.J.
Blake, 10,340; E.W. Christiansen, 11,513; W.E. Collins, 11,301; A. Cupido, 15,324; W.B. Fields, 8,400; J.J. Labrecque, 12,076; R. LeBlanc, 15,538; P. McDonell, 14,097; R.C. Miller, 8,439; D.W.
Muncaster, 16,287; W.R. Papke, 8,982; A. Piche, 9,076; L. Sauve, 16,591; K.P. Vardy, 10,064; Accounts under \$8,000—656,075.

#### Other Payments (\$227,223,132)

Materials, Supplies, etc. (\$7,054,652):

A.R.A. Consultants Ltd., 53,317; Bell Canada, 165,506; Bruce L. Wilson Consulting, 64,250; Compugen System Ltd., 163,892; Crowntek Business Centres Inc., 122,899; Ditelco, 56,340; Executive Binding Systems, 44,655; Garden City Press Limited, 108,509; Gateway 400 Assoc. Inc., 78,574; Globe Graphic Communications Inc., 64,241; Grant's Mailing Services Inc., 131,257; Halcyon Products Inc., 56,105; Humber College, 47,629; IBM Canada Ltd., 276,607; Matthews Ingham and Lake Inc., 74,966; Media Buying Services Limited, 79,748; Milner

## MINISTRY OF SKILLS DEVELOPMENT — Continued

Graphics, 58,274; Ministries: Attorney General, 142,271; Education, 393,881; Government Services, 687,237; Health, 94,787; Management Board, 119,031; Peat Marwick Stevenson and Kellogg, 125,000; Purolator Courier Ltd., 49,754; The Public Relations Post Inc., 64,124; Thorn Press, 85,532; Xerox Canada Inc., 67,821; Young's Data Centre Ltd., 105,667; Accounts under \$44,000—3,496,328.

Less: Recoveries from Other Ministries (\$23,550): Accounts under \$44,000—23,550.

#### Grants, Subsidies, etc. (\$220,168,480):

Canada/Ontario Agreement on Training (\$112,296,166):

Algonquin College, 7,980,508; Cambrian College, 2,128,545; Canadore College, 1,714,534; Carpenters Local Apprentice Committee, 197,532; Centennial College, 6,083,839; Conestoga College, 6,278,632; Confederation College, 3,359,455; Durham College, 3,439,678; Fanshawe College, 10,225,285; George Brown College, 16,174,411; Georgian College, 2,994,840; Humber College, 6,433,075; La Cité Collégiale, 1,214,278; Lambton College, 1,628,418; Loyalist College, 2,018,013; Ministry of Agriculture and Food, 252,163; Mohawk College, 11,869,211; Niagara College, 2,952,923; Northern College, 1,687,432; Ontario Trowel Trades Training Trust Fund, 180,679; Ontario Hydro, 143,129; Sault College, 2,345,051; Seneca College, 3,525,826; Sheridan College, 4,907,515; Sir Sandford Fleming College, 3,017,327; St. Clair College, 4,700,915; St. Lawrence College, 3,843,296; Stratford Chefs School, 263,627; Workers' Compensation Board, 619,200; Accounts under \$109,000—116,829.

#### Apprenticeship Training (\$30,395,954):

Algonquin College, 2,618,711; Cambrian College, 383,630; Canadore College, 87,065; Carpenters Local Apprentice Committee, 542,811; Centennial College, 3,232,801; Conestoga College, 1,785,855; Confederation College, 459,074; Durham College, 880,829; Fanshawe College, 2,431,697; George Brown College, 4,800,935; Georgian College, 131,161; Halton and Peel Industrial Training Advisory Committee for Training, 117,630; Humber College, 1,138,855; Kawartha Apprentice Placement, 138,822; La Cité Collégiale, 354,179; Lambton College, 127,197; Loyalist College, 213,471; Ministry of Agriculture and Food, 134,960; Mohawk College, 5,159,336; Niagara College, 311,081; Nipissing District Industrial Training Corp., 39,199; Northern College, 138,229; Ontario Trowel Trades Training Trust Fund, 98,921; Ontario Hydro, 53,671; Operating Engineers Training Institute of Ontario, 26,724; Oxford Industrial Training Group, 84,995; Renfrew County Industrial Training Committee, 74,061; Sault College, 889,559; Sheridan College, 399,173; Sir Sandford Fleming College, 881,993; St. Clair College, 858,616; St. Lawrence College, 996,946; Stratford Chefs School, 144,336; Workers' Compensation Board, 334,977; Accounts under \$109,000—324,454.

#### Employer and Community Support (\$22,722,993):

Algonquin College, 1,317,988; Cambrian College, 512,616; Canadore College, 488,431; Centennial College, 833,561; Conestoga College, 987,953; Confederation College, 902,063; Durham College, 598,675; Fanshawe College, 1,206,661; George Brown College, 1,576,201; Georgian College, 1,146,532; Grey-Bruce Community Industrial Training Advisory Committee, 118,308; Halton and Peel Industrial Training Advisory Committee, 63,963; Humber College, 604,600; Industrial Training Committee for North York and York Region, 119,462; Kenora Area Committee for Skills Development, 118,654; La Cité Collégiale, 455,596; Lambton College, 350,657; Lambton Industrial Training Committee, 115,330; Loyalist College, 416,179; Mohawk College, 983,006; Niagara College, 750,767; Nipissing District Industrial Training Corp., 70,183; Northern College, 593,511; Ottawa-Carleton Training Advisory Council, 133,304; Oxford Industrial Training Group, 25,250; Renfrew County Industrial Training Committee, 190,640; Sault College, 635,634; Seneca College, 1,559,854; Sheridan College, 1,491,095; Sir Sandford Fleming College, 459,708; St. Clair College, 763,820; St. Lawrence College, 653,960; Windsor Essex Training Committee, 116,469; Accounts under \$109,000—2,787,362.

## MINISTRY OF SKILLS DEVELOPMENT — Concluded

Less: Recoveries from Other Ministries (\$425,000): Citizenship, 140,000; Management Board, 285,000.

## Training Incentives (\$47,136,017):

Algonquin College, 2,944,429; Automotive Parts Sectoral Training Council, 209,820; Cambrian College, 1,428,556; Canadore College, 858,226; Carpenters Local Apprentice Committee, 70,240; Centennial College, 2,633,124; Conestoga College, 2,593,792; Confederation College, 1,889,518; Durham College, 1,699,476; Fanshawe College, 2,142,453; George Brown College, 3,366,093; Georgian College, 1,831,353; Humber College, 2,340,212; La Cité Collégiale, 566,831; Lambton College, 789,838; Lambton Industrial Training Committee, 65,979; Loyalist College, 778,546; Ministries: Education, 275,000; Industry, Trade and Technology, 299,005; Mohawk College, 2,808,576; Nationwide Automotive, 380,086; Niagara College, 1,616,759; Nipissing District Industrial Training Corp., 18,660; Northern Auto Scope Ltd., 577,200; Northern College, 1,227,858; Operating Engineers Training Institute of Ontario, 114,152; Sault College, 808,573; Seneca College, 3,499,837; Sheridan College, 2,606,048; Sir Sandford Fleming College, 675,360; Society of the Plastic Industry of Canada, 350,544; St. Clair College, 2,236,620; St. Lawrence College, 1,574,512; Windsor Essex Skills Training Committee, 65,652; Accounts under \$109,000—1,793,089.

Apprenticeship Tool Fund (\$3,042,350).

Ontario Training Corporation (\$4,575,000).

#### Statutory (\$41,557)

## Minister's Salary (\$31,749)

Hon. R. Allen April 1, 19	991 to March 31, 1992	
---------------------------	-----------------------	--

## Parliamentary Assistant's Salary (\$9,808)

A. Perruzza August 16, 1991 to March 31, 1992	6,135
B. Ward April 1, 1991 to August 15, 1991	3,673

## **Summary of Expenditure**

Total Expenditure, Ministry of Skills Development	\$252,057,264
Statutory	252,015,707 41,557
Other Payments	2
Travelling Expenses	)
Employee Benefits	2
Salaries and Wages	3
Voled	

# MINISTRY OF THE SOLICITOR GENERAL

Hon. Allan C. Pilkey, Minister Hon. Mike Farnan, Minister

#### **DETAILS OF EXPENDITURE**

Voted

#### Salaries and Wages (\$375,691,112)

Temporary Help Services (\$593,763):

Kelly Services Ltd., 107,594; Management Board, 128,567; Pinstripe Personnel Inc., 63,373; TOSI, 98,450; Accounts under \$44,000—195,779.

Less: Recoveries from Other Ministries (\$232,420): Office of the Assembly, 145,401; Management Board, 87,019.

#### Employee Benefits (\$75,205,222)

Payments for: Canada Pension Plan, 4,704,333; Group Life Insurance, 723,297; Long Term Income Protection, 3,399,879; Employer Health Tax, 7,328,702; Supplementary Health and Hospital Plan, 3,396,111; Dental Plan, 2,727,843; Public Service Pension Fund, 29,089,795; Unfunded Liability— Public Service Pension Fund, 8,542,246; Unemployment Insurance, 8,956,492.

Other Benefits: Maternity Leave Allowances, 377,189; Attendance Gratuities, 1,066,568; Severance Pay, 1,209,819; Death Benefits, 44,203; Voluntary Exit Options, 13,463.

Workers' Compensation Board, 3,639,207; Accidental Death Insurance, 208,311.

Less: Recoveries from Other Ministries (\$222,236): Accounts under \$44,000-222,236.

#### Travelling Expenses (\$8,592,664)

Hon. M. Farnan, 3,563; G. Mammoliti, 5,104; G. Mills, 1,845; D. Obonsawin, 10,028; B. Adair, 13,189; I. Ahmad, 8,006; F.B. Ali, 8,203; K.P. Allen, 27,389; C.G. Allon, 16,680; W.I. Arbing, 17,212; J.L. Armstrong, 11,027; G. Armstrong, 11,119; B.J. Baggs, 11,593; S. Baker, 10,012; W.E. Baker, 12,273; R. Baks, 8,573; P. Balog, 13,375; S.P. Barker, 43,104; B.G. Bell, 14,289; B.M. Bigrigg, 9,270; K.E. Blodgett, 8,526; G.N. Boose, 21,579; A. Booth, 14,004; J.M. Braney, 11,912; R. Branscombe, 8,826; T.W. Brennen, 8,459; E.J. Buchanan, 12,671; W.J. Burke, 8,523, B.R. Burley, 10,524; P.E. Burns, 10,019; S.M. Byrd, 28,235; S. Campbell, 9,817; M.D. Caraher, 13,764; F.P. Charlebois, 8,920; A. Ciampini, 12,933; J.M. Cooper, 10,740; R.J. Cote, 8,928; M.S. Coughlin, 9,691; S.D. Crane, 14,721; T. Croteau, 8,479; J.P. Crozier, 22,815; R.P. D'Antonio, 11,960; R.D. Danyluk, 10,661; R.S. Dimma, 9,804; M. Douglas, 8,949; W.D. Drinkwalter, 10,228; A.L. Dupuis, 8,422; R.J. Eamer, 21,183; O.P. Eddy, 16,008; L.I. Edgar, 9,414; G.S. Edwards, 9,832; F.T. Elbers, 10,058; M. Firth, 10,116; J.M. Fitzpatrick, 8,925; R.J. Gentle, 10,532; P.E. George, 9,185; R.T. Girling, 9,166; J.F. Goodlett, 14,125; W.F. Gover, 8,727; M.A. Gregory, 9,865; C. Griffin, 9,987; L.S. Griffiths, 9,952; M. Griffiths, 8,321; F. Grimaldi, 14,488; T.L. Hall, 18,093; F.C. Hamelink, 16,053; M.R. Hammond, 8,034; B.M. Harris, 30,716; D.J. Harrison, 10,496; D.G. Hawkins, 18,766; M.F. Hayes, 11,633; F. Haylow, 13,051; A.C. Headrick, 10,766; D.R. Hefkey, 31,827; R.H. Hodgson, 9,375; M.W. Hodgson, 8,134; C. Holm, 8,280; J.E. Houghton, 9,049; C. Hughes, 12,134; J.E. Hutchinson, 8,646; J. Irvine, 9,858; R. Johnup, 9,404; J. Kajganich, 10,679; A.K. Kaknevicius, 10,126; P.B. Kennedy, 11,637; D. Knox, 12,159; I.R. Knox, 8,284; V. Kopinak, 14,130; D. Koroscil, 12,925; A.M. Lamothe, 8,741; K.W. Langohr, 10,162; S. Lechnowsky, 10,111; C.D. Lewis, 16,973; R. Lock, 8,117; S.J. Loranger, 8,456; G.V. Lucas, 14,366; I. MacDiarmid,

## **MINISTRY OF THE SOLICITOR GENERAL** — Continued

10,298; W.A. MacPherson, 8,688; A.M. Malinauskas, 12,448; W.C. Marks, 11,807; L.A. McCharles, 9,744; R. McEwen, 24,873; M.T. McInerney, 9,758; D. McIntyre, 9,336; B.C. McKenzie, 9,278; B. McKinnon, 8,070; G.S. Medland, 8,268; C. Merkley, 14,593; G. Michel, 8,063; M. Mitzak, 9,852; G.W. Mix, 21,649; I. Moftah, 10,118; R.C. Mosher, 9,734; R.D. Mulligan, 11,845; T. Nanthakumanan, 17,357; T.A. Nicholls, 10,485; P.J. O'Brien, 14,021; T.B. O'Grady, 9,598; G.P. Osborne, 9,501; D.R. Patterson, 12,713; C. Paupst, 9,451; A.L. Pelletier, 12,951; T.W. Phillips, 8,935; A.B. Pistolkors, 12,649; B.M. Pollard, 8,370; K.H. Porter, 16,620; J.L. Potts, 11,769; A.J. Ranger, 24,462; K.I.W. Reeves, 11,700; I. Richter, 9,755; G.E. Rombough, 8,606; J.B. Rupert, 11,107; M.F. Ryder, 13,637; R.H. Savage, 15,179; G.E. Schenk, 12,652; M.L. Schlorff, 8,622; R.L. Schweyer, 11,967; M. Scott, 11,759; D.E. Shannon, 28,792; T.E. Sibley, 11,716; L.H. Smith, 11,848; T.F. Smith, 9,020; C.L. Steer, 29,218; A.G. Stewart, 9,572; R. Stinson, 9,093; R.A. Szigeti, 11,272; J.T. Taylor, 8,642; K.D. Theriault, 10,582; B.A. Thompson, 8,364; M.J. Thompson, 8,713; T.C. Thrush, 15,930; H. Tiernan, 9,283; W. Tinglin, 11,380; G.E. Titley, 11,179; W. Trimble, 8,138; P.R. Trivett, 36,981; M.R. Vanzant, 8,201; I. Verma, 11,163; H.K. Weir, 11,841; R. Welbourn, 9,863; R.G. Wiles, 9,655; W.R. Wilson, 11,506; G.R. Witherell, 10,760; M.R. Wood, 8,037; K.A. Wright, 11,412; G. Wyche, 13,319; G.W. Yewer, 8,516; C.V. Young, 9,309; J.G. Young, 12,135. Accounts under \$8,000-6.533,907.

#### Other Payments (\$155,196,212)

#### Materials, Supplies, etc. (\$136,049,161):

- Advanced Tower Ltd., 210,780; Alcohol Countermeasure Systems Inc., 74,507; Almonte Fire Trucks Ltd., 55,846; Amtelcom Inc., 79,290; Applied Biosystems Canada Inc., 228,115; Applied Electronics Ltd., 47,721; Armstrong Van and Storage Ltd., 51,162; Atlas Van Lines (Canada) Ltd., 73,898; Ault Foods Ltd., 53,020; Avebury Research and Consulting Ltd., 105,561; Avery Construction Limited, 175,675;
- Baker Gurney and McLaren Press Ltd., 90,256; Barber Ellis, 46,155; Baxter Corporation, 102,727;
  Bay City Moving and Storage Ltd., 46,683; Bell Canada, 2,818,230; Bell Canada Information Systems, 59,012; Dr. R.C. Bennett, 102,620; Bombardier Inc., 101,103; Bradbury Tamblyn and Boorne Ltd., 56,896; Bramview Ford Sales Ltd., 1,802,091; Brantford Police Force, 48,415; Brown Book Company (BBC) Ltd., 331,404;
- Campbell Ford Sales Ltd., 491,540; Canaplan Leasing, 60,004; Cancom Satlink, 55,941; Canebsco Subscription Services, 57,046; Canada Packers Inc., 66,850; Canada Post Corporation, 118,012; Canada Trust Realty Inc., 122,527; CCH Canadian Limited, 74,645; Canadian Association of Fire Chiefs Inc., 67,006; Canadian Corps of Commissionaires, 229,142; Canadian Corps of Commissionaires (London), 117,412; Canadian Tire Acceptance Limited, 261,067; Cantel Inc., 44,233; Dr. E. Cass, 72,862; Dr. T.C. Chen, 56,415; Chestnut Park Hotel, 55,146; Chromatographic Specialties Limited, 44,810; City of London Police Force, 66,197; Cole Division Joyce Furniture Inc., 60,810; Compugen Systems Ltd., 372,843; Confederation Leasing Ltd., 113,036; Alec Connor's Eastown Chevrolet Oldsmobile Ltd., 354,510; Continuous Improvement Services Inc., 57,635; Corporation of the City of Chatham, 47,900; Corporation of the Town of Elliot Lake, 108,719; Corporation of the City of Kingston, 66,883; Corporation of the Town of Nepean, 94,582; Corporation of the City of Sault Ste. Marie, 44,980; Courtesy Chevrolet Oldsmobile Ltd., 114,661; Coventry Associates, 52,099; CP Express and Transport, 75,903; Crowntek Business Centres Inc., 711,837; Cruikshank Motors, 101,982; Custom Bullets and Ammunition, 145,878; Cycle World, 97,710;
- Dale and Company Limited, 1,509,942; Deluxe Moving and Storage/Nippissing Household Movers, 62,781; Develin and Associates Incorporated, 78,190; Dr. James Dickson, 65,679; Doane Raymond Pannell Chartered Accountants, 90,807; Dominion Motors (Thunder Bay) Ltd., 139,575; Dory Electric Ltd., 54,300; Dowrich Management, 304,383; D and R Electronics Co. Ltd., 227,146; Durham Regional Police Force, 79,757; Dyplex Communications, 154,544;
- Edwards Ford Sales (Kingston) Ltd., 566,396; EEO Associates, 167,536; Empire Shirt Ltd., 94,038; Ernst and Young, 234,052; Esso Petroleum Canada, 2,849,265; Evan Inc., 187,246;

## **MINISTRY OF THE SOLICITOR GENERAL** — Continued

- Federated Co-operatives Limited, 302,694; Dr. J.T. Feltis, 77,594; First Forms Inc., 56,494; Fisher Scientific, 179,850; Dr. K. Flynn, 58,211; Roy Foss Motors Ltd., 65,297; Foster Pontiac Buick Ltd., 117,851; Freeman Communications, 70,041; Frontier Motors, 47,589;
- G.B. Catering Limited, 169,516; Giles Chevrolet-Oldsmobile Ltd., 375,116; Global Upholstery Co. Inc., 74,264; Gloucester, 63,808; Golden Bay Sportswear Ltd., 138,514; Grand and Toy, 66,172;
- Hamilton Civic Hospitals, 375,408; Hay Management Consultants Ltd., 218,944; Henry's, 100,069;
  Hewlett Packard, 1,901,314; Hickeson-Langs Supply Co., 147,248; Hickling Corporation, 65,183; Highview Motors (1965) Ltd., 62,951; Hindsbrian Associates Ltd., 145,706; Hogan Chev Olds Ltd., 58,820; Holland Chevrolet Oldsmobile Inc., 167,848; Husky Oil Marketing Company, 277,923;
- IBM Canada Ltd., 1,279,906; Innovative Energy/Power Pak, 49,064; Inter-City Papers Limited, 142,652; Interactive Image Technologies Ltd., 288,306; Intercity Ford Sales Limited, 68,169; Intersciences Inc., 56,595; Dr. R. Isaac, 44,367;
- Dr. F.A. Jaffe, 86,571; Jeffnor Transmissions Ltd., 46,975; Johns Scientific, 50,544; Dr. A.E. Jones, 71,543; JSI Telecom, 53,601;
- Dr. N.R. Kallie, 68,917; Kantola Motors Ltd., 88,817; Kirkpatrick's Leather Products, 79,963;
- Last Word Translation, 61,706; Ed Learn Ford Sales Ltd., 121,211; Leblanc and Royle Telecom Inc., 6,453,222; Leica Canada Inc., 211,317; LGS Group Inc., 78,151; L and H Motors Ltd., 214,562; Linktek Corporation, 72,555; Lloyd Libke Police Sales, 127,412; Lomach Consultant Services Ltd., 66,522; LRS Trimark Ltd., 99,550;
- MacEwen Petroleum Inc., 112,664; MacKinnon and Bowes Ltd., 97,073; MacLean Hunter Paging, 69,436; Maher Inc., 282,716; Dr. D. McAuliffe, 219,181; McWilliams Cartage Limited, 91,216; Mechron Energy Ltd., 3,149,485; William M. Mercer Limited, 100,194; Mercury Marine Limited, 45,490; Metropolitan Toronto Police, 363,222; Metro Plymouth Chrysler Ltd., 64,540; Metropolitan Office Electronics Ltd., 67,317; Metro Sportswear Ltd., 210,818; Midnorth Motors, 44,468; Dr. M.E. Milton, 140,770; Ministries: Attorney General, 1,099,279; Correctional Services, 339,420; Government Services, 9,781,838; Management Board, 172,969; Natural Resources, 1,158,011; Transportation, 337,874; Treasury and Economics, 70,516; Moore Business Forms, 47,603; Motorola Canada, 7,816,673; Muir Cap and Regalia Ltd., 70,472; Municipality of Metropolitan Toronto, 58,065; Mustang Engineered Technical Apparel Corp., 45,478;
- Dr. M.B. Naiberg, 140,679; Nethercott Chev Olds Ltd., 1,214,927; Niantice Limited, 53,319; R. Nicholls Distributors Inc., 259,747; R.H. Nichols Co. Ltd., 49,064; Nicolet Instrument Canada Inc., 146,656; Nissei Sangyo Canada Inc., 279,416; Northern Telephone Limited, 126,840; Northern Stores Inc., 53,681; Northtown Ford Sales, 164,878; North York Chev Olds Ltd., 424,367; Charles Novogrodsky and Associates, 75,000;
- Ogilvie, Ogilvie and Co., 55,332; OLCO Petroleum Group Inc., 189,918; Olivetti Systems and Networks Canada Ltd., 1,036,415; Ontario Chrysler Limited, 85,979; Ontario Hydro, 350,327; City of Ottawa, 277,730; Oxford Instruments, 99,112;
- Palmerston Automotive Engine Rebuilders Ltd., 54,863; Dr. P.D. Pan, 62,047; Pantelecom Consortium, 8,182,805; Pat's Outboard Marine Ltd., 45,722; KPMG Peat Marwick Thorne, 215,861; Perfect Printing Co. Limited, 122,517; Perkin-Elmer Canada Ltd., 82,856; Perth Motors Inc., 44,842; Petro-Canada Products, 2,229,243; Pioneer Petroleums, 250,190; Pioneer Cango Management Inc., 182,083; Wayne Pitman Ford Sales Ltd., 255,597; Pitney Bowes, 59,992; Point Blank Body Armor, 65,421; Port Arthur Motors Ltd., 749,943; Postage By

## **MINISTRY OF THE SOLICITOR GENERAL — Continued**

Phones, 186,208; Primax Computer Corporation, 141,499; Protector Safety and Medical Products, 112,051; Purolator Courier Ltd., 178,906;

Ted Quinn Marine Limited, 93,829;

- Rayonics Scientific Inc., 99,292; Receiver General for Canada, Communications, 311,668; Receiver General for Canada, Supply and Services Canada, 122,305; Reed Stenhouse Limited, 1,795,769; Reff Incorporated, 52,268; Regional Municipality of Halton, 264,683; Regional Municipality of Hamilton-Wentworth, 267,802; Regional Municipality of Niagara, 51,807; Regional Municipality of Peel, 116,261; Regional Municipality of Sudbury, 56,114; Regional Municipality of Waterloo, 67,781; Sheryl Reid Communications Management Inc., 76,451; Richmond Tower Ltd., 45,393; Ridgehill Ford Sales Ltd., 61,124; Rigaku Canada, 116,468; Dr. R.G. Ritchie, 52,615; The Riverside Hospital of Ottawa, 50,000; Roach Schwartz and Associates, 48,620; Rose City Ford Sales Ltd., 46,254; Ruby and Edwardh Barristers, 51,820; Rumble Pontiac Buick Ltd., 113,962; Dr. D.E. Ryder, 85,059;
- Paul Sadlon Motors Inc., 55,604; Safety Supply Canada Ltd., 100,664; Sainthill Levine Uniforms of Canada Ltd., 1,028,157; Satellite Sewn Products, 75,109; Dr. H. Sepp, 103,044; Shell Canada Products Limited, 2,199,417; Dr. E. Silva, 64,595; Sinclair Radio Laboratories Limited, 125,343; Dr. C.R. Smith, 52,832; Speedy Muffler King, 91,040; Springall Firetruck Service, 47,336; Standard Auto Glass Limited, 105,366; Steeles Camera, 48,540; Sterling Ford Sales Ottawa Inc., 122,367; George Stockfish Ford Sales, 46,019; Sunoco Credit Card Centre, 758,242; Sunys Petroleum Inc., 51,096; Swish Maintenance Limited, 240,095;
- Tandem Computers Canada Ltd., 1,572,678; Dr. M. Taylor, 55,199; Telco Resources Canada Ltd., 111,405; Tenaquip Ltd., 52,149; Dr. P.B. Tepperman, 50,720; Thomas Electronic Security, 76,626; Thomson Professional Publishing Canada, 44,603; Thor Motors Orillia (1978) Ltd., 110,467; Thorn Press Ltd., 44,542; Tier One Communications Inc., 74,961; Timmins Garage Co. Ltd., 81,986; Today's Business Products Ltd., 75,820; Toronto Central Services, 87,920; Toshiba of Canada Limited, 492,428; Total Office Systems Ltd., 46,841; Trevcon Enterprises Ltd., 48,325; Triathlon Vehicle Leasing, 287,774; Trillium Footwear Co. Ltd., 91,621; Trylon Manufacturing Co. Limited, 324,984;
- Ultramar Canada Inc., 398,423; Uniroyal Goodrich Canada Inc., 911,273; United Van Lines, 58,319; Unitel, 63,200;
- Varian Canada Inc., 107,429; Venture Ford Sales Ltd., 163,814; Vistek Ltd., 373,606; Voyageur Ford Mercury Sales Ltd., 77,235; VPlus, 47,895;
- Dr. M.J. Walsh and Associates, 70,434; Wandel and Goltermann Inc., 99,900; Westwood Chevrolet Oldsmobile Ltd., 904,957; Wills Transfer Ltd., 157,758; Wilson Niblett Motors Ltd., 223,581; The City of Windsor, 146,062;

Xerox Canada Ltd., 393,022;

York Regional Police, 94,817;

Carl Zeiss Canada, 300,015;

Accounts under \$44,000-44,232,617.

Less: Recoveries from Other Ministries/Activities (\$3,907,527): Ontario Provincial Police, 3,867,585; Accounts under \$44,000—39,942.

#### Grants, Subsidies, etc. (\$19,147,051):

Addiction Research Foundation, 468,230; Algoma Child and Youth Services, 182,240; Barrie and District Rape Crisisline, 363,000; Cabbagetown Community Arts Co. Ltd., 217,474; Carsa-

## **MINISTRY OF THE SOLICITOR GENERAL** — Continued

Niagara Region Sexual Assault Centre, 413,182; Canadian Mental Health Association, 226,493; Chatham/Kent Sexual Assault Centre, 319,432; Corporation of the Regional Municipality of Peel, 238,104; Downtown Community Citizens Organization, 169,020; Family Service Association of Metropolitan Toronto, 159,865; First Nation Council West Bay Health Centre, 175.000; Guelph/Wellington Women in Crisis, 131.000; Halton Rape Crisis Centre, 378,182; The Hospital for Sick Children Foundation, 400,000; Kenora Sexual Assault Centre, 182,182: Kingston Sexual Assault Centre, 205,182; Kitchener-Waterloo Sexual Assault Support Centre, 283,182; Mohawk Council of Akwesasne, 116,219; The Municipality of Metropolitan Toronto, 1,124,523; North York Board of Education, 157,166; Ontario Association of Police Services Board, 178,575; Ontario Coalition of Rape Crisis Centres, 286,508; Ontario Humane Society, 130,000; Oshawa-Durham Rape Crisis Centre, 378,182; Ottawa Rape Crisis Centre, 378,182; Parkdale Community Health Centre, 213,332; Peterborough Rape Crisis Centre, 280,182; Sarnia Lambton Sexual Assault Crisis Centre, 280,182; Scucog Rape Crisis Centre, 248,182; Sexual Assault Centre of Guelph, 159,182; Sexual Assault Centre Hamilton, 435,082; Sexual Assault Centre London, 378,182; Sexual Assault Support Centre Ottawa, 461,936; Sexual Assault Crisis Centre Windsor, 424,432; Sudbury Sexual Assault Crisis, 347.802: Thunder Bay Sexual Assault Crisis, 125.000: Toronto Rape Crisis Centre, 490.682: TV Ontario, 427,300; Vanier Focus Community Coalition, 112,577; Wawatay Native Communications Society, 113,396; Youth Clinical Services, 190,900; Accounts under \$109,000-7,197,579.

### Statutory (\$4,923,680)

#### Minister's Salary (\$31,749)

Hon. Allan C. Pilkey         August 1, 1991 to March 31, 1992         21,166           Hon. M. Farnan         April 1, 1991 to July 31, 1991         10,583	
Parliamentary Assistant's Salary (\$18,111)	
G. Mammoliti         April 1, 1991 to March 31, 1992         9,808           G. Mills         April 1, 1991 to February 4, 1992         8,303	
The Ministry of Treasury and Economics Act (\$4,543,812)	
Sundry Payments	
Hearings under the <i>Police Services Act</i> (\$257,166)	
Sundry Payments	
Payments under the Police Services Act (\$72,842)	
Sundry Payments	

# MINISTRY OF THE SOLICITOR GENERAL — Concluded

#### Summary of Expenditure

Total Expenditure, Ministry of the Solicitor General		\$619.608.890
Statutory		614,685,210 4,923,680
Other Payments	155,196,212	
Travelling Expenses		
Employee Benefits	75,205,222	
Salaries and Wages	375,691,112	

# MINISTRY OF TOURISM AND RECREATION

#### Hon. Peter North, Minister

### **DETAILS OF EXPENDITURE**

Voted

#### Salaries and Wages (\$38,686,132)

Temporary Help Services (\$283,068): DGS Group, 172,053; Accounts under \$44,000—111,015.

Payments to Other Ministries/Agencies (\$193,307): Management Board, 192,986; Accounts under \$44,000—321.

Less: Recoveries from Other Ministries (\$269,268): Management Board, 183,562; Treasury and Economics, 47,671; Accounts under \$44,000-38,035.

## Employee Benefits (\$6,875,372)

- Payments for: Canada Pension Plan, 600,259; Group Life Insurance, 64,678; Long Term Income Protection, 257,883; Employer Health Tax, 755,367; Supplementary Health and Hospital Plan, 278,859; Dental Plan, 237,812; Public Service Pension Fund, 2,199,287; Unfunded Liability— Public Service Pension Fund, 830,562; Unemployment Insurance, 1,078,083.
- Other Benefits: Maternity Leave Allowances, 100,067; Attendance Gratuities, 3,495; Severance Pay, 208,862; Death Benefits, 11,183; Voluntary Exit Options, 8,355; Miscellaneous Employee Benefits, 8,835.

Workers' Compensation Board, 215,746.

Payments to Other Ministries/Agencies (\$40,951): Accounts under \$44,000-40,951.

Less: Recoveries from Other Ministries (\$24,912): Accounts under \$44,000—24,912.

#### Travelling Expenses (\$1,673,167)

Hon. P. North, 13,093; D. Waters, 8,663; M. Knox, 9,659; R. Antaya, 9,308; J. Barrett-Hamilton, 8,271;
G. Bell, 16,964; I. Brand, 25,449; R. Bridge, 9,103; T. Bryson, 8,360; S. Buonocore, 27,297; D. Clarke, 22,396; J. Cole, 13,100; S. Courtney, 18,338; L. Cox, 13,225; J. Cruickshank, 27,492; J. Culliton, 13,020; T. Fink, 9,543; A. Fraser, 8,325; H. French, 24,455; M. Furlong, 14,036; M. Gagnon, 12,923; H. Gray, 10,227; E. Halfpenny, 15,593; J. Harris, 8,081; W. Ireson, 8,180; P. Jackman, 15,714; V. Kameda, 18,698; G. Ker, 13,603; R. Lamarre, 16,541; C. Lee, 11,002; M. McLaughlan, 10,707; R. Merwin, 19,980; C. Milner, 8,444; M. Mugford, 11,177; D. Murphy, 9,865; S. Nandkeolyar, 15,239; M. Pezzuto, 14,207; C. Puddicombe, 8,179; T. Rankin, 17,646; R. Rivard, 28,397; M. Rondeau, 8,011; M. Ruby, 39,128; J. Shuttleworth, 10,288; V. Telford, 12,913; E. Todd, 8,333; D. Vanwagoner, 19,518; G. Warren, 9,230; K. Wassegijig, 11,021; G. Webber, 18,932; A. Weber, 9,302; M. Wozny, 12,579; A. Zangari, 13,748; R. Zizman, 24,089; Accounts under \$8,000—907,419.

Less: Recoveries from Other Ministries (\$5,844): Accounts under \$8,000-5,844.

#### Other Payments (\$167,967,780)

Materials, Supplies, etc. (\$44,682,712):

Allan G. Cook Ltd., 53,303; Alltour Marketing Support Services Ltd., 299,640; Altec Industries Ltd., 77,195; Amazing Waste Disposal Ltd., 58,218; Annan and Bird Lithographers, 294,192; Antares Electronics Inc., 74,484; Applied Electronics Ltd., 544,924; Bell Canada, 1,097,571; Berrot Consulting Inc., 100,700; Brubacher Systems Inc., 73,705; Bruno's Contracting Ltd., 145,450; C.D. Howe Central Ltd., 214,368; Camelford Graham, 57,471; Canada Market Research Ltd., 353,200; Canada Post Corporation, 376,440; Canadian Corps of Commissionaires, 56,203; Canadian Pacific Express and Transport Ltd., 80,665; Canadian Parcel Delivery, 476,053; Canadian Staging Projects Ltd., 49,979; Canadian Tourism Research Institute, 55,000; Case Power and Equipment, 44,863; Cassidy's Ltd., 114,646; Cathy Crosbie Consultants, 49,156; Centro Oficial De Reservas De Alojamientos, 68,007; Century Industries Inc., 83,232; Cognos Inc., 95,810; Compugen Systems Ltd., 91,069; Computerland, 49,329; Conference Board of Canada, 59,226; Corrweb Litho Inc., 213,490; Council of Great Lakes Governors, 59,555; Creative Stock Photography Agency Ltd., 139,947; Crown Point Development Ltd., 117,680; Crowntek Business Centres Inc., 94,152; Crystal Fountains, 70,000; Dale Intermediaries Ltd., 99,462; Dave's Reliable Signs, 92,279; Del/ Charters Litho Inc., 356,898; Desks Equipment Ltd., 68,204; A.J. Diamond Donald Schmitt and Co., 52,144; Digital Equipment of Canada Ltd., 299,020; Don Sherk Construction Ltd., 140,390; Drake Office Overload, 52,651; Dyad Technologies Inc., 208,635; Economic Planning Group of Canada, 53,681; Edwards Engineering Inc., 48,690; Ernst and Young Management Consultants, 52,000; Exhibits International, 1,489,424; First Night, 50,000; Focus 92, 188,547; Fred Lobb Custom Homes, 47,630; Freda's Originals Inc., 90,427; G.B. Catering Ltd., 101,064; Giltspur Exhibits of Canada Inc., 52,598; GM and A Advertising Ltd., 772,669; Grandview Inn, 44,771; Grenville Printing and Management, 66,826; Holman Design Ltd., 743,372; Impact Media, 55,900; Interior Design Group, 118,689; Intertan Business Products Intertan Canada Ltd., 162,511; Iroquois Electric, 80,082; John Entwistle Construction Ltd., 536,808; Kanter Yachts, 566,532; Kodak Canada Inc., 59,331; Lakehead University, 60,000; Laurier Electric Ltd., 44,817; P. Lawson Travel, 50,120; Gordan W. Lay, 119,398; MacLean Hunter Ltd., 53,116; Magma Systems Inc., 54,788; Mallon Hudolin and Associates, 68,781; Manifest Communications Inc., 61,148; Manufacturer Finance Programs Ltd., 125,239; Marbury Advertising, 55,204; Marshall Macklin Monaghan Ltd., 164,238; Mathieu Letheren Associates, 72,255; Media Buying Services Ltd., 2,087,517; Mediaplus Advertising, 141,951; Metro Toronto Convention Centre, 263,049; Microage Computer Stores, 79,176: Microspec Systems Inc., 55,603; Minning's Electrical Service, 74,132; Morrisburg Plumbing Centre, 138,318; National Public Relations Ltd., 50,013; Neucom Management Systems Inc., 193,757; Northern Ontario Tourist Outfitters Association, 53,503; Oara Design International Inc., 73,744; Ollivier Production Set Communication, 49,723; Ontario Hydro, 343,187; Association of Ontario Motels, Motor Inns and Motor Hotels, 51,450; Ottawa Tourism and Convention Authority, 55,037; Peat Marwick Stevenson and Kellogg, 64,172; Town of Penetanguishene, 82,396; Peterson Electric Co. Ltd., 163,195; Phillips Group of Companies, 46,100; Pitney Bowes, 64,065; Prisma Light Ltd., 240,374; Promanad Communications Inc., 1,223,572; Pronto Reproductions, 51,856; Public Consulting Group, 46,142; Pulsar Printing Ltd., 58,153; Quebecor Printing, 501,209; R.J. Bourgon and Associates Ltd., 292,172; Ralph Tibbles Design Inc., 55,433; The Randolph Group, 199,798; Receiver General for Canada, 87,121; Reff Inc., 133,623; Reich and Petch Architects Inc., 116,329; Reserve A Resort/ Ontario North, 45,000; Resorts Ontario, 256,355; Rossdale Renovations, 821,379; Rugged Air Systems Ltd., 60,062; Russel Security Services Inc., 76,466; Sabin Charlebois Excavating and Trucking, 250,776; Saint Joseph Printing Ltd., 784,794; Savin Canada Inc., 44,845; Sentinel Contracting Ltd., 509,983; Sheldon M. Kasman Ltd., 99,319; Sidus Systems Inc., 84,187; SMW Advertising Ltd., 3,331,181; Soma Inc., 57,899; TCT Canada, 58,015; Testerink Construction Ltd., 164,050; B.J. Tetlock Constructors Ltd., 231,957; Thompson Ahern and Company Ltd., 58,417; Thompson Lightstone and Co. Ltd., 125,000; City of Thunder Bay, 51,443; Thunder Bay Harbor, 197,173; Thunder Bay Hydro, 76,341; Timbersmith Log Construction Ltd., 310,450; Trane Canada, 73,284; Tri-Graphic, 64,748; Triathlon Vehicle Leasing, 47,385; Turf Drain Inc., 281,709; Twin Offset, 50,986; Uma Resource Engineering,

47,900; Vickers and Benson Advertising Ltd., 4,151,933; Walter Kuch and John Stevenson, 48,770; Wang Canada Ltd., 51,223; J. and G. Warden Petroleum Ltd., 85,786; Wismer's Electric Ltd., 160,734; Xerox Canada Inc., 69,578; Accounts under \$44,000—11,148,452.

Payments to Other Ministries (\$8,370,603):

Attorney General, 445,658; Culture and Communications, 264,023; Financial Institutions, 114,139; Government Services, 4,347,769; Housing, 50,273; Industry, Trade and Technology, 2,468,425; Management Board, 188,980; Municipal Affairs, 75,120; Transportation, 401,992; Accounts under \$44,000—14,224.

Less: Recoveries from Other Ministries (\$449,959):

Government Services, 150,261; Industry, Trade and Technology, 50,506; Transportation, 240,008; Accounts under \$44,000—9,184.

Grants, Subsidies, etc. (\$110,877,363): Community Initiative Grants (\$1,821,000): City of Hamilton, 1,100,000; City of Sudbury, 721,000.

Cleary International Centre (\$3,500,000): City of Windsor, 3,500,000.

Canada/Ontario Tourism Development Agreement (\$1,216,325):

Economic Planning Group of Canada, 134,477; Marshall Macklin Monaghan Ltd., 190,160; The Metropolitan Treasurer Economic Development Division, 120,000; Resorts Ontario, 120,000; Tourism Ontario Inc., 351,840; Accounts under \$109,000—299,848.

Less: Recoveries from Other Ministries (\$1,216,325): Treasury and Economics, 1,216,325.

Community Waterfront Development (\$1,759,006):

City of Cornwall, 250,000; Town of Keewatin, 113,360; Town of Kincardine, 304,285; Town of Smiths Falls, 158,666; Town of Thornbury, 448,327; City of Timmins, 200,000; Accounts under \$109,000-284,368.

Eastern Ontario Tourism Grant Program (\$523,818): Town of Mattawa, 349,500; Accounts under \$109,000—174,318.

Expo '98 Corporation (\$200,000): Expo '98 Bid Corp., 200,000.

Experience Program (\$965,753): Accounts under \$109,000-965,753.

Less: Recoveries from Other Ministries (\$965,753): Management Board, 965,753.

Environmental Youth Corps (\$408,525): Accounts under \$109,000—408,525.

Less: Recoveries from Other Ministries (\$408,525): Environment, 408,525.

Financial Assistance for Special Sports Activities and Fitness (\$1,632,584): City of Cornwall, 250,000; Ontario Physical and Health Education Association, 300,000; University of Ottawa, 230,084; Participaction Ontario, 175,000; City of Scarborough, 250,000; Accounts under \$109,000-427,500.

- Hospitality Plus Training Program (\$830,000): Canadore College of Applied Arts, 830,000.
- London Convention Centre (\$3,500,000): City of London, 3,500,000.
- Municipal Recreation Program (\$5,601,801): Northern Development and Mines, 137,543; Accounts under \$109,000—5,464,258.
- Northern Ontario Regional Development Program (\$38,632): Accounts under \$109,000—38,632.
- Less: Recoveries from Other Ministries (\$38,632): Accounts under \$109,000—38,632.
- Non Profit Camps (\$14,335): Accounts under \$109,000—14,335.
- Ontario Place Corporation (\$13,019,078): Ontario Place Corporation, 13,019,078.
- Ontario Sports Centre (\$4,860,422): Ontario Sports Centre, 4,860,422.
- Ottawa Congress Centre (\$893,700): Ottawa Congress Centre, 893,700.
- Ontario Trillium Foundation (\$17,000,000): Ontario Trillium Foundation, 17,000,000.

## Provincial Sports Organizations (\$8,515,154):

Canoe Ontario, 249,447; Field Hockey Ontario, 203,324; Hockey Development Centre of Ontario, 488,401; Ontario 5 Pin Bowlers Assoc., 181,855; Ontario Amateur Basketball Assoc., 262,655; Ontario Amateur Football Assoc., 120,261; Ontario Amateur Wrestling Assoc., 203,036; Ontario Badminton Assoc., 138,682; Ontario Cycling Assoc., 128,989; Ontario Equestrian Foundation, 216,911; Ontario Figure Skating Assoc., 276,969; Ontario Gymnastic Federation, 413,064; Ontario Lacrosse Assoc., 160,886; Ontario Rowing Assoc., 158,764; Ontario Rugby Union, 111,716; Ontario Sailing Assoc., 297,734; Ontario Ski Council, 829,094; Ontario Soccer Assoc., 296,356; Ontario Synchronized Swimming Assoc., 133,592; Ontario Tennis Assoc., 240,525; Ontario Track and Field Assoc., 327,009; Ontario Volleyball Assoc., 205,687; Squash Ontario, 111,418; Swim Ontario, 557,145; Accounts under \$109,000-2,201,634.

#### Recreation Capital Grants (\$25,837,800):

Abitibi Golf Club, 200,000; Village of Ailsa Craig, 158,334; Town of Ancaster, 800,000; Townships of Anson, Hindon and Minden, 143,520; City of Brampton, 226,816; Town of Caledon, 173,831; Cat Lake First Nation, 150,000; Cataraqui Region Conservation Authority, 146,141; Township of Charlottenburgh, 110,000; City of Chatham, 600,000; The Chicopee Ski Club, 122,400; Chippewas of Georgina Island, 146,667; Township of Cumberland, 230,747; Township of East Wawanosh, 117,666; Elliot Lake Golf and Country Club, 172,294; Township of Field, 110,750; Galt Curling Club, 200,000; Town of Geraldton, 120,125; City of Gloucester, 112,946; Township of Golden, 346,600; City of Hamilton, 285,250; Village of Havelock, 140,000; City of Kitchener, 228,333; Village of Madoc, 185,000; City of Mississauga, 378,899; Mohawk Council of Akwesasne, 392,500; Moose Factory First Nation, 526,000; City of Nepean, 700,000; Town of Niagara-on-the-Lake, 166,666; Township of Nipigon, 1,199,838; City of North Bay, 187,100; Town of Orangeville, 136,667; Township of Osgoode, 125,000; Ottawa Gymnastics Centre,

514,000; Ottawa Y.M.-Y.W.C.A., 200,000; Township of Raglan, 243,000; Town of Richmond Hill, 240,700; Riverside Minor Baseball Club, 130,000; Royal Canadian Legion Kanata Branch, 250,000; Royal Canadian Legion—Orleans, 236,632; Y.M.C.A.—St. Catharines, 1,000,000; Township of East St. Joseph, 115,500; City of St. Thomas, 500,000; City of Stoney Creek, 337,357; City of Stratford, 729,666; City of Sudbury, 235,298; City of Thunder Bay, 475,000; City of Timmins, 188,500; City of Toronto, 141,536; Township of Uxbridge, 252,876; City of Waterloo, 1,000,000; West Bay First Nation, 499,655; Township of West Carleton, 109,750; City of Windsor, 278,117; Wunnumin Lake First Nation, 150,000; Accounts under \$109,000—8,970,123.

### Recreation Development Grants (\$7,727,975):

Hockey Development Centre of Ontario, 141,609; International Conference on Physical Activity and Health, 135,000; Ontario 5 Pin Bowlers Assoc., 151,742; Ontario Federation of School Athletics, 206,191; Ontario Lacrosse Assoc., 111,000; Ontario Ski Council, 226,815; Participaction Ontario, 150,000; Softball Ontario, 121,939; Swim Ontario, 206,500; Accounts under \$109,000-6,277,179.

Recreation Research Grants (\$192,075): Accounts under \$109,000—192,075.

Regional Tourism Associations (\$2,790,219):

Algoma Kinniwabi Travel Assoc., 145,000; Central Ontario Travel Assoc., 145,000; Eastern Ontario Travel Assoc., 145,000; James Bay Frontier, 145,000; Metro Toronto Convention and Visitors Assoc., 180,000; Metro Toronto Convention Centre, 145,000; Niagara and Mid-Western Ontario Travel Assoc., 145,000; North of Superior Travel Assoc., 145,000; Ontario Tourism Educational Council, 190,000; Ontario's Near North, 145,000; Ontario's Sunset Country Travel Assoc., 145,000; Rainbow Country Travel Assoc., 145,000; Southwestern Ontario Travel Assoc., 145,000; Accounts under \$109,000—825,219.

- St. Clair Parkway Commission (\$806,913): St. Clair Parkway Commission, 806,913.
- St. Lawrence Parks Commission (\$21,327): Accounts under \$109,000-21,327.

Sports and Fitness Safety Grants (\$493,561): Ontario Sports Centre, 249,159; Accounts under \$109,000-244,402.

Thunder Bay Ski Jumps (\$4,235,600): Thunder Bay Ski Jump Assoc., 4,235,600.

Tourism Redevelopment Incentive Program (\$4,850,995): Eastern Ontario Development Corp., 1,764,167; Northern Ontario Development Corp., 1,574,817; Ontario Development Corp., 1,512,011.

- World Nordic Games (\$250,000): Thunder Bay Ski Jumps Ltd., 250,000.
- Youth Focus Initiative (\$210,000): Parks and Recreation Federation, 210,000.
- Less: Recoveries from Other Ministries (\$210,000): Solicitor General, 210,000.

Loans and Investments (\$4,487,061):

Eastern Ontario Loans and Investments (\$1,013,445): Eastern Ontario Development Corporation, 1,013,445.

#### Northern Ontario Loans and Investments (\$3,473,616): Northern Ontario Development Corporation, 3,473,616.

Total Other Payments	
----------------------	--

Statutory (\$41,557)

## Minister's Salary (\$31,749)

Hon. Peter North	April 1, 1991 to March 31, 1992	31,749
------------------	---------------------------------	--------

### Parliamentary Assistant's Salary (\$9,808)

D. Waters	9,808
-----------	-------

### **Summary of Expenditure**

Total Expenditure, Ministry of Tourism and Recreation		\$215,244,008
Statutory		215,202,451 41,557
Other Payments	167,967,780	
Travelling Expenses	1,673,167	
Employee Benefits	6,875,372	
Salaries and Wages	38,686,132	
Voted		

# MINISTRY OF TRANSPORTATION

Hon. Gilles Pouliot, Minister Hon. Ed Philip, Minister

## **DETAILS OF EXPENDITURE**

Voted

#### Salaries and Wages (\$416,107,039)

Temporary Help Services (\$1,368,974):

Kelly Temporary Services, 82,172; Management Board, 112,054; Manpower Services Ltd., 149,593; Marberg and Associates Ltd., 50,050; North York Personnel, 149,289; Olsten of Kingston, 286,859; Pinstripe Personnel, 126,864; Placement Plus, 189,267; Accounts under \$44,000—222,826.

#### Employee Benefits (\$87,008,240)

- Payments for: Canada Pension Plan, 6,416,234; Group Life Insurance, 851,311; Long Term Income Protection, 3,757,850; Employer Health Tax, 8,147,935; Supplementary Health and Hospital Plan, 3,758,110; Dental Plan, 3,113,381; Public Service Pension Fund, 27,940,899; Unfunded Liability— Public Service Pension Fund, 9,997,730; Unemployment Insurance, 11,471,531.
- Other Benefits: Maternity Leave Allowances, 595,639; Attendance Gratuities, 2,346,740; Severance Pay, 2,449,604; Death Benefits, 73,244; Voluntary Exit Options, 147,643.
- Workers' Compensation Board, 6,005,075.
- Less: Recoveries from Other Ministries (\$64,686): Accounts under \$44,000—64,686.

#### Travelling Expenses (\$18,539,207)

- Hon. G. Pouliot, 2,404; Hon. E. Philip, 409; P. Jacobsen, 23,591; M. Kelch, 8,141; G. Bisson, 1,359;
  W.J. Abbott, 12,825; R. Adams, 9,140; F.M. Adams, 11,361; W.G. Adams, 8,282; E.J. Aide, 11,865; K. Ali, 8,253; J.J. Archer, 9,858; E.J. Armstrong, 8,542; R.D. Armstrong, 11,669; D.H. Arnold, 9,606; L.L. Arsenault, 8,311; P.S. Askie, 11,423; R.H. Avery, 20,156;
- M. Bailey, 23,993; B. Bakht, 8,830; J.C. Bales, 9,705; W.S. Baliski, 12,323; K.R. Bannerman, 14,411;
  C.A. Barber, 8,139; D.K. Barkley, 8,919; D.G. Barnard, 12,309; D.F. Barnes, 9,824; G.H. Bates, 9,453; P.E. Beaucage, 12,367; W.C. Beavis, 10,191; G.E. Bellisle, 12,248; W.J. Benton, 9,821;
  G.L. Berry, 11,631; V.A. Bertolo, 8,518; H. Bertrand, 11,849; W.A. Bhatti, 13,504; Z.P. Biernaski, 8,143; J.R. Billing, 16,486; R.N. Black, 13,971; W.D. Blackmore, 9,428; W.J. Blommaert, 8,962;
  H.G. Boehm, 8,521; M.J. Boertien, 9,215; D.C. Boland, 8,774; T.J. Bonaparte, 15,751; D.T. Bonnah, 8,264; M.S. Boomhour, 12,350; T.J. Booth, 8,693; E.S. Botting, 11,388; M.A. Boucher, 9,804; R.S. Boulanger, 10,803; D.R. Boyd, 9,007; L.C. Boyd, 10,021; R.K. Braithwaite, 9,608; J.P. Branscombe, 9,382; W.C. Brinen, 8,636; L.S. Brisson, 9,621; C.A. Brown, 20,306; R.C. Brown, 11,464; P.R. Bryar, 10,942; J.M. Bucci, 17,656; F.S. Buchanan, 8,552; G.A. Buck, 9,095; G.K. Buckenham, 13,700; C.A. Budgell, 10,105; D.A. Budgeon, 16,046; J.M. Bullen, 10,052; J.J. Burdett, 9,591; R.M. Butzer, 8,439;
- D.W. Calder, 8,371; D.J. Caldwell, 17,395; W.C. Caldwell, 11,699; D.E. Cameron, 14,358; A.R. Campbell, 9,638; D.F. Card, 12,456; N.J. Card, 14,441; C.W. Carl, 8,326; B.W. Carlyle, 10,873; B.N. Carruthers, 9,551; G.H. Carson, 8,343; K.C. Carter, 8,659; E.D. Cassidy, 11,314; W.G. Cassidy, 13,288; I.R. Chadwick, 14,078; L.W. Chartrand, 9,017; A.K. Chenier, 12,078; B.J.

Chiasson, 8,325; R.P. Chikoski, 10,444; M.A. Churchill, 8,882; D.W. Clark, 10,938; M.W. Clark, 9,603; F.C. Climo, 9,094; A.R. Clinton, 13,916; N.R. Close, 10,569; D.M. Clouthier, 11,869; O.M. Colavincenzo, 13,435; F.C. Cole, 10,750; D.B. Collom, 8,400; G.G. Cook, 8,969; R.W. Cook, 9,083; P.N. Cooke, 8,283; W.R. Cooke, 9,035; D.W. Cooper, 11,304; R.W. Cosby, 18,460; B.P. Cote, 13,926; J.A. Cote, 12,513; R.D. Couse, 17,496; J.B. Covey, 10,480; J.A. Cox, 9,456; M.W. Craig, 10,163; D.R. Crawford, 12,456; C.K. Cross, 13,370; M.J. Culhane, 8,027; S.W. Cunningham, 8,155; D.R. Curtis, 9,812; H. Cyr, 9,263;

- M.J. D'Orsay, 9,713; L.N. Dafoe, 8,041; J.E. Daigneault, 11,966; D.A. Daneff, 23,289; J.S. Darnforth, 10,536; B.R. Davidson, 13,258; K.R. Davidson, 13,546; W.G. Davidson, 12,452; E.M. Davis, 22,429; E.H. De Jong, 8,755; C.M. Dean, 8,610; A.B. Del Rosario, 10,191; R.D. Denison, 11,250; Y. Desjardins, 11,320; M.H. Desjardins, 13,749; A. Dewitt, 10,302; E.G. Dickson, 13,200; R.D. Dillabough, 9,162; J.R. Dixon, 9,565; W.G. Doherty, 9,237; K.A. Donay, 8,014; T. Doran, 9,511; P.A. Dorie, 10,697; D.C. Drinkwalter, 8,426; J. Drope, 8,084; E.G. Druery, 21,613; S.M. Drury, 9,333; G.J. Dudgeon, 12,648; P. Dudka, 11,682; D.W. Duke, 23,663;
- G.W. Eamon, 8,342; R.H. Edwards, 13,124; R.J. Edwards, 10,958; L.J. Ellerker, 9,451; C.P. Ellis, 17,932; M.C. English, 18,331; M.R. Ernesaks, 15,185; J.R. Ervine, 9,473; P.J. Evans, 11,739;
- G.M. Fair, 8,468; J.H. Fawcett, 18,785; R.W. Faykes, 27,994; A.J. Fediw, 8,018; T.A. Ferguson, 14,095; R.M. Finner, 10,679; W.E. Fischer, 9,334; D.P. Flegel, 20,843; G.J. Fletcher, 8,679; G. Fontaine, 14,373; M.G. Forbes, 9,764; T.J. Ford, 9,270; G.T. Forde, 9,968; D.B. Freeman, 9,595; J.E. Freeman, 8,591; J.M. Freeman, 15,513; M.J. Fulford, 9,848; R.M. Fulton, 11,822; S.P. Furrow, 11,567;
- W.R. Gadd, 17,554; D.I. Galloway, 9,084; J.W. Galloway, 8,329; W.J. Garrett, 8,846; T.J. Gaudon, 9,062; R. Gauthier, 17,032; D.M. Gauthier, 10,908; G. Gera, 20,762; M. Gibbens, 9,493; D.G. Gibbons, 8,112; G.A. Gibson, 10,170; P.S. Gibson, 9,234; R.A. Gibson, 13,453; N.H. Gilbert, 16,532; D.J. Gillis, 9,521; P.C. Ginn, 24,719; J.R. Girard, 11,014; D.B. Glass, 11,404; J.E. Gleason, 8,689; N. Godard, 12,608; A.J. Golding, 9,403; G.R. Gombola, 14,663; E.M. Graham, 8,552; J.E. Graham, 15,228; D.V. Green, 9,466; W.W. Green, 8,355; G.E. Greene, 12,103; M.P. Greenwood, 18,073; W.H. Greer, 14,956; G.E. Gregory, 12,396; S.R. Grills, 11,453; K. Groskopf, 11,730; D.G. Guibord, 8,124; D.H. Guilfoyle, 8,144; R.A. Gunn, 8,367; D.W. Guscott, 14,043;
- J.P. Hacquoil, 9,014; J.J. Hajek, 9,698; G.G. Haldane, 8,629; R.E. Hammond, 12,429; D.S. Hanes, 8,252; P.N. Harasemchuk, 23,256; M.D. Harmelink, 15,662; W.C. Harper, 10,206; D.E. Harrington, 23,716; G.A. Headley, 9,289; E.A. Heilimo, 10,494; Y.D. Henry, 15,030; D.W. Hertz, 10,042; G. Heti, 17,410; E.M. Hickey, 8,409; R.C. Hill, 8,778; M.F. Hillman, 8,538; E.G. Hogg, 20,166; C.R. Hood, 8,276; W.G. Hooke, 9,773; J.W. Hope, 10,642; J.A. Houlahan, 8,479; R.W. Howe, 9,645; W.L. Hrehorsky, 8,267; R.T. Hue, 10,895; W.R. Hurley, 9,015; D.W. Hutton, 8,549; P.L. Hyde, 19,740;

M. lampietro, 8,908; J.D. Isaac, 10,373;

- L.A. Jackson, 10,354; J.M. Jamieson, 10,959; A.T. Jardine, 10,832; D.A. Jarvis, 13,253; A.J. Jeanveau, 10,623; R.R. Jelly, 12,244; K.E. Johnson, 10,852; W.F. Johnson, 11,274; G. Johnston, 18,417; J.D. Johnston, 20,075; K.F. Jonasson, 22,094; P.F. Judson, 12,706; T.H. Julian, 8,351; T.M. Julian, 12,730; D.S. Juneja, 12,268;
- W.H. Kaniecki, 8,153; B.H. Karel, 10,838; S. Kasbary, 11,611; C. Kaskavaltzis, 13,336; Z.L. Katona, 10,524; T.J. Kazmierowski, 9,641; R.J. Keech, 8,852; E.W. Keen, 8,291; A.G. Kelly, 12,355; M.L. Kelly, 21,690; G.J. Kennepohl, 9,731; J.T. Kernaghan, 10,098; C.G. Kidd, 13,282; A.L. Killian, 12,117; G.M. Kleban, 11,604; R.Z. Klodnicki, 10,064; W.M. Kmet, 9,398; B.G. Knight, 12,064; F.L. Kolodinski, 16,847; D. Koolhaas, 11,200; R.E. Krieg, 9,462; R.J. Krisciunas, 12,468; V. Kyllonen, 13,767;

248

- C.J. Lacombe, 11,864; D.D. Lambe, 9,733; L. Lambert, 27,425; B.C. Lane, 10,538; R.C. Lane, 11,142;
  I. Lang, 10,059; R.J. Larman, 8,280; R.O. Laukkanen, 9,766; R. Lauricella, 9,513; A.R. Lavin, 9,260; A. Lavoie, 8,935; G.G. Leach, 12,755; D.A. Leckie, 8,931; J.D. Lee, 8,192; S.M. Lee, 9,461;
  R.N. Lefevre, 10,880; J.J. Lemire, 14,398; D. Levanto, 8,459; D.C. Levere, 8,131; C. Lilienthal, 9,662; D.L. Locke, 11,568; H.R. Lodwick, 8,133; G.W. Logue, 20,875; D.V. Loney, 9,392; C.E. Louiseize, 9,297; G. Low, 20,376; H. Lucius, 11,562; K.B. Ludlow, 11,959; G. Luyt, 13,907; D.F. Lynch, 8,777;
- A.W. MacArthur, 11,027; M.K. MacCuaig, 12,496; M.J. MacMaster, 9,555; L.C. MacNeil, 8,856; S.J. Maijala, 10,543; S. Maki, 30,690; M.R. Maltais, 13,855; P. Mangione, 10,025; M.J. Mann, 24,115; D.G. Manning, 14,665; R.J. Mantha, 17,401; N.H. Mathon, 16,565; R.L. Matte, 13,876; M.F. Matthews, 9,242; W.J. Matyczuk, 8,468; D. Mawhinney, 13,052; M.K. Mayer, 16,876; D.J. McAsh, 12,077; E.J. McCabe, 8,266; J. McCammon, 9,666; G.K. McDermid, 9,024; S.M. McInnis, 10,786; P.S. McIsaac, 10,752; D.G. McKay, 9,742; M.H. McKay, 17,767; M.M. McKinlay, 12,133; R.J. McLean, 13,192; M.R. McNaughton, 9,686; G.J. McNeil, 11,065; W.H. McShane, 9,395; E.P. Merkley, 13,875; W.W. Mersereau, 23,452; P. Mills, 9,354; T.H. Mills, 11,754; D.J. Miln, 11,662; W.J. Moffatt, 11,134; T.D. Montgomery, 11,980; E.S. Moon, 17,581; K.E. Moore, 8,594; R.P. Moore, 9,068; H. Morel, 9,217; D.G. Morin, 9,063; D.A. Morris, 11,481; B.G. Morton, 9,137; A.A. Motiejunas, 9,143; D.M. Mullen, 8,099; D. Munford, 10,248; R.R. Munro, 9,122; G.J. Munroe, 18,314; A.D. Murphy, 13,587; M.M. Muscat, 14,380; C.K. Mylvaganam, 8,938;
- I.G. Neil, 14,964; M.J. Neilson, 8,957; I.M. Nethercot, 13,701; D.W. New, 8,400; G.E. Norman, 19,249; R.P. Northwood, 9,307; T. Nuttall, 20,843;
- H.W. O'Brien, 16,861; M.A. O'Malley, 16,527; P.G. O'Shaughnessy, 10,080; R.B. Oddson, 10,694; B.L. Oden, 8,384; J.D. Oliver, 9,716; M.J. Oliver, 14,237; T. Olner, 12,924; W. Oostenbrug, 12,184; J.H. Orr, 14,395; P.M. Otway, 10,593;
- D.A. Paquette, 8,523; G.J. Paquette, 14,039; D. Parise, 13,025; R.W. Parisee, 23,929; F.A. Patterson, 13,049; D.C. Pearson, 11,742; T.A. Pearson, 8,740; T.W. Pepper, 12,895; C.G. Perry, 10,692; R.M. Peters, 10,783; J.K. Petrak, 11,627; M.D. Plant, 13,867; T.H. Pocock, 24,077; F.D. Poirier, 9,725; B.A. Porter, 12,140; J.V. Proietti, 9,363; R. Puccini, 14,026; P.E. Pyne, 11,955;
- J.D. Quinn, 12,365; I.J. Quirk, 8,047;
- S.C.J. Radbone, 13,028; P.A. Rajnauth, 8,960; O.E. Ramakko, 9,222; M.D. Rasetti, 12,333; J.S. Rea, 12,808; M.J. Reddick, 12,491; F.L. Reynolds, 13,265; M.M. Rhodes, 16,667; L.P.J. Richard, 15,410; D.W. Richards, 13,970; J.L. Richardson, 14,474; W.G. Richardson, 11,242; B.G. Ridley, 10,280; V.E. Roach, 12,953; C.A. Rogers, 8,228; J.A. Rogerson, 10,236; C.L. Romppai, 13,041; K.P. Rosenberg, 9,906; J.P. Ross, 18,518; A.I. Rudnicky, 8,414; K.R. Russell, 9,091; C. Rust, 9,079; G.P. Ryan, 13,078; L.M. Ryan, 9,827;
- D. St. Louis, 12,242; P.E. Salerno, 8,593; J.N. Salvatori, 11,376; G. Samis, 13,669; D.R. Savage, 9,232; D. Savard, 9,730; R.F. Schmid, 11,034; D.L. Schram, 11,444; R.J. Scott, 8,213; B.W. Sedgwick, 12,491; T.W. Sefton, 8,212; B.A. Settee, 13,744; W.T. Sharbot, 8,844; B.D. Sharpe, 9,366; D.W. Shaver, 9,275; J.D. Shaw, 10,355; M.J. Sheedy, 9,328; H.A. Sheppard, 16,499; R.D. Shillinglaw, 10,750; E.R. Skelcher, 11,181; N.S. Skrtic, 9,471; B.E. Smith, 10,747; J.D. Smith, 22,087; R.R. Smith, 9,105; J.A. Soock, 8,338; D.E. Sovereign, 11,631; A.J. Sparks, 14,552; B.J. Speedie, 8,284; T.B. Spratt, 8,908; J.E. Sprenkle, 27,045; J.R. Stacey, 9,509; R.D. Staniforth, 17,422; J.D. Steele, 10,614; M.B. Steele, 11,075; W.R. Stephenson, 19,001; K.M. Stewart, 10,092; D.H. Stinson, 12,854; S.A. Stoddard, 11,509; D.B. Stone, 8,970; T.A. Stone, 8,014; G.A. Straatman, 8,046; J.W. Stringer, 17,785; S.A. Struger, 8,764; R.S. Sutch, 12,479; S.O. Sweezey, 12,489; S.V. Sweezey, 9,783; H. Szumowski, 9,670;
- D.P. Taillefer, 12,769; L. Tay, 14,806; R. Taylor, 11,605; J.E. Taylor, 8,516; J.F. Taylor, 10,999; R.A. Taylor, 8,894; R.D. Taylor, 19,335; D.C. Teddy, 12,073; E.G. Tennant, 8,573; C.F. Thibeault, 13,747; T.A. Thomaes, 9,379; A.R. Thompson, 11,429; L.E. Thompson, 8,501; M.C. Thompson,

9,653; K.H. Tosberg, 22,805; C.L. Tracey, 13,241; P.E. Truchon, 9,580; G.L. Trudel, 30,052; J.C. Trudel, 9,645; A.C. Truman, 9,321; D.N. Tryon, 11,099; W.W. Tucker, 10,806; T.J. Tuinstra, 10,887; D.S. Turner, 8,032;

- J.A. Vaclavek, 10,201; D.M. Vail, 10,067; F. Valela, 9,741; R. Van Veen, 14,233; J.R. Vanderlip, 13,000; W.C. Vanness, 9,493; M. Vasavithasan, 8,403; P. Vecchio, 9,639; C.M. Vervoort, 8,323;
  E.M. Viikeri, 11,754; H.C. Villneff, 12,911; J.C. Vincent, 13,135; A. Virani, 11,130; K. Vollans, 9,456;
- D.E. Walker, 8,679; J.K. Wang, 10,785; G.E. Ward, 9,534; O.N. Warnock, 9,421; M.L. Warren, 8,272;
  P.A. Waterman, 16,060; C.G. Watson, 13,356; D.A. Webb, 9,034; W.C. Wenstrom, 9,711; C. Wesley, 10,971; J.B. West, 8,223; P.B. White, 10,777; D.R. Whitesell, 10,331; W.H. Wilcox, 8,775;
  R.J. Willett, 10,003; A.M. Willie, 8,290; G.K. Wilson, 10,559; G.A. Wiman, 12,659; W.D. Winkworth, 10,066; J.F. Wolff, 14,988; M.E. Wolkowicz, 11,484; W.E. Wright, 8,721; J.H. Wyborn, 11,607;
- R.J. Young, 8,551; S.W. Young, 8,581;
- E.V. Zelinski, 14,232; N.E. Zohorsky, 8,009;

Accounts under \$8,000-12,274,119.

#### Other Payments (\$2,216,417,052)

Materials, Supplies, etc. (\$416,960,075):

- A. and L. Equipment, 49,367; A-One Filter and Supply, 45,131; Abitibi-Price Inc., 84,149; Claude Abraham Trucking, 50,330; Abrams Towing and Storage, 133,854; Abso Blue Prints Ltd., 108,342; Ace Auto Leasing Ltd., 128,576; Acklands Ltd., 261,288; Acme Signs (Ontario) Inc., 185,750; Acrow (Canada) Ltd., 2,732,502; Acton Welding and Stamping Co. Ltd., 65,244; Addco Mfg. Co., 72,465; ADI Ltd., 63,240; Advance Construction Equipment Ltd., 57,351; AHS/Canlab, 46,482; Ainley and Associates Ltd., 390,182; Ainley Graham and Associates Ltd., 574,713; Air Creebec Inc., 56,942; Akzo Salt Ltd., 5,901,925; A.W. Alcock, 55,711; Allen Alcock and Charles Wyder, 57,476; Algoma Central Railway, 54,132; Algonguin College of Applied Arts and Technology, 798,661; All Point Cabling Inc., 141,623; G.H. Allan, 61,893; Allseating Corp., 69,516; Alpha Door Systems Ltd., 66,945; Alpine Graphic Productions Ltd., 62,233: Altec Industries Ltd., 323,877; Altruck Transportation Services, 121,350; Alumi Bunk Corp., 560,607; Amsco Cast Products Inc., 126,414; Anachemia Solvents Ltd., 82,133; Anchor Textiles, 91,749; And Son Contracting and Gravel Enterprises Inc., 54,716; Andersen Consulting, 359,134; J.R. Anderson, 226,678; Anderson Advertising, 49,374; R.V. Anderson Associates Ltd., 638,007; Andrews Agrichemical, 59,615; Annan and Bird, 110,888; Antares Electronics Inc., 105,002; Apple Canada Inc., 192,200; Arctic Northern Transportation, 79,441; Armtec Inc., 303,521; Ashlin Computer Corp., 219,887; Ashton-Potter Ltd., 45,780; Ashwarren International Inc., 507,096; Asphalt Engineering Co. Ltd., 100,224; Associates Paving Co. Ltd., 75,923; Atcost Soil Drilling Inc., 78,832; Atkinson Tremblay and Assoc. Inc., 89,615; Atkinson's Service Garage (Dorion) Ltd., 172,636; Atlantic Industries Canada Ltd., 65,083; Auto-Trol Technology Canada Ltd., 368,166;
- B. and C. Haulage, 71,972; B. and M. Engineering Ltd., 88,397; B. and M. Utility Contractors, 86,962; Baka Communications Inc., 101,998; Bakor Inc., 324,516; Bangs Brothers Ltd., 44,967; Barber-Ellis Fine Papers, 44,357; H. Barker, 73,962; Ray Barker, 111,833; J.D. Barnes Ltd., 502,144; Barwick Service, 108,497; BAS Engineering Consultants, 129,550; Basic Machining Ltd., 44,782; Bay Blasting, 44,165; K.J. Beamish Construction Co. Ltd., 227,010; Frank Bean, 54,478; Bearskin Lake Air Service Ltd., 52,085; Bearskin Lake Band, 73,363; Brian Beauchamp, 68,295; Donald Beauchamp, 58,922; Beauparlant Trucking Ltd., 108,511; Beaver Foods Ltd., 61,913; Beaver Road Builders Ltd., 106,644; Beckett Enterprises, 132,056; Bell and Howell Ltd., 142,081; Bell Canada, 4,699,337; Claude Bellaire, 74,911; Ben Bruinsma and Sons, 79,985; John Bennett, 174,586; Bennett and Norgrove Ltd., 237,624; Berdan Paving Ltd., 57,112; Romeo Bernard, 46,732; Bestway Truck Centre.

250

721,229; O. Bettschen Construction Ltd., 147,088; Biloski Contractors Ltd., 91,370; Ken Bissonette, 57,870; P.A. Blackburn Ltd., 160,176; Blackhall and Co. Ltd., 115,951; Blackstone Equipment Ltd., 57,866; Blackwood Hodge Equipment Ltd., 906,438; E. and W. Blane Trucking and Excavating Ltd., 147,195; Roger Boadway Ent. Ltd., 210,382; M. and G. Bois, 44,110; Bolton Steel Tube Co. Ltd., 122,043; David Boothby, 85,453; Borden Boothby Co. Ltd., 66.443; C. Bot Construction (Sudbury) Ltd., 141.688; Bot Construction Canada Ltd., 53,984; Boyes Explosives Ltd., 57,305; W.D. Bradford, 50,203; Bradwick Paving Ltd., 51,506; Brantford Landscaping and Sodding Ltd., 88,019; Brantford Township Hydro, 117,512; A.J. Braun Manufacturing Ltd., 125,477; Bravo Cement Contracting Inc., 86,120; Bre-Haul Trucking, 71,507; Jack Brezinski, 119,171; Brick and Co., 259,876; Bridgecon Construction Ltd., 458,442; Brink's Canada Ltd., 61,778; Brinkmann Instruments Canada Itd., 60,410; Brookdale Treeland Nurseries Ltd., 44,433; Dale Brooks, 98,162; H.J. Brooks Contracting Ltd., 770,262; John Brooks Co. Ltd., 45,763; Brooks Transport, 58,802; Brousseau Contracting Ltd., 278,913; David Brown Construction Ltd., 75,118; Don Brown Trucking, 79,751; Rick Brown Trucking, 47,394; H.E. Brown Supply Co. Ltd., 110,568; Natalie Scott Browne, 180,451; Bruell Contracting Ltd., 55,861; Sid Bruinsma Excavating, 85,266; Bruman Leasing Ltd., 153,031; Bruno's Contracting Ltd., 116,256; Buchanan Forest Products Ltd., 71,467; Murray Buckwalt, 52,484; Bucyrus Blades of Canada Ltd., 178,965; R.A. Budic and Assoc., 61,418; Bulk-Store Structures Ltd., 1,229,715; Burke's Service, 103,810; J. Burkholder, 59,638; Mike Bush Construction, 47,898; William Bushell, 65,061; Businessland Canada, 100,462;

C.B. Non-Destructive Testing Ltd., 64,271; C.D. Crupi and Sons Ltd., 339,386; C. and D. Systems, 114,919; C.M. Inc., 81,750; Cad/Cam Centres International Inc., 56,376; C.P. Express and Transport, 113,336; Calcomp Canada Inc., 58,003; B.R. Calderwood, 75,936; N. Calderwood, 111,393; Caledon Fence Ltd., 46,320; Camaro Enterprises, 261,667; Cambrian Ford Sales, 106,787; Doug Cameron, 60,553; C.R.L. Campbell Bros. Construction Ltd., 91,110; Campbell Ford Sales Ltd., 57,756; Camroy Construction Ltd., 254,203; Canada Culvert and Metal Products Ltd., 55,493; Canada Market Research Ltd., 56,850; Canada Post Corp., 3,566,710; Canadian Corporate News, 46,930; Canadian Council of Motor Transport Administrators, 85,162; Canadian Institute of Guided Ground Transport, 50,615; Canadian National Railways, 885,810; Canadian Pacific Ltd., 545,827; Canadian Printing Co. Ltd., 119,660; Canadian Salt Co. Ltd., 11,628,624; Canadian Scale Co. Ltd., 904,287; Canadian Shipbuilding Engineering Ltd., 24,702,543; Canadian Standards Assoc., 85,094; Canadian Tire Acceptance Ltd., 100,682; Canadian Urban Transit Assoc., 127,598; Canfor-Weldwood Distribution Ltd., 119,567; Cansult Engineering Ltd., 119,122; Cantel Inc., 89,882; Capital Paving Inc., 183,036; Cardon Communications Inc., 53,891; Carleton University, 70,096; Carlson Contracting, 202,261; Carlyle Contracting, 47,809; Cartier Construction Inc., 324,619; Robert Case Construction, 126,508; Case Power and Equipment, 212,215; T. Casey and Sons, 58,629; Cashway Building Centres, 107,027; D. Casselman and Son Ltd., 85,955; Cassel's Brock and Blackwell, 235,719; Castrol Canada Inc., 163,323; Caswell Concrete Products, 134,380; Cecconi Eppstadt Simone Inc., 50,091; Cellnet Canada, 112,973; Centennial College, 121,274; D. Chabot, 59,674; Chamney Equipment Rental, 121,268; Champion Road Machinery Ltd., 939,963; Gordon Chapman, 180,911; Chartwell I.R.M. Inc., 134,231; Frank Chisholm, 83,085; City Press Inc., 55,290; Clara Industrial Services Ltd., 51,741; Jim Clarida and Sons, 61,784; Classique Transit Inc., 50,000; Clayton Brown Construction, 52,612; Clemmer Industries Ltd., 281,242; Cliftondale Construction Co. Ltd., 117,303; Clintar Groundskeeping Services, 68,481; Clivus Multrum Inc., 106,959; R.G.T. Clouthier Construction Ltd., 186,384; Cloutier Trucking, 61,304; Cochrane-Dunlop Industrial Products, 56,356; Cognos Inc., 49,440; Hugh Cole Construction, 71,242; Cole Business Furniture, 69,894; Cole Sherman, 2,967,861; Dale Coleman Construction Ltd., 231,614; Leon Collins Trucking Ltd., 183,523; Commercial Spring and Tool Co. Ltd., 104,099; Community Well Drilling, 167,015; Compugen Systems Ltd., 1,707,658; Computer Aid Accessories, 131,626; Computer Assist R. Swanson Assoc. Inc., 105,570; Computerland, 89,204; Concord Tree Farm Ltd., 143,437; William Conley, 56,053; Connon Nurseries Ltd., 50,994; Construction Control Ltd., 121,659; Consumer Gas Co., 51,902; Fred J. Cook Construction, 56,181; Cooper Lighting, 86,575; Coopers and Lybrand Consulting Group, 412,420; Corbett and Young Inc., 91,747; Core Rentals Ltd., 130,170; Corhe Group Inc., 257,124; Corporate Software, 48,280;

Corrweb Litho Inc., 98,855; P. Cosco, 75,200; L. Coughlin, 65,076; Country Store and Lodge, 46,459; Courtesy Chevrolet Oldsmobile Ltd., 70,999; B. Cox, 70,886; Jeff Cox, 86,295; Cox Construction Ltd., 249,640; Crain-Drummond Inc., 48,045; Crea-Mac Contracting (1980) Ltd., 54,629; Bill Creed Grading Ltd., 64,347; W.M. Creed, 64,983; Crowntek Business Centres Inc., 4,901,428; Cruickshank Construction Ltd., 182,476; Culligan Water Conditioning, 70,654; Cumming Cockburn Ltd., 495,083; Cummins Ontario Inc., 256,192; Currie Truck Centre, 308,308;

- D. and D. Contracting, 89,990; Dale Intermediaries Ltd., 3,320,347; Dames and Moore Canada, 426,408; Data Business Forms, 224,696; Data List, 153,072; Dave's Trucking and Contracting, 127,313; W. Day Construction Ltd., 57,545; John Deere Ltd., 101,426; Delcan Corp., 6,561,529; J.B. Deley, 82,781; Delmar Contracting, 267,228; Deloitte and Touche, 210,531; Denjon Construction Ltd., 556,740; Ivan Denning and Sons Enterprises Ltd., 104,370; Joan Denning and Son Enterprises Ltd., 199,552; Dennis Consultants Ltd., 308,670; Marcel Deon, 53,143; H.J. Derouard, 45,162; Ray Derouard Trucking, 116,881; Diamond Stonebridge Contracting, 323,597; Dibblee Construction Ltd., 186,646; James Dick Construction Ltd., 44,156; Dickey-John Canada, 79,883; Digital Equipment of Canada Ltd., 581,627; V. Dillon, 60,170; M.M. Dillon Ltd., 3,850,500; Dingwall Ford Sales Ltd., 53,750; Dionex Canada Ltd., 50,718; Ditmars Enterprises Ltd., 80,160; R.M. Dobson Roof and Road Services, 84,468; Dolnet Computer Management Inc., 153,568; Dominion Blueline Inc., 95,224; Dominion Motors (Thunder Bay-1984) Ltd., 387,692; Dominion Soil Investigation Inc., 551,971; Domtar Fine Papers, 97,314; Domtar Inc., 280,051; Domtrec Ltd., 58,230; Donegan's Haulage, 51,688; C. Doney Construction, 201,225; Harvey Dool, 52,198; Doug's Auto Repair, 57,320; Doughty Aggregates, 222,230; Douglas Lincoln Mercury Sales Ltd., 341,285; D. and S. Downham Equipment Ltd., 64,359; DRC Consultants Inc., 201,918; Drummond McCall Inc., 74,091; Dudman Construction (1980) Ltd., 112,633; Dudman Trucking Ltd., 94,115; Dufferin Construction Co., 254,528; G.C. Duke Equipment Ltd., 118,019; D.M. Dumphy Backhoe Service, 48,654; Duncan Contracting Ltd., 59,152; Dunn Paving Ltd., 67,935; Dunning Paving Ltd., 53,220; Dupont Canada Inc., 123,905; Lucien Dupuis Contracting, 54,529; Dunross Suchay and Associates Ltd., 72,600; Dynapatch Co. Ltd., 325.305:
  - Don Eadie Construction Ltd., 44,848; Eastern Engineering Group, 49,919; Eastgate Ford Sales and Service Co., 1,260,583; Ecological Services for Planning Ltd., 50,857; Ecologistics Ltd., 49,934; Econolite Canada Inc., 103,396; Ed's Landscaping (Kenora) Ltd., 86,293; E.B. Eddy Forest Products Ltd., 83,992; Editcomm Inc., 69,891; Brian Edwards, 78,600; C.J. Edwards and Son Ltd., 104,463; Edwards Ford Sales (Kingston) Ltd., 104,613; Electrical Utilities Safety Association of Ontario, 88,792; Electro-Sonic Inc., 47,494; Electronic Integrated Systems Inc., 137,259; D.F. Elliott Consulting Engineers Ltd., 246,496; P.G. Elliott Sales and Service Ltd., 125,046; Elnic Contracting Inc., 178,740; Emergi-Lite Landmark, 209,511; John Emery Geotechnical Engineering Ltd., 53,236; R.D. Emlyn Construction, 84,600; Entré Computer Centre, 298,022; Enviro Print, 279,436; Environmental Systems Canada Ltd., 135,135; Equipment Sales and Service (1968) Ltd., 232,042; Ericsson G.E. Mobile Communications Canada Ltd., 133,688; Ernies Electro Com, 46,004; Ernst and Young Case Technologies, 211,189; Esso Petroleum Canada, 1,474,497; Ethier Sand and Gravel Ltd., 227,724; Evans Contracting Ltd., 126,300;
  - F-P Electronics, 78,595; GARY FALCONER Transport Ltd., 71,238; Falcon Communications Ltd., 66,031; Fasson Canada Inc., 162,170; Fenco Engineers Inc., 4,009,814; Ferguson Sand and Gravel Ltd., 158,779; Ferpac Paving Inc., 70,825; Fibramulch, 60,033; Gerald Finlay Construction Ltd., 114,893; First Forms Inc., 117,717; Fisher Scientific Ltd., 76,501; Neil Flegg Cartage, 200,799; Fletcher's Welding, 57,311; Flex-O-Lite Ltd., 920,925; Flow Kleen Technology Ltd., 67,899; Flynn McNeil Raheb and Associates Ltd., 52,399; Fort Garry Industries Ltd., 53,132; Fort Hope Indian Band Co-op Inc., 97,959; Fort Ignition Ltd., 63,527; Fortran Traffic Systems Ltd., 81,984; Foster Pontiac Buick Ltd., 128,017; N. and R. Fournier Trucking Ltd., 115,247; Fowler Construction Co. Ltd., 466,917; E. Franzese, 62,505; S. Franzese Trucking Ltd., 316,461; Freedom Rentals, 50,000; Frink Canada, 2,223,497;

Frontenac Aggregate Construction, 125,576; Harvey Fulford, 46,875; Louis Fulop, 106,585; B.R. Fulton Construction Ltd., 86,216;

- G.L. Contracting, 74,641; G.C. Data Inc., 53,561; G.J.W. Graphic, 65,902; Pierre Gagne Contracting Ltd., 45,684; D.H. Galbraith Ltd., 57,258; Gamble Bus and Construction Co. Ltd., 1,130,578; Gamsby and Mannerow Ltd., 258,887; Ganner Transportation. 51.046: Gartner Lee Associates Ltd., 184,975; Gateway Pumps Ltd., 55,608; Gateway Well Drilling Co. Ltd., 201,775; Gazzola Paving Ltd., 103,851; Dale Gemmill, 46,247; Geneg Inc., 92,033; General Chemical Canada Ltd., 1,326,298; Geo Canada, 163,511; Georgian College of Applied Arts and Technology, 186,892; Geosury Inc., 65,879; German and Milne, 162,236; Gerrie Electric Wholesale Ltd., 84,884; Gesmec Inc. Consulting Engineers, 212,090; Get Info, 67,542; Giffels Associates Ltd., 3.814,316: Bernt Gilbertson Enterprises Ltd., 1.595,661: Allyme Gliddon, 50,581; Global Upholstery Co. Inc., 102,031; Go Transit, 100,230; Omer Godmaire Exc. Ltd., 46,863; Golden Bay Sportswear Ltd., 60,065; Golder Associates Ltd., 649,819; M.H. Gonyou, 44,411; Goodyear Canada Inc., 851,261; Gore and Storrie Ltd., 79,954; Gormley Aggregates Ltd., 137,616; Graco Canada Inc., 167,001; Grand and Toy Ltd., 130,469; Grant Paving and Material Ltd., 324,571; Graydex Ottawa Inc., 53,041; Great Lakes Power Ltd., 103,224; Great North Builders Supplies Ltd., 55,964; Greatario Industrial Storage Systems, 90,409; Greer Galloway and Associates Ltd., 1,006,754; Greer Galloway Group Inc., 501,728; Gregg and Edens Ltd., 364,866; Grexton Construction Ltd., 59,479; C. and G. Groulx Contracting, 54,964; Guild Electric Ltd., 301,149; Guillevin International Inc., 102,519;
- Hacquoil Construction Ltd., 208,738; Halo of Canada Lighting Inc., 85,455; Hamilton Street Railways, 278,840; Hamker Trucking, 47,790; F.C. Hammond Well Drilling Ltd., 84,191; Hanna Bros. Ltd., 70,253; Paul Hanson Construction, 122,206; Hard Rock Paving Co. Ltd., 92,136; Hardware Unlimited, 51,489; R.S. Hardy Road Builders (Eastern) Ltd., 292,305; Harman and Ron Trucking, 49,247; Harnden and King Construction Ltd., 474,539; J. Harrison, 51,965; John R. Harrison Haulage, 60,111; G. Hart and Sons Well Drilling Ltd., 280,577; J. Hartviksen, 61,933; Hatch Associates Ltd., 863,426; Haughton Graphics Ltd., 225,511; Cecil Hawkins Haulage, 63,269; Willard Hayes, 73,364; E.D. Hazelwood, 58,519; Hearst Central Garage Co. Ltd., 67,757; Bob Hendricksen Construction Ltd., 90,039; Highland Communication Systems, 59,138; Highland Ford Sales Ltd., 308,484; Highway Products International Inc., 241,836; David K. Hill and Co., 94,489; George O. Hill Supply Ltd., 88,500; Hillsdale Haulage Ltd., 68,798; John Hodgert, 48,799; Rodney Hogan, 50,857; Holiday Inn, 61,171; Holophane Canada Inc., 635,714; Holt Culvert and Metal Products Ltd., 275,160; Hoskin Scientific Ltd., 215,288; C.D. Howe Central Ltd., 74,246; Howe Richardson Inc., 207,136; Tom Huggard, 52,059; I.L. Hughes, 68,041; Ivor Hulmes, 68,649; Hultons Construction, 53,098; Humber College of Applied Arts and Technology, 274,932; Huron Construction Co. Ltd., 241,532; Husky Oil Marketing Co., 58,914; Hutchinson Smiley Ltd., 168,426; Allan H. Hutchison Contracting Ltd., 210,783;
- I.P. and Associates Ltd., 49,000; IBF Canada International Business Forms, 81,299; IBI Group, 1,791,116; IBIS Products Ltd., 2,225,805; IBM Canada Ltd., 6,863,440; IDEA Courier Inc., 101,058; Impact Business Forms, 222,734; Imperial Oil Ltd., 110,504; Industrial Diesel Products Inc., 80,308; Inmac Inc., 66,433; Innovative Building Products Inc., 62,882; Integrated Real Time Solutions, 85,200; Intelogic Trace Canada Inc., 188,375; Inter-City Papers Ltd., 201,809; Intercity Ford Sales Ltd., 61,243; Integraph Canada Ltd., 100,685; International Road Dynamics Inc., 457,091; Interpaving Ltd., 54,069; Mark O. Irwin, 78,981;
- J. and S. Construction, 83,566; J-Aar Excavating Ltd., 109,140; Jackal Trades Inc., 241,131; G. Jacksic, 60,607; Charles Jean, 117,261; Jeffrey Roofing, 60,595; F.E. Johnston Drilling Co. Ltd., 63,735; O. Jones, 122,522; M.L. Judson, 283,237; T.D. Judson, 71,844; J.W. and Son Ltd., 189,435;
- K.M. Video and Security, 52,047; K. and S. Service Centre, 129,620; Kam Aggregates Ltd., 164,414; Kam Motors Ltd., 129,041; C. Kargus, 46,556; E. Karockai, 53,866; Keller Sales and Service (Kingston) Ltd., 56,880; Keeziss Man Corp., 52,544; Ernest Keller, 44,018; Kelner

Airways Ltd., 476,570; Kenabeek Contractor Ltd., 51,908; R. Keown Haulage, 47,713; Kepner Tregoe, 49,926; J.A.C. Kernohan Construction Ltd., 58,195; Kimball Systems, 1,089,742; Kimberly Clark of Canada, 80,761; E.C. King Contracting, 165,006; King Paving and Materials Ltd., 188,747; King Truck Centre, 49,039; Kingston Kenworth, 55,870; The Knoll Group, 45,184; Kitchener-Wilmot Hydro, 46,179; Knox Martin Kretch Ltd., 106,624; Koch Materials Co., 74,666; Kodak Canada Inc., 356,320; Koivu Enterprises, 137,236; M. Koostachin and Sons (1976) Ltd., 52,012; Koski R. Trucking, 59,833; Kostuch Engineering Ltd., 51,677; W. Kramp, 63,864; Kresin Engineering and Planning Ltd., 261,362; Krown Rust Control Center, 49,757; Kupper Contracting Ltd., 233,649;

- L-Aqui-Control Inc., 123,480; Labelcraft Products Ltd., 48,914; M.J. Labelle Co. Ltd., 563,888; K.T. Lacarte Construction Ltd., 635,552; Lafrentz Road Services Ltd., 208,531; Laidlaw Environmental Services, 44,886; Laidlaw Waste Systems Ltd., 139,842; Lakeway Truck Centre Ltd., 475,084; Paul Lamb, 51,486; Lambert Trucking, 134,475; Lancaster Business Forms Canada Ltd., 66,100; Joe Lance, 49,547; Landmark Builders Ltd., 128,889; R. Landry, 91,973; Martin G. Lautaoja Construction Ltd., 230,069; Lauzon Landscaping Ltd., 51,397; Michael Lavallee, 121,954; Noel Lavoie, 45,500; K.J. Law, 131,200; Lawson Lundel Lawson and Mcintosh in Trust, 191,658; D.S. Lea Associates Ltd., 1,860,047; Lecol Co. Ltd., 174,565; Leica Canada Inc., 204,383; Lely Agricultural Implements, 100,673; H.R. Lemke Construction, 70,246; Leroux and Freres Engineering Ltd., 169,919; Leroy Construction, 338,312; Letco Ltd., 70,047; Darcy Leveille, 126,447; David Leveille, 73,395; P.A. Leveque, 63,518; Sid Lewis Motor Sales Ltd., 713,202; Liftow Ltd., 51,246; C. Lindquist, 113,056; Don Lipsit Trucking, 100,532; Lloyd Contracting Collingwood, 119,804; London Machinery Inc., 992,151; Armindo Lopes, 57,218; R.J. Lougheed Trucking Ltd., 125,845; Lovas and Patterson Inc., 71,315;
- M. and L. Testing Equipment Co. Ltd., 81,599; M. and P. Trucking 726075 Ontario Ltd., 56,041; D. MacGowan, 56,028; Monty MacIntyre, 254,022; MacKlaim Construction Ltd., 114,395; Magnetawan Crushing Ltd., 289,862; Melone's Soil Samples Co. Ltd., 56,178; Manitoulin Transportation, 52,046; Maple Structures Ltd., 250,878; Maray Construction Ltd., 63,150; Marcom Computer Services Ltd., 105,696; Marine Consultants and Designers Canada Ltd., 90,790; Markham Hydro Electric Commission, 71,711; Markham Trailers Ltd., 44,204; Marmac Ltd., 74,571; Marsh Engineering Ltd., 1,956,240; Marshall Macklin Monaghan Ltd., 4,449,095; Garry C. Martin Ltd., 47,630; Merle D. Martin, 81,015; Robert M. Martin, 77,326; Martin and Sons Enterprises, 47,917; Martin-Stewart Contracting Ltd., 55,814; Martinway Contracting Inc., 202,635; R. Maslach Communications Ltd., 110,024; Maslack Supply Ltd., 57,295; Robert Mason, 45,807; G. Mason Construction, 111,503; Master Soil Investigations Ltd., 279,830; Matt-Ben Corp., 181,843; L.W. Matthews Equipment Ltd., 128,214; McAsphalt Industries Ltd., 956,119; W.M. McCarthy Ltd., 54,073; McCleave International, 1,839,812; McClymont and Rak Engineers Inc., 123,127; McCormick Rankin and Associates Ltd., 6,886,335; McElhanney Geosurveys Ltd., 83,987; H.J. McFarland Construction Co. Ltd., 76,432; Wilf McKee, 78,434; McKeil Marine Ltd., 59,650; McKendry Quarries Ltd., 384,071; McKerlie-Millen (Ontario) Inc., 54,717; Merv McKinnon Construction, 64,326; R.A. McLaren, 61,258; McLaren Brothers Construction Ltd., 57,157; McLaren Morris and Todd Lithographers Ltd., 167,354; McLean Paving KL Ltd., 79,911; R. McLeod, 129,831; McMaster University, 79,047; L. McMillen, 56,864; McNeely Engineering and Structures Ltd., 377,014; Media Buying Services Ltd., 2,046,248; G.B. Meiler Excavating Ltd., 100,884; Merlex Engineering Ltd., 117,151; Methe and Son Co. Ltd., 49,368; Mica Management Resources, 59,003; E. Michaelis, 80,034; Michelin, 53,776; Micro Rentals, 52,192; Micro Age Computer Stores, 71,279; Harry Miller Construction, 221,077; Miller Paving Ltd., 1,015,915; Millers Garage (Owen Sound) Ltd., 59,095; Milner Graphics, 270,489; Ministries: Attorney General, 897,574; Correctional Services, 1,938,290; Government Services, 21,112,828; Management Board, 198,007; Municipal Affairs, 162,047; Natural Resources, 469,884; Premier's Office, 98,844; Transportation, 83,945; Mississauga Hydro Electric Commission, 91,086; Mister Sealer Corp., 76,429; Mitchell Pound and Braddock Ltd., 494,662; Mohawk College of Applied Arts and Technology, 71,666; Mohawk Data Science Canada Ltd., 1,915,053; J. Moloy, 46,810; Monteith Ingram Graphics, 60,292; Moore Business Form, 98,801; Moose Band, 103,557; Mac Morris, 63,430; Morrison Hershfield Ltd., 2,482,119; R. Morrow, 137,851; Morsettes

- Welding, 103,355; Motorola Ltd., 410,287; Mulder Construction, 659,309; Michael Mulrooney, 108,368; Multisystems Consultants, 66,721; Hugh Munro Construction, 217,780; James Murray Construction Ltd., 328,655; Murrays Haulage, 74,953; Muskoka Auto Parts Ltd., 60,851; Cecil Mussel, 60,985; Gary Mussel, 81,189; Mutch Better Service Ltd., 59,992; Mutch Contracting, 178,663; Mutual Development Agencies, 229,760;
- NDE Service Group, 74,512; N.W.D. Diesel Power Ltd., 100,402; Nakogee Service, 107,550; National Capital Commission, 77,038; National Rubber Co., 84,220; National Slag Ltd., 2,858,476; Nedco, 200,389; Nedow Construction, 56,512; Daryl Neill, 51,324; Nelson Aggregate Co., 93,898; J. Neniska, 103,643; Networking North, 85,993; New York State Thruway Authority, 243,190; Newmarket Truck Centre, 182,946; Niagara Crack Sealing, 110,343; Niagara Paint and Chemical Co. Ltd., 2,037,950; R. Nicholson Construction Ltd., 53,232; Nicholson Petroleum (Ontario) Inc., 166,114; H. and R. Noble Construction Ltd., 105,692; Nobleton Farm Service Ltd., 92,896; Nor Building Enterprises Ltd., 174,968; Norcast Corp., 133,059; Noriohn Contracting Ltd., 132,492; North Bay Chrysler Ltd., 45,852; North Frontenac Telephone Co. Ltd., 62,683; North Land Enterprises, 191,040; North Line Canada Ltd., 186,055; North West Co. Inc., 163,403; Northern Communications Ltd., 44,623; Northern Engineering and Supply Co. Ltd., 53,714; Northern Telephone Ltd., 178,233; Northern Wood Preservers Inc., 117,115; Northland Bitulithic Ltd., 522,838; Northland Engineering Ltd., 814,608; Northland Petroleum Ltd., 271,565; Northtown Ford Sales, 51,753; Northwest Petroleum Equipment Ltd., 240,999; Novax Industries Corp., 655,645; Nu Salt Corp., 1,769,724; Joseph Nychuk Trucking Ltd., 160,764;
- Harry O'Brien, 81,613; Oak Supply Inc., 123,345; Oliver Mangione McCalla and Assoc., 146,992; Ontario Bus Industries Inc., 550,250; Ontario Hydro, 3,005,108; Ontario North Engineering Corp., 218,243; Ontario Northland, 435,303; Ontario Plymouth Chrysler Ltd., 56,644; Ontario Safety League, 70,281; Ontario Urban Transit Association, 285,330; Oracle Corp. Canada Inc., 61,423; Oseco Inc., 77,054; Ottawa Kenworth Ltd., 77,452; Ottawa Truck Centre, 70,766; Owen Sound Transportation Co. Ltd., 1,546,662; Albert Ozinga Cartage Ltd., 52,163;
- P. Palo, 65.869; Fred Palson Contracting Ltd., 51.946; Panetta Chev-Olds Ltd., 51,679; Paragon Engineering Ltd., 152,149; C.C. Parker Consultants Ltd., 2,328,818; Parkridge Computer Systems Inc., 48,438; Jouko A. Parvianen and Associates, 62,750; Janota Patrick Engineering Consultants, 121,811; Scott Patterson, 58,690; Pawlech Excavating, 73,196; PBK Engineering Ltd., 118,072; PC Etcetera Inc., 46,750; Pearl and Russell Ltd., 47,745; C.H. Pearson and Son Excavating and Haulage Ltd., 73,016; Peat Marwick Consulting Group, 195,868; Peat Marwick Stevenson and Kellogg, 219,686; Pecarski Paving Ltd., 133,123; Helmer Pedersen Construction, 285,947; I.B. Pedersen Ltd., 51,796; Pedlar and Leith Trucking, 184,579; Penetrader Corp., 50,393; People Development Ltd., 97,555; People Tech Change, 55,720; Peto-MacCallum Ltd., 47,970; Petro Canada, 6,281,767; Petwin Industries Ltd., 56,934; Philips Planning and Engineering Ltd., 830,805; Harold Phillips Trucking, 90,631; Phonetix Corp., 119,215; G. Pietsch, 44,255; E. Pilgrim, 56,693; Pinewood Aggregates Ltd., 52,351; Pinkerton Construction, 67,461; Pioneer Construction Inc., 241,778; Pitney Bowes, 178,716; Pitney Bowes Postage By Phone, 500,500; Planmac Consultants Ltd., 84,109; Pol-E-Mar Inc., 221,080; Bruce Poland, 63,016; Polaroid Canada Inc., 3,057,444; Polefab Inc., 208,034; A.T. Polgar Associates, 54,879; Polytarp Products, 62,979; C.C. Poulin Equipment Ltd., 131,578; Gaston H. Poulin Contractor Ltd., 61,180; Poulin Fencing Co. Ltd., 54,396; Powco Steel Products, 229,310; Powell (Richmond Hill) Contracting, 541,331; Precision Joint (1991) Inc., 123,940; Preston's Haulage, 90,008; J.D. Prevost, 48,465; Pri-Tec International Inc., 144,148; Price Waterhouse, 325,631; Print 637 Inc., 73,005; The Printing Corp., 159,309; The Printing House Ltd., 198,328; Arnold Prior, 168,120; Fred E. Prior and Sons, 184,973; The Proctor and Redfern Group, 3,605,304; Professional Computer Products Inc., 137,745; Project Planning Ltd., 132,383; J.R. Provost, 51,673; Mike Prpich, 56,820; PSH Management Services, 44,954; Public Works Canada, 752,233; N.A. Puckalo, 127,400; Purolator Courier Ltd., 384,689; Purple Knights Development Inc., 113,066; E. Pyhtila, 150,135; Pyrotech Asphalt Equipment, 245,925;

- QMS Canada Inc., 114,919; Quality Contractors, 80,000; Quantum Inspection and Testing Ltd., 65,963; Queens University, 124,788;
- R. and R. Trucking Numberstone Ltd., 84,375;
- R. and W. Maintenance Ltd., 72,184; R.S.R. Inc., 55,670; R.W. Electric, 143,777; Rad Consultant Services, 104,961; Rainone Construction Ltd., 82,991; Ram Forest Products Inc., 256,736; Ramada 400/401, 99,094; Ramar Contractor Inc., 480,416; E. Rasinaho, 131,966; Raymond Steel Ltd., 74,277; Receiver General for Canada, 817,148; Reed Stenhouse Ltd., 616,711; Reff Inc., 853,329; Regional Car Sales Ltd., 110,534; W. Reichert, 52,956; F.J. Reinders and Associates Canada Ltd., 81,563; Jim Rennison Well Drilling Ltd., 143,332; Syl Resmer, 49,950; W.S. Resmer, 90,263; Respack Consulting Services Inc., 55,253; Rocco Ricci Trucking, 104,370; J.L. Richards and Associates Ltd., 297,995; Rejean Richer, 61,927; Rick's Haulage, 257,914; Yves Rivest, 54,696; N.S. Rivington Cartage Ltd., 76,445; Road Dust Elimination and Control Inc., 51,312; Road Savers Ontario Ltd., 103,336; Roadware Corp., 108,560; J.A. Robbins Construction Co. Ltd., 149,639; Roberts Haulage Ltd., 204,553; Ellwood Robinson Ltd., 981,598; Hald W. Robinson Haulage, 78,803; Robinson Haulage, 258,760; Rocherfort Aggregate Supplies Ltd., 452,151; T.E. Rody Ltd., 77,364; Ron Robinson Ltd., 99.037; Rondar Inc., 125.441; B.M. Ross and Associates Ltd., 201.835; Rowan Williams Davies and Irwin Inc., 46,538; Reginald Roy, 90,789; Royal Moving and Storage Ltd., 85,507; Royel Paving Ltd., 486,815; Transportation Association of Canada, 59,009; Ruddy Electric Wholesale Co. Ltd., 62,934; Rumble Pontiac Buick Gmc Inc., 110,016; Russell Trucking, 72,387; Ryerson Polytechnical Institute, 51,613;
- S. and D. Equipment Rental Ltd., 45,888; Joe Sabourin, 54,196; R. Sabourin Haulage, 54,078; Safety Supply Canada Ltd., 130,863; Safety-Kleen Oil Services, 123,226; Sahanatien Haulage, 54,912; Sainthill Uniforms Ltd., 63,143; Sandwell Inc., 543,788; Sandy Lake Community Development Services Ltd., 69,976; Morris Sanftenberg, 100,452; M. Santorelli, 56,177; Sartell Instrumentation Ltd., 186,730; Sauble Concrete Ltd., 52,660; E. Saunders, 113,491; E. Savela and Son Contracting Inc., 181,285; Savin Canada Inc., 520,812; Scaletta Sand and Gravel Ltd., 76,068; Gord Scarlett Construction Ltd., 62,200; William L. Sears and Associates Ltd., 272,805; E. and E. Seegmiller Ltd., 176,336; Seeley and Arnill Aggregates Ltd., 47,528; Seneca College of Applied Arts and Technology, 55,597; Sentinel Pole and Traffic Equipment Ltd., 73,109; Nick Serduletz Construction Co. Ltd., 131,795; ServIS, 45,945; D. Severin Construction Ltd., 246,177; Ray Sexsmith, 107,324; T. and K. Sharp, 46,828; Shell Canada Products Ltd., 5,525,674; Sheridan Equipment Ltd., 48,423; B. and F. Shier, 430,419; Shortall's Sand and Gravel Ltd., 52,745; Siemens Electric Ltd., 156,840; Sifto Canada Inc., 17,620,038; J.S. Sigfusson and Sons Ltd., 98,129; Signalisation, 60,065; Simpson and Osborne Surveying Inc., 53,122; H.A. Singbeil, 65,914; Sintra Inc., 48,450; Site Investigation Services Ltd., 73,609; J. Skipper, 84,656; Skyline Airport Tower Hotel, 57,333; Keith Smith Contracting Ltd., 69,732; Smiths Construction Amprior Ltd., 73,302; SMS Canada, 59,977; SMW Advertising Ltd., 72,759; Societe Quebecoise Des Transports, 119,236; Solar Data Services, 175,335; Sorcon Construction and Equipment Rental, 50,552; Southam Paragon Graphics, 99,603; Speare Seeds, 67,036; Speedy Auto Glass, 52,902; Spina's Steel Workers Co. Ltd., 1.078,331; SRS Industries Inc., 446,921; Stacey Electric Co. Ltd., 383,097; Standard Aggregates, 83,585; Standard Auto Glass, 171,330; Standard Paving Co., 188,281; G. Steele Haulage, 241,572; Stephens and Rankin Inc., 118,445; Russell H. Stewart, 190,844; William H. Stewart Trucking, 100,956; G.H. Stewart Construction Inc., 90,317; Gordon Stewart Trucking, 193,032; Stinson Equipment Ltd., 156,936; Stivrins Construction Ltd., 122,532; George Stockfish Ford Sales Ltd., 131,203; Storburn Construction Ltd., 95,678; Strand Industries Ltd., 60,946; Strata Engineering Corp., 742,429; Stratsys Management Inc., 233,770; Stratton Equipment Sales and Service Ltd., 80,367; Suburban Landscaping, 50,603; Suit-Kote Corp., 134,000; Summer Beaver Band, 335,966; G. Summerfeldt Contracting Ltd., 50,908; Summers' Logging and Tree Service Ltd., 66,385; Sunoco Inc., 161,506; Super City Truck Centre Ltd., 97,265; Superior Propane Inc., 74,865; H. Sutcliffe Ltd., 577,737; James Symes Paving and Materials, 52,748;

256

- Tacel Ltd., 74,869; G. Tackberry and Sons Contracting Co. Ltd., 44,507; TCG Materials Ltd., 310.917: Teck Northern Roads Ltd., 57,158; Telecompute Business Centre, 60,396; Telecompute Integrated Systems Inc., 61,359; Telefix Canada Inc., 46,872; Terraspec Geotechnical Eng., 314,043; Texcan Cables Ltd., 332,201; B. Thomas Bulldozing Inc., 80,565; Harvey B. Thompson, 92,314; Thunder Bay Communications, 46,291; Todgham and Case Associates Inc., 45,530; Paul Tokiwa Queen's Council in Trust, 181,092; Toledo Scale, 62,323; Paul Toohey, 90,261; Topping Electronics Ltd., 240,907; Toronto Harbour Commissioners, 741,883; Toronto Transit Commission, 224,370; Totten Sims Hubicki Associates (1981) Ltd., 2,710,202; Towland (London) 1970 Ltd., 236,762; Towland-Hewitson Construction Ltd., 859,864; J.C. Trailers and Equipment Ltd., 301,538; Trans Canada Pipelines, 826,709; Transmode Consultants Inc., 49,386; Transport Canada, 57,209; Transportation Economics and Management System Inc., 86,400; Donat Tremblay, 144,930; A. Tremblay Contracting Ltd., 73,152; Trenton Gravel Products Ltd., 55,923; Trepanier Armand, 45,601; Tri Town Parts and Service, 52,543; Tri-Ontario Drilling, 114,961; Triathlon Vehicle Leasing, 281,004; Trimac Consulting Services Ltd., 94,251; Trow Consulting Engineering Ltd., 335,016; Trow Geotechnical Ltd., 1,477,322; Trow Ontario Ltd., 168,505; Turner's Garage, 84,455; Twiga Consultants Ltd., 68,438; Twin-Lock Iron Works Ltd., 62,175; Tyke's Road Preservers of Stevensville, 133,633; Gerry Tysoski and Sons, 197,728; Gordon Tysoski and Son, 79,505; Tysoski and Sons Ltd., 61,952;
- Ultramar Canada Inc., 81,143; UMA Engineering Ltd., 2,716,968; Union Gas Ltd., 178,346; United Agri Products, 371,131; United System Solutions Inc., 97,437; Unitel, 63,597; Universal Logging Supplies Co. Ltd., 98,811; University of Denver, 50,000; University of Toronto, 64,699; University of Waterloo, 552,468; University of Western Ontario, 44,039; UTDC Inc., 401,209; Utility Installation Ltd., 318,924;
- Rejean Vaillancourt, 60,640; Valley Blades Ltd., 599,328; Valley Heights Mobile Ltd., 61,484; Valmont Industries Inc., 170,090; Vaughan Paving Ltd., 81,696; T.M. Veert, 64,151; Vehicle Monitor Corp., 47,049; Vermeer and Van Walleghem, 182,736; Vermeer Sales and Services Ltd., 48,273; Via Rail Canada Inc., 325,000; L.V. Vickery Ltd., 150,241; Claude Villeneuve Co. Ltd., 312,571; Virg Hotel Ltd., 49,450;
- L. Wadge, 93,656; William Wadge, 124,327; Wajax Industries Ltd., 103,962; G. Wakely Cartage Ltd., 53,246; B.P. Walker Associates Ltd., 230,952; W.V. Wallans Contracting Ltd., 217,391; Dennis Walter Trucking, 53,398; Wanson Lumber Co. (1957) Ltd., 98,145; Jack Warden, 101,910; Wardrop Engineering Consultants, 61,223; Warnock Hersey Professional Services Ltd., 71,666; J. Warren, 76,089; Warren Bitulithic Ltd., 1,751,435; Waterford Sand and Gravel Ltd., 179,223; Watermaker Inc., 100,399; Watson Bowman Acme Inc., 82,728; Jack Watson, 86,923; Waycon International Trucks Ltd., 65,479; Weinmann Electric Ltd., 116,125; Welland-Port Colborne Airport Commission, 78,790; Wellington Disposal, 200,315; Rod Wessel and Son, 94,795; West Trucking, 56,285; Westburne Electric Supply, 166,325; Western Signs and Line Painting Ltd., 103,152; White's Trucking, 338,243; Jacques Whitford Ltd., 159,920; Whitmell's, 113,257; Wilco Landscape Contractors Ltd., 79,862; Wilfred Paiement and Sons, 230,803; Theo Williems Excavation, 44,171; Donald H. Willis, 169,402; D.M. Wills Associates Ltd., 395,765; Wilson and Somerville Ltd., 160,516; Wimpey Minerals, 103,678; Winkler Filion and Wakely, 297,391; Winslow-Gerolamy Motors Ltd., 100,673; R.E. Winter Associates Ltd., 1,326,265; Winter Summer Maintenance Ltd., 83,900; John Wlad and Sons Construction Ltd., 159,140; Terry Wood Enterprises, 45,033; Wood-Land Tractor Inc., 261,890; Woodbine Truck Centre Ltd., 218,238; Work Wear Corp. of Canada Ltd., 44,368; World of Water, 83,994; World Weatherwatch, 215,869; Wraymar Construction and Rental Sales Ltd., 59,474; John Wren Construction Ltd., 107,113; Wyllie and Ufnal Consultants Ltd., 1,327,271;

Xerox Canada Ltd., 585,403;

J.K. Young Ltd., 329,605;

3M Canada Inc., 509,076;

Accounts under \$44,000-47,665,148.

Material, Supplies—Municipal Payments (\$77,690,053):

- Town of Ajax, 265,469; Town of Alexandria, 51,032; Township of Alfred, 45,000; Township of Alice and Fraser, 47,372; Town of Almonte, 467,898; Township of Atikokan, 1,658,488; Town of Aurora, 1,770,585; Town of Aylmer, 153,681;
- Village of Bancroft, 108,259; City of Barrie, 2,495,371; Village of Barry's Bay, 165,899; Town of Belle River, 122,085; City of Belleville, 371,386; Village of Belmont, 173,450; Township of Black River—Matheson, 65,198; Town of Blind River, 876,200; Town of Bradford, 1,249,981; City of Brampton, 171,100; City of Brantford, 3,339,196; City of Brockville, 355,092; City of Burlington, 210,422;
- Town of Caledon, 84,473; Town of Campbellford, 52,182; Town of Carleton Place, 47,332; Township of Chapleau, 278,435; City of Chatham, 1,283,192; Town of Clinton, 199,863; Town of Cobalt, 1,689,595; Town of Cobourg, 768,171; Town of Cochrane, 138,354; Town of Collingwood, 698,196; City of Cornwall, 281,394; Cornwall Regional Airport Commission, 46,264; Township of Cornwall, 46,562; County of Wellington, 59,576;
- Town of Dresden, 589,858; Town of Dryden, 49,624; Town of Dunnville, 579,143; Regional Municipality of Durham, 1,256,983; Town of Durham, 447,091;
- Village of Eganville, 153,351; City of Elliot Lake, 96,970; Township of Ernestown, 44,420; Town of Espanola, 134,534; City of Etobicoke, 156,184; Town of Exeter, 257,001;
- Town of Fergus, 113,702; Town of Forest, 146,544; Town of Fort Erie, 52,634; Town of Fort Frances, 131,239; Township of Front of Leeds and Lansdowne, 50,420;
- Separated Town of Gananoque, 115,047; Town of Geraldton, 195,937; Town of Goderich, 91,630; Township of Griffith and Matawatchan, 1,001,032; City of Guelph, 1,207,427;
- Town of Haileybury, 360,460; Town of Haldimand, 64,665; Town of Halton Hills, 155,605; Regional Municipality of Halton, 760,102; Regional Municipality of Hamilton—Wentworth, 447,980; Town of Hanover, 268,905; Town of Harriston, 209,538; Town of Harrow, 271,714; Town of Hawkesbury, 267,652; Town of Hearst, 620,454; Township of North Himsworth, 867,172; Township of Hornepayne, 48,086; Huronia Airport Commission, 542,416;

Town of Ingersoll, 68,104; Town of Iroquois Falls, 576,974;

- Town of Kapuskasing, 1,990,063; Town of Kenora, 974,097; Village of Killaloe Station, 259,425; Town of Kincardine, 207,525; Township of King, 66,990; City of Kingston, 277,535; Township of Kingston, 214,840; Town of Kingsville, 69,250; Town of Kirkland Lake, 194,949;
- Town of Learnington, 287,675; Town of Lindsay, 407,110; Town of Listowel, 80,964; City of London, 921,212;
- Township of Machar, 598,687; Township of Machin, 85,716; Town of Marathon, 251,609; Town of Markham, 218,620; Village of Marmora, 101,255; Township of McKellar, 248,803; Town of Meaford, 148,450; Village of Merrickville, 269,861; Regional Municipality of Metropolitan Toronto, 755,757; Township of Michipicoten, 73,209; Town of Milton, 1,732,065; City of Mississauga, 2,340,040; Town of Mount Forest, 96,426;
- Township of Nakina, 107,471; City of Nanticoke, 59,996; Town of Napanee, 298,251; Town of New Liskeard, 673,699; Town of New Tecumseth, 50,394; Town of Newcastle, 269,798; Regional Municipality of Niagara, 60,701; City of North Bay, 728,198; City of North York, 190,589;

258

- Town of Oakville, 669,428; Village of Omemee, 122,522; Town of Orangeville, 1,226,751; City of Oshawa, 75,471; City of Ottawa, 274,010; Regional Municipality of Ottawa-Carleton, 647,219; City of Owen Sound, 662,995;
- Town of Parry Sound, 150,402; Regional Municipality of Peel, 312,770; City of Pembroke, 115,731; Town of Penetanguishene, 431,428; Town of Perth, 89,951; City of Peterborough, 725,192; Town of Picton, 579,770; Township of Pittsburgh, 45,914; Town of Port Elgin, 74,364; Town of Port Hope, 482,668; Village of Port Stanley, 99,371;

Town of Renfrew, 147,330; Town of Richmond Hill, 1,780,616;

- City of St. Thomas, 155,924; City of Sarnia-Clearwater, 701,551; Saugeen Municipal Airport Commission, 680,471; City of Sault Ste. Marie, 468,530; Town of Sioux Lookout, 164,688; Township of Sioux Narrows, 115,398; Separated Town of Smiths Falls, 681,880; South Renfrew Municipal Airport Commission, 145,949; Village of South River, 76,871; Town of Southhampton, 454,358; Township of Stanhope, 69,138; Village of Stirling, 399,318; City of Stoney Creek, 238,952; City of Stratford, 793,151; Town of Strathroy, 61,599; Town of Sturgeon Falls, 573,141; Regional Municipality of Sudbury, 47,323;
- Village of Thamesville, 157,127; Town of Thornbury, 342,646; Town of Tillsonburg, 145,708; City of Timmins, 2,478,220; City of Trenton, 240,912; Village of Tweed, 63,875;

Township of Uxbridge, 505,969;

City of Vaughan, 325,046;

Town of Walkerton, 85,167; Town of Wallaceburg, 568,985; Town of Wasaga Beach, 111,329;
 Regional Municipality of Waterloo, 256,682; Waterloo-Guelph Airport Commission, 425,901;
 City of Welland, 54,409; Village of West Lorne, 158,020; Town of Whitby, 304,522; Town of Whitchurch-Stouffville, 199,840; City of Windsor, 5,372,590; City of Woodstock, 442,902;

Regional Municipality of York, 166,417;

Accounts under \$44,000-3,193,060.

#### Material, Supplies—Utilities (\$10,367,321):

Brampton Hydro Electric, 54,430; Burlington Hydro, 132,314; Centra Gas Ontario, 337,307; Cochrane P.U.C., 74,102; Consumers Gas System, 125,670; Etobicoke Hydro, 359,606; Exeter P.U.C., 45,573; Flamborough Hydro, 237,770; Gloucester Hydro, 154,066; Great Lakes Power Ltd., 56,358; Hamilton Hydro Electric, 97,894; ICG Propane Inc., 221,216; Kingston P.U.C., 158,157; Kitchener-Wilmot Hydro, 105,386; London P.U.C., 121,098; Mississauga Hydro Electric, 335,886; Nepean Hydro, 46,446; Newcastle Hydro Electric, 49,580; Niagara Falls Hydro, 74,260; North Bay Hydro Electric, 99,378; North York Hydro, 301,380; Northland Petroleum, 132,389; Oakville Hydro, 87,594; Ontario Hydro, 2,557,416; Ottawa Hydro, 103,211; Petro-Canada Inc., 127,289; Pickering Hydro, 51,455; Richmond Hill Hydro, 44,355; St. Catharines Hydro, 65,954; Scarborough P.U.C., 1,251,241; Shell Canada Products, 154,763; Stoney Creek Hydro, 55,246; Stratford P.U.C., 45,563; Superior Propane Inc., 149,301; Thorold Hydro, 190,789; Thunder Bay Hydro, 52,133; Union Gas Ltd., 159,790; Vaughan Hydro, 591,447; Welland Hydro, 61,289; Windsor P.U.C., 189,441; Accounts under \$44,000—1,108,778.

## Contracts (\$382,341,111):

Leo Alarie and Sons Ltd., 3,964,120; Armbro Materials and Construction Ltd., 34,378,058; Armitage (Ontario) Construction Co. Ltd., 481,140; George Armstrong Co. Ltd., 4,609,301;

Baltimore Development and Services Ltd., 814,875; Bannerman Contracting Ltd., 190,915; K.J. Beamish Construction Co. Ltd., 4,140,136; Beaver Construction Group Ltd., 1,517,715;

Beaver Road Builders Ltd., 98,393; Behan Construction Ltd., 429,409; Belanger Construction (1981) Inc., 3,610,207; Belor Construction Ltd., 1,388,979; Bono General Construction Ltd., 597,673; Bot Construction Canada Ltd., 38,799,803; Bre-Ex Ltd., 1,446,348; Brennan Paving and Construction Ltd., 168,424; Bridgecon Construction Ltd., 2,203,556; Bruell Contracting Ltd., 580,770; Ben Bruinsma and Sons Ltd., 174,019; Bruno's Contracting (Thunder Bay) Ltd., 6,459,635;

- Carnaro Enterprises Ltd., 3,545,860; William Campbell Contractors Ltd., 239,841; Capital Paving Inc., 654,632; Cayuga Materials and Construction Co. Ltd., 1,510,921; Circle Construction Co. Ltd., 66,237; John Clark Building, 95,606; Allan G. Cook Ltd., 7,651,491; Cornell Construction (1971) Ltd., 319,320; Cornwall Gravel Co. Ltd., 692,143; Cox Construction Ltd., 8,322,717; G.E. Crandell Construction Ltd., 3,216,819; Cruikshank Construction Ltd., 4,120,370;
- Dagmar Construction Inc., 402,284; Denjon Construction Ltd., 6,039,467; Deschenes Structures (Eastern) Inc., 77,007; Diamond Stonebridge Contracting Ltd., 1,400,624; Dibblee Construction Ltd., 6,578,357; James Dick Construction Ltd., 1,026,277; Donegan's Haulage Ltd., 146,232; Doughty Aggregates (Peterborough) Ltd., 124,503; George W. Drummond Ltd., 539,236; Dufferin Construction Co., 37,225,142; Dufresne Piling Co. (1967) Ltd., 166,196; Dunn Paving Ltd., 3,539,858;

Econo Excavating and Paving Co. Ltd., 1,517,362; Evans Contracting Ltd., 1,338,564;

- Facca Construction Co. Ltd., 1,076,265; Fermar Paving Ltd., 6,478,849; Gerald Finlay Construction Ltd., 300,915; Henry Fiset and Sons Ltd., 51,214; Folco Construction Inc., 608,302; Fowler Construction Co. Ltd., 5,771,116;
- Gazzola Paving Ltd., 1,512,808; General Chemical Canada Ltd., 422,570; Gest Network Xpertise Inc., 3,132,803; Bernt Gilbertson Enterprises Ltd., 1,805,809; Graham Bros. Construction Ltd., 995,976; J.M. Grant Contractors Ltd., 1,607,335; Grant Paving and Material Ltd., 6,928,967; Grascan Construction Ltd., 743,579; Guild Electric Ltd., 235,393;
- Hard Rock Paving Co., 10,328,528; Harnden and King Construction, 5,497,115; C.H. Heist Ltd., 5,546,383; Bob Hendricksen Construction Ltd., 1,355,601; Huntington Aggregates Ltd., 335,867; Huron Construction Co. Ltd., 4,084,502;

J-Aar Excavating Ltd., 129,339; Johnston Bros. (Bothwell) Ltd., 194,991;

- Kara Consultants Inc., 186,822; Peter Kiewit and Sons Co. Ltd., 1,666,422; Kinalea Contracting Corp., 89,268; King Paving and Materials Co., 97,560; J.F. Kitching and Son Ltd., 388,027;
- M.J. Labelle Co. Ltd., 706,699; W.D. Laflamme Ltd., 193,005; D. Lamothe Northern (1991) Ltd., 124,406; Lavis Contracting Co. Ltd., 2,064,939; Lebrun Northern Contracting Ltd., 3,632,407; Ledcor Industries Ltd., 1,444,766; Looby Construction Ltd., 2,013,627;
- MacInnes Ltd. General Contractor, 674,271; MacKlaim Construction Ltd., 1,647,265; Man-Co Construction Ltd., 2,193,070; Mardave Construction (1991) Ltd., 544,958; H.J. MacFarland Construction Co., 6,264,097; Miller Paving Ltd., 7,724,180; Mister Sealer Corp., 137,449; MSO Construction Ltd., 3,433,872; Hugh Munro Construction Ltd., 2,708,812;
- NDL Construction Ltd., 1,247,874; H. and R. Noble Construction Ltd., 179,183; Norjohn Ltd., 466,264; Northland Construction Ltd., 2,575,514;

Ontario Paving Co. Ltd., 1,358,412;

Guido Padovani Contractors Ltd., 202,583; Pave Al Ltd. and Orlan Corp., 1,798,729; Pilen Construction of Canada Ltd., 101,126; Pioneer Construction Inc., 187,770; Gaston H. Poulin Contractor Ltd., 2,461,437; Powell (Richmond Hill) Contracting Ltd., 782,626;

- George Radford Construction Ltd., 165,994; Raney Construction Ltd., 6,608,266; Roadmaster Road Construction and Sealing Ltd., 51,593; Royal Fence Ltd., 512,813; Royel Paving Ltd., 1,344,355;
- E. and E. Seegmiller Ltd., 18,237,886; Seeley and Arnill Aggregates Ltd., 68,223; Sentinel Paving and Construction Ltd., 141,473; Smiths Construction Co. Arnprior Ltd., 3,690,993; Sonterlan Construction Corp., 1,448,328; Southfork Excavating, 502,534; Steed and Evans Ltd., 5,396,683; Stephens and Rankin Inc., 2,398,401; Russell H. Stewart Construction Co. Ltd., 210,828; G. Summerfeldt Contracting Ltd., 243,956;
- TACC Construction Co. Ltd., 413,304; G. Tari Ltd., 8,948,326; Thunder Bay Harbor Improvements Ltd., 63,667; Tikal Construction Ltd., 853,219; Torbridge Construction Ltd., 1,362,435; Towland (London) 1970 Ltd., 346,187; Towland-Hewitson Construction Ltd., 7,607,984; Tyke's Road Preservers, 66,428;
- UCL Underground Construction Ltd. and Belor Construction Ltd., 73,513; Underground Services (1983) Ltd., 630,933;

Vipco Electronic Industries Inc., 442,815; VTC Industrial Coatings Ltd., 225,317;

Warren Bitulithic Ltd., 3,053,619; George Wimpey Canada Ltd., 10,663,246; Wimpey Minerals Canada, 292,348;

255328 Ontario Ltd., 804,127;

Accounts under \$44,000-419,108.

#### Other Payments (\$71,354,014):

Able Welding and Machine Ltd., 128,322; Bell Baker in Trust, 163,063; Bill N. Colvin in Trust, 95,069; Boyle and Keilty in Trust, 95,000; City of Brantford, 1,543,377; Thomas Francis Brophy, 63,500; John Joseph Cadeau, 151,067; Canadian Pacific Ltd., 807,485; Cane Canaj and Flamur, 64,102; William Lawrence Casey, 80,350; Charles Gordon Crawford-Brown, 74,300; Civil Service Co-operative Credit Society Ltd., 50,490; Maureen Clarke and Edward John Burke, 175,000; Consolidated Homes Ltd., 501,888; Elizabeth Crossan, 189,945; Township of Cumberland, 247,095; William Dawson, 228,142; Jan and Francisco Maria Degroot, 76,881; Delphinium Enterprises Ltd., 61,193; Rocco Dicarlo and Loreto Prospero in Trust, 100,000; Quain Diogardi in Trust, 591,995; Edmond Vanhaverbeke, 45,870; Paul Ekstein, 110,102; Emerald Amalgamated Inc., 94,517; Esther Mary Bull, 91,681; Francis and Francis, 46,700; G. Frangione and F. Paler, 63,000; Fred Stuart Culin, 55,000; Freeman Rivington, 50,126; Gage North Holdings, 97,035; George Thomas Hume, 50,515; George W. Drummond, 74,830; Gerard Moreau, 107,084; Glenn John Parks, 58,500; Goldberg Shinder Gardner and Kronick, 772,111; Harzena Holdings Ltd., 70,940; William Andrew Gordon Hill, 94,400; Hugh Munro Construction Ltd., 60,107; Huntington Investments Inc., 160,500; Town of Huntsville, 432,089; Husky Injection Molding Systems Ltd., 100,000; Imperial Oil Ltd., 422,583; O. and J. Investments Ltd., 4,734,548; J. Chris Ireland in Trust, 69,992; Ronald A. Javitch, 366,510; Ken Gordon Excavating Ltd., 48,400; Milford Wayne Kirk and Kathleen Ola Loshaw, 219,977; Lafarge Canada Inc., 124,900; Lalonde Chartrand Colonnier O'Connor, 94,879; Lucile Carmen, 102,465; William Ludlow Lytle, 177,850; Mahon Angus Edward, 97,006; Maple View Farms Ltd., 197,926; Marcel Brazeau, 85,300; Mary Elizabeth Houl, 67,291; Edwin Leslie McEwen, 431,500; Vance Melborne McCarthy, 74,200; McColl-Frontenac in Trust, 180,896; Allan Leslie and Almonna Laura McGrath, 172,198; M.J. McKenna and R.M. McKenna, 46,600; Michael Carmen Moloughney, 73,800; Mid North Appraisal, 47,392; Ronald Johnston Miller, 72,012; Ministry of Government Services, 39,208,259; William Leo Moloughney Jr., 135,100; Robert Franklin Moore, 174,876; Neilson Paylor Associates Ltd., 63,075; City of Nepean, 1,881,359; Northwest Jane Rutherford Realty Ltd., 58,738; Oshawa Properties Ltd., 54,286; Regional Municipality of Ottawa-Carleton, 55,487; Owl Pen Services Inc., 458,850; Antonio and Maria Paladino, 363,586; Regional

Municipality of Peel, 227,560; Prezel Construction Ltd., 155,100; Public Works Canada, 1,620,000; Ranger and Assoc. in Trust, 175,580; Romdon Uniyork Inc., 84,880; J. Ronald Houlahan I, 85,270; Saul Davidson, 60,000; Henry Savage, 129,526; Sharon Wilma McKeown, 53,408; Sibru Holdings Inc., 88,850; Robert Keith and Beverley Lynne Simpson, 131,093; Manjinder Singh Sidhu and Devinder Singh Arora, 337,024; Six Nations Council, 445,000; Soloway Wright in Trust, 214,218; Stephen Ronald Polo, 78,382; Thomas Allen Miller, 94,100; Thomas Chipman Pinckard Barrister and Solicitor, 185,796; Thomas McKenna, 64,000; Thoms and Currie, 82,983; Tombolo Holdings Inc., 1,125,299; George Edward Tull, 491,829; Valin Partners in Trust, 105,597; Vice and Hunter, 306,173; I. Waxman and Sons Ltd., 237,486; Weir and Foulds, 89,393; David John Ivor and Adele Williams, 104,444; City of Windsor, 107,176; Florian and Hedy Wollinger, 375,982; Donald W. Wood in Trust, 217,019; 168233 Canada Inc., 549,017; 287187 Ontario Limited, 56,495; 511547 Ontario Inc., 159,673; 611421 Ontario Inc., 81,050; Accounts under \$44,000—4,549,399.

### Grants, Subsidies, etc. (\$1,457,568,321):

Grants (\$1,471,203):

- Canadian Council of Motor Vehicle Administrators, 160,696; Ontario Good Roads Association, 207,049; Transportation Association of Canada, 750,845; Accounts under \$109,000-352,613.
- Toronto Area Transit Operating Authority (\$185,099,000): GO Transit, 185,099,000.
- Ontario Transportation Development Corporation (\$23,000,000): O.T.D.C., 23,000,000.

#### Subsidies—Counties (\$109,522,547):

Brant, 2,786,800; Bruce, 3,904,100; Dufferin, 1,293,000; Elgin, 6,830,900; Essex, 3,035,600;
Frontenac, 2,660,100; Grey, 5,808,000; Haliburton, 1,757,000; Hastings, 5,420,900;
Huron, 5,249,100; Kent, 3,816,500; Lambton, 3,837,800; Lanark, 3,190,700; Leeds and
Grenville, 5,538,600; Lennox and Addington, 2,567,982; Middlesex, 6,249,400;
Northumberland, 2,284,400; Oxford, 3,580,100; Perth, 2,875,000; Peterborough, 5,256,065; Prescott and Russell, 4,237,600; Prince Edward, 2,304,600; Renfrew, 3,381,600; Simcoe, 4,128,200; Stormont, Dundas and Glengarry, 7,675,700; Victoria, 4,098,300; Wellington, 5,754,500.

#### Subsidies—Township Roads, Improvement Districts (\$199,902,904):

- Adelaide, 179,300; Adjala, 327,100; Admafton, 173,800; Admaston, 292,200; Albemarle, 320,600; Aldborough, 540,000; Alfred, 501,600; Alice and Fraser, 711,100; Alnwick, 119,100; Amabel, 930,475; Amaranth, 757,300; Ameliasburgh, 249,100; Amherst Island, 1,163,800; Anderson, 180,700; Anson Hindon and Minden, 300,100; Armour, 334,200; Armstrong, 652,700; Arran, 488,900; Artemesia, 604,700; Arthur, 431,800; Ashfield, 461,700; Asphodel, 282,300; Assiginack, 222,700; Athol, 117,700; Atikokan, 317,000; Atwood, 188,700; Augusta, 517,500;
  - Bagot and Blythfield, 247,400; Bangor, Wicklow and McClure, 463,800; Barrie, 192,700; Bastard and South Burgess, 384,300; Bathurst, 517,900; Bayham, 470,200; Beckwith, 471,200; Bedford, 347,200; Belmont and Methuen, 280,300; Bentinck, 502,000; Bexley, 117,000; Biddulph, 285,200; Billings, 317,000; Black River-Matheson, 1,474,800; Blandford-Blenheim, 762,500; Blanshard, 259,800; Bonfield, 400,000; Bosanquet, 508,800; Brant, 617,700; Brantford, 670,400; Brighton, 335,200; Brock, 1,099,500; Bromley, 507,000; Brooke, 514,500; Brougham, 233,500; Bruce, 528,000; Brudenell and Lyndoch, 243,500; Burford, 490,800; Burleigh and Anstruther, 182,900;
  - Caldwell, 141,700; Caledonia, 462,800; Calvin, 120,400; Cambridge, 463,100; Camden East, 1,253,200; Caradoc, 467,600; Carden, 156,200; Carling, 231,400; Carlow, 263,200; Carnarvon, 362,100; Carrick, 673,500; Casey, 239,200; Casimir, Jennings and Appleby,

315,300; Cavan, 525,700; Chamberlain, 524,800; Chandos, 207,900; Chapleau, 141,500; Chapman, 294,600; Chapple, 464,700; Charlottenburgh, 770,100; Chatham, 708,300; Chisholm, 651,300; Christie, 540,700; Clarence, 687,100; Clarendon and Miller, 177,500; Colborne, 278,200; Colchester North, 300,467; Colchester South, 286,800; Coleman, 111,118; Collingwood, 494,500; Conmee, 279,600; Cornwall, 648,238; Cosby, Mason and Martland, 131,900; Cramahe, 475,400; Culross, 425,200; Cumberland, 1,576,000;

- Dack, 137,600; Dalton, 121,500; Darling, 219,500; Dawn, 442,500; Day and Bright Additional, 131,700; Delaware, 273,100; Delhi, 879,300; Denbigh, Abinger and Ashby, 662,400; Derby, 312,800; Dorion, 234,700; Douro, 223,300; Dover, 343,600; Downie, 280,100; Drummond, 353,400; Dummer, 258,600; Dungannon, 205,100; Dunwich, 448,200; Dymond, 521,731; Dysart Et Al, 674,263;
- East Ferris, 646,900; East Garafraxa, 341,800; East Hawkesbury, 441,700; East Luther, 313,300; East Wawanosh, 421,400; East Williams, 244,800; East York, 1,624,200; East Zorra-Tavistock, 524,700; Eastnor, 385,700; Edwardsburgh, 418,700; Egremont, 606,400; Ekfrid, 373,000; Elderslie, 530,600; Eldon, 358,600; Elizabethtown, 541,500; Eilice, 354,800; Elma, 497,200; Elzevir and Grimsthorpe, 294,500; Emily, 430,300; Emo, 454,700; Enniskillen, 637,300; Ennismore, 261,200; Eramosa, 363,800; Erin, 508,600; Ernestown, 509,164; Essa, 447,700; Euphrasia, 893,500; Evanturel, 209,400;
- Faraday, 261,500; Fauquier—Strickland, 252,000; Fenelon, 454,600; Field, 122,600; Finch, 371,600; Flos, 578,200; Foley, 197,800; Front of Leeds and Lansdowne, 258,700; Front of Yonge, 224,800; Fullarton, 431,000;
- Galway and Cavendish, 183,500; Gauthier, 346,600; Georgian Bay, 221,700; Gilles, 162,600; Glackmeyer, 429,200; Glanbrook, 437,400; Glenelg, 582,800; Goderich, 295,400; Golden, 120,200; Gordon, 112,100; Gosfield North, 276,300; Gosfield South, 224,000; Goulbourn, 672,500; Grattan, 455,000; Greenock, 439,300; Grey, 490,200; Griffith and Matawatchan, 153,800; Guelph, 138,200;
- Hagar, 308,300; Hagarty and Richards, 258,600; Haldimand, 595,400; Hallowell, 213,900; Hamilton, 769,200; Harley, 229,200; Harvey, 224,400; Harwich, 828,500; Hay, 236,200; Herschel, 232,600; Hibbert, 216,300; Hilliard, 225,700; Hillier, 176,900; Hilton, 131,000; Himsworth South, 184,500; Hinchinbrooke, 257,600; Holland, 674,300; Hope, 318,600; Hornepayne, 554,700; Horton, 438,700; Howard, 287,000; Howe Island, 316,400; Howick, 622,300; Howland, 476,200; Hudson, 262,700; Hullett, 263,400; Humphrey, 241,100; Hungerford, 753,400; Huntingdon, 348,200; Huron, 495,800;

Ignace, 234,400; Innisfil, 279,400;

Jocelyn, 146,500; Johnson, 323,000;

- Kaladar, Anglesea and Effingham, 405,400; Kearney, 230,700; Kennebec, 288,000; Kenyon, 605,100; Keppel, 427,200; Kerns, 309,900; Kincardine, 618,370; King, 826,800; Kingston, 2,148,114; Kinloss, 408,400; Kitley, 395,100;
- La Vallee, 179,400; Laird, 293,100; Lake of Bays, 603,600; Lanark, 530,200; Lancaster, 383,200; Larder Lake, 172,100; Lavant, Dalhousie and North Sherbrooke, 582,900; Lindsay, 480,500; Lobo, 517,400; Lochiel, 784,700; Logan, 271,600; London, 520,000; Longueil, 179,500; Loughborough, 343,100; Lutterworth, 172,700;
- MacDonald, Meredith and Aberdeen Additional, 241,300; Machar, 186,900; Machin, 576,000;
   Madoc, 412,700; Maidstone, 572,100; Malahide, 442,900; Malden, 203,400;
   Manitouwadge, 225,205; Manvers, 633,100; Mara, 767,200; Mariposa, 710,800; Marmora and Lake, 649,600; Maryborough, 294,900; Matilda, 600,100; Mattice—Val Cote, 199,000; Mayo, 168,700; McDougall, 497,900; McGarry, 211,800; McGillivray, 390,200;

McKellar, 188,200; McKillop, 320,100; McMurrich, 229,500; McNab, 728,200; Medonte, 732,200; Melancthon, 535,900; Mersea, 370,900; Metcalfe, 156,800; Michipicoten, 292,100; Minto, 430,800; Monmouth, 142,400; Mono, 616,000; Montague, 490,200; Monteagle, 297,400; Moonbeam, 627,600; Moore, 456,500; Moosonee, 402,900; Morley, 199,500; Mornington, 354,100; Morris, 399,000; Mosa, 411,400; Mountain, 467,100; Mulmur, 535,800; Murray, 469,100; Muskoka Lakes, 840,500;

- Nakina, 200,600; Neebing, 403,700; Nichol, 303,100; Nipigon, 423,800; Nipissing, 278,800;
   Norfolk, 1,423,400; Normanby, 669,800; North Burgess, 208,500; North Crosby, 253,000;
   North Dorchester, 407,400; North Dumfries, 357,100; North Easthope, 353,400; North Elmsley, 169,600; North Fredericksburg, 286,400; North Monaghan, 123,400; North Plantagenet, 484,600; Norwich, 765,300; Nottawasaga, 782,400;
- O'Connor, 265,200; Olden, 369,700; Oliver, 332,700; Onondaga, 235,100; Opasatika, 161,500; Ops, 415,400; Orford, 228,100; Orillia, 830,500; Oro, 682,200; Osgoode, 1,118,900; Osnabruck, 504,600; Oso, 310,900; Osprey, 606,400; Otonabee, 490,400; Oxford-on-Rideau, 391,600;
- Paipoonge, 277,600; Pakenham, 374,100; Papineau, 199,300; Peel, 464,800; Pelee, 1,111,700; Percy, 439,300; Perry, 341,700; Petawawa, 349,500; Pilkington, 311,300; Pittsburgh, 359,700; Plummer Additional, 532,100; Plympton, 530,400; Portland, 441,800; Proton, 719,100; Puslinch, 306,900;
- Radcliffe, 341,800; Raglan, 217,500; Raleigh, 403,400; Rama, 214,500; Ramsay, 612,600; Ratter and Dunnet, 349,500; Rawdon, 575,400; Rear of Leeds and Lansdowne, 287,300; Rear of Yonge and Escott, 149,100; Red Lake, 401,500; Richmond, 485,600; Rideau, 606,200; Rochester, 351,300; Rolph, Buchanan, Wylie and McKay, 148,400; Romney, 259,900; Ross, 398,000; Roxborough, 619,800; Russell, 538,900; Ryerson, 388,500;
- St. Edmunds, 185,000; St. Joseph, 606,800; St. Vincent, 362,800; Sandfield, 130,300; Sandwich South, 247,000; Sandwich West, 509,600; Sarawak, 300,900; Saugeen, 395,500; Schreiber, 111,600; Scugog, 1,086,150; Sebastopol, 118,500; Seymour, 631,400; Shedden, 344,300; Sheffield, 373,400; Sherwood, Jones and Burns, 297,200; Shuniah, 310,400; Sidney, 611,500; Smith, 452,300; Sombra, 636,500; Somerville, 180,800; Sophiasburgh, 139,000; South Algona, 202,200; South Crosby, 313,200; South Dorchester, 264,800; South Dumfries, 270,400; South Easthope, 153,700; South Elmsley, 137,600; South Gower, 178,300; South Marysburgh, 120,000; South Monaghan, 135,500; South Plantagenet, 451,000; South—West Oxford, 599,100; Southwold, 459,300; Springer, 249,300; Stafford, 205,000; Stanhope, 202,100; Stanley, 190,900; Stephen, 377,000; Storrington, 348,600; Strong, 337,300; Sullivan, 624,400; Sunnidale, 735,900; Sydenham, 564,100;
- Tarbutt and Tarbutt, 127,100; Tay, 623,500; Tehkummah, 267,400; Temagami, 120,700; The Archipelago, 185,400; The Spanish River, 686,400; Thessalon, 260,300; Thurlow, 344,100; Tilbury East, 540,300; Tilbury North, 136,100; Tilbury West, 209,700; Tiny, 826,900; Tosorontio, 322,400; Tuckersmith, 537,900; Tudor and Cashel, 273,900; Turnberry, 916,400; Tyendinaga, 516,400;

Usborne, 397,900; Uxbridge, 970,700;

Val Rita—Harty, 340,900; Verulam, 369,900; Vespra, 346,000;

Wainfleet, 561,300; Wallace, 287,100; Warwick, 475,800; Wellesley, 617,900; West Carleton, 1,663,800; West Garafraxa, 399,000; West Hawkesbury, 414,900; West Lincoln, 1,197,700; West Luther, 305,300; West Nissouri, 267,100; West Wawanosh, 307,700; West Williams, 159,200; Westmeath, 557,000; Wilberforce, 360,400; Williamsburg,

482,700; Wilmot, 595,797; Winchester, 660,200; Wolfe Island, 292,300; Wolford, 219,100; Wollaston, 140,400; Woolwich, 987,000;

Yarmouth, 488,600;

Zone, 187,800; Zorra, 1,110,800;

Accounts under \$109,000-20,372,512.

Subsidies—Indian Reserves (\$4,399,205):

Cape Croker, 164,600; Caradoc, 295,400; Chippewa of The Thames, 496,500; Christian Island, 133,500; Oneida, 121,600; Six Nations, 852,600; Tyendinaga, 232,300; Walpole Island First Nation, 235,800; West Bay, 198,000; Wikwemikong, 259,900; Accounts under \$109,000—1,409,005.

Subsidies—Regional Government (\$222,177,324):

- Durham, 15,427,024; Haldimand—Norfolk, 7,063,000; Halton, 4,466,981; Hamilton— Wentworth, 40,028,473; Muskoka, 6,912,300; Niagara, 12,322,000; Ottawa—Carleton, 95,708,751; Peel, 9,085,295; Sudbury, 8,635,100; Waterloo, 8,877,700; York, 13,650,700.
- Subsidies—Cities, towns, villages, etc. (\$711,996,138): Metropolitan Toronto, 270,667,004;
  - Ajax, 1,992,673; Alexandria, 175,100; Alliston, Beeton, Tecumseth, Tottenham, 844,700; Almonte, 186,800; Amherstburg, 541,500; Ancaster, 834,100; Arnprior, 353,600; Arthur, 122,900; Aurora, 1,326,502; Aylmer, 157,500;
  - Bancroft, 115,300; Barrie, 4,317,544; Belle River, 130,500; Belleville, 3,563,891; Blenheim, 197,500; Blind River, 1,121,000; Bobcaygeon, 117,700; Bracebridge, 1,012,525; Bradford West Gwillimbury, 725,100; Brampton, 9,358,516; Brantford, 5,393,491; Brighton, 154,800; Brockville, 1,261,557; Burlington, 9,829,431;
  - Caledon, 2,232,600; Cambridge, 5,619,854; Campbellford, 205,300; Capreol, 204,357; Carleton Place, 399,200; Chatham, 1,852,026; Chesley, 180,800; Chesterville, 260,957; Clinton, 163,500; Cobourg, 721,182; Cochrane, 236,500; Collingwood, 649,177; Cornwall, 4,381,630;
  - Deep River, 163,100; Delhi, 119,300; Dryden, 595,315; Dundas, 585,000; Dunnville, 644,200; Durham, 113,701;
  - East Gwillimbury, 1,017,000; East York, 1,118,400; Elliot Lake, 1,322,699; Elora, 150,700; Erin, 121,900; Espanola, 337,403; Essex, 209,800; Etobicoke, 9,494,900; Exeter, 184,500;
  - Fenelon Falls, 123,700; Fergus, 320,800; Flamborough, 1,145,500; Forest, 109,700; Fort Erie, 1,661,234; Fort Frances, 666,266;
  - Gananoque, 315,997; Georgina, 1,606,489; Geraldton, 298,800; Gloucester, 2,552,200; Goderich, 452,500; Gravenhurst, 747,200; Grimsby, 684,500; Guelph, 6,152,228;
  - Haileybury, 611,215; Haldimand, 1,159,100; Halton Hills, 1,584,525; Hamilton, 7,153,600; Hamilton—Wentworth, 389,214; Hanover, 256,600; Hawkesbury, 509,700; Hearst, 1,089,400; Huntsville, 1,433,500;

Ingersoll, 465,800; Innisfil, 800,500; Iroquois Falls, 442,300;

Jaffray and Melick, 582,100;

- Kanata, 941,700; Kapuskasing, 1,185,812; Keewatin, 138,439; Kemptville, 147,500; Kenora, 1,092,805; Kincardine, 326,300; Kingston, 4,725,785; Kingsville, 183,100; Kirkland Lake, 952,317; Kitchener, 7,901,505;
- Lakefield, 191,100; La Vallee, 538,589; Leamington, 685,008; Lincoln, 1,177,300; Lindsay, 868,097; Listowel, 366,868; London, 20,620,087;
- Madoc, 303,600; Marathon, 223,300; Markdale, 130,200; Markham, 5,635,437; Mattawa, 122,400; Meaford, 421,535; Midland, 941,034; Mildmay, 300,362; Milton, 2,211,783; Mississauga, 33,253,418; Mitchell, 129,400; Morrisburg, 159,000; Mount Forest, 243,900;
- Nanticoke, 1,321,800; Napanee, 179,400; Nepean, 2,711,700; New Liskeard, 400,286; Newcastle, 2,789,496; Newmarket, 1,502,371; Niagara Falls, 3,968,163; Niagara-on-the-Lake, 1,126,900; Nickel Centre, 809,034; North Bay, 5,162,028; North York, 11,857,500;
- Oakville, 8,487,067; Onaping Falls, 292,569; Orangeville, 738,503; Orillia, 1,714,753; Oshawa, 5,783,257; Ottawa, 8,631,800; Owen Sound, 1,590,754;
- Paisley, 117,200; Paris, 409,265; Parry Sound, 514,161; Pelham, 664,400; Pembroke, 1,167,864; Penetanguishene, 438,500; Perth, 310,300; Petawawa, 165,300; Peterborough, 3,756,987; Petrolia, 436,600; Pickering, 2,984,603; Picton, 139,700; Plantagenet, 116,900; Point Edward, 189,592; Port Colborne, 1,067,100; Port Elgin, 471,000; Port Hope, 661,246; Port McNicoll, 127,700; Port Stanley, 113,700; Prescott, 308,800;
- Rayside—Balfour, 953,200; Renfrew, 347,859; Richmond Hill, 4,073,582; Ridgetown, 121,400; Rockcliffe Park, 140,600; Rockland, 292,700;
- St. Catharines, 9,044,807; St. Marys, 342,200; St. Thomas, 2,045,021; Sarnia-Clearwater, 3,773,269; Sault Ste. Marie, 5,766,384; Scarborough, 11,592,700; Seaforth, 126,100; Simcoe, 903,400; Sioux Lookout, 220,000; Smith Falls, 503,000; Smooth Rock Falls, 256,500; South River, 110,400; Southampton, 314,600; Stayner, 149,200; Stoney Creek, 1,124,800; Stratford, 2,330,870; Strathroy, 306,300; Sturgeon Falls, 537,400; Sudbury, 6,757,957; Sundridge, 212,800;
- Tecumseh, 392,200; Thessalon, 128,900; Thornbury, 195,800; Thorold, 818,467; Thunder Bay, 10,726,276; Tilbury, 144,100; Tillsonburg, 697,436; Timmins, 3,839,885; Toronto, 14,799,393; Trenton, 772,400;

Valley East, 911,311; Vanier, 429,200; Vaughan, 4,845,242;

Walden, 1,055,485; Walkerton, 238,300; Wallaceburg, 466,163; Wasaga Beach, 512,800;
Waterloo, 2,775,649; Welland, 3,284,971; Westminster, 397,300; Wheatley, 231,800;
Whitby, 2,682,133; Whitchurch-Stouffville, 561,700; Wiarton, 259,800; Winchester, 172,800; Windsor, 12,372,013; Wingham, 219,516; Woodstock, 1,872,947;

York, 3,661,100;

Accounts under \$109,000-49,737,119.

Less: Recoveries from other Ministries/Agencies (\$199,863,843):

 Attorney General, 79,563; Citizenship, 122,201; Correctional Services, 53,663; Education, 44,862; Energy, 134,912; Environment, 3,505,620; Financial Institutions, 71,089; Government Services, 613,175; Health, 79,168; Housing, 62,692; Industry, Trade and Technology, 56,068; Labour, 91,496; Management Board, 1,273,126; Municipal Affairs, 146,798; Natural

# PUBLIC ACCOUNTS, 1991-92

# **MINISTRY OF TRANSPORTATION — Concluded**

Resources, 1,048,689; Northern Development and Mines, 128,606,115; Office of the Premier, 99,069; Skills Development, 73,944; Solicitor General, 348,132; Tourism and Recreation, 192,928; Accounts under \$44,000—63,160,533.

### Statutory (\$41,557)

### Minister's Salaries (\$31,749)


Hon. Gilles Pouliot	. August 1, 1991 to March 31, 1992	21,166
	. April 1, 1991 to July 31, 1991	

### Parliamentary Assistant's Salary (\$9,808)

G. Dadamo	April 1, 1991 to March 31, 1992	9,808
-----------	---------------------------------	-------

### Summary of Expenditure

Total Expenditure, Ministry of Transportation		\$2,738,113,095
Statutory		2,738,071,538 41,557
Salaries and Wages Employee Benefits Travelling Expenses Other Payments	18,539,207	
Voted		



# MINISTRY OF TREASURY AND ECONOMICS

### Hon. Floyd Laughren, Minister

### DETAILS OF EXPENDITURE

Voted

#### Salaries and Wages (\$25,707,185)

Temporary Help Services (\$338,736): Management Board, 116,579; Accounts under \$44,000—222,157.

Payments to Other Ministries/Agencies (\$996,825):

Agriculture and Food, 46,670; Colleges and Universities, 64,469; Community and Social Services, 199,492; Financial Institutions, 75,096; Government Services, 128,086; Housing, 115,171; Office of the Premier, 56,023; Office of the Provincial Auditor, 78,623; Skills Development, 93,362; Accounts under \$44,000–139,833.

Less: Recoveries from Other Ministries/Agencies (\$750,755):

Citizenship, 56,920; Financial Institutions, 115,834; Industry, Trade and Technology, 88,508; Management Board, 239,216; Revenue, 52,340; Accounts under \$44,000—197,937.

## Employee Benefits (\$4,561,674)

- Payments for: Canada Pension Plan, 335,840; Group Life Insurance, 52,520; Long Term Income Protection, 148,989; Employer Health Tax, 477,110; Supplementary Health and Hospital Plan, 138,383; Dental Plan, 137,975; Public Service Pension Fund, 1,611,901; Unfunded Liability— Public Service Pension Fund, 554,612; Unemployment Insurance, 584,005.
- Other Benefits: Maternity Leave Allowances, 63,793; Attendance Gratuities, 48,695; Severance Pay, 227,141; Accounts under \$44,000-7,125.

Workers' Compensation Board, 24,856.

Payments to Other Ministries (\$246,590): Accounts under \$44,000-246,590.

Less: Recoveries from Other Ministries (\$97,861): Accounts under \$44,000—97,861.

### Travelling Expenses (\$318,037)

Hon. F. Laughren, 22,069; D. Christopherson, 73; E. Clitheroe, 8,660; B. Davies, 20,092; E. H. De Koven, 11,610; B. Notar, 14,506; R.J. Obonsawin, 9,483; T. Salerno, 10,660; Q. Silk, 11,561; Accounts under \$8,000-209,323.

### Other Payments (\$58,328,058)

Materials, Supplies, etc. (\$44,358,353):

Accuflow Systems Inc., 71,940; Alpha Consultants Inc., 76,640; Apple Canada Inc., 73,624; ASI/ SCAN Tech, 307,838; Barnes Investor Relations Ltd., 46,036; Bell Canada, 69,049; Canada Post Corp., 120,314; Compugen Systems Ltd., 416,681; Concept Systems Supplies, 81,921; Crowntek Business Centres Inc., 120,140; Data Resources, 65,214; Davis and Henderson Intercheques, 86,730; Deloitte and Touche, 45,009; Donegan Consulting, 87,621; Doris Marshall Institute, 48,350; Ecom Systems Ltd., 56,602; Entré Computer Centre, 157,017;

269

# MINISTRY OF TREASURY AND ECONOMICS — Continued

Environics Research Group Ltd., 122,596; Ernst and Young, 146,435; Faxon/Serials Management Systems Canada, 46,312; G.B. Catering, 92,007; Gordon J. Homer Inc., 93,797; Hewlett Packard (Canada) Ltd., 73,019; Howarth and Smith Ltd., 177,266; IBM Canada Ltd., 160,822; Informetrica Ltd., 52,173; Inter-City Papers, 106,179; Interware Systems Inc., 193,156; Investment Support Systems Inc., 231,355; Johnston Smith Fromkin McCulloch, 70,000; Lorraine D. Bell, 63,499; M. Townson, 59,426; Ministries: Agriculture and Food, 74,648; Attorney General, 519,261; Culture and Communications, 44,840; Government Services, 1,860,463; Industry, Trade and Technology, 46,151; Management Board, 108,265; Natural Resources, 33,000,020; Northern Development and Mines, 726,213; Solicitor General, 111,334; Tourism and Recreation, 54,080; Moody's Investors Service Inc., 52,387; Professional Computer Products Inc., 155,807; Questech Systems Group Inc., 50,381; Receiver General for Canada, 275,309; Reff Inc., 429,854; Standard and Poor's Corp., 77,412; Stikeman, Elliott, 54,647; Synerfax Inc., 141,105; Toshiba of Canada Ltd., 60,880; University of Toronto, 53,004; University of Waterloo, 252,902; Webcom Ltd., 137,700; Wilfred Laurier University, 74,070; Xerox Canada Inc., 558,983; Accounts under \$44,000—3,183,851.

Less: Recoveries from Other Ministries (\$1,363,982):

Cabinet Office, 62,210; Energy, 47,836; Government Services, 52,153; Industry, Trade and Technology, 102,497; Management Board, 885,662; Solicitor General, 70,721; Accounts under \$44,000—142,903.

Grants, Subsidies, etc. (\$13,044,806):

Other (\$13,044,806):

Conference Board of Canada, 148,500; Corporation of the City of Brantford, 2,000,000; Corporation of the City of Sault Ste. Marie, 300,000; Corporation of the City of Thorold, 450,000; Corporation of the City of Windsor, 157,953; Ministries: Culture and Communications, 3,186,900; Tourism and Recreation, 1,216,325; Northern Ontario Heritage Fund Corporation, 5,000,000; Town of Flamborough, 477,000; Accounts under \$109,000—108,128.

Loans and Investments (\$924,899):

Ontario Development Corporation, 924,899.

# Statutory (\$4,793,494,434)

### Minister's Salary (\$31,749)

# Parliamentary Assistant's Salary (\$9,808)

D. Christopherson ...... April 1, 1991 to March 31, 1992 ...... 9,808

# Interest and Other Expenses on Provincial Debt (\$4,793,452,877)

Interest on Ontario Securities		
Public Issues		
Provincial Issues to Public	300,506,891	
Discount on Treasury Bills	130,498,480	431,005,371

# MINISTRY OF TREASURY AND ECONOMICS — Continued

Nex Dublic leaves		
Non-Public Issues Canada Pension Plan Investment Fund	1,452,057,420	
Teachers' Pension Fund	1,738,807,217	
Public Service Pension Fund	702,071,413	
Ontario Municipal Employees Retirement Fund	117,250,593	
Canada Mortgage and Housing Corporation	26,014,987	
Federal-Provincial Winter Capital Works	1,714,354	
The Municipal Works Assistance Act	352,970	
Federal-Provincial Employment Loans	330,510	
Federal-Provincial Special Development Loans	31,443	4,038,630,907
		.,,,
Interest on The Province of Ontario Savings Office Deposits		148,905,557
Other Interest, Exchange, Discount and Commission:		
Loan Floatation:		
Underwriting commission on issue of debentures	34,193,598	
Discount and premiums on issue of debentures	22,338,538	
Underwriting Expenses	368,359	
Underwriting commission, discount and premiums	000,000	
on Euro Bonds	3,874,287	
Other expenditures	1,051,906	
Interest rate and currency exchange agreements	81,365,895	
Interest on the Provincial Judges Pension Fund	8,579,797	
Interest on the Legislative Assembly Retirement	_,,	
Allowances Account	5,422,588	
Interest on the Superannuation Adjustment Fund-Ryerson	2,176,372	
Interest on the Deputy Ministers' Supplementary		
Benefit Account	1,840,138	
The Pits and Quarries Control Fund	3,679,749	
Motor Vehicle Accident Claims Fund	2,869,638	
Ministry of the Environment Sinking Fund for		
Recovery of Cost of Capital Assets	2,050,781	
Ministry of the Environment Reserve Fund for		
Renewal, Replacement and Contingencies	1,342,438	
Interest on bank overdraft	1,935,513	
Banking service charges	2,818,378	
Foreign exchange	3,435,508	
Personal Property Security Assurance Fund	815,100	
The Fund for Milk and Cream Producers	215,398	
Terry Fox Research Fund	126,833	
Bequests and Scholarships	151,085	
Premium on purchase of U.S. funds	(63,544)	
Financial Assurance Trust Fund—Environmental		
Protection Act	105,461	
General administrative expenses	102,832	
Waste Well Disposal Security Fund	48,511	
Public debt administration costs	578,094	
Queen Elizabeth II Ontario Scholarship Fund	37,722	
Ontario Agricultural Museum Trust Fund	7,704	
Assurance Fund—Land Titles Office	7,500	
Waste Disposal Sites Trust Fund	4,593	
Bank commission	1,917	
Ontario Police College Library Trust Fund	571	

# **PUBLIC ACCOUNTS, 1991-92**

# MINISTRY OF TREASURY AND ECONOMICS --- Concluded

Ontario Heritage Foundation	232	
Interest on Interim Gross Revenue Plan	1,699,050	
Swaption Premium	(8,271,500)	174,911,042
		4,793,452,877

# Summary of Expenditure

Total Expenditure, Ministry of Treasury and Economics		\$4,882,409,388
Statutory		88,914,954 4,793,494,434
Employee Benefits Travelling Expenses Other Payments	4,561,674 318,037 58,328,058	
	25,707,185	

.

# OFFICE RESPONSIBLE FOR WOMEN'S ISSUES

Hon. Marion Boyd, Minister Hon. Anne Swarbrick, Minister

# **DETAILS OF EXPENDITURE**

Voted

#### Salaries and Wages (\$7,327,303)

#### Temporary Help Services (\$87,565): Accounts under \$44,000-87,565.

### Employee Benefits (\$1,099,202)

Payments for: Canada Pension Plan, 72,357; Group Life Insurance, 9,503; Long Term Income Protection, 34,523; Employer Health Tax, 92,732; Supplementary Health and Hospital Plan, 26,324; Dental Plan, 24,102; Public Service Pension Fund, 285,603; Unfunded Liability—Public Service Pension Fund, 87,631; Unemployment Insurance, 125,641; Accounts under \$44,000— 3,886.

Other Benefits: Maternity Leave Allowances, 13,520.

Payments to Other Ministries (\$365,300): Accounts under \$44,000—365,300.

Less: Recoveries from Other Ministries (\$41,920): Accounts under \$44,000—41,920.

#### Travelling Expenses (\$167,246)

Hon. M. Boyd, 670; Hon. A. Swarbrick, 945; B.L. Bleak, 8,163; A.M. Holmes, 9,208; R.A. Honey, 16,231; Accounts under \$8,000—132,029.

#### Other Payments (\$14,441,310)

Materials, Supplies, etc. (\$6,276,738):

Anderson Advertising, 572,409; Ann Minguet-Patocka, 49,948; Denise Sedna House, 45,000; Dynasoft, 94,250; Ethnic Ad Inc., 69,757; Hurley Printing Co. Ltd., 93,891; Media Buying Services Ltd., 349,822; Milner Graphics, 119,119; Ministries: Attorney General, 554,000; Citizenship, 206,982; Correctional Services, 948,437; Education, 266,511; Government Services, 595,159; Health, 130,997; Solicitor General, 599,749; Accounts under \$44,000-1,580,707.

Grants, Subsidies, etc. (\$8,164,572):

Ministries: Attorney General, 189,000; Citizenship, 1,145,330; Colleges and Universities, 296,088; Community and Social Services, 982,506; Office for Disability Issues, 150,000; Education, 1,212,260; Health, 1,139,244; Municipal Affairs, 375,389; Northern Development and Mines, 459,032; Solicitor General, 414,000; Accounts under \$109,000—1,801,723.

KINS675

# **PUBLIC ACCOUNTS, 1991-92**

# **OFFICE RESPONSIBLE FOR WOMEN'S ISSUES — Concluded**

# **Statutory (\$7,078)**

### Minister's Salary (\$7,078)

Hon. Marion Boyd September 12, 1991 to March 31, 1992	Nil
Hon. Anne Swarbrick April 1, 1991 to September 11, 1991	7,078

### Summary of Expenditure

Total Expenditure, Office Responsible for Women's Issues		\$23,042,139
Statutory		23,035,061 7,078
Employee Benefits Travelling Expenses Other Payments	1,099,202 167,246 14,441,310	
Voted Salaries and Wages	7,327,303	

# 2552040