MINISTRY OF AGRICULTURE AND FOOD

Hon. Elmer Buchanan, Minister Hon. David Ramsay, Minister

DETAILS OF EXPENDITURE

Voted

Salaries and Wages (\$88,126,990)

Temporary Help Services (\$914,101):

Bright Careers Personnel Ltd., 49,783; DGS Information Consultants, 43,707; Management Board of Cabinet, 86,519; The People Bank, 129,893; Templus, 126,782; Accounts under \$42,000—477,417.

Less: Recoveries from Other Ministries and Agencies (\$1,169,451):

Environment, 193,651; Management Board of Cabinet, 852,318; Northern Development and Mines, 123,482.

Employee Benefits (\$17,298,557)

Payments for: Canada Pension Plan, 1,324,437; Group Life Insurance, 160,731; Long Term Income Protection, 786,527; Employer Health Tax, 1,781,969; Supplementary Health and Hospital Plan, 717,282; Dental Plan, 569,880; Public Service Pension Fund, 5,498,381; Unfunded Liability—Public Service Pension Fund, 2,082,466; Unemployment Insurance, 2,089,169.

Other Benefits: Maternity Leave Allowances, 303,764; Attendance Gratuities, 175,609; Severance Pay, 779,602; Death Benefits, 22,413; Voluntary Exit Options, 794,816.

Workers' Compensation Board, 266,870.

Payments to Other Ministries (\$28,186): Accounts under \$42,000—28,186.

Less: Recoveries from Other Ministries (\$83,545):

Management Board of Cabinet, 55,445; Accounts under \$42,000—28,100.

Travelling Expenses (\$4,549,029)

Hon. Elmer Buchanan, 2,214; Hon. David Ramsay, 29,551; P. Klopp, 1,163; J. Cleary, 482; R. Burak, 10,274; D. Beattie, 10,476; D.J. Bellamy, 9,614; J.R. Bird, 18,971; D.K. Blakely, 10,086; P.K. Blay, 50,678; M.L. Chartrand, 14,636; R.T. Chorney, 8,898; G.H. Collin, 11,926; J.R. Dalrymple, 11,014; L.L. Davies, 8,531; R.J. Demaray, 9,854; W.G. Draper, 8,001; R. Duckworth, 13,010; C.R. Dukelow, 9,643; H. Ediger, 12,329; P.F. Fleming, 8,152; A.W. Forsyth, 8,412; D.B. George, 8,631; C.L. Goubau, 9,681; D. Gray, 11,875; K.J. Grier, 10,452; J.J. Hagarty, 9,729; F.R. Hayward, 35,305; J.N. Henry, 16,646; G.S. Hooper, 8,270; D.G. Hope, 15,160; C. Horbasz, 12,531; G.A. Howlett, 11,856; C.L. Hunter, 9,172; P. Ilnyckyj, 8,138; F.J. Ingratta, 13,082; R.J. Jackiw, 11,192; C.M. Jacobs, 14,851; J.P. Johnson, 8,496; A.P. Jory, 8,446; I.J. Kennedy, 9,750; K. Knox, 8,938; K.R. Lavis, 10,918; W.A. Lawson, 8,906; M.K. Loh, 12,954; L. MacKinnon, 8,795; S. Manley, 8,151; R.M. Marcou, 9,079; D. Mark, 11,838; J.R. Martin, 9,094; S.J. Martin, 8,124; S. Matura, 8,284; R.M. McKenzie, 18,351; R.J. McLaughlin, 8,171; D. McRory, 9,127; B.B. Murray, 10,631; J.C. Nixon, 11,476; M.J. Paulhus, 8,542; H.C. Pauls, 19,581; R.E. Pellett, 22,712; K.W. Pinder, 8,671; P. Poyntz, 11,046; P.J. Prochazka, 28,750; R. Quinton, 9,351; J.C. Rennie, 35,974; G.B. Richards, 14,331; M. Roberts, 10,029; V.M. Rozon, 16,173; P.E. Rzadki, 14,151; J.R. Sandever, 15.342; B. Seguin, 30,825; J.R. Shaw, 11,036; S.W. Squire, 9,032; A.J. Stampfer, 14,595; J.D. Stone, 8,509; R.P. Stone, 8,210; P. Sullivan, 9,038; W.L. Sweet, 8,524; D. Thompson, 12,007; J.R. Uyenaka, 9,702; L.H.M. Vasarais, 10,574; M. Warren, 8,820; A.W. Whitehead, 12,310; F. Wind, 11.804: R.S. Winslade, 8.278: W. Wolman, 8,089; R.G. Wright, 10,730; Accounts under \$8,000-3,478,278.

MINISTRY OF AGRICULTURE AND FOOD - Continued

Other Payments (\$449,953,566)

Materials, Supplies, etc. (\$65,930,862):

ABM Research Ltd., 99,000; Advance Printing 493924 Ontario Inc., 57,014; Advanced Systems Development Inc., 62,975; AHS/CanLab, 98,497; AHS/CanLab Baxter Corporation, 56,368; Albian Computer Systems Ltd., 71,625; D. Albin, 50,786; AmpexCanada Inc., 52,765; Ampol Data Systems, 74,428; Amsco Canada, 49,489; AM Studios, 45,000; Ansco Systems Consultants Inc., 125,592; Antares Electronics Inc., 234,022; Avant Litho Graphics Inc., 134.908: Bank of Montreal, 96.647; BDH Inc., 98.467; BDH Computer Systems Inc., 64.598; M. Beaulne, 120,238; B. Bedard, 129,353; Bell Canada, 2,213,506; Bennett Trophies Ltd., 42,990; P. Birnbaum, 52,920; Bit-Byte Nibbling Consultants Inc., 67,465; Bozell Palmer Bonner Inc., 229,304; A. Brandenburg, 92,068; D. Broome, 63,183; Brunswick Graphics Inc., 136.143; Bu-Con Contractors Inc., 42,002; Canada Post Corporation, 1,122,467; Canadian Corps. of Commissionaires, 94,929; Caledon Laboratories Ltd., 72,726; Carleton Board of Education, 82,015; G. Carriere, 194,797; Channel One Computer/Electronics, 197,074; R.T. Chorney, 42,085; C M Inc., 927,042; College Inn, 48,648; Commercial Vans Inc., 58,798; Commission Hydro Electrique D'Alfred, 65,736; Compugen Service, 51,387; Compugen Systems Ltd., 2,530,239; Computer Corporation of America, 136,607; Connor's Eastown Chevrolet Oldsmobile Ltd., 49,541; Contractors Network Corporation, 119,167; Coulter Electronics of Canada Ltd., 177,098; Crawford and Green Inc., 169,610; Creative Premises Ltd., 79,928; Crowntek Business Centre Inc., 127,157; Dale Intermediaries Ltd., 110,434; Data Distribution Services Inc., 165,177; Data Technologies Inc., 672,106; Dekko Computer Solutions, 60.636; G and A Delanghe, 53,155; Deloitte and Touche-Haskins and Sells Associates, 95.800; DGS Information Consultants, 84.499; DI Associates Inc., 267.150; R. Dick, 50,824; Direct Dial/Connectivity Plus, 100,044; DMR Group Inc., 93,134; Domco Food Services Limited, 54,528; Dun and Bradstreet Software Services (Canada) No. 2 Ltd., 431,049; P.J.K. Durham, 69,127; Ebert Welding Limited, 80,988; W.J. English, 43,209; N.A. Edgar, 53,194; Ernst and Young Inc., 66,845; Esstee Graphics, 68,486; Farm Safety Association Inc., 66,885; Fisher Scientific Limited, 295,602; Fleximation Systems Inc., 110,425; Gestetner Inc., 331,845; Glengarry Biotech, 71,993; Global Upholstery Company Limited, 52,380; Goderich Plymouth Chrysler Ltd., 54,255; B.J. Goodal, 52,584; Grand and Toy Limited, 400,982; Green Valley Farms Inc., 92,154; Grid Systems Canada Inc., 206,081; H M and E Incorporated, 122,040; H and L Forming Ltd., 122,758; Hewlett Packard (Canada) Ltd., 188,127; High Quality Computer Services, 88,160; D. Hodgins, 58,918; Holiday Inn, 153,772; IBM Canada Ltd., 59,573; Idexx Corp., 51,808; ILS International Library Systems Corp., 95,733; Rod Inglis and Co. Ltd., 125,068; Inter-City Papers, 226,836; Inter-City Welding Supplies Limited, 75,799; Intervet Canada Inc., 45,783; D. Jack, 83,381; J. Forsyth, 48,000; Johns Scientific Inc., 42,042; K-H Livestock Transport Ltd., 80,655; Dan Kane Chevrolet-Oldsmobile Cadillac Ltd., 44,940; Kodak Canada Inc., 95,062; P. Lawson Travel, 264,025; Leroux Security 608507 Ontario Inc., 73.086; E.G. Lewin, 88.269; Listowel Feed Mill (1988) Ltd., 221,018; Logical Access, 137,930; Lord Farms, 43,857; MacPherson, Swire and Associate, 96,800; Magna Informatics, 281,238; Maple Grove (Kemptville) Limited, 69,675; Maracle Press Limited, 52,337; K. Martens, 47,804; Masterfeeds - Stratford, 142,131; McCleave International, 62,735; McCaustlin Installation Inc., 61,355; L. McClure, 101,325; B. McCulloch, 96,264; Media Buying Services Limited, 1,704,117; Melbourne Farm Automation Ltd., 233,609; Mercury Press Printing, 83,052; Microage Computer Centres, 46,799; Milner Graphics, 63,762; Milton Hydro Electric Commission, 56,596; Ministries: Attorney General, 674,979; Government Services, 7,407,464; Industry, Trade and Technology, 1,732,244; Management Board of Cabinet, 306,651; Moffitt Print Craft Limited, 50,781; J.L. Morgan, 45,900; Multicolour Printing Limited, 101,286; Nikon Canada Inc., 101,548; Northern Telephone Limited, 60,137; C. Norton Carpentry Contracting Ltd., 61,292; Nottawasaga Inn, 77,678; Novotel Hotel, 42,115; Nutritional Management Services Ltd., 174,931; Office Automation Solutions, 100,081; Office Equipment Co. of Canada Inc., 52,724; Ontario Hydro, 43,629; Ontario Milk Marketing Board, 87,104; L.W. Paling, 46,677; Peat Marwick Stevenson and Kellogg Management Consultants, 104,598; Peoplenergy, 49,087; Perkin-Elmer Canada

MINISTRY OF AGRICULTURE AND FOOD — Continued

Ltd., 201,151; Perth Motors Inc., 506,010; Petro Canada Inc., 84,974; Phoenix Information Systems Ltd., 350,110; Pitney Bowes, 161,770; Plantagenet Printing, 299,760; Polaris Consulting Services, 152,624; Postage By Phone, 231,182; Postma Concrete Forming, 158,428; Pro-Art Graphics Ltd., 60,506; The Professional Testers Group Inc., 53,737; Professional Computer Consultants Group Ltd., 105,915; Pronto Reproductions, 46,129; Proterm Data Systems Ltd., 49,075; Purolator Courier Ltd., 251,431; Ralston Purina Canada Inc., 253,223; RBW Graphics, 70,655; Receiver General for Canada, 113,403; Red Meat Research Trust Fund, 126,406; Reed Stenhouse Companies Limited, 279,207; Reff Incorporated, 304,377; Regal Constellation Hotel, 45,022; Robertson Motors (1972) Limited, 78,067; Rosenfeld Insurance, 48,987; P.A. Roy Insurance Brokers Inc., 42,332; S and MG Marketing Ltd., 351,037; Sales Support Company (Merchandising Services) Inc., 42,690; Shell Canada Products Ltd., 177,183; Sheridan Gymnasium Equipment Ltd., 44,000; Skyline Airport Tower and Hotel, 52,081; Smart Telecom, 45,336; SMW Advertising Ltd., 689,084; Sobeco Group Inc., 51,043; Steen's Poultry Farm, 85,000; STM Systems Corp., 2,428,293; Swail Group Inc., 70,074; Swiss Print and Graphics Limited, 159,707; Systems and Software Consultants, 55,749; Telecompute Integrated Systems Inc., 416,534; D A Thivierge Veterinary Laboratory Services, 42,994; Thompson Lightstone and Company Ltd., 61,535; Triathlon Vechicle Leasing, 888,443; Tri-Graphic Printing Ottawa Limited, 79,491; Tri-Plan Inc., 108,395; Trudel Equipment (New Liskeard) Ltd., 73,977; TV Ontario, 61,157; United Cooperatives of Ontario, 256,336; United Video Limited, 70,878; University of Guelph, 1,198,382; O and M Vandewynckel, 46,971; M. Van Gassen, 51,013; L. and E. Vantrigt, 44,632; Varian Canada Inc., 261,126; VG Instruments Canada Inc., 162,000; Viro-Mart Ltd., 117,501; Vista Laboratories Ltd., 75,628; VS Services Ltd., 72,613; C and L Walkom, 53,928; P.J. Ward and Associates Ltd., 106,053; Waterloo County Board of Education, 45,139; C.J. Watson, 138,068; W.F. Wehenkel, 52,031; D.H. Weigand, 42,763; W. Janitorial Services, 55,009; Xerox Canada Inc., 776,514; Accounts under \$42,000-22,193,417.

Less: Recoveries from Other Ministries and Agencies (\$2,468,544):

Francophone Affairs, 146,076; Government Services, 162,173; Management Board of Cabinet, 82,611; Northern Development and Mines, 2,066,150; Accounts under \$42,000—11,534.

Grants, Subsidies, etc. (\$384,022,704):

Grants Specified in Expenditure Estimates (\$206.350):

Royal Agricultural Winter Fair, 180,000; Ottawa Winter Fair, 26,000; College "Royals" Ontario Agricultural College, 350.

Grants, Other (\$383,816,354):

Grants (operating) re: Foodland Ontario Shared Cost (\$926,819): Accounts under \$105,000—926,819.

Grants (operating) re: Export Sales Aid (\$421,067): Accounts under \$105,000—421,067.

Grants (operating) re: Grape and Wine Adjustments Fund, 4,400,000.

Grants (operating) re: Sector Support Payments (\$222,675): Accounts under \$105,000—222,675.

Grants (operating) re: Ontario Stock Yards (\$323,229): Ministry of Municipal Affairs, 323,229.

Grants (operating) re: Sector Support Payments (\$92,699): Accounts under \$105,000—92,699.

Grant Payments to University of Guelph re: Research Projects, Agricultural Services, Diploma Courses and Other Training Programs, 32,464,987.

MINISTRY OF AGRICULTURE AND FOOD — Continued

Grants to Ontario Veterinary College, 5,400,000.

Grants to Agriculture and Food Research Fund, 2,000,000.

Grants to Food Systems 2002 Research Fund, 800,000.

Grants to Red Meat Research Fund, 1,291,800.

Grants re: Environmental Youth Corps Program, 236,611.

Less: Recoveries from Other Ministries (\$97,261):
Accounts under \$105.000—97.261.

Grants to Rural Organizations and Services (\$2,117,835):

Named Grants (\$284,760):

Ontario Plowmen's Association, 123,760; Foundation for Rural Living, 75,000; Federated Women's Institute of Ontario, 25,000; Ontario Association of Agricultural Societies, 25,000; Junior Farmer's Association of Ontario, 36,000.

Other Grants to Rural Organizations (\$231,298): Accounts under \$105,000—231,298.

Agricultural and Horticultural Societies (\$1,601,777): Accounts under \$105,000—1,601,777.

Grants to Food Industry Development Research Fund, 600,000.

Grants to Le Groupement De Gestion Agricole De Russell, 38,000.

Grants to Le Groupement De Gestion Agricole De Prescott, 38,000.

Grants under the *Drainage Act* (\$4.663.670):

Townships: Caldwell, 124,662; Cumberland, 178,883; Ratter and Dunnet, 113,151; Rayside - Balfour, 107,244; Accounts under \$105,000—4,139,730.

Grants for Land Conservation Management (\$9,122,057):
Accounts under \$105,000—9,122,057.

Grants (capital) re: Red Meat Industry Development (\$1,410,919): Cow Calf Program (\$894,780):

Accounts under \$105,000—894,780.

Stocker Slaughter Program (\$303,884): Accounts under \$105,000—303,884.

Sheep Program (\$174,108): Accounts under \$105,000—174,108.

Goat Program (\$38,147): Accounts under \$105,000—38,147.

Grants (capital) re: Pork Industry Development (\$517,874): Accounts under \$105,000—517,874.

Grants (capital) re: Northern Ontario Agricultural Projects (\$157,343): Accounts under \$105,000—157,343.

MINISTRY OF AGRICULTURE AND FOOD — Continued

Less: Recoveries (capital) from Other Ministries (\$143,292): Northern Development and Mines, 143,292.

Grants (capital) re: Tender Fruit Tree Planting Assistance (\$140,197): Accounts under \$105,000—140,197.

Grants (operating) re: Land Stewardship Program (\$893,081):
Ontario Soil and Crop Improvement Association, 550,000; Accounts under \$105,000—343.081.

Grants (operating) re: Designated Area Veterinary Assistance (\$771,883): Accounts under \$105,000—771,883.

Grants to Ontario Dairy Herd Improvement Corporation, 3,050,000.

Grants (operating) for Land Conservation Management (\$165,073): Ontario Soil and Crop Improvement Association, 165,073.

Grants (operating) for Red Meat Industry Development (\$5,924,834): Cow Calf Program (\$3,709,282): Accounts under \$105,000—3,709,282.

Stocker Slaughter Program (\$1,567,763): Accounts under \$105,000—1,567,763.

Sheep Program (\$375,253):
Accounts under \$105,000—375,253.

Goat Program (\$49,036): Accounts under \$105,000—49,036.

Farm Business Management Assistance (\$223,500): Accounts under \$105,000—223,500.

Grants (operating) re: Pork Industry Development (\$556,351): Accounts under \$105,000—556,351.

Grants (operating) re: Northern Ontario Agricultural Projects (\$446,242): Accounts under \$105,000—446,242.

Less: Recoveries from Other Ministries (\$431,714): Northern Development and Mines, 431,714.

Grants to Other Rural Organizations and Services (\$365,614):

Elite Seed Potato Assistance, 26,191; Ontario Soil and Crop Improvement Association, 74,697; Accounts under \$105,000—264,726.

Tile Drainage Debenture and Loans - Interest Subsidy to borrowers under *Tile Drainage Act*, 3,217,262.

Tile Drainage Loans Northern Ontario (\$13,100): Accounts under \$105,000—13,100.

Capital Grants (\$1,780,827):
Agrinorth Program (\$1,034,760):
Accounts under \$105,000—1,034,760.

MINISTRY OF AGRICULTURE AND FOOD - Continued

Seasonal Housing Assistance (\$746,067): Accounts under \$105,000—746,067.

Less: Recoveries (capital) from Other Ministries (\$1,031,173): Northern Development and Mines, 1,031,173.

Operating Grants (\$300,917,279):

Farm Tax Rebate Program (\$147,349,312):

Cold Springs Farm Limited, 176,828; Cuddy Farm Management Corporation, 180,493; Accounts under \$105,000—146,991,991.

Farm Income Assistance (\$100,256,571):

Bollert Fur Farm, 113,170; Eberts Fur Farm Inc., 109,558; N. V. Freeman and Sons, 220,678; P. Oswald, 297,286; Accounts under \$105,000—99,515,879.

Family Farm Interest Rate Reduction Program (\$321,075): Accounts under \$105,000—321,075.

Farm Income Stabilization Program (\$31,008,143):

Farm Income Stabilization Fund: Grain, 12,334,710; Ontario Tripartite Stabilization Fund: Hogs, 12,548,409; Slaughter Cattle, 3,128,570; Lambs, 49,243; Cow Calf, 132,941; White Beans, 1,702,382; Apples, 721,651; Coloured Beans, 236,793; Honey, 41,115; Onions, 112,329.

Beginning Farmers' Assistance Program (\$5,672,888): Accounts under \$105,000—5,672,888.

Farm-Start Program (\$13,722,950): Accounts under \$105,000—13,722,950.

Operating Loan Guarantees Program (\$800,858): Royal Bank of Canada, 746,869; Accounts under \$105,000—53,989.

Crop Disaster Relief Program (1989) (\$70,292): Accounts under \$105,000—70,292.

The Ontario Junior Farmer Establishment Loan Corporation, 311,539.

Rabies Indemnities (\$322,885): Accounts under \$105,000—322,885.

Ontario Beekeeping Assistance Fund, 120,000.

Grants and Subsidies re: Livestock (\$331,840): Accounts under \$105,000—331,840.

Wolf, Bear and Hunter Damage Compensation Payments (\$557,129): Accounts under \$105,000—557,129.

Grants for Guaranteed Bank Loans to Farmers and Interest Payments re: Ontario Tornado Disaster Aid Program 1979 and Commercial Disaster Relief Program (\$34,942): Accounts under \$105,000—34,942.

Grants to Municipalities in Lieu of Taxes, 34,755.

Livestock Drought Assistance Program (\$2,100): Accounts under \$105,000—2,100.

4.904

4.904

MINISTRY OF AGRICULTURE AND FOOD --- Continued

Municipal Taxes on A.R.D.A. owned property (\$32,466): Accounts under \$105,000—32,466.

Total Other Payments		449,953,566
-----------------------------	--	-------------

Statutory (\$38,276,372)

Minister's Salary (\$31,749)

Parliamentary Assistant's Salary (\$19,616)
October 1, 1990 to March 31, 1991 4,904 October 1, 1990 to March 31, 1991 4,904

Subsidy Payments to the Ontario Crop Insurance Fund (\$26,200,406)

James McGuigan April 1, 1990 to September 30, 1990

John Cleary April 1, 1990 to September 30, 1990

Payments of Guarantees under the Financial Administration Act (\$25,701)

Payments re: Guaranteed Bank Loans:

Canadian Imperial Bank of Commerce, 25,701.

Tile Drainage Debentures, The Tile Drainage Act (\$11,998,900)

Tile Drainage Debentures:

Townships (\$10,496,900):

Arthur, 109,200; Ashfield, 167,900; Blanshard, 110,700; Caledonia, 110,900; Cambridge, 153,600; Chatham, 298,500; Dawn, 194,200; Dunwich, 138,700; East Hawkesbury, 196,800; East Williams, 108,700; Ellice, 167,300; Elma, 129,900; Finch, 117,300; Grey, 133,900; Harwich, 162,000; Howard, 145,200; Lancaster, 134,700; London, 137,300; Matilda, 204,700; McGillivray, 158,300; McKillop, 134,300; Mersea, 148,600; Mornington, 143,100; Mountain, 114,500; Peel, 113,700; Plympton, 127,800; Russell, 171,000; Sombra, 249,500; South Plantagenet, 143,900; Tilbury East, 171,100; Tuckersmith, 157,500; Warwick, 206,400; Winchester, 226,400; Accounts under \$105,000—5,309,300.

Regional Municipalities (\$912,700):

Haldimand-Norfolk, 120,400; Niagara, 137,700; Ottawa-Carleton, 357,300; Waterloo, 141,600; Accounts under \$105,000—155,700.

Counties (\$589,300):

Oxford, 589,300.

MINISTRY OF AGRICULTURE AND FOOD - Concluded

Summary of Expenditure

Voted	
Salaries and Wages	88,126,990
Employee Benefits	17,298,557
Travelling Expenses	4,549,029
Other Payments	449.953.566

Statutory	38,276,372
Total Expenditure Ministry of Agriculture and Food	\$508 204 514

559.928.142

OFFICE OF THE ASSEMBLY

DETAILS OF EXPENDITURE

Voted

Salaries and Wages (\$15,592,119)

Temporary Help Services (\$468,222):

Management Board of Cabinet, 298,407; The People Bank, 44,678; Accounts under \$42,000—125,137.

Employee Benefits (\$3,126,594)

Payments for: Canada Pension Plan, 228,128; Group Life Insurance, 27,372; Long Term Income Protection, 64,216; Employer Health Tax, 263,724; Supplementary Health and Hospital Plan, 92,760; Dental Plan, 95,516; Public Service Pension Fund, 982,043; Unfunded Liability—Public Service Pension Fund, 888,501; Unemployment Insurance, 344,508.

Other Benefits: Maternity Leave Allowances, 37,719; Severance Pay, 78,944.

Workers' Compensation Board, 6,962.

Payments to Other Ministries (\$16,201): Accounts under \$42,000—16,201.

Travelling Expenses (\$175,991)

C. DesRosiers, 9,476; H. Edighoffer, 8,491; R.B. Land, 8,474; J. Poirier, 13,425; Accounts under \$8,000—136,125.

Other Payments (\$85,249,030)

Materials, Supplies, etc. (\$21,749,025):

Apple Canada Inc., 688,926; Archon Construction, 78,283; Bancliffe Contracting, 174,672; Bell Canada, 431,542; Bradel General Contractors Ltd., 100,792; Bryant Engineering Inc., 251,195; CadCorp, 50,713; Canada Packers Inc., 51,067; Canebsco Subscription Services Ltd., 140,574; CAS Interiors Inc., 92,928; C.A. Ventin, Architect Ltd., 124,130; C.G.I. Group Inc., 61,744; Charlez Translation Ltd., 50,410; Commodore Business Machines Ltd., 67,059; Compugen Systems Ltd., 942,797; Computer Shack, 140,469; Computer Systems Centre, 85,690; Cooksville Interiors (Miss.) Ltd., 54,767; Datapoint Canada Inc., 256,871; Day Advertising Group Inc., 70,302; ELC Conference Communications Ltd., 72,241; Elm Street Computer Terminal, 51,535; Entré Computer Centre, 147,015; GEAC Canada Ltd., 62,519; Genest Murray Desbrisay Lamek, 57,803; Gravelle Holdings Inc., 88,900; Hamilton Computer Sales and Rentals, 79,202; Hickeson-Langs Supply Company, 44,320; Holman Design Ltd., 100,768; Intelogic Trace Canada Inc., 72,694; John Coutts Library Services Ltd., 44,096; Leitch Video International Inc., 61,047; Matsushita Electric of Canada Ltd., 61,905; Meti Telecommunications Installations Inc., 61,395; Micromedia Ltd., 55,437; Ministries: Culture and Communications, 464,060; Government Services, 8,167,280; Solicitor General, 173,673; Treasury and Economics, 53,057; Noble Scott Company, 1,469,469; Oracle Corp. Canada, 44,841; Ross Clair, 55,362; St. Lawrence Foods, 57,615; Sears and Switzer, 91,432; Touch Communications Incorporated, 54,662; TV Ontario, 1,559,063; Universal Shop Co. Inc., 56,057; University of Toronto Press Publications Dept., 465,137; Wang Canada Ltd., 90,060; Xerox Canada Inc., 214,148; Yustin Interiors Ltd., 136,543; Accounts \$42,000-3,620,758.

Less: Recoveries from Sales and Miscellaneous Deposits (\$936,778): Food and Beverage/Gift Shop Services, 925,945; Accounts under \$42,000—10,833.

Transfer Payments (\$191,985):

Canadian Political Science Association, 167,080; Commonwealth Parliamentary Association, 24.905.

Members' and Caucus Support Services (\$36,178,739):

Salaries and Wages (\$22,577,926):

Temporary Help Services (\$195,135):

Manpower Services Ltd., 56,293; Accounts under \$42,000—138,842.

Employee Benefits (\$3,801,198):

Payments for: Canada Pension Plan, 375,334; Group Life Insurance, 44,054; Long Term Income Protection, 100,613; Employer Health Tax, 386,981; Supplementary Health and Hospital Plan, 146,704; Dental Plan, 152,483; Public Service Pension Fund, 1,250,792; Unemployment Insurance, 535,973.

Other Benefits: Maternity Leave Allowances, 52,627; Severance Pay, 724,014.

Workers' Compensation Board, 31,623.

Travelling Expenses (\$180,021):

Accounts under \$8,000-180,021.

Materials and Supplies (\$9,619,594):

Apple Canada Inc., 546,330; Artistic Stationery Co. Ltd., 99,083; Buntin Reid Paper, 77,632; Computer Shack, 79,604; Datapoint Canada Inc., 58,319; Del Charters Litho Inc., 391,002; Digital Equipment of Canada, 77,237; Entré Computer Centre, 258,191; Eskofot Canada Ltd., 42,334; General Printers, 202,823; Goldfarb Consultants, 62,500; Hamilton Computer Sales and Rentals, 76,232; Hurley Printing Company Inc., 47,925; Imperial Press Ltd., 346,903; Inter-City Papers Ltd., 95,718; Laser Reproduction, 46,146; Michael Libby Photography, 43,422; Ministries: Citizenship, 42,940; Government Services, 1,805,230; Treasury and Economics, 66,557; National Press Ltd., 324,528; Office Equipment Company of Canada, 57,141; Patrick Office Inc., 50,793; Penta Web Printing Ltd., 70,338; Pitney Bowes of Canada Ltd., 63,239; Precision Camera Inc., 437,958; Pro-Art Graphics Ltd., 102,556; Purolator Courier Ltd., 43,166; Scythes Inc., 56,355; Thistle Printing Ltd., 822,297; Twin Offset Ltd., 578,029; Ultra Premium Marketing, 159,380; Xerox Canada Ltd., 169,206; Accounts under \$42,000—2,218,480.

Members' Indemnities and Allowances, Accommodation and Travel (\$12,919,734): Indemnities (\$5.610.355):

68 Members at \$18,667 per annum, 1,269,332; 71 Members at \$24,658 per annum, 1,750,705; 59 Members at \$43,374 per annum, 2,559,066; 1 Member at \$18,776, 18,776; 1 Member at \$12,476, 12,476.

Additional Indemnities (\$206,794):

Leader of the Opposition—R. Nixon, 15,874; R. Rae, 15,875; Leader of the Progressive Conservative Party—A. Brandt, 2,552; M. Harris, 20,050; Opposition House Leader—D. Cooke, 6,063; M. Elston, 6,063; Opposition Deputy House Leader—J. Bradley, 2,997; R. Grier, 2,997; Speaker—H. Edighoffer, 14,843; D. Warner, 8,593; Deputy Speaker and Chairman of the Committees of the Whole House—G. Morin, 3,542; J. Poirier, 6,341; Deputy Chairman of the Committees of the Whole House—M. Breaugh, 1,960; S. Cureatz, 2,234; K. Haslam, 2,460; S. Martel, 467; Chief Government Whip—E.J. Smith, 3,977; Deputy Government Whips—R. Allen, 411; B. Charlton, 411; M. Cooper, 4,155; B. Nixon, 2,725; Government Whips—D. Abel, 2,997; K. MacDonald, 1,966; I. Mathyssen, 2,997; G. Matrundola, 1,966; S. Owens, 2,997; J. Sola, 1,966; Government Caucus Chairman—M. Roberts, 3,577; Chief Opposition Whip—S. Mahoney, 7,543; D. Reville, 3,049; Opposition Caucus Chairman—J. Fawcett, 4,155; B. Wildman, 4,155; Opposition Whips—R. Allen, 1,966; B. Charlton, 1,966; Y. O'Neill, 2,997; Chief Progressive

Conservative Party Whips—D. Cunningham, 4,757; N. Villeneuve, 5,204; Progressive Conservative Caucus Chairman—J. Johnson, 3,219; N. Sterling, 7,147; Progressive Conservative Party House Leader—E. Eves, 10,345; Progressive Conservative Deputy House Leader—M. Marland, 2,345; Progressive Conservative Party Whips—J. Pollock, 1,787; D. Turnbull, 3,103.

Chairmen and Vice Chairmen of Standing and Select Committees (\$111,316):

M. Brown, 3,442; B. Callahan, 5,718; S. Campbell, 2,895; E. Caplan, 2,895; B. Chiarelli, 2,895; J. Cordiano, 1,742; D. Cousens, 4,846; N. Duignan, 2,847; H.A. Epp, 2,895; F. Faubert, 1,742; A. Furlong, 2,895; R. Hansen, 1,700; B. Huget, 2,847; C. Jackson, 2,871; R. Kanter, 1,743; F. Laughren, 3,500; L. Lebourdais, 1,743; B. Mackenzie, 2,106; E. MacKinnon, 1,714; R. Mancini, 2,823; M. Marland, 1,729; G. McCague, 2,895; C. McClelland, 1,743; A. McLean, 3,456; F. Miclash, 4,740; M. Morrow, 2,876; L. Munro, 1,743; D. Neumann, 1,743; Y. O'Neill, 2,895; H. Pelissero, 2,895; E. Philip, 3,500; D. Poole, 1,700; G. Pouliot, 2,106; M. Ray, 1,743; R. Runciman, 2,847; T. Silipo, 2,491; B. Sullivan, 2,895; K. Sutherland, 2,847; M. Velshi, 2,895; D. White, 2,895; J. Wiseman, 2,823.

Allowance for Expenses (\$1,881,721):

59 Members at \$14,548, 858,332; 69 Members at \$6,261, 432,006; 71 Members at \$8,270, 587,199; 1 Member at \$4,184, 4,184.

Leaders' Allowance (\$16,371):

Hon. A. Brandt, 308; M. Harris, 2,420; R. Nixon, 2,729; D. Peterson, 4,092; R. Rae, 6,822.

Other (\$548):

Accounts under \$42,000-548.

Members' Benefits (\$2,439,214):

Payments for: Canada Pension Plan, 94,813; Group Life Insurance, 88,759; Employer Health Tax, 137,610; Supplementary Health and Hospital Plan, 65,785; Dental Plan, 86,508.

Other Benefits: Severance Pay, 1,965,739.

Accommodation and Travel (\$2,653,415): *

Members' Accommodation and Travel Expenses, 2,653,415.

Constituency Offices (\$4,246,332):

Travelling Expenses (\$139,689):

Accounts under \$8,000—139,689.

Materials and Supplies (\$4,106,643):

Bell Canada, 795,854; Canada Post Corporation, 70,454; Cantel, 45,991; Ministry of Government Services, 220,769; Xerox Canada Inc., 144,561; Accounts under \$42,000—2,829,014.

Committees (\$2,151,857):

Salaries and Wages (\$90,577):

Temporary Help Services (\$1,811):

Accounts under 42,000-1,811.

Per Diem Allowances for Meeting Expenses (\$136,154):

D. Abel, 1,872; P. Adams, 390; R. Allen, 78; T. Arnott, 624; B. Ballinger, 390; C. Beer, 2,574;
G. Bisson, 2,106; J. Bradley, 1,326; M. Brown, 2,028; R. Callahan, 630; G. Carr, 1,092; B. Charlton, 1,092; D. Christopherson, 1,014; M. Churley, 1,872; J. Cleary, 546; S. Conway, 468; M. Cooper, 1,170; S. Coppen, 312; J. Cordiano, 1,020; D. Cousens, 1,248; D.E. Cunningham, 1,404; A. Curling, 468; G. Dadamo, 702; H. Daigeler, 1,404; M. Dietsch,

468; D. Drainville, 1,482; N. Duignan, 1,902; M. Elston, 936; H.A. Epp. 234; E.L. Eves. 1,872; J. Fawcett, 312; W. Ferguson, 546; R.E. Ferraro, 390; D. Fletcher, 1,755; R. Frankford, 780; A. Furlong, 270; B. Grandmaître, 1,716; C. Haeck, 1,326; R. Hansen. 1,794, C. Harnick, 1,872; M. Harrington, 1,950; K. Haslam, 2,418, P. Hayes, 1,638; R. Hope, 1,326; B. Huget, 1,074; C. Jackson, 2,370; N. Jamison, 1,326; P. Johnson, 1,170; L. Jordan, 936; P. Klopp, 546; M. Kwinter, 1,248; W. Lessard, 1,014; E. MacKinnon, 1.716; S. Mahoney, 1.872; G. Malkowski, 2.184; G. Mammoliti, 1.092; R. Mancini, 1.890; M. Marland, 1,560; S. Martel, 390; T. Martin, 936; I. Mathyssen, 1,560; G. McCague, 390; C. McClelland, 858; Estate of D. McGuinty, 156; D. McGuinty, 1,170; A. McLean, 2,418; L. McLeod, 936; F. Miclash, 1,560; G. Mills, 1,326; G. Morin, 780; M. Morrow, 1,014; L. Munro, 156; B. Murdoch, 936; S. Murdock, 1,092; S. Offer, 1,716; S. Owens, 2,028; L. O'Connor, 780; H.P. O'Neil, 702; Y. O'Neill, 2,652; A. Perruzza, 1,482; E. Philip, 540; G. Phillips, 1,014, J. Poirier, 624; C. Polsinelli, 234; D. Poole, 1,560; G. Pouliot, 390; D. Ramsay, 390; M. Roberts, 234; R. Runciman, 1,890; T. Ruprecht, 780; I. Scott, 156; T. Silipo, 3,030; J. Sola, 390; G. Sorbara, 936; N. Sterling, 1,950; C. Stockwell, 1,716; B. Sullivan, 936; K. Sutherland, 1,248; D. Tilson, 1,560; D. Turnbull, 1,092; N. Villeneuve, 1,326; B. Ward, 1,326; M. Ward, 2,028; D. Waters, 2,184; P. Wessenger, 780; D. White, 2,247; C. Wildman, 234; F. Wilson, 1,794; G. Wilson, 1,326; J. Wilson, 858; D. Winninger, 2,184; J. Wiseman, 1,860; E. Witmer, 938; L. Wood, 546.

Travelling Expenses (Members of Provincial Parliament) (\$165,350):

D. Abel, 2,142; P. Adams, 706; R. Allen, 995; T. Arnott, 688; B. Ballinger, 1,411; C. Beer, 3,015; G. Bisson, 5,103; J. Bradley, 1,352; M. Brown, 3,485; R. Callahan, 360; S. Campbell, 6; G. Carr, 571; B. Charlton, 351; D. Christopherson, 1,262; M. Churley, 2,884; J. Cleary, 440; S. Conway, 626; D.S. Cooke, 25; M. Cooper, 1,386; S. Coppen, 39; J. Cordiano, 1,634; D. Cousens, 2,061; D.E. Cunningham, 1,653; S. Cureatz, 11; A. Curling, 81; G. Dadamo, 135; H. Daigeler, 1,879; M. Dietsch, 1,464; D. Drainville, 1,976; N. Duignan, 2,373; J. Eakins, 11; M. Elston, 448; H.A. Epp, 1,093; E.L. Eves, 3,805; J. Fawcett, 270; W. Ferguson, 178; R.E. Ferraro, 1,528; D. Fletcher, 735; R. Frankford, 269; A. Furlong, 974; B. Grandmaître, 3.547; C. Haeck, 297; R. Hansen, 1.037; C. Harnick, 2,760; M. Harrington, 3,710; K. Haslam, 1,251; P. Hayes, 1,248; R. Hope, 405; B. Huget, 441; C. Jackson, 2.903; N. Jamison, 1.389; J. Johnson, 11; P. Johnson, 482; L. Jordan, 936; P. Klopp, 317; M. Kwinter, 405; W. Lessard, 476; E. MacKinnon, 2,351; S. Mahoney, 3,844; G. Malkowski, 3,054; G. Mammoliti, 1,934; R. Mancini, 2,415; M. Marland, 1,623; S. Martel, 1,399; T. Martin, 2,129; I. Mathyssen, 1,430; G. McCague, 1,368; Estate of D. McGuinty, 583; D. McGuinty, 2,641; C. McClelland, 1,294; A. McLean, 1,941; L. McLeod, 162; F. Miclash, 6,651; G. Mills, 627; G. Morin, 903; M. Morrow, 763; L. Munro, 849; B. Murdoch, 672; S. Murdock, 1,050; S. Offer, 3,156; S. Owens, 1,381; L. O'Connor, 256; H.P. O'Neil, 1,060; Y. O'Neill, 4,796; A. Perruzza, 899; E. Philip, 2,063; G. Phillips, 512; J. Poirier, 966; C. Polsinelli, 1,003; D. Poole, 1,672; G. Pouliot, 1,247; D. Ramsay, 290; M. Ray, 8; M. Roberts, 1,034; R. Runciman, 1,467; T. Ruprecht, 450; T. Silipo, 2,778; J. Sola, 231; M. Sorbara, 270; N. Sterling, 2,542; C. Stockwell, 785; B. Sullivan, 683; K. Sutherland, 1,014; D. Tilson, 2,015; D. Turnbull, 920; N. Villeneuve, 2,122; B. Ward, 1,258; M. Ward, 1,952; D. Waters, 1,461; P. Wessenger, 461; D. White, 1,187; C. Wildman, 1.344; F. Wilson, 3,484; G. Wilson, 347; J. Wilson, 1,289; D. Winninger, 3,985; J. Wiseman, 1,007; E. Witmer, 552; L. Wood, 680.

Travelling Expenses (Non Members) (\$215,971): Accounts under \$8,000—215,971.

Materials and Supplies (\$1,543,805):

Alpha Consultants Inc., 185,341; Avant Lithographics Inc., 102,543; Charlez Translation Ltd., 57,239; Day Advertising Group Inc., 203,437; Electric Images Inc., 65,746; Ewart Technical Services Ltd., 48,850; Julian S. Smith Architect, 183,807; Ministry of Government Services, 116,292; S and P Data Corp., 72,546; Wright Lighting, 62,061; Accounts under \$42,000—445,943.

(Note: Total Expenditures Above of (\$2,151,857), Restated by Committee:

Standing Committee on Administration of Justice, 84,919; Committee on Administration of Justice-A, 35,718; Standing Committee on Estimates, 399; Standing Committee on Estimates-A, 18,224; Standing Committee on Finance and Economic Affairs, 2,950; Standing Committee on Finance and Economic Affairs-A, 54,784; Standing Committee on General Government, 1,480; Standing Committee on General Government-A. 86,463; Standing Committee on Government Agencies, 43,610; Standing Committee on Government Agencies-A, 44,995; Standing Committee on the Legislative Assembly, 2,524; Standing Committee on the Legislative Assembly—A, 25,748; Standing Committee on the Ombudsman, 1,615; Standing Committee on the Ombudsman—A, 961; Standing Committee on Public Accounts, 46,430; Standing Committee on Public Accounts—A, 16,931; Standing Committee on Regulations and Private Bills, 708; Standing Committee on Regulations and Private Bills-A, 730; Standing Committee on Resources Development, 2,784; Standing Committee on Resources Development—A, 7,519; Standing Committee on Social Development, 10,410; Standing Committee on Social Development—A, 34.589; Special Committee on the Parliamentary Precinct, 166,784; Special Committee on the Parliamentary Precinct-A, 17,023; Select Committee on Education, 16,159; Select Committee on Energy, 18,655; Select Committee on Constitutional and Intergovernmental Affairs, 41,782; Select Committee on Constitutional and Intergovernmental Affairs-A, 435; Select Committee on Ontario in Confederation, 1,366,528.)

Commission on Election Finances (\$2,952,393):

Salaries and Wages (\$608,098):

Temporary Help Services (\$18,683): Accounts under \$42,000—18,683.

Employee Benefits (\$73,438):

Payments for: Canada Pension Plan, 7,267; Group Life Insurance, 942; Long Term Income Protection, 2,155; Employer Health Tax, 8,845; Supplementary Health and Hospital Plan, 3,214; Dental Plan, 3,315; Public Service Pension Fund, 33,531; Unemployment Insurance, 11,183.

Other Benefits: Maternity Leave Allowances, 2,827.

Payments to Other Ministries (\$159):
Accounts under \$42,000—159.

Travelling Expenses (\$54,216):
Accounts under \$8,000—54,216.

Materials and Supplies (\$2,265,900):

BDO Ward Mallette, 46,920; B.G. Nayman, 160,550; Charlez Translation Ltd., 44,694; Madgett Roberts Marlowe Hurren and Partners, 315,661; Ministry of Government Services, 201,582; Tory Tory DesLauriers and Binnington, 145,921; Accounts under \$42,000—1,350,572.

Less: Miscellaneous Recoveries (\$49,259).

Information and Privacy Commission (\$5,588,184):

Salaries and Wages (\$3,101,987):

Temporary Help Services (\$54,984): Accounts under \$42,000—54,984.

Employee Benefits (\$414,124):

Payments for: Canada Pension Plan, 39,600; Group Life Insurance, 5,519; Long Term Income Protection, 12,618; Employer Health Tax, 37,393; Supplementary Health and Hospital

OFFICE OF THE ASSEMBLY -- Concluded

Plan, 18,430; Dental Plan, 19,076; Public Service Pension Fund, 202,709; Unemployment Insurance, 54,748.

Other Benefits: Maternity Leave Allowances, 4,510; Severance Pay, 9,207; Death Benefits, 3,967; Voluntary Exit Options, 6,324.

Workers' Compensation Board, 23.

Travelling Expenses (\$63,877):

Accounts under \$8,000—63,877.

Materials and Supplies (\$2,008,196):

Charlez Translation Ltd., 48,410; Commerce Press Inc., 55,022; Computer Task Group of Canada Inc., 44,769; Crowntek Business Centres Inc., 396,257; Krugarand Corporation, 728,891; Reff Incorporated, 69,790; Accounts under \$42,000—665,057.

Commission on Conflict of Interest (\$207,559):

Salaries and Wages (\$61,255).

Employee Benefits (\$7,744):

Payments for: Canada Pension Plan, 642; Group Life Insurance, 107; Long Term Income Protection, 247; Employer Health Tax, 1,045; Supplementary Health and Hospital Plan, 361; Dental Plan, 371; Public Service Pension Fund, 3,929; Unemployment Insurance, 1,042.

Travelling Expenses (\$22):

Accounts under \$8,000-22.

Materials and Supplies (\$138,538):

G.T. Evans, 124,338; Accounts under \$42,000—14,200.

Total Other Payments85,249,030

Statutory (\$2,033,787)

Contributions To The Legislative Assembly Retirement Allowances Account (\$2.033,787)

Summary of Expenditure

Voted

Salaries and Wages	15,592,119
Employee Benefits	3,126,594
Travelling Expenses	175,991
Other Payments	85,249,030

Statutory

Total Expenditure, Office of the Assembly\$106,177,521

104,143,734

2.033.787

MINISTRY OF THE ATTORNEY GENERAL

Hon. Howard Hampton, Minister Hon. Ian G. Scott, Minister

DETAILS OF EXPENDITURE

Voted

Salaries and Wages (\$252,887,789)

Temporary Help Services (\$6,241,768):

The Barrister's Search Group, 67,286; Consider Us Personnel Inc., 69,475; DGS Group, 388,803; Drake Office Overload, 66,006; Eleanor Michael Personnel Inc., 74,439; Goodwill, 48,859; Jackie Holmes Personnel, 82,923; Kent Legal, 73,311; Kelly Girl Service of Canada Ltd., 141,529; Legal Personnel Consultants, 215,897; Linda Kaye and Associates Inc., 53,707; Manpower Services Ltd., 211,652; Marion Jeffrey Personnel Limited, 73,474; Ministries: Government Services, 201,937; Intergovernmental Affairs, 52,600; Labour, 121,015; Management Board of Cabinet, 1,433,768; Transportation, 78,259; Treasury and Economics, 51,093; P D Bureau (England), 1,644,770; Personnel Resources Wellesley Street Temps, 123,619; Quality Personnel Inc., 63,471; Read, Davis, Walker Management Ltd., 241,503; TOSI Temporary Office Service Inc., 122,077; Tower Total Personnel Service Inc., 57,929; Accounts under \$42,000—482,366.

Employee Benefits (\$46,227,863)

Payments for: Canada Pension Plan, 3,225,084; Long Term Income Protection, 1,374,907; Employer Health Tax, 5,180,426; Supplementary Health and Hospital Plan, 1,474,539; Dental Plan, 1,268,463; Provincial Judges' Benefit Fund, 7,078,000; Public Service Pension Fund, 13,250,766; Unfunded Liability—Public Service Pension Fund, 4,382,747; Unemployment Insurance, 4,120,170.

Other Benefits: Maternity Leave Allowances, 598,902; Attendance Gratuities, 896,564; Severance Pay, 2,155,107; Death Benefits, 26,110; Voluntary Exit Options, 1,024,217.

Workers' Compensation Board, 468,622.

Payments to Other Ministries (\$6,656):
Accounts under \$42,000—6,656.

Less: Recoveries from Other Ministries (\$303,417):
Office Responsible for Womens' Issues, 108,500; Accounts under \$42,000—194,917.

Travelling Expenses (\$6,773,487)

Hon. H. Hampton, 15,000; Hon. I.G. Scott, 12,079; M. Hogan, 7,191; C.K. Abankwa-Harris, 10,266; J. Adams, 22,121; C.B. Allott, 16,249; H.T. Andrews, 12,850; F.M. Armstrong, 8,930; T.C. Arseneault, 8,158; D. Baig, 15,276; A.B. Ball, 17,907; J.D. Bark, 8,527; P.A. Barnes, 11,081; K.A. Beal, 10,713; D. Beatch, 8,786; R.N. Beaudoin, 17,176; L.A. Beaulieu, 14,959; A.L. Birnbaum, 8,405; J.B. Bloch, 9,084; B.A. Boston, 9,080; A. Bradley-Dufour, 10,185; G.H. Burns, 8,449; E.C. Burton, 22,352; J.H. Caldbick, 11,411; G.A. Campbell, 18,939; B. Cavion, 32,357; L. Cavion, 13,465; A.J. Chapman, 8,438; W.S. Chmiel, 14,810; P.E. Clark, 10,732; R.D. Clarke, 8,905; A.J. Clement, 26,657; M. Clement, 25,187; G.E. Cloutier, 24,214; W.W. Cohen, 9,645; D.S. Colbourne, 8,658; S.R. Cole, 8,490; J. Corelli, 8,157; J. Cowan, 9,419; J.E. Crawford, 15,781; R.D. Cummine, 13,300; J.A. Currie, 9,061; R.A. Dafoe, 19,458; J.F. Dale, 19,606; A. Delfino, 14,015; G.F. Demarco, 9,051; M.P. Di Simone, 9,514; E. Doney, 11,828; N.S. Douglas, 15,538; D.C. Downie, 9,680; R.G. Dozois, 8,967; R. Ducharme, 15,612; C. Dufresne, 15,803; P.W. Dunn, 13,109; J.D. Evans, 31,583; C. Fitzgerald, 17,741; W.F. Fitzgerald, 10,978; R.J. Flaherty, 19,365; K.E. Fournier, 9,715; R.N. Fournier, 24,443; K.E. Fowke, 21,271; D.G. Fraser, 11,909; D.L. Fuller, 15,692; M.J.

Gauvreau, 8,342; G.N. Glaude, 17,426; P.S. Glowacki, 15,942; S.J. Goddard, 10,256; B.J. Gover, 26,340; K.C. Gowdey, 9,154; R.R. Griffis, 13,141; A.L. Guay, 11,938; T. Hall, 18,429; C.R. Harris, 8,857; G.A. Harron, 20,178; M.J. Hatton, 14,990; S.M. Hobbs, 8,950; P.H. Howden, 16,089; R.E. Hunter, 17.920; P.W. Hurrell, 11,726; L. Hurteau, 9,844; R.A. Ingram, 14,131; R.C. Jackson, 9.372; M.E. Johnson, 18,681; J.B. Johnston, 8,405; S.F. Jolly, 9,000; K.S. Joseph, 24,624; L. Kaplanis, 19,657; N.M. Katary, 32,295; G.F. Keay, 13,173; G.A. Keefer, 8,467; S.E. Kingstone, 10,428; M.L. Kinnunen, 9,759; D.K. Kirkland, 12,542; D.M. Lafraniere, 8,720; R. Lajoie, 13,804; R. Lalande, 13,397; H.H. Lancaster, 11,955; P.M. Langlois, 9,650; G.S. Lapkin, 23,870; R.M. Le Sarge, 23,986; J.G. Lebel, 9,354; J.S. Lee, 8,290; B.W. Lennox, 15,596; N. Lewsey, 18,545; E. Libman, 8,645; S.B. Linden, 18,521; J. Little, 16,330; B.W. Long, 14,140; L.J. Lowenberger, 18,421; G.J. Lyon, 10,597; R.S. Mackenzie, 18,405; S.C. MacLean, 17,697; W.G. Mahaffy, 11,452; T. Maslach, 12,948; R.G. Masse, 11,135; M.L. Mathieson, 14,217; A.A. Mazurski, 19,556; L.W. McConnery, 10,000; D.E. McGarry, 20,573; L.J. McGuigan, 19,962; B.W. McLoughlin, 8,971; D.H. McRobb. 14.350; G.E. Michel. 23.002; H.M. Mick, 8.068; C.M. Millar, 8.459; J. Mills, 12.525; D.J. Milne, 13,994; D. Mitchell, 11,296; H. Momotiuk, 25,207; W.R. Morency, 9,606; R.N. Morris, 13,690; M.A. Mousseau, 10,509; A.D. Murphy, 12,715; E.F. Murphy, 16,135; L.A. Nicol, 9,057; M.J. Nolan, 9,894; R.D. Owen, 12,515; H.S. Paisley, 9,863; G.M. Paniwani, 9,402; C.H. Paris, 11,782; C.E. Perkins, 9,244; G.M. Perry, 11,415; G.J. Petmanis, 11,572; R.J. Proulx, 32,342; J.H. Reynolds, 8,578; R. Richards, 11,434; A.B. Ritchie, 11,372; J.M. Ritchie, 11,856; R.W. Rodman, 17.548; R.A. Ross, 11.138; L.D. Rossi, 12.153; J. Roud, 9,777; W.M. Saranchuk, 11.249; V. Sharp, 13,576; A.D. Sheffield, 12,177; H.W. Silverman, 10,173; A.D. Smith, 22,566; J. Stein, 8,475; S. Stewart, 11,182; G.W. Swayze, 8,855; P.M. Taylor, 9,251; G.I. Thomson, 26,314; T.C. Tierney, 8,562; J.R. Tomlinson, 16,773; M.W. Tuck, 10,878; A. Vanderveen, 13,927; H.A. Vogelsang, 8,994; M.B. Walker, 14,335; R.J. Walmsley, 8,462; R.J. Walneck, 29,482; J. Watson, 8.616; F.W. Watty, 17,272; A.R. Webster, 11,148; B.R. Whetham, 8,750; D.M. Wylie, 8,262; T. Yao, 14,046; R.A. Young, 11,652; M.A. Zuker, 10,038; Accounts under \$8,000-4,311,853.

Other Payments (\$252,075,682)

Materials, Supplies, etc. (\$116,131,898):

AB Dick Co. of Canada Ltd., 42,908; P.C. Abinakle, 72,072; ABS Group Inc., 103,676; Accuforms, 107,544; Adamson Industrial Design Inc., 96,000; Allseating Corporation, 120,658; F.J. Amyotte, 53,607; R.R. Anger, 80,075; Antares Electronics Inc., 107,982; Arrow Electronics Canada Ltd., 184,752; Artistic Stationery Company Ltd., 186,186; Associates in Psychiatry, 92,953; AT and T Canada Inc., 302,304; Aysh Installation Management Ltd., 55,665; Babboo Office Services Ltd., 125,483; G.J. Barker, 72,433; Barry Office Services Ltd., 77,336; R. Beck, 52,862; R.M. Belcastro, 54,972; Bell Canada, 2,812,427; Bell Information Systems, 867,555; Bell Technical Services, 60,474; T. Bera, 49,939; W.A. Blair, 44,400; S.G. Bloxom, 49,013; R.E. Bogusky, 73,655; J.M. Bondy, 52,884; M.E. Boose, 57,402; B.L. Booth, 53,184; Bordaire Limited, 61,152; Borden and Elliot, 154,012; Bowden's Information Services Ltd., 45,001; Bowne of Toronto, 69,323; A. Brandon, 42,917; Brink's Canada Limited, 43,425; B.V. Brown. 52,278; W.H. Brownell, 50,939; Bull HN Information Systems Ltd., 44,426; Business Data Services Limited, 481,826; Business World, 64,550; Butterworths and Co. (Canada) Ltd., 309,592; Canada Law Book Inc., 1,104,193; Canada Post Corporation, 2,423,021; Canadian Bar Association-Ontario, 97,102; Canadian Corps of Commissionaires, 2,130,493; Canadian Ethnocultural Council, 47,500; Carswell Co. Ltd., 1,313,041; W. Casey, 48,505; Cassels, Brock and Blackwell, 83,980; K.N. Chan, 122,928; Chartwell I R M Inc., 156,415; Chenier Abell Lebel and Moore, 88,884; Chestnut Park Hotel, 117,725; Choice Information Systems Inc., 46,200; Clarke Institute of Psychiatry, 2,654,093; Co-Op Cabs Associated Toronto Ltd., 44,964; Cole Business Furniture, 59,979; The Communique Group Inc., 64,031; Compu-Redi, 75,282; Compugen Systems Ltd., 737,750; The Computer Media Group, 117,405; Computerland, 139,347; B. Connolly, 54,816; The Coopers and Lybrand Consulting Group, 150,000; The Corp. of the City of Thunder Bay, 47,392; Cotech Computers Inc., 43,967; D.J. Cowan, 45,955; E.A. Cowie, 58,902; Crain-Drummond Inc., 291,770; N. Crisante, 51,294; C.A. Crockett, 67,040; Crowntek Business Centres Inc., 86,902; Dr. J.J. Curtin, 48,182; D. Shuter Robes Ltd., 223,511; Dale Intermediaries Ltd., 143,937; Data Business Forms, 289,013; DataFile, 201,611; K.F. Dear, 43,730; Direct Software Services Inc., 163,169; DMR and

Associates, 2,673,396; Dover Corporation (Canada) Ltd., 55,800; J.P. Dow, 52,916; DSI Industries Inc., 55,923; Dun and Bradstreet Software Services, 49,734; Durham Regional Police Force, 48,456; M.P. Eberhard, 110,613; Ellis Research Associates Inc., 52,700; Emex Systems Inc., 62,216; Enterprise Ford Sales Ltd., 67,233; Entre Computer Center, 58,735; Ernst and Young Inc., 56,578; J. Farnum, 57,639; Fasken Campbell Godfrey, 85,385; K.P. Fawcett, 52,589; The Filemart, 186,587; Financial Systems Implementation, 219,479; Flynn McNeil Raheb and Assoc. Ltd., 121,594; J.P. Ford, 52,682; Georgian Bay Telephone Systems Ltd., 101,326; L.M. Gibson, 50,571; Global Upholstery Co. Ltd., 117,393; K.R. Goodman, 55,853; H.F. Gorewicz, 61,176; Grand and Toy Ltd., 315,909; P.F. Gray, 54,508; S.M. Green, 49,021; G. Greenway, 45,169; Group Four Furniture Inc., 87,237; H and R Developments. 305,862; L.A. Haller, 74,260; Halton Regional Police Force, 42,504; Hamilton, Appotive, 45,897; Hamilton-Wentworth Regional Police Force, 48,510; Hanover Typocraft Ltd., 92,611; E.H. Hare, 45,440; Helson Walkling and Sherman, 55,339; G.C. Hewson, 45,354; C.E. Hickling, 54,948; T.M. Hill, 55,510; Hinkson Reporting Services Inc., 43,847; Holiday Inn, 159,689; A. Hollinrake, 60,665; R.L. Hurren, 51,033; C.V. Hurst, 46,494; IBM Canada Ltd., 438,270; Idea Courier (Canada) Ltd., 1,082,300; Impact Business Forms Limited, 145,415; Informco Inc., 208,057; Innotech Inc., 53,736; Inter-City Papers Ltd., 261,103; James and Reeves, 55,602; M.J. Janzen, 52,336; JG Transportation, 52,800; P.L. Jordan, 59,644; Kawartha Family Court Assessment Service, 44,505; L.J. Kay, 50,974; M.A. Kelly, 53,470; Ken Roberts Computer Consultants Inc., 63,630; Kodak Canada Inc., 672,464; P. Krause, 42,963; S. Landell, 44,604; Langmuir Mangialardo Advertising Inc., 619,689; Lanier Canada Inc., 368,826; A.J. Lavender, 71,466; The Law Society of Upper Canada, 72,067; E.F. Leavers, 44,682; O.F. Lent, 60,102; J.I. Levitt, 55,555; L. Litwiller, 52,107; London Family Court Clinic Inc., 84,730; London Police Force, 55,332; D. Lowry, 85,087; Mackey Bailey and Korb, 81,880; Magill Business Forms, 52,733; Magnatronics, 89,854; E.A. Maguire, 76,863; L.L. Malarczuk, 45,377; A.I. Malcolm, 46,830; B.J. Marko, 46,359; Marksall Signs Ltd., 55,606; B. Martin, 101,640; S.M. Matchett, 48,130; McBee Systems of Canada Inc., 94,445; S.M. McBride, 58,612; McCutcheon Business Forms Ltd., 202,647; C.A. McDermott, 48,898; E.J. McGoey, 45,515; Media Buying Services Ltd., 623,625; Memorex Telex Inc., 249,775; Metro Envelope Ltd., 277,826; Metro Toronto Special Committee on Child Abuse, 70,200; Metropolitan Toronto Police, 188,877; Micromedia Ltd., 43,710; J.H. Millar, 49,374; Miller Thomson, 58,126; D.J. Millstone, 76,478; Ministries: Correctional Services, 303,231; Government Services, 19,044,962; Management Board of Cabinet, 97,062; Natural Resources, 65,008; Office Responsible for Native Affairs, 61,295; P. Mitchell, 50,884; Moore Business Forms and Systems Ltd., 129,139; A. Newell, 45,227; Norex Leasing Inc., 118,530; Northern Telephone Ltd., 63,948; Office Equipment Company of Canada, 45,747; Office Specialty, 86,812; Olivetti Systems and Networks Canada Ltd., 3,282,739; M.T. O'Toole, 52,749; L.M. Paradis, 53,070; Peat Marwick Stevenson and Kellogg, 42,951; Peat Marwick Thorne, 303,135; T. Pelpola, 55,604; Phoenix Information Systems Ltd., 95,918; Pitney Bowes, 65,109; Price Waterhouse, 62,564; The Printing House Ltd., 46,801; Prism Data Services Ltd., 98,728; Professional Computer Consultants Group Ltd., 282,111: Pulvermacher, Stevens, and Assoc., 79,335; Purolator Courier Ltd., 280,591; Queen City Bedding Co. Ltd., 102,547; Queen Street Mental Health Centre, 175,775; Queen's Landing Inn, 68,361; R. Ramnarine, 62,711; B.J. Reade, 60,464; Receiver General for Canada. 163,317; Recycle Systems Office Products, 157,688; D.J. Reeve, 81,084; Reff Incorporated, 423,773; The Regional Municipality of Peel, 111,602; W.T. Reinhardt, 50.841; Remtron Office Systems Ltd., 94,492; R. Richards, 77,675; M.A. Robb, 58,610; R. Romain, 66,636; Rosedale Livery Limited, 247,462; Royal York Hotel, 53,336; Sawers, Liswood, Scott, Hickman, 51,363; A.E. Schattmann, 43,024; Sensyst Inc., 149,898; Sentry Envelopes Limited, 119,608; Sheridan College of Applied Arts and Technology, 59,274; Sidus Systems Canada Inc., 126,279; Snyder Furniture Limited, 461,712; Socio-Cultural Research and Training, 57,970; R. Stafford and Associates Ltd., 285,150; C. Starr, 43,859; D.I. Stewart, 52,131; W.H. Stewart, 49,240; Stirling Douglas Group, 96,378; STM Systems Corp., 73,915; Strategic Resources Inc., 169,466; Sybex, 42,000; Systems Business Forms Limited, 88,168; T O C Consulting. 129,845; Technology Transfer, 100,989; Tecsys Inc., 43,100; Tippet-Richardson Ltd., 55,148; Tory Tory DesLauriers and Binnington, 68,090; Total Office Systems Ltd., 409,488; R.A. Trachy, 45,434; Triform Business Systems Ltd., 110,276; TV Ontario, 400,025; Unisys

Canada Inc., 119,476; University of Ottawa, 248,922; The University of Western Ontario, 83,469; D.V. Usher, 64,958; V.B.M. Inc., 81,531; Valcoustics Canada Ltd., 42,401; G.R. Van Walleghem, 45,799; VGL Consulting, 109,114; Victor Pierobon Consultants Ltd., 74,588; Village Communications, 51,624; Vipra Labs Inc., 57,838; J.M. Viva, 51,618; Voyageur Airways, 90,686; D.P. Wahlberg, 48,004; Walsten Air Service, 241,387; Waterloo Regional Police Force, 64,774; J.R. Wee, 48,700; F. Weinper, 43,523; Westbridge Systems Corporation, 1,400,971; The Westbury Hotel, 42,162; E. Wiley, 47,838; T. Wolder, 64,254; J. Yip, 44,361; J.C. York, 57,057; M.J. Zaitzeff, 44,229; 4 Office Automation Ltd., 1,780,927; Accounts under \$42,000—45,595,085.

Royal Commissions (\$3,079,137):

Administration (\$63,228):

Assist with the administration and support of Royal Commissions and Judicial Inquiries.

Salaries and Wages (\$37,196):

Accounts under \$42,000-37,196.

Employee Benefits (\$6,907):

Payments re: Canada Pension Plan, Group Life Insurance, Unemployment Insurance—6,907.

Other Payments (\$19,125):

Accounts under \$42,000-19,125.

Role of Independent Paralegals (\$100,282):

To review and make recommendations as to which legal services if any, paralegals should be permitted to deliver. Should they be allowed to deliver any services, the report will also include recommendations on which approach, if any, should be utilized in regulating paralegals.

Other Payments (\$100,282):

Thorn Press Ltd., 53.059; Accounts under \$42.000—47.223.

Houlden Inquiry (\$158,225):

Commission of Inquiry into the relationship between certain corporations/individuals and elected/non-elected Public Officials.

Salaries and Wages (\$13,764):

Accounts under \$42,000-13,764.

Employee Benefits (\$6,626):

Payments re: Canada Pension Plan, Group Life Insurance, Unemployment Insurance—6.626.

Travelling Expenses (\$1,251):

Accounts under \$8,000—1,251.

Other Payments (\$136.584):

Metropolitan Toronto Police, 54,512; Accounts under \$42,000—82,072.

Houlden Records Review (\$289,694):

To report upon and make recommendations to the Attorney General concerning the disposition of the material generated and collected by the Houlden Inquiry.

Salaries and Wages (\$49,860).

Employee Benefits (\$6,187):

Payments re: Canada Pension Plan, Group Life Insurance, Unemployment Insurance—6,187.

Travelling Expenses (\$564):

Accounts under \$8,000-564.

Other Payments (\$233,083):

Blake Cassels and Graydon, 67,710; Metropolitan Toronto Police, 54,646; Price Waterhouse, 82,552; Accounts under \$42,000—28,175.

Niagara Regional Police Force (\$2,467,708):

To inquire into, report upon, and make recommendations with respect to the operation and administration of the Niagara Regional Police Force since its inception in 1971.

Salaries and Wages (\$252,216):

Attorney General of Ontario, 191,005; Accounts under \$42,000—13,218.

Temporary Help Services (\$47,993):

P.D. Bureau (England), 42,835; Accounts under \$42,000—5,158.

Employee Benefits (\$39,426):

Payments re: Canada Pension Plan, Group Life Insurance, Unemployment Insurance—39.426.

Travelling Expenses (\$37,617):

Accounts under \$8,000-37,617.

Other Payments (\$2,138,449):

Atchinson and Denman Court Reporting Services Ltd., 150,654; K.L. Dunlop, 71,062; Fasken Campbell Godfrey, 666,740; F.E. McWatt, 48,455; Metropolitan Toronto Police, 474,600; Regional Municipality of Niagara Police Services Board, 250,000; McNaughton Reid, 104,765; The Law Service Bureau, 63,508; Accounts under \$42,000—308,665.

Grants, Subsidies, etc. (\$161,350,711):

Contribution to Legal Aid Fund, Law Society of Upper Canada (\$149,081,400): Legal Aid Fund, Law Society of Upper Canada, 149,231,400.

Less: Recoveries from Other Ministries (\$150,000): Office Responsible for Women's Issues, 150,000.

Compensation to Victims of Crime (\$10,068,401):

Sundry Persons in accordance with the Law Enforcement Compensation Act, 10,068,401.

Native Court Worker Program (\$1,074,939):

Ontario Federation of Indian Friendship, 884,237; Accounts under \$105,000—190,702.

Canadian Judicial Centre, 143,973.

Community/Citizen Groups Support, 430,704.

Frontenac Family Referral Service, 114,519.

Account under \$105,000-436,775.

Less: Recoveries from Other Ministries re: Seconded Common Legal Services and Civil Law Office (\$28.486.064):

Agriculture and Food, 670,909; Attorney General, 1,022,728; Citizenship, 69,855; Colleges and Universities, 104,784; Community and Social Services, 1,558,930; Consumer and Commercial Relations, 2,481,608; Correctional Services, 408,521; Culture and Communications, 615,060; Education, 569,326; Energy, 333,013; Environment, 2,875,372; Financial Institutions, 1,792,275; Office of Francophone Affairs, 113,931, Government Services, 1,493,376; Health, 1,949,862; Housing, 1,977,955; Human Resources Secretariat, 176,679; Industry, Trade and Technology, 867,367; Labour, 2,058,642; Management Board of Cabinet, 112,512; Municipal Affairs, 968,692; Office Responsible for Native Affairs, 76,335; Natural Resources, 1,486,552; Northern Development and Mines, 467,831; Rent Review Hearing Board, 463,112; Revenue, 1,086,864; Skills Development, 133,584; Solicitor General, 932,509; Tourism and Recreation, 253,575; Transportation, 939,487; Treasury and Economics, 421,809; Accounts under \$42,000—3,009.

Statutory (\$6,886,995)

Minister's Salary (\$31,749)

Hon. H. Hampton	October 1, 1990 to March 31, 1991	15,875
Hon. I.G. Scott .	April 1, 1990 to September 30, 1990	15,874

Parliamentary Assistant's Salary (\$9,808)

P. Wessenger October 1, 1990 to March 31, 1991	4,904
C. Polsinelli	4,904

The Proceedings Against the Crown Act (\$4,587,802)

Corporation of the Town of Strathroy and the Board of Commissioners of Police for the Town of Strathroy, 200,000; Gateway Building and Supply Limited, 325,000; Hunter, John and Sarah, 51,607; Johnson, Stanley Gordon, 754,218; Lyons, Gordon, Iacono, Smith and Berkow, 94,000; Nelles, Susan, 65,000; Ontario Teachers' Federation, 207,700; Schwartz, Abe, 2,750,000; Watters, Williamina, 61,385; Accounts under \$42,000—78,892.

Payments under the Ministry of Treasury and Economics Act (\$1,512,238)

Allowances to Supreme Court Judges (\$244,210)


Allowances under \$42,000—244,210.

Allowances to District Court Judges (\$501,188)

Allowances under \$42,000-501,188.

Summary of Expenditure

Voted		
Salaries and Wages	252,887,789	
Employee Benefits	46,227,863	
Travelling Expenses	6,773,487	
Other Payments	252,075,682	
Statutory		557,964,821 6,886,995
Total Expenditure, Ministry of the Attorney General		\$564,851,816



CABINET OFFICE

DETAILS OF EXPENDITURE

Voted

Salaries and Wages (\$4,115,449)

Temporary Help Services (\$392,696):

Management Board of Cabinet, 126,160; Manpower Temporary Services, 87,233; University of Toronto, 45,148; Accounts under \$42,000—134,155.

Payments to Other Ministries (\$572,695):

Attorney General, 50,010; Community and Social Services, 47,362; Education, 51,459; Financial Institutions, 63,336; Intergovernmental Affairs, 47,136; Management Board of Cabinet. 45,109; Accounts under \$42,000-268,283.

Less: Recoveries from Other Ministries (\$519,725):

Intergovernmental Affairs, 54,590; Management Board of Cabinet, 252,011; Municipal Affairs, 115,930; Transportation, 63,700; Accounts under \$42,000—33,494.

Employee Benefits (\$722,973)

Payments for: Canada Pension Plan, 51,826; Employer Health Tax, 76,925; Public Service Pension Fund, 287,258; Unfunded Liability-Public Service Pension Fund, 110,923; Unemployment Insurance, 81,104; Accounts under \$42,000—50,305.

Other Benefits (\$36,859):

Accounts under \$42.000-36.859.

Payments to Other Ministries (\$103,378):
Accounts under \$42.000—103.378

Accounts under \$42,000—103,378.

Less: Recoveries from Other Ministries (\$75,605): Accounts under \$42,000—75,605.

Travelling Expenses (\$46,444)

P. Barnes, 6,694; Accounts under \$8,000—39,750.

Other Payments (\$1,873,363)

Materials, Supplies, etc. (\$1,873,363):

Circle Graphics, 48,374; Contractors Network Corporation, 124,548; Crowntek Business Centres Inc., 77,933; Entré Computer Centre, 61,299; Hamilton Computer Sales and Rentals, 56,616; Legislative Assembly General Fund, 70,892; Microbest Computers Inc., 91,948; Ministries; Government Services, 210.665; Office of the Premier, 156.876; P. Suma Consulting, 45.151; Smed Manufacturing Limited, 72,991; Xerox Canada Inc., 65,868; Accounts under \$42,000—845,788.

Less: Recoveries from Other Ministries (\$55,586): Accounts under \$42,000—55,586.

CABINET OFFICE — Concluded

Summary of Expenditure

			-1	
V	α	0	a.	
•	V	v	u	

Salaries and Wages	4,115,449
Employee Benefits	722,973
Travelling Expenses	46,444
Other Payments	1,873,363
Total Expenditure, Cabinet Office	\$6,758,229

OFFICE OF THE CHIEF ELECTION OFFICER

Warren R. Bailie, Chief Election Officer

DETAILS OF EXPENDITURE

Voted

Salaries and Wages (\$758,503)

Employee Benefits (\$111,750)

Payments for: Public Service Pension Fund, 46,334; Accounts under \$42,000—65,416.

Statutory—The Election Act (\$41,597,078)

Temporary Help Services (\$1,187,405)

Quantum Management Services Ltd., 113,685; Ministry of Treasury and Economics, 790,111; Accounts under \$42,000—283,609.

Travelling Expenses (\$25,173)

Accounts under \$8,000-25,173.

Other Payments (\$7.805.713)

Materials, Supplies, etc. (\$7,805,713):

AES Company, 261,862; Barnes Security Services (1987) Ltd., 90,897; Bell Canada, 69,304; Business Data Services Ltd., 121,350; Canada Post Corporation, 2,399,543; CGI Information Systems and Management Consultants Inc., 222,842; Clientelle Graphics Ltd., 50,245; Desmarais Forever, 79,208; Ethnic Ad Inc., 233,608; Hamilton Computer Sales and Rental, 122,484; JHF Productions Canada Limited, 42,545; Kuper Productions Ltd., 67,294; Lithotech Inc., 60,811; Media Buying Services Ltd., 2,218,738; Ministies: Government Services, 435,774; Revenue, 79,726; Moore Business Forms and Systems Ltd., 78,370; Peregrine Communications Inc., 93,788; PIR Communications Inc., 97,281; Southam Paragon Graphics Limited, 52,327; Accounts under \$42,000—927,716.

Electoral District Payments (\$32,578,787)

Algoma, 184,086; Algoma-Manitoulin, 183,256; Beaches-Woodbine, 191,087; Brampton North. 266,562; Brampton South, 346,873; Brantford, 246,986; Brant-Haldimand, 273,378; Bruce, 256,551; Burlington South, 244,997; Cambridge, 258,557; Carleton, 283,984; Carleton East, 292,322; Chatham-Kent, 226,651; Cochrane North, 173,523; Cochrane South, 229,800; Cornwall, 224,183; Don Mills, 224,395; Dovercourt, 188,815; Downsview, 220,443; Dufferin-Peel, 245,507; Durham Centre, 283,423; Durham East, 274,885; Durham West, 342,085; Durham-York, 301,295; Eglinton, 229,559; Elgin, 263,344; Essex-Kent, 242,840; Essex South, 240,115; Etobicoke-Humber, 247,267; Etobicoke-Lakeshore, 288,092; Etobicoke-Rexdale, 214,308; Etobicoke West, 237,731; Fort William, 223,209; Fort York, 234,784; Frontenac-Addington, 245,481; Grey, 296,812; Guelph, 279,871; Halton Centre, 318,627; Halton North, 213,341; Hamilton Centre, 250.094; Hamilton East, 218.531; Hamilton Mountain, 269.949; Hamilton West, 261.566; Hastings-Peterborough, 232,670; High Park-Swansea, 208,088; Huron, 216,669; Kenora, 199,858; Kingston and the Islands, 257,947; Kitchener, 257,011; Kitchener-Wilmot, 274,860; Lake Nipigon, 192,207; Lambton, 224,500; Lanark-Renfrew, 322,573; Lawrence, 200,246; Leeds-Grenville, 256,317; Lincoln, 249,748; London Centre, 260,590; London North, 306,816; London South, 296,844; Markham, 365,218; Middlesex, 292,070; Mississauga East, 255,412; Mississauga North, 262,911; Mississauga South, 245,745; Mississauga West, 355,505; Muskoka-Georgian Bay, 325,228; Nepean, 259,773; Niagara Falls, 218,057; Niagara South, 215,565; Nickel Belt, 162,666; Nipissing, 259,645; Norfolk, 269,128; Northumberland, 279,170; Oakville South, 228,252;

OFFICE OF THE CHIEF ELECTION OFFICER - Concluded

Oakwood, 195,867; Oriole, 184,906; Oshawa, 248,432; Ottawa Centre, 226,413; Ottawa East, 236,140; Ottawa-Rideau, 261,822; Ottawa South, 212,845; Ottawa West, 256,496; Oxford, 253,477; Parkdale, 161,656; Parry Sound, 234,397; Perth, 235,570; Peterborough, 277,963; Port Arthur, 239,572; Prescott and Russell, 366,223; Prince Edward-Lennox-South Hastings, 218,668; Quinte, 250,663; Rainy River, 162,140; Renfrew North, 262,428; Riverdale, 194,044; St. Andrew-St. Patrick, 250,045; St. Catharines, 226,786; St. Catharines-Brock, 227,575; St. George-St. David, 238,259; Sarnia, 219,192; Sault Ste. Marie, 293,282; Scarborough-Agincourt, 251,884; Scarborough Centre, 221,103; Scarborough East, 249,968; Scarborough-Ellesmere, 212,472; Scarborough North, 267,120; Scarborough West, 233,461; Simcoe Centre, 322,936; Simcoe East, 277,570; Simcoe West, 284,131; Stormont, Dundas and Glengarry, 261,938; Sudbury, 250,944; Sudbury East, 240,926; Timiskaming, 198,592; Victoria-Haliburton, 279,169; Waterloo North, 280,323; Welland-Thorold, 228,974; Wellington, 268,363; Wentworth East, 257,660; Wentworth North, 259,770; Willowdale, 284,665; Wilson Heights, 250,808; Windsor-Riverside, 260,006; Windsor-Sandwich, 231,511; Windsor-Walkerville, 247,508; York Centre, 525,966; York East, 244,410; York Mills, 209,759; York North, 263,632; York South, 206,188; Yorkview, 181,715.

Summary of Expenditure	
Voted	
Salaries and Wages	
	870,253
Statutory	41,597,078
Total Expenditure, Office of the Chief Election Officer	\$42,467,331

MINISTRY OF CITIZENSHIP

Hon. Elaine Ziemba, Minister Hon. Robert C. Wong, Minister

DETAILS OF EXPENDITURE

Voted

Salaries and Wages (\$19,172,244)

Temporary Help Services (\$618,846):

Kelly Temporary Services Ltd., 100,888; Management Board of Cabinet, 223,826; Accounts under \$42,000—294,132.

Payments to Other Ministries/Agencies (\$433,682):

Culture and Communications, 170,558; Office for Disabled Persons, 47,420; Accounts under \$42,000—215,704.

Less: Recoveries from Other Ministries (\$159,044):

Industry, Trade and Technology, 44,893; Labour, 49,317; Accounts under \$42,000—64,834.

Employee Benefits (\$3,235,610)

Payments for: Canada Pension Plan, 264,594; Group Life Insurance, 31,377; Long Term Income Protection, 161,189; Employer Health Tax, 359,481; Supplementary Health and Hospital Plan, 117,368; Dental Plan, 95,848; Public Service Pension Fund, 1,092,546; Unfunded Liability—Public Service Pension Fund, 301,030; Unemployment Insurance, 429,927.

Other Benefits: Maternity Leave Allowances, 78,267; Severance Pay, 207,717; Voluntary Exit Options, 9,862.

Payments to Other Ministries (\$130,402):

Culture and Communications, 61,217; Accounts under \$42,000—69,185.

Less: Recoveries from Other Ministries/Agencies (\$43,998):
Accounts under \$42,000—43,998.

Travelling Expenses (\$1,432,420)

Hon. E. Ziemba, 2,562; Hon. R.C. Wong, 796; G. Malkowski, 445; D. Cooke, 2,263; R. Norberg, 4,861; G. Besharah, 19,424; M. Branch, 11,665; M. Buffington, 13,597; W. Burns, 9,497; C. Caffrey, 9,139; G. Chaput, 15,223; J. Cochrane, 19,446; R. Dickson, 13,604; M. Douglas, 8,005; A. Farraway, 19,427; K. Fraser-Hominick, 8,124; C. Frazee, 20,238; S. Gill, 9,671; I. Hilton, 11,732; S. Jostman, 11,045; R. Kahgee, 8,828; E. Kishkon, 12,081; V. Lakhani, 21,719; J. Leduc, 11,541; R. Luther, 17,286; A. MacDonald, 8,726; E. Miller, 9,375; S. O'Connor, 23,136; L. Orr, 38,813; J. Polley, 12,371; J. Porter, 13,337; R. Potvin, 23,043; N. Recollet, 26,311; P. Sabourin, 22,307; M. Schreiter, 13,003; F. Serpell, 8,208; D. Skwarok, 12,611; F. Somerset, 10,476; J. St. Onge, 16,776; P. Vandenberk, 9,402; S. Wabegijig, 8,261; D. Welch, 19,352; L. Woh-Peng, 9,152; S. Yacoub, 12,536; U. Zaidi, 8,615; Accounts under \$8,000—844,390.

Other Payments (\$31,115,832)

Materials, Supplies, etc. (\$9,679,631):

Architech Microsystems Inc., 165,061; Bell Canada, 60,552; Bellmore and Moore Barristers and Solicitors, 45,989; Compugen Systems Ltd., 83,086; Digital Equipment of Canada Ltd., 109,748; Frances Henry, 55,050; Jangles Productions, 51,948; Langmuir Mangialardo, 166,685; League for Human Rights-B'Nai Brith Canada, 50,250; Ministries: Attorney General, 151,855; Community and Social Services, 299,245; Consumer and Commercial Relations.

MINISTRY OF CITIZENSHIP — Continued

95,000; Correctional Services, 174,429; Culture and Communications, 685,948; Office for Disabled Persons, 157,700; Education, 244,142; Government Services, 412,225; Health, 49,800; Housing, 165,000; Industry, Trade and Technology, 122,028; Labour, 455,405; Management Board of Cabinet, 209,469; Municipal Affairs, 52,944; Natural Resources, 101,490; Northern Development and Mines, 51,467; Office for Senior Citizens Affairs, 151,697; Skills Development, 55,000; Solicitor General, 159,874; Tourism and Recreation, 52,260; Transportation, 138,352; Office Responsible for Women's Issues, 101,901; Nethercut and Company Ltd., 50,464; O.I. Personnel Services Ltd., 42,840; Osgoode Technical Translations, 273,575; Patrick Office Inc., 94,898; Source Data Products (Eastern), 81,429; City of Toronto, 79,140; Toshiba of Canada Ltd., 65,309; Accounts under \$42,000—4,116,376.

Less: Recoveries from Other Ministries/Agencies (\$692,388):

Management Board of Cabinet, 76,380; Northern Development and Mines, 259,087; Office Responsible for Women's Issues, 329,242; Accounts under \$42,000—27,679.

Grants, Subsidies, etc. (\$27,447,761):

Afghan Association of Ontario (Canada), 155,219; Barbra Schlifer Commemorative Clinic, 182,582; Calart Enterprises and Superior Petroleum Maintenance Ltd., 105,175; Can-Am Indian Friendship Centre, 283,352; Caribbean Cultural Committee, 176,327; Catholic Immigration Centre, 337,425; Centre for Spanish Speaking Peoples, 120,161; Chinese Information and Community Services, 181,995; Chippewas of Sarnia Band Council, 162,585; Chippewas of Georgina Island, 225,000; Conrich Trucking, 106,575; Costi-lias Immigrant Services, 514,557; Davenport-Perth Neighbourhood Centre, 122,076; Dixon Hall, 117,718; Fort Erie Native Friendship Centre, 329,909; Fort Severn First Nation, 450,000; Ginoogaming First Nation, 418,907; Hamilton Regional Indian Centre, 319,629; Information Niagara, 110,169; Institut Culturel et Social de Vanier, 514,392; Jabbee Air Service and Nishnawbe Aski-Development Fund, 111,082; Kingston and District Immigrant Services, 169,813; Kitchener-Waterloo Multicultural Centre Inc., 144,053; London Cross Cultural Learner Centre, 112,661; Metro Toronto Library Board, 490,022; Ministries: Attorney General, 171,544; Citizenship, 1,623,189; Culture and Communications, 1,335,190; Education, 517,267; Housing, 330,000; Office Responsible for Women's Issues, 206,558; Mohawk Council of Akwesasne, 156,637; Moose Factory First Nation, 627,651; Multicultural Association of Northwestern Ontario, 117,424; Native Canadian Centre of Toronto, 319,756; Northern Sounds and Systems Inc., 106,637; Ontario Council of Agencies Serving Immigrants, 133,827; Ottawa Carleton Immigrant Services Organization, 146,206; Portuguese Social Services Centre of Toronto, 169,253; Rexdale Women's Centre, 141,292; Serpent River First Nation, 230,637; St. Christopher House, 121,522; St. Stephen's Community House, 710,116; Sudbury Multicultural Folk Arts Assoc., 361,000; Thunder Bay Indian Youth Friendship Society, 125.547; Thunder Bay Multicultural Assoc., 234,893; T.E.S.L. Ontario, 150,236; Tungasuvvingat Inuit, 234,141; Woodgreen Community Centre, 118,330; Wunnumin Lake First Nation, 121,138; Accounts under \$105,000—12,976,386.

Less: Recoveries from Other Ministries (\$5,319,172):

Citizenship, 1,595,510; Management Board of Cabinet, 276,715; Northern Development and Mines, 2,740,913; Office Responsible for Women's Issues, 706,034.

Statutory (\$46,461)

Minister's Salary (\$31,749)

Hon. E. Ziemba	October 1, 1990 to March 31, 1991	15,875
Hon. R.C. Wong	April 1, 1990 to September 30, 1990	15,874

\$55,002,567

MINISTRY OF CITIZENSHIP — Concluded

Parliamentary Assistant's Salary (\$14,712)

G. Malkowski October 1, 1990 to March 31, 1991 D. Drainville October 1, 1990 to March 31, 1991 D.R. Cooke April 1, 1990 to September 30, 1990	4,904
Bill cooks :	.,

Summary of Expenditure


Voted	
Salaries and Wages	19,172,244
Employee Benefits	3,235,610
Travelling Expenses	1,432,420

Total Expenditure, Ministry of Citizenship

Other Payments

	54,956,106
Statutory	 - 46,461

31,115,832



MINISTRY OF COLLEGES AND UNIVERSITIES

Hon. Richard Allen, Minister Hon. Sean Conway, Minister

DETAILS OF EXPENDITURE

Voted

Salaries and Wages (\$14,129,755)

Temporary Help Services (\$793,114):

Alba Personnel, 47,783; C.D.I. Temporary Services Ltd., 49,971; DGS Personnel, 92,302; Management Board of Cabinet, 435,052; Manpower Temporary Services—Thunder Bay, 54,004; Accounts under \$42,000—114,002.

Employee Benefits (\$3,270,593)

Payments for: Canada Pension Plan, 195,578; Group Life Insurance, 26,026; Long Term Income Protection, 106,088; Employer Health Tax, 275,942; Supplementary Health and Hospital Plan, 94,986; Dental Plan, 82,955; Public Service Pension Fund, 1,052,493; Unfunded Liability—Public Service Pension Fund, 359,795; Unemployment Insurance, 280,097; Accounts under \$42,000—10,509.

Other Benefits: Maternity Leave Allowances, 39,019; Attendance Gratuities, 46,863; Severance Pay, 553,942; Voluntary Exit Options, 117,681.

Workers' Compensation Board, 28,619.

Travelling Expenses (\$466,021)

B.J. Shapiro, 733; T.A. Brzustowski, 3,041; S. Dignard, 11,195; J. Donio, 13,781; A.C. Hogard, 10,729; E. Hykawy, 8,481; R. Jackson, 14,449; M. Mellas, 8,213; L. Munro, 8,128; C.E. Pascal, 12,675; W. Walsh, 18,566; G. Yeo, 11,928; Accounts under \$8,000—344,102.

Other Payments (\$2,843,417,743)

Materials, Supplies, etc. (\$8,178,006):

B.D.H. Computer Systems Inc., 92,029; Bell Canada, 67,657; Canada Post Corporation, 114,491; Charlez Translation Ltd., 54,270; City of Thunder Bay, 366,569; Compugen Systems Ltd., 57,559; Hicks Morley Steward Storie, 62,470; Hitachi Credit Canada Inc., 77,228; Innova Envelope, 63,812; J.F. Moore Lithographers Inc., 66,351; Lawson Mardon Graphics, 108,940; Maracle Press Ltd., 207,707; McMaster University, 81,547; Microage Computer Stores, 165,987; Ontario Institute for Studies in Education, 103,683; Pitney Bowes, 52,534; Pixel Productions, 125,522; St. Lawrence College of Applied Arts and Technology, 71,938; University of Toronto, 49,049; Webcom Ltd., 131,789; York University, 84,644; Young's Data Centre Ltd., 306,023; Accounts under \$42,000—3,175,666.

Payments to Other Ministries (\$2,490,541):

Attorney General, 94,754; Education, 1,516,230; Government Services, 829,265; Management Board of Cabinet, 50,292.

Grants, Subsidies, etc. (\$2,835,239,737):

Named Grants (\$221,366):

Council of Ministers of Education Canada, 221,366.

Association des universités partiellement ou entièrement de langue française, 30,000.

Canadian Institute for Advanced Research, 1,250,000.

MINISTRY OF COLLEGES AND UNIVERSITIES --- Continued

Centres of Entrepreneurship (\$900,000):

Canadore College, 150,000; Centennial College, 150,000; Confederation College, 150,000; Ryerson Polytechnical Institute, 150,000; St. Lawrence College, 150,000; York University, 150,000.

Less: Recoveries from Other Ministries (\$900,000): Industry, Trade and Technology, 900,000.

Centre for Large Scale Computation—University of Toronto, 3,700,000.

Centre for International Business—York University, 1,350,000.

Centre for International Studies—University of Toronto, 552,200.

Council of Ontario Universities, 100,000.

Ontario Jiangsu Agreement—York University, 318,515.

University Research Incentive Fund (\$7,597,379):

Carleton University, 63,087; Lakehead University, 12,000; Laurentian University, 92,615; McMaster University, 328,469; Ontario Institute for Studies in Education, 45,225; Queen's University, 1,059,747; Ryerson Polytechnical Institute, 280,353; University of Guelph, 696,889; University of Ottawa, 515,483; University of Toronto, 2,348,058; University of Waterloo, 1,330,758; University of Western Ontario, 393,235; University of Windsor, 62,750; York University, 368,710.

Less: Recoveries from Other Ministries (\$7,597,379): Industry, Trade and Technology, 7,597,379.

Experience '90 Program, 220,577.

Less: Recoveries from Other Ministries (\$220,577): Management Board of Cabinet, 220,577.

Grants for University and Related Organizations Operating Costs (\$1,822,796,478):

Algoma University College, 3,398,297; Brock University, 41,745,279; Canadian Hearing Society, 31,080; Carleton University, 93,487,616; College de Hearst, 1,403,134; Council of Ontario Universities, 40,000; Dominicain College, 156,091; Lakehead University, 33,859,991; Laurentian University, 45,566,996; Law Society of Upper Canada, 937,900; McMaster University, 115,174,668; Nipissing University College, 8,078,465; Ontario College of Art, 10,308,805; Ontario Educational Communications Authority, 692,918; Ontario Institute for Studies in Education, 23,806,727; Quebec Government, 233,372; Queen's University, 125,472,085; Ryerson Polytechnical Institute, 70,504,413; TV Ontario, 346,458; Trent University, 23,719,293; University of Guelph, 104,203,526; University of Ottawa, 156,693,817; University of Toronto, 372,474,722; University of Waterloo, 128,613,766; University of Western Ontario, 173,728,998; University of Windsor, 70,699,664; Wilfrid Laurier University, 37,934,114; York University, 180,302,283; Accounts under \$105,000—4,000.

Less: Recoveries from Other Ministries (\$822,000):

Education, 50,000; Natural Resources, 639,000; Office Responsible for Women's Issues, 88,000; Accounts under \$105,000—45,000.

Grants to Universities and Related Organizations to Compensate for Municipal Taxation (\$15,608,250):

Algoma University College, 18,000; Brock University, 397,050; Carleton University, 1,047,375; College De Hearst, 2,325; Dominicain College, 4,575; Lakehead University, 285,975;

MINISTRY OF COLLEGES AND UNIVERSITIES — Continued

Laurentian University, 345,000; McMaster University, 944,850; Nipissing University College, 48,750; Ontario College of Art, 90,750; Ontario Institute for Studies in Education, 59,100; Queen's University, 959,100; Ryerson Polytechnical Institute, 669,000; Trent University, 271,350; University of Guelph, 885,525; University of Ottawa, 1,126,125; University of Toronto, 2,771,250; University of Waterloo, 1,270,275; University of Western Ontario, 1,646,100; University of Windsor, 722,700; Wilfrid Laurier University, 400,500; York University, 1,642,575.

Grants to Colleges of Applied Arts and Technology and Other Organizations for Operating Costs (\$771,500,000):

Algonquin College, 64,742,554; Cambrian College, 29,937,070; Canadian Hearing Society, 125,783; Canadore College, 19,050,949; Centennial College, 41,673,320; Conestoga College, 27,209,612; Confederation College, 28,917,769; Durham College, 18,627,038; Fanshawe College, 47,188,757; George Brown College, 56,999,610; Georgian College, 27,856,828; Humber College, 55,085,418; La Cité Collegiale, 27,849,656; Lambton College, 11,562,506; Loyalist College, 16,297,321; Mohawk College, 50,946,944; Niagara College, 22,438,785; Northern College, 15,054,525; Ontario Educational Communications Authority, 261,746; Ontario Municipal Employees Retirement Board, 577,300; Sault College, 14,901,048; Seneca College, 65,546,157; Sheridan College, 45,376,909; Sir Sandford Fleming College, 24,345,715; St. Clair College, 27,282,089; St. Lawrence College, 32,675,717; TV Ontario, 130,874.

Less: Recoveries from Other Ministries (\$1,162,000):

Education, 500,000; Northern Development and Mines, 600,000; Office Responsible for Women's Issues, 62,000.

Grants to Colleges of Applied Arts and Technology to Compensate for Municipal Taxation (\$7,091,850):

Algonquin College, 650,175; Cambrian College, 235,425; Canadore College, 177,900; Centennial College, 431,475; Conestoga College, 253,575; Confederation College, 190,725; Durham College, 196,575; Fanshawe College, 409,425; George Brown, 435,075; Georgian College, 288,525; Humber College, 626,925; Lambton College, 132,075; Loyalist College, 177,525; Mohawk College, 387,075; Niagara College, 236,325; Northern College, 98,700; Sault College, 126,900; Seneca College, 639,675; Sheridan College, 519,525; Sir Sandford Fleming College, 277,875; St. Clair College, 283,125; St. Lawrence College, 317,250.

Grants to Colleges of Applied Arts and Technology for Capital Projects (\$5,500,000): Canadore College, 5,000,000; Confederation College, 1,000,000.

Less: Recoveries from Other Ministries (\$500,000): Northern Development and Mines, 500,000.

Student Support (\$205,221,078):

Ontario Graduate Scholarship, 10,168,371; Ontario/Quebec Exchange Fellowship, 88,000; Ontario Student Assistance Program, 193,266,375.

Second Language Programs (\$1,698,332):

Algonquin College, 9,500; Cambrian College, 12,735; Canadore College, 2,207; Confederation College, 442; George Brown College, 458; Georgian College, 1,345; Mohawk College, 748; Niagara College, 2,163; Northern College, 10,714; Sault College, 443; Sheridan College, 573; St. Clair College, 694; St. Lawrence College, 3,452; Accounts under \$105,000—1,652,858.

Total Other Payments

. 2.843,417,743

MINISTRY OF COLLEGES AND UNIVERSITIES -- Concluded

Statutory (\$9,808)

Minister's Salary (\$Nil)

Hon. R. Allen October 1, 1990 to March 31, 1991 N Hon. S. Conway April 1, 1990 to September 30, 1990 N					
Parliamentary Assistant's Salary (\$9,808)					
C. Haeck October 1, 1990 to March 31, 1991 4,9 N. Stoner April 1, 1990 to September 30, 1990 4,9					
Summary of Expenditure					
Voted Salaries and Wages Employee Benefits Travelling Expenses Other Payments	14,129,755 3,270,593 466,021 2,843,417,743				
Statutory		2,861,284,112 9,808			

\$2,861,293,920

Total Expenditure, Ministry of Colleges and Universities

MINISTRY OF COMMUNITY AND SOCIAL SERVICES

Hon. Zanana Akande, Minister Hon. Charles Beer, Minister

DETAILS OF EXPENDITURE

Voted

Salaries and Wages (\$408,809,309)

Temporary Help Services (\$3,701,682):

Barbara Personnel Inc., 50,055; CDI Temporary Services Ltd., 132,243; Canadian Corps of Commissionaires, 153,721; DGS Personnel, 129,080; Linda Kaye and Associates Inc., 152,913; Kelly Services Limited, 63,657; Lenwood Nurses Registry Inc., 59,260; Management Board of Cabinet, 973,752; Manpower Temporary Services Ltd., 164,767; Office Automation, 80,642; Office Force, 68,599; Olsten Services, 90,749; P.D. Bureau (England), 106,931; The People Bank, 105,306; Toronto Hospital's Postgraduate Payroll, 239,008; T.O.S.I., 168,265; University of Toronto, 69,466; 500 Selection Services, 71,996; Accounts under \$42,000—821,272.

Employee Benefits (\$84,607,693)

Payments for: Canada Pension Plan, 6,422,490; Group Life Insurance, 747,007; Long Term Income Protection, 3,748,525; Employer Health Tax, 8,331,471; Supplementary Health and Hospital Plan, 3,500,772; Dental Plan, 2,761,141; Public Service Pension Fund, 25,605,012; Unfunded Liability—Public Service Pension Fund, 9,416,312; Unemployment Insurance, 9,459,250; Accounts under \$42,000—360,868.

Other Benefits: Maternity Leave Allowances, 1,753,220; Attendance Gratuities, 214,767; Severance Pay, 3,198,273; Death Benefits, 46,989; Voluntary Exit Options, 4,268,139.

Workers' Compensation Board, 4,779,238.

Less: Recoveries from Other Ministries (\$5,781): Accounts under \$42,000—5,781.

Travelling Expenses (\$9,300,423)

Hon. Z. Akande, 733; Hon. C. Beer, 7,152; V. Gibbons, 3,671; F. Alexander, 9,277; B. Bajari, 9,234; D. Bale, 11,946; M. Becotte, 8,520; D.E. Bent, 11,843; L.L. Bertolini, 14,731; M.R. Bettiol-Young, 10,049; S. Bihun, 10,604; L. Bisson, 9,659; L.F. Bottos, 16,407; R. Bourgeois, 9,385; S. Braun, 26,639; C. Brouillard, 19,866; T.G. Bryson, 16,560; J.A. Burant, 8,674; E. Cameron, 14,979; J. Carroll, 10,544; J.L. Carter, 8,026; J. Cheeseman, 9,484; P. Christensen, 8,675; M.D. Cillis, 13,553; S.D. Clarke, 8,179; R. Cormier, 11,814; D.J. Cornish, 9,647; D.R. Cornwell, 8,036; L.J. Cote, 12,180; D.J. Csabak, 8,280; R.H. Cunningham, 9,456; L.Y. Degazio, 11,145; K. Delgaty, 17,179; J. Devries, 9,398; R.C. Dickens, 10,499; P. Dickman, 17,775; M.A. Di Pinto, 19,197; G.B. Drake, 20,614; C.J. Draper, 9,885; M. Dupuis, 11,028; D.K. Durkot, 21,106; D.W. Earle, 8,308; R. Eaton, 8,808; R.E. Egilsson, 8,065; G.L. Ell, 14,569; R. Fairbridge, 8,954; M.J. Farkas, 20,201; J.K. Farrell, 10,818; J.D. Fecht, 9,296; D.W. Ferenc, 9,409; I. Ferrari, 9,175; M. Fesnak, 15,418; J.J. Fitzpatrick, 13,035; R.G. Fleming, 8,892; M.E. Fotheringham, 14,619; J.F. Fraser, 8,798; M. Gallow, 18,952; S.B. Gareau, 9,404; S.A. Garrett, 8,930; J. Gilman, 18,630; L.M. Girard, 16,514; J.A. Goch, 12,234; E. Goss, 17,990; A.V. Guillemette, 12,576; A.G. Gunn, 8,270; D.N. Habermehl, 9,116; L. Hadland, 10,466; J.M. Hamilton, 13,929; F. Hamu, 11,113; J. Harmer, 8,855; S. Harpell, 14,023; D.M. Hayman, 38,539; Rev. R.G. Hebert, 13,894; L.B. Horne, 8,035; W.L. Hutchings, 10,769; G.S. Jackson, 12,883; B.L. Johnson, 16,340; J.E. Kelloway-Tarrant, 19,560; T.A. Kennedy, 11,310; C.J. King, 8,158; P. King, 9,995; F.P. Koch, 14,035; S.M. Kosowick, 11,549; U.A. Krings, 8,934; S. Kunto, 8,163; J.J. Lacelle, 8,291; M.D. Lacroix, 9,607; D.J. Lafranier, 15,877; N.J. Lafreniere-Davis, 23,942; P. Lalonde, 11,962; R. Lanouette, 13,239; C.D. Lees,

MINISTRY OF COMMUNITY AND SOCIAL SERVICES — Continued

9.893; P. Legros, 9,008; L. Leighton, 8,008; S.D. Lesauvage, 9,553; N. Lindenhoff, 9,788; J. Loft, 13.471; G. Lomazzo, 16.619; D.B. Low, 21.422; D. Lozier, 17.618; P. Luening, 13.884; J.T. Lynch. 9,406; J.K. MacDonald, 15,386; B.G. MacKinnon, 10,737; M.J. MacMillan, 10,692; R. Mahy, 8,969; F. Malvaso, 13,938; J.G. Manarin, 17,791; S.D. Mann, 13,301; G.T. Markham, 10,189; G.F. Marks, 27.236; T. Marston, 20.443; S.C. Masters, 8.647; D.J. McCann, 15.899; G. McCombs, 21.970; W.J. McGeagh, 10,635; M. McGinn, 10,918; F. McGoey, 9,138; R. McIver, 18,881; M.A. McMillan. 16.128; B.A. Miller, 11,752; G. Monette, 13,664; E. Morin, 8,665; C.E. Morris, 10,784; K.P. Morris, 14,643; R.C. Murray, 10,368; R.D. Nadon, 10,453; K.A. Nash, 16,258; S.H. Newroth, 13,428; P. Noble, 13,681; D.E. Norton, 9,031; S.G. Novosedlik, 10,110; R.A. Nye, 22,510; C.A. O'Connor, 8.473; B.J. Owens, 9.342; J. Packer, 21.398; R.J. Patrick, 9.704; M. Peters, 14.493; D. Petiguan, 21,564; B. Pierce, 11,094; A. Pinos, 12,392; A.K. Prasuhn, 11,182; J.H. Pride, 21,243; D.I. Pringle, 21,981; J.L. Quequish, 22,762; J.F. Rabeau, 34,985; J. Reuben, 8,176; M. Richardson, 9,311; L.A. Richie, 16,526; R.A. Rivard, 20,727; B. Roberts, 14,708; J.D. Robertson, 8,123; M. Romano, 17,935; E. Roy, 8,101; D. Salhani, 25,050; D. Salter, 11,766; S. Schroeder, 8,646; M.R. Seymour, 9,540; D.G. Shannon, 8,132; J. Shaw, 10,945; M.A. Shaw, 16,556; A. Sikkema, 12,895; I. Singh, 10,067; P. Skowron, 10,190; G. Smal, 8,755; M. Snowden, 13,964; A. Spavor, 11,770; D.W. Staples, 8,440; P.G. Steckenreiter, 10,811; R.M. Steeves, 19,913; D.C. Stone, 11,775; D.G. Summers, 9,699; R.I. Sykes, 9,781; A.W. Thomas, 12,220; M. Tremblay, 8,481; W.M. Turner, 11.652; J.A. Upper, 8,539; D.G. Ure, 8,555; J. VanVliet, 10,290; B. Vermette, 15,833; K.A. Wakeford, 12,698; R.H. Watts, 13,820; R.A. Wells, 17,226; T.W. White, 46,013; R.A. Williams, 8,686; R.S. Wyborn, 12,974; J. Yahn, 18,076; D.W. Yanni, 9,155; P. Zacharias, 9,302; S.M. Zakoor, 9,490; D. Zuccato, 14,028; Accounts under \$8,000—6,815,477.

Other Payments (\$5,939,444,241)

Materials, Supplies, etc. (\$111,095,945):

Abbott Laboratories Ltd., 80,644; Access Technology Inc., 146,231; Achieve Group Inc., 126,495; Aladdin Synergetics Inc., 45,864; Dr. John S.W. Aldis, 54,541; Allseating Corporation, 146,855; Amada Medical Inc., 64,942; B.F. Andrews Motors Ltd., 44,088; Ansco Computer Services Ltd., 66,529; Antares Electronics Inc., 73,686; Ara Consulting Group Inc., 201,890; Artech Promotional Wear, 45,932; Associated Paving Company Ltd., 47,990; Ault Dairies, 638,290; Aysh Installation Management Ltd., 75,035;

Jean Bacon, 43,131; Baka Communications Inc., 57,674; Beatrice Foods (Ontario) Ltd., 451,412; Beaver Foods Limited, 59,980; Beckman Instruments (Canada) Inc., 66,535; Bell Canada, 3,680,724; Bell and Howell Ltd., 131,790; Bell Technical Services, 676,076; Best Universal Locks Ltd., 63,558; Best Western Water Tower Inn, 79,508; Dr. J. Blachford, 50,094; Bramview Ford Sales Ltd., 76,924; C.S. Brooks (Canada) Inc., 110,907; Burgess Wholesale Ltd., 107,869; Edward W. Burrow, 42,350; Business Computer Centre Inc., 102,732; Business World. 172,533;

Calendar Commercial Investigators Ltd., 51,895; Cambridge Towel Corporation, 131,825;
Campbell/Abbot Distribution Services, 51,769; J.E. Campbell, 87,767; Canada Hill-Rom Ltd., 133,171; Canada Packers Inc., 653,411; Canada Post Corporation, 1,262,102; Canebsco Subscription Services, 63,186; Dr. R.A. Carson, 71,299; Catered Affare, 46,319; Canadian Corps Commissionaires, 396,983; Canadian Laser Products Inc., 90,577; Canadian Printco Limited, 62,681; Canadian Tire Acceptance Ltd., 59,540; Kathleen Chambre, 48,320; Charlez Translation Ltd., 60,678; Thomas C. Cheetham, 42,727; Chef Foods, 71,550; Chestnut Park Hotel, 51,992; CIBA-GEIGY Canada Ltd., 46,665; Commercial and Industrial Moving Services, 222,122; Compugen Systems, 108,086; Computer Aid Accessories, 96,169; Computerland, 461,593; Condie Napanee Ltd., 55,035; Connor's Eastown Chevrolet Oldsmobile Ltd., 91,470; Consumers Gas Company, 579,695; Continuous Improvement Services Inc., 47,536; Copy Pro, 84,900; Corporate Foods Limited, 71,759; Country Produce, 70,450; L. Cowan, 74,026; Crowe's Footwear Ltd., 71,551; Crown Tek Business Centres Inc., 560,731; Crystal Springs Water Supply Company, 43,020; Cyborg Consultants, 72,750;

Barry G. Dalby and Associates Management Consultant, 42,632; Dale and Company Limited,

287,475; Datafile, 232,758; Davis and Henderson Intercheques, 85,732; Decity Systems Inc., 136,831; Deloitte and Touche, 60,583; Delta Chelsea Inn, 121,311; Derry Foods Limited, 99,715; D.G.S. Personnel, 119,590; A.B. Dick Co. of Canada Ltd., 42,235; Digital Equipment of Canada Ltd., 1,435,399; Diversey Wyandotte Inc., 65,767; D.M.R. Group Inc., 267,236; Doherty Associates, 47,294; R.A. Doran Clothing Stores Ltd., 280,387; Paul Doucette, 47,832; Douglas Lincoln Mercury Sales, 50,953; Dreams and Realities, 50,000; Drug Trading Company Ltd., 274,159; Dyment Distribution Service, 69,723;

- Ecolab Ltd., 60,984; Bruce Edmeades Sales Ltd., 71,849; Emulex Canada Inc., 118,752; Engineered Plastics Sales Corp., 225,451; Enhance Systems Inc., 159,629; Equatorial Canada Ltd., 44,477; Ernst and Young Chartered Accountants, 50,346; Esso Petroleum Canada, 167,517; Etobicoke Hydro, 102,028;
- H. Fine and Sons Ltd., 92,399; Finlay Greenwood Inc., 58,065; J and D Flanagan Sales, 114,400; Flett Consulting Group Inc., 57,281; Patrick Ford, 51,111; Joan Fournier, 55,973;
- G.B. Catering Limited, 241,327; Georgian College of Applied Arts and Technology, 129,303; Lorraine Gilchrist, 52,764; Giles Chevrolet-Oldsmobile Ltd., 58,388; G.K. Chemical Specialties Co. Ltd., 55,099; Global Upholstery Co. Ltd., 151,666; Grand and Toy Ltd., 156,986; Granyx Inc., 79,390;
- S. Haennel, 160,744; Hamilton Computer Sales/Rentals, 331,193; Hammond Transportation Ltd., 50,623; G.A. Hardie and Company Ltd., 72,451; J.V. Harrison, 52,177; Health Care Systems Inc., 234,592; H.J. Heinz Co. of Canada Ltd., 43,715; Hickeson-Langs Supply Co., 1,483,325; Holiday Inn, 89,861; Hospital Food Services—Ontario, Inc., 388,412; Human Services Consultants, 44,900; Huronia District Hospital, 99,307;
- ICG Liquid Gas Ltd., 664,343; Ingram and Bell White Cross, 55,374; Ingres Corporation (Canada) Ltd., 323,784; Inter-City Papers Ltd., 194,898; International Social Services, 60,200; Intertan Canada Ltd., 314,763; Interware Systems Inc., 181,211; Daphne A. Intrator, 45,300;

J and D Systems Inc., 60,312;

- W. Knell and Company Ltd., 70,557; Kodak Canada Inc., 183,544; Mary Patricia Koskie, 100,093; Kroehler Furniture Company, 104,207; K-W Food Services Ltd., 48,723;
- Lancaster Business Forms Canada, 165,261; Laycocks Dry Cleaners, 97,398; Dr. J.R. Leitch, 50,694; Levy-Coughlin Partnership, 139,830; Dr. C.E. Lindenfield, 47,496; Lipson's Stores Ltd., 158,566; Llewellyn Security, 68,031; Lloyds Bank, 117,059; London Hospital Linen Service, 60,517;
- MacNab Auto Sales Ltd., 83,925; Manufacturer Finance Programs Ltd., 3,331,125; Maracle Press Limited, 79,839; Marsh Food Services, 133,975; D. Marvin, 70,908; Mayhew and Peterson Inc., 369,225; McAllister and Company, 58,958; McLaughlin Spilsbury Inc., 109,822; McMaster University, 93,507; Mead Johnson Canada, 69,908; Meatland Noack and Hanmer Ltd., 150,193; Meritech and Associates, 49,793; Microage Computer Stores, 95,099; Microbest Computers Inc., 54,206; Micro Express, 60,156; Mid Ontario Disposal, 102,527; Milner Graphics, 44,413; Ministries: Attorney General, 1,627,558; Consumer and Commercial Relations, 56,539; Correctional Services, 493,667; Education, 59,783; Government Services, 17,282,568; Health, 11,247,192; Management Board of Cabinet, 471,726; Solicitor General, 300,547; Transportation, 98,780; Treasury and Economics, 46,581; Mister Chemical Ltd., 60,692; Modu Form, 44,116; J.F. Moore Lithographers Inc., 150,873; Motorola Limited, 63,882; Multicolor Printing Ltd., 127,788; Ronald A. Murdock, 59,101;
- Nadeau and Nadeau (1984) Ltd., 44,772; National Bank Leasing, 101,011; Naycomp Software Consulting Inc., 51,196; NBI Canada Inc., 48,318; Norpark Computer Design Inc., 354,908; North Associates Canada Ltd., 51,456; Northern Telephone Ltd., 118,466;

- Oakville Hydro-Electric Commission, 123,904; Oetker Limited, 59,187; O.E. London Inc., 298,995; Office Specialty, 94,932; Olivetti Canada Limited, 207,814; Olympia and York, 45,110; Ontario Association of Interval and Transition House, 43,148; Ontario Hydro, 1,050,331; Ontario Municipal Social Services Association, 91,269; Ontario Prevention Clearinghouse, 243,491; City of Orillia Day Nursery, 197,344; Orillia Resocialization Program, 83,661; Orillia Water Light Power Commission, 354,379;
- Parklane Computer Systems, 64,170; K.J. Parsons Consulting Inc., 69,781; Dr. Daisy R. Pavri, 45,578; P. D. Bureau (England), 178,160; Pearson Bus Sales Ltd., 76,799; Peat Marwick Stevenson and Kellogg Management Consultants, 295,764; Penetang Midland Coach Lines, 42,145; Perkins Motors Ltd., 58,825; Peterborough Children's Services Group, 80,863; Petro Canada, 231,155; P.H.A. Industries Ltd., 70,579; Pitney Bowes Leasing, 253,578; Polytarp Products, 87,789; Price Daxion, 54,724; Price Waterhouse, 48,725; Printing Corporation Inc., 57,809; Printing House Ltd., 49,490; Procter and Gamble Company of Canada Ltd., 325,534; Professional Computer Consultants Group Ltd., 560,477; Public Utilities Commission of Cobourg, 49,700; Public Utilities Commission of London, 117,218; Purolator Courier Corporation, 259,595; Pursuit Consulting Group Inc., 185,106;
- J. Quattrocchi and Company Ltd., 75,343; Queen's University, 592,841; Quiet Touch Computer Products, 66,284; Quinac Residence North and South, 53,728; Quinte Meat Products, 178,926;
- Ramada Hotel, 61,296; Receiver General for Canada, 137,621; Reed Stenhouse Companies Ltd., 109,878; Reff Installation Inc., 1,781,105; Regal Packaging Products Ltd., 88,635; Sheryll Reid Communications Management Inc., 396,435; Research Group, 44,196; Rothmans Benson and Hedges Inc., 66,546;
- Safety Supply, 42,763; St. Lawrence Foods, 138,276; Les Samson, 49,560; Sandoz Nutrition, 43,019; Savin Canada Inc., 423,476; Saxony Sales, 79,384; Scott Paper Ltd., 62,778; Secured Courier Ltd., 66,780; Select Laundry Ltd., 229,893; Senecal Productions Inc., 42,308; Sexauer Limited, 45,423; Shell Canada Products Ltd., 238,201; Shermag Inc., 58,778; Dr. J. Sherman, 50,849; Sidus Systems Canada Inc., 844,233; Deon Sissing, 42,697; Smiths Falls Water Commission, 84,214; Southam Paragon Graphics, 54,123; Roberta Spark, 48,865; Sportbau Canada Ltd., 72,530; Catherine Steele, 203,290; Strano Foods Ltd., 135,626; Suncool Awnings Limited, 103,592; Superior Propane Ltd., 63,353; Swail Group Inc., 70,798; Swish Maintenance Ltd., 56,760;
- Tandy Computer, 964,592; Technology Service Corp., 79,206; Teknion Furniture Systems, 123,971; Thames Office Systems and Equipment Limited, 43,072; Thaw Computer Technology Inc., 243,002; Thistletown Psychiatric Associates, 528,121; Time Trek Communications Inc., 61,153; Top Quality Meat, 53,029; Toronto Transit Commission, 46,637; Toshiba of Canada Limited, 150,358; To The Point Office Consultants Inc., 51,230; Trafalgar Medical Clinic, 45,747; Translex Inc., 54,467; Trillium Footwear Co. Ltd., 73,818;
- Underwear Mills Inc., 49,430; Union Gas Limited, 850,395; Unique Envelope Inc., 46,074; Unitel, 520,991; University of Western Ontario, 430,174; Urbana Architects Incorporated, 86,333;

Valhalla Inn, 43,956; Victoria Hospital Corporation, 134,200;

Elizabeth M. Waight, 65,179; Westburne Central Supply, 116,837; Sharon L.C. White, 116,384; City of Woodstock, 59,077;

Xerox Canada Inc., 618,519;

York University, 116,707;

Zed Data Systems Corporation, 598,147; Zentronics, 102,188; Accounts under \$42,000—26,977,903.

Grants, Subsidies, etc. (\$5,828,348,296): Ministry Administration (\$1,530,100):

Named Grants (\$205,500):

Accounts under \$105.000-205.500.

Experience '90 (\$243,255):

Canadian Deaf-Blind and Rubella Association, 243,255.

Less: Recoveries from Other Ministries (\$243,255): Management Board of Cabinet, 243,255.

Policy and Program Development (\$1,324,600):

Ontario Mental Health Foundation, 1,132,278; Accounts under \$105,000—192,322.

Adults' and Children's Service (\$5,826,818,196):

Income Maintenance (\$3,488,764,076):

Provincial Allowances and Benefits (\$2,089,423,800):

Canadian Hearing Society, 139,963; Hakim Optical, 734,535; Imperial Optical Company, 188,005; Lenscrafters, 134,315; Ministry of Health, 589,694; Ontario Dental Association, 34,784,802; Optical Factory 203,837; Public Optical, 183,554; Public Trustee, 6,604,018; Shorneys Optical, 228,391; Accounts under \$105,000—2,045,632,686.

Municipal Allowances and Benefits (\$1,241,367,188):

District of Algoma Social and Family Service, 6.177,840; Algonquin Golden Lake Band, 115,929; Town of Arnprior, 370,335; Township of Asphodel, 192,015; Attawapiskat Band, 2,113,478; City of Barrie, 4,294,272; Batchewana Indian Band, 178,488; Bearskin Lake Band, 283,809; Beausoleil Band Council, 521,365; Township of Belmont and Methuen, 120,434; Big Grassy Band Reserve, 135,058; Brant County, 11,156,889; City of Brockville, 2,998,697; Bruce County Social Services, 3,234,208; Township of Carnarvon, 113,235; Cat Lake Band #63, 478,429; Township of Cavan, 130,592; City of Chatham, 4,344,977; Chippewas of The Thames, 653,828; Town of Cobalt, 112,451; District of Cochrane, 1,934,410; Constance Lake Band #92, 666,338; City of Cornwall, 6,733,927; Oiibways of Couchiching Band, 206,682; Curve Lake First Nation, 261,820; Deer Lake First Nation, 1,130,073; Town of Dryden, 337,880; County of Dufferin, 2,014,328; Township of Dummer, 133,556; Regional Municipality of Durham, 45,060,572; Eabametoong First Nation, 1,113,959; Eagle Lake Band #27, 126,462; County of Elgin, 1,148,092; Town of Englehart, 146,408; County of Essex, 10,172,601; Fort Albany Indian Band, 776,517; Fort Severn Indian Band, 371,453; Ojibways of Fort William, 327,227; Separated Town of Gananoque, 343,128; Ojibways of Garden River Band, 232,553; Chippewas of Georgina Island, 113,028; Town of Geraldton, 362,572; Ginoogaming Indian Band, 144,561; Grassy Narrows Band, 486,968; County of Grey, 6,407,434; Gull Bay Indian Band, 316,578; Town of Haileybury, 331,565; Regional Municipality of Haldimand/Norfolk, 4,174,740; County of Haliburton, 1,387,281; Regional Municipality of Halton, 12,114,245; Regional Municipality of Hamilton-Wentworth, 62,857,795; Township of Harvey, 138,227; County of Hastings, 9,313,945; Village of Havelock, 132,907; Township of Horton, 110,625; County of Huron, 1,167,263; Township of Ignace, 122,985; Islington Band #29, 988,245; Township of Jaffray and Melick, 159,729; Kasabonika Lake Indian Band, 500,051; Kashechewan Band Council, 1,903,975; Town of Keewatin, 165,898; Unorganized District of Kenora, 5,455,714; Town of Kenora, 919,019; County of Kent, 7,351,837; Chippewas of Kettle and Stoney Point, 312,336; Kingfisher Lake

Band, 246,027; City of Kingston, 8,720,831; Township of Kingston, 900,749; Unorganized District of Kirkland Lake, 449,715; Town of Kirkland Lake, 1,067,511; Lac La Croix Band, 119,468; Lac Seul Band, 613,519; County of Lambton, 4,416,096; County of Lanark, 4,768,225; United Counties of Leeds and Grenville, 2,138,483; County of Lennox and Addington, 1,742,496; Town of Little Current, 123,275; City of London, 40,023,303; Town of Longlac, 134,540; Longlac 58 Indian Band, 399,311; Township of Machin, 143,621; Township of Manitouwadge, 118,442; Marten Falls First Nation, 225,962; Township of McGarry, 169,565; Township of McNab, 223,232; Municipality of Metropolitan Toronto, 460,596,433; County of Middlesex, 1,939,769; Ministry of Health, 316,137; Ojibways of Mississauga, 184,888; Mississaugas of the New Credit Reserve, 144,916; Moose Band, 790,636; Moravians of Thames, 267,074; Muncey of Thames, 173,283; District Municipality of Muskoka, 4,471,293; Muskrat Dam Band, 129,913; Naicatchewenin Band, 203,923; Chippewas of Nawash Band, 212,768; Unorganized District of North Bay, 823,827; Town of New Liskeard, 130,311; Regional Municipality of Niagara, 31,851,254; Township of Nipigon, 147,397; Ojibways of The Nipissing, 529,177; District of Nipissing, 2,174,059; City of North Bay, 5,199,015; North Caribou Lake Indian Band, 434,183; North Spirit Band, 518,504; County of Northumberland, 2,681,177; Northwest Angle Band #33, 132,253; Village of Norwood, 166,869; Ojibways of Onegaming, 186,218; Oneida of Thames, 897,733; Osnaburgh Band, 737,358; Township of Oso, 111,068; Township of Otonabee, 108,679; Regional Municipality of Ottawa-Carleton, 134,055,265; County of Oxford, 6,623,967; Parry Island Indian Band, 195,469; District of Parry Sound, 3,460,125; Regional Municipality of Peel, 41,571,551; City of Pembroke, 921,877; County of Perth, 500.470; Village of Petawawa, 125,315; City of Peterborough, 10,695,862; Pic Mobert Indian Band, 206,783; Ojibways of Pic River, 112,791; Pikangikum First Nation, 2,102,831; Township of Pittsburgh, 164,278; Poplar Hill Band, 471,929; United Counties of Prescott and Russell, 8,836,001; Town of Prescott, 418,680; County of Prince Edward, 621,637; Mohawks of The Bay of Quinte, 300,144; District of Rainy River, 862,694; Chippewas of Rama, 342,402; Rat Portage Band, 240,167; Township of Red Lake, 226,986; Town of Renfrew, 463,419; Rocky Bay Band, 155,198; Township of Rolph, Buchanan, Wylie and McKay, 138,874; Sachigo Lake Band, 271,612; City of St. Thomas, 2,400,269; Sandy Lake Indian Band, 2,918,251; Chippewas of Sarnia, 626,304; City of Sarnia, 3,147,619; Chippewas of Saugeen, 331,028; City of Sault Ste. Marie, 14,769,168; Township of Schreiber, 211,931; Seine River Indian Band, 227,286; Oiibways of Serpent River, 157,174; Ojibways of Shequiandah, 109,978; Ojibways of Shoal Lake Band #39, 292,459; Ojibways of Shoal Lake Band #40, 212,198; County of Simcoe, 11,980,266; Town of Sioux Lookout, 973,943; Six Nations Indian Reserve, 1,687,339; Township of Smith, 151,755; Soldiers' Aid Commission of Ontario, 151,655; Spanish River Indian Band, 492,811; City of Stratford, 844,211; Unorganized District of Sudbury, 1,327,113; District of Sudbury, 24,244,980; City of Thunder Bay, 14,864,104; Unorganized District of Thunder Bay, 1,694,694; City of Timmins, 5,175,486; Unorganized District of Timmins, 1,832,768; United Counties of Stormont, Dundas and Glengarry, 3,100,125; Unorganized District of Sault Ste. Marie, 2,646,443; County of Victoria, 3,104,097; Wahqoshiq Indian Band, 130,296; Walpole Island First Nation, 763,928; Wapekeka Band, 268,809; Washagamis Bay First Nation, 220,999; Regional Municipality of Waterloo, 40,421,848; County of Wellington, 10,505,208; West Bay Band of Manitoulin Island, 368,056; Whitefish Bay Band #32A, 458,967; Whitefish River First Nation, 106,197; Wikwemikong Unceded Indian Reserve, 890,740; City of Winsdor, 35,233,577; Wunnumin Lake Band, 310,517; Regional Municipality of York, 21,768,444; Accounts under \$105,000-4,749,496.

Ontario Drug Benefit Payment Plan (\$157,963,688):

Payments to Ministry of Health in respect of: Provincial Allowances and Benefits, 116,102,252; Municipal Allowances and Benefits, 41,861,436.

Named Grants (\$9,400): Accounts under \$105,000—9,400.

Adults' Social Services (\$835,387,492): Capital Grants (\$39,273,685):

> Albright Garden Homes Inc., 107,888; Bethany Lodge, 296,035; City of Brantford, 840,000; City of Chatham, 151,720; Board of Cochrane District, 140,722; Davenport-Perth Neighborhood Centre, 120,000; Don Mills Foundation Senior Citizens Inc., 311,677; East York Transition Home for Youth, 958,300; County of Essex, 7,149,000; Family Crisis Shelter, 232,600; The Glebe Centre Inc., 458,545; Half-Way House of North Bay Inc., 110,000; Regional Municipality of Hamilton-Wentworth, 675,657; Housing for Youth In The City of York, 1,000,000; Kenora District Home for The Aged, 1,500,000; Town of Kirkland Lake, 171,693; County of Lambton, 125,000; Maison Baldwin House, 112,000; Municipality of Metropolitan Toronto, 1,503,276; Momiji Health Care Society Inc., 500,000; New Starts for Women Inc., 324,000; Regional Municipality of Niagara, 2,973,673; Nipissing District East, 200,000; North York Senior Citizens Centre, 149,370; Regional Municipality of Ottawa-Carleton, 915,698; Regional Municipality of Peel, 2,460,000; Project Hostel, 355,500; Ritz Lutheran Villa, 214,751; Sherwood Forest (Trinity) Housing Corporation, 250,000; Sisters of Charity at Ottawa, 3,723,545; Sisters of Providence of St. Vincent De Paul, 150,000; Sudbury Finnish Resthome Society Inc., 600,000; City of Thunder Bay, 800,000; Toronto Aged Men's and Women's Home, 815,150; United Church of Canada in Ontario, 2,700,000; United Counties of Stormont, Dundas and Glengarry, 254,793; Township of Williamsburg Non-Profit Housing Corporation, 600,000; Women and Children's Crisis Centre, 900,000; Women's Centre (Grey and Bruce) Inc., 600,000; Accounts under \$105,000-3,823,092.

Senior Citizens—Operating (\$480,555,812):

Albright Garden Homes Inc., 1,944,152; District of Algoma Meals on Wheels, 6,088,822; Alzheimer Association of Ontario, 1,937,052; Anglican Houses—Cana Place, 451,532;

Baycrest Centre Charitable Home, 1,206,991; Baycrest Centre for Geriatric Care, 12,752,417; Belvedere Heights Home for Aged, 1,760,461; Bernard Betel Centre for Creative Living, 194,191; Bethany Lodge, 1,112,939; Bluewater Rest Home Inc., 681,374; Bonnechere Manor, 8,974,719; Brampton Meals on Wheels, 124,504; Branch 133 Legion Village Inc., 358,285; County of Brant, 7,009,946; Broadview Foundation—Chester Village, 700,603; Bronson Home, 317,365; Bruce County Social Services, 3,054,677;

Call A Service, 134,895; City of Cambridge, 138,039; Cassellholme Home for The Aged, 4,199,792; Canadian Hearing Society, 415,413; Canadian Red Cross Society, 2,294,215; Central Neighborhood House, 162,138; Central and Northern Etobicoke Home Support Services, 339,271; Centre D'Accueil Roger Seguin, 1,177,579; Centre de Jour Polyvalent, 232,517; Chapleau General Hospital, 106,174; Chapleau Senior Services Inc., 204,076; City of Chatham, 1,221,456; Chatham-Kent Community and Family Services, 203,235; Classis Hamilton Home for the Aged, 535,923; Canadian National Institute for the Blind, 3,122,075; District of Cochrane, 3,468,100; Community Care Belleville Inc., 179,958; Community Care East York Inc., 738,797; Community Home Assistance to Seniors, 957,754; Community Services to Jewish Elderly, 1,210,831; Copernicus Lodge Inc., 1,144,194; Cornwall Home Assistance for Seniors, 114,411; Council on Aging, 120,857; Township of Cumberland, 108,167;

- Dixon Hall, 166,155; Don Mills Foundation for Senior Citizens Inc., 2,103,271; Downsview Services to Seniors, 488,809; Dufferin Oaks, 2,136,311; Regional Municipality of Durham, 15,718,459; Durham Regional Community Care, 909,665;
- East York Meals on Wheels Inc., 137,960; County of Elgin, 3,083,739; Elliott Charitable Home for the Aged, 772,070; County of Essex, 4,604,114; Etobicoke Meals on Wheels, 183,525;
- Fairview Mennonite Home, 948,458; Family Counselling Services of Peterborough, 551,210; Family Services Association of Metropolitan Toronto, 204,308; Foyer Richeliew Welland Inc., 426,998; Friuli Benevolent Corporation, 158,660; County of Frontenac, 2,314,483; Fulford Home, 124,766;
- The Glebe Centre Inc., 849,352; Good Companions Seniors Centre, 450,632; The Good Neighbours Club, 173,523; Ina Grafton Gage Home Toronto, 1,288,772; Greater Windsor Senior Citizens Centres Association, 142,850; County of Grey, 1,212,895; Grey Sisters of Immaculate Conception, 1,614,742; Grove Park Home for Senior Citizens, 1,003,189;
- Regional Municipality of Haldimand-Norfolk, 6,650,344; Haldimand-Norfolk Community Support, 268,740; County of Haliburton, 1,220,581; Haliburton County Home Support Services, 237,155; Halton Centennial Manor, 6,620,409; Halton Helping Hands, 558,566; Hamilton Jewish Home for The Aged, 162,197; Regional Municipality of Hamilton-Wentworth, 9,515,062; County of Hastings, 5,396,242; Heidehof Home for The Aged, 890,392; Helping Hands Orillia, 422,922; Humbervale Day Centre for Seniors and Disabled, 140,096; County of Huron, 4,094,571;
- Idlewyld Manor, 172,185; Information London, 142,980; I O O F Home, 1,495,513; Italian Canadian Benevolent Corporation, 5,163,846;
- Jewish Social Service Agency, 118,314;
- Kenora District Home for Aged, 3,471,464; County of Kent, 2,200,525; The King's Daughters Meal Services, 170,043; City of Kingston, 4,202,568; Town of Kirkland Lake, 1,467,972; City of Kitchener, 218,090; Knollcrest Lodge Limited, 907,222; Kristus Darzs Home for The Aged, 1,164,959;
- L'Agence des Services Communautaire De Prescott Russel, 151,444; County of Lambton, 4,822,282; Lambton Elderly Outreach Association, 371,854; County of Lanark, 3,952,511; La Salle Manor, 105,179; Leamington United Mennonite Home and Apartments, 855,171; United Counties of Leeds and Grenville, 4,364,165; Lennox and Addington Senior Outreach Services Inc., 115,304; County of Lennox and Addington, 1,650,106; Les Centres des Pionniers, 241,385; City of London, 6,059,905;
- District of Manitoulin, 1,414,963; Markhaven Inc., 674,445; Maxville Manor, 1,750,274; Meals Here and There, 122,787; Meals on Wheels of Kitchener-Waterloo, 153,482; Memorial Boys—Girls Club, 165,230; Mennonite Home Association, 1,157,725; Municipality of Metropolitan Toronto, 75,207,344; Metropolitan Toronto Legion Village, 398,441; County of Middlesex, 3,153,021; Mid Toronto Community Services, 679,901; City of Mississauga, 119,697; Momiji Health Care Society, 168,960; Mon Sheong Foundation, 770,264; District Municipality of Muskoka, 2,025,200;

Nepean Seniors Home Support, 177,064; Regional Municipality of Niagara,

19,356,484; District of Nipissing West, 2,541,500; Nisbet Lodge, 492,991; Northdale Manor, 224,400; Northern Ontario Community Support System, 251,878; North Frontenac Community Services Corporation, 140,744; North Hastings Volunteer Community Services, 129,433; Northumberland County Community Care Services, 391,952; County of Northumberland, 2,692,274; North York (Central) Meals on Wheels, 142,374; North York Senior Citizens Centre, 320,653;

- Oakville Senior Citizens Residence, 414,594; Ontario Association of Non-Profit Homes and Services for Seniors, 175,718; Ontario Association of Residents Council, 148,080; Ontario Conference of Mennonite Churches, 704,620; Ontario Municipal Social Services Association, 202,690; Regional Municipality of Ottawa-Carleton, 15,890,924; Ottawa Jewish Home for the Aged, 725,292; Ottawa West Senior Citizen Homes Support, 203,195; City of Owen Sound, 1,000,593; County of Oxford, 2,184,003;
 - Parkdale Golden Age Foundation, 182,478; Parkwood Manor, 432,288; District of Parry Sound (East), 1,624,400; Patricia Region Senior Services Inc., 717,265; Regional Municipality of Peel, 9,276,886; Region of Peel, 1,151,017; Pentecostal Benevolent Association of Ontario, 1,249,819; Peterborough County Community Care, 186,335; City of Peterborough, 3,175,152; United Counties of Prescott and Russell, 1,688,811; Prince Edward County Community Care for Seniors Association, 161,880; County of Prince Edward, 863,520;
 - District of Rainy River, 3,223,902; R A I S E Home Support Services for The Elderly, 133,831; Religious Hospitallers of St. Joseph, 2,815,437; Retirement Plus, 152,849; Ritz Lutheran Villa, 706,054; Rotary Laughlen Centre, 1,369,406; Bob Rumball Centre for the Deaf, 833,305;
 - St. Christopher House, 735.071; St. Clair West Meals-On-Wheels Inc., 311.671; St. Hilda's Towers Inc., 105,648; St. John's Retirement Homes Inc., 173,278; St. Joseph's Health Centre of London Corporation, 3,181,202; St. Joseph's Heritage Playschool, 155,336; The Sisters of St. Joseph, 5,430,733; St. Luke's Place, 1,127,389; St. Patrick's Daycare, 2,759,054; St. Paul's L'Amoreaux Centre, 744,034; St. Stephen's Community House, 184,707; City of St. Thomas, 1,901,574; Salvation Army, Canada East, 1,240,641; City of Sarnia, 1,547,644; Scarborough Support Services for The Elderly Inc., 505,762; Second Mile Club of Toronto, 160,182; Senior Activation Maintenance Program of Hamilton, 145,895; Senior Citizens Centre, 203,181; Senior People's Resources in North Toronto, Seniors' Volunteer Program, 166,630; Service Communautaire, 214,048; County of Simcoe, 6,382,074; Town of Sioux Lookout, 142,915; Sisters of Charity at Ottawa, 2,032,400; Sisters of Providence of St. Vincent De Paul, 3,788,554; Sisters of St. Joseph Diocese of Peterborough, 2,150,572; Sisters of St. Joseph Diocese of Toronto, 6,017,390; Six Nations Indian Reserve, 147,053; Social Planning Council of Ottawa-Carleton, 166,484; Social Planning Council of Metropolitan Toronto, 1,500,000; Society of The Sacred Heart of Jesus, 595,853; South Essex Community Council, 134,038; Storefront/Humber Inc., 295,635; City of Stratford, 1,478,212; Sudbury/Finnish Resthome Society Inc., 157,259; Regional Municipality of Sudbury, 3,605,477; Sunnyside Senior's Day Program, 122,865; Sunrise Seniors Place (Oshawa-Durham) Inc., 106,738;
 - City of Thunder Bay, 12,422,788; District of Thunder Bay, 2,062,543; City of Timmins, 3,421,519; Toronto Aged Men's and Women's Home, 1,080,362; Toronto Chinese Seniors Home Support Services Association, 113,098; Town and Country Homemakers, 195,218; Tri-County Mennonite Home Association, 708,225;

Ukranian Home for the Aged, 998,849; Unionville Home Society, 1,925,271; United Church of Canada in Ontario, 674,352; United Counties of Stormont, Dundas and Glengarry, 2,942,929; United Mennonite Home for the Aged, 747,647;

Victoria County Community Care Services for Seniors, 361,247; County of Victoria, 2,668,651; C R Vint Foundation, 405,018; Victorian Order of Nurses for Canada, 2,789,814;

Warden Woods Church and Community Centre, 244,623; Ward Nine Senior Link, 787,014; Regional Municipality of Waterloo, 5,189,735; County of Wellington, 3,019,718; West Hill Community Services, 147,028; West Toronto Support Services, 279,530; City of Winsdor, 3,612,479; Wingham Day Centre for The Homebound, 200,671; Women's Christian Association of London, 1,764,013; Woodgreen Community Centre, 773,632; Woolwich Home Support Services Group Inc., 122,375;

Yonge Eglinton Health Centre, 125,000; Regional Municipality of York, 5,712,838; York West Meals on Wheels Inc., 337,775; Accounts under \$105,000—15,139,595.

Residential Counselling and Support Services (\$275.515.159):

Access Apartments for Physically Disabled Adults in Toronto, 444,580; AIDS Committee of Toronto, 120,556; District of Algoma Social and Family Services, 372,409; All Saints Church, 188,107; A L P H A, 548,476; Alpha House Inc., 245,414; Anduhyaun Inc., 226,827; Anselma House, 350,547; Armagh, 131,366; Arts with the Handicapped Foundation of Canada, 258,320; Assaulted Women's Helpline, 287,509; Atenlos Native Women's Services, 200,400; Atikokan Crisis Centre, 446,760; Avoca Foundation, 436,294;

Baldwin House, 369,823; City of Barrie, 228,225; Barrie and District Association for People with Special Needs, 122,859; Beausoleil First Nation, 179,792; Beendigen Incorporated, 403,697; Big Brother Association of Ontario, 179,057; Big Sisters Association of Ontario, 500,771; Billy's House of Transition, 108,115; Township of Black River, 258,359; Boreal Centre of Timiskaming, 153,800; Boys' and Girls' Club of Downtown Toronto, 136,275; Brain Injury Services of Hamilton, 494,954; Brant County, 436,314; Brant Youth Services, 205,042; Bridge House Kingston Incorporated, 121,360; The Brock Cottage, 460,009; George Brown College of Applied Arts and Technology, 455,691; Bruce County Social Services, 130,995; Buena Vista on The Rideau, 234,200;

Canadore College of Applied Arts and Technology, 829,328; Cardinal and District Community Resource Centre, 120,837; Carleton/Ottawa Residence for Disabled, 411,906; Carleton University, 163,767; Carlington Community Resource Centre, 120,449; Children's Aid Society of City of London and County of Middlesex, 110,530; C.A.S. of Metropolitan of Toronto, 128,946; C.A.S. of Ottawa-Carleton, 287,743; Prescott and Russell C.A.S., 135,566; C.A.S. County of Simcoe, 205,148; Catholic Family Services of Peel-Dufferin, 304,222; Catholic Family Development Centre. 119,280; Catholic Family Services Hamilton-Wentworth, 342,360; Catholic Family Services Toronto, 238,335; Catholic Family Services of Ottawa/Carleton, 202,031; Catholic Family Counselling Centre, 149,843; Catulpa-Tamarac (Orillia) Child and Family Services Inc., 263,753; Catholic C.A.S. of Metropolitan Toronto, 271,359; Canadian Deaf Blind and Rubella Association, 182,994; Canadian Hearing Society, 1,454,196; Canadian Mental Health Association, 665,222; Canadian Paraplegic Association, 500,519; Canadian Red Cross Society, 2,041,874; Centre for Advancement In Work and Living, 133,637; Ontario Federation for The Cerebral Palsied, 2,980,435; Changing Ways Inc., 130,523; Charity House

(Windsor) Brentwood, 243,365; Chatham-Kent Community and Family Services, 184,085; Chatham-Kent and District Association for Mentally Retarded, 184,723; Chatham-Kent Women's Centre Inc., 564,701; Cheshire Homes Foundation of Canada Inc., 5,802,889; Children's Mental Health Service Of Haldimand-Norfolk, 194,175; Chippewas of The Thames, 414,910; Christian Horizons Inc., 155,540; Citizens Against Sexual Child Abuse, 370,885; Clarissa Manor Inc., 194,818; Canadian National Institute for The Blind, 1,167,098; Columbus House (Pembroke) Inc., 241,984; Community Correctional Alternative, 223,603; Community Counselling Centre of Nippissing, 324,563; Community Head Injury Rehabilitation Services, 1,054,174; Community Justice Initiatives-Waterloo, 152,866; Community Living Huronia, 127,527; Community Occupational Therapy Association, 205,447; Community Opportunities Development Association of Waterloo/Wellington, 923,063; Community Resource and Action Centre, 160,844; Community Resource Centre of Goulbourn, Kanata and West Carleton, 211,084; Confederation College of Applied Arts and Technolgy, 913,087; Consumers' Debt Counselling Service of London, 137,735; Cornwall and Area Substance Abuse Treatment Centre, 231,838; City of Cornwall, 212,170; Costi-lias Immigrant Services, 143,542; Council On Continuing Education for Brant District, 675,000; Counselling and Human Relations Institute, 143,748; Credit Counselling of Regional Niagara, 132,075; Credit Counselling Service of Metropolitan Toronto, 126,976; Credit Counselling Service of Metropolitan Windsor, 157,714; Credit Counselling Service of Ottawa/Carleton, 132,005; Crisis Centre North Bay, 700,637; Crisis Housing Liaison Sudbury, 111,072; Crossroads Centre Incorporated, 253,663;

Dale Head Injury Services Inc., 787,112; Daly Support Services Corporation, 649,260; Dawn House Women's Shelter (Kingston) Inc., 129,926; Design for A New Tomorrow, 219,923; Destiny Manor Incorporated, 176,740; Disabled Persons Community Resources, 789,323; Dryden and District Association for Community Living, 124,635; County of Dufferin, 152,250; Regional Municipality of Durham, 1,005,837;

Ecuhome Corporation, 342,744; Edgefield, 121,369; Education Wife Assault, 126,272; Elliot Lake Women's Group Inc., 241,305; Elliot Lake Family Life Centre, 151,772; Empathy House of Recovery, 173,468; Ernestine's Women's Shelter, 303,457; The County of Essex, 657,906;

Family and Children's Services of Oxford County, 186,763; Family Counselling and Support Services for Guelph, 160,717; Family Counselling Centre of Brant Inc., 150,857; Family Counselling Centre of Cornwall and United Counties, 126,654; Family Counselling Services of Peterborough, 254,309; Family Crisis Shelter, 205,527; Family Focus—Leeds and Grenville, 275,312; Family Services for South West York Region, 178,541; Family Service Bureau of South Waterloo, 147,582; Family Services Association of Metropolitan Toronto, 368,176; Family Service Centre of Ottawa/Carleton, 193,955; Family Services Centre of Sault Ste. Marie, 232,361; Family Services Hamilton/Wentworth Inc., 609,342; Family Services of Peel, 347,407; Family Transition Place, 576,603; Family and Children's Services of Thunder Bay, 201,553; Fort Erie Native Cultural Centre Inc., 145,241; Friendship House—Centre D'Acceuil, 235,859; Friends of Physically Handicapped Muskoka, 507,177; Frontier College, 211,252; Elizabeth Fry Society of Kingston, 173,537; Elizabeth Fry Society of Ottawa, 107,745;

Ojibways of Garden River Band #14, 211,928; Georgina Community Resource Centre, 208,834; Town of Geraldton, 276,748; Glengarda Child and Family Services, 132,457; Gloucester Centre for Community Resources, 313,527; Goodwill Industries of Toronto, 151,337; Grace House Inc., 142,117; Greek Orthodox Diocese of Toronto (Canada), 138,759; Green Haven Shelter, 157,896;

County of Grey, 198,971; Grimsby/Lincoln District Association for Community Living (A.C.L.), 245,621; Group Home for Deaf-Blind Persons Brantford (Inc.), 811,653; Guelph Services for The Physically Disabled, 577,118;

Hagi's Independent Living Services of Thunder Bay, 1,931,660; Haldimand-Norfolk Women's Shelter, 354,065; Regional Municipality of Haldimand/Norfolk, 324,200; The Halfway House, 275,723; Halton Adolescent Support Services, 646,191; Halton Family Services, 138,938; Regional Municipality of Halton, 1,106,640; Halton Women's Place, 244,949; Hamilton Integrated Living Project, 465,230; Hamilton Native Women Centre, 178,994; Regional Municipality of Hamilton-Wentworth, 4,045,964; Hardy Geddes House Inc., 163,449; County of Hastings, 234,967; Hastings-Prince Edward County House Inc., 259,830; Head Injury Association Community Re-Entry (Niagara) Inc., 495,361; Head Injury Association of Peel and Halton, 205,373; Hiatus House, 779,238; Homes First Society, 470,901; Homeward Family Shelter, 212,898; Hope Haven Homes Inc., 162,049; Hoshizaki House and Dryden District Crisis Centre, 477,320; House of Friendship—Kitchener, 616,574; Housing Help Centre of Hamilton-Wentworth, 168,240; John Howard Society of Peterborough, 251,041; John Howard Society of Ontario, 130,834; John Howard Society of Sault Ste. Marie, 141,200; John Howard Society of Hamilton, 106,777; John Howard Society of Durham Region, 473,557; Huronia Transition Homes Inc., 538,224;

Incorporated Synod of The Diocese of Ottawa, 434,046; Independent Living Centre of Waterloo Region, 1,349,464; Indian Friendship Centre—Sault Ste. Marie, 110,276; Ingamo Family Home Inc.—Woodstock, 118,043; Ingles House—Halfway House, 999,387; Inn of The Good Shepherd (Sarnia) Inc., 194,675; Inn of Windsor, 125,910; Interim Place, 359,007; Interlude House, 319,024; Interval House of Hamilton-Wentworth, 265,384; Interval House of Toronto, 215,532; Interval House of Ottawa/Carleton, 425,664; Lanark County Interval House, 431,415;

James Street Recovery Program, 124,859; Jessie's Centre for Teenagers Inc., 108,082; Jewish Family and Child Service of Metropolitan Toronto, 183,285; J and J Women's Counselling Services, 155,365;

Town of Kapuskasing, 247,534; Kapuskasing A.C.L., 138,182; Kashechewan Band Council, 187,891; Kawartha Participation Projects, 1,056,920; Kenora Assembly of Resources, 249,942; Kenora District Del Art Manor, 182,825; Kenora Family Resource Centre Inc., 416,711; Chippewas of Kettle and Stoney Point, 363,714; Kinark Child and Family Services, 145,639; City of Kingston, 275,537; Kingston Counselling Services, 206,821; Kingston Friendship Homes Inc., 108,768; Kingston General Hospital, 226,705; Kingston Home Base Non-Profit Housing Inc., 153,706; Kingston Home for Handicapped Inc., 323,923; Kingston Interval House, 594,064; Kitchener-Waterloo Counselling Services Incorporated, 120,084;

Lakeshore Area Multi-Service Project Inc., 167,564; Lake Superior Northshore Family Resource Centre, 190,050; Lake of The Woods Child Development Centre, 201,380; Land O'Lakes Community Services Corporation, 154,430; Law Society of Upper Canada, 434,289; Le Conseil de Planification Sociale D'Ottawa/Carleton, 127,148; Leeds/Grenville Interval House, 340,567; Groupe Action pour l'enfant, la famille et la communaute, 145,280; Le Service familial de Sudbury, 207,184; London Battered Women's Advocacy Clinic Inc., 235,759; City of London, 365,985; London Community Resource Centre, 290,397; London Second Stage Housing Corporation, 120,403; Longlac 58 Indian Band, 108,895; Low Income People Involvement of Nipissing, 159,846; Lutheran Community Care Centre, 193,433; Lutherwood, 125,290;

MacKay Manor Inc., 156,692; Maggie's Resource Centre for Women, 200,506; Maison D'Amitie Inc., 126,452; Maison Fraternité, 311,683; Manitoulin Haven House Inc., 299,282; Marriage and Family Services of Haldimand/Norfolk, 308,779; Maryvale Adolescent and Family Service, 265,443; Massey Centre for Women, 111,032; Town of Mattawa, 197,642; Maycourt Convalescent Home, 525,900; Bernadette McCann House for Women Inc., 302,358; Men's Support Services of York Region, 170,142; Metropolitan Toronto A.C.L., 252,397; Municipality of Metropolitan Toronto, 14,519,291; Township of Michipicoten, 246,197; Ministries: Health, 45,261,716; Natural Resources, 123,314; Solicitor General, 330,000; Mission Services of Hamilton Inc., 262,066; Mission Services of London, 303,126; Ojibways of The Mississaugas, 404,474; Moosonee Development Area Board, 313,675; Moravians of The Thames, 154,240; Muncey of The Thames, 120,356; Muskoka Women's Advocacy Group, 249,093; My Brother's Place, 221,670;

Naomi's Family Resource Centre, 250,843; National Council of Jewish Women of Canada, 791,436; Native Canadian Centre of Toronto, 189,934; Ne-Chee Friendship Centre, 220,464; Nelson House of Ottawa-Carleton, 143,700; Network North, 114,939; New Starts for Women Inc., 183,624; Nexus Youth Services, 187,728; Niagara District Home Committee for Physically Disabled, 541,736; Regional Municipality of Niagara, 1,284,708; Niagara Regional Youth Home, 159,242; Niagara Women In Crisis, 230,293; Nipissing Band of Ojibways #10, 258,333; Nipissing District Youth Employment Services Inc., 192,772; Nipissing District Social Services Board, 159,925; Nipissing Transition House, 281,814; North Bay A.C.L., 154,665; City of North Bay, 311,261; North Caribou Lake Indian Band, 149,819; Northern College of Applied Arts and Technology, 163,478; Northern Regional Residential Treatment Centre for Women, 121,325; North Frontenac Community Services Corporation, 156,899; North Kingston Community Development Project, 251,212; Northwest Angle Band #33, 136,759; North Yorkers for Disabled Persons Inc., 451,814: North York Women's Shelter. 299,718; Nova Vita Women's Shelter Inc., 448,749; N'Swakamok Native Friendship Centre, 156,668; Nucleus Housing Inc., 791,976;

Odawa Native Friendship Centre, 116,802; Oneida of The Thames, 193,217; Ontario March of Dimes, 7,760,200; Ontario Municipal Social Services Association, 109,715; Oolagen Community Services, 425,991; Operation Springboard, 427,221; Opportunity for Advancement, 217,803; Optimism Place Second Stage Residences, 116,363; Options Bytown Non-Profit Housing Corporation, 239,058; Organization for Multidisabled, 278,482; Regional Municipality of Ottawa-Carleton, 4,876,347;

Parry Sound Friends of The Physically Handicapped, 445,292; District of Parry Sound, 338,383; Participation House—Hamilton, 150,882; Participation House—Brantford, 581,583; Participation House Apartment Program, 2,069,859; Participation Projects—Sudbury and District, 1,203,825; Participation House (Barrie), 544,967; Participation Lodge—Grey/Bruce, 673,728; Pavillion Family Resource Center, 265,306; Pedahbun Lodge, 190,823; Peel Multicultural Centre-Brampton, 268,521; Regional Municipality of Peel, 2,010,758; People in Transition (Alliston) Inc., 382,971; Perth County Transition Home for Women Inc., 393,860; City of Peterborough, 111,375; Peterborough and District A.C.L., 114,366; Faye Peterson Transition House, 379,405; Phoenix Rising Non-Profit Homes, 211,157; Phoenix Stage 2 Housing of Huron County, 144,548; Physically Handicapped Adult Residence of Nipissing and Parry Sound, 731,109; Pic Mobert Indian Band, 178,537; Pinecrest-Queensway Community Services Centre, 865,568; Port Colborne Community Assoc. for Resource Extension, 118,363; Portuguese Family Resource Centre, 107,630; United Counties of Prescott and Russell, 315,551;

Quinte Region Credit Counselling Services, 107,666;

Chippewas of The Rama, 106,467; Reseau des Femmes Du Sud de L'Ontario, 112,792; Richmond Resources Centre, 109,454; Rockhaven Halfway House, 215,525; Rosalie Hall (Misericordia Sisters), 106,835; Royal Ontario Museum, 117,195; Bob Rumball Centre for The Deaf, 353,638; Rygiel Home, 129,807;

Alice Saddy Association, 124.658; St. Christopher House, 203,754; St. Mark's (Don Mills) Support Service for the Physically Challenged Inc., 428,316; St. Matthew's House, 279,224; Saint Matthew's Harmony House, 119,301; St. Michael's Halfway House, 372,911; Salvation Army, Canada East, 2,745,302; Shirley Samaroo House of City of York, 321,908; Chippewas of Sarnia, 403,137; City of Sault Ste. Marie. 293.878: Sault Ste. Marie Alcohol Recovery Home Inc.. 196,564; Barbra Schlifer Commemorative Clinic, 128,323; Sedna Women's Shelter and Support Services Inc., 471,470; Senior Care, 270,639; Serenity House, 344,409; Ojibways of The Serpent River, 120,473; Sexual Assault Centre-London, 128,487; Simcoe County Association for The Physically Disabled, 910,605; County of Simcoe, 182,535; Simcoe/Muskoka/Parry Sound District Halfway House, 186.832; Town of Sioux Lookout, 413.667; Sisters of Providence of St. Vincent De Paul, 432,363; Six Nations Indian Reserve, 229,726; Social Planning Council of Metropolitan Toronto, 2,517,000; Social Service Bureau Sarnia/Lambton Inc., 153,349; Society of St. Vincent de Paul, 126,665; Stevenson Memorial Hospital, 133,491; Emily Stowe Shelter for Women, 268,836; Stratford Family Counselling Service, 158,379; Street Haven at The Crossroads, 365,847; Town of Sturgeon Falls, 165,946; Sudbury and District A.C.L., 183,508; Sudbury Community Service Centre, 335,214; District of Sudbury, 930,507; Survival Through Friendship House of Huron County Inc., 361.828:

Therapeutic and Educational Living Centre Inc., 427,866; Three Oaks Foundation, 380,605; Three Trilliums Community Place Inc., 1,036,148; Thunder Bay Physical and Sexual Assault Crisis Centre, 252,417; City of Thunder Bay, 1,156,987; Thunder Bay Family and Credit Counselling, 265,285; Tillsonburg and District A.C.L., 114,384; Timmins Handicapped Residence Action Group Inc., 386,805; Timmins Native Friendship Centre, 116,115; Toronto Boys' Home, 241,859; Toronto Christian Resource Centre, 184,067; Toronto Urban Indian Society, 141,654; Transition House, 303,030; Turning Point Youth Services, 446,566; Turning Point Inc., 168,700;

United Counties of Stormont, Dundas and Glengarry, 149,060; United Way of Greater Toronto, 331,450; University of Windsor, 165,110;

Valley East Christian Youth Centre, 113,708; Vaughan Neighbourhood Support Centre, 142,872; Vermilion Bay Area Social Planning Council, 108,679; Victim Services of Peel, 252,787; Victoria County Women's Resource Services, 300,000; Victoria Day Care Services, 200,000; Visiting Homemakers Association of Toronto, 368,450; Visiting Homemakers Association of Ottawa, 1,100,230; Vista Centre, 355,700; Vita Way Farm Inc., 350,525; Victorian Order of Nurses for Canada, 201,516;

Walpole Island First Nation, 266,137; Regional Municipality of Waterloo, 1,344,133; Wayside House of St. Catharines, 141,838; Wayside House of Hamilton, 176,230; County of Wellington, 431,481; Wesley Urban Ministries, 286,036; West Scarborough Neighborhood Community Centre, 126,159; City of Winsdor, 796,085; Women and Children's Crisis Centre, 548,067; Guelph/Wellington Women In Crisis, 395,518; Women In Crisis (Algoma) Inc., 758,903; Women In Crisis—Northumberland County, 399,173; Women's Centre (Grey-Bruce) Inc.,

567,598; Women's Community House (Semja) Inc., 666,278; Women's Emergency Centre (Woodstock), 421,447; Women's Habitat, 392,203; Women's Hostels Inc., (Nellie's), 362,659; Women's House of Bruce County, 341,850; Women's Interval Home of Sarnia/Lambton Inc., 426,261; Women's Place-Welland District, 216,370; Women's Place (St. Catharines and District) Inc., 342,916; Women In Transition, 376,487; Woodgreen Community Centre, 344,760; Woodgreen Red Door Family Shelter, 246,244; Wunnumin Lake Band, 134,363;

Yellow Brick House, 369,915; Y.M.C.A. Canada, 479,883; York Community Services, 139,179; Regional Municipality of York, 829,731; Youthdale Treatment Centres, 314,338; Youth Habilitation Quinte Inc., 494,351; Youth Housing (Markham) Inc., 338,506; Youth Service Bureau, 422,290; Y.W.C.A. of Canada, 3,437,109;

3 C's Reintroduction Centre, 233,380; Accounts under \$105,000—45,224,631.

Workshops, Training and Rehabilitation Services (\$42,469,336):

A C T, 168,952; Amity Association of Hamilton, 986,143; Association for Handicapped Adults, 589,314; Blind Adults Learning About Normal Community Environment, 331,026; Betacom Rhespec Technical Services, 125,532; George Brown College of Applied Arts and Technology, 286,550; Carleton University, 108,420; Canadian Hearing Society, 2,221,651; Canadian Mental Health Association, 342,083; Canadian Paraplegic Association, 325,618; Central Marketing Consulting Services, 236,109; Ontario Federation for The Cerebral Palsied, 364,259; Chedoke/McMaster Hospitals, 194,159; Chisholm Educational Centre Inc., 121,128; Canadian National Institute for The Blind, 4,569,713; Community Association Riding for The Disabled, 131,242; Community Sheltered Workshops, 264,156; Confederation College of Applied Arts and Technology, 152,311; Corbrook Sheltered Workshop, 1,178,626; Costi-lias Immigrant Services, 430,766; Craig Reading and Educational Services Inc., 309,559; Crecco's Freedom Mobility Systems, 112,870; Doncaster Home Health Care Centre, 172,073; EZ Access Inc., 185,442; Fanshawe College of Applied Arts and Technology, 142,905; Frontier Computing, 206,224; Gallaudet College, 644,324; Goodwill Industries of Windsor Inc., 568,939; Goodwill Industries of Toronto, 2,821,963; Harmony Centre Board, 161,412; Humber College of Applied Arts and Technology, 107,272; Jewish Vocational Service of Metropolitan Toronto, 1.036,356; Kingston General Hospital, 192,326; King Mobility Freedom Inc., 241,336; London Goodwill Industries Association, 1,181,454; Madonna College, 212,589; Metropolitan Toronto A.C.L., 515,076; Microcomputer Science Centre Inc., 131,312; Mission Services of Hamilton Inc., 453,477; Northern Lights, 166,035; Ontario March of Dimes, 5,273,169; Peel Career Assessment Services, 322,655; Read Clinic, 111,933; Bob Rumball Centre for the Deaf, 276,609; Salvation Army, Canada East, 858,573; Sarnia Goodwill Industries Inc., 269,615; City of Sault Ste. Marie, 238,865; South Waterloo Vocational Centre, 191,960; Torchlight Industries, 234,189; Toronto Transit Commission, 208,747; United Way of Greater Toronto, 384,858; University of Waterloo, 141,455; Accounts under \$105,000-11,266,006.

Named Grants (\$73,500): Accounts under \$105,000—73,500.

Less: Recoveries from Other Ministries (\$2,500,000): Education, 2,500,000.

Children's Services (\$987,178,764):

Capital Grants (\$41,763,955):

Algoma Child and Youth Services, 111,000; Algonquin College of Applied Arts and

Technology, 870,000; All Seasons Learning Centre, 200,000; Anduhyaun Inc., 450,000; C.A.S. of Brant, 1,050,868; C.A.S. of County of Grey and City of Owen Sound, 715,000; C.A.S. of Kenora-Patricia, 1,025,000; Prescott/Russell C.A.S., 635,794; C.A.S. of City of Sarnia and County of Lambton Inc., 1,822,348; C.A.S. of Sault Ste. Marie and District of Algoma, 1,232,765; Childhood Community Resource Centre, 112,500; Children's Assessment and Treatment Centre. 500,000; The Child's Place, 495,854; Child and Youth Services of Temiskaming. 273,800; Clinton Co-operative Childcare Centre Inc., 250,000; Community Connection, 301,812; Conestoga College of Applied Arts and Technology, 238,200; Craigwood Youth Services, 408,191; Dellcrest Children's Centre, 477,167; Town of Dryden, 600,000; Durham College, 390,000; Family and Children's Services of St. Thomas and Elgin, 950,000; Family Day Care Services, 161,345; Fanshawe College of Applied Arts and Technology, 168,972; First Steps Child Care (Durham), 290,000; Fort Frances Daycare Centre, 425,000; Forum Italia Day Care, 668,000; Glengarry Interagency Group Inc., 339,983; Good Beginnings Day Nurseries Inc., 683,490; Grace Church on The Hill, 222.000: Great Beginnings Child Centre Cooperative Inc., 250,000; Regional Municipality of Halton, 590,000; Kennedy House Youth Services Inc., 208,000; Kids' Stuff-The Family Learning Centre on the Thames, 504,449; Kinark Child and Family Services, 140,330; Laurentian Hospital, 525,000; Les Compagnons des Francs Loisirs, 200,000; Madame Vanier Children's Services, 900,000; Markham Civic Centre Day Care, 472,000; Massey Centre for Women, 620,116; Moose Band Day Care Centre, 219,920; Nepean Housing Corporation, 1,100,000; North Frontenac Community Service Corporation, 108,303; North Hastings Children's Services, 490,000; North Lambton Childcare Centre, 625,974; Oak Park Preschool Centre, 132,532; Regional Municipality of Ottawa-Carleton, 274,005; Paradise Corner Children's Centre, 280,000; Parkhill Group Homes Inc., 170,384; Parkview Children's Centre, 640,000; Pavukotavno James and Hudson Bay Family Services, 1,125,080; Regional Municipality of Peel, 130,000; Town of Rockland, 280,000; Royal Ottawa Hospital, 134,160; St. Clair College of Applied Arts and Technology, 850,000; St. John's Training School for Boys, 875,335; Salvation Army, Canada East, 289,180; Scarborough College Child Care, 132,750; Six Nations Council, 750,000; Steel Kids Day Care, 600,000; Sudbury Women's Centre, 899,988; Sudbury Youth Services Incorporated, 3,790,200; Thousand Island Day Care Centre, 338,911; Waterfront Child Development Centre, 150,000; Waterloo Infant Toddler Daycare Association, 530,000; Wikwemikong Unceded Indian Reserve, 172,700; Woodview Children's Centre, 145,400; Y.M.C.A. Canada, 847,163; Youth Services Bureau of Ottawa-Carleton, 205,519; Accounts under \$105,000-4,997,467.

Community Support Services (\$14,821,456):

Adventure Place, 175,560; Blue Hills Academy, 134,135; District of Muskoka, C.A.S., 111,078; C.A.S. of District of Rainy River, 136,871; C.A.S. of District of Sudbury/Manitoulin, 880,745; Central Toronto Youth Services, 462,585; Centre de Counselling familial de Timmins Inc., 110,094; Children's Services Council of Windsor-Essex County, 167,433; Children's and Youth Services Council, 142,300; Child, Youth and Family Policy Research Centre, 329,200; Community Services Council, 201,736; Dellcrest Children's Centre, 643,992; Equipe Psycho-Sociale pour Enfant Et Adolescents Francophones de Stormont, Dundas, Glengarry, 172,000; Family and Children's Services of Haldimand, 115,222; Family Service Bureau of Windsor and Essex County, 117,360; Geneva Centre for Autism Communication and Language Disorders, 176,600; Regional Municipality of Halton, 163,689; Harbour Youth Services, 263,999; C M Hincks Treatment Centre, 327,139; George Hull Centre for Children and Families, 207,444; Jamaican Canadian Association, 116,241; Jessie's Centre for Teenagers Inc., 332,781; Kawartha Family Court Assessment Service, 114,723; London Co-ordinating Committee for Children and Youth, 133,639; Lutheran

Community Care Centre, 114,386; Lutherwood, 173,143; Native Canadian Centre of Toronto, 109,389; Native Child and Family Services of Toronto, 603,260; Network North, 508,850; Niagara Community Services Council, 307,764; Nishnawbe-Aski Nation, 120,000; North Shore Tribal Council, 183,650; North of Superior Community Mental Health Program Corporation, 393,207; North York Inter Agency Council, 174,623; N'Swakamok Native Friendship Centre, 108,913; Ontario Prevention Clearinghouse, 113,039; Patricia Centre for Children and Youth, 244,100; Payukotayno James and Hudson Bay Family Services, 158,000; Peterborough Children's Service Group, 277,698; Richmond Resource Centre, 113,440; Salvation Army, Canada East, 245,955; Sarnia Lambton Centre for Children and Youth, 110,010; Social Planning Council of Ottawa-Carleton, 121,111; Social Service Research and Advisory Group, 278,178; Tikinagan Child and Family Services, 190,400; United Chiefs and Councils of Manitoulin, 115,032; Vermilion Bay Area Social Planning Council, 136,558; Walpole Island First Nation Community Support, 201,619; Regional Municipality of Waterloo, 238,245; Accounts under \$105,000—3,744,320.

Child Welfare Services (\$312,371,856):

Akwesasne Child and Family Services, 430,215; Algoma Child and Youth Services, 110,000; Bayfield Homes Ltd., 225,763; C.A.S. of: City of Belleville/County of Hastings/City of Trenton, 3,776,607; Brant, 3,834,882; Brockville/United Counties of Leeds and Grenville, 3,141,096; Bruce, 1,332,522; County of Dufferin, 1,307,278; Regional Municipality of Durham, 8,662,140; County of Elgin and St. Thomas, 1,277,083; County of Essex, 3,980,092; County of Grey and City of Owen Sound, 2,108,618; City of Guelph and County of Wellington, 4,091,702; Regional Municipality of Halton, 5,694,579; Hamilton/Wentworth, 8,459,773; of Huron, 1,329,243; Kapuskasing and District, County Kawartha-Haliburton, 5,667,339; County of Kent, 2,595,168; City of Kingston and County of Frontenac, 3,524,833; County of Lanark and Town of Smith Falls, 2,055,397; City of London/County of Middlesex, 8,909,392; Metropolitan Toronto. 46,183,711; District of Nipissing, 2,613,222; Norfolk, 1,185,335; Northumberland, 2,125,814; Ottawa-Carleton, 25,060,723; County of Oxford, 1,127,405; District of Parry Sound, 1,432,515; Regional Municipality of Peel, 9,193,059; County of Perth, 1,644,276; Porcupine and District, 2,258,249; Prescott/Russell, 2,283,057; County of Prince Edward, 910,195; District of Rainy River, 1,267,730; City of Sarnia and County of Lambton, 2,722,035; Sault Ste. Marie and District of Algoma, 3,601,351; County of Simcoe, 6,087,309; Stormont, Dundas and Glengarry, 4,363,938; District of Sudbury/Manitoulin, 7,504,825; District of Temiskaming, 1,669,237; Regional Municipality of Waterloo, 8,596,573; Regional Municipality of York, 5,942,085; Ontario Association of Children's Aid Societies, 755,050; Cavan Youth Services, 116,361; Roman Catholic C.A.S. of County of Essex, 4,215,407; Catholic C.A.S. of Hamilton-Wentworth, 4,433,498; Catholic C.A.S. of Metropolitan Toronto, 33,926,590; A Circle of Children, 116,083; Dilico Ojibway Child and Family Services, 1,802,247; Family and Children's Services of Renfrew County, 2,678,767; Family and Children's Services of Haldimand, 796,191; Family and Children's Services of Thunder Bay, 6,599,019; Institute for The Prevention of Child Abuse, 2,669,295; Jewish Family and Children's Services of Metropolitan Toronto, 2,423,355; Kenora-Patricia Child and Family Services, 8,277,111; Chippewas of Kettle and Stoney Point, 129,134; Kunuwanimano Child and Family Services, 357,115; Lennox and Addington Family and Children's Services, 1,122,832; MacIntosh Children's Residence, 251,809; Metro Toronto Special Committee on Child Abuse, 243,900; Muskoka Family and Children's Service, 1,566,949; Mutual Support Systems, 106,382; Chippewas of Nawash Band, 151,406; Niagara Family and Children's Services, 8,365,882; Nishnawbe Aski Nation, 121,106; Noah's Ark Enterprises Inc., 111,364; North Shore Tribal Council, 223,493; Oakdale Child and Family Service Ltd., 161,810; Ontario Federation of Indian Friendship Centres, 132,360; Ontario

Native Affairs Directorate, 155,000; Payukotayno James and Hudson Bay Family Services, 1,743,400; Pioneer Youth Services Toronto Inc., 676,083; Regesh Child and Family Services, 106,099; Chippewas of Sarnia Indian Band, 106,540; Six Nations Indian Reserve, 459,608; Stewart Homes Inc., 138,070; Sunbeam Lodge, 152,926; Tikinagan Child and Family Services, 6,607,639; Walpole Island Indian Council, 107,941; Weechi-It-Te-Win Family Services, 3,773,284; Accounts under \$105,000—4,173,754.

Child and Family Intervention (\$178,294,920):

- Abuse Program of York Region, 186,905; Adventure Place, 1,073,633; Aisling Centre, 2,752,517; Algoma Child and Youth Services, 2,704,748; Anglican Houses, 767,525; Arrabon House Inc., 388,842; Association of Agencies for Treatment and Development, 305,386;
- Beechgrove Children's Centre, 5,451,361; Beendigen Inc., 245,402; Belton House, 539,895; Big Sisters Association of Ontario, 2,017,614; Blue Hills Academy, 2,425,995; Boreal Centre of Timiskaming, 787,331; Bruce-Grey Children's Services, 1,473,758;
- C.A.S. of: City of Belleville/County of Hastings/City of Trenton, 178,779; County of Dufferin, 380,875; Metropolitan Toronto, 570,660; Region of Peel, 483,615; District of Rainy River, 739,886; County of Simcoe, 182,447; United Counties of Stormont, Dundas and Glengarry, 190,225; Regional Municipality of Waterloo, 214,603; Catholic Family Services, 321,136; Catulpa-Tamarac (Orillia) Child and Family Services Inc., 1,099,943; Central Toronto Youth Services, 1,051,686; Centre de Services Familles Prescott and Russell, 881,172; Centre for Educative Growth, 534,280; Centre Psycho Social pour Enfant Et Familles D'Ottawa/Carleton, 589,410; Chedoke/McMaster Hospitals, 519,626; Child and Family Assessment Treatment Centre of Brant, 504,493; Children's Assessment and Treatment Centre. 1.031.924: Children's Achievement Association. 671.035: Children's Mental Health Services (Sudbury) Inc., 1,305,285; Children's Mental Health Service of Haldimand-Norfolk, 475,621; The Child's Place, 648,852; Child Study Centre, 1,337,956; Chimo Youth Services, 1,577,748; Clifton Youth Services, 861,799; Community Girls Home, 384,669; Community Mental Health-Hastings and Prince Edward, 438,373; Community Mental Health Clinic-Guelph, 1,080,388; Community Youth Programs, 360,644; Cornwall General Hospital, 334,383; Cornwall Youth Residence Inc., 133,856; Counselling Services of Belleville and District, 180,686; Craigwood Youth Services, 1,558,658;
- Delisle House Association, 659,897; Dellcrest Children's Centre, 3,513,860; Developmental Learning and Caring Residential Services, 181,862; Durham House Child and Family Centre, 596,312;
- Earlscourt Child and Family Centre, 1,803,957; East Metro Youth Services, 2,411,431; Equipe D'Hygiene Mentale pour Francophones de S-D-G Inc., 407,613; Etobicoke Centre for Children and Families, 655,065;
- Family Focus, Leeds and Grenville, 241,353; Family Services Hamilton/Wentworth, 796,897; Fernie House Inc., 255,346; Frontenac Youth Services, 994,384;
- Geneva Centre for Autism Communication and Language Disorders, 653,134; Glengarda Child and Family Services, 809,619; Gogama Roman Catholic Separate School Board, 200,000; J D Griffin Adolescent Centre, 807,514;
- Halton Adolescent Support Services, 362,197; Halton Adolescent Support Services, 694,222; Halton Sexual Abuse Program, 134,489; Regional Municipality of Hamilton-Wentworth, 1,734,036; Hamilton Wesley House, 770,684; Hardy

Geddes House Inc., 576,362; C M Hincks Treatment Centre, 1,412,308; George Hull Centre for Children and Families, 2,193,230; Humber Area Residential Placement House, 501,293; Humewood House Association, 710,879; Huron Perth Centres for Children and Youth, 756,735;

Inn of Windsor, 449,059; Integra Foundation, 1,151,159;

Jewish Family and Children's Services of Metropolitan Toronto, 793,611;

- Kennedy House Youth Services Inc., 586,809; Kerry's Place, 870,141; Kinark Child and Family Services, 14,887,590; Kingston Preschool Centre, 377,443;
- Lakehead Regional Family Centre, 4,770,299; Lake of The Woods Child Development Centre, 1,137,083; Laurentian University, 737,532; Le Carrefour Francophone Ltée., 115,968; Leeds, Grenville and Lanark District Health Unit, 201,872; Leone Residence for Women, 321,191; Lindsay Boys and Girls Çlub, 112,554; Lutherwood, 1,998,308; Lynwood Hall Children's Centre, 1,486,815;
- Madame Vanier Children's Services, 3,099,015; Markham-Stouffville Family Life Centre, 215,459; Maryvale Adolescent and Family Service, 3,061,602; Massey Centre for Women, 824,829; Meno Bimahdizewin Child and Family Services, 2,421,492; Merrymount Children's Centre, 298,227; Ministry of Health, 1,658,386; Mission Services of London, 505,743; Muskoka Youth Counselling Center, 742,405;
 - Nelson Youth Centres, 131,275; Network North, 1,625,828; Niagara Child Development Centre, 1,049,239; Niagara Institute for Youth Care, 2,015,158; Niagara Regional Youth Home, 400,901; Nipissing Children's Mental Health Centre, 1,823,396; Norec Independent Child Care Services Inc., 134,015; North of Superior Community Mental Health Corporation, 604,128; Notre Dame of St. Agatha Inc., 2,280,170;
 - Oakdale Child and Family Services Inc., 147,387; Ontario Mental Health Foundation, 108,437; Ontario Prevention Clearinghouse, 153,200; Oolagen Community Services, 1,217,752; Otherways Incorporated, 265,246; Ottawa-Carleton Regional Residential Treatment (Roberts/Smarts) Centre, 2,853,561; Oxford Child and Youth Centre (Inc.), 570,674;
 - Parkhill Group Homes Inc., 842,880; Parry Sound District Children's Mental Health Services Inc., 768,610; Patricia Centre for Children and Youth, 1,021,383; Payukotayno James and Hudson Bay Family Services, 291,400; Lester B. Pearson Centre for Children and Youth, 1,140,438; Peel Children's Centre, 5,325,069; Pentecostal Association Ontario, 1,073,711; Peterborough Youth Services, 339,583; Phoenix 1, 115,923; Pinecrest Queenway Community, 119,724; Pioneer Youth Services Ltd., 204,112; Preschool Discoveries of Metropolitan Toronto Child and Family Centre, 834,006;
 - Rapport Youth and Family Counselling of Peel Inc., 117,681; Renfrew County Youth Services, 1,097,481; Richmond Resource Centre, 212,770; Rosalie Hall (Misericordia Sisters), 943,685;
 - St. Joseph's General Hospital, 189,739; St. Leonard's Society of Brant, 312,011; St. Mary's Home, 398,194; St. Monica House, 561,104; Salvation Army, Canada East, 1,654,423; The Sampson House, 326,851; Sancta Maria House Toronto, 369,063; Sarnia Lambton Centre for Children and Youth, 1,207,387; Jeanne Sauve Centre, 1,531,853; South Cochrane Child/Youth Service, 2,002,838; Alan Stewart Homes Ltd., 122,673; Stothers Centre for Children and Families,

801,980; Sunnyside Children's Centre, 1,192,422; Supportive Initiatives for Resident in County of Haliburton, 119,950;

Temiskaming District Roman Catholic Separate School Board, 200,000; Robert Thompson Youth and Family Centre, 1,227,490; Toronto Boys' Home, 829,645; Turning Point Youth Services, 961,600;

Umfreville District School Area Board, 230,500; University of Western Ontario, 193,311;

Vanier Community Services Centre, 152,048; Vos and Vos Incorporated, 115,708;

West End Creche Child and Family Clinic, 1,571,076; Windsor Group Therapy Project, 467,461; Windsor Western Hospital Centre Inc., 4,171,979; Woodview Children's Centre, 2,683,109;

York Centre for Children Youth and Families, 1,069,194; City of York Child Guidance. Clinic, 438,471; York County Hospital, 162,738; Youthdale Treatment Centres Ltd., 7,228,946; Youth Services Bureau of Ottawa, 1,712,233; Youth Services of Lambton County, 653,454; Youville Centre, 128,001; Accounts under \$105,000—3,873,749.

Child Care (\$350,336,550):

ABC Day Nursery and Kindergarten, 225,531; Adventure Place, 172,956; Algonkian Band Daycare Centre, 121,161; Town of Almonte, 181,875; Association of Parent Participating Schools for London and District, 123,297;

Barrhaven Child Care Centre, 107,898; City of Barrie, 891,158; Barrie and District Association for People with Special Needs, 599,222; Barrie Parent's Babysitting Services Inc., 131,174; Batchewana Indian Band Junior School, 293,315; Beausoleil Band Council, 186,911; Belleville Collegiate Institute, 109,878; Belleville and District Children's Service Committee Inc., 281,421; Bethany Children's Centre Inc., 118,499; Bradford Play and Learn Support Group, 110,418; Brampton-Caledon Association for Mentally Retarded (A.M.R.), 273,109; City of Brantford, 1,197,275; Brantford and District A.C.L., 258,734; George Brown College of Applied Arts and Technology, 441,303; Bruce County Family Resource Network, 105,955; County of Bruce, 775,495; Bruce-Grey Children's Services, 119,598; Buckhorn Nursery School, 111,203; Burlington Parent Child Centre, 199,468; Burlington A.C.L., 164,863;

Caledon Parent Child Care, 146,968; Cambrian College of Applied Arts and Technology, 1,162,360; Cambridge Association for The Mentally Handicapped, 176,800; Campus Child Care Co-operative of Guelph Incorporated, 116,395; Town of Carleton Place, 250,087; Carleton Roman Catholic Child Care Corporation, 156,614; Carmelite Sisters of Canada, 120,551; C.A.S. of Region of Peel, 280,540; Catulpa-Tamarac (Orillia) Child and Family Services Inc., 434,312; Canadian Mothercraft Society of Ottawa-Carleton, 255,356; Centennial College of Applied Arts and Technology, 124,846; Centennial Infant and Child Centre, 366,317; Centrepointe Child Care, 108,269; Centre pour Enfants, 191,684; Centre Prescolaire Coccinelle D'Orleans, 125,355; Centre Wellington Community Services Group, 131,780; City of Chatham, 594,678; Chatham-Kent and District A.M.R., 377,856; Chedoke Child and Family Centre, 705,716; Childhood Community Resource Centre, 497,084; Child Reach Centre, 250,085; Children's Assessment and Treatment Centre, 239,030; The Children's Centre Inc., 124,980; Children's Hospital/Eastern Ontario, 298,279; Children's Mental Health Service of Haldimand-Norfolk, 214,467; Children's Nursery Centre, 108,136; Children's Resources on Wheels Inc., 147,758; Children's Rehabilitation

Centre of Essex County, 260,293; Children's Village of Ottawa-Carleton, 195,766; The Child's Place, 1,148,294; Chippewas of The Thames, 124,746; Church of The Nazarene of Brampton, 107,163; Church of St. Thomas Children's Day Care Centre of St. Catharines, 119,454; Town of Cochrane, 310,569; College Montrose Children's Place, 117,018; Collingwood Community Living, 217,804; Community Living Huntsville, 142,380; Community Living Huronia, 207,116; Community Living Mississauga, 787,639; Community Living Niagara Falls, 253,021; Community Living Owen Sound and District, 159,289; Community Living Association South Simcoe, 175,246; Community Living Stormont County, 105,953; Community Network of Childcare Program, 117,500; Community Resource Centre of Goulbourn/Kanata/West Carleton, 120,593; Community Services Council, 172,914; Conestoga College of Applied Arts and Technology, 435,082; Confederation College of Applied Arts and Technology, 760,153; Cook's School Day Care Inc., 139,128; City of Cornwall, 500,433; Curve Lake First Nation, 202,719;

Delta Child Care Network of Ontario, 147,700; Direction 2000, 228,193; Dovercourt International Day Care Centre, 244,789; Town of Dryden, 250,787; Dufferin A.C.L., 261,811; County of Dufferin, 174,169; Durham College Early Learning Centre, 266,260; Durham Professional Private Home Daycare, 138,020; Regional Municipality of Durham, 6,391,758; Dutton Co-operative Child Care Centre Inc., 238,484;

Township of Ear Falls, 133,136; Association for Early Childhood Education, 381,753; Easter Seal Society, 480,170; East Scarborough Boys and Girls Club for Family Services, 199,855; East Wellington Advisory Group for Family Services, 128,053; East York Community Development Council, 127,525; Town of Elliot Lake, 200,131; Emmanuel United Church, 187,900; Erinoak Serving Young People with Physical Disabilities, 489,804; County of Essex, 1,113,873; Etobicoke Social Development, 177,480;

Family and Children's Services of Haldimand, 149,624; Family Day Care Services, 924,567; Family Resources for Victoria County, 131,238; Family Space Quinte Incorporated, 324,520; Fanshawe College of Applied Arts and Technology, 933,383; First Stage Child Care Centre, 110,134; Five Counties Children's Centre Corporation, 408,337; Town of Fort Frances, 386,990; Family Resource Centre of Val Caron and District Inc., 114,326; Frontenac County Child Care Centre, 314,580:

Georgina Community Resource Centre, 146,583; Town of Geraldton, 368,336; Glebe Parents' Day Care Centre, 180,601; Gloucester Child Care Services, 557,128; Town of Goderich, 120,968; Township of Golden, 206,625; Good Beginnings Day Nurseries Woodstock, 394,880; Grace Church Day Care Centre, 199,112; Grandview Rehabilitation and Treatment Centre of Durham Region, 319,431; Grassy Narrows Band, 170,689; Graydon Hall Nursery Schools Limited, 150,186; Great Beginnings Child Centred Co-operative Inc., 555,724; County of Grey, 2,065,928; Growing Together Family Resource Centre, 120,459; Guelph Wellington A.C.L., 625,667;

Regional Municipality of Haldimand/Norfolk, 204,951; County of Haliburton Agency for Child Enrichment Inc., 335,449; Regional Municipality of Halton, 6,275,983; Hamilton A.C.L., 801,350; Hamilton and District Council of Co-operative Preschools, 182,741; Regional Municipality of Hamilton-Wentworth, 7,978,224; County of Hastings, 203,908; Town of Hawkesbury, 182,861; Town of Hearst, 436,001; Heritage Children's Centre of Kent County, 630,481; Humber College of Applied Arts and Technology, 518,353;

Infant and Family Program in Essex County, 136,158; Islington Band #29, 177,072;

- Jane-Finch Community and Family Centre, 156,462; George Jeffrey Children's Treatment Centre, 293,402; Jewish Community Centre, 116,385; J and F Home Daycare Services Inc., 120,904;
- Kawartha Child Care Services, 756,177; Town of Kenora, 230,935; Kent-Chatham Board of Health, 129,004; County of Kent, 136,411; Kent County Children's Treatment Centre, 262,484; Chippewas of Kettle and Stoney Point, 208,653; Kid Zone Day Care Centre Inc., 123,607; City of Kingston, 991,407; Kingston Day Care Incorporated, 273,715; Town of Kirkland Lake, 198,925; K-W Habilitation Services, 665,021;
- Labour Community Service Centre of Windsor and Essex County Inc., 107,770; Lakehead A.C.L., 486,998; Lakehead University, 167,455; County of Lambton, 316,233; Laurentian Hospital, 165,589; Laurentian Child and Family Centre, 124,744; Learning Enrichment Foundation, 418,409; Leeds and Grenville Child Services Advisory Group, 174,220; Lennox and Addington Resources for Kids, 213,496; Lennox and Addington Family and Children's Services, 177,784; Les Compagnons des Francs Loisir, 108,755; Limestone Advisory Centre for Community Projects, 310,021; Little People's Day Care Centre, 115,266; London Adults Learners' Children's Centre Inc., 353,052; London Children's Connection Inc., 1,506,463; City of London, 3,534,444; Community Living—London, 663,656; London Private Day Care Inc., 212,064; Town of Longlac, 189,422; Longlac 58 Indian Band, 139,398; Linda Lowe Day Care Centre Inc., 143,257; Loyalist College of Applied Arts and Technology, 132,744; Loyal True Blue and Orange Home, 287,295;
- MacAulay Child Development Centre, 619,720; Hugh MacMillan Medical Centre, 277,008; Manitoulin Child Care Co-operative Inc., 186,026; Town of Mattawa, 151,412; M B C Day Care Centre, 135,663; Merrymount Children's Centre, 1,091,132; Metropolitan Toronto A.C.L., 1,298,547; Municipality of Metropolitan Toronto, 104,663,834; Milton Children and Youth Council, 165,892; Milton Community and Information Centre Services Inc., 143,680; Mini Skools Ltd., 473,113; Mississauga Toy Library and Resource Centre, 197,525; Mississaugas of The New Credit Council, 124,684; Moose Band, 239,629; More Than Just Babysitting Child Care Centre Inc., 137,729; Mount Hamilton Baptist Daycare Centre, 111,482; District Municipality of Muskoka, 383,969; Muskoka Family Focus and Children's Place, 403,951;
 - N'Amerind (London) Friendship Centre Inc., 161,057; Chippewas of Nawash Band, 289,161; Niagara Family and Children's Services, 401,506; Niagara Institute for Human Development, 135,158; Niagara Peninsula Crippled Children's Society, 140,073; Regional Municipality of Niagara, 4,616,980; North Bay A.C.L., 491,103; City of North Bay, 1,079,914; Northern College of Applied Arts and Technology, 561,529; North Frontenac Community Services Corporation, 178,081; North Halton A.M.R., 211,161; North Hastings Children's Services, 216,510; Northumberland Children's Centre Inc., 315,649; County of Northumberland, 252,898; Notre Dame of St. Agatha Inc., 457,090; N Y A D (Community) Inc., 158,212;
 - Oakville A.M.R., 288,667; Oakville Parent/Child Centre, 240,840; Ojibways of Onegaming, 150,565; Ontario Foundation for Visually Impaired Children Inc., 338,012; City of Orillia Day Nursery, 510,589; Ottawa-Carleton School Day Nursery, 113,991; Regional Municipality of Ottawa-Carleton, 24,962,250; Ottawa-Carleton in Home Child Care, 126,168; Ottawa Children's Treatment Centre, 170,173; Ottawa and District A.M.R., 960,899; Ottawa Day Nursery Inc.,

1,219,315; Oxford Community Childcare Inc., 119,493; Oxford County Social Services, 109,829; County of Oxford Municipal Council, 592,376;

- Parent-Child Support and Resource Centres of Northumberland, 141,949; District of Parry Sound, 876,484; Peel Lunch and After School Program, 1,142,349; Regional Municipality of Peel, 8,387,125; Pembroke and District A.C.L., 381,586; Town of Perth Day Care Centre, 132,780; Peterborough Children's Service Group, 171,439; City of Peterborough, 988,262; Peterborough Family Enrichment Centre, 237,251; Peterborough and District A.C.L., 165,831; Pic 50 Heron Bay Band, 145,019; United Counties of Prescott and Russell, 490,656; Prince Edward Child Care Services, 202,165; Prince Edward A.M.R., 260,086; Private Home Day Care Association of Ontario, 163,000; P R Y D E Learning Centre, 186,548; Pumpkins Child Care Service, 502,940;
- Queensboro Children's Centre, 112,096; Queen's Day Care Centre Inc., 392,506; Mohawks of The Bay of Quinte, 162,833;
- Raggedy Ann Daycare Centre Co-operative Inc., 530,173; Chippewas of The Rama, 163,058; Township of Red Lake, 203,953; Town of Renfrew, 142,293; Resources for Exceptional Children, 1,165,740; River Oak Parent-Child Centre Inc., 221,071; Town of Rockland, 174,646; Bob Rumball Centre for The Deaf, 197,125; Ryerson Polytechnical Institute, 166,432;
- St. Catharines A.C.L., 309,341; St. Lawrence Co-operative Day Care Inc., 116,264; St. Lawrence College of Applied Arts and Technology, 359,132; St. Mary's Family Learning Centre of Windsor Inc., 213,972; Town of St. Mary's, 188,780; St. Matthew's House, 992,457; St. Michael and All Angels Day Care Centre, 121,996; St. Paul Parent Child Centre, 124,171; St. Stephen's Community House, 108,216; St. Thomas/Elgin A.C.L., 309,285; Salvation Army, Canada East, 778,772; Chippewas of Sarnia, 106,284; City of Sarnia, 482,301; Sarnia and District Children's Treatment Centre, 162,080; Sarnia Lambton Centre for Children and Youth, 461,755; Chippewas of Saugeen, 160,842; Sault College of Applied Arts and Technology, 215,649; City of Sault Ste. Marie, 809,669; Sault Ste. Marie District A.M.R., 366,381; Sault Ste. Marie Day Care Services Cooperative Inc., 1,295,680; School House Playcare Centre of Durham, 248,924; Seven Towers Non-Profit Day Care Inc., 105,362; Ojibways of The Shoal Lake, 145,609; Silver Creek Association for Children with Handicaps, 243,987; County of Simcoe, 1,318,726; Town of Sioux Lookout, 294,339; Six Nations Indian Reserve, 249,440; Town of Smiths Falls, 204,426; Snowcrest Day Nursery Schools Inc., 107,727; Social Planning Council of Ottawa-Carleton, 135,000; Southeast Grey Community Outreach, 463,253; Spanish River Indian Band, 124,856; Story Book Nursery School and Day Nursery, 149,710; City of Stratford, 370,235; Town of Strathroy, 111,695; Sudbury and District A.C.L., 293,891; District of Sudbury Social Services, 115,486; Regional Municipality of Sudbury, 1,746,505; Sundowners Day Care and Resource Centre, 354,045;
- Terry Tan Child Centre Inc., 122,414; Thames Valley Children's Centre, 439,856; City of Thunder Bay, 2,718,800; Tillsonburg and District A.C.L., 250,295; Timmins A.C.L., 117,655; City of Timmins, 769,185; Trent Day Care Centre Incorporated, 158,066; Trenton and District A.C.L., 133,607; Township of Tuckersmith, 153,357;
- Umbrella Family and Child Centre, 126,054; University of Guelph, 401,059; United Counties of Stormont, Dundas and Glengarry, 376,891; University of Western Ontario, 126,001;
- Victoria Day Care Services, 173,401; Volunteer Information Group for Community Social Development in North Wellington, 256,786;

Town of Wallaceburg, 291,493; Walpole Island Indian Council, 244,685; Ward 9 Day Care Connection Inc., 300,962; Regional Municipality of Waterloo, 7,401,512; Treatment Centre of Waterloo Region, 225,633; Wawa Parent/Child Play Centre, 354,238; Welland District A.C.L., 205,616; County of Wellington, 1,887,013; Ojibways of West Bay, 233,340; Western Day Care Centre Inc., 744,812; West Nipissing A.C.L., 176,624; West Scarborough Neighborhood Community Centre, 169,372; Whitefish Bay Band 32A, 269,999; Whitehills Preschool Association, 481,038; Wikwemikong Unceded Indian Reserve, 400,715; City of Winsdor, 4,360,272; Town of Wingham, 271,787; Wise Owl Day Care Centre, 493,831; Woodgreen Community Centre, 196,142;

Y.M.C.A. of Canada, 5,190,166; Y.M.C.A.—Y.W.C.A. of Guelph, 229,117; York Central Hospital, 149,585; Regional Municipality of York, 8,940,367; York Toy Library and Parent Resource Centre, 164,153; York University Co-operative Day Care Centre, 160,103; Peterborough Y.W.C.A., 567,713;

463388 Ontario Ltd., 206,021; 86637 Canada Inc., 171,505; Accounts under \$105,000—49,871,906.

Child Treatment Services (\$22,552,630):

Chedoke Child and Family Centre, 3,130,686; C M Hincks Treatment Centre, 2,833,968; George Hull Centre for Children and Families, 1,824,502; Madame Vanier Children's Services, 114,957; Network North, 4,681,799; Ottawa-Carleton Regional Residential Treatment (Roberts/Smarts) Centre, 682,488; Royal Ottawa Hospital, 6,695,992; Youthdale Treatment Centres Ltd., 2,467,682; Accounts under \$105,000—120,556.

Young Offenders Services (\$67,010,697):

Alternatives for Families Inc., 608,490; Anderson House, 262,335; Associated Youth Services of Peel, 632,108; Blue Hills Academy, 268,270; Boreal Centre of Timiskaming, 163,308; Casatta Ltd., 3,575,382; C.A.S. of Nipissing, 464,902; Sault Ste. Marie and Algoma C.A.S., 388,454; C.D. Group Home Inc., 427,494; Central Toronto Youth Services, 309.239; Cerminara Boys' Residence, 576.699; Community Homes Limited, 1,504,032; Corbyville Children's Homes Inc., 655,007; Cornwall Youth Residence Inc., 609,660; Craigwood Youth Services, 1,215,223; William W. Creighton Centre, 2,186,067; Crisis Centre North Bay, 512,258; Dawn Patrol Group Homes Inc., 641,907; Dellcrest Children's Centre, 680,799; Eastern Ontario Young Offenders Services, 582,780; Eastview Boys and Girls Club, 145,141; Essex County Diversion Program Inc., 181,732; Fairbanks of Mertineit, 107,836; Fairhome Youth Centre, 120,708; Family Services Centre of Sault Ste. Marie and District, 245,288; Fernie House Inc., 884,005; George R. Force Group Homes Inc., 949,500; Marcus Garvey Group Home, 174,345; Community Resource Services of Halton, 1,420,121; Henwood Group Home II, 106,636; John Howard Society of Hamilton, 128,590; John Howard Society of Waterloo, 810,686; Juvenile Detention Niagara, 752,088; Kawartha Family Court, 197,113; Kennedy House Youth Services Inc., 2,570,188; Kenora Assembly of Resources, 137,738; Kenora-Patricia Child and Family Services, 365,891; Lakehead Regional Family Centre, 299,179; Le Service Familial de La Sudbury, 281,571; Lighthouse Group Home, 135,572; London Family Court Clinic Inc., 548,488; Lutherwood, 706,777; Maryvale Adolescent and Family Service, 1,598,983; Murray McKinnon Foundation, 1,720,454; Mertineit Group Home, 443,868; Mr. and Mrs. Morrissette, 297,223; Morton Youth Services, 735,341; Nee Gi Nan Group Home Inc., 441,018; Niagara Institute for Youth Care, 415,151; Norec Independent Child Care Services Inc., 125,825; Norkapp Place, 570,590; Northern Ontario Group Homes Inc., 306,276;

Ontario Federation of Indian Friendship Centres, 161,616; Oshawa and District Family Court Clinic Inc., 1,239,785; Ottawa-Carleton Regional Residential Treatment (Roberts/Smarts) Centre, 1,356,398; Parkhill Group Homes Inc., 657,874; Payukotayno James and Hudson Bay Family Services, 1,266,200; Peel Children's Centre, 257,593; Peterborough Youth Services, 123,536; Pine Hill Youth Residence, 825,386; Ray of Hope Home, 1,924,202; Renaissance Homes (1990) Inc., 1,094,687; Renfrew County Youth Services, 229,097; Saint Anne Street Home, 216,696; St. John's Training School for Boys, 7,848,331; St. Lawrence Youth Association, 1,659,239; St. Leonard's Society of Brant, 112,470; Sonarn Holdings Incorporated, 185,911; South Cochrane Child/Youth Service, 417,000; Sudbury Youth Services Inc., 1,785,975; Thistletown Foundation, 158,182; Tikinagan Child and Family Services, 778,505; Toronto Boys' Home, 1,568,170; Toronto Group Homes Inc., 1,289,173; Ventures Group Home, 322,157; Yorklea Children's Lodges Inc., 746,724; Young Star House, 351,815; Services Bureau of Riverside, 880,593; Accounts \$105,000—5,365,046.

Named Grants (\$26,700): Accounts under \$105,000—26,700.

Developmental Services (\$508,497,528): Major Capital (\$19,626,894):

Access Community Services Inc., 226,490; Arnprior and District A.C.L., 244,100; Brantford and District A.C.L., 500,845; Cambridge Association for The Mentally Handicapped, 362,860; Central Seven A.C.L., 295,500; Christian Horizons, 1,207,485; Cochrane Temiskaming Resource Centre, 313,018; Community Living Kincardine and District, 122,544; Community Living Mississauga, 1,531,184; Community Living Association for South Simcoe, 340,991; Community Living-Stormont County, 175,104; Durham Association for Family Respite Relief, 218,358; Glengarry A.M.R., 138,339; Grimsby/Lincoln and District A.C.L. Inc., 110,072; Guelph Wellington A.C.L., 292,364; Haldimand A.M.R., 471,343; Home Again Residential Programs for the Handicapped, 239,845; Kenora A.C.L., 170,859; Kingston and District A.C.L., 440,828; Kirkland Lake District A.M.R., 695,442; Community Living-London, 204,120; Madoc C O P E Corporation, 414,000; Mattawa and District A.C.L., 533,000; Metropolitan Toronto A.C.L., 178,586; Municipality of Metropolitan Toronto, 150,000; New Visions Homes for Children and Adolescents, 510,955; Oshawa and District A.C.L., 778,371; Ottawa Carleton Life Skills Inc., 311,600; Ottawa and District A.M.R., 316,342; Ottawa Foyers Partage, 124,000; Participation House Project London, 259,300; Port Colborne and District A.M.R., 358,414; Presoctt-Russell A.M.R., 215,410; Rygiel Home, 242,221; Safehaven Project for Community Living, 1,409,732; St. Catharines A.C.L., 133,479; Sault Ste. Marie District A.M.R., 666,493; Stormont-Dundas-Glengarry Developmental Services Center, 284,000; Sudbury and District A.C.L., 736,922; Tri-Town A.C.L., 309,360; Wallaceburg and Sydenham District A.C.L., 132,128; Welland District A.C.L., 647,183; York South A.C.L., 180,132; Accounts under \$105,000-2,433,575.

Residential Services and Community Resource Centres (\$221,214,694):

Access Community Services Inc., 1,347,849; Ajax-Pickering and Whitby A.C.L., 1,599,432; Algoma District Mental Retardation Services, 1,387,218; Almaguin Highlands Community Living, 221,384; Almonte Community Development Corporation, 366,622; Arnprior and District A.C.L., 185,807; Atikokan and District A.M.R., 272,725; Barrie and District Association for People with Special Needs, 5,010,469; Bethesda Home for The Mentally Handicapped Inc., 4,950,755; Brampton-Caledon A.M.R., 1,192,499; Brantford and District A.C.L., 2,456,163; Brantwood Residence Development Centre, 5,622,058; Brockville and Area A.C.L., 1,367,509; Burlington A.C.L., 1,507,785; Cambridge Association for The

Mentally Handicapped, 1,712,127; Campbellford and District A.M.R., 344,479; Camphill Village Ontario Inc., 171,801; C.A.S. of Brant, 181,697; C.A.S. of Regional Municipality of Halton, 271,325; C.A.S. of Hamilton/Wentworth, 174.600: C.A.S. of Metropolitan Toronto, 232.945: C.A.S. of Ottawa-Carleton, 221,367; C.A.S. of District of Sudbury/Manitoulin, 614,088; Catholic Charities of The Archdiocese of Toronto, 271,450; Central Seven Group Home Program. 431,332; Centre Psycho Social pour Enfants et Familles D'Ottawa-Carleton. 454,467; Chatham-Kent and District A.M.R., 469,344; Christian Horizons Inc., 11,027,748; Cochrane A.C.L., 160,017; Cochrane Temiskaming Resource Centre, 5,322,564; Collingwood Community Living, 1,050,526; Community Living Alternatives Scarborough, 193,060; Community Living—Central Huron, 322,519; Community Living—Fort Erie, 812,488; Community Living—Huntsville, 549,234; Community Living-Huronia, 1,485,401; Community Living-Kincardine and District, 266,651; Community Living-Mississauga, 3,197,083; Community Living-Niagara Falls, 1,403,833; Community Living-Owen Sound and District, 711,129; Community Living-Renfrew and District, 116,878; Community Living-Association South Simcoe, 898,857; Community Living-Stormont County, 553,278; Community Services—Hastings, Lennox and Addington, 789,454; Dryden and District A.C.L., 297,648; Dufferin A.C.L., 422,373; Dundas County A.M.R., 1,183,776; Elmira and District A.C.L., 444,319; Espanola and District A.M.R., 376,991; Essex A.C.L., 1,004,568; Family Home Operators, 207,344; Family and Children's Services of Thunder Bay, 287,879; Fort Frances District A.M.R., 405,627; Forward House of London, 314,490; Friends of L'Arche Daybreak, 1,291,051; Georgina A.C.L., 623,503; Glengarry A.M.R., 723,748; J.D. Griffin Adolescent Centre, 1,432,651; Grimsby/Lincoln and District A.C.L. Inc., 1,733,287; Guelph and Wellington A.C.L., 1,135,700; Haldimand A.M.R., 441,886; Hamilton A.C.L., 1,645,633; H A R C Inc., 267,919; Hearst and District A.M.R., 165,974; Hogarth Westmount Hospital, 4,955,225; Home Again Residential Programs for the Handicapped, 1,293,272; Home Integration Program, 218,633; Hopewell Children's Homes Inc., 190,845; Ingersoll Centre for 229,853; Developmentally Handicapped Adults. Integrative Incorporated, 242,159; Iroquois Falls Calvert and District A.M.R., 172,561; George Jeffrey Children's Treatment Centre, 626,862; Kapuskasing A.C.L., 530,662; Kenora-Patricia Child and Family Services, 220,405; Kerry's Place Corporation, 3,013,033; Kingston and District A.C.L., 283,202; Kinsmen Community Residence, 128,538; Kirkland Lake District A.M.R., 1,678,641; K-W Habilitation Services, 1,704,291; Lakehead A.C.L., 2,381,387; Lambton County A.M.R., 1,307,471; A.C.L.—(Lanark), 701,427; L'Arche Arnprior, 324,022; L'Arche Hamilton, 236,671; L'Arche North Bay, 325,711; L'Arche Ottawa, 409,334; L'Arche Stratford, 417,264; L'Arche Sudbury Inc., 265,660; Lennox and Addington A.M.R., 160,420; Listowel and District A.C.L., 298,369; Community Living-London, 2,215,744; Madawaska Valley A.C.L., 201,835; Mains Ouvertes, 728,184; Manitoulin and District A.M.R., 143,110; Maryfarm Inc., 243,094; Mattawa and District A.C.L., 329,175; Meadowcrest Residence Inc., 357,356; Meaford-Beaver Valley Community Support Services, 226,164; Metropolitan Toronto A.C.L., 13,885,627; Moosonee/Moose Factory A.C.L., 199,963; Network North, 451,524; New Beginnings of Metropolitan Toronto, 788,522; New Leaf Living and Learning Together, 1,962,243, Newmarket and District A.C.L., 2,116,900; New Visions Homes for Children and Adolescents (Toronto) Inc., 2,039,420; Norfolk A.C.L., 128,024; North Bay A.C.L., 1,576,734; North Halton Association for The Developmentally Handicapped, 980,963; North Hastings Community Integration Association, 182,286; Oaklands Regional Centre, 7,288,711; Oakville A.M.R., 1,072,761; Ongwanada Hospital, 13,157,971; Operation Springboard, 840,300; Orillia Association for The Handicapped, 636,583; Oshawa and District A.C.L., 3,652,890; Ottawa Carleton Life Skills Inc., 1,105,697; Ottawa and District A.M.R., 2,372,807; Ottawa Foyers Partage Inc., 320,611; Ottawa Valley Autistic Homes, 1,029,140; Parkhill Group Homes Inc.,

1.143.042: Parkway House, 421,221; Participation House—Hamilton, 1.064,695; Participation House—Brantford, 776,071; Participation House Project London, 111,314; Participation House (Barrie), 1,437,639; Participation House—Waterloo, 472,568; Pembroke and District A.C.L., 421,942; Peterborough and District A.C.L., 1,526,976; Peterborough Hearing Handicapped Group Home Society. 377,785; Plainfield Children's Home, 3,039,947; Port Colborne A.C.L., 1,424,439; Prescott and Russell A.M.R., 977,906; Prince Edward A.M.R., 166,679; Quinte Hearing Handicapped Community Services Association, 148,761; Reena Foundation, 2,195,604; Christopher Robin Home for Children, 2,096,777; Bob Rumball Centre for The Deaf, 536,685; Rygiel Home, 5,173,752; Alice Saddy Association, 322,456; St. Catharines A.C.L., 1,998,300; St. Mary's and District A.M.R., 435,766; St. Thomas/Elgin A.C.L., 818,281; Salvation Army, Canada East, 3,711,836; Sault Ste. Marie and District A.M.R., 1,947,574; Sioux Lookout—Hudson A.M.R., 462,222; Society of St. Vincent de Paul, 405,260; Community Living—South Huron, 362,727; South Muskoka A.C.L., 1,067,353; Stormont/Dundas/ Glengarry Developmental Services Centre, 193,073; Stratford and District A.M.R., 1,092,580; Sudbury and District A.C.L., 1,590,895; Sunbeam Residential Development Centre, 5,380,715; Surex Community Services, 2,140,876; Tayside Community Residential and Support Options, 120,286; Tillsonburg and District A.C.L., 1,055,021; Community Living for Timmins, 852.084: Total Communication Environment Inc., 524.818: Trenton and District A.C.L., 173,048; Tri-County Mennonite Homes, 411,914; Tri-Town A.C.L., 652,712; Valley A.C.L., 1,145,568; Vita Community Living Services of Toronto, 1,004,075; Walkerton District Community Support Services, 370,781; Welland District A.C.L., 1,914,382; West Nipissing A.C.L., 931,926; West Parry Sound A.C.L., 560,846; Windsor Community Living Support Services, 1,692,263; Wingham and District A.C.L., 206,660; York South A.C.L., 2,264,621; Y.W.C.A. of Canada, 1,194,599; Accounts under \$105,000—1,838,732.

Sheltered Workshops—Protective and Other Support Services (\$267,257,090):

Access Community Services, 208,056; Adult Resource Centre (Quinte) Inc., 410,831;
Ajax-Pickering and Whitby A.C.L., 1,154,779; Algoma District Mental Retardation
Service, 2,802,852; Algoma Health Unit, 448,168; Algonquin College, 162,873;
Almaguin Highlands Community Living, 510,271; Almonte Community
Development Corporation, 112,880; Arnprior and District A.C.L., 575,407;
Atikokan and District A.M.R., 266,009; Avenue II Community Program, 674,611;

Barrie and District Association for People with Special Needs, 3,370,841; Bethesda Home for The Mentally Handicapped Inc., 1,524,754; Brampton Caledon A.M.R., 1,470,860; Brantford and District A.C.L., 1,141,897; Brockville General Hospital, 364,518; Brockville and Area Centre for Developmentally Handicapped Persons, 1,705,779; Brockville and District Association for Community Involvement, 621,389; Brockville Community Workshop Inc., 389,364; Brockville and Area Community Living Association, 228,658; Burlington A.C.L., 921,854;

Cambridge Association for The Mentally Handicapped, 1,737,765; Campbellford and District A.M.R., 1,039,271; Carleton Place and District Memorial Hospital, 672,690; Casa Verde Health Centre, 192,200; Bruce C.A.S., 187,639; C.A.S. of County of Dufferin, 124,900; C.A.S. of Metropolitan Toronto, 110,445; C.A.S. of District of Nipissing, 290,653; Northumberland C.A.S., 174,593; C.A.S. of Ottawa-Carleton, 436,350; C.A.S. of The District of Rainy River, 682,180; Catholic Family Services, 289,056; Catholic Family Service Centre of Ottawa/Carleton, 318,526; Catulpa-Tamarac (Orillia) Child and Family Services Inc., 885,714; Canadian Deaf-Blind and Rubella Association, 160,134; Canadian Mental Health Association, 248,420; Canadian Mothercraft Society, 179,879; Central Park Lodge, 131,878; Central Seven Association for Developmentally Handicapped, 834,436; Centretown Community Health Centre, 309,754; Ontario Federation for

The Cerebral Palsied, 399,012; Chatham-Kent Community and Family Services. 111,272; Chatham-Kent and District A.M.R., 3,103,099; Chedoke/McMaster Hospitals, 3,700,596; Children At Risk, 531,961; Children's Hospital/Eastern Ontario, 922,153; Children's Mental Health Service of Haldimand-Norfolk, 480,050; Children's Rehabilitation Centre of Essex County, 418,622; Christian Horizons, 4,323,568; Cochrane A.C.L., 267,875; Cochrane Temiskaming Resource Centre, 1,511,096; Collingwood Community Living, 1,406,533; Comcare—Homeward Bound, 178,137; Community Living—Central Huron, 1,394,855; Community Living—Huntsville, 462,306; Community Living—Huronia. 1,565,379; Community Living-Kincardine and District, 364,748; Community Living-Mississauga, 3,131,016; Community Living-Niagara Falls, 800,764; Community Living-Owen Sound and District, 1,429,770; Community Living-Renfrew and District, 674,094; Community Living-Association South Simcoe, 1,083,305; Community Living-Stormont County, 1,280,024; Community Living-Wiarton and District, 667,348; Community Counselling of Nipissing, 212,718; Community Occupational Therapy Associates, 213,551; Community Services of Hastings, Lennox and Addington, 822,474; Cornwall General Hospital, 186,127; Counselling Services of Belleville and District, 1,713,337;

Dalhousie Health and Community Service, 171,766; Dryden and District A.C.L., 582,528; Dufferin A.C.L., 1,527,512; Dundas County A.M.R., 644,511; Diane Dunleavy Residence Inc., 558,300; Durham Association for Family Respite Relief, 992,267; Regional Municipality of Durham, 857,446;

East York Residental Services, 446,245; Elliot Lake A.M.R., 239,918; Elliot Lake Family Life Centre, 105,741; Elmira and District A.C.L., 905,420; Equipe D'Hygiene Mentale pour Francophones de S-D-G-Inc., 281,907; Espanola and District A.M.R., 440,922; Essex A.C.L., 3,252,060; County of Essex, 110,929; Ethnic Organization for The Handicapped, 1,032,991; Guelph and District Extend-A-Family, 236,226; Kitchener-Waterloo Extend-A-Family Association, 433,571; Extend-A-Family (Scarborough), 129,000; Extend-A-Family (North York), 118,200; Extend-A-Family (Toronto), 180,400; Extend-A-Family (Windsor and Essex County), 214,505; Extendicare Health Services Inc., 506,676; Extendicare York, 118,803; Extendicare Kirkland Lake, 185,238;

Family Counselling and Support Service of Guelph-Wellington, 323,120; Family Counselling Centre of Brant Inc., 306,844; Family Counselling Centre of Sarnia, 140,002; Family Service London, 182,577; Family Service Association of Metropolitan Toronto, 620,463; Family Service Bureau of Windsor and Essex County, 248,836; Family Services Centre of Sault Ste. Marie and District, 142,625; Family Services of Peel, 172,616; Fanshawe College of Applied Arts and Technology, 216,997; Sir Sandford Fleming College, 211,614; Community Living—Fort Erie, 595,427; Fort Frances and District A.M.R., 1,041,062; Forward House of London, 961,391; Friends of L'Arche, 338,409;

Gananoque and District A.M.R., 173,686; Georgian College of Applied Arts and Technology, 143,627; Georgina A.C.L., 1,198,164; Geraldton and District A.C.L., 849,412; Town of Geraldton, 140,948; Glengarry A.M.R., 534,371; Great War Memorial Hospital, 485,391; J.D. Griffin Adolescent Centre, 1,234,643; Grimsby/Lincoln and District A.C.L. Inc., 1,651,496; Guelph and Wellington A.C.L., 2,915,003;

Haldimand A.M.R., 753,594; Haliburton and District A.M.R., 446,755; Regional Municipality of Halton, 428,053; Hamilton A.C.L., 2,883,381; H A R C Inc., 188,460; Hearst and District A.M.R., 319,089; Home Again Residential Programs for the Handicapped, 230,448; Hotel Dieu Hospital, 343,282;

- Independent Living Residences for Deaf-Blind, 928,626; Infant and Family Program in Essex County Inc., 732,302; Integrative Housing Incorporated, 542,601; Iroquois Falls A.M.R., 194,412;
- Kapuskasing A.C.L., 522,623; Kenora A.C.L., 2,152,208; Kent-Chatham Health Unit, 160,819; Kerry's Place Corporation, 1,145,193; Kingston Counselling Services, 106,225; Kingston and District A.C.L., 2,793,832; Kirkland Lake and District A.M.R., 768,011; Kitchener-Waterloo Counselling Services Incorporated, 149,672; K-W Habilitation Services, 2,809,822;
- L'Agence des Services Communautaire De Prescott Russel, 208,153; Lakehead A.C.L., 1,172,149; Lakehead Regional Family Centre, 118,920; Lake of The Woods Child Development Centre, 245,342; Lambton County Association for Mentally Handicapped, 1,838,691; A.C.L. (Lanark), 682,745; County of Lanark, 324,033; Lansdowne Children's Centre, 670,434; L'Arche Ottawa, 1,379,749; L'Arche Sudbury, 186,527; Laurentian Hospital, 488,455; Leads Employment Services, 489,403; Leeds, Grenville and Lanark District Health Unit, 328,477; Le Groupe Action pour L'Enfant La Famille et La Communaute, 605,349; Lennox and Addington A.M.R., 325,883; Lennox and Addington Family and Children's Services, 129,619; Lindsay and District A.C.L., 1,882,361; Lions Home for Deaf Children, 130,261; Listowel and District A.C.L., 424,321; Community Living—London, 3,481,524; Lutheran Community Care Centre, 254,348;
- K.C. MacLure Habilitation Centre, 105,988; Madawaska Valley A.C.L., 371,613; Madoc C O P E Corporation, 249,194; Mainstream-Unsheltered Workshop Inc., 393,698; Mallorytown Residence Incorporated, 394,180; Manitoulin and District A.M.R., 291,543; Mattawa and District A.C.L., 279,570; Meaford-Beaver Valley Community Support Services, 449,744; Metropolitan Toronto A.C.L., 14,013,705; Mississauga Hospital, 840,119; Moosonee/Moose Factory A.C.L., 170,364; Mount Forest Nursing Home Inc., 155,504; Muki Baum Association for Rehabilitation of Multi-Handicapped Inc., 1,579,698; Muskoka/Parry Sound Health Unit, 275,224;
- Network North, 310,675; Newmarket and District A.C.L., 1,092,389; Niagara Family and Children's Services, 177,944; Regional Municipality of Niagara, 318,672; Niagara Training and Employment Agency, 617,263; Nipigon-Red Rock A.C.L., 227,829; Norfolk A.C.L., 2,004,157; North Bay and District A.C.L., 1,608,913; Northern Business Support Systems, 469,483; Northern College of Applied Arts and Technology, 886,707; North Frontenac Association for Mentally Handicapped, 427,534; North Grenville A.C.L., 1,058,712; North Halton Association for The Developmentally Handicapped, 854,291; North Hastings Community Integration Association, 187,668; North of Superior A.C.L., 140,659; Northumberland Children's Centre Inc., 113,865; North Wentworth A.M.R., 214,500;
- Oakdale Child and Family Service Ltd., 505,854; Oaklands Regional Centre, 342,697; Oakville A.M.R., 1,200,014; Ongwanada Hospital, 3,313,406; Orillia Association for The Handicapped, 1,175,033; Orillia Soldiers' Memorial Hospital, 169,189; Oshawa and District A.C.L., 4,058,718; Oshawa General Hospital, 117,335; Ottawa Carleton Life Skills Inc., 1,769,928; Ottawa and District A.M.R., 4,787,792; Ottawa Rotary Home for Crippled Children Inc., 399,039; Ottawa Valley Autistic Homes, 313,592;
- Para-Med Health Services, 319,162; Parent Program in Early Language Intervention, 212,723; Parkhill Group Homes Inc., 121,007; District of Parry Sound, 121,662; Parry Sound District Children's Mental Health Services Inc., 409,864; Participation House—Hamilton, 255,852; Participation House—Brantford,

255,227; Participation House Project—London, 1,016,271; Participation Projects—Sudbury, 496,080; Participation House Cerebral Palsy Parent Council, 134,906; Participation Lodge—Grey/Bruce, 244,993; Participation House Project—Durham Region, 924,644; Patricia Centre for Children and Youth, 420,237; Region of Peel Health Unit, 156,046; Pembroke and District A.C.L., 1,430,182; Peterborough County/City Health Unit, 182,839; Peterborough and District A.C.L., 1,362,387; Peterborough Hearing Handicapped Group Home Society, 234,471; Pioneer Youth Services Ltd., 288,138; Plainfield Children's Home, 372,372; Port Colborne and District A.M.R., 1,159,307; Port Hope/Cobourg and District A.M.R., 784,868; Prescott and Russell A.M.R., 1,058,461; Prince Edward A.M.R., 478,812;

Quad County A.M.R., 689,499; Queen's University, 953,585; Quinte Hearing Handicapped Community Services Association, 274,888; Quinte Living Centre, 317,359;

Rainbow Residential Services, 409,103; Reena Foundation, 3,568,208; Religious Hospitallers of St. Joseph of the Hotel Dieu, 201,700; Renfrew County and District Health Unit, 468,128; Christopher Robin Home for Children, 114,171; Royal Victoria Hospital of Barrie, 207,865; Rygiel Home, 809,332;

Alice Saddy Association, 646.936; St. Catharines A.C.L., 1,564,249; St. Francis Advocates Sarnia (Inc.), 358,352; St. Lawrence College of Applied Arts and Technology, 179,549; St. Mary's and District A.M.R., 665,700; St. Thomas/Elgin A.C.L., 2,720,645; Salvation Army, Canada East, 168,564; Sarnia and District A.C.L., 1,746,098; Sarnia Lambton Family Counselling Centre, 350,644; Sault College of Applied Arts and Technology, 178,462; Sault Ste. Marie General Hospital, 132,178; Sault Ste. Marie and District A.M.R., 1,810,648; Simcoe Habilitation Services Inc., 898,715; Sioux Lookout—Hudson A.M.R., 372,779; South-East Grey Support Services, 705,122; Community Living-South Huron, 1,049,929; South Muskoka A.C.L., 864,795; Southwest Ontario Non-Profit Workshop Services Inc., 136,918; Specialty Care Inc., 156,169; S.R.T. Med Staff Toronto, 152,488; Stewart Homes Inc., 235,869; Stormont/Dundas/Glengarry Developmental Services Centre, 1,294,470; Stratford Family Counselling Service, 493,685; Stratford and District A.M.R., 859,641; Strathroy and Area A.C.L., 2,132,042; Sudbury and District A.C.L., 4,096,082; Sudbury Community Service Centre, 609,884; Sunbeam Residential Development Centre, 648,767; Surex Community Services, 728,143; Surrey Place Centre, 8,301,544;

Tayside Community Residential and Support Options, 198,127; Tillsonburg and District A.C.L., 1,319,186; Community Living for Timmins, 570,021; Timmins Handicapped Residence Action Group Inc., 114,126; Total Communication Environment Inc., 493,329; Trenton of District A.C.L., 335,177; Trent University, 457,933; Tri-County Adult Protective Service, 253,694; Tri-County Mennonite Homes, 204,428; Tri-Town A.C.L., 609,851;

University of Western Ontario, 284,944;

Valley A.C.L., 567,049; Vita Community Living Services of Toronto, 1,138,457;

Walkerton District Community Support Services, 1,132,069; Wallaceburg and Sydenham District A.C.L., 1,040,583; Regional Municipality of Waterloo, 338,321; Welland and District A.C.L., 1,514,967; Wellington/Dufferin/Guelph Health Unit, 227,304; West Nipissing A.C.L., 808,910; West Parry Sound A.C.L., 693,861; Wesway Inc., 863,475; Winchester District Memorial Hospital, 107,834; Windsor Community Living Support Services, 3,775,557; Windsor Western Hospital Centre Inc., 171,375; Wingham and District Community Living Association,

498,958; Woodgreen Community Centre, 162,542; Woodstock and District Development Service, 2,606,806;

Y.M.C.A. Canada, 107,406; Y.M./Y.W.C.A. Association of Woodstock, 305,862; York Central Hospital, 752,974; York Community Services, 159,760; Regional Municipality of York, 633,030; York South A.C.L., 1,565,137; York Support Network Services, 1,217,299; Y's Owl Manufacturing Co-operative Inc., 1,012,360; Y.W.C.A. of Canada, 519,713;

477106 Ontario Ltd., 293,174; Accounts under \$105,000—12,557,191.

Payment in Lieu of Municipal Taxes (\$398,850): Accounts under \$105,000—398,850.

Less: Recoveries from Other Ministries (\$146,000): Health, 146,000.

Anti-Drug Program (\$7,136,336):

Community Partnership (\$5,646,714):

Addiction Research Foundation, 586,939; Media Buying Services Ltd., 125,684; Ministry of Tourism and Recreation, 109,332; Stage Kids, 398,220; T V Ontario, 2,018,800; Vanier Focus Community Coalition, 232,792; Accounts under \$105,000—2,174,947.

Treatment (\$1,489,622):

Ministries: Correctional Services, 266,212; Health, 522,295; Tourism and Recreation, 327,840; Youth Services Bureau of Ottawa, 143,500; Accounts under \$105.000—229,775.

Total Other Payments	 5 939 <i>444 24</i> 1
Total Other Layments	

Statutory (\$41,557)

Minister's Salary (\$31,749)

Hon. Z. Akande	October 1, 1990 to March 31, 1991 1	15,875
Hon. C. Beer	April 1, 1990 to September 30, 1990 1	15,874

Parliamentary Assistant's Salary (\$9,808)

R. Hope October 1, 1990 to March 31, 1991	4,904
T. Ruprecht April 1, 1990 to September 30, 1990	4,904

Summary of Expenditure

Voted

Statutory


Salaries and Wages	408,809,309
Employee Benefits	84,607,693
Travelling Expenses	9,300,423
Other Payments	5,939,444,241

6,442,161,666

41,557

Total Expenditure, Ministry of Community and Social Services

\$6,442,203,223



MINISTRY OF CONSUMER AND COMMERCIAL RELATIONS

Hon. Marilyn Churley, Minister Hon. Peter Kormos, Minister Hon. Gregory Sorbara, Minister

DETAILS OF EXPENDITURE

Voted

Salaries and Wages (\$86,553,105)

Temporary Help Services (\$2,304,573):

Career Contacts, 74,639; DGS Personnel, 109,269; Goodwill, 132,729; Linda Kaye and Assoc. Inc., 190,979; Management Board of Cabinet, 469,435; Manpower Temporary Services, 326,120; The People Bank, 253,254; Pinstripe Personnel Inc., 50,978; Tempting Personnel Inc., 43,116; Tosi, 132,530; Young's Personnel, 86,654; Accounts under \$42,000—434,870.

Payments to Other Ministries (\$195,478):

Management Board of Cabinet, 45,333; Accounts under \$42,000—150,145.

Less: Recoveries from Other Ministries (\$927,079):

Energy, 59,304; Financial Institutions, 286,194; Management Board of Cabinet, 345,190; Solicitor General, 42,951; Accounts under \$42,000—238,440.

Employee Benefits (\$17,845,541)

Payments for: Canada Pension Plan, 1,355,235; Group Life Insurance, 188,210; Long Term Income Protection, 828,479; Employer Health Tax, 1,733,610; Supplementary Health and Hospital Plan, 725,536; Dental Plan, 583,553; Public Service Pension Fund, 5,410,750; Unfunded Liability—Public Service Pension Fund, 2,242,036; Unemployment Insurance, 1,987,462.

Other Benefits: Maternity Leave Allowances, 336,298; Attendance Gratuities, 238,757; Severance Pay, 1,089,159; Death Benefits, 17,444; Voluntary Exit Options, 814,548; Accounts under \$42,000—147,539.

Workers' Compensation Board, 263,388.

Payments to Other Ministries (\$52,215):
Accounts under \$42,000—52,215.

Less: Recoveries from Other Ministries (\$168,678):

Financial Institutions, 45,725; Accounts under \$42,000—122,953.

Travelling Expenses (\$2,957,202)

Hon. Peter Kormos, 1,186; Hon. Gregory Sorbara, 2,577; G. Carr, 4,432; D. Aird, 8,998; F.P. Amo, 12,827; L. Arki, 11,116; P. Armillotta, 19,838; J.W. Armstrong, 10,802; D. Barrette, 12,805; J. Bateman, 10,354; G. Belore, 11,748; A. Berry, 11,195; G.J. Bold, 15,203; M.E. Brooke, 13,620; J.H. Brown, 9,451; S. Brown, 10,847; G. Cahill, 16,284; L. Calvert, 8,844; J.H. Campbell, 10,662; G. Cardinal, 9,357; P.J. Cass, 12,493; A. Caughey, 14,090; W. Chudak, 8,294; R. Craig, 8,790; R.E. Croteau, 10,814; A. Daniels, 11,477; J. Des Launais, 12,125; O. DeSouza, 11,284; D. Desmond, 18,608; A. Diner, 13,778; F. Drea, 23,520; P.W. Dyson, 13,891; J. Farrell, 8,417; J.S. Feinberg, 16,284; J. Fisher, 14,830; J.T. Forsyth, 9,766; A. Frank, 9,291; S. Friedrich, 13,326; A.G. Gardner, 16,932; L. Geisel, 10,146; W.E. Giles, 10,610; K.A. Goodfellow, 12,354; V.M. Gould, 10,386; W.J. Greyling, 10,192; P.W. Grignon, 12,472; G. Grodecki, 10,820; W. Harris, 9,690; P. Harrison, 14,786; W. Hicks, 14,867; G. Horder, 8,861; L. Jackson, 9,028; A. Karakatsanis, 10,226; F. Khushrooshahi, 8,901; C. LaChapelle, 23,399; M. Lalonde, 19,072; W.H. Lawrence, 18,932; G. Lebel, 12,490; T. Macrae, 9,761; D. Matthews, 8,195; R. McCoubrey, 11,110; J. McEachern,

MINISTRY OF CONSUMER AND COMMERCIAL RELATIONS — Continued

17,185; R.D. McGee, 20,925; I. McHutchion, 11,618; W.A. McLardy, 10,107; A. McManus, 16,014; R.J. Meisner, 10,232; R. Minler, 14,798; J. Murphy, 9,786; J.L. O'Brien, 9,616; W. Pennington, 13,558; D. Purvis, 12,013; H. Puyda, 8,482; B. Quesnelle, 9,815; R. Reisky, 9,696; J.J. Richard, 10,058; J.E. Richardson, 9,011; J. Roberts, 10,089; J. Rodak, 13,542; F.X. Roy, 8,810; H.W. Rutledge, 18,366; A. Sabharwal, 18,640; D. Simon, 9,066; J.A. Simpson, 10,198; B. Smith, 9,403; P.L. Smith, 13,500; R.W. Smith, 10,891; T.G. Smith, 10,195; D. Sommerville, 8,814; G. Stead, 10,128; E.G. Stewart, 8,538; J.C. Steele, 9,732; R. Tetreault, 12,816; J. Thatcher, 13,540; E.G. Unsworth, 13,683; W. Vizniowski, 9,372; R. Wall, 9,689; J. Wallage, 10,553; J. White, 10,002; R. Woehl, 8,857; C.E. Wood, 11,965; Accounts under \$8,000—1,777,445.

Other Payments (\$65,232,534)

Materials, Supplies, etc. (\$32,059,286):

Abso Blue Prints Ltd., 238,800; Anacomp Canada Inc., 52,153; Apple Canada Inc., 57,988; Archibald, Gray and McKay Ltd., 99,747; Arthur Andersen and Co., 2,045,812; Babbco Office Services Ltd., 73,093; Bell Canada, 657,532; Bell and Howell Ltd., 302,801; Bouchereau International Language Centre Ltd., 67,264; Margaret Brown, 227,721; Canadian Bank Note Company Limited, 131,711; Canada Post Corporation, 1,298,021; Canadian Trotting Association, 98,720; Compugen Systems, 448,897; Computerland, 185,950; CTG, Inc., 45,318; Dale and Company Ltd., 72,947; The Delta Chelsea Inn, 64,056; Dory Electric Limited, 86,357; Entré Computer Centre, 640,567; Ethnic Ad Inc., 44,065; Financial Systems Implementations Inc., 125,022; Fletcher-Davis Inc., 69,753; Dr. T.R. Furness, 42,703; Goodwill Industries, 1,094,835; Government Computer Service Centre, 3,566,741; Grand and Toy Limited, 67,597; Hayes Printing Services, 65,820; Hutchinson Smiley Ltd., 614,216; IBM Canada Ltd., 716,234; IDEA Courier, 120,691; Impact Business Forms Ltd., 82,775; Innova Envelope, 76,661; Inter-City Papers Limited, 193,765; Intergraph Canada Ltd., 313,839; Joyce Furniture Inc., 55,468; Kerr-Progress Printing Limited, 45,408; Kodak Canada Inc., 378,977; R.E. Kulis, 66,433; Lancaster Business Forms Canada Ltd., 189,782; Land and Resource Information Systems Inc., 100,212; Liquor Control Board of Ontario, 455,294; Marshall Macklin Monaghan Limited, 94,651; Memorex Canada Ltd., 84,975; Metropolitan Toronto Police, 55,135; Mark Michaels, Barrister and Solicitor, 69,426; Ministries: Agriculture and Food, 181,807; Attorney General, 2,296,587; Government Services, 2,753,748; Management Board of Cabinet, 206,987; Office Responsible for Native Affairs, 43,018; Solicitor General, 75,680; Transportation, 73,529; Mohawk Equine Service, 62,801; Moore Business Forms and Systems, 52,893; Motorola Ltd., 100,604; Peat Marwick and Partners, 158,601; Pitney Bowes, 57,156; Price Waterhouse, Centre for Career Management, 124,595; Price Waterhouse, Management Consultant, 268,119; Professional Computer Consultants Group Ltd., 65,367; Professional Computer Products Inc., 59,429; Purolator Courier Ltd., 196,318; Reed Stenhouse Ltd., 49,888; Reff Incorporated, 332,630; Savin Canada, 186,572; Shiva Technologies Ltd., 93,604; Solar Data, 133,386; Southam Paragon Graphics Limited, 56,880; Synerlogic Inc., 459,888; Synon Inc., 75,404; Technology Transfer Windermere Court, 73,732; Telecom Computer Products, 87,245; Travel Industry Compensation Fund, 45,768; Triathlon Vehicle Leasing, 168,743; Triex Computer Solutions, 321,817; United Van Lines, 69,424; Wang Laboratories (Canada) Limited, 115,330; Westbridge Computer Corporation, 468,907; Withers Data Systems Limited, 67,987; Xerox Canada Inc., 519,259; 3M Canada Inc., 259,815; 2001 Printing Inc., 77,193; Accounts under \$42,000—6,113,067.

Less: Recoveries from Other Ministries (\$180,425):

Citizenship, 95,000; Community and Social Services, 49,410; Revenue, 30,247; Accounts under \$42,000—5,768.

Grants, Subsidies, etc. (\$27,108,390):

Barrie Raceway Holdings Ltd., 335,367; Dresden Agricultural Society, 133,704; Equine Research, 336,636; Flamboro Downs Holdings Ltd., 782,490; Hiawatha Horse Park, 261,981; Kawartha Downs Ltd., 152,275; Kingston Park Raceway Ltd., 155,373; The Ontario Jockey Club-Thoroughbred, 15,022,553; Orangeville Racing Assoc. (Ontario) Inc., 314,815; Oss Publicity and Promotion Program, 430,000; Rideau Carleton Raceway, 380,359; Standardbred Sires


\$172,629,939

MINISTRY OF CONSUMER AND COMMERCIAL RELATIONS — Concluded

Stakes Program, 4,376,433; Thoroughbred Sires Stakes Program, 2,488,170; Western Fair Assoc., 454,930; Windsor Raceway Inc., 724,830; Woolwich Agricultural Society, 134,979; Accounts under \$105,000-623,495.

Loan Guarantee Honoured re: World Ways Canada Ltd. (\$6,064,858): Ontario Development Corp., 6,064,858.					
Total Other Payments					
Statutory (\$41,557)					
Minister's Salary (\$31,749)					
Hon. Marilyn Churley March 18, 1991 to March 31, 1991 1,269 Hon. Peter Kormos October 1, 1990 to March 17, 1991 14,606 Hon. Gregory Sorbara April 1, 1990 to September 30, 1990 15,874 Parliamentary Assistant's Salary (\$9,808)					
Derek Fletcher October 1, 1990 to March 31, 1991 4,904 Ray Haggerty April 1, 1990 to September 30, 1990 4,904					
Summary of Expenditure					
Employee Benefits Travelling Expenses		553,105 345,541 957,202 232,534 172,588,382			
Statutory		41,557			

Total Expenditure, Ministry of Consumer and Commercial Relations



MINISTRY OF CORRECTIONAL SERVICES

Hon. Mike Farnan, Minister Hon. Richard Patten, Minister

DETAILS OF EXPENDITURE

Voted

Salaries and Wages (\$327,050,563)

Temporary Help Services (\$1,618,789):

Caps Nursing Service, 100,164; Comcare Limited, 57,508; Drake Office Overload, 112,903; Employers Overload, 43,796; Insta Care Nursing Service Inc., 158,936; Kelly Temporary Services Ltd., 244,842; Manpower Temporary Services, 71,703; Office Overload, 70,921; Professional Nursing Services, 222,842; Professional Registered Nursing, 68,444; Temporarily Yours, 87,487; Accounts under \$42,000—379,243.

Employee Benefits (\$62,322,247)

Payments for: Canada Pension Plan, 4,609,269; Group Life Insurance, 617,941; Long Term Income Protection, 3,101,801; Employer Health Tax, 6,726,230; Supplementary Health and Hospital Plan, 2,677,852; Dental Plan, 2,105,225; Public Service Pension Fund, 19,871,238; Unfunded Liability—Public Service Pension Fund, 7,004,183; Teachers' Pension Fund, 203,209; Unemployment Insurance, 7,591,977.

Other Benefits: Maternity Leave Allowances, 631,509; Attendance Gratuities, 380,597; Severance Pay, 1,960,340; Death Benefits, 35,097; Voluntary Exit Options, 1,696,907.

Workers' Compensation Board, 3,181,971.

Less: Recoveries from Other Ministries (\$73,099):
Accounts under \$42,000-73,099.

Travelling Expenses (\$5,938,549)

Hon. M. Farnan, 1,317; Hon. R. Patten, 13,261; R.M. McDonald, 10,126; T.R. Adamo, 8,549; S.M. Anderson, 24,344; G. Arnold, 14,237; G.A. Bate, 10,073; J.N. Bell, 12,917; D.E. Bellamy, 8,120; D.M. Benninger, 9.524; A.M. Bentley, 17,951; D.F. Berry, 8,134; C.L. Berthiaume, 14,373; D.H. Bolton, 20,486; B.T. Boothe, 12,929; D.C. Bowman, 10,046; M. Briks, 26,799; E.R. Brillinger, 10,046; D.G. Brunton, 8,734; M. Campbell, 21,188; R.R. Carbone, 8,843; J.A. Cassidy, 11,385; D.R. Catherwood, 13.508; J.M. Chalke, 8,504; K. Chamberlain, 8,151; L. Chevrier, 14,753; G.E. Cressall, 12,584; V.J. Crew, 17,242; R.A. Dalton, 12,333; R. Dawson, 30,835; W.H. Flaherty, 11,920; P.J. Fleury, 12,643; B.A. Francis, 9,932; J.E. Fraser, 9,755; W.J. Gibson, 16,446; C.J. Gillis, 13,294; R. Gordon, 10,618; D.W. Gorman, 9,230; K. Graham, 8,349; W.D. Gray, 13,905; J.L. Gubbels, 8.366; R.T. Hancey, 8.334; H.R. Hawkins, 11,127; K.A. Henrikson, 10.542; S.P. Henriksen, 13,538; A.G. Hooson, 12,841; E. Hrynyshyn, 8,836; C.I. Humphries, 9,691; P.W. Humphries, 9,459; G.R. Jamison, 8,160; K. Jensen, 9,196; Q.S. Johnston, 14,839; M.C. Julian, 10,074; C. Kakegamic, 26,128; A. Kosch, 8,855; W.C. Laidlaw, 9,083; J.J. Lake, 11,549; D.J. Lefeuvre, 12,510; G. Lee, 13,080; I. Lendvay, 30,081; R.M. Lundy, 10,478; W. Ma, 10,700; H.F. MacLellan, 9,678; J.L. Main, 10,656; C. Marchand, 10,546; S.E. Martyn, 9,010; J. May, 9,931; A.M. McComb, 10,265; N.T. McKerrell, 23,491; R.M. Millette, 13,546; S.A. Morin, 8,998; J.T. O'Brien, 10,468; M.C. O'Neal, 11,679; K.F. Okell, 8,877; D.M. Page, 13,954; J. Palmer, 16,362; F.P. Picard, 8,086; N. Picard, 8,132; K. Proch, 13,321; P.A. Radley, 25,169; P.C. Rhiness, 11,067; A.J. Roberts, 10,175; G. Robinson, 10,826; W. Roy, 9,477; K.S. Sandhu, 9,603; D.J. Scherban, 8,513; G. Semple, 9,564; D. Sevigny, 11,788; K. Sherred, 24,119; S. Shoom, 11,398; W.G. Snelgrove, 8,922; D.R. Spencer, 15,728; M.A. Spry, 10,735; B.P. Sullivan, 11,080; D.R. Sutherland, 10,262; D.R. Swearengen, 12,206; L.M. Szorady, 19,506; G.A. Tayles, 10,067; W.J. Taylor, 10,737; K. Tettmar, 10,839; W.B. Thomas, 10,034; W.R. Tilden, 9,599; S. Varga, 12,616; T.H. Watson,

MINISTRY OF CORRECTIONAL SERVICES — Continued

13,079; J.V. Whibbs, 10,781; D.L. Wilcox, 14,403; K.J. Wilson, 12,222; S. Wong, 12,769; J.S. Wormith, 13,415; Accounts under \$8,000—4,585,999.

Other Payments (\$150,263,800)

Materials, Supplies, etc. (\$151,564,456):

Aboriginal Legal Services of Toronto, 92,775; Accel Electrical Contractors Ltd., 51,467; Acord, 81,268; Acu-Mis Systems Inc., 51,000; Admiral Sanitation Ltd., 193,576; Aequitas Inc.-Kitchener House, 461,900; R. Albert, 49,078; Alcohol and Drug Concerns Inc., 122,558; Algoma Lawn and Garden Service Ltd., 55,619; All'Round Contracting Paving, 42,419; Alternatives-Ccadow, 52,672; Anchor Textiles Ltd., 71,799; Anita Services, 55,316; Antares Electronics Inc., 84,635; R. Antero, 48,240; Arnie Small and Sons Ltd., 175,337; Arnold Brothers Ltd., 102,155; Artistic Restaurant Equipment, 46,448; ATAC Centre, 52,200; Atlas Van Lines Canada Ltd., 45,087; Ault Foods Limited, 537,117;

Ball Packaging Products Canada, 193,361; B and J Electric Limited, 215,933; James Barton Big V Drug Store, 89,822; Bastedo Cooper and Shostack, 132,544; Bayfield Homes, 66,115; Beatrice Foods Ontario Ltd., 618,599; Beaver Foods Limited, 245,079; Bectar Corporation, 84,022; Beech Bros. Ltd., 68,811; Dr. D. Belicki, 60,872; Bell Canada, 1,951,352; Belleville Youth House, 439,684; Bole's Feeds Limited, 42,069; Brama Manufacturing Inc., 132,661; Brampton Hydro, 216,854; Brampton Plumbing Heating Supplies, 45,889; Brant Dairy Co. Ltd., 60,007; Brantford Hydro, 89,726; Township of Brantford, 65,299; Brock and Buell House Inc., 383,730; Brockville and Area Community, 50,200; Bruce Edmeades Sales Ltd., 101,871; Burgess Computer Services Inc., 175,386; Burgess Wholesale 1978 Ltd., 250,675; Sandra Burles, 42,745; The Butcher Shoppe, 420,891; Dr. Maurice R. Butchey, 96,622;

Calman Painting and Decorating Ltd., 70,130; Cambridge Towel Corporation, 284,963; Campbell Ford Sales Ltd., 59,425; Canada Catering, 291,408; Canada Packers Ltd., 525,260; Canada Post, 481,453; Canada Sportswear Co., 64,137; Canadian Beauty Aids, 68,695; Canadian Corps of Commissionaires, 154,991; Canadian Tire Acceptance Ltd., 102,949; C.A. Paradis Co. Ltd., 47,222; Cashway Building Centres, 53,888; Catholic Family Service of Ottawa, 58,000; Cem-Al Spray Ltd., 67,246; Centra Gas, 143,022; Changing Ways, 114,993; Chemise Empire Ltée., 166,058; Christian Bros., 49,080; Dr. H.R. Ciesler, 60,207; Cincom Systems of Canada Ltd., 249,174; Clarke Institute of Psychiatry, 420,786; Clegg Glass Limited, 80,142; Cobourg Public Utilities Commission, 62,672; Cole Business Furniture, 65,773; Community Alternatives of Durham, 44,902; Community Justice Initiatives, 102,870; Community Liaison Services, 71,272; Community Oriented Sentencing, 63,900; Community Resource Services-Halton, 542,318; Compugen Systems Ltd., 226,426; Computer Associates Canada Ltd., 53,978; Computerland, 179,482; Compuware Corporation, 58,536; Condie Napanee Ltd., 116,478; Dr. Wayne Connelly, 85,644; Dr. M. Connery, 55,751; Consumer's Gas, 660,513; Coreslab Limited, 73,163; Corporate Foods Limited, 210,961; Corporate Software Canada Ltd., 92,191; Correctional Service Canada, 195,038; Country Foods Canada Inc., 657,109; Court Volunteer Support Service, 57,350; CP Express, 50,469; Crowntek Business Centres Inc., 597,331; C S Brooks (Canada) Inc., 162,228; C T S Computer Products, 47,200;

Dales Intermediaries Ltd., 355,288; Dalex Co. Limited, 55,364; Dalmar Foods, 529,071; Data General Canada Inc., 92,425; Datamex Ltd., 99,080; Dave's Wholesale and Jobbers Ltd., 93,534; F.J. Davey Home, 50,000; Dawn Patrol Group Homes Inc., 1,141,699; Dr. M.N. Daya, 74,612; Deister Electronics Inc., 86,703; Dellcrest Children's Centre, 1,240,999; DEX, 127,148; J. Dickinson, 51,900; Dictaphone Canada Ltd., 47,249; Disposal Services Ltd., 49,243; Diversey-Wyandotte Inc., 179,827; Dofasco Inc., 282,383; Dominion Textile Co. Ltd., 275,080; Donkers Poultry Farm, 43,172; Douwe Egberts, 150,378; D T R Group Inc., 232,611; Dr. P.A. Dubelsten, 162,251; Dunsdon Food Products Ltd., 121,026; Durham Region, 62,770; Durham Telephones Ltd., 53,936; Durhamcrest Community Resource Centre, 464,433; Durhamdale Incorporated, 553,983;

MINISTRY OF CORRECTIONAL SERVICES — Continued

Elizabeth Fry Society—Hamilton, 299,005; Elizabeth Fry Society—Majorie Amos, 538,812; Elizabeth Fry Society—McPhail House, 337,700; Elizabeth Fry Society—Sudbury, 58,826; Elizabeth Fry Society—Toronto, 281,692; Engineer Plastic Sales, 69,988; Entré Computer Centre, 559,459; Esso Petroleum Canada, 113,010; City of Etobicoke, 181,715; Etobicoke Hydro, 335,091; European Quality Meats, 424,455;

- Family Life Centre, 48,254; Family Service Assoc. of Metro Toronto, 130,307; Family Services-Richmond Hill, 146,632; Fergusson House, 351,955; Fern Resort Limited, 59,721; Findlay Foods Kingston Ltd., 67,287; Dr. Robin Fishburn, 105,342; Dr. G. Fisher, 60,490; Flame Control Coatings Ltd., 47,453; Fortune Society of Canada, 61,425; Freda's Originals Inc., 185,202;
- G and B Halfway House, 54,920; G H Wood and Co. Ltd., 50,893; G.M. Services, 62,482; Gainers Inc., 115,995; Galbraith Bail Residence, 380,406; Bernard E. Garlow, 43,700; Gay Lea Foods Co-operative Ltd., 140,283; General Maintenance Contractors, 58,608; Gifford Contract Homes Ltd., 1,413,594; Ginn McLean Hardware Co. Ltd., 287,480; Glengarry-Prescott-Russel Community Corrections, 52,981; Global Upholstery Company Limited, 110,808; Golden Bay Sportswear Ltd., 78,605; Golden Opportunity Youth Residence, 541,095; Dr. S. Goldfarb, 58,582; Grand and Toy Ltd., 50,381; Grand National Trouser Inc., 438,963; Gray Coach Lines Ltd., 110,132; Green Turtle Sportswear Inc., 48,459; Greyhound Lines Ltd., 87,791; City of Guelph, 160,906; Guelph Hydro, 381,573; Guillevin International, 126,584; Gus Amodeos Produce Ltd., 108,929;
- H Fine and Sons Ltd., 316,306; H R M Daignault DDS, 49,699; Dr. H.B. Hall, 46,300; Hamilton Baking Co. (1988) Ltd., 433,374; Dr. Glen Hamilton, 45,707; Hamilton Hydro, 215,092; Hamilton-Wentworth Assoc. of Volunteers, 43,082; Harper's Wholesale, 74,502; Healthco (Canada) Limited, 56,217; Hendler's Enterprises Inc., 89,044; Henwood Group Homes, 452,541; Hewitt's Dairy Ltd., 64,572; Hickson-Langs Supply Co., 1,516,200; Highland Ford Sales Limited, 57,826; Hoechst Canada Inc., 43,136; Holly Park Meat Packers Inc., 79,617; Hostess Food Products Ltd., 83,989; Hotel Strata Stoney Creek, 142,244; Dr. S. W. Hrab, 109,383; Humpty Dumpty Foods Ltd., 57,404;
- IBM Canada Ltd., 2,082,952; ICG Liquid Gas Ltd., 372,654; Ideal Food Service Equipment, 59,139; Imperial Tobacco Products Ltd., 845,062; Indian Friendship Centre, 52,712; Information Technology Management, 64,999; Ininew Friendship Centre, 665,314; Insta-Data Services Limited, 47,892; Integrated Protection Inc., 67,766; Inter City Papers Limited, 59,935; I P S, 45,359; Iroquois Falls Lumber Limited, 47,356; Ivik Youth Services Ontario Ltd., 298,618;
- J and D Flanagan Sales and Distribution, 254,298; J. M. Schneider Inc., 96,738; Jack Watson Sports Inc., 85,419; Jako Fish Inc., 116,792; James Bay Travel Limited, 48,288; John Howard Societies, 293,647; John Howard Societies: Hamilton, 69,600; Kingston, 42,800; Ottawa, 94,737; Peel, 106,563; St. Catharines, 305,879; Sault Ste. Marie, 117,900; County of Waterloo, 146,545; Dr. Victor P. Juskey, 87,224;
- Kairos Community Resource Centre, 816,133; Kairos Rehabilitation Program, 55,317; Ke-Shi-la-Ing Resource Centre, 238,101; Kent Volunteers in Corrections, 102,503; Dr. R. Keogh, 50,215; City of Kingston, 47,430; Kingston Drop-In Centre, 852,208; Kingston General Hospital, 54,934; Kingston Sexual Behaviour Clinic, 75,750; Kodak Canada Ltd., 52,482; W.H. Kutzko, 53,625; K-W Councelling, 100,091; KW Food Services, 45,460;
- La Fraternité, 348,789; Laidlaw Waste Systems Ltd., 150,572; Luis Landivar, 48,747; Landmark Systems Corporation, 52,950; Leeds Grenville Youth Custody, 367,078; Lewis Bakeries Ltd., 73,524; Frank Lewis Consulting Service, 57,763; Lilo Products, 259,018; Lipson's Stores Ltd., 42,465; London Public Utilities, 198,995; Longo Food Service Equipment Inc., 88,997; Dr. Annette C. Lorenz, 48,238; Dr. D.E. Luck, 43,110; Benjamin G. Lugos, 56,964; Luxton-Community Corrections London, 534,584; Lyman Tubeco, Div. Ferrum Inc., 57,996;

MINISTRY OF CORRECTIONAL SERVICES — Continued

- MacMillan House, 431,507; Madeira House, 896,044; Maher Shoes Ltd., 512,073; Maison-Decision-House, 335,429; Maison de Mon Père, 366,318; Maison P C Bergeron House, 403,661; Dr. George H. Mann, 76,372; Manortool Limited, 70,870; Margaret Dress Baldwin Ltd., 87,225; Marathon/Heron Bay Wichi. Service, 45,760; Maria Jean Pierre Uniforms Ltd., 87,620; Mauro De Lorenzi, 48,521; Maxon Computer Systems Inc., 168,890; The Meat Factory Ltd., 55,109; Medivest Services Ltd., 57,713; Men's Support Services, 566,328; Mennen Canada Inc., 154,571; Mertineet Group Homes Ltd., 109,071; Metal Koting Continuous Colour Co., 343,954; Metro Textile Inc., 90,426; Meunier Lumber Company Ltd., 48,512; Microage Computer Stores, 97,737; Middle Way Management Ltd., 570,688; Milton Hydro, 382,524; Ministries: Agriculture and Food, 51,776; Attorney General, 374,860; Government Services, 9,442,203; Health, 941,461; Management Board of Cabinet, 580,016; Solicitor General, 132,168; Mitsubishi Canada Ltd., 44,092; Moe's Mechanical Systems Inc., 92,401; Mooring Lodge, 600,540; Morton Youth Services, 549,479; Motor Coach Industries Limited, 301,152; Motorola Limited, 241,981; M S A Canada Inc., 107,632; Dr. W. Mueiler, 73,315; Multi-Health Systems Inc., 68,165; Munro Meats, 97,792;
- Napier-Reid Ltd., 149,515; National Trust Building, 54,304; Dr. D.W. Neale, 97,571; Nee-Chee Friendship Centre, 92,070; Nelco Mechanical Limited, 590,902; New Beginnings Essex County, 1,197,716; Nickel Centre Residence for Girls, 233,405; Nipissing District Youth Employment, 332,040; Nipissing Food Services, 160,970; North Frontenac Community Services, 46,660; Northern College of Applied Arts and Technology, 49,295; Northern Telephone Ltd., 115,917; Northern Youth Centre, 609,098; Northshore Kubota Sales and Service, 46,402; Nottawasaga Inn, 67,681; Nutritional Management Services, 493,396;
- Office Equipment Company of Canada, 113,213; On-Line Canada Inc., 45,000; Onesimus Community Resource Centre, 375,987; Ontario Family Guidance Centre, 373,816; Ontario Hosiery Mfg. Co. Inc., 42,606; Ontario Hydro, 484,658; Ontario Northland, 42,573; Operation Springboard, 3,810,523; Ottawa Carleton Community, 169,684; City of Ottawa, 73,226; Oxford Assoc. of Volunteers in Corrections, 54,982;
- Dr. D. Paitich, 63,013; Parnell Foods Limited, 1,371,627; Peel Region, 122,217; Pembroke and Area Community Corrections Council, 76,000; Peter I Horton Communications, 64,288; Peterborough Information and Volunteer Services, 58,003; Petro Canada Products, 219,509; P H A Industries Limited, 108,718; Phoenix For Young Offenders, 462,861; Pine Hill Youth Residence, 602,918; Pines Community Resource Centre, 90,958; Pitney Bowes, 128,787; Polaris Consulting Service Ltd., 392,313; William Polischuk, 51,394; Polytarp Products, 125,067; Pope Restaurant Supply Ltd., 68,451; Portage Ontario, 1,977,959; James Porter, 42,780; Porter Place Inc., 61,672; Price Daxion, 171,284; Primo Refrigerated Foods, 47,213; Dr. D. A. Prince, 67,725; Print Three, 51,413; Project Managers Inc., 197,039; Dr. G.G. Prowse, 102,795; Purolator Courier Ltd., 245,601;
- Quadrants Office Concepts Inc., 57,118; Quartex Corporation, 114,870; Queen Square Doctors, 112,019; Quinte Meat Products Ltd., 415,332;
- R A Doran Clothing Stores Ltd., 578,582; R. Nicholls Distributors Inc., 42,361; Dr. Len Ralley, 163,978; Randy Dowling Produce Co. Ltd., 104,798; Raoul Wallenberg Centres, 536,909; Ray of Hope Incorporated, 736,338; Reaching Out Inc., 106,913; Rebekah House, 474,173; Receiver General for Canada, 58,074; Red Lake Indian Friendship Centre, 425,905; Redpath Sugar, 101,485; Reed Stenhouse Ltd., 106,389; Reff Inc., 114,142; Revelations Group Homes Inc., 372,519; Dr. Lorne E. Rhamey, 42,793; Rheal Leroux and Associates Inc., 43,986; Ricoh Corporation (Canada) Ltd., 130,743; Riverdale Hospital, 196,298; Riverview House, 460,610; R.J.R. MacDonald Inc., 2,049,459; Robichaud House, 258,707; Robinson House Inc., 389,958; Roebuck Home, 508,732; Rothman's Benson and Hedges Inc., 231,121; Rowe Farms Meats, 64,463; Royal Coffee and Tea Company Ltd., 176,866; Royal Ottawa Hospital, 62,700; Bob Rumble Association for the Deaf, 84,845; Rumble Pontiac Buick GMC Inc., 97,188;

MINISTRY OF CORRECTIONAL SERVICES — Continued

Safety Supply Co., 71,885; Salvation Army, 853,439; Salvation Army—Barrie, 62,071; Salvation Army—Calvert House, 370,237; Salvation Army—Canada East, 357,771; Salvation Army—Chaudier House, 475,541; Salvation Army—Cuthbert House, 544,271; Salvation Army—Ellen Osler, 404,284; Salvation Army—Kawartha House, 337,042; Salvation Army-Riverside House, 433,650; Salvation Army-Sherbourne, 552,762; Salvation Army-Victoria House, 360,083; Savin Canada Inc., 112,617; Sault Ste. Marie Public Utilities, 110,989; Saxony Sales, 81,770; Scale Meats Ltd., 43,551; Scarborough Public Utilities, 252,298; Schreiber-Terrace Bay Community Corrections, 44,250; Scotlynn Investments Inc., 52,154; Dr. Duncan Scott, 64,186; Scott Paper Ltd., 184,524; Selenia Food Equipment Ltd., 51,173; Dr. Abe Shedletzky, 83,074; Shell Canada Ltd., 134,210; Dr. David G. Sim, 58,604; Simcoe Hydro, 81,426; Six Nations of the Grand River, 84,829; Dr. J. Skillman, 51,082; Sleepmaster Limited, 572,988; Smith Home, 229,590; S P S S Inc., 47,073; St. John Ambulance—Ontario, 64,101; St. Lawrence Foods, 114,567; St. Leonard's House—Trenton Inc., 365,330; St. Leonard's House—Peel, 80,300; St. Leonard's Society—Brant, 686,112; St. Leonard's Society-Brantford, 698,825; St. Mary's General Hospital, 79,221; St. Phillips Community Resource Centre, 130,134; St. Vincent DePaul Home, 450,842; Stan Cohn Produce Distributors, 59,642; Stanford House Community Resource Centre, 388,015; Dr. E.A. Stasiak, 44,807; Ron Steele, 42,937; Steelgate Security Products Ltd., 50,018; Stewarts Drug Store, 64,631; Stonehenge Therapeutic Community, 365,617; Strano Foods Ltd., 94,028; Street Haven at the Crossroads, 110,699; Streetlink, 88,624; Strongbar Industries Inc., 198,713; Sudbury Hydro, 65,373; Sudbury Youth Residential Centre, 664,452; Summit Food Distributors Inc., 56,215; Superior Propane Inc., 174,482;

T A Patterson and Associates, 364,852; Tannis Trading Inc., 51,335; Mal S. Thomas, 44,749; Thorold Hydro, 84,119; City of Thunder Bay, 49,970; Thunder Bay Hydro, 121,196; Thunderbird Friendship Centre, 42,660; Timmins Family Councelling Centre, 75,760; Top Quality Wholesale Meats, 45,775; Toronto Bail Program, 819,721; City of Toronto, 50,135; Toronto Hydro, 139,451; Toshiba of Canada Ltd., 174,770; T. R. Kelly Electric Ltd., 58,060; Trafalgar Medical Clinic, 122,940; Tricin Electric Ltd., 45,545; Trillium Footwear Co. Ltd., 613,897; T S C Stores Ltd., 61,248;

Union Gas Limited, 1,039,257; University of Western Ontario, 139,395;

Valiquette Sports, 49,983; Dr. G.B. Vanallen, 66,468; Jacqueline Vanbetlehem, 48,768; Todd Vanevery, 45,260; Vinmod Masonry Construction Ltd., 95,134; V O I C C S, 48,000;

Ward and Patch Sports Ltd., 46,047; P J Ward and Associates, 121,275; Wayside Community Resource Centre, 509,959; Wayside House of Hamilton, 74,895; Westburne Electric Supply Ltd., 92,170; Weston Bakeries Ltd., 85,914; Westor Plumbing and Heating Ltd., 75,998; William Proudfoot House, 426,068; Dr. Bill Winogron, 117,088; Wong's Camera Wholesale, 205,590; Woodland Residence, 45,872; Wycliffe Booth House, 1,072,294;

Xerox of Canada Ltd., 480,257;

Y.M.C.A. Orillia, 139,377; Y.M.C.A. Oshawa, 143,497; Youth in Conflict with the Law, 120,450;

I. Zucker, 144,231; Accounts under \$42,000—35,169,170.

Grants, Subsidies, etc. (\$1,262,720):
Grants to Persons (\$129,617):
Accounts under \$105,000—129,617.

Grants to Non-Commercial Institutions (\$513,568):

John Howard Society of Ontario, 109,400; Salvation Army, 132,000; Accounts under \$105,000—272,168.

MINISTRY OF CORRECTIONAL SERVICES — Concluded

Grants to Compensate for Municipal Taxation (\$619,535): Accounts under \$105,000—619,535.

Total Expenditure, Ministry of Correctional Services

Less: Recoveries from Other Ministries (\$2,563,376): Community and Social Services, 139,718; Government Services, Resources, 285,892; Transportation, 1,744,711; Tourism ar under \$42,000—174,405.			
Total Other Payments	150,263,800		
Statutory (\$25,682)			
Minister's Salary (\$15,874)			
Hon. Mike Farnan			
Parliamentary Assistant's Salary (\$9,808)			
Fred Wilson October 1, 1990 to Marcl David Smith April 1, 1990 to Septemb			
Summary of Expenditure			
Voted Salaries and Wages Employee Benefits Travelling Expenses Other Payments	327,050,563 62,322,247 5,938,549 150,263,800		

25.682

\$545,600,841

MINISTRY OF CULTURE AND COMMUNICATIONS

Hon. Rosario Marchese, Minister Hon. Hugh P. O'Neil, Minister Hon. Christine E. Hart, Minister

DETAILS OF EXPENDITURE

Voted

Salaries and Wages (\$21,913,919)

Temporary Help Services (\$613,535):

Linda Kaye and Associates Ltd., 72,378; Management Board of Cabinet, 233,078; The People Bank, 48,606; Accounts under \$42,000—259,473.

Payments to Other Ministries (\$300,915):

Agriculture and Food, 59,014; Attorney General, 40,779; Correctional Services, 54,721; Accounts under \$42,000—146,401.

Less: Recoveries from Other Ministries (\$396,983):

Citizenship, 170,558; Management Board of Cabinet, 59,837; Accounts under \$42,000—166,588.

Employee Benefits (\$4,312,247)

Payments for: Canada Pension Plan, 314,313; Group Life Insurance, 34,868; Long Term Income Protection, 153,598; Employer Health Tax, 434,758; Supplementary Health and Hospital Plan, 126,804; Dental Plan, 106,381; Public Service Pension Fund, 1,235,887; Unfunded Liability—Public Service Pension Fund, 430,632; Unemployment Insurance, 463,592.

Other Benefits: Maternity Leave Allowances, 95,010; Severance Pay, 681,405; Death Benefits, 2,892; Voluntary Exit Options, 181,993.

Workers' Compensation Board, 35,520.

Payments to Other Ministries (\$119,534):
Accounts under \$42,000—119,534.

Less: Recoveries from Other Ministries (\$104,940): Citizenship, 61,217; Accounts under \$42,000—43,723.

Travelling Expenses (\$900,885)

Hon. Rosario Marchese, 4,113; Hon. Christine E. Hart, 2,661; L. Leone, 12,352; D.P. Silcox, 29,349; J. Bond, 16,402; A. Brunet-Lamarche, 8,353; S.W. Clarkson, 10,286; P. Englebert, 12,004; S. Johnson, 10,066; S. Kinnear, 16,629; D. Labelle Davey, 9,605; R. Laforest, 8,825; K. Lilley, 9,324; N. McCallum, 25,420; R. Mortimer, 13,545; E.V. Price, 8,132; M. Priest, 13,991; R. Ribout, 8,583; W.A. Ross, 10,414; O. Sawchuk, 9,462; L. Stevens, 8,980; G. Thomson, 12,546; D. Varga, 9,246; J. Watt, 8,629; M. Zbar, 10,193; Accounts under \$8,000—611,775.

Other Payments (\$296,914,929)

Materials, Supplies, etc. (\$14,517,423):

Admins Inc., 45,892; Adnet Information System, 286,710; Apple Canada Inc., 54,921; Ara Consulting Group Inc., 92,610; Architect Microsystems Inc., 400,694; Artistic Stationery Company, 42,981; Artifact Conservation Services, 42,500; Bell Canada, 96,475; BIA, 58,888; Blizzard Courier, 96,894; Branson Film Services Inc., 49,941; Business World Computer Centre, 121,460; Canada Post Corporation, 303,127; Canderel Limited, 100,000; Canadian Corps of Commissionaires, 49,881; CRESAP, 76,500; Compugen Systems Ltd., 78,669;

MINISTRY OF CULTURE AND COMMUNICATIONS — Continued

Digital Equipment of Canada Ltd., 1,079,683; Dorado Equipment Canada Ltd., 146,975; Edward Kirsh Inc., 114,812; Gestetner Inc., 47,994; Grenville Printing and Management Ltd., 46,120; Colleen Halverson, 83,231; Hamilton Computer Sales and Rentals, 42,165; Horizon Construction Services, 178,226; Inter-City Papers, 83,126; Kingsbridge Van Lines, 107,822; Manufacturer Finance Programs Ltd., 347,598; Media Buying Services Ltd., 46,968; Midem Organization, 81,119; Ministries: Attorney General, 598,066; Government Services, 1,600,162; Industry, Trade and Technology, 235,281; Management Board of Cabinet, 143,765; Network Engineering Ltd., 103,072; Ontario Black History Society, 69,327; Patrick Office Inc., 111,765; P.J. Ward Associates Ltd., 47,578; Price Waterhouse Associates, 45,912; Prior and Prior Associates, 131,752; Purolator Courier Ltd., 86,913; Reactor Art and Design Ltd., 47,950; Receiver General, 131,382; Reff Incorporated, 729,115; Sidus Systems Inc., 49,422; State Contractors, 43,348; Toshiba of Canada Ltd., 66,248; Trottier Communication Marketing Inc., 52,062; World Film Festival of Toronto Inc., 42,000; Xerox Canada Inc., 268,403; Yorkville Press, 67,640; Accounts under \$42,000—5,442,278.

Less: Recoveries from Other Ministries and Agencies (\$461,785):

Management Board of Cabinet, 115,285; Northern Development and Mines, 181,884; Ontario Science Centre, 43,675; Treasury and Economics, 117,791; Accounts under \$42,000—3,150.

Grants, Subsidies, etc. (\$289,237,471):

Ajax Public Library, 125,064; Town of Arnprior, 375,085; Art Gallery of Ontario, 13,744,020; Association of Community Information Centres in Ontario, 109,204; Association for Native Development in Performing and Visual Arts, 272,380; Ballet Opera House Corporation, 5,000,000; Barrie Public Library Board, 160,342; Belleville Public Library Board, 124,223; Blyth Festival (Blyth Centre-For the Arts), 169,327; Brampton Public Library Board, 870,952; City of Brantford, 181,885; Brantford Public Library Board, 531,829; Bruce County Public Library Board, 287,861; Burlington Public Library, 380,914; Caledon Public Library Board, 149,375; City of Cambridge, 130,008; Cambridge Public Library, 265,153; Canadian Book Information Centre, 124,243; Canadian Stage Company, 250,000; CDN Children's Book Centre, 152,544; Le Centre Franco-Ontarien De Folklore, 110,000; Chatham Public Library, 135,709; Church of St. Michael the Archangel, 400,000; CJRT-FM Inc., 2,029,700; Community Information Centre of Metro Toronto, 348,059; Confederation CTR of the Arts, 1,914,952; Cornwall Public Library Board, 134,471; Council of Canadian Unity, 153,334; Cumberland Township Public Library Board, 302,167; County of Dufferin, 266,203; Dundas Public Library Board, 106,455; Elgin County Library Board, 164,948; Essex County Library, 384,998; Etobicoke Public Library Board, 863,419; East York Public Library Board, 345,064; Frontenac County Library Board, 243,900; The Glory of Mozart Festival Inc., 150,000; Gloucester Public Library, 247,105; Guelph Public Library, 231,215; Haliburton County Library Board, 172,690; City of Hamilton, 197,813; Hamilton Public Library, 1,121,766; Harbourfront Corporation, 209,350; Huron County Library, 224,524; Township of Ignace, 149,303; International Telecommunications Discovery Centre, 1,200,000; Iroquois Falls Arts Council, 131,842; Kent County Public Library Board, 234,746; City of Kingston, 113,036; Kingston Public Library Board, 194,458; Kitchener Public Library, 449,430; County of Lambton, 365,325; Lambton County Library, 248,663; Lennox and Addington County Library, 128,735; London Public Utilities Commission, 328,408; London Community Players, 192,712; London Public Library Board, 948,117; Long Point Region Conservation Authority, 181,402; Markham Public Library Board, 298,238; McMichael Canadian Art Collection, 4,740,426; Metropolitan Toronto and Region Conservation Authority, 239,817; Metropolitan Toronto Library Board, 1,824,743; Middlesex County Library Board, 191,769; Mississauga Public Library Board, 994,436; Multicultural History Society Ontario, 642,800; North Bay Public Library Board, 160,977; Northern Cable Holdings Ltd., 1,795,454; Nepean Public Library, 370,297; Newmarket Public Library Board, 400,765; Niagara Falls Public Library Board, 206,353; Telecommunications Ltd., 313,884; Northumberland County Library Board, 129,770; National Ballet School, 1,400,675; National Ballet of Canada, 129,000; National Theatre School of Canada, 183,040; North York Public Library, 1,642,158; Town of Oakville, 113,048; Oakville Public Library, 375,319; Ontario Arts Council, 38,737,400; Ontario Choral Federation, 133,697; Ontario Crafts Council, 580,605; Ontario Federation of Symphony Orchestra,

MINISTRY OF CULTURE AND COMMUNICATIONS -- Continued

1.113.932; Ontario Film Development Corp., 24,467,800; Ontario Heritage Foundation, 3,517,376; Ontario Historical Studies Series, 185,660; Ontario Historical Society, 437,009; Ontario Library Association, 197,159; Ontario Library Service North, 2,987,466; Ontario Museum Association, 169,240; Ontario Science Centre, 6,040,600; Orpheus Operatic Society of Ottawa, 160,000; Osgoode Township Public Library Board, 125,976; Oshawa Public Library Board, 337,353; Ottawa Public Library, 1,045,222; Oxford County Library, 209,138; City of Peterborough, 263,412; Peterborough Public Library Board, 211,286; Town of Pickering, 165,351; Pickering Public Library Board, 155,967; Radio and TV Distribution Ltd., 303,527; Richmond Hill Public Library Board, 156,305; Royal Botanical Gardens, 2,831,575; Royal Ontario Museum, 23,964,150; Sarnia Public Library and Art Gallery, 165,503; Sault Ste. Marie Public Library, 277,601; Scarborough Public Library Board, 1,537,572; Science North. 6,548,554; Scotts of London Limited, 120,000; Southern Library Service, 5,574,894; St. Catharines Public Library Board, 358,406; St. John's Anglican Church, 270,496; St. Mary's Cathedral Parish, 640,746; St. Paul's Presbyterian Church, 119,786; Stormont, Dundas and Glengarry—County Library Board, 200,257; Stratford Shakespearean Festival Foundation of Canada, 432,862; Sudbury Public Library Board, 313,000; TV Ontario, 64,164,250; Tafelmusik Baroque Orchestra, 107,718: Thunder Bay Public Library, 359,428: Theatre Ontario, 285,110: Theatre Aquarius Inc., 1,406,327; Theatre Plus Toronto, 125,000; Theatre Passe Muraille, 141,604; Theatre Tillsonburg, 119,131; Timmins Public Library, 168,584; Toronto Historical Board, 818,524; Toronto Public Library, 2,050,920; Toronto Symphony, 384,225; Upper Canada Playhouse, 108,008; Val Gagne Communications Assoc., 133,584; Vaughan Public Libraries, 299,875; Victoria County Library Board, 190,402; Visual Arts Ontario, 204,688; Regional Municipality of Waterloo, 133,429; Waterloo Public Library Board, 183,078; Waterloo Regional Library Committee, 150,883; Wawatay Native Communications, 600,000; City of Welland, 225,000; Welland Public Library Board, 130,832; Wellington County Library, 157,689; Wentworth Library, 315,300; Whitby Public Library, 126,323; White Pines Auditorium, 200,000; City of Windsor, 2,020,178; Windsor Public Library, 611,556; West Parry Sound District Museum, 232,823; York Public Library Board, 431,434; 41 York Street Inc., 112,023; 667964 Ontario Inc., 150,000; Accounts under \$105,000—32,451,265.

Less: Recoveries from Other Ministries (\$6,378,180):

Office of the Assembly, 459,996; Citizenship, 890,589; Management Board of Cabinet, 607,425; Northern Development and Mines, 2,800,870; Treasury and Economics, 1,619,300.

Total Other Payments		296,914,929
----------------------	--	-------------

Statutory (\$30,803)

Minister's Salary (\$20,995)

Hon. Rosario Marchese	October 1, 1990 to March 31, 1991	15,874
Hon. Hugh P. O'Neil	June 5, 1990 to September 30, 1990	Nil
Hon. Christine E. Hart	April 1, 1990 to June 4, 1990	5,121

Parliamentary Assistant's Salary (\$9,808)

G. Wilson	October 1, 1990 to March 31, 1991	4,904
L. Leone		4 904

MINISTRY OF CULTURE AND COMMUNICATIONS — Concluded

Summary of Expenditure

Total Expenditure, Ministry of Culture and Communications		\$324,072,783
Statutory		324,041,980 30,803
Other Payments	296,914,929	
Travelling Expenses	900,885	
Employee Benefits	4,312,247	
Salaries and Wages	21,913,919	
Voted		

OFFICE FOR DISABLED PERSONS

Hon. Elaine Ziemba, Minister Hon. Shirley Collins, Minister

DETAILS OF EXPENDITURE

Voted

Salaries and Wages (\$1,853,348)

Temporary Help Services (\$20,887): Accounts under \$42,000—20,887.

Employee Benefits (\$382,091)

Payments for: Canada Pension Plan, 41,258; Group Life Insurance, 3,309; Long Term Income Protection, 7,974; Employer Health Tax, 42,271; Supplementary Health and Hospital Plan, 9,775; Dental Plan, 10,301; Public Service Pension Fund, 93,242; Unfunded Liability—Public Service Pension Fund, 42,817; Unemployment Insurance, 38,483; Accounts under \$42,000—1,229.

Other Benefits: Maternity Leave Allowances, 3,213; Severance Pay, 109,520; Death Benefits, 5,933.

Payments to Other Ministries (\$2,674): Accounts under \$42,000—2,674.

Less: Recoveries from Other Ministries (\$29,908): Accounts under \$42,000—29,908.

Travelling Expenses (\$37,300)

Hon. S. Collins. 4.091: Accounts under \$8.000-33.209.

Other Payments (\$5,736,162)

Materials, Supplies, etc. (\$1,468,915):

Manifest Communications Inc., 160,646; Media Buying Services Ltd., 329,784; Ministry of Government Services, 197,441; Price Waterhouse Associates, 125,061; S.P.R. Associates Inc., 89,460; Twin Offset Ltd., 135,947; Vickers and Benson Co., 139,214; Accounts under \$42,000—291,362.

Grants, Subsidies, etc. (\$4,267,247):

Barrier Free Design Centre, 210,000; The Ontario Awareness Association, 247,000; Royal Canadian Legions, 245,649; Accounts under \$105,000—3,564,598.

Statutory (\$12,875)

Minister's Salary (\$7,971)

Hon. E. Ziemba	a October 1, 1990 to March 31, 1991	Nil
Hon. S. Collins	April 1, 1990 to September 30, 1990	7,971

Parliamentary Assistant's Salary (\$4,904)

D. Drainville October 1, 1990 to March 31, 1991	Nil
G. Malkowski October 1, 1990 to March 31, 1991	Nil
M. Bossy April 1, 1990 to September 30, 1990	4,904

OFFICE FOR DISABLED PERSONS — Concluded

Summary of Expenditure

Total Expenditure, Office for Disabled Persons		\$8,021,776
Statutory		8,008,901 12,875
Other Payments	5,736,162	
Travelling Expenses	37,300	
Employee Benefits	382,091	
Salaries and Wages	1,853,348	
Voted		

MINISTRY OF EDUCATION

Hon. Marion Boyd, Minister Hon. Sean Conway, Minister

DETAILS OF EXPENDITURE

Voted

Salaries and Wages (\$93,506,789)

Temporary Help Services (\$2,499,289):

DGS Personnel, 59,350; Employers Overload Company, 63,358; Management Board of Cabinet, 1,534,147; The People Bank, 183,546; Pinstripe Personnel, 56,929; Templus, 187,562; Victor Interim, 135,812; Accounts under \$42,000—278,585.

Less: Recoveries from Other Ministries (\$254,518):

Management Board of Cabinet, 77,863; Office Responsible for Women's Issues, 176,655.

Employee Benefits (\$18,288,051)

Payments for: Canada Pension Plan, 1,284,119; Group Life Insurance, 175,445; Long Term Income Protection, 783,026; Employer Health Tax, 1,843,254; Supplementary Health and Hospital Plan, 707,889; Dental Plan, 596,169; Public Service Pension Fund, 5,170,367; Unfunded Liability—Public Service Pension Fund, 2,225,823; Teachers' Pension Fund, 1,087,430; Unemployment Insurance, 1,926,261.

Other Benefits: Maternity Leave Allowances, 223,467; Attendance Gratuities, 324,737; Severance Pay, 977,071; Voluntary Exit Options, 718,309; VDT Eye Examinations, 66,131.

Workers' Compensation Board, 211,227.

Less: Recoveries from Other Ministries (\$32,674): Accounts under \$42,000—32,674.

Travelling Expenses (\$3,727,092)

Hon. M. Boyd, 2,666; Hon. S. Conway, 6,383; T. Martin, 3,571; K. Keyes, 87; R. Mitton, 2,762; M. Arsenault, 9,530; R. Arseneault, 19,395; P. Bartley, 9,400; G. Beaupre, 8,960; W.G. Beevor, 10,502; G. Bertrand, 9,842; C. Berube, 11,737; R.H. Blake, 17,583; M.E. Boudreau, 9,006; L.A. Bradley, 11,289; J. Breckenridge, 8,660; C. Burdett, 10,109; A.J. Campbell, 9,040; M. Carrier-Fraser, 30,814; C. Castonguay, 15,523; J.R. Chenier, 20,735; C. Christiansen, 22,646; M.L. Colven, 8,679; J.J. Comtois, 26,902; M. Couchie, 21,738; R. Courchesne, 14,435; A.C. Cunningham, 9,758; M.F. Cyze, 14,272; M. Davidson, 13,514; E.L. Davies, 10,979; J. Debnam, 14,922; J.M. Dojack, 16,258; R. Dow, 22,625; S. Everett, 8,219; L. Fanjoy, 13,369; C.J. Fordyce, 8,542; J. Fortin-Lacoste, 11,035; R.M. Gagnon, 10,568; H. Gascon, 10,122; R. Gauthier, 20,281; P. George, 14,804; R.B. Godfrey, 11,173; J.C. Gothard, 15,285; E.A. Gouthro, 16,506; R. Graham, 12,252; T. Hanrahan, 8,890; R. Houghton, 12,188; R.R. Hudon, 15,678; R. Hue, 9,237; G. Hurtubise, 15,692; W.D. Jack, 12,448; L. Janveau, 11,238; J. Joly, 8,517; M.C. Lacey, 8,731; D. Lambert, 8,852; M.A. Lamothe, 13,764; J. Larochelle, 18,067; R. Lavoie, 9,008; G. Lefebyre, 15,349; M. Levac, 9,758; N.K. Lickers, 8,577; W.P. Lipischak, 15,593; J. Malcolm, 15,625; A. Malette, 13,319; L.A. Mamer, 11,578; J. Martin, 15,194; G.H. Martins, 8,739; D.V. McKinnon, 9,955; D.P. McLeod, 9,591; J. Meilleur-Lamoureux, 9,740; C. Miron, 11,459; W.J. Moffatt, 10,840; C. Monaco, 9,054; D. Moore, 16,218; J. Morris, 13,449; P. Nadeau, 11,242; W.J. Oatway, 8,192; D. Pace, 12,171; K. Pawlasek, 9,256; R. Pearce, 10,666; N. Pelletier, 13,714; M.G. Piovesan, 8,180; N. Piquette, 9,585; T.G. Plante, 12,425; C. Pleizier, 9,072; A. Potvin, 10,907; M. Powell, 14,149; T. Puk, 9,052; R. Quick, 22,970; C. Ramey, 10,654; J. Reynolds, 8,153; R. Riley, 9,259; M. Robineau, 14,712; H. Rocque, 21,032; J. Ross, 8,539; E. Ryan, 9,822; P.P. Sass, 8,705; P.J. Sauve, 12,203; J. Scott, 10,097; C.B. Searle, 11,370; A. Seez, 8,089; R.H. Shulman, 10,506; G.

Simard, 17,293; S. Slaght, 10,577; A.G. Smith, 8,635; J.M. Smith, 15,059; S. Smith, 9,035; D. South, 14,479; A. Southcott, 9,293; T. Stagno, 9,737; R. St-Jean, 8,909; C. St. Amand, 16,926; R. Taber, 11,270; A. Tellier, 12,691; W.R. Thompson, 11,779; M.A. Thomson, 10,548; T. Tidey, 8,030; C. Todd, 14,216; J. Trachuk, 9,224; R. Trottier, 14,539; E. Tully, 13,047; A.E. Vachon, 21,393; R.R. Vallee, 14,637; S. Van Nuland, 8,404; D. Van Wart, 19,865; J.P. Varpio, 13,801; A.D. Venugopal, 11,598; A. Vezina, 8,269; L. Vigneault, 17,016; B. Vivian, 8,435; C. Wales, 10,396; G. Walsh, 8,617; M.L. Watkins, 10,631; G. Waud, 8,992; M. Webb, 9,960; D. Wheeler, 17,531; W.A. Whissell, 17,726; K. Whittaker, 8,511; D. Willoughby, 17,614; P.E. Workman, 16,799; D. Yapps, 9,916; D. Yelle, 11,153; Accounts under \$8,000—1,992,993.

Other Payments (\$4,756,467,825)

Materials, Supplies, etc. (\$47,831,489):

- Addison Wesley Publishers Ltd., 48,856; Allseating Corporation, 52,644; The Ambassador Building Maintenance Ltd., 171,257; Audrey Anderson, 90,167; Atikokan Roman Catholic Separate School (R.C.S.S.) Board, 62,210; Avant Litho Graphics Inc., 181,414; A.M.J. Campbell Van Lines, 45,762; A.S.A.P. Courier Service, 81,477;
- Bank of Montreal Receivables Management, 147,745; Barber-Ellis Fine Papers, 69,999; Barnes Security Service, 72,147; Beaver Foods Limited, 42,945; Bell Canada, 387,895; Belleville Utilities Commission, 209,411; Brant County Board of Education, 98,178; Brant Dairy Company Ltd., 43,219; Brantford Public Utilities, 122,180; Burgess Wholesale Ltd., 71,916; B.D.H. Computer Systems Inc., 486,935;
- Canada Catering Company Ltd., 310,135; Canada Post Corporation, 1,328,574; Canadian Corps of Commissionaires, 77,714; Canadian National Institute for the Blind, 263,701; Carleton Board of Education, 124,334; Centre de Leadership en Education, 50,100; Centre franco-ontarien de ressources pedagogiques, 1,274,402; Clearlight Inc., 144,634; Compugen Systems Ltd., 200,015; The Computer Media Group, 253,989; Corrweb Litho Inc., 149,739; Council of Ministers of Education, 49,600; Courseware Solutions Inc., 85,818; Treva Cousineau, 44,614; Crapo, 87,000;
- Dale Intermediaries Ltd., 48,765; Data Integrity Inc., 111,061; Data Management Consultants Inc., 92,842; DI Associates Inc., 595,856; Digital Equipment of Canada Ltd., 157,210; Dufferin-Peel R.C.S.S. Board, 73,427; Richard Dufour, 90,130; Dun and Bradstreet Software, 51,740; Dynapak Music Services Ltd., 53,463;
- ELC Conference Communications Ltd., 96,037; ESP Educational Software Products Inc., 56,660; East York Board of Education, 198,427; Editions FM, 60,000; Educational Testing Service, 55,837; Elgin County Board of Education, 83,586; Entré Computer Centre, 56,994;
- Financial Systems Implementations Inc., 180,567; Four Star Printing Services, 404,961; French Language Services, 62,676;
- GB Catering Ltd., 275,471; Geraldton Board of Education, 60,034; Ginron Manufacturing, 73,147; Global Upholstery Company Ltd., 58,094; Gogama R.C.S.S. Board, 46,310; Grant's Mailing Services Inc., 68,617; Groupware Corporation, 277,052; Guerin Editeur Limitée, 399,795;
- Halton Board of Education, 381,107; Hamilton Board of Education, 436,831; Hamilton Computer Sales and Rentals, 42,470; Hamilton-Wentworth R.C.S.S. Board, 78,948; Hastings County Board of Education, 75,817; Haughton Graphics Inc., 47,479; Hickeson-Langs Supply Company, 65,060; Hicks Morley Hamilton Stewart Storie, 55,624; The Hunt Bros. Ltd., 239,897;
- IBM Canada Ltd., 141,318; ICG Utilities, 269,382; IPI Publishing Ltd., 70,200; Infostream Cables and Systems Ltd., 273,209; Inter-City Papers Ltd., 342,557; Interactive Image Technologies Inc., 420,789; Interleaf Canada Inc., 70,998; International Business Forms Company, 70,450;

J.D. Whitehead Associates, 42.548; J.F. Moore Lithographers Inc., 344,791;

Kodak Canada Inc., 221,862;

- LM Communications Inc., 72,681; Laidlaw Transit Ltd., 540,329; Lakehead Board of Education, 88,111; Lakehead District R.C.S.S. Board, 49,623; Lambton County Board of Education, 58,033; Michel Lamoureux, 74,494; Lanark County Board of Education, 107,448; Laurentian University, 62,570; Leib Service Printing Ltd., 44,788; Lennox and Addington County Board of Education, 67,442; Les éditions de la Chenelière, 160,550; Les editions du Vermillon, 48,250; Les éditions L'interligne, 335,561; Les Logiciels Machina Spiens Inc., 78,800; Lidec Inc., 289,162; Logicus Inc., 156,109; Logidisque, 140,000; London and Middlesex County R.C.S.S. Board, 65,704; London Board of Education, 95,646; London Public Utilities Commission, 62,781; Love Printing Service Ltd., 106,206; Lowe-Martin Company Inc., 274,262; Lynch Consultants, 45,231; Lynx Technical Services Ltd., 58,070;
- Maracle Press Ltd., 217,161; McClelland and Stewart Inc., 46,063; McLaren Morris and Todd Ltd., 93,450; Mead Educational Ltd., 61,753; Metropolitan Separate School Board, 149,269; Milton Hydro-Electric Commission, 253,849; Mindfarers Inc., 193,262; Motorola Information Systems, 175,607; Multicolor Printing Ltd., 46,617; Gisele Myre, 67,337;
- National Computer Systems, 70,698; Neucom Management Systems Inc., 57,755; Niagara South Board of Education, 91,529; Nipissing District R.C.S.S. Board, 120,166; Nipissing University College, 46,442; North York Board of Education, 75,670;
- Office Speciality, 60,725; Ontario Audio Library Service, 207,868; Ontario Institute for Studies in Education, 481,315; Ontario Science Centre, 111,400; Oracle Corporation Canada, 49,039; Ottawa Board of Education, 89,810; Ottawa-Carleton French Language Catholic School Board, 59,334; Ottawa-Carleton French Language Public School Board, 293,807;
- Paul Feist Enterprises Ltd., 48,509; Peat Marwick Management Consultants, 70,565; Peel Board of Education, 83,260; Phillips Group of Companies, 64,600; Phoenix Information Systems Ltd., 93,686; Phonic Ear Ltd., 44,787; Pitney Bowes, 59,557; Precitexte, 207,557; Prescott and Russell County R.C.S.S. Board, 295,172; Prise de Parole, 316,925; Progiciels Interactifs 2000 Inc., 74,634; Prothalamion Inc., 50,674; Purolator Courier Ltd., 174,843;
- QMS Canada Inc., 98,617; QMS Computer Products Ltd., 112,245; Quebit Logiciels Inc., 61,600;
- R and M Research, 140,000; Rebecca Ullman Education Consultant Inc., 52,840; Receiver General for Canada, 53,730; Reff Inc., 382,622; Re: Action Marketing Services Ltd., 169,903; Rudolph Rockwell, 42,263; R.J. Thompson Data Systems Ltd., 527,041;
- STM Systems Corporation, 90,573; Scarborough Board of Education, 158,930; Shantz Coach Lines Ltd., 145,243; Shiva Technologies Inc., 85,577; Simcoe County Board of Education, 82,341; Simcoe Transit Company, 61,014; Snowbird Software Inc., 102,865; Sprinty Computer Services Canada Ltd., 44,757; St. Joseph Printing Ltd., 153,614; Sudbury Board of Education, 394,962; Sudbury District R.C.S.S. Board, 120,444; Superb Keypunch Service, 48,744; Swiss Print and Graphics Ltd., 86,186;
- TV Ontario, 464,908; Tando Corporation, 82,522; Telecom Computer Products, 90,402; Telecompute Business Centre, 118,479; Telecompute Integrated Systems Inc., 224,066; Tetracomm Inc., 59,613; Timmins District R.C.S.S. Board, 128,466; Toronto Board of Education, 137,880; Toshiba of Canada Ltd., 195,870; Triathlon Vehicle Leasing, 46,193; Tri-Graphic Printing (Ottawa) Ltd., 85,000;
- Union Gas Ltd., 359,836; University of Ottawa, 2,245,677; University of Toronto, 352,939; University of Western Ontario, 211,506;

VF Consulting, 94,105; Versa Management System Ltd., 178,720; Vox Communication, 106,047; Voyageur Limousine and Van Service, 154,176;

Waterloo County R.C.S.S. Board, 96,977; Webcom Ltd., 364,148; Wentworth County Board of Education, 52,114; Westbridge Systems Corporation, 166,384;

Xerox Canada Inc., 577,392;

York Board of Education, 84,935; York Region R.C.S.S. Board, 103,695; York Town Printing, 199,096; Accounts under \$42,000—17,520,461.

Payments to Other Ministries (\$7,438,770):

Attorney General, 615,674; Government Services, 6,342,719; Management Board of Cabinet, 383,551; Municipal Affairs, 50,505; Northern Development and Mines, 46,321.

Less: Recoveries from Other Ministries and Agencies (\$9,522,367):

Brant County Board of Education, 105,476; Carleton Board of Education, 307,414; Carleton R.C.S.S. Board, 99,592; Dufferin-Peel R.C.S.S. Board, 364,100; Essex County Board of Education, 73,445; Essex County R.C.S.S. Board, 83,400; Frontenac County Board of Education, 125,282; Frontenac-Lennox and Addington R.C.S.S. Board, 43,199; Grev County Board of Education, 96,877; Halton R.C.S.S. Board, 96,635; Hamilton-Wentworth R.C.S.S. Board, 171,876; Lakehead Board of Education, 118,016; Lakehead District R.C.S.S. Board, 43,221; Lambton County Board of Education, 116,341; Lanark County Board of Education, 56,739; Leeds and Grenville County Board of Education, 96,255; Lennox and Addington County Board of Education, 44,772; Lincoln County R.C.S.S. Board, 46,101; London Board of Education, 262,005; Ministries: Citizenship, 60,958; Colleges and Universities, 1,371,667; Management Board of Cabinet, 61,963; Skills Development, 763,209; Office Responsible for Women's Issues, 207,020; Muskoka Board of Education, 51,784; Niagara South Board of Education, 69,545; Nipissing Board of Education, 60,509; Nipissing District R.C.S.S. Board, 55,583; Northumberland and Newcastle Board of Education, 126,410; Ottawa R.C.S.S. Board, 81,873; Ottawa-Carleton French Language School Board, 157,244; Peterborough County Board of Education, 112,055; Prescott and Russell County R.C.S.S. Board, 67,245; Renfrew County Board of Education, 71,948; Sault Ste. Marie Board of Education, 83,452; Sault Ste. Marie District R.C.S.S. Board, 50,436; Simcoe County Board of Education, 284,975; Sudbury Board of Education, 118,612; Sudbury District R.C.S.S. Board, 93,871; Timmins District R.C.S.S. Board, 49,261; Waterloo County Board of Education, 344,960; Waterloo County R.C.S.S. Board, 117,889; Wellington County R.C.S.S. Board, 86,537; Wentworth County Board of Education, 213,145; Windsor Board of Education, 152,434; Windsor R.C.S.S. Board, 122,181; York Region Board of Education, 248,812; York Region R.C.S.S. Board, 154,739; Accounts under \$42,000—1,731,304.

Grants, Subsidies, etc. (\$4,708,636,336):

Named Grants (\$4,310,263):

Canadian Education Association, 214,515; Centre franco-ontarien de ressources pédagogiques, 772,300; Council of Ministers of Education, 332,048; Ontario Institute for Studies in Education, 2,500,000; Society for Educational Visits and Exchanges in Canada, 208,000; United World Colleges, 146,300; Accounts under \$105,000—137,100.

Miscellaneous Grants, 240,375.

Grants in Lieu of Municipal Taxation, 57,900.

Teachers in Training Bursaries, 12,200.

Program of Educational Exchange, 4,868.

Ontario Young Travellers Program, 520,523.

Native Education, 99,061.

Ontario Summer Employment Program (\$3,139,487):

Ontario Summer Employment Program, 2,244,233; Youth Employment Services, 888,521; Accounts under \$42,000—6,733.

Ontario Scholarships, 2,261,500.

Less: Recoveries from Other Ministries (\$389,000): Citizenship, 389,000.

Access Program (\$43,338,255):

Algonquin College of Applied Arts and Technology, 1,415,569; Cambrian College of Applied Arts and Technology, 1,946,985; Canadore College of Applied Arts and Technology, 696,205; Centennial College of Applied Arts and Technology, 702,839; Centre Fora, 125,000; Conestoga College of Applied Arts and Technology, 1,245,936; Confederation College of Applied Arts and Technology, 1,114,874; Durham College of Applied Arts and Technology, 980,606; Fanshawe College of Applied Arts and Technology, 1,250,577; George Brown College of Applied Arts and Technology, 3,131,534; Georgian College of Applied Arts and Technology, 2,087,173; Halton and Peel Industries Advance Training Committee, 226,890; Hamilton and District Labour Council, 209,840; Humber College of Applied Arts and Technology, 1,666,749; John Howard Society-Youth Community Employment Centre (Y.C.E.C.), 97,000; La Cite Collegiale, 196,077; Labour Council of Metro Toronto and York, 1,237,262; Lambton College of Applied Arts and Technology, 261,036; Loyalist College of Applied Arts and Technology, 432,690; Metro Toronto Library Board, 218,019; Metro Toronto Movement for Literacy, 125,580; Mohawk College of Applied Arts and Technology, 1,439,438; Niagara College of Applied Arts and Technology, 833,958; North Channel Literacy Council, 105,000; Northern College of Applied Arts and Technology, 1,210,224; Ontario Federation of Labour, 1,416,032; Sault College of Applied Arts and Technology, 711,339; Seneca College of Applied Arts and Technology, 1,367,020; Sheridan College of Applied Arts and Technology, 1,278,672; Sir Sandford Fleming College of Applied Arts and Technology, 1,095,662; St. Catharines Youth Community Employment Services (Y.C.E.S.), 117,400; St. Christopher House. 213,115; St. Clair College of Applied Arts and Technology, 1,473,364; St. Lawrence College of Applied Arts and Technology, 1,309,997; Woodgreen Employment Counselling Centre, 190,114; Youth Opportunities Unlimited, 100,479; The Y.M.C.A. of Metro Toronto, 30,100; Accounts under \$105,000—11,077,900.

General Legislative Grants (\$4,495,745,413):

Public and Secondary Schools (\$2,406,637,162):

District School Area (D.S.A.) Boards (\$15,067,073):

Airy and Sabine, 144,737; Asquith-Garvey, 664,202; Canfield, 203,461; Caramat, 546,591; Collins, 347,321; Connell and Ponsford, 958,900; Foleyet, 442,782; Gogama, 243,893; Mine Centre, 150,230; Missarenda, 626,183; Moose Factory Island, 1,288,579; Moosonee, 2,389,490; Murchison and Lyell, 177,341; Nakina, 841,831; Northern, 4,336,468; Slate Falls, 825,309; Sturgeon Lake, 127,533; Upsala, 752,222.

Boards of Education (\$2,391,570,089):

Atikokan, 3,087,976; Brant County, 43,145,859; Bruce County, 32,756,672; Canadian Forces Base (CFB) Borden, 2,399,914; CFB North Bay, 108,831; CFB Ottawa, 232,814; CFB Petawana, 2,071,871; CFB Trenton, 1,010,723; Carleton, 111,954,233; Central Algoma, 9,653,461; Chapleau, 2,803,454; Cochrane-Iroquois Falls, 8,349,209; Dryden, 13,628,096; Dufferin County, 19,452,119; Durham, 118,118,955; East Parry Sound, 17,471,875; Elgin County, 35,029,079;

Espanola, 7,396,142; Essex County, 36,705,636; Essex County Children's Rehabilation, 474,072; Fort Frances-Rainy River, 12,294,953; Frontenac County, 44,824,517; Geraldton, 5,025,266; Grey County, 39,992,570; Haldimand, 17,094,456; Haliburton County, 4,362,281; Halton, 71,621,234; Hamilton, 71,440,559; Hastings County, 54,631,712; Hearst, 1,260,408; Hornepayne, 1,807,942; Huron County, 31,111,204; Kapuskasing, 2,390,713; Kenora, 8,576,104; Kent County, 37,948,999; Kirkland Lake, 8,443,895; Lake Superior, 7,745,539; Lakehead, 49,299,124; Lambton County, 40,978,676; Lanark County, 27,739,010; Leeds and Grenville County, 38,283,183; Lennox and Addington County, 21,612,436; Lincoln County, 60,966,254; London, 99,985,886; Manitoulin, 5,088,735; Metropolitan Toronto, 12,452,284; Middlesex County, 30,194,088; Muskoka, 14,540,421; Niagara Peninsula Crippled Children, 1,133,633; Niagara South, 61,778,787; Nichipicoten, 4,011,574; Nipigon-Red Rock, 3,531,671; Nipissing, 32,464,025; Norfolk, 27,112,519; North Shore, 16,251,928; Northumberland and Newcastle, 57,584,818; Ontario Crippled Children's Centre, 1,706,911; Ottawa, 10,464,158; Ottawa Children's Treatment Centre, 563,544; Ottawa-Carleton French Language Public, 2,941,551; Ottawa-Carleton French Language School, 15,901,093; Oxford County, 35,450,905; Peel, 104,877,438; Perth County, 29,802,548; Peterborough County, 42,451,203; Prescott and Russell County, 14,882,878; Prince Edward County, 12,154,847; Red Lake, 5.737.874; Renfrew County, 34.043.787; Sault Ste. Marie, 32.678.877; Simcoe County, 90,734,592; Simcoe Hall Children's School, 198,967; Stormont, Dundas and Glengarry County, 30,215,919; Sudbury, 56,507,080; Thames Valley Children's Centre, 242,475; Timiskaming, 13,788,258; Timmins, 14,169,130; Victoria County, 29,564,214; Waterloo County, 114,139,681; Waterloo North Children's, 557,709; Wellington County, 52,973,225; Wentworth County, 40,736,906; West Parry Sound, 7,995,684; Windsor, 40,955,596; York Region, 59,512,266; Accounts under \$105,000-279,619.

James Bay Lowlands Secondary School Board, 3,052,672.

Protestant Separate School Board for the Town of Penetanguishene, 856,087.

Separate Schools—Roman Catholic Separate School Boards (\$2,089,108,251):

Atikokan, 1,718,222; Brant County, 17,068,090; Bruce-Grey County, 18,657,215; Cardiff-Bicroft, 149,893; Carleton, 78,127,399; Chapleau District, 1,811,637; Cochrane-Iroquois Falls District, 11,586,936; Dryden District, 2,546,941; Dubreuilville, 1,300,145; Dufferin-Peel, 208,198,627; Durham Region, 65,828,988; Elgin County, 8,705,093; Essex County, 54,336,285; Foleyet, 673,919; Fort Frances-Rainy River District, 2,681,868; Frontenac-Lennox and Addington, 26,583,389; Geraldton District, 2,219,140; Gogama, 653,761; Haldimand-Norfolk, 10,132,122; Halton, 52,306,555; Hamilton-Wentworth, 88,793,799; Hastings-Prince Edward County, 20,102,895; Hearst District, 7,863,453; Hornepayne, 797,153; Huron-Perth County, 15,901,515; Ignace, 634,999; Kapuskasing District, 15,266,608; Kenora District, 5,431,146; Kent County, 27,546,437; Kirkland Lake District, 5,982,435; Lakehead District, 34,761,272; Lambton County, 29,485,927; Lanark-Leeks and Grenville County, 21,449,179; Lincoln County, 33,943,995; London and Middlesex County, 57,069,290; Metropolitan Toronto, 317,629,571; Michipicoten Distict, 2,295,523; Moosonee, 1,404,600; Nipissing District, 44,680,016; North of Superior District, 5,029,466; North Shore District, 12,371,099; Ottawa, 28,017,159; Ottawa-Carleton French Language School, 45,507,095; Ottawa-Carleton French Language Catholic, 4,720,640; Oxford County, 10,507,833; Parry Sound, 1,066,762; Peterborough-Victoria-Northumberland-Newcastle, 41,384,972; Prescott and Russell County, 47,034,265; Red Lake Area Combined, 1,055,028; Renfrew County, 27,985,248; Sault Ste. Marie District, 31,514,278; Simcoe County, 47,900,190; Stormont, Dundas and Glengarry County, 49,946,992; Sudbury District, 94,451,186; Timiskaming District, 11,940,501; Timmins

District, 26,099,869; Waterloo County, 73,334,408; Welland County, 48,078,616; Wellington County, 21,467,506; Windsor, 60,706,928; York Region, 102,662,172.

Education Programs—Other (\$24,786,788):

Public and Secondary Schools—Boards of Education (\$16,631,067):

Brant County, 233,925; Carleton, 356,526; Dryden, 204,423; Durham, 250,109; East Parry Sound, 126,362; Essex County, 131,481; Etobicoke, 216,344; Frontenac County, 229,487; Grey County, 338,729; Halton, 434,745; Hamilton, 410,595; Hastings County, 126,155; Kenora, 107,231; Lake Superior, 392,773; Lakehead, 284,576; Lambton County, 348,621; Leeds and Grenville County, 135,832; Lincoln County, 186,451; London, 753,979; McMaster University, 180,000; Metro Toronto French Language School, 115,054; Middlesex County, 305,342; Ministries: Colleges and Universities, 500,000; Community and Social Services, 349,351; Niagara South, 244,056; Nipissing, 190,951; North Shore, 117,653; North York, Northumberland and Newcastle, 273,359; Ontario Institute for Studies in Education, 200,000; Ottawa, 236,553; Ottawa-Carleton French Language Public School, 182,500; Ottawa-Carleton French Language School, 118,422; Peel, 572,857; Peterborough County, 211,878; Renfrew County, 213,190; Sault Ste. Marie, 374,742; Scarborough, 415,015; Simcoe County, 494,097; Stormont, Dundas and Glengarry County, 145,507; Sudbury, 591,308; Toronto, 406,668; Waterloo County, 529,788; Wellington County, 216,285; Wentworth County, 214,025; Windsor, 208,891; Workers' Compensation Board, 218,727; York, 116,897; York Region, 384,519; Accounts under \$105,000-2,747,682.

Separate Schools—Roman Catholic Separate School Boards (\$9,752,191):

Brant County, 133,806; Carleton, 317,331; Dufferin-Peel, 444,979; Durham Region, 154,531; Essex County, 494,735; Frontenac-Lennox and Addington, 125,987; Halton, 190,150; Hamilton-Wentworth, 285,450; Hearst District, 139,107; Kapuskasing District, 194,017; Kent County, 120,504; Lakehead District, 313,906; Lambton County, 134,919; Lincoln County, 147,000; London and Middlesex County, 242,623; Metropolitan Toronto, 402,161; Nipissing District, 563,285; Ottawa, 408,822; Ottawa-Carleton French Language Catholic, 441,364; Prescott and Russell County, 572,721; Stormont, Dundas and Glengarry County, 253,197; Sudbury District, 581,534; Timiskaming District, 144,941; Timmins District, 583,868; Waterloo County, 279,540; Welland County, 159,050; Windsor, 241,097; York Region, 228,567; Accounts under \$105,000—1,452,999.

Less: Recoveries from Other Ministries and Agencies (\$1,596,470):

Citizenship, 299,470; Skills Development, 500,000; Office Responsible for Women's Issues, 585,000; Accounts under \$105,000—212,000.

Capital Grants (\$32,000,000):

Public and Secondary Schools—Boards of Education (\$18,027,700):

Brant County, 146,288; Bruce County, 114,107; Carleton, 432,344; Dufferin County, 186,605; Durham, 738,120; Essex County, 163,295; Frontenac, 320,354; Grey County, 654,373; Haldimand, 108,887; Halton, 303,651; Hamilton, 1,576,650; Hastings County, 313,790; Huron County, 548,082; Kenora, 235,999; Kent County, 295,700; Kirkland Lake, 150,861; Lake Superior, 1,280,807; Lakehead, 144,013; Leeds and Grenville County, 287,962; Lennox and Addington County, 578,195; Lincoln County, 768,936; Metropolitan Toronto, 1,048,302; Middlesex County, 150,253; Muskoka, 126,465; Niagara South, 1,955,494; Norfolk, 201,891; Ottawa, 167,655; Ottawa-Carleton French Language, 551,370; Oxford County, 280,770; Perth County, 566,514; Prescott and Russell County, 121,795; Sault Ste. Marie, 207,800; Stormont, Dundas and Glengarry County, 250,784; Sudbury, 904,512; Waterloo County, 330,893; Wellington County, 164,430; West Parry Sound, 183,481; Windsor, 501,541; York Region, 457,288; Accounts under \$105,000—507,443.

Separate Schools—Roman Catholic Separate School Boards (\$13,972,300):

Carleton, 599,800; Dufferin-Peel, 1,538,016; Essex County, 137,620; Hamilton-Wentworth, 370,687; Hearst District, 195,622; Kent County, 464,981; Lanark, Leeds and Grenville County, 930,372; Lincoln County, 155,510; Metropolitan Toronto, 3,061,216; Michipicoten District, 146,199; Nipissing District, 156,914; Peterborough-Victoria-Northunderland-Newcastle, 253,293; Sault Ste. Marie District, 160,270; Sudbury District, 130,527; Waterloo County, 576,109; Welland County, 382,903; Windsor, 440,497; York Region, 3,760,526; Accounts under \$105,000—511,238.

Youth Training and Employment (\$102,508,703):

Action Consultation Employment, 395,583; Algonquin College of Applied Arts and Technology. 7,096,951; Alternative Youth Centre for Employment, 516,293; Belleville Youth Employment Counselling Centre (Y.E.C.C.), 175,000; Brampton Youth Employment Centre, 154,282; Brantford and Brant County Y.E.C.C., 629,272; Burlington Y.M.C.A. Youth Employment Service, 416,032; Cambrian College of Applied Arts and Technology, 3,890,574; Canadore College of Applied Arts and Technology, 1,914,138; Centennial College of Applied Arts and Technology, 2,314,946; Chatham-Kent Y.E.C.C., 123,573; Conestoga College of Applied Arts and Technology, 1,977,109; Confederation College of Applied Arts and Technology, 3,778,826; Cornwall Youth Employment Counselling, 1,141,477; Costi-11AS Immigrant Services, 1,802,918; Centre for Advancement Work and Living (C.A.W.L.) Youth Employment Counselling, 440,285; Centre de consultation pour l'embauche des jeunes (C.C.E.J.), 298,259; District of Parry Sound Y.E.S. Inc., 238,293; Durham College of Applied Arts and Technology, 1,638,964; Fanshawe College of Applied Arts and Technology, 2,277,100; George Brown College of Applied Arts and Technology, 2,139,146; Georgian College of Applied Arts and Technology, 4,501,498; Humber College of Applied Arts and Technology, 1,430,044; Job Opportunities for Youth Employment, 2,256,242; John Howard Society-Y.C.E.C., 757,285; Kingston Youth Employment Service, 1,175,192; La City Collegiale, 1,065,296; Lambton College of Applied Arts and Technology, 1,797,593; Loyalist College of Applied Arts and Technology, 2.458.742: Lutherwood Youth Employment Counselling, 662.393: Markdale and District Y.E.C.C., 308,742; Metro Toronto John Howard Society, 382,614; Ministry of Community and Social Services, 2,500,000; Mohawk College of Applied Arts and Technology, 3,034,855; Niagara College of Applied Arts and Technology, 2,706,132; Niagara Falls Y.C.E.S., 107,000; Nipissing District Youth Employment Service, 630,085; North York Y.M.C.A. Youth Employment Services, 328,268; Northern College of Applied Arts and Technology, 2,902,163; Operation Springboard, 556,229; Oxford Youth Employment Service, 481,213; Parachute Youth Employment Centre, 379,721; Pembroke Youth Employment Counselling, 699,101; Peterborough Employment Planning Youth Centre (E.P.Y.C.) Centre, 769,456; Red Lake Youth Employment Counselling, 154,476; Red Rock Youth Employment Counselling, 141,820; Sault College of Applied Arts and Technology, 2,881,832; Sault Y.M.C.A. Youth Employment Services, 350,357; Seneca College of Applied Arts and Technology, 1,634,375; Sheridan College of Applied Arts and Technology, 2,400,902; Simcoe and District Youth Employment Centre, 156,644; Sir Sandford Fleming College of Applied Arts and Technoloy, 3,422,858; Smart Planning for Employment and Career, 279,648; St. Catharines Y.C.E.S., 860,777; St. Christopher House, 1,146,267; St. Clair College of Applied Arts and Technology, 4,257,771; St. Lawrence College of Applied Arts and Technology, 3,750,424; St. Stephen's Youth Employment Centre, 1,001,434; Sudbury Youth Employment Service, 993,150; Thunder Bay Youth Employment Service, 599,538; Tracks Youth Employment and Resource Centre, 105,000; Tri-County Youth Employment Service, 218,210; Woodgreen Employment Counselling Centre, 549,037; Workers' Compensation Board, 175,732; Youth Employment Assistance Headquarters Inc., 514,946; Youth Employment Assistance Program, 620,555; Youth Employment Centre, 780,703; Youth Employment Counselling Centre, 201,065; Youth Employment Service, 1,504,500; Youth Employment Service of Cambridge, 319,706; Youth Employment Services-Nepean, 289,242; Youth Employment Teaming Centre, 209,435; Youth Opportunities Unlimited, 533,952; Y.M.-

4,871,989,757

\$5,525,785,284

653,795,527


MINISTRY OF EDUCATION — Concluded

Y.W.C.A. Employment Services, 1,658,77	4; The Y.M.C.A. of Metro Toronto, 2,894,726;
Accounts under \$105,000—2,651,962.	

Total Other Payments		
Statutory (\$653,795,527)		
Minister's Salary (\$31,749)		
Hon. Marion Boyd October 1, 1990 to March 31, 1991 15,875 Hon. Sean Conway April 1, 1990 to September 30, 1990 15,874		
Parliamentary Assistant's Salary (\$9,808)		
Tony Martin October 1, 1990 to March 31, 1991 4,904 Ken Keyes April 1, 1990 to September 30, 1990 4,904		
Teachers' Pension Fund (\$653,753,970)		
Government Contributions, the <i>Teachers' Pension Act</i>		
Less: Recoveries from Other Ministries		
Interim payment of Unfunded Liability, the <i>Teachers' Pension Act, 1989</i>		
Summary of Expenditure		
Voted \$3,506,789 Salaries and Wages 93,506,789 Employee Benefits 18,288,051 Travelling Expenses 3,727,092 Other Payments 4,756,467,825		

Statutory

Total Expenditure, Ministry of Education



MINISTRY OF ENERGY

Hon. Jenny Carter, Minister Hon. Lyn McLeod, Minister

DETAILS OF EXPENDITURE

Voted

Salaries and Wages (\$11,333,900)

Temporary Help Services (\$393,131):

ASAP Wordpro Services Inc., 43,290; DGS Personnel, 143,729; Peggy Dean Temporaries Ltd., 73,491; Accounts under \$42,000—132,621.

Payments to Other Ministries (\$113,244):

Consumer and Commercial Relations, 59,304; Accounts under \$42,000—53,940.

Less: Recoveries from Other Ministries (\$248,298):

Cabinet Office, 55,638; Management Board of Cabinet, 92,295; Accounts under \$42,000—100,365.

Employee Benefits (\$2,102,265)

Payments for: Canada Pension Plan, 143,304; Long Term Income Protection, 92,790; Employer Health Tax, 220,424; Supplementary Health and Hospital Plan, 73,708; Dental Plan, 62,840; Public Service Pension Fund, 846,846; Unfunded Liability—Public Service Pension Fund, 275,887; Unemployment Insurance, 206,895; Accounts under \$42,000—22,666.

Other Benefits: Maternity Leave Allowances, 45,913; Severance Pay, 78,919; Accounts under \$42,000—1,402.

Workers' Compensation Board, 51,070.

Payments to Other Ministries (\$26,777): Accounts under \$42,000—26,777.

Less: Recoveries from Other Ministries (\$47,176): Accounts under \$42,000—47,176.

Travelling Expenses (\$349,921)

Hon. J. Carter, 843; Hon. L. McLeod, 1,593; B. Charlton, 3,062; R. Lipsett, 2,563; M. Eliesen, 12,884;
V.J. Black, 29,776; W.S. Chick, 17,814; R. Fry, 11,419; R. Greven, 9,727; E.W. Stobart, 11,329;
C.A. Wolf Jr., 9,961; Accounts under \$8,000—238,950.

Other Payments (\$31,804,443)

Materials, Supplies, etc. (\$13,756,543):

A.G. Turton, P. Eng., 42,049; ADI Ltd., 99,305; Arthurs-Jones Lithographing Ltd., 64,688; Brent Friedenberg Assoc. Ltd., 46,354; C.E. Young Graphic Ltd., 278,849; Cambrian Engineering Ltd., 46,570; Canebsco Subscription Services Ltd., 93,986; Computerland, 88,035; Coopers and Lybrand Consulting Group, 47,326; Creative Folio Ltd., 63,072; Decima Research Ltd., 56,672; EBA Assoc. Inc., 45,000; ECS-Power Systems Inc., 47,360; Entré Computer Centre, 65,556; EPCM Services Ltd., 102,736; Ernst and Young, 173,947; Farr and Assoc. Reporting Inc., 77,187; Fasken Campbell Godfrey, 129,864; First City Trust Equipment Financing, 42,655; Giffels Assoc. Ltd., 54,881; Globe Graphic Communications Inc., 201,099; Glos Engineering Ltd., 81,531; Gowling, Strathy and Henderson, 84,391; Hamilton Computer Sales and Rentals, 92,854; Hatch Assoc. Ltd., 74,574; Hickling Corp., 67,603; Industrial Economics,

MINISTRY OF ENERGY — Continued

Incorporated, 59,279; Informetrica Ltd., 45,000; J.L. Richards and Assoc. Ltd., 85,932; J.S. Redpath Mining Consultants Ltd., 43,378; Lafontaine, Cowie, Buratto and Assoc. Ltd., 42,166; Maunder and Britnell Engineering Ltd., 73,966; McNally and Sutherland Inc., 707,869; Media Buying Services Ltd., 2.699,986; Media Reach Inc., 43,153; Ministries; Attorney General, 429,073; Environment, 50,000; Government Services, 960,899; Management Board of Cabinet, 69.693; Office Responsible for Native Affairs, 100,000; Transportation, 197,639; Treasury and Economics, 123,555; Monenco Consultants Ltd., 99,789; Noel C. Keeley Reporting Inc., 43,425; Ortech International, 58,651; Peat Marwick Stevenson and Kellogg. 196.204: Price Waterhouse, 74.295: Quality Exhibits Inc., 46.600: Ram Computer Supply Inc., 63,162; Randolph I. Smith, 103,270; Renaissance Connects, 58,558; Richard R. Perdue. 61.050; Robin T. Hazell and Assoc., 69.759; Sandwell Swan Wooster Inc., 63.994; Seneca College of Applied Arts and Technology, 117,035; Serials Management Systems Canada Ltd., 60,046; Steven R. Friedlich and Assoc. Ltd., 46,376; Thorn Press, 409,489; Tory, Tory, DesLauriers and Binnington, 103,380; Totten Sims Hubicki Assoc. (1981) Ltd., 59,787; United Messengers, 92,112; Verity, Inc., 48,950; VHB Research and Consulting Inc., 150,000; Walter Dow Assoc. Ltd., 63,725; Wright and Barker Co. Ltd., 161,847; Xerox Canada Inc., 117,901; Accounts under \$42,000-3,593,995.

Less: Recoveries from Other Ministries (\$206,589):

Environment, 50,000; Transportation, 135,145; Accounts under \$42,000—21,444.

Grants, Subsidies, etc. (\$18,047,900):

Alupower Canada Ltd., 134,028; Association of Municipalities of Ontario, 162,814; Atlantis Real Estate Corp., 203,000; Board of Education for the City of Toronto, 375,000; Canadian Gas Research Institute, 118,000; Canadian Gas Association, 134,986; Canadian Standards Association, 240,000; Eastern Power Developers Inc., 3,392,230; Energy Educators of Ontario, 225,000; Ferrous Industry Energy Research Association, 150,000; Inverpower Controls Ltd., 192,400; McMaster University, 122,000; Metropolitan Toronto and Region Conservation Authority, 140,000; Northland Power, 2,000,000; Ortech International, 321,762; Peel Resource Recovery Inc., 2,800,000; Propane Gas Association of Canada Inc., 125,000; Richmond Carpet Mills, 130,560; St. Clair College of Applied Arts and Technology, 150,000; Terstar Enersystems Inc., 160,000; Transalta Resources Corp., 660,000; Accounts under \$105,000—6,204,461.

Less: Recoveries from Other Ministries (\$93,341): Accounts under \$105,000—93,341.

Total Other Payments		31,804,443
-----------------------------	--	------------

Statutory (\$25,682)

Minister's Salary (\$15,874)

October 1, 1990 to March 31, 1991	


Parliamentary Assistant's Salary (\$9,808)

B. Charlton October 1, 1990 to March 31, 1991	4,904
R. Lipsett	4,904

MINISTRY OF ENERGY — Concluded

Summary of Expenditure

Other Payments	,590,529 25,682
Other Payments	
Employee Benefits	
Voted Salaries and Wages	



MINISTRY OF THE ENVIRONMENT

Hon. Ruth Grier, Minister Hon. James Bradley, Minister

DETAILS OF EXPENDITURE

Voted

Salaries and Wages (\$136,114,856)

Temporary Help Services (\$1,036,811):

DGS Personnel; 144,302; Linda Kay and Associates Inc., 92,291; Willowtree Consulting, 44,710; Management Board of Cabinet, 330,107; Accounts under \$42,000—475,620.

Less: Recoveries from Other Ministries (\$50,219): Ministry of Attorney General, 50,219.

Employee Benefits (\$25,887,409)

Payments for: Canada Pension Plan, 1,846,974; Group Life Insurance, 252,584; Long Term Income Protection, 1,158,962; Employer Health Tax, 2,691,783; Supplementary Health and Hospital Plan, 1,031,569; Dental Plan, 848,184; Public Service Pension Fund, 8,535,404; Unfunded Liability — Public Service Pension Fund, 3,069,039; Unemployment Insurance, 2,814,764.

Other Benefits: Maternity Leave Allowances, 254,762; Attendance Gratuities, 364,679; Severance Pay, 1,013,476; Death Benefits, 15,129; Voluntary Exit Options, 1,256,923.

Workers' Compensation Board, 275,114.

Payments to Other Ministries (\$458,063): Accounts under \$42,000—458,063.

Travelling Expenses (\$5,130,454)

Hon, R. Grier, 2,057; P. Adams, 2,841; G. Posen, 7,968; J.G. Bagshaw, 10,010; N.S. Baranyk, 12,965; J.R. Barr, 14,621; J.T. Bassett, 13,972; K. Becker, 8,929; R.M. Bell, 8,124; S.D. Berger, 9,202; J. Berkhout, 15,729; M.A. Bird, 9,999; J.L. Bourque, 10,197; B.I. Boyko, 8,397; R.K. Brown, 10,788; P.D. Burt, 8,652; R.M. Campeau, 10,364; J.G. Carbis, 9,845; A.G. Carpentier, 22,335; J.S. Carter, 13,890; W.H. Chan, 8,573; W.A. Clark, 11,163; N.I. Conroy, 14,507; D. Cook, 9,832; W.A. Creighton, 15,109; M. Devaul, 10,534; C. Doehler, 11,117; D. Dumais, 15,216; R.A. Dunn, 9,040; R.A. Findlay, 12,047; L.W. Fitz, 8,678; P.E. Fox, 8,437; E.R. Freistadt, 9,466; J.G. Fry, 10.600; A. Gibson, 9,232; K.M. Gibson, 9,441; J.W. Giles, 13,250; P.J. Gillespie, 21,032; H.D. Griffin, 14,986; R. Harber, 10,770; J.R. Harmar, 15,947; J.G. Herlihy, 15,200; G.M. Hobson, 13,554; M.M. Holy, 8,274; R.C. Hore, 17,212; D.J. Hosfield, 11,449; B.D. Howieson, 10,053; V.L. Huggard, 10,121; P. Hughes, 15,956; P.A. Inch, 14,004; J.F. Janse, 10,231; C.G. Jardine, 8,220; M.F. Khoorshed, 16,879; G. LaHaye, 13,129; R.V. Lacoste, 13,052; C.L. Lafrance, 10,302; P.C. Leung, 14,927; T.E. Little, 14,953; M.A. Looby, 15,634; J.D. Luyt, 12,947; R. Lyon, 8,814; J.W.G. Manzig, 8,370; W. Marshall, 8,485; C. McIntyre, 9,640; D.L. McIntosh, 15,050; M. McNaughton, 21,066; D.A. McTavish, 21,913; F.M. Mencarelli, 8,429; D.W. Mertes, 10,636; W.J. Michalowicz, 10,440; G.B. Mongrain, 20,713; H. Mooij, 29,414; P.J. Moran, 17,339; R.D. Mundy, 13,782; J.A. Murphy, 15,483; W.D. Murray, 13,637; R. Nadarajah, 9,028; J. Osborne, 8,256; W.M. Page, 11,256; E.W. Piche, 11,873; F.O. Pippin, 8,068; J.O. Pomerleau, 11,540; R.R. Potvin, 11,149; R.A. Power, 8,770; K.J. Richards, 18,706; H.F. Ryan, 8,252; G.W. Sauriol, 9,366; R. Savage, 14,459; G.W. Scott, 28,843; D. Shatil, 14,457; K. Singh, 8,068; N. Spotton, 12,353; D. Stajkowski, 10,641; J. Stasiuk, 10,924; M. Sutterfield, 23,612; A.E. Symmonds, 10,068; Z. Tesic, 10,012; M.H. Toza, 14,858; G.L. Van Fleet, 22,749; B.R. Ward, 13,735; G.G. Warner, 10,618; J. Wesno, 14,732; H.M. Wong, 8,050; M.T. Zakrewski, 19,431; Accounts under \$8,000-3,827,410.

Other Payments (\$478,094,971)

Materials, Supplies, etc. (\$207,125,626):

- A.F. Pollution Abatement Systems, 51,140; A.J. Robinson and Associates Inc., 105,517; A.R.A. Consultants, 50,000; Abbot Professionals, 84,898; ABS Systems Consultants Ltd., 85,500; Accurassay Laboratories Ltd., 64,958; Acme Building and Construction Ltd., 7,676,059; Acu-Tec Inspection and Service Ltd., 43,181; Adnet Information System, 169,307; AHS Canada Inc., 44,313; AHS/CANLAB, 139,938; Ainley and Associates Ltd., 45,491; Alcan Chemicals, 430,930; Alchem Inc., 44,063; The Alliance Communications, 154,064; Allied Colloids (Canada) Inc., 83,645; Alliston Public Utilities Commission, 71,579; AMKO Systems Inc., 179,510; The AMS Group Ltd., 55,901; Anachemia Chemicals Ltd., 45,239; Apogee Research International, 294,226; Apple Canada Inc., 50,888; Aquafour Engineering Ltd., 119,986; Arctic Packaging Industries Inc., 63,909; Area Construction, 150,136; Asdor Limited, 1,089,494; Associated Advertising Ltd., 54,160; Associated Engineering (Ontario) Ltd., 477,347; The Atikokan Hydro Electric Commission, 103,358; Atkinson, Tremblay and Associates Inc., 76,889; Atlantis Renovation Services, 81,500; Atmospheric Environment Service, 46,087; Ausable-Bayfield Conservation Authority, 44,880; Avery Label Systems, Inc., 45,916; Avid Excavating (1987) Inc., 45,266;
- B.A.R. Environmental, 302,112; Babbco Office Services Ltd., 137,674; BAKA Communications Inc., 151,879; Banyan Chains and Sprockets Inc., 223,273; Barker Terp Gibson Ltd., 417,810; Barnes Security Services Ltd., 238,848; BDH Inc., 125,081; Beak Consultants Ltd., 537,152; Bell Canada, 1,614,469; Bell Data Systems Inc., 167,629; Belleville Public Utilities Commission, 243,371; Big Bear Service Inc., 80,024; Bluewater Sanitation, 78,339; BMB Compuscience Canada Ltd., 61,719; Bobcaygeon Hydro, 67,501; Bomar Security and Investigations Ltd., 66,431; Bondar-Clegg and Cc. Ltd., 405,470; Bowdens Information Services Ltd., 63,474; Bradbury Service, 48,035; Bradford West Gwilliambury, 95,357; Brampton Hydro-Electric and Water Commission, 659,778; Bramview Ford Sales Ltd., 63,731; Brantford Public Utilities Commission, 390,865; Brian Controls, 80,745; Brock University, 61,041; Bry-Co. Engineering Ltd., 251,562; Budget Rent A Car, 42,998; Bull HN Information Systems Inc., 78,951; Burloak Mechanical Ltd., 97,200; Burns International Security Services Ltd., 575,191; Business World, 935,927; Bytown Marine Ltd., 50,442;
- C.C. and C. Computer System Inc., 70,143; C.C. Tatham and Associates Ltd., 121,000; C.R. Computers, 46,861; C.I.L. Inc., 329,308; Caledon Laboratories Ltd., 113,241; Cambridge and North Dumfries Hydro Electric Commission, 304,969; Cambrian Alliance Protection Services, 53,301; Can Am Instruments Ltd., 74,235; The Canada Consulting Group, 120,600; Canada Post Corporation, 140,318; Canada Valve, 88,493; Can-Ag Enterprises Ltd., 148,965; Canadian Bearings Co. Ltd., 42,734; Canadian Centre for Toxicology, 75,606; Canadian Council of Ministers of the Environment, 469,295; Canadian Environmental Technology, 110,152; Canadian Parks and Wilderness Society, 44,581; Canadian Protection Services Ltd., 66,672; Canadian Printco Limited, 85,384; Canadian Tire Acceptance Ltd., 70,978; Cancoppas Limited, 43,360; Cantox Inc., 55,257; Canviro Consultants Inc., 233,778; Capital Equipment Inc., 73,677; Carbon and Filtration Products Co., 62,730; Carleton Place Hydro, 79,632; Cayuga Materials and Construction Co. Ltd., 377,633; Centra Gas Ontario Ltd., 67,490; Chapleau Hydro Electric Commission, 69,870; Chem King Corp., 257,505; Chisholm Fleming and Associates, 186,170; Chromatographic Specialities Inc., 155,797; CH2M Hill Engineering Ltd., 225,517; City Insurance Offices Ltd., 55,358; CKCU FM Radio Carleton Inc., 59,367; Clearway Construction Inc., 2,085,717; Town of Cobourg, 61,908; Colgate-Palmolive Canada Inc., 248,849; Town of Collingwood, 74,571; Compugen Systems Ltd., 271,374; Computerland, 195,503; Concept System Supplies, 44,401; Concord Environmental, 120,936; Condie Pontiac Buick Ltd., 52,895; Conestoga-Rovers and Associates Ltd., 59,746; Confederation College of Applied Arts and Technology, 42,786; Congress Canada, 54,249; Connor's Eastown Chevrolet Olds Ltd., 92,362; Consumers' Gas System, 200,176; Continental Controls Limited, 117,033; Continental Press, 105,632; Conval Equipment Ltd., 45,435; The Coopers and Lybrand Consulting Group, 1,942,404; Corpex Computer Inc., 47,141; The Courseware Factory, 56,825; Credit Valley Conservation Authority, 200,130;

Crowntek Business Centres, 258,539; Currier and Smith Ltd., 78,470; Curry Jefferson Environmental Services, 234,504; Custom Trailer Manufacturers Ltd., 144,706;

- Daemar Inc., 47,970; Dale and Company, 230,861; Dan Kane Chevrolet Oldsmobile Cadillac Ltd., 58,786; Data General (Canada) Ltd., 108,312; Datafile, 166,801; Dean Construction Ltd., 873,570; The Deep River Science Academy, 106,284; Dell Computer Corp., 75,193; Deloitte Haskins and Sells, 102,860; Delta Engineering, 85,658; Delta Scientific Laboratory Products Ltd., 62,504; Dendron Resources Survey Inc., 94,631; Dependable Truck and Tank Ltd., 67,272; D.E. Schmidtmeyer, 52,744; Deseronto Public Utilities Commission, 50,522; Digital Equipment of Canada Ltd., 182,583; Dionex Canada, 118,581; Dominion Motors Thunder Bay Ltd., 75,122; Dominion Soil Investigation Inc., 129,889; Donnelly W. Hadden, 128,102; Dorr-Oliver (Canada) Ltd., 145,068; Douglas G. Chapman, 52,034; D.W. Draper Environmental Consulting, 59,770; Dresden Public Utilities Commission, 53,407; Dunnville Hydro Electric Commission, 65,942; Duntri Construction Ltd., 983,580; Town of Durham, 50,825;
- Eaglebrook Environmental Corp., 1,722,942; Eastview Auto, 52,640; Ecologistics Ltd., 60,726; Electro Sonic Inc., 59,832; Elgin Mitchell and Sons, 43,874; The Elm Street Computer Terminal Inc., 55,450; Emco Supply, 42,216; Ensco Environmental Services, 3,917,508; Ensign Security Services Ltd., 207,213; Environmental Applications Group Ltd., 83,637; Enviroclean, 61,874; Ernst and Young Consulting, 113,721; Essex Region Conservation Authority, 88,803; Esso Petroleum Canada, 331,450; The Exhibit Store, 82,242;
- F and M Farms, 228,796; Falcon Security and Investigations, 112,458; Fanchem Ltd., 141,302; Farr and Associates Reporting Inc., 224,856; Fergus Public Utilities Commission, 161,609; F.H. Schaedlich Consulting Ltd., 282,283; Fisher Scientific Co. Ltd., 305,696; Fitzsimmons, MacFarlane, Slocum and Harpur, 70,592; Flygt Canada Ltd., 273,101; Frankford Hydro Electric Commission, 46,077; Fraser and Beatty, 83,190; Friends of the Wye Marsh Inc., 200,470;
- G and H Graphics, 126,759; The Gabinet Group Inc., 49,686; Gartner Lee Ltd., 55,858; Garvey, Schubert and Barer, 156,631; General Chemical Canada Ltd., 1,879,126; Genest Murray Desbrisay Lamek, 374,422; Genest Murray Desbrisay Murray, 43,701; Geomatics International, 60,490; Giles Chevrolet-Oldsmobile Ltd., 64,326; Global Upholstery Company Ltd., 302,669; Gore and Storrie Ltd., 4,234,093; Graham, Rowan and Associates, 131,817; Grand and Toy Ltd., 94,833; Grand River Conservation Authority, 120,174; The Greer Galloway Group Inc., 234,231; Greey Lightnin, 43,631; Grenville Printing and Management, 88,504; G.T. Wood Co. Ltd., 63,662; City of Guelph, 67,381; Guillevin International Inc., 113,605;
- H and M Trucking, 47,269; Haldimand Hydro Electric Commission, 71,721; Regional Municipality of Haldimand-Norfolk, 48,349; Halton Region Conservation Authority, 47,562; Hamilton-Wentworth Protection Services, 369,475; Regional Municipality of Hamilton-Wentworth, 50,000; Handy Chemicals Ltd., 89,914; Harrington Plumbing and Heating Ltd., 577,768; Harrisons and Crosfield (Canada) Ltd., 428,208; Harrison Muir Ltd., 42,635; Hawkesbury Hydro, 137,010; The Hearn Kelly Printing Co. Ltd., 105,695; Hearst Public Utilities Commission, 68,370; Heath Consultants Ltd., 75,354; Hewlett Packard Canada Ltd., 449,353; Hi-Tec Security and Investigations, 182,799; Highbury Ford Sales Ltd., 50,112; Holiday Inn, 45,324; Home and Business Security, 57,966; Horizon Construction Services, 288,747; County of Huron Waste Management Master Plan, 48,387; Hydro Dynamics, 647,249;
- IBI Group, 70,416; IBM Canada Ltd., 42,218; ICG Utilities (Ontario) Ltd., 129,007; Info Build Inc., 77,112; Ingersoll Public Utilities Commission, 72,373; Inter-City Papers Ltd., 106,821; Intera Technologies Ltd., 118,583; Intera Kenting, 159,784; Interware Systems Inc., 273,334; ITT A-C Pump Canada, 117,590;
- J.D. Coad Construction Co. Ltd., 326,576; J.L. Richards and Associates Ltd., 146,492; J.W. Environmental Data Inc., 55,100; Jack A. Frost Ltd., 84,554; Township of James, 54,325;

Jandersam Enterprises Ltd., 77,238; Jangles Productions, 61,884; Jankins Computers, 65,157; Jeschem, 63,703; Jim Mattice Company Ltd., 186,601; Johns Scientific, 158,466; Johnson and Higgins Willis Faber Ltd., 128,500; Johnson Paterson Inc., 42,019; Johnston Pump of Canada, 44,545;

- Kapur and Martin Associates, 69,289; Kapuskasing Public Utilities Commission, 62,542; Town of Kapuskasing, 47,050; Kel Research Corporation, 129,255; Kenaiden Contracting Ltd., 9,620,305; Kingsbridge Van Lines, 55,227; Township of Kingston, 86,218; Kissner Milling Co. Ltd., 65,615; Kitchener-Wilmot Hydro Electric Commission, 392,300; Knox Martin Kretch Ltd., 450,896; Kodak Canada Inc., 45,118; Kon Mag Ltd., 2,010,916;
- LaFontaine, Cowie, Buratto and Associates Ltd., 1,360,974; Laidlaw Waste Systems Ltd., 77,454, Laidlaw Environmental Services Ltd., 108,428; Lake Simcoe and Region Conservation Authority, 427,336; Lakehead University, 468,827; County of Lambton, 95,099; The Lan Shoppe, 361,351; Leeds and Grenville, 125,119; Letham, Jarvela Ltd., 84,973; Levitt-Safety Ltd., 179,761; LGL Limited, 101,062; LGS Group, 66,543; City of London, 102,949; Long Point Region Conservation Authority, 51,691;
- MacLaren Engineers Inc., 295,824; MacLaren Plansearch Inc., 159,779; Macviro Consultants Inc., 71,771; Mandel Scientific Co. Ltd., 99,112; Mann Testing Laboratories Ltd., 350,762; Maple Engineering and Construction Co. Ltd., 48,345; Marathon Drilling Co. Ltd., 134,236; Marcel Marquis and Andre Reid, 175,000; Marshall Macklin Monaghan, 252,141; Matheson Gas Products Canada Inc., 161,433; Matthews Contracting Inc., 7,481,376; McCann Computer Systems Ltd., 93,643; McColl-Frontenac Inc., 52,774; McCutcheon Business Forms Ltd., 46,862; Meaford Public Utilities Commission, 52,482; Media Buying Services Ltd., 267,294; Medigas Limited, 114,463; The Mep Company, 59,782; Merley Chains Ltd., 213,619; Municipality of Metro Toronto, 133,000; Metropolitan Office Electronics Ltd., 95,459; Metropolitan Toronto and Region Conservation Authority, 533,001; Michael Fuller, 77,083; Micro Mart, 825,448; Millipore Ltd., 118,182; Milltronics Ltd., 81,674; Min-Chem Canada Ltd., 143,389; Ministries: Agriculture and Food, 216,714; Attorney General, 2,987,762; Community and Social Services, 42,325; Energy, 101,341; Government Services, 6,369,979; Management Board of Cabinet, 450,602; Municipal Affairs, 2,003,529; Natural Resources, 6,576,933; Tourism and Recreation, 333,099; Transportation, 1,762,849; Mission Consulting Inc., 71,770; Mississauga Electrical Supply Co., 46,961; Mississauga Hydro, 6,476,234; Mitchell Construction Limited, 2,585,681; M.M. Dillon Ltd., 632,038; Mohawk College of Applied Arts and Technology, 62,617; Monenco Consultants Ltd., 568,592; Monteith Ingram Graham Ltd., 70,833; Mr. Pick-Up Waste Disposal, 78,504; District Municipality of Muskoka, 348,701;
- Nadeco Limited, 619,796; Nanticoke Hydro Electric Commission, 48,011; Napanee Region Conservation Authority, 45,000; Napier-Reid Ltd., 86,648; Nethercut and Co. Ltd., 175,325; Neucom Management Systems, 78,870; Regional Municipality of Niagara, 43,623; Nicholson's Waste Haulage, 272,191; Nicolet Instrument Canada Inc., 128,140; Township of Nipigon, 122,043; N. McCubbin Consultants Inc., 148,873; North Bay Hydro Electric Commission, 173,046; Nord-Aski Frontier Development, 52,973; Norlab, 74,452; Nortech Control Equipment Inc., 73,923; County of Northumberland, 175,154; Norwegian Institute for Water Research, 50,000; R. Nunn, 120,561;
- OE Inc., 149,433; O.H. Materials of Canada, Ltd., 472,953; Ogma Consulting Corporation, 157,000; Oliver, Mangione, McCalla and Associates Ltd., 233,123; Omega Contractors, 1,026,349; Ontario Hydro, 6,746,589; Ontario Public Interest Research Group, 134,419; Oracle Corporation Canada, 73,506; Orangeville Hydro, 128,103; Town of Orangeville, 64,183; Ortech International, 792,673; Owen Sound Public Utilities Commission, 65,691;
- Panther Security and Investigations, 57,467; Paragon Protection Ltd., 47,752; Paris Public Utilities Commission, 42,441; Parry Sound Public Utilities Commission, 69,637; Paul Sadlon Motors Inc., 53,735; Peacock Incorporated, 72,798; Peat Marwick Stevenson and Kellogg, 100,564;

Peat Marwick Thorne, 109,360; Regional Municipality of Peel, 113,361; City of Pembroke, 51,676; Perkin-Elmer (Canada) Ltd., 212,793; County of Peterborough, 74,210; Petro-Canada, 386,196; Phyto-Tec Group, 84,130; Piccioni Bros. Construction Ltd., 1,698,232; Town of Pickering, 53,115; Philip A. Lapp Ltd., 59,075; Pilen Construction of Canada, 3,289,991; Pilorusso Research Assoc. Inc., 71,043; Pinkerton of Canada Ltd., 305,303; Pitney Bowes, 109,412; City of Port Colborne, 56,007; Prince Edward Region Conservation Authority, 42,776; Printing Unlimited Inc., 59,614; Prior and Prior Associates Ltd., 78,492; Pro-Art Graphics Ltd., 64,496; The Proctor and Redfern Group, 4,984,355; Public Focus, 65,016; Purolator Courier Ltd., 175,611;

- Q.E.W. Highway 427-Dodge Chrysler Inc., 64,531; Q-Monitoring Inc., 64,144; Q-Sons Construction Co. Ltd., 497,000; QMS Canada Inc., 62,868;
- R.M.R.S. Systems, 230,540; Ragno Excavations Ltd., 599,449; Raisin Region Conservation Authority, 66,607; Raydel Agri Services, 243,267; Receiver General for Canada, 1,785,202; Recycling Council of Ontario, 53,419; Recycling Congress of Ontario, 44,641; Recycling Development Corp. of Canada, 82,057; Reed Stenhouse Limited, 606,817; Reff Incorporated, 2,445,798; Rejean Vaillancourt and Sons Ltd., 75,198; Renfrew Hydro Electric Commission, 50,124; R.E. Winter Associates Ltd., 350,153; Resource Integration Systems Ltd., 299,318; Rideau Valley Conservation Authority, 65,500; Rigo and Rigo Associates Inc., 53,513; RKM Engineering Service Ltd., 61,596; Rockland Hydro, 69,832; Rose Don Industrial Caterers, 68,136; Roto-Rooter Sewer Service, 53,176; Rowan Williams Davies and Irwin Inc., 59,200; Ruddy Electric Wholesale Co. Ltd., 44,326; Rumble Pontiac Buick GMC Ltd., 74,856; Runnalls Plumbing and Industrial Supplies Ltd., 50,500; R.V. Anderson Associates Ltd., 666,874;
- Safety Supply Canada, 82,977; Salcin Haulage, 436,817; Sandercock Construction (1976) Ltd., 2,122,809; Sandrin Brothers Ltd., 67,420; Sarnia Hydro, 770,646; Sault Ste. Marie Public Utilities Commission, 283,297; The Sault College of Applied Arts and Technology, 43,789; Sault and District Personnel Services, 49,163; Savin Canada Inc., 92,170; Schwing Canada, Inc., 68,396; Science Applications International Corp., 295,458; Sciex Inc., 795,224; SCP Science, 167,501; Selog Contracting Ltd., 87,790; Senes Consultants Limited, 125,716; Serial Management Systems Canada, 51,568; Shell Canada Products Ltd., 356,990; Sherway Contracting (Windsor) Ltd., 144,587; Sibson and Company, 73,304; Siemens Electric Ltd., 173,950; Simcoe Engineering Group Ltd., 245,285; Simcoe Hydro Commission, 115,612; County of Simcoe, 63,853; Simmons, Da Silva, Sinton, 289,382; S. McNally and Sons Ltd., 1,137,763; Smith's Pumping Service, 200,734; Town of Smiths Falls, 147,576; Soft Probe Computing Services, 69,618; Sogestran Inc., 47,393; Solarfective Products Inc., 69,992; Sommers Motor Generator Sales Ltd., 42,298; Soo Foundry and Machine (1980) Ltd., 70,747; The South Nation Co-operation Authority, 205,091; Spectrum Security Services Inc., 53,983; St. Clair Region Conservation Authority, 51.840; St. Marys Public Utilities Commission, 67,582; Stanchem, 292,129; Village of Stayner, 50,000; The Steals People, 48,561; Sternson Limited, 77,798; Stratford Public Utilities Commission, 79,297; Sunoco Incorporated, 87,231; Sutherland and Schultz, 2,601,851; Swish Maintenance Ltd., 56,775; Synergistics Consulting Ltd., 42,950; Systems Plus, 281,220;
- Talisman Software Inc., 42,565; Tarandus Associates Ltd., 187,840; Taylor Woodrow Construction Canada Limited, 7,711,374; Technology Transfer, 90,204; Terraqua Investigations Ltd., 58,466; Terratec, 92,629; Terris, Edgecombe, Hecker and Wayne, 101,262; Thermo Jarrell Ash (Canada) Limited, 143,404; Thomas Waste Management Limited, 393,721; Thornburn Penny Limited, 53,722; Thorn Press Ltd., 178,783; Thornbury Public Utilities Commission, 152,488; Thunder Bay Chemicals Ltd., 117,658; Tillsonburg Public Utilities Commission, 63,431; City of Toronto, 79,447; Toronto Board of Education, 78,330; Toshiba of Canada Limited, 95,006; Tower Litho Co. Ltd., 46,351; Trenton Public Utilities Commission, 195,009; Tri Plan Inc., 196,903; Tricil Limited, 72,894; Tricil (Sarnia) Limited, 60,385; Trow Dames and Moore, 183,264; Turkstra Mazza Shinehoft Mihailovich, 210,032; Village of Tweed, 55,280; Twin Hills Mercury Sales Ltd., 46,167;

- UBA Inc., 61,461; Universities: Guelph, 440,540; Toronto, 178,907; Waterloo, 445,618; Western Ontario, 58,720; Windsor, 257,438; Union Gas Ltd., 116,292; Upper Thames River Conservation Authority, 308,673;
- V.H.B. Research and Consulting Inc., 413,053; V.W.R. Scientific Canada Ltd., 109,817; Valmet-Sentrol Ltd., 80,096; Vanbots Construction Co. Ltd., 1,333,816; Van Bree Drainage and Bulldozing Limited, 62,268; Vanderloot, Haynes and Baxter, 142,038; Van Waters and Rogers Ltd., 110,156; Vanzwol Enterprises Inc., 334,152; Varamae Construction Limited, 7,771,351; Varian Canada Inc., 350,012; Town of Vaughan, 64,517; Versatel Corporate Services Limited, 54,261; VG Instruments, 854,019; Victor Pierobon Consultants Ltd., 101,897; Victoria Harbour Hydro Electric Commission, 49,758; Vipra Laboratories Inc., 112,636; Volsci Construction Co. Ltd., 261,417; VWR Scientific Inc., 52,623;
- W.A. Stephenson Mechanical Contractors Ltd., 195,210; Wackenhut of Canada Ltd., 188,848; Wali Technical Service, 56,521; Wallaceburg Hydro Electric Commission, 63,616; Wallace and Tiernan, 184,169; Town of Wallaceburg, 76,870; Wasaga Beach Hydro Electric Commission, 66,968; Waterloo North Hydro Electric Commission, 346,586; Regional Municipality of Waterloo, 166,789; Webcom Limited, 99,164; The Weldinghouse Inc., 51,267; City of Welland, 104,339; County of Wellington, 253,273; H. Wellwood and Sons Ltd., 68,366; Township of West Lincoln, 138,864; Westburne Electric Supply Ltd., 66,335; Westinghouse Canada Inc., 78,884; Wheatley Public Utilities Commission, 72,069; Township of Wilmot, 56,965; Wilson Chev Olds Ltd., 95,341;

Xerox of Canada Ltd., 692,019:

Y.M.C.A. Geneva Park Conference Centre, 52,873; York University, 110,580;

Zenon Environmental Enterprises Ltd., 73,573;

50 Carleton and Associates, 99,873; 340480 Ontario Limited, 2,861,364; 617963 Ontario Inc., 1,795,299; 734679 Ontario Ltd., 347,559; 754644 Ontario Ltd., 53,371;

Accounts under \$42,000-25,516,570.

Less: Recoveries from Other Ministries (\$258,496):

Skills Development, 205,947; Treasury and Economics, 52,549.

Less: Provincial Subsidies to Municipalities Qualifying for Assistance on 1990/91 disbursements (\$19,229,250):

Provincial Subsidies on 1990/91 disbursements, 19,229,250.

Grants, Subsidies, etc. (\$270,969,345):

Payments to Health Units under The Environmental Protection Act Part VII (\$6,693,030):

Algoma, 112,366; Bruce-Grey-Owen Sound, 116,352; Eastern Ontario, 423,117; Haldimand-Norfolk, 222,885; Haliburton-Kawartha-Pine Ridge, 411,002; Hamilton-Wentworth, 118,196; Hastings and Price Edward, 374,045; Huron, 135,119; Kingston, Frontenac and Lennox-Addington, 284,310; Leeds-Grenville and Lanark, 370,480; Middlesex-London, 130,896; Niagara, 202,452; Northwestern, 180,493; Perth, 175,864; Peterborough, 214,290; Renfrew, 303,930; Simcoe, 625,144; Sudbury, 350,259; Thunder Bay, 213,804; Timiskaming, 146,297; Waterloo, 164,084; Wellington-Dufferin-Guelph, 228,986; Metro Windsor-Essex, 115,563; York, 322,562; Accounts under \$105,000—750,534.

Payments to Municipalities Qualifying for Assistance-Municipal Projects (\$132,162,842): Metropolitan, Regional and District Municipalities (\$55,357,228):

Durham, 974,340; Haldimand-Norfolk, 1,611,734; Halton, 2,660,582; Muskoka, 2,208,309; Niagara, 1,090,090; Ottawa-Carleton, 23,804,412; Peel, 25,940; Sudbury, 2,873,475; Toronto, 12,848,417; Waterloo, 5,912,139; York, 1,347,790.

Cities (\$4,839,053):

Cornwall, 148,522; Guelph, 1,193,132; Orillia, 883,694; Port Colborne, 33,341; Sarnia, 326,441; Thunder Bay, 274,162; Windsor, 1,979,761.

County (\$529,454): Oxford, 529,454.

Towns (\$16,823,469):

Alliston, 18,468; Almonte, 241,919; Alliston-Beeton, 927,143; Blind River, 279,831; Bruce Mines, 148,965; Cobalt, 2,474,621; Dundas, 236,029; Fergus, 377,644; Goderich, 123,368; Hanover, 300,508; Hearst, 949,712; Iroquois Falls, 116,129; Kemptville, 93,888; Kenora, 18,298; Kirkland Lake, 329,261; Lindsay, 158,765; Listowel, 423,764; Longlac, 199,976; Meaford, 938,085; Newmarket, 68,187; Palmerston, 276,358; Paris, 139,931; Parry Sound, 28,778; Petrolia, 32,852; Port Elgin, 88,545; Seaford, 933,871; Smooth Rock Falls, 344,816; St. Marys, 257,980; Stayner, 2,874,416; Sturgeon Falls, 2,023,080; Wiarton, 768,480; Wingham, 629,801.

Townships (\$26,748,433):

Alfred, 2,348,375; Bexley, 204,428; Black River-Matheson, 300,144; Chapleau, 294,361; Clarence, 104,046; Colchester South, 970,987; Collingwood, 157,481; Cornwall, 3,078,035; Edwardsburgh, 2,223,204; Emo, 338,535; Euphrasia, 211,394; Faraday, 13,643; Hornepayne, 288,117; Johnson, 217,655; King, 363,222; Lancaster, 1,321,462; Lobo, 71,023; London, 90,026; Manitowadge, 248,293; McDougall, 233,239; Moore, 223,213; North Plantagenet, 749,062; North Shore, 255,662; Opasatika, 169,066; Osnabruk, 302,125; Petawawa, 1,595,837; Pickle Lake, 240,975; Plympton, 142,341; Red Rock, 170,136; Rochester, 127,489; Roxborough, 230,627; Russell, 642,614; Schreiber, 1,985,733; Shedden, 112,640; Sidney, 619,221; South Fredericksburgh, 153,286; Springer, 403,357; St. Edmonds, 38,250; St. Joseph, 138,200; Stafford, 171,730; Stanley, 617,299; Thurlow, 310,384; Tilbury North, 575,371; Tilbury West, 33,052; Tosorontio, 1,131,431; Val Rita-Harty, 2,340,835; West Carlton, 76,500; White River, 114,327.

Villages (\$19,636,550):

Ārthur, 2,397,610; Beachburg, 439,330; Beeton, 1,162,585; Chalk River, 19,589;
Chesterville, 193,708; Cobden, 1,184,927; Dutton, 1,936,107; Eganville, 2,315,699;
Erin, 145,625; Frankford, 87,295; Lucan, 291,557; Lucknow, 2,845,765; Paisley, 1,219,407; Point Edward, 264,780; Ripley, 2,130,243; Rodney, 1,694,256; Stirling, 195,800; Tiverton, 470,027; West Lorne, 188,171; Winchester, 454,069.

Local Service Boards (\$2,557,147):

Argyle, 462,320; Gogama, 1,424,936; Moosonee, 284,483; Thorne, 226,556; Willisville and Whitefish Falls, 158,852.

Public Utility Commissions (\$4,501,661):

Alexandria, 877,028; Alliston, 418,449; Campbellford, 148,005; Gananoque, 181,295; Norwich, 1,498,878; Owen Sound, 215,275; Stirling, 289,969; Tilbury, 710,149; Walkerton, 3,040; Zorra, 159,573.

Ministry (\$1,142,062):

Transportation, 1,142,062.

Accounts under \$105,000-27,785.

Payments to Municipalities Qualifying for Assistance — Provincial Projects (\$19,381,818): Regional Municipalities (\$9.809.108):

Peel, 4,283,615; York, 5,525,493.

City (\$869,008):

London, 869,008.

Towns (\$865,474):

Alliston, 273,625; Fort Erie, 591,849.

Townships (\$3,566,171):

Georgina, 372,750; Sandwich West, 2,436,840; Tilbury West, 756,581.

Counties (\$2,995,263):

Essex, 344,393; Kent, 174,634; Lambton, 2,476,236.

Villages (\$945,993):

Chalk River, 622,927; Frankford, 323,066.

Accounts under \$105,000-330,801.

Infrastructure Planning Studies (\$3,953,341):

Regional and District Municipalities (\$563,450):

Halton, 266, 134; Niagara, 297, 316.

Cities (\$1,067,429):

Cambridge, 174,013; London, 124,536; North York, 304,437; Thunder Bay, 115,783; Windsor, 186,750; York, 161,910.

Accounts under \$105,000-2,322,462.

Infrastructure Rehabilitation (\$7,040,625):

Regional and District Municipalities (\$1,303,786):

Hamilton-Wentworth, 141,252; Ottawa-Carleton, 946,821; Sudbury, 215,713.

Cities (\$2,785,496):

Cambridge, 246,700; Cornwall, 255,639; Etobicoke, 742,159; London, 406,166; North York, 161,784; Pembroke, 153,560; Sault Ste. Marie, 155,444; St. Catharines, 175,132; Welland, 155,111; Windsor, 373,801.

Towns (\$375,783):

Hanover, 103.523; Iroquois Falls, 163.432; Smiths Falls, 108.828.

Public Utilities Commissions (\$980,385):

Gananoque, 148,443; Kingston, 112,139; St. Thomas, 208,499; Walkerton, 107,326; Windsor, 403,978.

Village (\$218,390):

Port Stanley, 218,390.

Accounts under \$105,000—1,376,785.

Beaches Restoration (\$14,629,090):

Regional and District Municipalities (\$5,920,496):

Haldimand-Norfolk, 740,861; Muskoka, 320,519; Niagara, 1,190,655; Ottawa-Carleton, 2,214,480; Toronto, 1,453,981.

City (\$1,921,586):

Toronto, 1,921,586.

Towns (\$1,913,596):

Almonte, 785,638; Campbellford, 589,104; Carleton Place, 143,560; Kingsville, 189,441; Port Elgin, 205,853.

Township (\$123,458): Innisfil, 123,458.

Borough (\$279,286): East York, 279,286.

County (\$197,457): Oxford, 197,457.

Accounts under \$105,000—4,273,211.

Regional Priorities (\$3,803,867):

Towns (\$2,976,585):

Blind River, 328,000; Cobalt, 175,410; Hearst, 103,286; Kirkland Lake, 1,000,000; Sturgeon Falls, 1,369,889.

Township (\$262,936): Schreiber, 262,936.

Accounts under \$105,000—564,346.

Less: Recoveries from Other Ministries (\$3,803,867):
Northern Development and Mines, 3,803,867.

Capital Grants for Waste Treatment/Disposal and 3R's-Reduction, Reuse and Recycling (\$35.615.055):

Universities (\$42,924):

Toronto, 1,875; Western Ontario, 38,665; Accounts under \$105,000—2,384.

Corporations (\$6,898,255):

Atlantic Packaging Products Ltd., 1,923,906; Bluewater Recycling Association, 409,307; Bruce County Area Recycling Committee, 372,207; Centre and South Hastings Waste, 681,448; Gore's Sanitation Service Ltd., 207,358; Grow-Rich Inc., 189,667; Mid-Huron Landfill Board, 342,189; Muskoka Recycling Association, 111,900; Niagara Employment Agency Inc., 300,637; North Simcoe Waste Management, 124,323; Northumberland Recycling, 81,182; Ontario Northwest Recycling Association, 167,830; Polymer Developments Corporation, 150,213; Resource Plastics Corp., 501,022; Recycle London Inc., 111,481; Scott's Plains Recycling Inc., 215,852; South Simcoe Waste Management, 9,083; Wellington Recycling Group, 50,220; WMI Waste Management of Canada Inc., 948,430.

Metropolitan and Regional Municipalities (\$11,610,264):

Durham, 33,683; Haldimand-Norfolk, 1,997,429; Halton, 2,209,765; Hamilton-Wentworth, 425,140; Peel, 339,806; Sudbury, 1,200,659; Toronto, 1,277,895; Waterloo, 4,125,887.

Cities (\$6,268,383):

Barrie, 133,246; Brampton, 51,498; Brantford, 457,645; Brockville, 164,918; Cornwall, 971,360; Gloucester, 102,961; Guelph, 96,767; Kanata, 84,719; Kingston, 111,766; Niagara Falls, 484,974; North Bay, 948,470; Orillia, 24,154; Ottawa, 246,465; Pembroke, 33,629; Port Colborne, 160,887; Sarnia, 89,001; Sault Ste. Marie, 1,042,301; Scarborough, 87,837; St. Catharines, 451,539; Thunder Bay, 206,213; Toronto, 219,253; Waterloo, 98,780.

Towns (\$2,669,704):

Aurora, 98,202; Caledon, 305,148; Campbellford, 7,239; Cobourg, 346,028; Dundas, 396; Fergus, 28,503; Fort Erie, 260,555; Fort Frances, 177,000; Georgina, 25,655; Grimsby, 589,121; Hanover, 6,219; Iroquois Falls, 19,500; Kenora, 121,558; Kirkland Lake, 4,448; Lindsay, 80,296; Listowel, 12,220; Markham, 116,460; Meaford, 18,851; Newmarket, 48,924; Oakville, 112,950; Paris, 37,538; Parry Sound, 100,514; Port Hope, 100,738; Richmond Hill, 48,105; St. Marys, 1,053; Wingham, 1,430; Accounts under \$105,000—1,053.

Townships (\$2,910,175):

Archipelago, 76,222; Bexley, 1,355; Black River-Matheson, 168,412; Charlottenburgh, 232,823; Collingwood, 14,112; Cornwall, 61,000; Edwardsburgh, 132,058; Emo, 7,701; Faraday, 543,617; Goderich, 150,000; Innisfil, 5,314; King, 67,700; Lobo, 37,756; London, 16,890; Mara, 121,018; McDougall, 122,029; North Shore, 5,787; Osgoode, 42,725; Roxborough, 17,750; South Fredericksburgh, 5,595; St. Edmonds, 169,698; St. Joseph, 23,225; St. Vincent, 715,020; Tiny, 162,016; Val Rita-Harty, 8,616; White River, 1,736.

Villages (\$74,985):

Arthur, 5,274; Cobden, 2,160; Eganville, 6,003; Erin, 15,120; Lucan, 1,428; Omemee, 45,000.

Counties (\$1,236,892):

Essex, 779,499; Lambton, 77,853; Lanark, 273,510; Prince Edward, 106,030.

Public Utilities Commission (\$149,734): Owen Sound, 149,734.

Conservation Authority (\$9,527): Essex Region, 9,527.

Development Area Board (\$7,200): Moosonee, 7,200.

Accounts under \$105,000—3,737,012.

Grants for Municipal Recycling Support (\$14,869,590):

Corporations (\$2,994,078):

Bluewater Recycling Association, 355,868; Centre and South Hastings Waste, 333,045; Niagara Employment Agency Inc., 52,000; North Simcoe Waste Management, 36,590; Northumberland Recycling, 151,606; OMMRI, 865,000; Ontario Northwest Recycling Association, 267,080; Scott's Plains Recycling Inc., 158,664; Muskoka Recycling Association, 238,466; South Simcoe Waste Management, 151,827; Third Sector Recycling, 177,986; Wellington Recycling Group, 205,946.

University (\$37,150): Toronto, 37,150.

Metropolitan and Regional Municipalities (\$2,678,335):

Durham, 420,519; Haldimand-Norfolk, 315,950; Halton, 21,128; Sudbury, 289,395; Toronto, 1,291,568; Waterloo, 339,775.

Cities (\$4,790,254):

Barrie, 167,678; Brampton, 211,153; Brantford, 316,850; Brockville, 110,865; Guelph, 113,201; Kingston, 683,460; London, 633,490; Mississauga, 416,395; North Bay, 323,955; Ottawa, 983,835; Sarnia, 358,776; Sault Ste. Marie, 218,704; St. Catherines, 107,842; Waterloo, 144,050.

Towns (\$967,589):

Aurora, 132,660; Caledon, 145,103; Markham, 431,670; Richmond Hill, 258,156.

Townships (\$283,829):

Archipelago, 46,854; Innisfil, 47,265; King, 24,850; London, 31,792; Lobo, 50,659; Osgoode, 82,409.

Villages (\$57,096):

Lucan, 5,305; Omemee, 51,791.

Counties (\$193,235):

Bruce, 114,879; Kent, 9,586; Lanark, 52,110; Prince Edward, 16,660.

Public Utilities Commission (\$77,684):

Owen Sound, 77,684.

Conservation Authority (\$958,582):

Essex Region, 958,582.

Accounts under \$105,000-1,831,758.

Municipal Reduction/Reuse Grants (\$130,279):

Metropolitan and Regional Municipalities (\$123,730): Haldimand-Norfolk, 2,463; Peel, 15,000; Sudbury, 59,429; Toronto, 46,838.

Towns (\$462):

Campbellford, 424; Wingham, 38.

Township (\$210):

Lobo, 210.

Counties (\$3,856):

Lambton, 1,856; Lanark, 2,000.

Accounts under \$105,000-2,021.

Grant to the Ontario Waste Exchange (\$97,000):

Accounts under \$105,000-97,000.

Grant to the Recycling Council of Ontario, 105,159.

Grants for Industrial 3R's-Reduction, Reuse and Recycling (\$1,056,512):

Hospital Council of Metropolitan Toronto, 146,524; Essex Region Conservation, 4,307; Spider Maple, 134,615; Universities: Toronto, 3,270; Western Ontario, 1,916; Uthane Research, 251,050.

Accounts under \$105,000-514,830.

Grant to the Canadian Waste Material Exchange (\$25,000):

Accounts under \$105,000—25,000.

Grant to the Conservation Council of Ontario (\$21,000):

Accounts under \$105,000-21,000.

Grant to Pollution Probe (\$25,000):

Accounts under \$105,000-25,000.

Household Hazardous Waste Collection Grants (\$545,909):

Corporation (\$42,853):

South Simcoe Waste Management, 42,853.

Regional and District Municipalities (\$119,869):

Haldimand-Norfolk, 29,869; Halton, 35,000; Hamilton-Wentworth, 30,000; Sudbury, 15,000; Toronto, 10,000.

Cities (\$155,576):

Brantford, 15,000; Brockville, 15,000; Cornwall, 15,000; Kingston, 15,000; Niagara Falls, 38,000; North Bay, 15,000; Port Colborne, 12,576; Thunder Bay, 15,000; Windsor, 15,000.

Towns (\$70.578):

Fort Erie, 15,000; Grimsby, 30,000; Lindsay, 10,578; Accounts under \$105,000—15,000.

Townships (\$9,991):

Charlottenburgh, 5,638; Lancaster, 4,353.

County (\$15,000):

Kent, 15,000.

Accounts under \$105,000—132,042.

Grants to Environmental Youth Corps. (\$7,093,982):

Durham, 11,158; Ministries: Agriculture and Food, 211,907; Natural Resources, 6,165,000; Tourism and Recreation, 333,228; Universities: Guelph, 4,645; Waterloo, 11,985; Accounts under \$105,000—356,059.

Grants for Beach Studies (\$361,049):

Municipality of Metropolitan Toronto, 168,304.

Accounts under \$105,000-192,745.

Grant to the Dorset Laboratory Daycare and Learning Centre (\$5,000): Accounts under \$105,000—5,000.

Grants for Excellence in Research Awards (\$8,000):

Accounts under \$105,000-8,000.

Grants to the Ontario Federation of Anglers and Hunters (\$55,000):

Accounts under \$105,000—55,000.

Grants for Environmental Legal Projects (\$40,655):

Accounts under \$105,000-40,655.

Grants to the Harmony Foundation (\$292,358):

University of Waterloo, 9,208; The Regional Municipality of Waterloo, 7,500; The City of Niagara Falls, 12,000; The City of Toronto, 23,000; Accounts under \$105,000—240,650.

Grants to Friends of the Earth (\$25,000):

Accounts under \$105,000-25,000.

Grants to the Ontario Environment Network (\$25,000): Accounts under \$105,000—25,000.

MINISTRY OF THE ENVIRONMENT — Continued

Grants for Environmental and Health Protection Research (\$3,102,371):

Caeal/Aclae Secretariat, 151,000; Universities: Brock, 153,700; Guelph, 575,657; McGill, 151,500; McMaster, 167,823; Toronto, 473,761; Waterloo, 454,228; York, 380,148; Accounts under \$105,000—594,554.

Grants to Universities for Post Doctoral Fellowships (\$92,000): Universities: Trent, 47,000; Waterloo, 45,000.

Grants for Public Environmental Educational Projects and Conferences (\$631,252): Institute for Social Impact, 166,328; Accounts under \$105,000—464,924.

Grants for Development of Applied Environmental Technology (\$2,704,789):

Jasmetech Metal Technologies Inc., 203,259; Prosep Technologies, 109,890; SNC Inc.,

1,500,000; Solarchem, 110,080; University of Waterloo, 112,550; Waste Water

Technology Centre, 300,000; Accounts under \$105,000—369,010.

Grants for Cleansweep (\$1,693,620):

Universities: Guelph, 121,173; Waterloo, 327,477; Western Ontario, 262,005; Accounts under \$105,000—30,000.

Cities: St. Catherines, 10,000.

Accounts under \$105.000-942.965.

Grant to the Canadian Coalition on Acid Rain (\$50,000): Accounts under \$105,000—50,000.

Grants to the Ninety-Nines Operation Skywatch (\$5,000): Accounts under \$105,000—5,000.

Grant to the American Water Works Association (Ontario Section) (\$7,500): Accounts under \$105,000—7,500.

Grant to the Pollution Control Association of Ontario (\$5,000): Accounts under \$105,000—5,000.

Grant to the Ontario Municipal Engineers Association (\$55,000): Accounts under \$105,000—55,000.

Grants for Intervenor Funding (\$413,949):
Nishnawbe-Aski Nation, 155,000; Accounts under \$105,000—258,949.

Less: Recoveries from Other Ministries (\$206,975): Natural Resources, 206,975.

Grants for Coal Tar Site Investigation (\$125,063): London P.U.C., 51,013; Accounts under \$105,000—74,050.

Grants for Pesticides Research (\$395,139):

Universities: Guelph, 132,967; Toronto, 56,500; Waterloo, 13,750; Western Ontario, 32,684; Accounts under \$105,000—159,238.

Grants for Compensation Payments under Part IX, *Environmental Protection Act* (\$93,684): Town of Georgina, 940; Accounts under \$105,000—92,744.

MINISTRY OF THE ENVIRONMENT — Concluded

Grant to the Regional Municipality of Haldimand-Norfolk (\$444,659):

Government Services, 213,711; Haldimand-Norfolk, 200,000; Accounts under \$105,000—30,948.

Grant for the Niagara Escarpment (\$2,500,000): Ontario Heritage Foundation, 2,500,000.

Transfer Payments-Ontario Waste Management Corporation, 14,600,000.

Total Other Payments	 478,094,971

Statutory (\$46,461)

Minister's Salary (\$31,749)

Hon. R. Grier	October 1, 1990 to March 31, 1991	15,875
Hon. J. Bradley	April 1, 1990 to September 30, 1990	15,874

Parliamentary Assistant's Salary (\$14,712)

L. O'Connor October 1, 1990 to March 31, 1991	4,904
M. Churley October 1, 1990 to March 31, 1991	4,904
P. Adams April 1, 1990 to September 30, 1990	4,904

Summary of Expenditure

		d

Salaries and Wages	136,114,856
Employee Benefits	25,887,409
Travelling Expenses	5,130,454
Other Payments	478,094,971

Total Expenditure, Ministry of the Environment\$645,274,151

MINISTRY OF FINANCIAL INSTITUTIONS

Hon. Brian Charlton, Minister Hon. Peter Kormos, Minister Hon. Murray Elston, Minister

DETAILS OF EXPENDITURE

Voted

Salaries and Wages (\$26,043,998)

Temporary Help Services (\$1,334,636):

DGS Personnel, 45,246; Linda Kaye and Assoc. Inc., 121,528; Management Board of Cabinet, 249,468; Manpower Temporary Services, 123,450; Pinstripe Personnel Inc., 342,525; The People Bank, 53,425; Templus, 61,588; Temporarily Yours, 45,668; Accounts under \$42,000—291,738.

Payments to Other Ministries (\$834,751):

Attorney General, 339,898; Consumer and Commercial Relations, 251,981; Housing, 47,520; Industry, Trade and Technology, 82,774; Accounts under \$42,000—112,578.

Less: Recoveries from Other Ministries (\$230,992):

Attorney General, 62,566; Cabinet Office, 63,336; Treasury and Economics, 80,869; Accounts under \$42,000—24,221.

Less: Recoveries from The Motor Vehicle Accident Claim Fund, 1,162,762.

Employee Benefits (\$5,144,387)

Payments for: Canada Pension Plan, 344,758; Group Life Insurance, 41,079; Long Term Income Protection, 189,498; Employer Health Tax, 507,476; Supplementary Health and Hospital Plan, 142,901; Dental Plan, 122,697; Public Service Pension Fund, 1,605,195; Unfunded Liability—Public Service Pension Fund, 631,933; Unemployment Insurance, 483,695.

Other Benefits: Maternity Leave Allowances, 136,480; Attendance Gratuities, 54,360; Severance Pay, 732,937; Voluntary Exit Options, 229,851; Accounts under \$42,000—27,760.

Workers' Compensation Board, 2,259.

Payments to Other Ministries (\$168,850):

Attorney General, 57,358; Accounts under \$42,000—111,492.

Less: Recoveries from Other Ministries (\$67,057):

Accounts under \$42,000-67,057.

Less: Recoveries from The Motor Vehicle Accident Claim Fund, 210,285.

Travelling Expenses (\$539,365)

Hon. P. Kormos, 1,063; W. Lessard, 112; R. Ferraro, 685; R.A. Simpson, 5,943; R.C. Andrews, 9,027;
B. Cass, 8,682; P. Hughes, 8,433; S. Kossuth, 15,924; W.R. Lymburner, 12,974; M. Meagher, 11,156; K. Schmid, 10,932; P. Seguin, 9,117; D. St. Onge, 10,677; L.M. Waite, 9,203; R.J. Wright, 14,504; Accounts under \$8,000—410,933.

Other Payments (\$23,288,097)

Materials, Supplies, etc. (\$22,695,633):

Amanda Graphics, 113,402; Ansco Systems Consultants Inc., 121,584; Babbco Office Services

MINISTRY OF FINANCIAL INSTITUTIONS — Continued

Ltd., 85.181; Bassel, Sullivan and Leake Barristers Solicitors Notaries, 94,064; Bell Canada, 171,089; Bellmore and Moore, 137,247; Benson, Percival, Brown and Walsh Barristers and Solicitors, 83,781; Heenan Blaikie, 63,243; Borden and Elliot Barristers and Solicitors, 281,695; Margaret Brown, 110,343; Canada Post Corp., 60,783; Compugen System, 571,704; Computerland, 103,031; Justin A. Connidis, 91,667; Coopers and Lybrand Chartered Accountants, 191,739; Coopers and Lybrand Consulting Group, 695,204; Deloitte and Touche, 303,694; Delphi Consultative Surveys and Research International Ltd., 68,746; Dory Electric Ltd., 48,519; John J. Drury, 82,734; Dunwoody Ltd., 91,878; Eckler Partner Ltd., 74,878; Entré Computer Centre, 971,617; Ernst and Young, 685,066; Ethnic Ad Inc., 533,323; Julia Fisher, 62,691; Flynn McNeil Raheb and Assoc. Ltd., 92,339; David El Gibson, 90,444; Government Computer Service Centre, 374,665; Grand and Toy Ltd., 48,398; Hale MacEwen and Assoc., 54,024; Hamilton Computer Sales and Rentals, 356,060; Hay Management Consultants Ltd., 66,300; Hayes Printing Services, 61,268; IBM Canada Ltd., 615,482; Informco, 157,529; Eric H. Johnston, 64,600; Kodak Canada Inc., 52,502; Lang Michener Lawrence and Shaw, 88,875; Lawson McGrenere Wesley Jarvis and Rose, 79,929; LGS Group Inc., 82,000; Lockwood, Bellmore and Moore Barristers Solicitors, 245,582; Long Group of Marketing and Communication Companies Inc., 556,854; Martin Lenardon Scrimshaw, 51,459; McCarthy and McCarthy, 86,844; McKeon, Poss, Heather, Halfnight, 85,541; McMillan Binch Barristers and Solicitors, 109,791; Colin McNairn, 111,729; Micromedia Ltd., 45,107; Media Buying Services Ltd., 1,258,768; Willian M. Mercer Ltd., 895,287; Ministries: Attorney General, 1,819,222; Consumer and Commercial Relations, 95,968; Government Services, 2,558,924; Management Board of Cabinet, 106,879; William D. Moull, 58,450; Office Specialty, 52.152; Osler, Hoskin, Harcourt, 127,756; Peat Marwick and Partners, 1.142,986; Price Waterhouse, 141,258; Public Relations Post Inc., 68,108; Reff Inc., 694,703; Registered Insurance Brokers of Ontario, 76,279; Rowcor Cable Services, 56,142; Savin Canada, 72,045; Donald C. Scott, 144,000; Sensyst Inc., 60,557; Sidus Systems Canada Inc., 54,037; Sills, Madorin, Snyder, Carere, Lackenbauer and Hertzberger, 44,898; Simpson Wigle Barristers and Solicitors, 140,330; Synon Inc., 78,875; Sysdoc International Inc., 64,466; Telecom Computer Products, 43,497; Telecommunication Terminal Systems, 118,982; Thorne Ernst and Whinney, 750,000; Tory Tory DesLauriers and Binnington, 43,500; Vancity Enterprises Ltd., 48,102; Walker Ellis and Pezzack, 96,181; R.J. Wright, 134,443, ZR Management Inc., 62.550: Accounts under \$42.000—3.569.754.

Less: Recoveries from The Motor Vehicle Accident Claim Fund, 1,459,691.

Grants, Subsidies, etc. (\$592,464):

Grants to Non-Profit Institutions (\$58,876):

Accounts under \$105,000—58,876.

Grants to Other Government Bodies (\$533,588):

Ontario Share and Deposit Insurance Corporation, 533,588.

Statutory (\$9,808)

Minister's Salary (\$Nil)

Hon. Brian Charlton	March 18, 1991 to March 31, 1991	Nil
	October 1, 1990 to March 17, 1991	Nil
Hon. Murray Elston	April 1, 1990 to September 30, 1990	Nil


Parliamentary Assistant's Salary (\$9,808)

Wayne Lessard October 1, 1	990 to March 31, 1991 4,904	
Rick Ferraro April 1, 1990	to September 30, 1990 4,904	

MINISTRY OF FINANCIAL INSTITUTIONS — Concluded

Summary of Expenditure

Voted Salaries and Wages	26,043,998	
Employee Benefits	5,144,387 539,365	
Travelling Expenses	23,288,097	
Other rayments		
Statutory		55,015,847 9,808
olatotory	-	
Total Expenditure, Ministry of Financial Institutions		\$55,025,655



OFFICE OF FRANCOPHONE AFFAIRS

Hon. Gilles Pouliot, Minister Hon. Charles Beer. Minister

DETAILS OF EXPENDITURE

Voted

Salaries and Wages (\$1,467,163)

Temporary Help Services (\$4,681): Accounts under \$42,000—4,681.

Payments to Other Ministries (\$18,990): Accounts under \$42,000—18,990.

Less: Recoveries from Other Ministries (\$14,161): Accounts under \$42,000—14,161.

Employee Benefits (\$238,795)

Payments for: Public Service Pension Fund, 87,337; Accounts under \$42,000—95,972.

Other Benefits: Accounts under \$42,000—52,816.

Payments to Other Ministries (\$3,346): Accounts under \$42,000—3,346.

Less: Recoveries from Other Ministries (\$676): Accounts under \$42,000—676.

Travelling Expenses (\$46,905)

R. Beauregard, 10,549; Accounts under \$8,000—36,356.

Other Payments (\$2,374,543)

Materials, Supplies, etc. (\$1,384,543):

Compugen Systems Ltd., 45,911; Media Buying Services Ltd., 144,516; Ministry of Attorney General, 109,276; 50 Carlton and Associates, 574,891; Accounts under \$42,000—509,949.

Grants, Subsidies, etc. (\$990,000):

Other (\$990,000):

Accounts under \$105,000—990,000.

Statutory (\$Nil)

Minister's Salary (\$Nil)

	October 1, 1990 to March 31, 1991	Nil
Hon. Charles Beer	April 1, 1990 to September 30, 1990	Nil

Parliamentary Assistant's Salary (\$Nil)

Gilles Bisson October 1, 1990 to March 31, 1991 Nil

OFFICE OF FRANCOPHONE AFFAIRS — Concluded

Summary of Expenditure

			-
- \ /	ot	0	а
v	v	(e	u

otal Expenditure, Office of Francophone Affairs	\$4,127,406
Other Payments	2,374,543
Travelling Expenses	46,905
Employee Benefits	238,795
Salaries and Wages	1,467,163

MINISTRY OF GOVERNMENT SERVICES

Hon. Frances Lankin, Minister Hon. Shirley Coppen, Minister Hon. Chris Ward, Minister

DETAILS OF EXPENDITURE

Voted

Salaries and Wages (\$122,058,022)

Temporary Help Services (\$4,943,640):

Ayteess, 123,996; DGS Group, 78,628; Driving For You, 82,912; Help Unlimited—Division of 64179 Ontario Ltd., 55,916; Linda Kaye and Associates Inc., 96,593; Kelly Services Ltd., 76,931; Management Board of Cabinet, 2,463,435; Office Automation Word Processing Personnel and Consultants, 453,580; P.D. Bureau (England), 59,950; Personnel Inc., 120,269; Quantum Electronics Data Processing Recruiting, 693,627; Quantum Management Services, 67,321; Accounts under \$42,000—570,482.

Employee Benefits (\$25,388,512)

Payments for: Canada Pension Plan, 1,749,395; Group Life Insurance, 249,686; Long Term Income Protection, 1,119,759; Employer Health Tax, 2,394,580; Supplementary Health and Hospital Plan, 1,022,684; Dental Plan, 818,722; Public Service Pension Fund, 7,768,283; Unfunded Liability—Public Service Pension Fund, 2,841,138; Unemployment Insurance, 2,717,108; Accounts under \$42,000—290,052.

Other Benefits: Maternity Leave Allowances, 187,653; Attendance Gratuities, 247,235; Severance Pay, 1,690,315; Death Benefits, 12,211; Voluntary Exit Options, 1,576,152.

Workers' Compensation Board, 716,442.

Payments to Other Ministries ((\$122,405): Accounts under \$42,000—122,405.

Less: Recoveries from Other Ministries (\$135,308): Accounts under \$42,000—135,308.

Travelling Expenses (\$3,222,445)

Hon. C. Ward, 1,715; T. Lupusella, 2,070; D.P. Caplice, 5,854; R. Allard, 9,819; E. Alson, 10,125; B. Bellinger, 10,374; G. Barry-Fowler, 12,454; G.W. Brennan, 8,187; R.J. Brockington, 15,953; D. Campbell, 8,951; W. Campbell, 9,640; C.J. Cannon, 12,723; J.L. Clarke, 29,937; W.D. Cormack, 17,976; R.M. Cruikshank, 8,278; J.C. Disher, 11,665; J. Dwyre, 11,968; M. Dykstra, 9,758; R.R. Faulkner, 12,061; S. File, 10,188; A.J. Fingernagel, 8,448; R. Foster, 13,064; C.A. Gallagher, 10,429; R. Giardetti, 15,040; J. Gisborn, 8,096; W. Gobiski, 9,065; B. Graham, 10,213; T.G. Gray, 25,069; N. Guillemette, 10,940; D. Hibbert, 9,458; V. Hrdlicka, 9,023; J.P. lannone, 12,423; K. Jain, 10,678; S. Jarvis, 35,769; K. Kembel, 11,639; M.M. Krajan, 11,884; H. Kranz, 9,051; M. Krapez, 8,608; R.J. Kwok, 9,821; G. Laivenieks, 14,411; B. Lawrence, 21,244; G. Lohasz, 15,297; W.P. MacNeil, 25,958; J. Mallar, 8,030; J. Martinek, 11,353; D. McChesnie, 17,788; K.E. Milsom, 8,524; S. Morris, 11,538; B.K. Nayyar, 10,584; W.F. Nicholson, 8,785; L. Nigh, 13,749; R.J. Noel, 11,148; J. Randazzo, 10,385; T. Robert, 8,837; S.R. Rowling, 8,208; J. Samson-Gauthier, 15,931; D.L. Sanna, 9,825; R. Skinner, 8,501; W.D. Sparling, 9,491; T.J. Telford, 9,021; C. Westerback, 29,563; S. Zolnierczyk, 8,126; Accounts under \$8,000—2,467,734.

Other Payments (\$540,593,173)

Materials, Supplies, etc. (\$716,973,157):

A.A.F. Canada, 49,736; A.B.S. Painting and Decorating Co., 45,200; A.S.P. Access Floor Inc., 86.855; A-1 General Construction, 82,118; Aalcor Corporation, 125,165; Aarmic Investments Ltd., 106,859; Abelson Siding, 397,190; Abso Blue Prints Ltd., 143,280; AC and I Services Ltd., 143,855; Ace Contracting of Sudbury Ltd., 139,348; Acme Building and Construction Ltd., 15.860.877; Action Air Conditioning and Refrigeration Inc., 97,501; Active Building Maintenance Ltd., 230,473; Adco Elevator Service Ltd., 61,259; Addiscott Investments Ltd., 234,295; Adler Moving Systems, 170,645; Advance Construction Industries Ltd., 69,027; Advocate Placement, 104,874; W. Agrue, J.F. O'Brien, P.J. Wright, D.E. Deduke, 330,661; Ainsworth Construction Inc., 133,885; Ainsworth Electric Co. Ltd., 45,885; Aird and Berlis, 111,432; Aknor Construction Co. Ltd., 70,798; Al-Jen Construction Ltd., 712,852; Al's Natural Gas and Heating Systems Ltd., 235,640; Joseph Albanese Ltd., 132,234; Aldgate Construction (1988), 364,502; Algoma Central Properties Inc., 244,823; Algoma Telephone Systems, 125,318; All-North Plumbing and Heating Co. Ltd., 76,461; Allaire Electrical and Mechanical, 65,419; Allard Construction of Ontario Ltd., 427,625; Allward and Gouinlock Inc., 63,596; Alma Hurst Holdings Ltd., c/o Effort Trust Company, 210,277; Alpine Janitorial, 86,846; Altoba Development Ltd., 261,325; Altone Investment Limited, 127,389; Richard Altvater and Sons Ltd., 168,877; Aluminium Home Improvements, 63,233; Alwind Industries Ltd., 52,625; Amberland Electric Inc., 75,261; Amdahl Ltd., 1,719,420; AMJ Campbell Van Lines, 103,660; Ancaster Agricultural Society, 44,450; Angus Reid Associates Inc., 62,000; Annmor Building Maintenance Inc., 877,517; Ansco Systems Consultants Inc., 185,541; Anson Limited Partnership, 117,712; Antares Electronics Inc., 220,353; Anthes Universal Limited, 459,636; Antrim Mechanical Ltd., 128,086; Aon Inc., 369,266; Apex Investigation and Security Inc., 58,046; Apple Computer Inc., 46,229; APV Canada Inc., 57,580; Archcon Construction, 101,351; Arctic General Contractors, 43,215; Archy Greco Paving Limited, 312,437; Arnott Building Systems, 218,501; Art Magin Carpentry, 42,116; Arthur Erickson Reginald Nalezty Architects Limited, 164,783; Artistic Stationery Co. Ltd., 82,286; Asco Construction Ltd., 166,601; Garth Aselford Ltd. and J. Walton Martin Ltd., 47,430; Asgo Management Limited, 230,227; Ashburnham Holdings Ltd., 48,654; Aston-Tate Corp., 172,011; Associated Planning, 74,947; Ateliers Roofing, 265,663; Atlantic Packaging Co., 148,882; Atlantis Real Estate, 72,943; Atlantis-Bowgada Holdings Ltd., 350,091; Atlas Engineering and Machine Co., 111,391; Atlas Janitorial Services Co. Ltd., 59,679; Atomic Energy of Canada Ltd. Research Co., Head Office, 234,314; Howard Avery, 75,183; Avery Label Systems Inc., 130,123; Avila Investments Ltd., 162,234; Axion Development Corporation Ltd., 485,006;

B and B General Contractors, 46,056; B and B Painting, 370,013; B and B Projects Ltd., 322,344; B and G Realty, 90,611; B and H Paper Products Inc., 421,710; B and W Bingley Steel Works, A Div. of 140952 Canada Inc., 278,184; Babbco Office Services Ltd., 163,783; Ayube and Mavis Bacchus, 185,000; Bach-McDougall Engineers and Contractors Ltd., 64,608; Bach-McDougall Ltd., 569,560; Bacon Engineering Ltd., 201,960; Badenhurst Properties Ltd., 102,930; W.E. Bailey, 97,185; Baird Sampson Architects, 51,228; Baka Communications Inc., 52,920; Balaji Apartments Ltd., 269,118; Vincent Balssamo and Della Pellarin, 141,733; Ken Bangma Construction Co. Ltd., 122,921; J.T. Bangs Construction Ltd., 120,331; Bank of Montreal Leasing, 396,634; Bar Ron Heating and Air, 189,539; Barber-Colman of Canada Ltd., 557,316; Barber-Ellis Fine Papers, 69,406; Bardis Enterprises Ltd., 90,458; Barne Builders, 348,327; J.D. Barnes Ltd., 123,077; Barnes Security Services Ltd., 59,822; Baron Looseleaf and Office Products, 99,078; Barrydowne Investments Ltd., 58,620; Barwan General Contracting, 137,454; Bay City Contractors, 69,040; Bay Holdings, c/o Regent Property Management Ltd., 49.658; Bay Street Atria Ltd., 4.886.598; Bay Walsh Ltd., 42.318; Baycor Development and Associates, 62,112; Bayfield-Equitable Management Ltd., Re: 90 Eglinton Ltd. Partnership, 733,645; Beagle Construction Inc., 56,331; Bearss Grounds Maintenance, 99,329; Belair Restoration (Ontario) Inc., 43,054; Gerald P. Belanger Architect, 78,123; G.R. Belanger Enterprises Ltd., 1,382,153; Jean-Pierre Belanger, 163,275; Bell Canada, 44,078,391; Bell Cellular, 515,688; Bell Information Systems, 585,389; Belle Bridge

Developments Ltd., Century Place, 129,022; Belleville Plaza, 126,734; Belmont Property Management, 3,324,134; Belmar Construction Ltd., 255,017; Benchmark Construction (524409 Ontario Ltd.), 90,260; Bennett and Wright Ltd., 273,480; Bentorswell Construction, 201,176; Berol Canada Inc., 201,805; Bertram Bros. Construction Ltd., 539,169; Best Cleaning, 87,363; Best Controls Services Co., 53,331; Best Universal Locks Ltd., 130,979; Beta Associates Inc., 69,253; Beta-Tronic Industrial, 129,867; Better and Brighter Cleaning Services Inc., 118,068; Bic Inc., 70,106; Big 'H' Construction Inc., 542,299; Biggs and Narciso Construction Services Inc., 495,462; Jack Bird Plumbing and Heating, 188,224; Black and McDonald Limited, 318,645; Blastco Corp., 155,319; Bluewater Industrial and Commercial Roofing Ltd., 204,457; Boire and Verch Construction Ltd., 516,533; Lino and Sylvana Bonucchi, 48,150; Boole and Babbage Inc., 70,745; Borins and Associates Property Management Ltd., 223,430; Borisko Brothers Inc., 120,839; Borough of Etobicoke, 540,594; Bowgada Holdings Limited, c/o Atlantis Real Estate Corp., 2,097,460; Boyd Group of Companies, 112,710; Bradsil Ltd., 2,679,328; Braunstein Construction Inc., 293,737; Britnor Construction Ltd., 232,924; Broadworth Construction, 262,675; Bronnenco Ltd., 733,823; Edward and Jasna Brooks, 151,931; Brotherton's Communications Ltd., 44,686; Brown and Collett Ltd., 654,817; Brown and Huston Ltd., 170,943; Brown's General Contracting, 63,117; George Brown Plumbing and Heating Ltd., 325,782; Browning-Ferris Industries, 94,262; Bryant Engineering Inc., 211,648; Builtron Ltd., 428,408; Bumsteads Electric Plumbing and Heating Ltd., 331,351; Bur-Met Contracting Ltd., 48,383; Burns International Security, 297,740; Business Systems Improvements, 141,343; R. Byford Construction, 79,474;

C.C.F. Property Management, Division of Transactive Realty Inc., 236,606; C.E.R. Home Renovators, 200,304; C.I.L. Inc., 94,649; C.T.G. Inc., 54,431; Cadillac Fairview Corp., 11,297,005; Callegari Construction Ltd., 151,953; Camanor Holdings Ltd., 318,335; Cambrian Alliance Protection Services, 73,369; Cambridge Leaseholds Ltd. and The Canada Life Assurance Co., 125,396; Campeau Canada, 141,500; Campeau Corporation, 465,152; Camphor Holdings Ltd. Re: 713114 Ont. Ltd., 936,674; Camrost Property Management Inc., 411,868; Camston Toronto Ltd., 102,702; Canada Hydrant Service Ltd., 79,841; Canada Post Corporation, 19,136,690; Canada Square Management Ltd., 4,404,099; Canada Trust Co., 7,137,725; Canada's Capital Building Services Ltd., 216,599; Canada Building Restoration, 57,560; Canadian Corps of Commissionaires, 411,786; Canadian Engineering Contracting Ltd., 417,454; Canadian Escalator and Elevator Service Co. Ltd., 79,261; Canadian Exhaust Maintenance, 183,766; Canadian Industrial Specialities Ontario Ltd., 44,815; Canadian Pacific, 6,817,394; Canadian Premier Property Investments, 890,715; Canadian Protection Services Ltd., 351,099; Canadian Scissors and Cutlery, 85,575; Canadian Tech. Air Systems, 323,619; Canadian Technical Tape Ltd., 55,658; Cancam Co-Ownership, 93,091; Candle Corporation, 45,952; Candrel Ltd., 986,958; Canpark Services Ltd., 2,732,135; Cantel Inc., 369,889; Capital Court Development Inc., 74,905; Car Park Management Services Ltd., 245,150; Carfer Investments Ltd., 67,639; Carlton Tower Ltd., 105,356; Carpet City Kemptville Ltd., 88,322; Carrier Canada Limited, 741,136; Cartareal Corporation N. V., 981,052; D.R.G. Casson, 52,860; Glenn Carter and Son Electrical, 93,885; Castlerigg Investment Ltd., 94,158; Catherine Holdings Ltd. and Legoyeau Holdings Ltd., 117,088; Cayuga Materials and Construction Ltd., 416,458; Cencourse Project Inc., 54,406; Centra Gas Ontario Inc., 337,837; Central Hospital Foundation, 60,198; Central Janitorial Services Inc., 43,875; Champlain-Thickson Centre Corp., 619,917; Chas Contracting, 302,865; Cherrigold Ltd., 312,980; Chickadee Investments Ltd., 135,766; CIBC Development Corp., 601,158; CIBC Leasing Limited, 259,693; Antonio Ciccone Enterprises Inc., 89,090; Cimech General Contractors, 334,010; Cities Heating Co. Ltd., 158,615; Citipark, 275,775; Citipol Security Services Inc., 747,429; City Centre Complex (Welland) Inc., 67,824; City Centre Development Corp., 505,148; City Centre Management Inc., 253,184; City Cleaning Service, 491,885; Cities: Brantford, 281,367; Cambridge, 85,289; Cornwall, 93,313; Hamilton, 336,182; Gloucester, 78,498; Guelph, 1,743,597; Kingston, 82,662; Kitchener, 68,346; Mississauga, 2,382,380; Nanticoke, 259,120; Nepean, 44,852; Niagara Falls, 89,068; North Bay, 81,118; Stratford, 130,533; North York, 179,291; Oshawa, 590,291; Peterborough, 404,907; St. Thomas, 332,139; Sault Ste. Marie, 183,856; Scarborough, 249,084; Stoney Creek, 246,984; Sudbury, 124,556; Thunder Bay, 871,611; Toronto, 860,989; Welland,

183,755; Windsor, 277,644; Claridge Executive Centre, 102,144; Howard S. Clark General Construction, 73,229; John Clark Building Enterprises Ltd., 1,905,661; Clark Maintenance, 43.246; Fraser Clarke Photography, 49.622; Clark-West Drive Business Centre, 42.320; Clayborn Contracting Group Inc., 97,835; Cliffside Utility Contractors, 149,572; Clipper Construction Ltd., 206,203; Cloke Construction Ltd., 78,952; Clow-Darling Ltd., 155,503; Cooperators General Insurance Co., 220,579; Co-ordination Plus Inc., 94,150; Cochrane Plumbing and Heating, 42,410; Cochrane Temiskaming Resource, 92,663; Cochren Bros. Ltd., 324,783; Code Properties Ltd., 192,262; Cognos Incorporated, 221,036; Cole Business Furnitures, 259,804; Len Cole Ltd., 48,955; Cole, Sherman and Assoc., 272,018; Dale Coleman Construction Ltd., 52,025; W.A. Coleman Metal Products Ltd., 91,306; College Park, 12,529,404; College of Physicians and Surgeons, 659,834; Colonnade Development Incorporated, 198,720; Comarc Architects Limited, 147,099; Command Construction, 110,691; Commercial Builders, 293,227; Commercial Property and Investments Ltd., 301,782; Maria Commisso Cleaning, 47,176; Compu-Redi, 1,533,878; Compugen, 119,270; Computer Associates Canada Ltd., 114,135; Computer Room Service Corp., 152,553; Computercorp H.Q. Service, 192,308; Computerland, 53,391; Compuware Corporation, 44,452; Comro Developments, 374,895; Comshare, 230,343; Comstock Canada, 116,819; Concorde French Communications, 43,076; Concorde Maintenance Ltd., 142,522; Consortium Group Ltd., 533,601; Consumers Gas Co., 2,310,866; Frank J. Cook, 46,458; Cooksville Interiors, 364,974; Cooling Tower Maintenance Inc., 121,557; Coopers and Lybrand, 105,822; Copper Richmond Construction, 53,071; Copy Pro, 63,790; Cornerstone Construction, 147,020; Cornwall Professional Centre Ltd., 75,175; C.A. Coulter Waste Disposal Ltd., 47,430; Counties: Bruce, 453,972; Dufferin, 1,322,381; Frontenac, 250,287; Grey, 209,563; Hastings, 205,838; Huron, 235,980; Kent, 196,279; Leeds and Grenville, 185,398; Lennox and Addington, 170,238; Middlesex, 91,345; Northumberland, 157,716; Oxford, 303,935; Perth. 164,728; Peterborough, 200,452; Prescott and Russell, 196,592; Stormont, Dundas and Glengarry, 151,343; Wellington, 455,179; Court House Block Inc., 403,505; Corporate Events Management Inc., 98.613; Corporate National Construction Ltd., 2.274.632; Corporation Square Management Inc., 132,784; Corporation Square Realty Ltd., 66,745; Corvid Limited, 52,935; Cosburn Patterson Waldman Ltd., 43,922; Cottingham Place Properties Inc., 171,418; Cougar Electric Ltd., 129,876; Counsel Management Inc. In Trust, 92,481; Counsel Property Corporation, 680,587; Country Lane Builders (1981) Inc., 46,759; Covertite Eastern Ltd., 77,670; Cowan Quality Buildings, 65,683; CP Express and Transport, 214,288; CP Roofing and Sheet Metal of Ottawa Ltd., 80,978; Critchley Delean Trussler and Evans Arches, 46,650; Crown Security Services, 230,884; Crowntek Business Centres Inc., 974,225; Croydon Furniture Systems Inc., 73,796; F.L. Cullen Plumbing, 179,031; Culligan Water Conditioning, 90.707; Culliton Brothers Ltd., 198.994; Cupido Construction Ltd., 398,197; Cyanne Construction Inc., 100,964;

D and D Building Ltd., 81,733; D and G General Contractors, 141,260; D.K. Young Construction, 308,928; D M and M Realty Ltd. and 3M Construction Ltd., 82,297; Dacon Corporation Ltd., 74,647; Daily Commercial News Ltd., 90,495; Dalacoustic Contractors Ltd., 89,015; Dale and Co. Ltd., 139,964; Dale Intermediaries Ltd., 172,705; Mario Dalla Bona Construction, 235,876; Danhart Mechanical Contractors, 96,839; Danhart Sheet Metal and Contractors Ltd., 219,560; Dareff Developments Ltd., 927,825; Darling Court Development Inc., 312,639; Dartec Ltd. and Intertechnology Inc., 370,039; Data Integrity Inc., 625,572; Datafile Wrightline, 93,413; Davidson Furniture Specialties, 45,142; Owen R. Davis and Co. Ltd. and Danske, 110,330; Davlaur Holdings Ltd., 242,229; Dawning Cleaning Service, 59,778; DCR Realty Investments Ltd., 99,568; Decima Research Limited, 49,500; Deeb-Wallans Corporation, 441,573; Del Office Products, 307,704; Delcan Corporation, 70,592; Dellaire's General Contracting, 66,307; Delmar Contracting Ltd., 1,159,352; Delta Trust Ltd., 138,679; Pierre-Yves Demers, 92,057; Denvin Contracting Co., 94,033; Dependable Maintenance, 105,600; Derry Business Centre Inc., 421,468; Designed Roofing Inc., 105,061; Despina Liappas, Peter Liappas, 49,875; Devere Holdings Ltd., 377,277; Ernest J. Devine, 51,759; Devlan Construction Ltd., 442,552; Dewit and Castellan Architects, 87,732; John Deyell Ltd., 52,940; DFC Mechanical Contractors Ltd., 102,636; Harjit Dhatt, 190,693; Dibblee Construction Ltd., 65,898; Joe Dicarmine, 112,892; John Dick, 72,020; Digital Equipment of Canada, 977,781; M.M. Dillon

Ltd., 45,903; Dilog Computer Products (Canada), 351,715; Dirt Busters Carpet Cleaning and Janitorial Services, 169,388; Dixon Ticonderoga Company, 64,145; DMR Group Inc., 123,274; Dodge Developments Ltd., 78,874; John E. Dodge Holdings Ltd., 109,528; Dominion Blueline Inc., 107,941; Dominion Soil Investigation, 118,969; Dominion Tape of Canada Ltd., 85,926; Doncliffe Construction Ltd., 101,681; Donnelly Electric, 46,864; Donson Sarnia Ltd., 111,459; Donway Holdings Limited in Trust, 233,123; Door Services Unlimited Co., 62,949; John Dorris Architect, 52,185; Dory Electric Ltd., 55,660; Double 'MM', 135,073; Douro Roofing and Sheet Metal Contractors Ltd., 106,050; Dover Corporation (Canada) Ltd., Turnbull Elevator Division, 551,693; Dover Mechanical, 69,016; Downtown Plumbing and Heating, 48,281; Dreadnaught Design, 54,004; Drexler Construction Ltd., 2,058,251; Drivers Jonas (Canada) Ltd., Re: Phoenix Assurance Co. Ltd., 366,997; Drivers Jonas (Canada) Ltd., Re: Yonge Wellington Property, 54,000; Drivers Jonas/111 Avenue Road Property, 212,994; Dr. McCormick Electric Ltd., 42,667; Dry-Ac Ltd., 213,641; Victor Dubois, 49,004; Dufferin Cartage and Warehousing, 61,079; Dufferin Construction Company, 404,381; Dun and Bradstreet Software, 1,603,636; Dundas/Edward Centre Inc., 3,083,522; Dundee Restorations, 162,020; Dunken Builders, 156,630; Duracell Canada Inc., 45,427; Dyche MacDonald Day Inc., 56,231; Dynamic Data Ltd., Computer Systems, 1,392,740; Dynasty Computers and Supplies, 73,199;

- E.B. Loose Leaf Inc., 69,845; E.G.M. Cape and Company Ltd., 931,883; E.M. Electrical Services Ltd., 225,262; East Hill Construction, 58,384; John and Kathleen Easton, 306,008; T. Eaton Co. Ltd., 81,891; Eddy's Heating, 136,672; Edelbrock Bros. Limited, 46,512; Edifax Development Co. Ltd., 370,811; Edwards, A Unit of General Signal, 320,892; Edwards, 48,339; Edwards Kirsh Inc., 87,563; Eldomar Investments Ltd., 589,106; Eldon Industries of Canada Inc., 489,380; Electrical Maintenance, 42,462; Elia Investments (Hamilton) Ltd., 45,630; Ellis-Don Limited, 36,904,549; Elstrong Management Ltd., 50,833; Elvi Fielding, 51,606; Empire Electric Ltd., 45,268; Empire Paving Ltd., 42,980; Ensign Security Services Ltd., 62,551; Enterprise Property Group, Re: Kachin Property Limited, 133,620; Enterprise Property Group, 1,391,690; Enterprise Property Group Ltd., 57,674; Entire Reproductions, 70,794; Entré Computer Centre, 259,066; John Entwistle Construction, 110,830; Environics Research Group Ltd., 188,896; Environmental Design Co., 46,870; Equity Management, 389,441; Ericsson Communications Inc., 67,971; G.E. Ericsson Communications Inc., 306,520; Erika Cleaning Service Co. Ltd., 94,649; Erin Dodge Chrysler Ltd., 63,513; Erno Manufacturing Co. Limited, 78,281; Ernst and Young, 271,698; Erskine Building Corporation, 144,705; Esandar Industrial Development, 50,690; Esselte Pendaflex Canada, 766,650; Esso Petroleum Canada, 110,907; Everest Computer System Inc., 126,070; Evron Computer Systems Corp., 44,719; Executive Court Building, 71,965; Exeter Masonic Hall, 42,458; Exeter Roofing and Sheet Metal Co. Ltd., 61,358;
- F. Girard General Construction, 52,631; F.J. Reinders and Associates, 73,926; Faberastell Canada Inc., 116,707; Fairlie Investments Corp., 87,568; Fairview Building Services, 54,460; Falom Incorporated, 116,888; Family and Children's Services of Renfrew County, 66,731; Fan Dynamics Ltd., 77,531; Leonard J. Farr, 56,592; Farrow Construction Co. Ltd., 134,478; Federated Construction Ltd., 161,540; FEL Consultants Limited, 80,218; Fenar Group Limited, Consulting Engineers, 52,020; Ferdom Construction, 177,830; J.R. Ferguson Electric, 44,911; Field Aviation East Ltd., 125,358; Fin-Par Enterprises Inc., 294,496; Financial Systems Implementations Inc., 179,362; Finspan Construction Ltd., 3,465,492; Firm Associates, Consulting Engineering, 202,127; First Base Computer, 120,899; First Choice Building Maintenance, 54,237; First Phase Civic Square Ltd., 86,360; Fisher and Glaister Architects, 403,226; Fleming and Smith Ltd., in Trust (Queen Centre Group), 333,902; Fletcher-Davis Inc., 92,962; Formost Data Products Inc., 55,824; Fort Frances and District Assoc. for the Mentally Retarded, 55,979; Foster Plumbing and Heating, 43,401; Four Seasons Landscaping, 64,337; Fourth Phase Civic Square Ltd., 229,363; Freeman Contract Furnishings, 43,784; Bert French and Son Ltd., 1,009,765; Frid Construction Company Ltd., 268,375; Carmen Fruci Equipment Leasing, 48,005; Future-Tec, Electrical Contractors Inc., 180,657;

- G.H. Communications Ontario Ltd., 61,915; Gagro Construction, 61,297; Gal Power Systems Inc.. 82,482; Gallagher's Data Supplies, 107,326; Gallea General Contracting, 50,063; Nicolo Gallo, 42,800; Erk Ganos and Nick Kladis, 77,040; Garden State Holdings Ltd., 180,790; Garritano Bros. Ltd., 94,129; Garvey Construction Ltd., 525,394; Dante Gasparotto, 113,580; GB Catering Service Limited, 68,532; GC Data Inc., 232,613; General Appraisal Corporation, 58,700; General Leaseholds Ltd., 2,506,207; Geo-Logic Inc., 69,535; Georgian Heavy Equipment, 42.760; Gerr Construction Ltd., 105.868; Giffels Associates Ltd., 347.019; Gillette Canada Inc., 101,438; Vincent Gil and Irving Porem, Re: 542986 Ontario Ltd., 99.280; GJW Graphic Services Ltd., 74,981; Gerald Gladstone, 42,660; Glazier Electric, 125,029; Glebe Electric, 64,267; Glenview Corporation, 74,336; Global Upholstery Company Ltd., 955,616; Globe Realty Management Ltd., 84,586; Glover Hill Inc., 606,385; Gobram Developments Ltd., 68,879; Peter L.E. Goering, 52,166; Goetz Properties (Guelph) Ltd., 52,885; Gogama Local Services Board Water District, 105,750; Golden Gate Holdings, 269,400; Golder Associates (Eastern Canada) Ltd., 42,084; Harry and Rita Goldstein, 2,677,371; Golfside Construction, 350,144; Goodman and Carr, 67,704; Gore Landscaping Enterprises, 58,350; Cecil H. Graff, 715,669; C.W. Graham Construction Ltd., 314,010; Grand and Toy Limited, 81,697; Grand Oak Homes (Aurora) Ltd., 681,278; Grand River Conservation Authority, 48,050; Grant Development Corporation, 428,935; P.A. Grant Electric, 70,360; Grawberg Roofing, 42,507; Green Forest Investments Ltd., 89,801; Green Valley Septic Service, 81,630; Greenside Construction Management Ltd., 928,524; Greenspoon Bros, Ltd., 66,017; Greer Galloway and Associates Limited, 42,144; Greer Galloway Architects, 56,178; Grey Friars Developments Ltd., 2,844,411; Grey Friars Property Management Inc., 360,927; H. Griffiths Co. Ltd., 110,994; Gugula Smedley Mezzomo, 1,064,878; Guild Communication Systems, 133,023; Guillot Builders Ltd., 50,898;
- H. and M. Cherney Realty, 56,793; H. and R. Developments, 8,775,197; H. and R. Properties Ltd., 174,139; H.H. Angus and Association Ltd., 77,408; H.I.R.A. Ltd., 321,982; H.N. Construction Ltd., 2,421,784; Hallmark Hotels Ltd., 238,129; Robert Halsall and Associates, 74,000; Hamilton Computer Sales and Rentals, 121,610; Hamilton Rentals, 73,965; Hammerson Mississauga Inc., 2,135,294; Thomas N. Hammond and Associates, 619,837; Hannivan Homes Ltd., 52,262; Hanscomb Consultants Inc., 217,835; Harbourfront Corporation, 447,333; Harbourtown Systems Ltd., 168,292; Harjo Management Services Canada Ltd., 84,099; G.W. Harkness Contracting Ltd., 59,563; Harlequin Enterprises Ltd., 6,650,000; Harnox Holdings Ltd., 190,154; Hay Management Consultants Ltd., 67,500; Hearn Plumbing and Heating, 55,291; Heddington Holdings Ltd., 58,974; Hembruff and Dambrowitz Ltd., 354,153; Heritage Security Systems, 50,625; Hermiston Properties Ltd., 341,420; Herold Supply, 56,187; Hewlett Packard (Canada) Ltd., 55,840; Hi-Tec Security and Investigations, 59,636; Hidden Lanes Development Inc., 58,903; Hillcrest Construction, 103,053; E.P. Hilliard Consultants, 60,850; Hilre Investments Limited, 48,547; Hitachi Data Systems, 5,520,546; John Hobbs Architect and Planner, 99,670; Hogg Excavating and Construction Ltd., 64,005; Honeywell Limited, 1,600,219; Horizon Construction, 118,294; Houser Henry Loudon and Syron, Barristers and Solicitors, 95,171; C.D. Howe Central Ltd., 76,901; Human Resources Systems Consultants, 55,600; Humber Mechanical Services, 67,100; Hurdon Construction Co. Ltd., 45,115; Hutchinson Smiley Ltd., 217,889; Hydro: Aurora, 150,085; Brampton, 335,051; Chatham, 72,112; Etobicoke, 1,315,145; Borough of East York, 686,929; Gloucester, 108,021; Guelph, 101,262; Hamilton, 138,569; Kemptville, 169,065; Kitchener-Wilmot, 562,127; Lindsay, 68,381; Milton, 111,950; Mississauga, 49,296; Newmarket, 157,594; North Bay, 432,250; North York, 1,988,668; Ontario, 5,758,681; Ottawa, 341,231; Pembroke, 70,264; St. Catharines, 108,072; Sarnia, 101,541; Sudbury, 823,285; Thunder Bay, 513,559; Toronto, 7,571,860; Whitby, 73,404; Hyndman Contracting, 50,606;
- I.C.G. Liquid Gas Ltd., 63,255; I.C.G. Utilities (Ontario) Ltd., 986,887; I.C.I. Canada Inc., 172,972;
 I.D. Development, 52,343; I.P.C.F. Properties Inc., 143,100; I.T.S. Tabbing Sales Ltd., 156,502; Imbank Realty Co. Ltd., 598,480; Industrial Electric, 287,984; Industrial Roofing and Siding, 122,586; Infobuild Inc., 60,047; Innova Envelope, 487,535; Insulcana Contracting Ltd., 97,395; Integral Systems Inc., 4,571,697; Integrated Protection Inc., 109,799; Integrity Systems Inc., 46,375; Inter All Ltd., 220,288; Inter-City Papers Ltd., 1,879,900; Interior Design

Group, 1,492,314; IBM Canada Ltd., 11,745,018; International Business Forms C., 203,834; International Media Analysis, 353,020; Irvcon Limited, 62,193; Ivanhoe Inc., 216,408;

- J. and D. Systems Inc., 182,948; J. and J. Contracting Ltd., 264,540; J.D. Looseleaf Advertising, 93,090; J.D.S. Investments Limited, 1,023,934; J.G. Cleaning Ltd., 47,262; J.G. Landscaping and Snow Removal, 73,934; J.G. Transportation, 543,919; J.J.K. and S.G.O. Limited, 44,518; J.N. Construction Ltd., 266,569; J.S. Electric Ltd., 73,534; J.S.M. Corporation (Ontario) Ltd., 506,830; J. Provost Contracting Ltd., 49,831; J.P.C. Wrecking Ltd., 408,853; Janitorial Development, 215,107; Jasims Construction Ltd., 43,000; Harry Jaspers Ltd., 131,017; Jaypark Properties Inc., 73,375; JDS (Sudbury) Limited and Canapen (Sudbury) Limited, 158,580; Jen-Pet Developments Ltd., 96,334; Kenneth E. Jenkins, 48,174; Jesco Inc., 1,617,473; Jesuit Fathers of Upper Canada, Holdings Corporation, 263,898; JK Technical Services, 46,961; JLR Construction Enterprises, 79,796; Johanns Graphics Ltd., 135,802; H. Craig Johnson, 54,000; Johnson Controls Ltd., 2,710,717; Roy Edward Johnson, 117,812; Johnston Equipment, 677,472; Tom Jones and Sons Ltd., 378,880; Tom Jones Construction Inc., 15,605,890; Frank Jonkman and Sons Ltd., 115,002; Jordan Construction Management Ltd., 1.085,089;
- K. and K. Janitorial Services, 44,000; K. and Son Maintenance Co. Inc., 166,730; K.C. Nelson Holdings Ltd., 177,452; K-Tek Electro-Services Ltd., 76,013; Kara Consultants Inc. Engineers and Contractors, 508,575; Karena Contracting Company, 268,430; Kavski Engineering Ltd., 45,518; Kawartha Construction Co. Ltd., 51,787; Kayenell Enterprises Inc., 104,657; Keefe Bros. Carpet Ltd., 664,636; Keen Landscaping and Maintenance, 72,717; Keith's Plumbing and Heating Inc., 51,712; Kemp Bay Development Ltd., 140,912; Kemp Holdings Ltd., 86,273; James Kemp Construction Ltd., 822,542; A. Kenagy-Heating and Ventilation, 43,371; Kenora Cellular, 52,271; Kenora Municipal Telephone System, 80,149; Kenora Roofing and Supply Ltd., 53,428; Kerr-Progress Printing Ltd., 45,222; Kershaw Travers Gillespie Architect, 73,750; Key-Tech Data Services Ltd., 191,570; W.R. Key Ltd., 64,938; Kilmarnock Enterprise, 54,525; Harvy King Electric, 63,075; Kirkland Partnership Inc., 90,014; Kleinfeld Mychajlowycz Architects, 178,003; Kleinfeldt Consultants Ltd., 159,093; Konvey Development Corp., 235,004; Hyman and Rose Kopytowski, 43,777; Kroma Management Ltd., Re: De-Ba Investment Kanada Ltd., 85,355; Krow Development Incorporated, 93,502; Krugarand Corporation, 234,199; P. Krytiuk and Assoc. Limited, 48,833; Walter Kuch and John K. Stephenson Architects, 110,366; Kudlak-Baird Ltd., 1,119,058;
- L.D.I. Computers Ltd., 86,367; L.M.D. Contracting, 84,117; Lacelle Renovation Centre, 102,693; Merle and Stephanie La Forme, 59,586; Laing Property Corporation, 109,094; Lake Vernon Realty Ltd., 66,244; Lakehead Aluminum, 58,489; Lakehead Roofing and Sheet Metal Co., 66,916; Arthur and Doris Lalonde and Bob and Lisa Allen, 42,119; Lalonde Real Estate Ltd., 83,938; Lancaster Business Forms Can. Ltd., 87,049; Lancaster Business Park Partnership, 58,487; Landis and Gyr Powers Ltd., 188,188; Landnorth, 100,465; Lansard Bros. Roofing Ltd., 62,730; Lavis Agriculture, 68,025; Law Society of Upper Canada, 86,113; Leasametric Inc., 122,335; Lee Mar Developments Ltd., 99,702; Legent, 147,865; Lehndorff Property Management Ltd., Re: Corporate Properties Ltd., 138,925; Lehndorff Property Management, 1,762,467; Lenvick Investments Ltd., 72,963; Les Renovations Daniel, 51,065; Leslie and Palmer Co. Ltd., 112,254; Lessor Limited, 100,488; Lettershop Company Inc., 44,401; Lew's Generator Services, 59,526; W.K. Lim Architect Inc., 45,644; Lindstrom and Nilson Ltd., 169,677; Linmac Inc., 101,380; Linmar Investments Corp. Ltd., 255,779; Liquor Control Board of Ontario, 55,500; Loaring Group Ltd., 791,591; Loblaws Inc., 88,031; Brian Logan, 48,605; Lombardo Janitorial Maintenance, 97,000; London Life Insurance Co., 108,479; Lorne Investments (Sudbury) Ltd., 43,944; Lounsbury Management Service in Trust, 43,570; Lucliff Company, 2,567,386; Lura Group, 307,790; Lyndon Security Guard Service Inc., 55,772;
- M. and M. Carpet, 239,328; M.D.R. Design Consultants, 49,115; M.J.M. Enterprises (500) Inc., 48,273; M.N.T. Builders Ltd., 2,086,631; M.R.B. Construction, 60,870; Macanric Limited, 184,842; Douglas MacDonald Development Corporation, 283,594; Gordon A. MacEachern, 93,331; MacKinnon Courier Service, 189,857; Macton Electrical Construction, 476,115;

Macway Construction (Kingston), 52,071; Mady Development Corporation, Re: Monopoly Properties Ltd., 60,090; Magnum Elevator Co. Ltd., 76,200; Edward Makauskas Architect Inc., 248.853; Mallette-Goring and Assoc. Ltd., 306.532; Malvern Consultants, 269.066; Manninger Management Inc., 136,884; Manpower Temporary Services, 94,448; Manufacturer Finance Programs Ltd., 572,715; Maple Engineering and Construction Canada Ltd., 155,410; Maplegrove Building Specialties Ltd., 185,718; Maracle Press Ltd., 153,488; Marathon Realty Co. Ltd., 2,683,901; Markborough Properties Inc., 95,699; Markham General Maintenance, 2,306,255; Marksall Signs Ltd., 97,047; Marlow Engineering Co. Ltd., 252,981; Maron Land Development Inc., 728,428; Marowen Realty Ltd., 124,202; Ron Marsh, 57,214; Marshall, Macklin, Monaghan Ltd., 373.140; C.L. Martin and Co. Limited, 112.000; V.K. Mason Construction Ltd., 1,600,475; Massicotte Bros. Construction Ltd., 146,714; Master Roofing Ltd., 44,888; Matthews Contracting Inc., 10,114,556; Maunder and Britnell Engineering Ltd., 72,225; Mavana Associates Limited, 84,217; Maxon Computer Systems Inc., 43,132; Maxwell Plumbing and Heating Co. Ltd., 163,969; McAdoo Group Inc., 65,874; Robert McAlpine 'In Trust', 141,992; McBride Group Inc., 272,917; McCarthy Tetrault, 90,423; McConnell's Contracting, 73.181; McCrory-Printz Construction, 584,392; Cole McCubbin Ltd., 81,566; McCutcheon Business Forms Ltd., 53,994; Dave McKay Construction Ltd., 74,520; Kenneth E. and Audrey E. McKay, 1,700,000; Andrew McKenzie Contracting, 54,366; Meadowvale Security Guard Services, 157,641; Media Buying Services Ltd., 338,001; Mediplex Corporation, 75,693; Mekinoa, Snyder and Weis Inc., 48,421; Melloul-Blamey Construction Ltd., 283,531; Memorex Telex, 153,313; Memphis-Kendall Inc., 382,565; William M. Mercer, 97,157; Merit Holdings Corporation, 176,986; Merit Property Management Ltd., 145,234; Eugene Merikallio, 133,193; Merrill Plumbing and Heating, 210,651; Mesa Multi Trades Inc., 52,078; Metcalfe Realty Co. Ltd., 349,025; Meti Telecommunication, 378,840; Metro Community Service Department, 5,317,407; Metro Gold Structures Ltd., 2,824,892; Metro Steel Co. Ltd., 85,210; Metropolitan Loose Leaf Co. Ltd., 43,237; Metropolitan Maintenance, 390,018; Micro Age Computer Stores, 106,170; Mid North Motors, 46,374; Mid-West Silo Systems Ltd., 93,446; Miller Naylor Associates, 45,223; Milne and Nicholls Ltd., in Trust, 2,983,995; Milner Graphics, 54,305; Minaki and Vermillion Investments Ltd., 103,805; Ministries: Agriculture and Food, 134,948; Office of the Assembly, 116,244; Attorney General, 1,479,614; Consumer and Commercial Relations, 66,536; Correctional Services, 1,438,505; Management Board of Cabinet, 184,828; Municipal Affairs, 291,485; Natural Resources, 805,853; Transportation, 109,496; Office Responsible for Women's Issues, 54,120; Minnesota Mining and Manufacturing, 626,845; Minuk Construction and Engineering Company, 1,222,329; Mission Press, 167,285; Mitamar Financial Limited, 71,223; Mitel Corporation, 118,230; Modern Building Cleaning, A Division of Dustbane Ent. Ltd., 69,698; Modular Telephone Interface Ltd., 1,221,287; Moffat Kinoshita Associates Inc., 74,000; Monalt Construction Inc., 45,900; Monarch Construction Limited, 167,878; Monarch Investments Ltd., 228,914; Montgomery Kone Elevator Co., 1,040,735; Montreal Trust, 50,092; Moon-Matz Ltd., 106,343; Moore Corporation Ltd., 78,941; Moore's Cleaning Service Ltd., 62,234; Morden and Helwig Ltd., 101,007; Moreland Properties Inc., 202,095; Morgan Construction, 389,536; W.S. Morgan Construction Ltd., 262,325; Moriyama and Teshima Architects, 123,453; Morningview Properties Inc., 102,714; R.E. Morrow Electric Inc., 116,255; Mortlock Construction, 1,541,296; William J. Morton, 46,386; Motorola Information Systems, 473,905; Motorola Limited, 844,202; Mount Batten Properties Limited, 231,355; Simeon and Vasiliki Mparoutoglou, 101,805; Multisource Systems, 219,673; Municipalities: Durham, 767,601; Hamilton Wentworth, 1,520,820; Ottawa-Carleton, 167,231; Peel, 63,806; St. Thomas, 55,444; Sudbury, 482,605; Waterloo, Fine Department, 615,885; Murray Duff Enterprises Ltd., 56,396; J. Leo Murray Investments Ltd., 51,594; Mutual Life Assurance Co. of Canada, 417,542; Mutual of Omaha Insurance Co., 81,386;

N.L. Roofing Ltd., 298,596; N.P.S. Contractors, 413,481; Nadine International Inc., 194,105; National Bank Leasing Inc., 2,084,552; National Luggage Inc., 195,230; National Trust Co. Ltd., 4,125,631; National Trust Company, 743,653; Natural Resource Gas Ltd., 222,634; NCR Canada Ltd., 132,435; NEC Canada, 75,089; Nedco Ltd., 124,448; Neocrete Construction Ltd., 160,530; Nepean Protective Service, 61,734; Network Construction and Machine Ltd., 111,203; Newman Construction, 1,279,980; R.J. Nicol Construction (1975) Ltd., 4,422,753;

H.R. Noakes Ltd., 57,914; Noble Scott Company Ltd., 1,418,570; Norak Steel Construction, 1,571,701; Norak Steel Construction Ltd., 725,490; Nordic Paving Ltd., 49,752; Mr. and Mrs. Robert Norman, 159,000; Norpro Company, 58,330; North Bay Masonry, 49,660; North Bay Plaza Ltd., 241,721; North West Installations Inc., 68,649; North York Maintenance Ltd., 127,556; Northern Communication, 116,058; Northern Elevator Service Ltd., 96,702; Northern Engineering and Supply, 316,001; Northern Maintenance, 45,156; Northern Telephone Ltd., 98,426; Northshore Contracting, 81,231; Northwest Petroleum Equipment, 191,663; Nottingham Management Ltd., 1,640,996; Nova Developments, 69,579; Nova Petrochemicals Inc., 132,556; NTL Communications International, 160,720; Nu Style Construction Company, 535,622; Nu-Net, 58,060;

- Oak Sire Preparation Inc., 194,367; Oakland (E.L.) Management, 86,953; Oakport Developments Ltd., 140,957; OBUS Forme Ltd., 85,398; Miller O'Dell, 43,768; Office Equipment of Canada, 301,023; Office Specialty, 400,844; Offsite Records Systems Inc., 348,407; Ogilvie and Hogg Architects, 214,668; OGMA Consulting Group, 314,908; Old Colony Properties Inc., c/o The Effort Trust Co., 516,500; Old Humber Plumbing and Heating Co., 57,117; Oltronics Inc., 377,509; Ontario Development Corporation, 555,106; Ontario Electrical, 128,900; Ontario Hospital Association, c/o Mrs. J. Meadows, 175,020; Ontario Institute for Studies in Education, 55,636; Ordex Developments Ltd., 852,820; Ortech International, 49,436; Osburn Cotnam Associates, 357,683; Oscar Construction Co. Ltd., 132,820; Otis Canada Inc., 106,434; Ottavia Properties Ltd., 134,177; Owen Sound Professional Centre, 73,838; Oxford University Press, Canadian Branch, 46,340;
- P.H.A. Industries Limited, Div. of Wyant and Company Limited, 46,168; P.H. Atlantic Plumbing and Heating, 46.572; P.J. Electric, 102.375; Pacific Building Maintenance, 2.506.276; William S. Painter, 261,602; Pan Canada Magnetics Ltd., 43,946; Pansophic Systems of Canada, 82,270; Panther Security, 59,161; Paperboard Industries Corp., 52,563; Paragon Engineering Ltd., 126,555; Paramet Corporation Ltd., 1,179,436; Paramet Property Management Ltd., 110,079; Park Home Property Management Ltd., 57,071; Park Sun Construction Co., 119,463; Parking Authority of City of Hamilton, 219,593; Parkway Enterprises, 833524 Ontario Ltd., 46,445; Partak Limited, 881,714; Patrick Sweet and Associates Ltd., 44,892; Peat Marwick Stevenson and Kellogg, 42,900; Helmer Pedersen Construction, 193,678; Peel Engine Service Co. Ltd., 147,187; Peel Engines Ltd., 65,403; Penn Elevator, Division of Schindler Elevator, 42,271; Penny and Casson Ltd., 63,347; Pension Fund Realty Ltd., 69,709; Pentel Stationery of Canada Ltd., 297,645; Penton Construction Ltd., 'In Trust', 991,002; Perez Bramalea Ltd., 125,015; Perkins Realty Ltd., 111,348; Perma-Printing, 73,455; Permanent Electric Sault Inc., 59,524; Peter the Plumber, 73,645; Peterborough Paper Converters Inc., 183,492; Peto MacCallum Ltd., 63,175; Petro-Canada Products, 138,914; Petro Maintenance Service Ltd., 57,116; Pfaff Electric Ltd., 411,905; PHH Homequity Inc., 7,401,188; Pidutti Investment Corporation, 216,330; Pinchin and Associates Ltd., 64,153; Pitney-Bowes of Canada Ltd., 200,550; Plaingrove Construction Ltd., 77,446; Plan Hold Canada Inc., 55,118; Planning Initiatives Ltd., 47,399; Playfair Developments Ltd., 135,640; Marsha Ruth Plewes, 550,140; Plumbing Done, 52,243; Polar Select Holdings Ltd., 65,010; Polaris Consulting Services Ltd., 57,022; Pollard Industrial Roofing Ltd., 68,220; Popo's Cleaning Services, 77,230; Portugal Roofing and Sheet Metal Co. Ltd., 53,800; Gaston H. Poulin Contractor Ltd., 55,958; Poxon Consulting Group Ltd., 76,791; Preiss Shulman and Associates, 68,982; Price Waterhouse Associates, 70,572; Priority Communication Service, 236,054; Prism, 70,750; Proctor and Redfern Group Ltd., 635,986; Proens Ltd., 73,381; Professional Computer, Consultants Group Ltd., 48,711; Pronto Reproductions, 46,108; Provincial Paper and Packaging, 61,146; Public Utilities Commission: Bancroft, 56,225; Barrie, 190,747; Fort Frances, 51,779; Kingston, 852,079; London, 462,919; Oshawa, 533,306; Parry Sound, 66,482; Peterborough, 307,484; Picton, 196,148; Ridgetown, 180,538; Sault Ste. Marie, 268,003; Scarborough, 83,933; Simcoe, 67,978; Windsor, 258,904; Purolator Courier Ltd., 389,409;

Q.M.S. Canada, 64,125; Quality Homes, 46,157; Queen City Bedding Company Ltd., 79,345; Quiller and Blake Advertising, 201,295; Quincon Ltd., 263,167; Quinte Roofing Ltd., 110,275;

Quo Vadis International, 251,524;

- R.A. Masonry Craftsman and Restoration, 67,329; R. and K. Investments (Blenheim) Ltd., 261,386; R.E.I.C., 45,977; R.B.M. Janitorial Service, 67,375; R.M.S. Leaseholds Ltd., 360,000; R.P.A. Consultants Ltd., 49,357; V. Rade and Son Construction Ltd., 57,076; Range Plastics Ltd., 109,774; Range Truck Rental, 64,031; Ray Cyr Roofing and Sheet Metal Work Co. Ltd., 43.990; Receiver General for Canada, 177,131; Redirack Ltd., 135,184; Reed Stenhouse Ltd., 273,804; Reff Inc., 3,731,636; Reg Martin and Sar-Gin, 140,249; Reginald Nalezyty Architect, 571,436; Regional Sewer and Watermain Ltd., 712,341; Reich and Petch Architects Inc., 268,160; Reichhold Limited, 107,121; Reid and Deleye Contractors Ltd., 73,015; Reisgeorge Management Limited, 67,442; Rer Construction Ltd., 1,161,695; Resources Management, 61,808; Rex Renovation Construction Ltd., 248,263; Rexco Ltd., 42,537; Rhyl Industrial Leaseholds Ltd., 54,409; Richards-Wilcox Door Systems, 46,337; David K. Richardson Construction Ltd., 321.651; Richgreen Realty Corp., 72,992; Richmond Court Inc., 227,227; Rideau Centre, 214,942; Rider Contracting, 43,273; Ritchie Bolton Partnership Architects, 59,460; Mr. Kenneth Ritchie, 42,003; Rivera Hartling Systems Ltd., 57,988; Riverside Acres Ltd., 290,655; Robertson-Yates Corp. Ltd., 88,020; Aline Robinson, 60,413; Rockwell Building Services, 46,165; Rogowsky's Cleaning, 57,808; Rolando, Rofani and Assunta, 51,238; Romar Niagara Construction, 57,515; Ronalbin Inc., 197,244; Rondar Inc., 178,849; Ross-Clair Limited, 1,534,882; Rossdale Renovations Ltd., 219,822; Rotex Canada Inc., 51,627; Rowswell and Associates Engineer, 45,548; Roxton Contracting Co., 77,284; Roy Cleaner Co., 71,503; Roy Construction and Supply, 119,993; Royla Canadian Legion, Branch, 66,382; Royal Fence Ltd., 43,597; Royal LePage Real Estate Service, 961,871; Royal Paving Ltd., 109,196; Royal Trust Co., 679,971; Rozcom Investments Ltd., 46,009; Rumsey Construction (Orillia) Ltd., 210,069; Rybka Smith and Ginsler Ltd., 47,336; Rymall Construction Inc., 591,568;
- S. and E. Mechanical, 148,468; S. and S. Restoration (1978) Inc., 577,455; S. and S. Security, 101,670; S.R.I. Strategic Resources, 59,574; S.V. Promotion Consultants Inc., 231,421; Sab Realty Limited, 80,114; Sabb Leasing Inc., 95,898; Saber Contracting, 65,414; Sagonaska Builders Ltd., 257,877; Salpam Investments Ltd., 1,430,138; W.M. Salter and Associates Architects, 66,720; Oleh Sandul and Company, 47,781; Sanitary Maintenance System, 47,518; Sanmal Investments Ltd., 43,987; Samuel Sarick Ltd., 1,737,467; Sarnia Turf Services, 51,954; Sas Institute Inc., 137,030; Satellite Communications, 168,647; Savin Canada Inc., 191,194; Schindler Elevator Corp., 661,801; Scotia Construction Peterborough Ltd., 144,846; Scotpage Corporation Ltd., 68,859; F. Walter Scott Architect, David L. Daley Architect, 66,988; Scythes Inc., 77,592; Seaway Water Supply, 138,174; Select Properties Ltd., 650,005; Senes Consultants Ltd., 51,553; Sensyst Inc., 130,657; Servicemaster, 168,180; Seven Island Carpet, 44,747; Sheard Construction Limited, 271,619; Shell Canada Limited, 206,027; Sheppard Centre Management Inc., Re: Yonge-Sheppard Holdings Ltd., 84,218; Sherwood Windows Ltd., 828,055; Shipp Corporation Ltd., 2,230,526; SHL Systemhouse Inc., 184,062; Shorewood Packaging, 53,481; Short Ellis Partnership, 167,815; Siding Doctors Ltd., 63,685; Sidus Systems Inc., 100,052; Siemens Electric Ltd., 673,904; Sifton Properties Ltd., 817,568; Simcoe Mechanical Contracting, 131,174; Simluc Contractors Ltd., 207,588; Simon Davis Architect Ltd., 110,602; Sinclair and Meddick Holdings, 72,250; Skyline Elevator Inc., 187,041; Slough Estates Canada Ltd., 60,804; Smith and Anderson, 46,323; Stewart Smith Architect Ltd., 80,839; Snyder Furniture Limited, 105,694; Samuel Sokoloff, c/o Commercial Radio Supplies, 239,251; Solness Inc., 340,775; Sona Construction Limited, 193,418; Sons of Italy (Hamilton) Foundation, 94,201; Soo Centre Ltd., 148,316; Krishan and Kiron Sood, 192,898; Southam Communications Ltd., 106,671; Southam Paragon Graphics, 206,528; Michael Spaziani, 192,718; Speciality Chemicals, 142,957; Spoljarnich Construction, 181,192; SPR Developments, 68,048; Springer and Rosen, 115,758; M. Jerry and Norman C. Springer, 737.852; Martin Sprissler and Wm. A. Smith, 53.874; St. Andrew's Place Sudbury, 150,015; Standard Electric (Toronto), 94,820; Standard Paving Co., 50,295; Standard Trustco Financial Management Ltd., 194,044; Stanley Mika, Re: Sharbot Development Ltd., 61,800; Starbrite Maintenance, 65,954; State Contractors Inc., 78,397; State Developments Corp., 502,863; Steele Electric Inc., 409,291; Steeles-Jane Properties

Inc., 62,190; Steelgate Security Products, 226,280; Steen Contractors Ltd., 85,954; Stefura, Nicholls, Yallowega, 194,007; Stephen Sura (Canada) Ltd., 2,566,078; Sterling Software International (Canada) Inc., 59,385; George Stone and Sons Ltd., 5,603,008; Storage Technology of Canada Ltd., 274,031; J.D. Strachan Construction Ltd., 360,188; Stratsys Management Inc., 69,600; G. Bruce Stratton Architect, 60,000; Stren-Lewis, 385,433; Strongbar Industries Inc., 140,637; Alan Sugarman in Trust, Re: 60 Hunter St. Development Corp., 207,368; Sun Life Assurance Co. of Canada, 308,071; Sunnybrae Construction Ltd., 51,983; Superior Building Supplies, 799757 Ontario Ltd., 58,685; Superior Propane Ltd., 90,430; Sutherland-Schultz Ltd., 318,067; Systematic, 94,407; Systems Integration Analysts, 85,066;

- T.A.M. Services, 48,972; T.E.C. Leaseholds Ltd., 1,308,257; T.E.S. Contract Services, 67,065; T.J. Construction Ltd., 47,608; T.K. Contracting, 148,932; Tab Products of Canada Ltd., 160,328; Tank and Pipe Specialists Inc., 55,830; Team Effort Services Ltd., 159,460; Technology Service Corporation Inc., 86,155; Telecommunications Terminal, 272,948; Telesat Canada, 232,002; Tenex Data Corporation, 1,789,366; Teperman and Sons Inc., 141,697; Teron Inc., 80,963; Terradyne Construction Ltd., 560,018; Tett and Landy Architects, 57,652; TMG Construction Co., 337,953; Thibideau and Rous Barristers and Solicitors, 136,970; Thornton Centre Incorporated, 238,687; Three H. Manufacturing Ltd., 57,306; Tillyard and Partners Inc., Re: 150 Eglington Ave. Ltd., 528,701; Time Trek Communications Inc., 368,509; Timeplex Canada Inc., 116,998; Timestone Corporation, 103,415; Tippet-Richardson Ltd., 83,125; Tolex Enterprises Ltd., 45,443; Top Guards, 612,276; Top-Line Roofing and Sheet Ltd., 137,523; Robert Topping Architect, 48,341; Topsail Island Developments Ltd., 130,238; Stanley Top, 68,367; Torfra Investments Ltd., 42,340; Torkon Group, 86,210; Tormay Properties, Re: Ongold Ltd., and Drewson Holding, 3,366,981; Tormay Properties, 222,838; Toronto Catholic Cemetary Assoc., 57,050; Toronto District Heating Corporation, 2,417,972; Toronto General Hospital, 90,396; Toronto Mutual Life Inc. Co., 103,650; Toshack Bros. (Prescott) Ltd., 44,898; Toshiba of Canada Ltd., 165,400; TOSI Temporary Office Service, 83,303; Tossell and Caughill, 87,406; Total Air Systems, 86,893; Total Power Limited, 71,302; Totten Sims Hubicki Associates, 80,213; Towland-Hewitson Construction Ltd., 56,147; Towns: Cobourg, 101,112; Dryden, 111,878; Haldimand, 83,440; Kemptville, 429,479; Kenora, 483,077; Markham, 567,625; Newcastle, 71,666; Oakville, 130,757; Pickering, 1,076,581; Townend Stefura Baleshta and Nicholls, 56,498; Townend Stefura Baleshta and Nicholls Architects, 112,198; Township of Kingston, 128,429; Trane D'Arcy Sweeney Ltd., 398,275; Trane Service Agency (Toronto), 57,101; Trans Power Utility Construction Inc., 206,778; Transition Group Inc., 108,645; Translex Toronto Inc., 51,140; Transmetro Properties Ltd., 99,819; Tri-Graphic Printing Ltd., 61,756; Tri-Modern Cleaning Services, 120,936; Triathlon Computer Leasing Inc., 2,824,267; Triathlon Vehicle Leasing, 448,321; Triber Group, 71,103; Tricom Business Equipment Ltd., 82,293; Tricount Investments Ltd., 151,305; Gary Trimble Construction, 77,468; Trimex Marketing Inc., 76,036; Triple 'C' Exhaust Maintenance, 63,050; Trojan Security and Investigation Services Ltd., 50,733; Trow Dames and Moore, 90,699; Trow Ltd., 136,694; Tru Value Enterprises, 50,232; Truscan Realty Ltd., Re: 828037 Ontario Ltd., 45,634; Tuckahoe Leasing, 551,261; Tuite Construction Ltd., 141,144; A.J. Turk Limited in Trust, Re Benjamin A. Jimel, Charles Le, 135,974; Turn-Key Installations Inc., 118,938; Twin City Investments Co., 150,516; Twin City Mechanical, 823,228; Tyana Developments Ltd., 306,603; Tycho Electrical Ltd., 374,357;
- U.M.A. Engineering Ltd., 67,500; U.M.A. Resource Engineering, 50,170; UNA Power Heating and Air Cond. Inc., 175,866; Unilux Manufacturing Co. Inc., 130,193; Union Gas Ltd., 569,007; United Co-operatives of Ontario, 72,142; Unitel, 51,326; Universal Granite System Inc., 740,899; University of Toronto Press, Publications Department, 184,819; Unlimited Handymen, 88,400; Upper Canada Janitorial Contracting, Division of 740439 Ontario Inc., 50,535; Uptown Window Cleaners Ltd., 74,063; Ur-Ben Property Management Inc., 43,650; Urbana Architects Inc., 142,000;

Vanco Management Services, 85,974; Harold and Margaret Vandermeer, 132,186; Veldare Investments Ltd., 285,137; Venasky-Pouru Electric Ltd., 95,988; D.J. Venasse Construction

Ltd., 117,427; Venneri Engineering Limited, 60,524; Venpower Limited, 82,775; C.A. Ventin, Architect, 100,000; Ross Verner Wholesale Ltd., 44,200; Versatec Canada, 79,352; Versts, 72,471; Vic Priestly Contracting Ltd., 73,119; Victoria Glass and Mirror Ltd., 56,418; Victoria University, 125,922; Vie-Bilt General Contractors Inc., 216,656; Viking Rideau Corp., 1,047,715; Village of Tweed, 133,501; Visual Planning Corp., 173,502; Vorelco Ltd., 61,064;

W.B.I., 58,962; Wackenhut of Canada Ltd., 60,256; Wm. R. Walker Engineering Inc., 98,652; Don Wallace and Son Plumbing and Heating, 54,609; Wallomatic Limited, 78,769; Wang Canada Ltd., 44,269; Wasteco Sanitation, 119,639; Arthur L. Weaver Flooring Ltd., 156,106; Webcom Ltd., 380,177; Weldo Plastics (Canada) Ltd., 204,147; West Arthur Place Ltd., 120,893; West York Construction (1984) Ltd., 53,443; Westbridge Systems Corp., 871,037; West Bram Holdings Limited, c/o Bram Group, 84,123; Westburne, 214,152; Western Mechanical and Electric, 109,814; Westinghouse Canada Inc., 134,535; Westminister Alarm and Signal, 143.314; Westminister Electrical Ltd., 342,697; Westor Plumbing and Heating, 144,559; Westphalen Holdings Ltd., Re: Artell Developments Ltd., 86.372; Wheels in Motion Inc., 127,646; George Whimpey Canada Ltd., 1,636,854; Whitehall Construction Ltd., 337,508; Wilday International, 2,964,812; Wildwood Estates, 82,138; D.M. Wills Associates Ltd., 109,178; Wills Coordinating Services, 47,493; Wilson and Associates Contracting Ltd., 91,821; Wilson Plaza, 43,957; Winfield Development Corp., 67,141; A.J. Wing and Sons Construction, 1,188,010; Winway Incorporated, c/o F.G. Young Real Estate Ltd., 94,494; Woku Investments Ltd., 60,510; Wonnacott Construction Ltd., 160,978; Leonard Alfred Wood Architect, 64,875; Woodview Cleaners Ltd., 58,170; Workers' Compensation Board, 175,702; Worldwide Electric Inc., 49,987; Wormald Tire Systems Inc., 79,840; Wright and Barker Co. Ltd., 74,365;

Xerox Canada Inc., 226,561;

- Y. and R. General Cleaning, 73,507; Allan M. Young, Architect, 103,002; Yonge-Eglinton Building Ltd., 120,550; Yonge-Eglinton Centre, 913,717; Yonge-Eglinton Centre Ltd., 551,454; Yougecaster Holdings Inc., 210,370; York Air Conditioning Limited, 49,483; York Ceramic Tiles Ltd., 61,288; York-Hanover Developments Ltd., 104,224;
- Z Group, 1,441,145; Thomas J. Zakos, 149,684; Zanko Roofing, 52,030; Zaroukian Holdings Ltd., 154,345; P. and G. Zegouris Realty, 99,000; Zurich Centre, 974,083; Zurich Insurance Co., 378,176; Zurich Insurance Co., Re: Horizon Development and Management Ltd., 227,505;
- 1st Forms Inc., 92,647; 5 Fairview Mall Drive Ltd., 139,244; 15 Church Street (St. Catharines) Holdings Inc., 42,912; 65 St. Clair Investments Ltd., 290,695; 101 Mall Ltd., 194,996; 111 Avenue Road Ltd., 97,461; 116 Spring Street Management Inc., 45,878; 121 Kennedy Management, Re: P. Chumak, W.G. Danyliw et al, 201,512; 132 Second Street East Ltd., 114,286; 243 Hemlock Investments Ltd., 258,424; 400 University Prospect Co., 5,513,896; 470 Hensall Circle Inc., c/o Peter Scholz Ltd., Realtor, 137,089; 545 Ouellette Avenue Inc., 76,931; 747 Queen Street Development Inc., 245,763; 890 Yonge Street Ltd., 84,279; 984 Bay Street Inc., 55,100; 256392 Developments Ltd., 157,819; 286716 Ontario Limited, 197,047; 356240 Ontario Ltd., 55,160; 377521 Ontario Limited, 192,268; 388231 Ontario Ltd., 45,831; 477772 Ontario Ltd., and Claude Fortier, 51,534; 509186 Ontario Ltd., 73,612; 521971 Ontario Limited, 455,418; 567302 Ontario Limited, 299,782; 585199 Ontario Limited, 70,819; 601599 Ontario Ltd., 53,212; 629340 Ontario Ltd., 64,192; 638230 Ontario Ltd., 168,640; 644524 Ontario Ltd., 75,798; 675553 Ontario Limited, 85,319; 686758 Ontario Ltd., 62,500; 702312 Ontario Inc., 260,473; 705156 Ontario Ltd., Truscan Realty Inc., 87,560; 722688 Ontario Ltd., 99,381; 733135 Ontario Inc., 1,853,178; 769742 Ontario Ltd. and Cash Flow Investments Inc., 47,944; 786210 Ontario Ltd., 144,000; 791672 Ontario Inc., 82,396; 820689 Ontario Inc., 122,095; 832570 Ontario Ltd., 69,387; 837690 Ontario Ltd., 239,649; 844345 Ontario Ltd., 73,465; 869575 Ontario Ltd., 84,536; Accounts under \$42,000—51,083,859.

Less: Recoveries from Ministries, Agencies and Others (\$196,737,714):

Agriculture and Food, 7,275,103; Office of the Assembly, 10,107,834; Attorney General, 17,948,887; Cabinet Office, 172,095; Office of the Chief Election Officer, 426,846; Citizenship,

828,886; Colleges and Universities, 881,732; Community and Social Services, 17,064,180; Consumer and Commercial Relations, 6,908,121; Correctional Services, 13,261,569; Culture and Communications, 1,729,563; Office for Disabled Persons, 187,634; Education, 6,239,572; Energy, 909,152; Environment, 6,176,148; Financial Institutions, 1,590,017; Health, Housing. 8,618,682; Industry, Trade and Technology, Intergovernmental Affairs, 259,929; Labour, 4,821,650; Management Board of Cabinet, 1,370,603; Municipal Affairs, 942,644; Office Responsible for Native Affairs, 42,311; Natural Resources, 7,912,787; Northern Development and Mines, 2,678,189; Office of the Premier, 368,805; Office of the Provincial Auditor, 64,460; Revenue, 9,413,331; Office Responsible for Senior Citizens Affairs, 261,863; Skills Development, 947,445; Solicitor General, 8,077,885; Tourism and Recreation, 3,302,300; Transportation, 32,019,166; Treasury and Economics, 1,187,395; Office Responsible for Women's Issues, 317,372; Metro Toronto Housing Authority, 112,128; Ontario Housing Corporation, 66,103; Ontario Lottery Corporation, 182,608; Ontario Place Corporation, 103,273; Surrey Place Centre, 62,943; Accounts under \$42,000-69,555.

Supplementary Retirement Benefits, Allowances, etc. (\$19,974,343):

Insurance Premiums for retired employees and/or their dependents and employer's contributions for agencies where recoveries are credited to Revenue, 19,848,247; The Travel Accident Insurance coverage for accidental death or injury to employees who are travelling on Government of Ontario business, 126,096.

Employee Benefits (Government Contributions) (\$383,387):

Expenditures (\$773,564,684):

Confederation Life Insurance Company, 55,558,223; Deputy Ministers' Pension Fund, 1,570,000; Great-West Life Assurance Company, 71,419,771; Ministry of Revenue, 73,058,445; Provincial Judges Benefit Fund, 7,078,000; Public Service Pension Fund, 227,744,236; Receiver General for Canada, 246,383,610; Unfunded Liability—Public Service Pension Fund, 90,752,399.

Less: Expenditure Refunds (\$147,189,108):

Employee Payroll Deductions, 127,214,765; Retired Employee Benefits, Revenue Items and Travel Accidental Insurance Premiums, 19,974,343.

Less: Recoveries from Other Ministries and Agencies (\$625,992,189):

Education Relations Commission, 136,558; Liquor Control Board of Ontario, 6,396,701; Ministries: Agriculture and Food, 14,927,100; Office of the Assembly, 2,115,135; Attorney General, 40.070,755; Cabinet Office, 587,826; Office of the Chief Election Officer. 125,954; Citizenship, 2,875,892; Colleges and Universities, 2,349,419; Community and Social Services, 72,240,013; Consumer and Commercial Relations, 13,838,946; Correctional Services, 53,851,713; Culture and Communications, 4,964,807; Office for Disabled Persons, 281,431; Education, 14,664,568; Energy, 1,985,023; Environment, 22,096,786; Office of Francophone Affairs, 210,283; Government Services, 20,438,550; Health, 84.102,466; Housing, 9.225,484; Industry, Trade and Technology, 6.064,315; Intergovernmental Affairs, 596,708; Labour, 14,056,578; Office of the Lieutenant Governor, 46,758; Management Board of Cabinet, 6,578,156; Municipal Affairs, 3,580,340; Office Responsible for Native Affairs, 220,012; Natural Resources, 38,400,710; Northern Development and Mines, 4,638,763; Ombudsman Ontario, 423,307; Office of the Premier, 278,627; Office of the Provincial Auditor, 746,785; Revenue, 30,289,327; Office Responsible for Senior Citizens Affairs, 282,070; Skills Development, 3,254,909; Solicitor General, 62,096,066; Tourism and Recreation, 5,016,489; Transportation, 68,333,596; Treasury and Economics, 3,265,969; Office Responsible for Women's Issues, 658,440; The Niagara Parks Commission, 397,001; Ontario Arts Council, 83,196; Ontario Development Corporation, 1,514,673; Ontario Housing Corporation, 2,223,300; Ontario Lottery Corporation, 3,194,074; Ontario Place Corporation, 612,600; Ontario Teachers' Pension Plan Board, 94,314; Ontario Waste

Management Corporation, 71,528; Toronto Area Transit Operation Authority, 1,208,146;
Workers' Compensation Board, 247,160; Accounts under \$42,000—32,862.

Total Other Payments		540,593,173
-----------------------------	--	-------------

Statutory (\$67,666)

Minister's Salary (\$39,720)

Hon. Frances Lankin	October 1, 1990 to March 31, 1991	5,875
Hon. Shirley Coppen	October 1, 1990 to March 31, 1991	7,971
Hon. Chris Ward	April 1, 1990 to September 30,1990 1	5,874

Parliamentary Assistant's Salary (\$9,808)

Margery Ward October 1, 1990 to March 31, 1991	4,904
Tony Lupusella	4,904

Government Stationary Account—Printing (\$18,138)

A's Litho Printing Ltd., 51,767; Noble Scott Company Ltd., 186,611; Howarth and Smith Ltd., 53,352; Accounts under \$42,000—607,337.

Less: Recoveries from Other Ministries and Agencies (\$880,929):

Attorney General, 220,084; Correctional Services, 234,389; Environment, 129,148; Labour, 43,907; Transportation, 185,194; Accounts under \$42,000—68,207.

Summary of Expenditure

	70	nt.	0	а
•	ч	w)I	ਢ	u

Salaries and Wages	122,058,022
Employee Benefits	25,388,512
Travelling Expenses	3,222,445
Other Payments	540,593,173

Statutory	 ı

691,262,152 67,666

MINISTRY OF HEALTH

Hon. Evelyn Gigantes, Minister
Hon. Elinor Caplan, Minister

DETAILS OF EXPENDITURE

Voted

Salaries and Wages (\$477,916,354)

Temporary Help Services (\$21,192,918):

Account Ability, 170,124; Alert Personnel Services Ltd., 312,149; Boston Staffing Consultants Inc., 91,521; CDI Temporary Services Ltd., 243,824; CIC Services Ltd., 43,944; Constant Care Health Services, 121,172; CSL Hospital Services Ltd., 81,572; Data Overload, 48,765; DGS Personnel, 500,474; Drake Office Overload, 217,923; Drivers Overload, 69,521; Denise Eckert, 50,919; Indranis, 49,555; Information Systems Network, 45,137; Linda Kaye and Associates Inc., 374,689; Kelly Temporary Services Ltd., 449,634; Management Board of Cabinet, 11,855,168; Manjoven Services Inc., 91,982; Manpower London, 77,147; Manpower Services Ltd., 1,077,413; Med Care, 58,285; Medical Personnel Pool, 165,019; M S Employment Consultants Ltd., 178,357; Multicon, 89,891; Office Automation, 52,910; Olsten Personnel, 661,954; Pinstripe Personnel, 55,678; The People Bank, 204,137; Placements Plus (1988) Ltd., 565,503; Profile Consultants, 173,902; Professional Temporary Services, 100,387; Quantum E.D.P. Recruiting, 97,764; Eugene Ruthven Associates, 52,473; Staffplus, 120,027; Templus, 125,046; Temporarily Yours, 53,112; Temporary Office Services Inc., 102,469; Accounts under \$42,000—2,363,371.

Payments to Other Ministries and Agencies (\$389,957):

Attorney General, 65,286; Solicitor General, 110,250; Treasury and Economics, 77,414; Accounts under \$42,000—137,007.

Less: Recoveries from Other Ministries and Agencies (\$8,083,192):

Beechgrove Children's Centre, 58,296; Community and Social Services, 6,988,716; Correctional Services, 45,897; Government Services, 42,756; Management Board of Cabinet, 588,526; Ongwanada Hospital, 112,054; Receiver General of Canada, 62,425; Accounts under \$42,000—184,522.

Employee Benefits (\$97,207,340)

Payments for: Canada Pension Plan, 7,165,326; Group Life Insurance, 821,424; Long Term Income Protection, 4,519,378; Employer Health Tax, 9,493,226; Supplementary Health and Hospital Plan, 4,183,347; Dental Plan, 3,279,631; Public Service Pension Fund, 30,563,766; Unfunded Liability—Public Service Pension Fund, 10,773,026; Teachers' Pension Fund, 6,921; Unemployment Insurance, 10,671,842; O.H.I.P. Termination Assistance, 338,513.

Other Benefits: Maternity Leave Allowances, 1,401,132; Attendance Gratuities, 437,437; Severance Pay, 3,232,675; Death Benefits, 50,781; Voluntary Exit Options, 4,741,615.

Workers' Compensation Board, 6,927,596.

Payments to Other Ministries (\$67,514): Accounts under \$42,000—67,514.

Less: Recoveries from Other Ministries and Agencies (\$1,467,810): Community and Social Services, 1,360,102; Accounts under \$42,000—107,708.

Travelling Expenses (\$6,145,321)

Hon. Evelyn Gigantes, 1,980; Hon. Elinor Caplan, 1,500; R. Frankford, 756; B. C. Grandmaître, 1,171;

M. Barkin, 2,686; C. Abella, 10,758; C. Alexander, 10,395; I. Allesley, 17,908; A. J. Arkelian, 8,119; M. A. Bartlett, 11,339; T. P. Beadman, 9,933; C. A. Bell, 8,824; L. Bell, 10,461; J. M. Bellaire, 10,691; D. Berry, 8,729; A. W. Board, 8,006; D. O. Brown, 12,501; H. E. Brown, 13,093; P. F. Brown, 18,077; C. L. Brunet, 8,263; P. W. Burgess, 10,383; P. Cadieux-Klimpel, 9,420; F. E. Cahoon, 9,019; M. Clark, 11,732; T. J. Cooke, 13,301; M. A. Cordick, 8,666; R. M. Daly, 12,801; J. H. Danson, 13,131; J. D. Dowdell, 9,602; R. J. Draper, 8,986; H. A. Drouin, 56,026; M. C. Ducharme, 16,165; S. H. Egerton, 9,322; G. L. Ell, 8,314; J. L. Emond, 23,621; W. Erb, 8,270; R. B. Forsyth, 9,096; D. N. Fortin, 11,952; G. Fox, 16,940; D. W. Fyffe, 9,015; M. M. Gerrie, 13,822; R. D. Gibson, 11,295; R. W. Gibson, 13,442; W. Graham, 8,854; H. A. Guilmet, 10,538; M. Harding, 10.096; J. H. Hough, 10.475; L. J. Hutchinson, 8.201; M. T. Irvine, 10.499; J. M. Jennings. 22,588; V. L. Kanga, 49,439; J. J. Kaufman, 8,636; R. Kaushal, 8,203; M. J. Kennedy, 15,540; P. Lachance, 9.846; D. Lamont, 8.355; R. E. Landry, 15,534; S. Lane, 8,897; R. A. Leblond, 9,454; H. Levor. 14.573; M. C. Lindberg, 11.294; F. D. Loucks, 12.442; A. MacDonald, 13.225; R. MacMillan, 9,942; J. A. MacPherson, 8,404; E. Mahood, 21,652; P. E. Malcolmson, 11,135; M. Marhaba, 8,811; J. Marriott, 12,481; L. Massender, 28,280; L. McCready, 10,283; B. McCloskey, 10,264; J. B. McEwen, 17,259; M. C. McEwen, 9,242; C. A. McIntyre, 10,619; D. McNaughton, 8,278; C. Mee, 12,957; J. Menzies, 8,261; A. A. Moses, 8,860; P. G. Palmer, 16,386; D. Parison, 10,961; B. Patchett, 16,615; N. B. Pippin, 8,379; J. D. Proud, 9,481; C. Renaud, 16,265; G. Renlund, 10,333; J. Restall, 12,463; M. E. Rieder-Andrews, 8,628; A. P. Rivera, 8,492; W. K. Rowe, 8,509; F. C. Rusk, 9,831; A. J. Sadiq, 9,446; L. Sands, 10,230; D. N. Sauder, 8,062; A. Sehgal, 12,545; J. Seminerio, 8,644; J. P. Shea, 14,906; M. E. Sinclair, 17,451; C. H. Spence, 17,539; S. D. Stenback, 16,798; J. D. Stewart, 11,088; J. A. Street, 9,008; D. T. Stuart, 18,623; J. Swinamer, 10,669; C. A. Tallas, 10,453; M. Tanquay, 26,108; B. Thompson, 14,764; E. J. Vandewall, 16,344; C. E. Wiseman, 8,191; Accounts under \$8,000-4,815,181.

Other Payments (\$14,424,153,264)

Materials, Supplies, etc. (\$223,084,289):

Abbott Laboratories Ltd., 1,600,488; ABT Associates of Canada, 77,250; Acadian Foods, 42,404; Addiction Research Foundation, 114,037; Addmore Office Furniture, 42,585; AHS/Canlab, 289,833; Aladdin Synergetics Inc., 334,868; Alexander Wilson Architect, 48,588; Algoma Health Unit, 47,500; Alliance Computers Inc., 49,750; Allied Medical Instruments Inc., 52,127; Altair Electronics Enterprises Ltd., 86,563; Amanda Graphics, 605,555; Gus Amodeo Produce Ltd., 46,560; AMSCO Canada, 71,808; D. Anderson, 54,102; Anixter Canada Inc., 46,830; Antares Electronics Inc., 128,981; API Laboratory Products Ltd., 42,673; Apple Canada Inc., 42,160; Applied Electronics Ltd., 68,990; Applied Learning (Canada), 205,745; Aprom Computer Systems Inc., 56,038; Ardel Medical Inc., 76,675; Arjay Systems, 84,175; Arlene Taylor Associates Inc., 54,246; ASA Consulting, 59,652; J. D. Atcheson, 64,097; Atkinson, Tremblay and Assoc. Inc., 50,979; Ault Dairies, 869,822; Automated Imaging Systems, 56,317;

Babbco Office Supplies Ltd., 63,860; W. Babiak, 46,985; Bach and McDougal, 272,033; J. Bacon, 58,894; A. Bagheri, 79,075; Baka Communications Inc., 128,263; G. Balkansky, 88,067; Bank of Montreal, 70,356; Bartlett Communications, 42,843; G. Bartolucci, 58,248; Baxter Corporation, 137,355; M. Bay, 120,858; Bay Consulting Groups Inc., 145,788; BBM Computers, 56,025; BCW Systems Ltd., 193,964; BDH Inc., 60,383; BDO Ward Mallette, 51,466; Bear Spots, 49,754; Beard, Winter in Trust, 42,500; Beatrice Foods (Ontario) Ltd., 283,848; J. Beattie, 47,160; Beaver Foods Ltd., 68,839; Becton, Dickinson Canada Inc., 191,576; Bell Canada, 5,651,661; Bell and Howell Canada Ltd., 71,303; Bellingham Computer Management Corp., 92,945; B. Benda, 82,244; Bev Hatch Industry Ltd., 83,853; R. F. Billings, 54,901; Blue Spruce Residence, 161,905; Board of Ophthalmic Dispensers, 53,987; L. S. Bohnen, 100,502; Borland Marshall Associates Inc., 108,006; Ann Bowlby Consulting, 48,051; J.H. Bradley Construction Ltd., 165,178; Bramview Ford Sales Ltd., 52,938; Brant Computer Services Limited, 345,204; Bristol Laboratories of Canada, 68,484; Bristol Place Hotel, 83,404; Broadway Graphics, 120,863; Brockville Medical Associates, 159,200; Brockville Public Transit, 253,391; S. Brook, 67,233; C.S. Brooks (Canada) Inc., 50,997; D. C. Brown, 132,218; George Brown College of Applied Arts and Technology, 234,224; Browning-Ferris Industries

Ltd., 100,439; Burgess Computer Services Inc., 102,878; Burgess Wholesale Ltd., 198,658; Burns International Security Services Ltd., 82,305; Businessworld Computer Centre, 147,210;

- The Cambridge Towel Corporation, 88,395; Cameo Interiors Ltd., 51,541; Canada Packers Inc., 595.374; Canada Post Corporation, 8.622,818; Canadian Corps Commissionaires, 424,497; The Canadian Council on Health Facilities, 94,133; Canadian Helicopters, 9,395,035; Canadian Tire Corp., 64,620; Canebsco Subscription Services Ltd., 175,735; A. Canella, 71,443; Capital Beef Corporation, 126,822; Cardinal Couriers Ltd., 51,519; Cardon Communications Inc., 188,613; Carsen Medical and Scientific Company Ltd., 56,252; The Castle/Black Paper Group Inc., 105,744; Centennial Health Symposium Ontario, 67,200; Centennial Hospital Linen Services, 320,413; CGI Information Systems and Management Consultants Inc., 1,586,018; R. D. Chandrasena, 95,962; Chan-Ziegler Consulting Inc., 63,212; Chartwell IRM Inc., 394,940; Chef Foods Ltd., 129,202; Chernos Conway Barristersat-law, 102,164; Chiropody/Podiatry Review Committee, 150,032; J. Chmara, 99,992; Clarke Institute of Psychiatry, 454,978; M. M. Coady, 169,855; College of Nurses of Ontario, 132,484; College of Physicians and Surgeons of Ontario, 746,132; Commonwealth Holiday Inns of Canada Ltd., 75,812; Compugen Systems Ltd., 3,125,789; Computer Aid Accessories, 74,914; Computer Corp., 84,765; Computer Information Centre Ltd., 80,847; Computerland, 91,062; Connaught Laboratories Ltd., 85,396; Consumers Gas System, 1,258,757; J. P. Cooper, 77,621; Coopers and Lybrand Consulting Group, 208,456; Corporate Foods Ltd., 166,804; Country Foods Canada, 61,783; CP Express and Transport, 68,053; Crain Drummond Inc., 253,262; I. Crawford, 103,851; Creative Special-Ties Manufacturing Company, 50,622; Crestline Coach Ltd., 5,271,951; Crowntek Business Centres Inc., 111,439; CSL Hospital Services Ltd., 64,397; Cryston Computer Systems, 75,413; Currier and Smith Ltd., 51,747; C. Y. Projects Computer Services, 82,249; Cycom Services Inc., 83,252;
- I. Dain, 99,636; Dale Intermediaries Ltd., 549,680; DASCO Data Products Ltd., 44,192; Data Business Forms, 887,812; Data Graphik (Canada) Inc., 89,146; Datalist, 96,263; Datapunch, 184,873; Data Reproduction Communications Ltd., 191,468; Datascribe Inc., 57,305; Data Systems Network Inc., 92,432; Decom Resources Inc., 66,301; Del Mechanical Services, 50,383; Dennie's Drilling and Blasting Ltd., 57,513; Derry Foods Ltd., 133,888; Deville Produce Ltd., 56,290; J. Deyell Company, 95,849; DGS Personnel, 508,825; Dictaphone Canada Ltd., 441,379; Digidyne Inc., 94,343; Digital Equipment of Canada Ltd., 1,217,274; Diversey Wyandotte Inc., 139,309; Diversified Business Communications Ltd., 69,087; DMR Group Inc., 790,866; B. J. Dobson, 46,247; Dolnet Computer Management Inc., 94,517; Dominion Motors Thunder Bay Ltd., 86,292; R. A. Doran Clothing Stores Ltd., 87,648; Douwe Egberts Foodservice Ltd., 118,749; Drake International Inc., 100,157; D and R Electronics Company Ltd., 58,794; Drug Trading Company Ltd., 517,828; Drummond Business Forms, 1,207,933; J. Dudley, 65,972; Durham College of Applied Arts and Technology, 93,522; Regional Municipality of Durham, 42,555; Dyment Ltd., 2,350,753; Dynamic Custom Equipment Ltd., 119,311;
- Edwards-Phillips-Edwards Consultants Systems, 58,839; Eli Lilly and Company, (Canada) Ltd., 65,251; Encon Insurance Managers Inc., 44,095; Equal Opportunity Consultants, 49,800; Ericsson G. E. Mobile, 189,049; Ernst and Young Case Technologies Inc., 402,955; ESRI Canada Limited, 42,535; Esso Petroleum Canada, 553,024; Ethnic Ad Inc., 490,946; Everfresh Inc., 65,957;
- J. Falletta, 74,724; Fifthgensys Inc., 72,880; H. Fine and Sons Ltd., 100,684; Finnport Imports, 62,920; Finspan Construction, 54,349; Fisher Scientific Ltd., 330,204; Fitting Words Inc., 62,361; Flanagan Sales and Distribution Ltd., 179,644; Fleximation Systems Inc., 1,037,598; Fiynn McNeil Raheb and Associates Ltd., 159,268; Forma Scientific, 144,719; X. Fornazzari, 71,804; Freeman Rodgers Battagliainc, 89,422; P. K. Frits, 72,618; J.B. Frost, 49,154; L.H. Frost, 64,762;
- GB Catering Limited, 104,096; Gellman Hayward and Partners Ltd., 181,469; General Hospital of Port Arthur, 64,854; General Motors of Canada Ltd., 241,317; Genicom Canada Inc., 128,802;

- G. Gharakhanian, 59,184; J. P. Gilbert, 46,141; GK Chemical Specialities Company Ltd., 59,034; Global Upholstery Company Ltd., 225,125; Globe Graphic Communications Inc., 45,531; Goldfarb Consultants, 111,657; Governing Board of Denture Therapists, 62,212; Government Pharmacy Account, 4,363,544; Grand and Toy Ltd., 336,990; Granxing Management Consultants, 49,010; Greb Tele-Data Incorporated, 51,079; GSA Consulting Group Inc., 76,070; Guild Inn, 52,902; Guillevin International Inc., 51,377; Gull Laboratories, 53,294;
- D. A. Hain, 42,801; L. A. Hale, 46,813; Hamilton Computer Sales Rentals, 466,719; Hamilton Hydro Electric Systems, 326,620; Regional Municipality of Hamilton, 66,913; L. A. Hanvey, 42,695; Richard Heinzl, 96,142; Hendrix Hotel and Restaurant Equipment, 53,092; Hewlett Packard (Canada) Ltd., 94,648; Hickeson-Langs Supply Company, 1,641,832; R. W. Hill, 44,568; HKL and Associates Ltd., 114,500; Hoechst Canada Inc., 113,547; Honeywell Ltd., 51,049; A. M. Hood, 71,886; L. Horak, 79,971; Hotel Dieu Hospital, 55,220; S. G. Houtman, 72,154; Howard Johnson, 81,315; Hughes Amys, 70,977; Huronia District Hospital, 276,004; Hutchinson Smiley Limited, 418,252; Hydro-Electric Power Commission of Ontario, 474,842;
- IAF Biochem, 257,388; IBI Group, 52,275; I C G Utilities Ontario Ltd., 592,699; Ideal Food Service Equipment, 56,160; Ideal Plumbing Group Inc., 73,484; IMS America Ltd., 72,475; Industrial Supply House, 53,174; Ingram and Bell Inc., 104,457; Inn on the Park, 51,958; Innova Envelope, 334,248; Inter-City Papers Ltd., 362;888; Itsolutions, 295,799;
- M. Jansen, 50,842; Johns Scientific, 216,851; Johnstone and Adams Graphics, 1,375,398; C. Jones, 85,561; Juricom, 63,343;
- J. J. Kaufman, 58,106; KCL Data Entry Professionals, 875,460; Kendall Canada, 65,990; L. J. Kennedy, 103,423; Kerzner Papazian MacDermid Tremayne Lloyd, 113,657; V. Keung, 116,872; Key-Tech Data Centres Ltd., 396,879; Kingston General Hospital, 572,094; D. Y. Kobayashi, 50,068; Kodak Canada Inc., 184,348; D. Krstich, 85,950; W. S. Kubiski and Associates, 67,310; M. Kuqelmass, 73,541;
- Laidlaw Waste Systems Ltd., 192,414; Lancaster Business Forms Canada Ltd., 187,582; Landis and Gyr Powers Ltd., 119,893; Lanier Canada Inc., 90,265; Lauer's Restaurant Equipment Ltd., 49,555; Leblanc and Royle Telcom Inc., 236,260; N. Lee, 86,248; Leica Canada Inc., 52,267; L. LePage, 199,408; Levinskas, 70,357; LGS Group Inc., 72,341; Lipson's Stores Ltd., 48,338; London Hospital Linen Service Inc., 641,576; E. B. Looseleaf Inc., 114,878; J. D. Looseleaf Bookbinders, 59,998; F. W. Lowery, 59,398; B. Lukaszevski-Andziak, 95,341;
- M. J. MacCulloch, 49.412; MacDonald Conversion Industries Inc., 871.917; M. MacIntosh, 63,400; MacLaren Advertising, 192,865; Manufacturer Finance Programs Ltd., 1,083,089; Manpower Services Ltd., 229,832; Marbury Advertising Communications Inc., 1,121,109; Marlin Travel Group Ltd., 92,221; Martech Systems Inc., 151,002; E. A. Marth, 56,245; David Martin Strategic Communications, 250,456; R. Masi, 85,804; Matthews Ingham and Lake Inc., 85,287; Maxon Computers Systems Inc., 930,343; P. W. McCarthy, 56,068; McCleave International, 196,354; McCutcheon Business Forms Ltd., 281,299; J. McKinnon, 55,969; McLean House, 47,036; McMaster University, 1,813,321; McNeil Pharmaceutical (Canada) Ltd., 44,898; Media Buying Services Ltd., 2,910,334; The Medical Group, 99,269; Medical Mart Supplies Ltd., 103,829; Medigas Noront, 54,365; Memorex Telex Inc., 248,633; Merit Associates, 45,678; G. Mersereau, 80,554; H. Merskey, 81,791; Metro Tachograph Ltd., 68,457; Microage Computer Stores, 82,992; Microbest Computers Inc., 946,203; Microbix Biosystems Inc., 176,389; Microfilm Equipment Services Ltd., 97,678; Middleton and Double Inc., 131,729; Mikadon Computer Engineering Inc., 63,204; Miles Canada Inc., 61,233; A. Miller, 60,415; Millipore (Canada) Ltd., 292,729; Ministries: Attorney General, 2,140,355; Government Services, 20,414,213; Management Board of Cabinet, 794,814; Solicitor General, 223,071; Transportation, 62,181; Mirola Plastics Ltd., 181,354; Mister Chemical, 42,960; Mitel Corporation, 55,851; Modern Cleaners and Launderers Toronto Ltd., 139,718; Modular Telephone Interface Ltd., 187,716; Mohawk Data Sciences - Canada Ltd., 120,627; Monserco

- Ltd., 56,162; L. Monti, 73,519; D. R. Morand, 45,859; Moreland Properties Inc., 165,193; Mossop Cornelissen and Associates, 68,234; Motorola Ltd., 752,378; MSC Consulting Group, 61,393; Multicultural Health Coalition, 50,087; B. H. Murphy, 53,460; Muttart Builder's Supplies, 68,437;
- Nasco Plastics, 66,153; NCS Diagnostics Inc., 84,804; Nedco Ontario, 136,427; Network Court Reporting Ltd., 85,937; Niagara Info-train Systems Ltd., 52,729; Nipissing Area Joint Hospitals Laundry Inc., 282,642; Nipissing Food Services, 89,274; Noack and Hanmer Ltd., 81,160; North Associates Canada Ltd., 61,926; North Bay Civic Hospital, 178,075; North Bay Hydro, 147,982; Northtown Ford Sales, 47,149; North York Car and Truck Repairs Ltd., 57,867; Northern Meat Packers and Abattoir, 71,819; Northern Telephone Ltd., 45,602; Norwich Packers Ltd., 77,190; Nu-Mark, 59,551;
- O-Two Systems International Inc., 438,018; Oak Tree Management Consultants Toronto Ltd., 101,677; J. J. O'Doherty, 107,900; Oetker Ltd., 57,463; Office Equipment Company of Canada Ltd., 60,508; Office Specialty, 52,514; Olsten Personnel, 82,358; Olympic Foods, 130,219; OM Business Data Processing Inc., 597,737; Omnifax Telautograph Corporation, 218,825; Ontario Hospital Association, 192,068; Ontario Hydro, 167,004; 830325 Ontario Inc., 89,702; Ontario Prevention Clearing House, 48,435; Optometry Review Committee, 93,382; Oracle Corporation of Canada, 382,094; Orapro Consulting Inc., 440,216; Organon Teknika, 42,188; University of Ottawa, 420,541; E. A. Overton, 86,931;
- Palm Dairies Ltd., 101,658; Panther Security and Investigation Ltd., 67,805; Paragon Protection Ltd., 238,111; W. D. Parker, 45,503; Parkview Emergency Services Ltd., 756,495; Participation, 68,392; Paterson MacDougall, 123,164; K. Patten, 59,323; Patterson Kirk Wallace, 43,281; KPMG Peat Marwick Management Consultants, 235,052; Peat Marwick Thorne, 178,628; L. Peltz, 70,120; Penetanguishene Water and Light, 294,201; L. T. Pennell, 49,147; C. Pepin, 103,423; Personal Alarm and Signal Systems Inc., 55,054; Petro Canada Products Inc., 284,348; P. H. A. Industries Ltd., 152,685; Pharmacia (Canada) Inc., 108,415; Phercon Computer Systems Inc., 652,622; Pitney-Bowes of Canada Ltd., 104,499; Placements Plus (1988) Ltd., 147,853; Plan Tel Inc., 72,140; Polaris Consulting Services Ltd., 296,980; Polytarp Products, 142,998; Port Arthur Clinic, 63,215; J. Porter, 83,852; A. Pospisil, 50,857; H. Potter, 91,585; R.G. Potter Consulting Services, 83,206; E. Powell, 113,514; Prentice-Hall of Canada Ltd., 57,060; Price Daxton, 196,889; Price Waterhouse, 617,632; Pride of Paris Fabrics Ltd., 50,242; Prior and Prior Associates Ltd., 167,438; Priority 01 Computer Education Services Inc., 60,614; Prism Data Services Ltd., 275,828; Procter and Gamble Inc., 141,954; David Reid Proctor, 44,999; Professional Computer Consultants Group Ltd., 319,326; Pro-Lab Inc., 60,132; Psychiatry On-Call Group, 257,640; Public Utilities Commissions: Kingston, 917,821; London, 365,929; St. Thomas, 47,174; Purolator Courier Ltd., 465,228; Purvis Chalmers Ltd., 49,847;
- Quadrants Office Concepts Inc., 69,301; J. Quattrocchi and Company Ltd., 44,992; Queen's University, 833,475; Quindor Kingston, 43,029; Quinte Meat Products Ltd., 109,955; R. A. Quirk, 49,495;
- Rabco Systems Group, 323,775; RBJ Health Management Associates, 256,293; RDM Computer Enterprises, 42,211; Receiver General of Canada, 2,275,825; Red Electronics Inc., 73,352; Reed Stenhouse Limited, 769,959; Reff Installations Inc., 768,921; Renfrew Victoria Hospital, 118,622; Respicare Inc., 73,064; Ridgehill Ford Sales (1980) Ltd., 157,598; Rivera Hartling Systems Ltd., 111,830; C. Robinson, 48,633; M. Rosario, 46,755; M. M. Rowe and Associates, 69,005; Rowland Auto Electric, 59,870; Royal Connaught Hotel, 54,383; Royal Ottawa Hospital, 57,872; Rumble Pontiac Buick GMC Inc., 43,414;
- Safety Supply Canada, 195,353; Sage Software Inc., 350,176; Sancella Inc., 61,796; Sandoz Canada Inc., 84,434; Savin Canada Inc., 53,742; K. Schwartz, 62,801; K. A. Scott, 180,000; Scott Paper Limited, 93,333; D. G. Scroggie, 76,538; Sealcraft Inc., 115,805; Security Card Systems, 4,392,479; Semi-Tech Microcomputers Ltd., 426,278; Sentinel Vehicles Ltd.,

4,678,087; S. Shaul, 69,573; Shell Canada Products Ltd., 1,359,495; R. R. Sheppard, 60,747; Carolyn Sherk Consultants, 69,896; Sherwood Windows Ltd., 59,931; H. Shuster, 42,645; G. S. Sidhu, 61,560; Sidus Systems Canada Inc., 793,084; Silverside Computer Systems Inc., 52,599; L. Sipos, 57,116; E. P. Sleight and Associates, 68,040; D. Smith, 65,096; SMS Serials Management Ltd., 126,429; O. Snajdr, 78,491; Soma Office Systems Inc., 324,816; Somapro Limited, 183,865; Joseph Sommerfreund, 77,703; Southam Paragon, 107,878; A. Spudas, 70,827; Squibb Canada Inc., 103,098; St. Joseph Printing Ltd., 642,994; St. Joseph's Hospital, 384,816; St. Lawrence College, 74,782; St. Lawrence Foods Corporation, 141,366; St. Vincent De Paul Hospital, 87,562; J. Stastna, 65,604; Strano Foods Ltd., 60,765; Sudbury and District Health Unit, 50,385; Summit Food Distributors Inc., 69,590; Sunnybrook Hospital, 62,261; Sunoco Inc., 99,540; Sunspun Food Services, 49,300; Swail Group Inc., 71,722; Swish Maintenance Ltd., 104,399; Synerlogic Inc., 126,588; Systematix, 99,753; Systems Network, 61,562;

S. Tanaka, 92,610; Tannis Trading Inc., 43,716; Task Force on use of Provision of Medical Services, 54,514; Telecom Computer Products, 81,985; Thames Communications Ltd., 63,023; Thames Office Systems and Equipment Ltd., 55,203; Thompson Contract Supply Company Ltd., 60,978; City of Thunder Bay, 215,167; Thunder Bay Hydro, 160,718; Timmins District Roman Catholic Separate School Board, 67,175; TLW Enterprise Inc., 69,673; Tormay Properties, 463,829; Toronto Airways Ltd., 239,213; City of Toronto, 768,066; Toronto Hospitals' Postgraduate Payroll Association, 731,307; Toronto Hydro, 681,742; Toronto Transit Commission, 383,088; University of Toronto, 365,006; Toshiba of Canada Limited, 79,013; To the Point Office Consultants Inc., 106,225; Towne Cartage Ltd., 50,196; Z. S. Tretina, 98,121; Trottier Communication Marketing, 46,224; C. J. Troy, 54,015; True Copy Data Systems Ltd., 591,309; Truetech Medical of North America Inc., 46,693; K. Turner, 52,597; Twin Hills Mercury Sale Ltd., 66,074; Two Way Communications Inc., 45,592;

Ultramedix Limited, 172,451; Union Gas Company of Canada Ltd., 827,310; Unipath Inc., 74,052; Unique Envelope Inc., 247,937; Unisys Canada Inc., 364,552; University Hospital, 411,126;

Van Am Electronics, 49,990; Versatile Computer Products, 53,567; Video Communication Specialties, 73,285; Video, 64,448; Vogageur Airways, 3,074,758;

Wanson Lumber Company Ltd., 54,113; P. J. Ward Associates Ltd., 452,587; Regional Municipality of Waterloo, 123,091; Waterwood Productions Inc., 262,672; Watson Painting and Decorating, 57,750; D. M. Webster, 71,435; Ann Welsh Communications, 56,942; Westburne Central Supply Limited, 99,653; Westburne Electric Supply Ltd., 70,490; University of Western Ontario, 3,389,093; Westmount Research Consultants Inc., 43,837; Whitby Hydro Electric Commission, 167,834; D. M. Wickware, 59,087; Williams Communication Services Ltd., 46,744; Windsor Communications Co., 44,889; G. H. Wood and Company Ltd., 56,868; Woodlyn Laboratories Ltd., 63,648; Work Wear Corporation of Canada Ltd., 60,000;

Xerox of Canada Ltd., 1,372,964; Xycorp Inc., 69,276;

E. Zeman, 74,344; Zentronics Division of Westburne Industrial Enterprises Ltd., 347,151; Accounts under \$42,000—42,324,533.

Less: Recoveries from Other Ministries and Agencies (\$3,416,632):

Beechgrove Regional Children's Centre, 77,917; Metro Toronto Forensic Services, 161,948; Municipality of Toronto, 116,865; Ongwanada Hospital, 160,586; Ministries: Culture and Communications, 99,803; Community and Social Services, 1,360,862; Skills Development, 91,232; Accounts under \$42,000—1,347,419.

Grants, Subsidies, etc. (\$14,201,068,975):

Clinical, Applied, Operational and Other Health Research (\$10,929,900):
Addiction Research Foundation, 3,354,800; Heart and Stroke Foundation of Ontario, 150,000;

Ontario Cancer Treatment and Research Foundation, 2,984,100; Ontario Mental Health Foundation, 4,441,000.

Health Resources Development Plan (\$19,294,001):

Canadian Coordinating Office for Health Technology, 127,905; Easter Seal Research Institute, 216,050; McMaster University, 4,988,707; Ministry of Community and Social Services, 331,351; Mount Sinai Hospital, 591,095; Ontario Cancer Institute, 344,007; Queen's University, 964,265; Smoking and Health Action Foundation, 115,000; Sunnybrook Medical Centre, 423,826; The Toronto Hospital, 305,879; University of Ottawa, 1,154,822; University of Toronto, 4,849,746; University of Western Ontario, 2,601,476; Victorian Order of Nurses, 512,075; Wellesley Hospital, 137,587; Accounts under \$105,000—1,630,210.

Grants to Health Facilities - Capital (\$196,375,000):

General Hospitals (\$187,244,612):

Ajax, Ajax and Pickering General, 191,129; Atikokan, Atikokan General, 136,424; Barrie, Royal Victoria, 635,900; Blind River, St. Joseph's General, 13,609,003; Bowmanville, Memorial, 3,260,551; Bracebridge, South Muskoka, 115,667; Cambridge, Memorial, 135,333; Clinton, Public, 111,141; Cobourg, District, 255,057; Cornwall: Cornwall General, 140,335; Hotel Dieu, 824,556; Georgetown, Georgetown and District, 329,288; Guelph: General, 555,651; St. Joseph's, 367,818; Hamilton, Hamilton Civic, 29,814,764; Ingersoll, Alexandra, 179,893; Kingston: Kingston General, 4,902,074; Hotel Dieu, 247,756; Kitchener, Kitchener Waterloo, 1,263,239; Little Current, Manitoulin Health Centre, 105,250; Markdale, Centre Grey, 224,320; Markham, Markham-Stouffville, 386,355; Mississauga: Credit Valley, 117,538; Mississauga Hospital, 306,799; Niagara Falls, Greater Niagara General, 359,587; Nipigon, District Memorial, 500,000; North Bay, North Bay Civic, 122,376; Oakville, Oakville-Trafalgar, 801,698; Ottawa: Hospital Montfort, 9,665,924; General, 350,000; Ottawa Civic, 535,020; Riverside, 2,361,836; Salvation Army Grace, 132,462; Owen Sound, Grey Bruce Health Centre, 184,000; Penetanguishene, General, 126,402; Peterborough, Civic, 1,162,000; Port Hope, Port Hope and District, 127,466; Sioux Lookout, General, 2,284,000; St. Thomas, St. Thomas Elgin, 1,002,573; Strathroy, Strathroy, Middlesex General, 168,841; Sudbury, Laurentian, 8,889,810; Thunder Bay, General Hospital of Port Arthur, 435,371; Timmins, Timmins District Hospital, 40,119,162; Toronto: Etobicoke General, 460,988; Hospital for Sick Children, 24,800,000; North York General, 4.352.596; Ontario Cancer Institute, 14,741.050; Scarborough Centenary, 578,500; St. Michael's, 789,930; Sunnybrook Medical Centre, 2,497,893; Toronto General, 500,000; Toronto Western, 6,219,718; Women's College, 126,874; Wawa, Lady Dunn, 107,525; Welland, Welland County, 393,496; Wiarton, Bruce Peninsula and District, 308,442; Windsor: Hotel Dieu, 193,051; Windsor Western Hospital, 1,718.874; Accounts under \$105,000-1,911,306.

Convalescent and Rehabilitation Hospitals (\$1,980,210):

St. Catharines, Niagara Peninsula Rehabilitation Centre, 1,767,673; Accounts under \$105,000—212,537.

Chronic Hospitals (\$3,401,015):

Kingston, St. Mary's of the Lake, 264,516; Ottawa, Perley, 1,005,756; St. Vincent, 300,000; Sudbury, Algoma, 1,076,856; Toronto: Queen Elizabeth, 433,741; Riverdale, 235,785; Accounts under \$105,000—84,361.

Community Health Centres (\$6,281,900):

Brampton, Chinquacousy Community Health Centre Board, 133,349; Ottawa: Dalhousie Health Service, 1,416,236, Sandy Hill Community Health Centre, 199,673; Portland, Portland District CHC, 190,000; Sioux Lookout, Muskrat Dam CHC, 200,000; St. Jacobs, Woolwich Community Health Centre, 815,609; Toronto: Anishnawbe HC, 331,289; Black Creek Community HC, 306,000; Centre for Women's Health, 146,000; Dr. Frank O'Leary CHC, 135,000; East End Health Services, 208,000; Lawrence

Heights, 800,000; Planned Parenthood, 425,000; Women's Detox Centre, 536,000; Tweed, Tweed and Area CHC, 200,000; Accounts under \$105,000—239,744.

Colleges and Universities (\$500,000): Kingston, Queen's University, 500,000.

Community Health Services (\$567,263): London, Community Health Services, 567,263.

Less: Recoveries from Other Ministries and Agencies (\$3,600,000): Northern Development and Mines, 3,600,000.

Operations of Hospitals (\$6,368,109,644):

Ajax, Ajax and Pickering General, 19,018,214; Alexandria, Glengarry Memorial, 4,397,919; Alliston, Stevenson Memorial, 7,362,847; Almonte, Almonte General, 4,638,119; Arnprior, Arnprior and District Memorial, 6,770,811; Atikokan, Atikokan General, 2,737,035; Barrie, Royal Victoria, 38,614,483; Barry's Bay, St. Francis Memorial, 3,880,275; Belleville, Belleville General, 44,310,290; Blind River, St. Joseph's General, 4,749,335; Bracebridge, South Muskoka Memorial, 10,785,570; Brampton, Peel Memorial, 71,046,104; Brantford: Brantford General, 39,747,835; St. Joseph's Hospital, 14,428,327; Brockville: Brockville General, 15,957,587; St. Vincent De Paul Hospital, 9,187,365; Burlington, Joseph Brant Memorial, 43,688,637; Cambridge, Cambridge Memorial, 35,817,210; Campbellford, Campbellford Memorial, 6,651,958; Carleton Place, Carleton Place and District Memorial, 3.802.289; Chapleau, Chapleau General, 2.841.346; Chatham; Public General Hospital, 27,442,859; St. Joseph's Hospital, 17,546,714; Chesley, Chesley and District Memorial, 1,718,935; Clinton, Clinton Public Hospital, 4,909,658; Cobourg, Cobourg District General, 10,490,020; Cochrane, Lady Minto Hospital, 6,442,869; Collingwood, General and Marine Hospital, 11,240,610; Cornwall: Cornwall General, 18,281,104; Hotel Dieu Hospital, 23,246,459; Deep River, Deep River Hospital, 3,173,903; Dryden, Dryden District General, 6,891,336; Dunnville, Haldimand War Memorial, 6,057,630; Durham, Durham Memorial, 2,741,802; Elliot Lake, St. Joseph's General, 10,262,764; Englehart, Englehart and District, 2,836,163; Espanola, Espanola General, 4,745,007; Exeter, South Huron Hospital, 3,202,097; Fergus, Groves Memorial Community, 7,605,664; Fort Erie, Douglas Memorial, 7.000,425; Fort Frances, Riverside Health Care Facility, 12,914,225; Geraldton, Geraldton District, 4,690,074; Goderich, Alexandra Marine and General, 9,646,747; Grimsby, West Lincoln Memorial, 9,479,269; Guelph: Guelph General, 25,076,138; St. Joseph's, 23,400,254; Hagersville, West Haldimand General, 5,869,262; Halton Hills, Georgetown and District Memorial, 7,520,633; Hamilton: Chedoke-McMaster Hospitals, 129,634,622; Hamilton Civic Hospital, 185,377,352; St. Joseph's Hospital, 115,264,309; St. Peter's Hospital, 17,793,454; Hanover, Hanover and District Hospital, 7,623,707; Hawkesbury, Hawkesbury and District General, 10,339,135; Hearst, Notre Dame Hospital, 7,059,942; Hornepayne, Hornepayne Community, 2,132,219; Huntsville, Huntsville District Memorial, 12,486,556; Ingersoll, Alexandra Hospital, 7,287,047; Iroquois Falls, Anson General Hospital, 4,112,298; Kapuskasing, Sensenbrenner Hospital, 8,355,107; Kemptville, Kemptville District Hospital, 4,507,524; Kenora, Lake-ofthe-Woods Hospital, 14,047,805; Kincardine, Kincardine and District General, 5,377,135; Kingston: Hotel Dieu Hospital, 46,223,754; Kingston General, 95,221,389; Ongwanada Hospital, 1,600,660; St. Mary's-of-the-Lake, 14,807,884; Kirkland Lake, Kirkland Lake and District, 11,637,258; Kitchener: Freeport Hospital, 20,495,343; Kitchener-Waterloo Hospital, 72,694,930; St. Mary's General, 35,625,125; Leamington, Leamington District Memorial, 12,502,536; Lindsay, Ross Memorial, 22,589,044; Listowel, Listowel Memorial, 6,277,659; Little Current, Manitoulin Health Centre, 6,909,269; London: Parkwood Hospital, 26,248,629; St. Joseph's Health Centre, 99,274,097; St. Mary's Hospital, 10,503,815; University Hospital, 101,543,260; Victoria Hospital, 181,060,254; Manitouwadge, Manitouwadge General, 2,436,580; Marathon, Wilson Memorial General, 2,413,219; Markdale, Centre Grey General, 3,507,903; Markham, Markham Stouffville Hospital, 29,833,097; Matheson, Bingham Memorial, 2,919,852; Mattawa, Mattawa

General, 2,913,751; Meaford, Meaford General, 5,252,274; Midland, Huronia District Hospital, 12,798,504; Milton, Milton District Hospital, 11,235,824; Mississauga: Credit Valley Hospital, 69,730,122; Mississauga Hospital, 76,191,033; Moosonee, James Bay General, 5,348,395 Mount Forest, Louise Marshall Hospital, 3,719,219; Napanee, Lennox and Addington County, 7,461,680; New Liskeard, Temiskaming Hospital, 11,049,553; Newbury, Four Counties General, 4,240,876; Newcastle, Bowmanville Memorial Hospital, 14,177,858; Newmarket, York County, 46,329,258; Niagara Falls, Greater Niagara General, 35,949,387; Niagara-on-the-Lake, Niagara Hospital, 2,591,596; Nipigon, Nipigon District Memorial, 2,645,152; North Bay: North Bay Civic Hospital, 22,440,234; North Bay and District Health Centre, 110,829; St. Joseph's General Hospital, 19,562,648; Oakville, Oakville-Trafalgar Memorial, 41,098,245; Orangeville, Dufferin Area Hospital, 11,390,115; Orillia, Orillia Soldiers' Memorial, 27,477,117; Oshawa, Oshawa General, 78,597,590; Ottawa: Children's Hospital of Eastern Ontario, 53,515,260; Elisabeth Bruyere Health Centre, 18,181,127; Hospital Montfort, 27,165,754; Ottawa Civic, 172,740,506; Ottawa General, 102,578,369; Perley Hospital, 10,514,742; Queensway-Carleton Hospital, 30,877,410; Riverside Hospital, 30,948,122; Royal Ottawa Rehabilitation Unit. 15,179,988; Salvation Army Grace, 21,802,075; St. Vincent, 31,344,637; Owen Sound, Grey Bruce Regional Health Unit, 45,210,278; Palmerston, Palmerston General, 3,604,819; Paris, Willett Hospital, 6,232,257; Parry Sound: Parry Sound General, 9,703,740; St. Joseph's, 4,102,257; Pembroke: Pembroke Civic, 10,797,308; Pembroke General, 13,908,953; Penetanguishene, Penetanguishene General, 7,002,358; Perth, Great War Memorial, 7,182,848; Peterborough: Peterborough Civic, 44,681,664; St. Joseph's General, 28,428,045; Petrolia, Charlotte E. Englehart Hospital, 6,719,637; Picton, Prince Edward County Memorial, 6,333,057; Port Colborne, Port Colborne General, 9,089,753; Port Hope, Port Hope and District, 4,818,363; Red Lake, Margaret Cochenour Memorial, 3,804,321; Renfrew, Renfrew Victoria Hospital, 7,898,587; Richmond Hill, York Central, 38,024,054; Sarnia: Sarnia General, 34,137,650; St. Joseph's, 35,349,723; Sault Ste. Marie: Plummer Memorial Public, 34,045,917; Sault Ste. Marie General Hospital, 29,159,805; Scugog, Community Memorial, 5,066,142; Seaforth, Seaforth Community, 4,047,852; Shelburne, Shelburne District, 2,519,397; Simcoe, Norfolk General, 17,805,638; Sioux Lookout, Sioux Lookout General, 3,837,457; Smiths Falls, Smiths Falls Community, 12,506,319; Smooth Rock Falls, Smooth Rock Falls Hospital, 2,583,936; Southampton, Saugeen Memorial, 3,761,569; St. Catharines: Hotel Dieu Hospital, 35,930,660; St. Catharines General, 44,025,121; Shaver Hospital Chest Disease, 8,295,607; St. Mary's, St. Mary's Hospital, 4,092,374; St. Thomas, St. Thomas Elgin General, 35,143,813; Stratford, Stratford General, 30,893,360; Strathroy, Strathroy Middlesex General, 11,651,515; Sturgeon Falls, West Nipissing General, 9,087,964; Sudbury: Laurentian Hospital, 41,980,447; Sudbury General, 40,912,087; Sudbury Memorial, 32,246,129; Sudbury Memorial Hospital, Copper Cliffe, 369,701; Terrace Bay, McCausland Hospital, 2,849,319; Thornhill, Vaughan Glen, 6,044,352; Thunder Bay: General Hospital of Port Arthur, 27,251,915; Hogarth-Westmount Hospital, 11,608,494; McKellar General, 42,244,394; St. Joseph's General, 21,995,460; Tillsonburg, Tillsonburg District Memorial, 12,824,085; Timmins: Porcupine General, 6,226,674; St. Mary's General, 23.090.007; Timmins District, 397.574; Toronto: Baycrest, 30.709.194; Bloorview Children's Hospital, 9,573,859; Casey House c/o St. Michael's, 2,574,885; Central Hospital, 15,893,058; Clarke Institute, 27,529,500; Doctor's Hospital, 32,973,236; Donwood Institute, 4,737,463; Etobicoke General, 50,783,389; Hillcrest, 5,256,430; Hospital for Sick Children, 178,496,181; Hugh MacMillan Medical Centre, 12,709,021; Humber Memorial, 38,416,366; Lyndhurst, 8,204,074; Mount Sinai, 104,089,298; North York Branson, 47,746,184; North York General, 64,447,618; Northwestern General, 33,174,258; Orthopaedic and Arthritic Hospital, 13,763,685; Princess Margaret, 54,558,896; Providence Hospital, 19,864,806; Queen Elizabeth, 39,956,806; Queensway General, 38,450,761; Riverdale, 39,753,671; Runnymede, 6,868,269; Salvation Army Grace, 9,129,003; Scarborough Centenary, 82,351,276; Scarborough General, 82,136,514; Scarborough Grace General, 42,659,605; St. Bernard's Convalescent, 1,971,152; St. John's. 10,489,996; St. Joseph's Health Centre, 86,440,751; St. Michael's Hospital, 139,730,627; Sunnybrook Medical Centre, 174,367,142; Toronto East General,

89,410,993; Toronto General, 199,134,084; Toronto Western, 127,910,981; Wellesley, 98,424,207; West Park Hospital, 30,421,598; Women's College, 59,968,709; York Finch General, 38,326,750; Trenton, Trenton Memorial, 14,515,831; Uxbridge, Cottage Hospital, 4,475,403; Walkerton, County of Bruce General, 7,458,741; Wallaceburg, Sydenham District, 8,822,512; Wawa, Lady Dunn, 3,109,770; Welland, Welland County General, 32,263,472; Whitby, Whitby General, 9,804,275; Wiarton, Bruce Peninsula Health Service, 4,094,506; Winchester, Winchester District Memorial, 10,174,992; Windsor: Hotel Dieu of St. Joseph, 47,271,131; Metropolitan General, 41,933,799; Salvation Army Grace, 34,817,835; Western (I.O.D.E. Unit), 36,954,434; Western Riverside, 9,036,385; Wingham, Wingham and District, 7,319,507; Woodstock, Woodstock General, 21,378,803.

Operation of Related Facilities (\$318,832,626):

Alexandria, Glengarry Memorial Hospital, 128,756; Belleville, Belleville General Hospital, 565,900; Brampton, Peel Memorial Hospital, 534,079; Brantford, Lansdowne Children's Centre, 763,800; Cambridge, Cambridge Memorial Hospital, 217,000; Chatham: Kent County Children's Treatment Centre, 1,225,198; St. Joseph's Hospital, 123,245; Cobourg, Sidbrook Private Hospital, 1,224,537; Cornwall, Cornwall General Hospital, 501,900; Guelph, Homewood Sanitarium (9020), 20,272,442; Hamilton, Chedoke-McMaster Hospitals, 440,603; Hawkesbury, Hawkesbury and District General Hospital, 198,025; Kapuskasing, Sensenbrenner Hospital, 192,134; Kingston: Institute of Psychotherapy, 643,429; Kingston General Hospital, 354,800; Kitchener: Kitchener-Waterloo Hospital, 309,200; Rotary Children's Centre, 1,750,900; Lakefield, Lakefield Private Hospital, 306,222; London: Grace Villa, 2,536,538; Thames Valley Children's Centre, 3,343,339; The Dale Home, 221,900; Victoria Hospital, 905,300; Mississauga: Erinoak Children's Treatment Centre, 2,425,669; Mississauga Hospital, 787,558; Moonsonee, Moose Factory General Hospital, 3,875,363; New Liskeard, Temiskaming Hospital, 120,433; Newmarket, York County Hospital, 369,200; Niagara Falls, Greater Niagara General Hospital, 217,400; North Bay, North Bay Civic Hospital, 117,961; Oshawa: Grandview Children's Treatment Centre, 1,399,800; Oshawa General Hospital, 223,900; Ottawa: Canadian Hospital Association, 361,150; Canadian Red Cross Society, 55,434,200; Children's Hospital of Eastern Ontario, 1,030,824; Canadian Red Cross Society, 22,128,266; Elisabeth Bruyere Health Centre, 167,876; M.I.S. Project, 289,211; National Defence Medical Centre, 8,504,412; Ottawa Children's Treatment Centre, 1,940,700; Ottawa Civic Hospital, 265,506; Ottawa General Hospital, 585,253; Ottawa Royal (Psychiatric) Hospital, 22,301,702; Penetanguishene, Beechwood Private Hospital, 594,106; Perth, Wisemans Private Hospital, 999,079; Peterborough: Five Counties Children's Treatment Centre, 1,684,013; Peterborough Civic Hospital, 378,900; Richmond Hill, York Central Hospital, 164,400; Sarnia, Sarnia and District Children's Centre, 1,131,100; Sault Ste. Marie: Plummer Memorial Public Hospital, 223,400; Rotary Children's Centre, 640,000; Sioux Lookout, Nursing Stations, 1,025,784; Sioux Lookout Federal Hospital, 3,401,862; St. Catharines: Niagara Peninsula Children's Centre, 1,486,000; Niagara Peninsula Rehabilitation, 3,321,800; Sudbury: Laurentian Hospital, 192,227; Sudbury Algoma Hospital, 6,248,913; Thornhill, Shouldice Hospital, 2,922,570; Thorold, Maplehurst Hospital, 956,751; Thunder Bay: George Jeffrey Children's Treatment Centre, 1,133,400; McKellar General Hospital, 124,792; Timmins, Cochrane Temiskaming Association, 584,600; Toronto: Bellwood Health Services Inc., 1,315,924; Canadian Standards Association, 128,200; Centre Medico-Social Community, 133,318; Dewson Private Hospital, 866,862; Don Mills Surgical Unit Limited, 1,013,874; Ernst and Young, 500,000; Hospital Council for Metro Toronto, 214,182; Hospital for Sick Children, 1,323,196; Hugh MacMillan Medical Centre, 1,346,273; M.O.R.E., 1,406,740; North York General Hospital, 992,900; Ontario Cancer Treatment and Research Foundation, 109,628,712; Ontario Council of Teaching Hospitals, 500,000; Ontario Hospital Association, 3,221,189; Scarborough Centenary Hospital, 178,600; Scarborough General Hospital, 174,000; St. Joseph's Infirmary, 1,196,683; Sunnybrook Medical Centre, 291,360; Toronto General Hospital, 107,282; Toronto Rehabilitation Centre, 4,417,000; University of Toronto-Eye Bank, 356,100; 570081 Ontario Ltd., (Institute of Traumatic

Restorative Surgery), 342,489; Welland, Welland County General Hospital, 327,362; Windsor: Children's Rehabilitation Centre of Essex, 916,719; Hotel Dieu of St. Joseph Hospital, 106,715; Remedial Speech Children's Treatment Centre, 237,332; Winnipeg, Canadian Organ Replacement, 197,200; Woodstock: Woodstock General Hospital, 242,300; Woodstock Private Hospital, 643,548; Accounts under \$105,000—1,725,722.

Less: Recoveries from Other Ministries and Agencies (\$1,738,484): Workers' Compensation Board, 1,738,484.

Grants to Compensate for Municipal Taxation (\$4,076,175): Accounts under \$100,000—4,076,175.

Clinical Education (\$189,116,300):

Cornwall, Cornwall General Hospital, 143,817; Fort Frances, Riverside Health Care, 154,684; Hamilton: Chedoke-McMaster Hospitals, 19,221,781; Hamilton Civic, 1,253,558; McMaster University, 1,688,071; St. Joseph's Hospital, 1,039,314; Kenora Lake-of-the-Woods Hospital, 184,725; Kingston: Hotel Dieu Hospital, 2,634,885; Kingston General Hospital, 13,095,165; Queen's University, 580,890; London: St. Joseph's Health Centre, 6,003,565; University of Western Ontario, 862,367; University Hospital, 6,633,149; Victoria Hospital, 12,184,469; Mount Brydges, Southwest Middlesex Health Centre, 537,163; Ottawa: Children's Hospital of Eastern Ontario, 17,124,741; Elisabeth Bruyere Health Centre, 970,466; Ottawa Civic Hospital, 2,528,441; Ottawa General Hospital, 1,998,632; Royal Ottawa Rehabilitation Unit, 569,115; University of Ottawa, 1,543,216; Sturgeon Falls, West Nipissing General, 133,524; Thunder Bay, McKellar General Hospital, 326,819; Toronto: Clarke Institute of Psychiatry, 869,547; Doctors Hospital, 539,238; Hospital for Sick Children, 2,200,798; Mount Sinai Hospital, 1,857,260; North York Branson Hospital, 389,404; North York General Hospital, 960,069; Post Graduate Payroll Toronto General, 54,244,860; Princess Margaret Hospital, 719,975; Scarborough General Hospital, 214,640; St. Joseph's Health Centre, 106,272; St. Michael's Hospital, 2,592,144; Sunnybrook Medical Centre, 2,816,234; The Michener Institute, 10,438,643; Toronto General Hospital, 6,245,171; Toronto Western Hospital, 2,431,197; University of Toronto, 4,251,613; Wellesley Hospital, 1,884,495; Women's College Hospital, 1,028,654; Wingham, Wingham and District Hospital, 111,041; Accounts under \$105.000—3.802.488.

Grants to Compensate for Municipal Taxation - Psychiatric Hospitals (\$362,325).

Extended Care Program (\$455,383,920).

Payments made for services and for care provided by physicians and practitioners under the Health Insurance Plan (\$4,692,460,117).

Ontario Drug Benefit Plan (\$754,790,396).

Health Promotion Program (\$4,320,448):

Brant County Health Unit, 309,000; East York Health Unit, 147,000; Laurentian University, 309,000; Ontario Counsel in Smoking, 250,000; Ontario Prevention Clearing House, 691,648; Regional Municipality of Ottawa-Carleton, 142,000; Regional Municipality of York, 309,000; Accounts under \$105,000—2,162,800.

Home Care Assistance (\$368,323,324):

Belleville, Hastings and Prince Edward, 7,679,077; Brampton, Peel Regional, 11,682,825; Brantford, Brant County, 5,855,017; Brockville, Leeds, Grenville, 7,490,088; Burlington, Halton Region, 8,269,062; Chatham, Kent-Chatham, 4,859,721; Clinton, Huron County, 2,117,189; Cornwall, Eastern Ontario, 12,581,370; Guelph, Wellington-Dufferin, 9,843,469; Hamilton, Hamilton-Wentworth, 21,552,571; Huntsville, Muskoka-East Parry Sound, 3,376,031; Kenora, Northwestern, 3,441,080; Kingston, Kingston Frontenac,

9,894,671; Kirkland Lake, Timiskaming, 1,493,142; Lindsay, Haliburton, Kawartha, Pine Ridge District, 8,735,941; London, Middlesex-London, 16,359,519; Midhurst, Simcoe County, 10,688,338; Newmarket, York Regional, 8,148,208; North Bay, North Bay and District, 5,456,114; Oshawa, Durham Region, 9,314,975; Ottawa, Ottawa Carleton, 36,525,638; Owen Sound, Grey-Bruce, 7,571,599; Parry Sound, Parry Sound, 1,413,139; Pembroke, Renfrew County, 7,361,172; Peterborough, Peterborough, 5,441,812; Sarnia, Sarnia Lambton, 4,574,619; Sault Ste. Marie, Algoma, 4,653,167; Simcoe, Haldimand-Norfolk, 8,018,122; St. Catharines, Niagara Region, 9,396,222; St. Thomas, Elgin-St. Thomas, 3,163,364; Stratford, Perth County, 1,995,837; Sudbury, Sudbury and District, 8,915,615; Thunder Bay, Thunder Bay, 4,747,177; Timmins, Porcupine, 2,974,586; Waterloo, Waterloo Regional, 9,564,469; Willowdale, Metropolitan Toronto, 66,918,829; Windsor, Windsor-Essex, 12,526,239; Woodstock, Oxford County, 3,357,210; Accounts under \$105,000—366,100.

Arthritis Society - Ontario Division (\$3,480,182).

Placement Coordination Services (\$4,938,520):

Brampton, Peel Regional, 305,446; Brantford, Victorian Order of Nurses, 111,582; Brockville, Leeds, Lanark and Grenville, 270,063; Chatham, Victorian Order of Nurses, 116,188; Cornwall, Eastern Counties, 190,495; Guelph, St. Joseph's Hospital, 305,343; Hamilton, Victorian Order of Nurses, 344,616; Kingston, Kingston Frontenac, 124,589; Kitchener, St. Mary's General Hospital, 284,642; London, Victorian Order of Nurses, 422,103; Newmarket, York Branch Victorian Order of Nurses, 174,333; Oakville, Placement Coordination Service of Halton Inc., 193,933; Oshawa, Durham Region Placement Coordination, 139,748; Ottawa, Ottawa-Carleton Placement Coordination, 405,946; Peterborough, Family Counselling Service, 189,808; Sarnia, Victorian Order of Nurses, 151,401; Sault Ste. Marie, Victorian Order of Nurses, Algoma, 129,595; Simcoe, Norfolk General Hospital, 112,425; Sudbury, Manitoulin Sudbury District Placement Coordination Service, 258,028; Thorold, Niagara Placement Coordination, 245,652; Thunder Bay, Thunder Bay District Placement, 167,663; Timmins, Placement Coordination Service Porcupine Health Unit, 113,932; Windsor, Victorian Order of Nurses, 180,989.

Underserviced Area Plan (\$11,109,809):

Canadian National Institute for the Blind, 132,090; V. Cheng, 118,404; A. Dunn, 121,456; Lady Dunn General Hospital, 145,320; J. I. Mallett, 183,748; Nipigon District Memorial Hospital, 148,675; Northern Outreach Program, 737,864; Northwestern Health Unit, 114,309; Parry Sound District General Hospital, 236,402; Township of Rutherford and George Island, 131,751; J. D. Taylor, 146,751; J. E. H. Von Herbing, 150,550; The Wright Clinic, 113,006; Accounts under \$105,000—8,629,483.

Northern Travel Program (\$9,868,588).

Independent Health Facilities (\$661,330).

Provincial Aid re Homes for Special Care (\$75,894,994).

Community Mental Health Facilities (\$122,626,959):

Alliston, Stevenson Memorial Hospital, 281,336; Atikokan, Atikokan General Hospital, 224,218; Aurora, New Directions, 146,801;

Barrie: Co-operative Housing Program, 154,067; Royal Victoria Hospital, 851,309; Belleville: Belleville General Hospital, 843,120; Community Mental Health Program, 527,825; Youth Habilitation (Quinte), 158,311; Bracebridge, Community Mental Health Services, 1,082,348; Brampton: Friends and Advocates-Peel, 181,447; Peel Activities Rehabilitation, 893,891; Peel Memorial Hospital, 731,859; Brantford: Alternatives, 275,249; Brantford General Hospital, 186,366; Brantford Psychiatric Day Therapy, 412,891; Ethnic Counselling Network, 121,261; Brockville: Brockville Friendship Centre,

349,982; Leeds and Grenville Community Mental Health, 476,405; Leeds Grenville Phased Housing, 464,163; Burlington: Joseph Brant Memorial Hospital, 682,649; Summit Halfway House Inc., 411,124;

Cambridge, Cambridge Memorial Hospital, 484,952; Campbellford Memorial Hospital, 143,259; Chatham: Post Hospital Assertive Community Program, 179,322; Public General Hospital, 656,008; Rehabilitation Action Program, 118,312; Structured/Co-Op Housing, 514,672; William House, 353,926; Cobourg, Cobourg District General Hospital, 499,464; Cochrane, Minto Counselling Expansion, 465,889; Collingwood, General and Marine Hospital, 572,631; Cornwall: Chez Soi Residence, 342,297; Cornwall General Hospital, 1,240,735;

Downsview: Community Occupational Therapy Association, 2,165,428; Youth Clinical Service, 453,146; Dryden, Dryden District General, 364,728; Dunnville, True Experience Work Program, 136,956;

Etobicoke: Mental Health Centre, 415,719; Friends and Advocates Centre, 281,203;

Fonthill: C.M.H.A. Welland Branch Regional Housing, 162,947; Niagara Housing Program, 265,665; Fort Frances: Anishinabeg Community Counselling, 165,749; Canadian Mental Health Association Clubhouse, 118,239; Riverside Health Care Facility, 632,258;

Geraldton, North of Superior Community Mental Health, 446,438; Goderich, Alexandra Marine and General, 452,643; Guelph: Community Mental Health Clinic, 118,286; Community Mental Health Council, 2,137,074; Guelph/Wellington Group Home, 142,245; Homes for Psychiatric Rehabilitation, 260,797; One to One Support Program, 164,706; Wellington County Psychoger, 259,614;

Hamilton: Canadian Mental Health Assoc., 697,997; Hamilton Program for Schizophrenia, 1,184,532; Mental Health Promotion, 258,533; St. Joseph's Hospital, 1,200,685; Supportive Housing Program, 217,271; Wellington Psychiatric Outreach, 348,471; Hawkesbury, Hawkesbury and District General, 811,305;

Inglewood, Peace Ranch, 350,103;

Kapuskasing: Hearst/Kapuskasing/Smooth Rock Counselling Service, 640,463; Supportive Independent Living, 278,383; Kenora: Kenora Community Residential Resources, 427,446; Lake-of-the-Woods Hospital, 882,459; Northland Residential Support, 144,541; Kingston: Community Activity Centre, 211,426; Community Crisis Service, 372,099; Kingston Friendship Homes Inc., 287,274; Mental Health Home Services, 592,569; Kirkland Lake: Community Contact/Community Mental Health Association, 149,677; Timiskaming Mental Health Program, 638,189; Kitchener: Cambridge Club, 155,278; Kitchener-Waterloo Hospital, 939,595; Waterloo Regional Homes, 513,023; Waterloo Regional Homes For M.H. Inc., 223,412;

Lindsay: Canadian Mental Health Assoc., 300,116; Ross Memorial Hospital, 399,358; London: Extended Campus Programs University of Western Ontario, 420,218; Men's Mission and Rehabilitation, 118,309; University Hospital, 739,061; Victoria Hospital, 522,608; Western Ontario Therapeutic, 1,136,027; Wotch - Exeter Centre, 233,468; Wotch Activity Learning Centre, 145,121; Wotch Housing Program, 172,160; Wotch Permanent Housing, 248,493; Lucan, Crest Centre, 672,697;

Midland, Wendat Committee Support Program, 214,887; Mississauga: Credit Valley Hospital, 300,907; Mississauga Hospital, 1,213,970; Supportive Housing In Peel, 624,962; Moosonee, James Bay General Hospital, 487,456;

Napanee, Lennox and Addington County, 238,384; Newmarket: Anglican Houses, 118,715;

Co-ordinating Advisory Committee, 164,450; York County Hospital, 105,001; York Regional Mental Health, 252,718; York Support Services, 317,466; Niagara Falls, Greater Niagara General, 321,090; North Bay: Case Management Program, 264,980; CMHA/North Bay Branch Drop-In, 186,151; Crisis Centre, 120,708; Drop In Social Centre Program, 425,861; North Bay Housing Community Mental Health Association, 309,532; Rehabilitation Resources, 106,598; North York: Friends and Advocates of North York, 271,046; Seneca College of Applied Arts, 204,517;

Oakville: Halton Work Programme, 455,694; North Halton Mental Health, 499,256; Oakville Re-entry Homes, 153,302; Oakville-Trafalgar Memorial, 489,852; Oasis, 217,225; Orillia, Orillia Soldiers' Memorial, 508,841; Oshawa: COPE, 180,090; Education and Family Support, 117,724; Housing Program Co-operative Residence, 1,623,468; Oshawa General Hospital, 1,218,963; Whitby Clubhouse, 261,721; Ottawa: Causway Work Centre II, 426,889; Children's Hospital of Eastern Ontario, 171,649; Community Progress, 322,148; Family Service Centre Social, 202,476; Hopital Montfort, 593,015; Northern Ontario Francophone, 693,222; Ottawa Civic Hospital, 156,372; Ottawa General Hospital, 1,335,185; Queensway-Carleton Hospital, 171,647; Regional Case Management Program For Ottawa, 255,885; Salus Corporation Residential Care, 958,774; Owen Sound: Bruce Primary Counselling, 274,060; Community Network Support Team, 159,522; Grey Bruce Community Housing, 173,311; Grey Bruce Housing Project, 233,021; Grey Primary Counselling, 186,049; Grey-Bruce Community Health, 174,717; Grey-Bruce Mental Health System, 120,298; Union Place, 374,984;

Pembroke: Pembroke General Hospital, 445,666; Renfrew County and District Health, 148,954; South Renfrew Mental Health, 257,834; Peterborough: CMHA/Peterborough, 196,202; Peterborough Civic Hospital, 1,008,773; Supervised Housing Level I, 271,058;

Red Lake, Margaret Cochenour Memorial, 258,158; Renfrew, Renfrew Victoria Hospital, 167,235; Richmond Hill, York Central Hospital, 542,556;

Sarnia: Community Integration Program, 415,206; Lambton Health Unit Community Mental Health, 134,149; Mental Health Sarnia Lambton, 139,612; Sarnia General Hospital, 389,665; Sault Ste. Marie: Algoma Community Psychiatric Case Management, 278,748; Canadian Mental Health (Sault Ste. Marie), 162,285; Canadian Mental Health Association. 266,001; Plummer Memorial Public, 1,252,347; Scarborough, Mental Health Coordinating Group, 256,738; Simcoe: Abel Enterprises, 195,622; Adult Mental Services Haldimand, 629,739; Sioux Lookout, Sioux Lookout General Hospital, 206,622; Smiths Falls, Community Mental Health Service, 560,689; Southampton, Bruce Shoreline Family, 279,306; St. Catharines: Niagara Community Mental Health, 346,655; St. Catharines General Hospital, 346,094; St. Thomas: Community Mental Health Elgin Activity, 202,214; Mental Health Elgin Cooperative, 291,852; Stratford: Perth County Branch Housing, 329,254; Stratford General Hospital, 569,706; Strathroy, S.E.A.R.C.H. Community Services, 214,636; Sturgeon Falls, West Nipissing General Hospital, 328,122; Sudbury: Canadian Mental Health Association Housing, 131,650; Canadian Mental Health Association, 210,402; Sudbury Algoma Hospital, 1,764,365; Sudbury General Hospital, 1,730,491;

Thunder Bay: Alpha Court Non-Profit Housing Corporation, 264,685; Alpha Court Non-Profit Housing, 198,096; C.M.H.A.-New Directions, 229,339; McKellar General Hospital, 293,618; Mental Health - Co-operative Housing, 143,193; Rehabilitation Action Program, 177,564; Wequedong Lodge, 151,916; Timmins: C.M.H.A. Housing Program, 403,759; St. Mary's General Hospital, 406,195; Timmins Lifeline Program, 186,055; Toronto: Adjustment Into Society Inc., 290,500; Anglican House Transitional M12, 314,206; Anglican Houses Whitby, 335,235; Applause Community Development Corp., A-Way Express, 183,960; Baycrest Hospital, 840,548; Bayview Community Services, 241,284; Boundless Adventures Inc., 274,300; Case Management Hostels, 1,905,202; Clarke Institute of Psychiatry, 347,533; Co-ordinator Mental Health, 198,548; Community

Housing Alternatives, 523,391; Community Housing Support Services, 342,072; Connect Housing Service, 494,150; East York Mental Health, 200,954; Eden House Program, 312,832; Etobicoke General Hospital, 454,897; Evac, Toronto, 281,322; George Brown College for Youth, 210,526; George Brown College Rehabilitation, 236,701; Gerstein Centre, 1,650,203; Getting in Touch, 133,432; Homeward Mental Health Project, 237,443; Hong Fook Mental Health Service, 391,257; Hospital for Sick Children, 1,101,106; Hostel Outreach Program, 277,734; Housing Etobicoke, 547,813; Humber Memorial Hospital, 685,323; Incest Survivor Group, 153,070; Madison Avenue Residence, 1,057,630; Margaret Fraser House, 373,364; Mental Health Program Placement, 979,200; Mental Health Ontario Community Development, 2,092,151; Mount Sinai Hospital, 177,074; New Outlook Central Toronto, 432,818; North York Branson Hospital, 153,264; North York General Hospital, 588,144; Northwestern General Hospital, 475.425; Ontario Association Distress Centre, 193.822; Ontario Friends of Schizophrenia, 200,905; Opportunity for Advancement, 140,944; Parkdale Activity and Recreation, 690,127; Progress Place Club House, 965,350; Progress Place Co-operative Living, 363,290; Progress Place Cooperative, 429,881; Reena Foundation - Chai Tikva, 300,351; Regeneration House, 642,682; Rehabilitation Action Program, 273,495; Salvation Army Day Care, 580,189; Salvation Army Transition Employment Program, 156,955; Scarborough Apartments, 223,790; Scarborough Centenary Hospital, 588,761; Scarborough General Hospital, 671,381; Scarborough Grace General Hospital, 333,037; Sistering, 466,293; St. Christopher House, 163,442; St. Joseph's Health Centre, 532,725; St. Jude Homes for the Homeless, 167,960; Street Haven Joubert House, 107,190; Sunnybrook Medical Centre, 449,031; Supportive Housing Coalition, 361,724; Toronto East General Hospital, 1,508,868; Toronto General Hospital, 1,356,859; Trinity Square Cafe, 213,416; West Park Hospital, 211,722; Wilkinson Housing Program, 150,488; Women's College Hospital, 838,538; Women's Counselling Referral, 308,447; Woodgreen Community Centre, 126,421; York Finch General Hospital, 147,314;

Vanier, Hebergement Renaissance Inc., 271,454;

Wallaceburg, Sydenham District, 133,724; Waterloo: Aftercare Service Co-ordination, 335,228; Victoria House - Social and Recreation, 162,613; Welland: Gateway Residence of Niagara, 217,120; Welland County General, 402,880; Weston, Etobicoke Mental Health, 307,231; Whitby, Whitby McKay/Floyd Residence, 276,065; Wiarton, Bruce Peninsula Co-operative Residence, 183,705; Windsor: Canadian Mental Health Cooperation, 222,102; Community Affirmative Management Program, 847,778; Psychiatric Support Services, 316,275; The Hospice of Windsor, 115,350; Western (I.O.D.E. Unit), 899,089; Windsor Y.M.-Y.W.C.A., 311,731; 24 Hour Support Program, 414,742; Woodstock, Woodstock General Hospital, 107,995; Accounts under \$105,000—6,595,785.

Ontario Mental Health Foundation (\$495,600).

Alcohol and Drug Dependency (\$50,341,253):

Aurora: Addiction Services for York, 226,090; Addiction Treatment Service, 281,721; Barrie: Royal Victoria Hospital, 588,066; Simcoe Outreach Services, 409,745; Belleville, Addictions Training Assessment, 215,686; Blind River, Anishnable Naadmaagi, 120,000; Bracebridge, Addiction Outreach for Muskoka, 177,746; Brampton: Assessment Referral Case Management, 361,776; Peel Memorial Hospital, 302,013; Brantford: Alcohol/Drug Abuse Assessment Referral Centre, 162,497; Brant Alcove Rehabilitation, 180,114; Brant County Youth Addiction, 140,845; Brockville, Brockville General Hospital, 109,733; Burlington: Halton Adapt Youth Program, 183,935; Halton Alcohol and Drug Addiction, 283,494; Carleton Place, Carleton Place Alwood Recreation, 474,384; Chatham, Kent City Alcohol Day Care, 334,387; Clinton, Huron Addiction Assessment, 165,971; Cornwall General Hospital, 501,549; Downsview, Youth Clinical Services, 123,002; Eastern Ontario Addictions, 180,002; Elliot Lake: Addiction Counselling, Family, 166,183; St. Joseph's General Hospital, 546,760; Geraldton, North of Superior Assessment, 224,143; Guelph:

Alcohol Day Treatment Program, 666,761; Homewood Sanitarium (9020), 402,727; Stonehenge Therapeutic, 618,783; Hamilton; Assessment and Referral Centre, 383,060; Alternatives for Youth, 277,946; Hamilton Civic Hospital, 724,242; St. Joseph's Hospital, 466,891; Hearst, La Maison Renaissance Inc., 516,534; Kapuskasing, North Cochrane Addiction Service, 441,742; Kenora: Lake-of-the-Woods Hospital, 748,827; Sacred Circle-People Spirit, 411,404; Alcohol and Drug Day Treatment, 261,640; Kingston: Alcohol Referral Centre, 282,503; Hotel Dieu Hospital, 506,217; Kirkland Lake, Harmony House Inc., 234,313; Kitchener: Alcontrol Homes, 323,762; Kitchener-Waterloo Hospital, 508,197; St. Mary's General Hospital, 282,594; London, St. Joseph's Health Centre, 523,299; Milton, Hope Place for Women, 503,235; Napanee, Lennox and Addington County, 199,264; North Bay: Nipissing Detox Centre, 519,355; Nipissing District Drug Alcohol, 260,039; St. Joseph's Centre Alcohol, 1,451,982; Opasatika, Maison Arc-en-ciel, 258,894; Ottawa: Addiction Assessment South of Ottawa, 247,720; Adolescent Addiction Treatment, 113,300; Amethyst Women's Addictions, 369,812; Centretown Community Health, 292,467; Elisabeth Bruvere Health Centre, 780,799; Ottawa Royal (Psychiatric) Hospital, 779,834; Rideauwood Institute, 496,409; Youth Addiction Afterschool Program. 142,715; Owen Sound: Alcohol Assessment and Referral, 230,723; Grey Bruce Regional Health, 551,199; Youth Addictions Services, 204,128; Pembroke, Alcohol and Drug Assessment, 170,215; Peterborough, Fourcast Incorporated Substance Abuse, 274,860; Port Colborne, Port Colborne General, 712,287; Renfrew, Pathways Alcohol and Drug, 234,313; Sarnia, Sarnia General, 155,019; Sault Ste. Marie: Alcohol Substance Abuse Rehabilitation, 251,681; Plummer Memorial Public, 692,977; Assessment and Referral, 128,654; Youth Addiction Treatment Centre, 168,141; Simcoe: Addiction Assessment, 189,468; Haldimand-Norfolk Youth Alcohol Program, 120,723; Norfolk General, 541,101; Sioux Lookout, Sioux Lookout General, 185,668; Smiths Falls, Tri County Addictions, 222,324; Smooth Rock Falls, Smooth Rock Falls, 565,501; St. Catharines: Community Alcohol/Drug Program, 254,007; Hotel Dieu Hospital, 972,590; Niagara Alcohol and Drug Assessment, 134,980; Niagara Alcohol and Drug Association, 206,642; St. Thomas, Thames Valley Addiction Referral, 219,702; Stratford, Perth Addiction Assessment, 243,954; Sturgeon Falls, West Nipissing General, 123,610; Sudbury: Northern Residential Treatment, 348,939: Robins Hill Aftercare Service, 150,486; Salvation Army Addiction, 254,169; Sudbury, Algoma Hospital, 2,049,608; Thamesville, Westover Treatment Centre, 931,427; Thunder Bay: St. Joseph's General Hospital, 1,724,811; Weendahmagen Alcohol/Drug Abuse, 329,160; Timmins: Jubilee Centre, 504,785; South Cochrane Addiction Service, 241,275; Toronto: Addiction Research Foundation, 589,563; Community Addictions Outreach Program, 372,821; Community Old Persons Alcohol, 248,436; Doctors Hospital, 225,051; Humber Memorial Hospital, 484,977; Jean Tweed Treatment Centre, 889,576; Prevention Education and Information, 107,815; Renascent Fellowship, 2,684,969; St. Vincent De Paul Ozanam, 137,042; St. Joseph's Health Centre, 573,772; St. Michael's Hospital, 640,179; Toronto East General, 538,947; Toronto Western Hospital, 665,210; Y.M.C.A. Alcohol and Substance Abuse, 334,756; Vanier: Fraternity House Inc., 675,251; Maison Fraternité-Adolescent, 171,670; Welland, Homes for Reflection, 269,053; Williamstown, Mount Carmel House Treatment Centre, 488,195; Windsor: Brentwood Recovery Home, 802,602; Western Hospital Centre, 896,186; Woodstock, Maplewood Counselling, 172,642; Accounts under \$105,000—2,626,304.

Addiction Research Foundation (\$34,885,086).

Official Local Health Agencies - Operating Grants under the *Public Health Act* (\$168,229,199):

Belleville, Hastings and Prince Edward Counties Health Unit, 2,907,665; Bracebridge,
Muskoka-Parry Sound Health Unit, 2,377,261; Brampton, Peel Regional Health Unit,
9,304,865; Brantford, Brant County District Health Unit, 2,722,609; Brockville, Leeds,
Grenville and Lanark District Health Unit, 3,198,549; Chatham, Kent-Chatham Health Unit,
2,239,741; Clinton, Huron County Health Unit, 1,317,611; Cobourg, Haliburton, Kawartha,
Pine Ridge Health Unit, 3,394,464; Cornwall, Eastern Ontario Health Unit, 2,781,367;
Etobicoke, City of Etobicoke Health Unit, 3,140,171; Fergus, Wellington-Dufferin-Guelph
Health Unit, 2,522,560; Hamilton, Hamilton-Wentworth Health Unit, 7,505,561; Kenora,

Northwestern Health Unit, 3,234,297; Kingston, Kingston, Frontenac, Lennox Health Unit, 3,488,080; Kirkland Lake, Timiskaming Health Unit, 1,438,796; Kitchener, Waterloo Regional Health Unit, 5,539,376; London, Middlesex-London Health Unit, 6,682,926; Midhurst, Simcoe County Health Unit, 5,618,018; Newmarket, York Regional Health Unit, 6,414,515; North Bay, North Bay and District Health Unit, 2,334,235; Oakville, Halton Regional Health Unit, 5,183,422; Oshawa, Durham Regional Health Unit, 4,823,191; Ottawa, Ottawa-Carleton Regional Health Unit, 12,038,298; Owen Sound, Bruce-Grey Owen Sound Health Unit, 2,730,915; Pembroke, Renfrew County Health Unit, 2,649,252; Peterborough, Peterborough County Health Unit, 2,207,599; Sarnia, Lambton Health Unit, 2,288,945; Sault Ste. Marie, Algoma Health Unit, 2,697,641; Scarborough, City of Scarborough Health Unit, 4,526,373; Simcoe, Haldimand-Norfolk Health Unit, 2,035,237; St. Thomas, Elgin-St. Thomas Health Unit, 1,834,127; St. Catharines, Niagara Region Health Unit, 5,853,011; Stratford, Perth District Health Unit, 1,441,690; Sudbury, Sudbury and District Health Unit, 4,823,444; Thunder Bay, Thunder Bay District Health Unit, 2,827,640; Timmins, Porcupine Health Unit, 3,060,811; Toronto: Borough of East York Health Unit, 1,760,906; City of York Health Department, 1,692,198; Toronto City Health Department, 12,718,647; Willowdale, North York Health Department, 6,107,725; Windsor, Metro Windsor-Essex Health Unit. 4.875,706: Woodstock, Oxford County Health Unit. 1,788,293; Accounts under \$105,000-101,461.

Family Planning (\$16,457,703):

Belleville, Hastings and Prince Edward Counties Health Unit, 444,336; Bracebridge, Muskoka-Parry Sound Health Unit, 136,333; Brampton, Peel Regional Health Unit, 919,384; Brantford, Brant County District Health Unit, 287,370; Brockville, Leeds, Grenville and Lanark District Health Unit, 304,083; Chatham, Kent-Chatham Health Unit, 146,108; Cobourg, Haliburton, Kawartha, Pine Ridge Health Unit, 253,360; Cornwall, Eastern Ontario Health Unit, 374,152; Etobicoke, City of Etobicoke Health Unit, 314,965; Fergus, Wellington-Dufferin-Guelph Health Unit, 367,194; Hamilton, Hamilton-Wentworth Health Unit, 704,787; Kenora, Northwestern Health Unit, 311,351; Kingston, Kingston, Frontenac and Lennox Health Unit, 254,597; Kirkland Lake, Timiskaming Health Unit, 137,170; Kitchener, Waterloo Regional Health Unit, 418,385; London, Middlesex-London Health Unit, 485,342; Midhurst, Simcoe County Health Unit, 562,500; Newmarket, York Regional Health Unit, 308,191; North Bay, North Bay and District Health Unit, 313,275; Oakville, Halton Regional Health Unit, 358,137; Oshawa, Durham Regional Health Unit, 350,988; Ottawa, Ottawa-Carleton Regional Health Unit, 649,404; Owen Sound, Bruce-Grey Owen Sound Health Unit, 183,090; Pembroke, Renfrew County Health Unit, 132,582; Peterborough, Peterborough County Health Unit, 236,113; Sarnia, Lambton Health Unit, 287,443; Sault Ste. Marie, Algoma Health Unit, 252,763; Scarborough, City of Scarborough Health Unit, 650,806; Simcoe, Haldimand-Norfolk Health Unit, 204,109; St. Thomas, Elgin-St. Thomas Health Unit, 124,043; St. Catharines, Niagara Regional Health Unit, 657,761; Stratford, Perth District Health Unit, 124,385; Sudbury, Sudbury and District Health Unit, 447,151; Thunder Bay, Thunder Bay District Health Unit, 338,995; Timmins. Porcupine Health Unit, 271,622; Toronto: Borough of East York Health Unit, 416,399; City of York Health Dept., 264,600; Toronto City Health Dept., 1,926,330; Willowdale, North York Health Dept., 838,969; Windsor, Metro Windsor-Essex Health Unit, 441,496; Woodstock, Oxford County Health Unit, 177,437; Accounts under \$105,000-80,197.

Speech and Audiology Programs (\$3,318,769):

Bracebridge, Muskoka Spa, 183,447; Cornwall, Eastern Ontario Spa, 132,737; Kenora, Northwestern Spa, 231,255; Kingston, Kingston, Frontenac and Lennox, 200,321; Kirkland Lake, Timiskaming Spa, 300,666; North York, Speech and Stroke Centre, 575,006; Thunder Bay, Thunder Bay District Health Unit, 361,735; Timmins, Porcupine Spa, 165,996; Toronto: Canadian Hearing Society, 552,017; Speech Foundation of Ontario, 505,994; Accounts under \$105,000—109,595.

Outbreaks of Diseases (\$23,022,066):

Government Pharmacy Account, 22,523,170; Hospital for Sick Children, 128,950; National

Food Distribution Centre for the treatment of Hereditary Metabolic Diseases Inc., 355,936; Accounts under \$105,000—14,010.

AIDS Prevention and Control (\$10,807,069):

Belleville, Hastings and Prince Edward, 131,427; Brampton, Peel Regional Health Unit, 428.166; Etobicoke, City of Etobicoke Health Unit, 184.339; Guelph, AIDS Committee of Guelph, 138,385; Hagersville, Chiefs of Ontario, 179,198; Hamilton: Hamilton AIDS Network, 258,911; Hamilton-Wentworth Health Unit, 240,760; Kingston; Kingston AIDS Project, 157,167; Kingston Frontenac, 114,805; Kitchener: AIDS Committee Cambridge, 132,475; Waterloo Regional Health Unit, 370,070; London: AIDS Committee of London. 247,961; Middlesex-London Health Unit, 171,160; Midhurst, Simcoe County Health Unit, 216,579; Newmarket, York Region Health Unit, 260,304; Oakville, Halton Region Health Unit, 301,530; Oshawa, Durham Regional Health Unit, 130,031; Ottawa: AIDS Committee of Ottawa. 287,235; Ottawa-Carleton Regional Health Unit, 349,950; Peterborough, Peterborough County Health Unit, 143,563; Scarborough, City of Scarborough, 160,806; St. Catharines, Niagara Regional Health Unit, 243,048; Sudbury: AIDS Committee of Sudbury, 227,065; Sudbury and District Health Unit, 193,712; Thunder Bay: AIDS Committee of Thunder Bay, 227,959; Thunder Bay District Health Unit, 122,252; Toronto: AIDS Committee of Toronto, 306,814; Borough of East York Health Unit, 147,695; Hemophilia Ontario, 111,225; Toronto City Health Department, 1,228,219; Toronto People With Aids Foundation, 253,576; Willowdale, North York Health Unit, 423,971; Windsor: AIDS Committee of Windsor, 201,901; Metro Windsor Essex Health Unit, 118,787; Accounts under \$105,000-2,396,023.

Tuberculosis Prevention (\$1,041,773):

Government Pharmacy Account, 1,011,569; Accounts under \$105,000—30,204.

Venereal Disease Control (\$240.020):

Government Pharmacy Account, 160,859; Accounts under \$105,000—79,161.

Association of Local Official Health Agencies (\$253,395).

Ontario Council on Community Health Accreditation (\$66,714).

Ontario Public Health Association (\$56,000).

Miscellaneous Grants (\$23,087).

Laboratory Proficiency Testing (\$2,206,990): Ontario Medical Association, 2,206,990.

Payments to Ambulance Service Local Government (\$37,329,661):

Kenora, Township of Sioux Narrows, 117,391; Lions Head, St. Edmunds Volunteer Ambulance, 116,611; Longlac, Longlac Volunteer Ambulance, 106,938; Massey, Municipality of Massey Ambulance, 202,036; Minden, Haliburton County Ambulance, 780,359; South River, South River Ambulance, 161,736; Sudbury, Noelville Ambulance Services, 128,606; Temegami, Temegami Ambulance Service, 159,171; Timmins, City of Timmins, 192,449; Toronto, Municipality of Metro Toronto Ambulance, 34,533,328; Wasaga Beach, Town of Wasaga Beach, 432,992; White River, White River Ambulance, 181,720; Accounts under \$105,000—216,324.

Payments for Ambulance and Related Emergency Services (\$146,142,003):

Public Hospitals and Private Operators:

Ajax, Ajax and Pickering General, 1,154,039; Alexandria, Alexandria and District, 268,320; Alfred, Alfred and District Ambulance, 201,352; Alliston, Stevenson Memorial Hospital, 466,070; Almonte, Almonte General, 346,732; Amherstburg, Amherstburg Anderson, 263,626; Ancaster, Township of Ancaster, 330,492; Atikokan, Atikokan

General, 345,354; Bancroft, 674109 Ontario Inc. (Ambulance), 460,181; Barrie, Royal Victoria, 2,675,571; Barry's Bay, St. Francis Memorial, 356,660; Beaverton, Beaverton Ambulance, 1,893,052; Belleville: Belleville General, 334,859; City Ambulance of Quinte Ltd., 1,564,197; Lasalle Ambulance Service, 295,021; Blind River, St. Joseph's General, 319,346; Bobcaygeon, Bobcaygeon Ambulance, 376,744; Bolton, Bolton and District, 229,327; Bracebridge, Muskoka Ambulance, 1,352,249; Bradford, Lewis Ambulance, 355,816; Brantford, Brant County Ambulance, 1,608,611; Brigden: Parkway Ambulance Service, 147,098; S.B. Brigden and District Ambulance, 233,386; Brockville, Brockville General, 597,922; Burlington, Joseph Brant Memorial, 160,938; Cambridge, Cambridge Memorial, 1,204,983; Campbellford, Campbellford Memorial, 633,096; Carleton Place, Alan Barker Ambulance, 794,440; Chapleau, Chapleau General, 209,613; Chatham, Chatham and District, 2,027,161; Cobourg, Lakeshore Emergency Service, 958,174; Cochrane, Lady Minto Hospital, 336,995; Colborne, Rutherford's Ambulance, 216,588; Collingwood, McKechnie Ambulance Service, 882,368; Dashwood, Hoffmans Ambulance, 294,628; Deep River, Deep River Hospital, 215,232; Delhi, Murphy Ambulance, 194,773; Dryden, Dryden District General, 257,608; Dunnville, Haldimand War Memorial, 607,861; Durham, Durham Memorial, 354,538; Elliot Lake, St. Joseph's General, 274,825; Englehart, Englehart and District, 225,557; Espanola, Espanola Ambulance Service, 450,387; Forest, Forest District Ambulance, 406,785; Fort Frances, Riverside Health Care Facility, 829,601; Gananoque, Gananoque Provincial Ambulance, 440,495; Georgetown, Georgetown Volunteer Ambulance, 271,727; Glencoe, 214,289; Geraldton, Fawcett Ambulance, Middlesex/Glencoe, 508,743; Goderich, Alexandra Marine and General, 529,565; Grimsby, West Lincoln Ambulance, 551,172; Guelph, Royal City Ambulance, 1,708,196; Hagersville, West Haldimand General, 743,802; Haileybury, Buffam 618,024; Hamilton: Chedoke-McMaster Hospitals. Ambulance. Flamborough District Ambulance, 444,657; Fleetwood Ambulance, 2,741,724; Hamilton Civic, 465,528; Superior Ambulance Service, 3,549,208; 501781 Ontario Ltd., 125,047; Hanover, Hanover and District, 353,715; Harrow, G. A. Smith and Sons Ambulance, 279,208; Hawkesbury, Noel Ambulance, 702,234; Hearst, Notre Dame, 301,379; Hornepayne, Hornepayne Community, 190,475; Huntsville, Huntsville District Memorial, 864,989; Ignace, Township of Ignace Ambulance, 120,748; Iroquois Falls, Anson General, 242,848; Kanata, Amprior and Kanata Ambulance, 1,079,237; Kapuskasing, Sensenbrenner, 473,395; Kenora, Lake-of-the-Woods, 1,006,998; Kingston, Hotel Dieu, 2,641,286; Kirkland Lake, Kirkland Lake and District, 572,383; Kitchener, Kitchener-Waterloo Regional Ambulance, 2,359,316; Langton, Verhoeve Ambulance, 160,960; Leamington, Sunparlour Ambulance, 2.500.766; Lindsay. Lindsay and District Ambulance, 1,354,291; Listowel, Listowel Memorial, 428,476; Little Current, Manitoulin Ambulance, 932,239; London: Thames Valley Ambulance, 3,554,405; Thames Valley Medic-Aid Ltd., 125,047; Victoria Hospital, 449,156; Lucan, Lucan Ambulance, 211,181; Lyndhurst, North Leeds Ambulance, 151,881; Mactier, Jordan's Ambulance, 177,733; Manitouwadge, Manitouwadge General, 581,067; Marathon, Wilson Memorial General, 512,437; Markdale, Centre Grey General, 261,246; Matheson, Bingham Memorial, 187,406; Meaford, Meaford General, 346,195; Midland, Midland and District Ambulance, 799,277; Moosonee, James Bay General, 1,198,849; Mount Forest, Mount Forest Ambulance Service, 345,201; Newmarket, York County, 920,797; Niagara Falls, Greater Niagara General, 205,866; Niagara-on-the-Lake, Niagara-on-the-Lake General Hospital, 579,298; Nipigon, Nipigon District Memorial, 416,115; Nobleton, Nobleton Ambulance, 397,393; North Bay, North Bay Civic, 2,107,288; Northbrook, Northbrook Area Volunteer, 125,095; Oakville, District of Halton and Mississauga, 5,546,663; Orangeville, Dufferin Area, 697,232; Oshawa, Oshawa General, 153,456; Ottawa: Elisabeth Bruyere Health Centre, 1,476,262; Ottawa General, 402,644; Parham Ambulance, 266,807; Owen Sound, Owen Sound Emergency Service, 1,883,234; Palmerston, Palmerston General, 372,317; Paris, Willett Hospital, 375,000; Parkhill, North Middlesex Ambulance Ltd., 214,479; Parry Sound, Parry Sound General, 685,702; Pelee Island,

Pelee Volunteer Ambulance Service, 135,843; Pembroke: Pembroke General, 1,164,261; Upper Ottawa Valley Ambulance, 357,797; Perth, Great War Memorial, 507,274; Peterborough, Peterborough Civic, 1,482,901; Petrolia, Petrolia District Ambulance, 243,826; Pickle Lake, Pickle Lake Volunteer Ambulance Service. 136,672; Port Colborne, Port Colborne Ambulance, 696,733; Port Rowan, Medical Centre Management Board Ambulance, 170,829; Prescott: Osgoode and District Ambulance, 332,641; St. Lawrence and District Ambulance, 4,084,480; Red Lake, Margaret Cochenour, 262,582; Rockland, Rockland and Orleans Ambulance, 1.177.769; Rodney, Rodney Ambulance, 433.061; Sarnia, Sarnia General, 2.012.005; Sault Ste. Marie, Plummer Memorial Public, 1,785,432; Schreiber, North Shore Ambulance Service, 125,454; Seaforth, Seaforth and Clinton Ambulance, 437,870; Shelburne, Shelburne District, 287,545; Simcoe, Green's Ambulance, 1,132,497; Sioux Lookout, Sioux Lookout General, 444,431; Smithville, Books Ambulance, 226,100; Smooth Rock Falls, Smooth Rock Falls Hospital, 133,544; St. Catharines, Hotel Dieu, 1,572,467; St. Mary's, St. Mary's Hospital, 193,928; St. Thomas, St. Thomas Elgin General, 862,063; Stratford: Stratford Ambulance, 291,692; Stratford General, 336.618; Strathrov, Denning Brothers Ambulance, 462,993; Streetsville, Lee Ambulance Service, 927,207; Sturgeon Falls, West Nipissing General, 455,213; Sudbury: Sudbury and District Ambulance, 3,395,114; Sudbury General, 279,411; 474181 Ontario Ltd., 141,245; Terrace Bay, McCausland Hospital, 208,054; Thedford-Gilpin, A696233 Ontario Ltd., 187,306; Thunder Bay: McKellar General, 492,452; Thunder Bay Ambulance Service, 1,808,744; Tillsonburg, Tillsonburg District Memorial, 673,331; Timmins, Porcupine Area Ambulance, 1,070,690; Toronto: Air and Out of Province Ambulance, 19,047,309; Metro Toronto District Health Council, 127,113; Ontario Council of the Order of St. John, 347,395; Sunnybrook Medical Centre, 900,923; Trenton, Rushnell Ambulance, 626,582; Service, Upsala, Upsala Volunteer Ambulance 120,069; Uxbridge/Stouffville Ambulance, 954,520; Walkerton, County of Bruce General, 678,503; Wallaceburg, Sydenham District Hospital, 494,251; Wawa, Lady Dunn Hospital, 523,355; Whitby, Whitby Ambulance, 1,402,828; 528089 Ontario Inc., 113,631; Wiarton, Bruce Peninsula Health Service, 415,541; Windsor, Salvation Army Grace Hospital, 461,923; Wingham, Wingham and District Hospital, 444,191; Woodstock, Woodstock Ambulance Operating, 1,313,575; Zurich, Zurich Ambulance Service, 200,264; Accounts under \$105,000-3,459,280.

Assistive Devices (\$77,250,196):

A V Medical Sales and Service Inc., 161,198; Aerocare Home Medical Ltd., 262,388; Amherst Home Health Care Centre, 279,138; Audio Dynamic Hearing Aids, 105,263; Audiology Centre, 152,894; Audiology Clinic, 120,162; A. G. Neale Ltd., 143,907; Bamford-Regis Ltd., 127,212; Barrie Hearing Aid Centre, 144,691; Beltone Hearing Centre, 459,866; Benford Medical Surgical Supplies Ltd., 129,701; Bloorview Children's Hospital, 127,919; Brampton Hearing Aid Services Ltd., 454,283; Brant Arts Dispensary Ltd., 110,314; Burrows Medical Oxygen Ltd., 601,556; B. A. Hall and Associates Ltd., 127,926; Calmar Orthopaedics, 206,458; Canada Care Home Health Inc., 485,821; Canadian Centre For Prosthetics Inc., 283,758; Canadian Hearing Society, 1,731,741; Canadian Home Therapy Ltd., 240,688; Canadian Medical Gases Inc., 292,678; Capital Ostomy Corner, 191,606; Cardio-Pulmonary Services Inc., 249,709; Care-Plus, 752,158; Centres Auditifs Robillard Hearing Aid Centres, 328,231; Chedoke-McMaster Hospital/Prosthetics and Orthotics, 908,049; Children's Hospital of Eastern Ontario, 204,019; City Hearing Aid Centre, 195,253; Clark Ostomy, 132,158; Clinical Orthotic Consultants, 113,769; Continuing Care Medical Supplies, 172,356; Conval-Aid Inc., 668,900; Cowell Home Health Care and Fitness Supplies Inc., 807,582; Custom Orthotics of London, 228,009; Dale's Pharmacy Ltd., 240,689; Davidson Hearing Aid Centre Ltd., 352,800; Db Audiology Clinic, 195,450; Dell Pharmacy, 252,597; Design Prosthetic Appliance Company, 160,385; Dominion Hearing Aid Clinic, 177,213; Don Mills Hearing Aids, 134,952; Doncaster Home Health Care Centre, 4,584,168; Doncaster Medical, 409,741; Durham Medical (1983) Ltd., 338,709; Ellis Hearing Aid Service, 163,570; Erinoak Serving Young

People With Physical Disability, 254,322; Fairs Hearing Aid Service, 107,355; Gene Morell, 165,220; Gordner's Pharmacy Ltd., 113,734; G. A. Ingram Company (Canada) Ltd., 481,908; Hamilton Prosthetics and Orthotics of London, 250,857; Handicaps Mobile Supplies and Repair, 563,700; Harold K. Arnold Hearing Aids Ltd., 330,478; Harwill Mobility Products, 234,986; Headley Medical Supplies, 871,623; Health Care I.D.A. Pharmacy, 113,728; Hearing Aid Centre, 146,477; Hearing Aid Dispensary of Burlington, 242,491; Hearing Care Centre, 153,128; Hearing Clinic, 590,485; Hearing Institute Ltd., 418,141; Hewitt Therapy Services Inc., 274,278; Hitchon's Hearing Centre, 163,486; Hock Instruments Ltd., 136,435; Hospital for Sick Children, 520,767; House of Kraft-Orthopaedic Institute Ltd., 229,730; Hugh Macmillan Medical Centre, 1,729,280; Hugh Walter Barclay Orthotics Inc., 110,099; Hunt's Convalescent Equipment Ltd., 428,839; Icher Hearing Centres Ltd., 128,196; Imperial Optical Co. Ltd., 161,864; Inter-City Medigas Inc., 386,782; K and H Audiology Services, 143,957; Kawartha Orthopaedic Services, 226,039; Kingston General Hospital, 252,515; Kingston Hearing Centre, 178,525; Kingston Oxygen and Medical Supply, 354,940; Lakeshore Paramedical, 123,361; Lakeside Homecare Services Ltd., 205,515; Leamington Medical Supplies and Services, 126,396; Leckie Hearing Services, 156,681; London Audiology Consultants, 130,656; London Ear Clinic, 309,205; London Ostomy Centre, 466,812; London Prosthetics Company Ltd., 409,467; Major Medical Supplies Ltd., 900,760; Mark Sterling Medical Inc., 174,593; Master Medical Supply, 200,948; McIntyre Hearing Aid Services, 162,566; McNiece Services Limited, 964,484; Medicair - Homecare Equipment and Service Ltd., 131,771; Medical Arts Pharmacy, 154,626; Medical Mart Supplies Ltd., 289,563; Medigas Hamilton Ltd., 134,125; Medigas Homecare Services, 258,649; Medigas Inc., Northern Ontario Region, 312,003; Medigas Ltd., 262,529; Metropolitan Toronto-Home Care Program, 283,284; Mississauga Hearing Aid Centre, 239,848; Motion Specialties, 2,797,853; New Reflection Mastectomy Boutique, 129,213; Niagara Prosthetics and Orthotics, 419,767; North Bay Audiology Clinic, 154,611; North Eastern Amputee and Orthopaedic Supply Centre, 195,169; Olsen Hearing Aid Service, 128,092; Ontario Orthopaedic Laboratories, 138,081; Ontario Ostomy Supply, 346,838; Orthopaedic Services, 835,351; Ottawa Carleton Regional Area Health Unit, 115,044; Ottawa Hearing Aid Centre, 141,815; Oxy-Med Ltd., 223,088; Parker Pharmacy, 191,296; Pharmashield Dispensary Ltd., 148,621; Princess Margaret Hospital, 114,366; Professional Hearing Services Ltd., 486,123; Professional Respiratory Home Care Service Corporation, 409,267; Prosthetics Arts, 453,121; Prosthetics/Orthotics Ltd., 293,959; Protechnique Orthopaedic Appliance Laboratory, 348,089; Regional Hearing Consultants Inc., 294,389; Rehabilitation Centre, 423,990; Reid's Respiratory Services Company Ltd., 194,834; Respircare Inc., 1,026,501; Robert Schultz, M.A. Audiologist, 108,923; Sault Ste. Marie Audiology, 139,555; Schlemmer Hearing Aid Services, 124,196; School of Optometry-Centre For Sight Enhancement, 291,849; Sheridan Hearing Service, 117,994; Shoppers Drug Mart, 1,087,545; Shopper's Home Health Care Centre, 657,387; Simcoe Hearing Aid Centre, 150,982; Sound Communication, 198,882; Specialty Food Shop, 130,904; Spectrum Orthopaedic Services Inc., 210,273; Stamford Hearing Aids, 118,905; Starkman Surgical Supply Ltd., 448,667; Stephen L. Grundy Company, 106,553; Sunnybrook Centre for Independent Living, 800,905; Thames Valley Children's Centre, 369,800; Thanberst Hearing Aid Services, 196,293; Therapy Supplies and Rental Ltd., 2,078,783; Thunder Bay Orthopaedic Inc., 375,001; Toronto Hearing Aid Centre, 111,086; Toronto Orthopaedic Appliance Services, 291,758; Total Hearing Centre, 114,328; Truppe Health Care Products and Service Ltd., 341,596; T. Eaton Company Ltd., 563,474; Ultramatic Medical Mobility Inc., 692,143; Union Hearing Aid Centre Ltd., 334,694; Upper Canada Hearing and Speech Centre, 216,459; Ventor Inc., 235,457; Vitalaire Inc., 884,734; Webb Ocular Prosthetics, 353,130; West Park Hospital, 149,124; West Park Prosthetic Manufacturing Ltd., 548,544; Wilder Medical Supply Ltd., 352,690; W. Ross MacDonald School, 122,906; Zenatone, 236,923; Accounts under \$105,000—18,404,433.

District Health Councils (\$12,670,048):

Barrie, County of Simcoe, 341,151; Brampton, Peel, 456,316; Brantford, Brant County, 365,310; Chatham, Kent County, 548,206; Cornwall, Eastern Ontario, 364,258; Fonthill, Niagara, 539,582; Guelph, Wellington-Dufferin, 246,937; Hamilton, Hamilton Wentworth, 534,397; Keewatin, Kenora Rainy River, 355,355; Kingston, Kingston Frontenac Lennox, 520,644; London, Thames Valley, 598,680; Oakville, Halton, 360,095; Oshawa, Durham Regional, 523,644; Ottawa, Ottawa-Carleton, 941,924; Owen Sound, Grey Bruce, 444,845; Parry Sound, West Muskoka-Parry Sound, 485,285; Peterborough, Haliburton-Kawartha, 361,581; Sarnia, Lambton, 291,747; Sault Ste. Marie, Algoma, 440,179; Smiths Falls, Rideau Valley, 311,907; Sudbury, Manitoulin-Sudbury, 455,184; Thunder Bay, Thunder Bay, 286,232; Timmins, Cochrane, 535,573; Toronto, Metro Toronto, 1,160,055; Townsend, Haldimand-Norfolk, 306,280; Waterloo, Waterloo, 392,031; Windsor, Essex County, 491,650; Accounts under \$105,000—11,000.

Health Innovation Fund (\$4,141,185):

Chedoke McMaster Hospital, 118,519; Clarke Institute of Psychiatry, 121,426; Lake of the Woods District Hospital, 116,289; Lakeshore Area Multi-Services Project Inc., 197,313; Leeds, Grenville and Lanark District Board of Health, 163,404; McMaster University, 350,456; Ontario Mental Health Foundation, 1,000,000; Queen's University, 136,500; Science North, 137,920; Trenton Memorial Hospital, 112,500; Accounts under \$105,000—1,686,858.

Total Other Payments		14,424,153,264
-----------------------------	--	----------------

Statutory (\$41,557)

Minister's Salary (\$31,749)

Hon. E. Gigantes	October 1, 1990 to March 31, 1991	15,874
Hon. E. Caplan	April 1, 1990 to September 30, 1990	15,875

Parliamentary Assistant's Salary (\$9,808)

R. Frankford	October 1, 1990 to March 31, 1991	4,904
B. C. Grandmaître	April 1, 1990 to September 30, 1990	4,904

Government Pharmacy Account


Purchases:

Abbott Laboratories Ltd., 462,251; AHS/Canlab, 100,776; Alcon Canada Inc., 61,604; Allied Medical Instruments Inc., 155,068; Apotex Inc., 530,401; Ardel Medical Inc., 52,647; Averst McKenna and Harrison Inc., 132,537; Becton Dickinson Canada Inc., 89,733; Bio Nuclear Diagnostics Inc., 102,957; Bradcan Inc., 49,088; Bristol Laboratories of Canada, 161,273; Canadian Exim Corporation Ltd., 257,730; Ciba-Geigy Canada Ltd., 273,315; Colgate-Palmolive Canada, 260,311; Connaught Laboratories Ltd., 21,247,605; Crown Paper, 57,410; Cyanamid Canada Inc., 249,913; Double Integral Sanitation Ltd., 48,464; Druggists' Corporation Ltd., 109,774; Fisher Scientific Ltd., 64,875; Gallimore Enterprises Inc., 80,527; Genpharm Inc., 104,620; Glaxo Canada Ltd., 371,761; Hoffman-La Roche Ltd., 184,102; IAF Biovac Inc., 354,926; ICN Canada Ltd., 124,680; Ingram and Bell Inc., 97,891; Johns Scientific, 129,721; Lander Company Canada Ltd., 461,940; Leeming-Pacquin, 59,269; McNeil Pharmaceutical (Canada) Ltd., 364,554; Medical Mart Supplies Ltd., 145,064; Medical Textiles Marketing Inc., 79,175; Merck Frosst Canada Inc., 2,744,791; Merrell Dow Pharmaceuticals (Canada) Inc., 644,677; Nordic Laboratories Inc., 45,047; North Associates Canada Ltd., 44,373; Novopharm Ltd., 371,279; Parke-Davis Canada Inc., 205,801; Pfizer Canada Inc., 42,903; Pharmascience Inc., 301,238; Plastic Packaging and Components Ltd., 50,535; Protector Canada Inc., 104,271; Purdue Frederick Inc., 91,771; Rhone-Poulenc Pharma Inc., 554,708; Rhone-Poulenc Rorer Canada Inc., 88,661; Richards Packaging Inc.,

MINISTRY OF HEALTH — Concluded

88,326; A H Robins Canada Inc., 149,656; Rorer Canada Inc., 64,089; Rougier Inc., 82,964; Sancella Inc., 83,887; Sandoz Canada Inc., 116,257; Sandoz Nutrition, 54,931; Searle Canada Inc., 149,073; Smith and Nephew Inc., 117,232; Squibb Canada Inc., 236,251; Stanley Drug Products Ltd., 60,445; Starkman Surgical Supply Ltd., 79,234; Taro Pharmaceuticals Inc., 80,212; Technilab Inc., 142,051; Upjohn Company of Canada, 55,284; Wyeth Ltd., 141,144; 3M Canada Ltd., 53,119; Accounts under \$42,000—1,458,990.

Government Pharmacy Account	• • • • • • • • • • • • • • • • • • • •	35,529,162
Transferred to Revenue, re: Excess distribution and cash sales over	purchases	15,046
Less: Distribution and cash sales		35,544,208
		0
Summary of Expenditure		
Voted		
Salaries and Wages	477,916,354	
Employee Benefits	97,207,340	
Travelling Expenses	6,145,321	
Other Payments	14,424,153,264	
		15,005,422,279
Statutory		41,557
Total Expenditure, Ministry of Health		\$15,005,463,836



MINISTRY OF HOUSING

Hon. Dave Cooke, Minister Hon. John Sweeney, Minister

DETAILS OF EXPENDITURE

Voted

Salaries and Wages (\$59,109,024)

Temporary Help Services (\$2,336,411):

DGS Group, 86,595; Linda Kaye and Associates Inc., 70,718; Manpower Temporary Services, 64,000; Ministries: Attorney General, 77,350; Management Board of Cabinet, 1,156,670; Office Automation, 52,989; Office Overload, 74,681; TOSI Temporary Office Services Inc., 120,990; The People Bank, 82,901; Accounts under \$42,000—549,517.

Employee Benefits (\$10,385,203)

Payments for: Canada Pension Plan, 826,669; Group Life Insurance, 106,717; Long Term Income Protection, 450,960; Employer Health Tax, 1,128,972; Supplementary Health and Hospital Plan, 387,046; Dental Plan, 321,902; Public Service Pension Fund, 3,449,511; Unfunded Liability—Public Service Pension Fund, 1,179,126; Unemployment Insurance, 1,264,445; Accounts under \$42,000—20,274.

Other Benefits: Maternity Leave Allowances, 224,613; Attendance Gratuities, 34,860; Severance Pay, 599,220; Death Benefits, 10,120; Voluntary Exit Options, 445,314.

Workers' Compensation Board, 14,176.

Less: Recoveries from Other Ministries (\$78,722): Accounts under \$42,000—78,722.

Travelling Expenses (\$2,352,176)

Hon. D. Cooke, 10,030; G. Thompson, 5,517; T. Anderson, 14,374; A. Arlani, 9,741; R. Beaupre, 8,309; T. Beernink, 9,710; L. Blanchard, 19,629; W. Butcher, 13,000; D. Carlson, 11,158; T. Casey, 11,032; M. Catahan, 8,856; S. Charlebois, 14,434; J. Childs, 11,086; K. Chislett, 25,033; A. Cox, 31,437; A. D'Amico, 13,498; D. Davis, 19,554; D. Desmeules, 9,838; C. Doherty, 21,873; P. Donnelly, 8,102; A. Durbacz, 9,649; J. Dyl, 16,979; A. Elias, 9,532; V. Evans, 13,164; D. Forester, 17,670; R. Franz, 9,922; J. Girouard, 12,221; R. Glass, 9,358; E. Gunton, 8,228; R. Hennessy, 12,322; S. Humphrey, 9,315; R. Hunt, 8,732; H. Kamphof, 19,587; H. Katoen, 8,938; E. King, 16,369; M. Komendat, 8,357; C. Laundry, 14,649; N. Leitch, 15,993; R. Marsden, 12,776; C. Martin, 12,293; M. Matiasek, 11,393; G. McDerott, 8,800; H. McEwen, 15,409; R. Metzger, 9,106; J. Middaugh, 8,094; M. Nock, 16,528; D. Prosia, 10,358; R. Purser, 35,413; L. Ramkhalawansingh, 8,364; M. Riopelle, 30,619; J. Roininen, 9,237; G. Rowat, 12,654; F. Scally, 10,816; P. Schafft, 14,300; M. Simonato, 12,236; J. Sloan, 15,391; H. Snyder, 22,318; H.W. Speck, 9,048; V. St. Pierre, 11,654; N. Stewart, 17,841; D. Sunohara, 12,100; B. Sutherland, 20,500; G. Tait, 15,058; N. Trudel, 17,427; J. Uherec, 9,664; S. Upton, 8,643; R. Warner, 17,515; A. Wheeler, 8,188; W. Williams, 8,260; D.A.M. Wilson, 12,369; Accounts under \$8,000—1,410,608.

Other Payments (\$586,619,025)

Materials, Supplies, etc. (\$33,322,672):

Amanda Graphics Ltd., 166,593; Anderson Advertising, 43,551; Ansco Systems Consultants Inc., 70,380; Apple Canada Inc., 140,037; Babbco Office Services Ltd., 63,043; Bell Canada Inc., 714,519; Evelyn Brown Barrister and Solicitor, 91,884; Bullock Computer Partners, 88,913; Café Coco, 51,150; Canada Post Corp., 595,427; Canadian Law Information Council,

104,439; Roy Chant Company, 79,200; Rick Chard Photographer, 54,527; Churchill LePage and Co., 87,000; City Homes, 65,297; City of Toronto, 47,511; Clayton Research Associates Ltd., 48,790; Comay Planning Consultants, 178,158; Compugen Systems Ltd., 472,158; Computer Action Inc., 78,319; Computer Assist, 58,355; Computer Associates Canada Ltd., 47.024; Computer Corp. of America, 240,290; Concord Graphics Inc., 49,749; Contractors Network Corp., 138,175; Corporate Visuals, 157,497; Crowntek Business Centre Inc., 1,331,289; DBT Consulting, 52,140; Datacom Ltd., 51,077; DI Associates Inc., 76,722; Dino Chiesa Consultant, 123,152; Epson Canada Ltd., 99,316; Ethnic Ad Inc., 159,366; Finspan Construction Ltd., 75,076; The Film Works Ltd., 49,199; S. Flower Computer Consultant, 92,529; Glen Appin Associates, 100,650; Global Upholstery Co. Ltd., 43,812; Grand and Toy Ltd., 51,628; H K A Data Processing Ltd., 68,000; Hinds Brian Associates Ltd., 725,924; Peter Hoaen Consulting, 71,371; Holiday Inn, 63,367; Hydra Computing Services, 42,898; I S C Ltd., 76,466; Inter-City Papers Ltd., 221,963; James Mantle Consulting, 66,000; Jupar Computer Consulting, 43,042; W.R. Kellough and Associates (Canada), 44,234; Kodak Canada Ltd., 73.428; Pandy Koltun, 75.000; L'Ecole de Langues de La Cité Inc., 135.732; Leber and Rubes Inc., 44,869; Linda Kaye and Associates Inc., 117,496; Lintex Computer Group Inc., 114,636; McCann Computer Systems Ltd., 172,952; Media Buying Services Ltd., 402,658; Mestech Consulting, 63,375; Ministries: Attorney General, 2,479,223; Government Services, 7,197,906; Management Board of Cabinet, 209,518; Treasury and Economics, 81,851; National Computer Professionals Inc., 78,000; National Research Council of Canada, 62,506; Neucom Management Systems Inc., 70,694; Ontario New Home Warranty Program, 101,275; Optimal Computer Services Ltd., 72,685; The Regional Municipality of Peel, 42,969; Perfect Printing Co. Ltd., 146,918; Polaris Consulting Services, 145,986; Postage By Phone, 258,563; Precision Manufacturing Inc., 47,238; Price Waterhouse Associates, 138,241; The Printing House, 56.695; Proteus Computer Systems Inc., 51.678; Purolator Courier Ltd., 130,764; R M R S, 49,700; Reff Inc., 384,545; Reic Ltd., 49,310; REWCO Printing Ltd., 77,520; S T M Systems Corp., 3,321,549; Savin Canada Inc., 165,011; Standard Electric (Toronto 1985) Ltd., 262.526: Swansea Computer Specialists, 81,108; Telecompute Integrated Systems, 242,698; Training and Development Associates, 92,854; Western Management Consultants, 53,611; Woodcliff Construction Consultants, 44,845; Xerox Canada Inc., 601,171; Accounts under \$42,000-7,662,161.

Less: Recoveries from Other Ministries (\$295,876): Skills Development, 295,876.

Grants, Subsidies, etc. (\$262,120,580):

Adam Oliver Housing Co-Op, 501,020; Adult Cerebal Palsy Institute of Metro Toronto, 166,714; Agnes MacPhail Co-Op Homes, 163,781; Ajax Municipal Housing Corp., 1,478,953; Alexandria Non-Profit Housing Corp., 280,911; Algoma Residential Co-operative Inc., 141,407; All Saints Homes for Tomorrows Society, 515,871; Almonte Community Development Corp., 143,485; Alpha-Court Non-Profit Housing Corp., 334,231; Ambassador-Huron Housing Corp., 204,545; Amherstburg Co-operative Homes Inc., 314,510; Amherstburg Non-Profit Seniors Housing Corp., 177,738; Anduhyaun Inc., 154,894; Anglican Houses, 601,579; Angus Legion Gardens Senior Citizen Complex, 442,343; Anselma House, 180,783; Arbour Village Co-operative Homes Inc., 573,123; Asher Christian Seniors Inc., 399,700; Ashwood Co-operative Homes Inc., 372,984; Atahvalpa Co-Op Homes (1987) Inc., 233,711; Atikokan Crisis Centre, 161,150; Azilda Senior Citizens Non-Profit Housing Corp., 208,522;

B'Nai Brith of Canada, 1,957,488; Banbury Cross Housing Co-Op, 240,283; Bancroft Bible Chapel Non-Profit Housing Corp., 331,468; Barrie Municipal Non-Profit Housing Corp., 3,153,142; Bastard and South Burgess Non-Profit Housing Corp., 137,348; Beek Lindsay Seniors Residences, 383,083; Beendigan Inc., 270,713; Belle River Co-Op Homes Inc., 303,779; Belleville and District Assoc. for the Mentally Retarded, 233,145; Belleville Emmanuele Residences, 446,958; Belleville Non-Profit Housing Corp., 538,633; Bello Horizonte (Toronto) Non-Profit Housing Corp., 139,188; Belmore Seniors Housing, 106,407; Bethany Co-Op Homes Inc., 594,946; Bethel Seniors Apartment Sarnia Inc., 241,560; Bethlehem Housing Project of Niagara, 315,375; Better Canada Homes Non-Profit Corp., 433,623; Better Living

Residential Co-Op, 508,191; Bogart Creek Co-Op, 452,034; Bonaventure Place Housing Co-Op, 443,485; Borilia Co-operative Homes Inc., 451,392; Bracebridge Municipal Non-Profit Housing Corp., 356,506; Branch 133 Legion Village, 162,513; Briar Rose Co-Op Homes Inc., 200,869; Bruce County Non-Profit Housing Corp., 128,082;

CRC Self Help Inc., 728,585; Calvary Korean Charitable Foundation, 591,070; Cambridge Non-Profit Housing Corp., 569,046; Canada Mortgage and Housing Corp., 162,681; Canadian Association—Perth County, 150,658; Canadian Health Mental Association—Peterborough, 768,092; Cardinus Housing Co-Op, 758,423; Carleton Place Non-Profit Housing Co-Op, 132,356; Casa Bella Senior Citizens Apartment Inc., 414,093; Castle Arms Non-Profit Apartment, 469,313; Cencourse Project Inc., 239,364; Centre D'Acceuil J Urgel Forget, 138,696; Centre for Equality Rights Inc., 175,888; Centre Ste.-Thérèse, 204,865; Centretown Citizens Corp., 1,833,022; Chartwell Baptist Community Homes, 162,805; Chateaulac Housing Inc., 144,188; Chatham Hope Non-Profit Housing Inc., 1,184,350; Chelsea Green Home Society, 476,033; Cheshire Homes of London Inc., 151,424; Chord Housing Co-Op Inc., 336,328; Church of the Atonement (Alderwood), 159,022; The Church of the Master-G. Wadlow, 121,050; City of Hamilton, 460,333; City of Hamilton Municipal Non-Profit Housing Corp., 1,104,394; City of London, 184,934; City of Niagara Falls Non-Profit Housing Corp., 496,358; City of Ottawa, 4,458,572; City of Ottawa Non-Profit Housing Corp., 11,661,267; City of Thunder Bay Non-Profit Housing Corp., 2,372,455; City of Timmins, 108,222; City of Toronto Non-Profit Housing Corp., 11,268,506; City of Windsor, 129,877; Clairvue Housing Co-Op, 353,717; Clifford Housing Corp., 150,156; Cobourg Non-Profit Housing Corp., 572,286; Cochrane Housing Support Services Inc., 176,813; Codevelco Non-Profit Dwellings (South) Inc., 4,970,812; College Green Co-Op Homes Inc., 658,272; Columbus Club of Sault Ste. Marie, 458,489; Columbus Estates of Chatham Inc., 969,744; Columbus Place Inc., 428,761; Community Head Injury Rehabilitation Service, 125,641; Community Works Non-Profit Housing Corp., 837,493; Copernicus Lodge and Canada Mortgage and Housing Corp., 120,170; Corktown Co-Op Homes Inc., 467,794; Cornwall Municipal Non-Profit Housing Corp., 1,208,263; Corp. of the City of Orillia, 111,477; Maurice Coulter Co-operative, 1,179,792; Country Spirit Housing Co-Op Inc., 130,526; Crisis Centre North Bay, 281,216; Crystal Beach Co-Op Homes, 124,378; Michael Cupello, 290,463; Cypriot Homes of the Kitchener-Waterloo Area, 589,677;

Dalhousie Non-Profit Housing Co-Op, 212,321; Charles Darrow Housing Co-operative, 956,076; Delaware Lions Non-Profit Apartment Corp., 118,480; Dereham Forge Housing Co-Op, 248,101; Dorothy Klein Seniors Housing, 1,310,620; Drumbo and District Housing Corp., 276,545; Dryden Municipal Non-Profit Housing Corp., 383,296; Dufferin Association for Community Living, 121,812; Dufferin Gardens Co-Op Homes Inc., 233,389; Duffin's Creek Co-Op Homes, 953,628; Dundas Valley Non-Profit Housing Corp., 205,258; Durham Christian Homes, 655,974; Durham Region Non-Profit Housing Corp., 3,830,328;

EFBC Non-Profit Housing Corp., 654,369; Ellwood House Inc., 267,247; Embro Seniors Housing Corp., 181,996; Emmanuel Lutheran Manor, 821,440; Erin Court Co-Op Homes Inc., 462,650; Espanola Non-Profit Housing Corp., 240,168; Evangel Hall Non-Profit Housing Corp., 193,626; Exandarea Meadows Housing Co-Op, 106,104;

Faith Non-Profit Housing Corp., 290,279; Family Transition Place, 107,301; The Five Arches Non-Profit Housing Corp., 163,558; Fontbonne Place, 365,977; Formosa Seniors Non-Profit Housing, 116,188; Fort Erie Municipal Non-Profit Housing Corp., 430,382; Fort William Legion Branch #6 Housing, 292,166; Forum Italia Non-Profit Housing Corp., 2,022,957; Foyer Richelieu, 264,462; Fred Victor Mission, 667,678; Friuli Benevolent Corp., 1,097,515; Frontier's Foundation, 482,999;

Geraldton Municipal Non-Profit Corp., 187,808; German-Canadian Housing of Newmarket Inc., 153,336; Gerousia Inc., 105,343; Gilzean's Creek Housing Co-Op, 231,711; Glen Gardens Housing Co-Op Inc., 764,538; Glencoe District Lions Non-Profit Housing, 165,337; Glengarry Non-Profit Housing Corp., 1,081,257; Gloucester Municipal Non-Profit Housing, 243,833;

Golden Age Manor Inc., 179,577; The Golden Sunshine Municipal Non-Profit Housing Corp., 153,175; Jack Goodlad Senior Citizens Residence Corp., 1,846,872; Gore Bay Non-Profit Housing Corp., 240,107; Grace Hartman Housing Corp., 1,091,772; Grachanica Non-Profit Housing Corp., 198,048; Grand River Non-Profit Housing Corp., 258,478; Gravenhurst Non-Profit Housing Corp., 153,251; Grenville Street Co-Op Housing, 271,000; Grey Bruce Community Health Corp., 162,383; Guelph Wellington Association for Community Living, 165,961;

Habitat Boreal Inc., 233,422; Haliburton Community Housing Corp., 347,400; Halton Adolescent Support Services, 112,756; Halton Development and Non-Profit Housing Corp., 903,228; Hamilton Baptist Non-Profit Homes, 1,251,720; Hamilton East Kiwanis Non-Profit Housing Corp., 302,165; Hamilton Portuguese Community Homes Inc., 489,472; Harbour Channel Housing Co-Op, 966,933; Harry Sherman Crowe Housing Co-Op., 492,390; Hawkesbury Non-Profit Housing Corp., 375,328; Hazeldean Housing Co-Op, 211,236; Hearst Kapuskasing and Smooth Rock Falls Counselling Services, 144,240; Heathercross Charitable Foundation, 175,904; Heimathof Retirement Home Inc., 341,604; Hellenic Home for the Aged Inc., 308,269; Hiatus House, 269,923; Holy Cross Villa Non-Profit Housing Corp., 240,474; Holy Trinity Non-Profit Residences, 146,926; Homes First Society, 685,203; Homeward Family Shelter, 257,922; H.O.P.E. (Housing Our People Economically), 710,802; Hope Seniors Centre—Danforth, 552,831; Hostel Services (Durham Region) Inc., 357,005; House of Compassion, 129,000; House of Friendship of Kitchener, 606,915; Houselink Community Homes, 1,240,391; Houses Opening Today Toronto Inc., 275,416; Huntsville Legion Seniors Manor Inc., 300,598;

ITCA Community Involvement Inc., 456,456; Indian and Inuit Affairs, 122,800; Indo-Canadian Non-Profit Housing Corp. of Peel, 203,860; Ingamo Family Homes, 260,250; Innstead Co-Operative Inc., 184,356; Inter-Faith Homes (London) Corp., 366,063; Inter-Faith Home Co-Op, 148,630; Italian Canadian Benevolent Seniors Apartments Corp., 125,620;

Jaycees Brantford Non-Profit Homes Corp., 207,868;

K of C Ridge Apartments, 111,727; K-W Habilitation Services, 200,837; Kay Bee Seniors Non-Profit Housing Corp., 139,661; Kenogamisis Non-Profit Housing Corp., 158,344; Kenora Municipal Non-Profit Housing Corp., 1,023,701; Kingston Co-Op Homes Inc., 125,753; Kingston Homebase Non-Profit Housing Corp., 197,938; Kingston Municipal Housing Corp., 366,663; Kinwell Place Non-Profit Housing Corp., 300,056; Kirkland Lake Non-Profit Housing Corp., 447,775; Kitchener Alliance Community Homes, 1,152,922; Kitchener Housing Inc., 771,123; Kitchener-Waterloo Y.W.C.A., 462,596; Kristus-Darzs Home for the Aged, 108,506;

LIUNA (Hamilton) Association, 1,491,029; La Co-opérative D'habitation, 197,544; La Paz Co-operative Homes Inc., 1,115,595; La Place Saint-Laurent, 296,193; La Résidence Richelieu Windsor Inc., 167,075; La Résidence La Joie à but non-Lucratif de St. Albert Inc., 184,263; La Société Nolin de Sudbury Inc., 520,810; La Vérendrye Non-Profit Housing Corp., 215,644; Lakehead Christian Senior Citizens Apartment Inc., 327,736; Lancaster and District Non-Profit Housing Corp., 195,652; Leamington Municipal Non-Profit Housing Corp., 444,272; Leeds and Grenville Phased Housing Corp., 110,266; Legion Villa, 129,407; Legion Village-96 Seniors Residence, 582,253; Leta Brownscombe Co-operative Homes Inc., 512,721; Lindsay Non-Profit Housing Corp., 591,779; Lions' Club of Sault Ste. Marie Housing Corp., 487,778; Logement à but Non-Lucratif du Village d'Alfred, 181,922; London Multicultural Housing Corp., 470,357; London Polonia Towers Inc., 381,182; London Second Stage Housing Committee, 367,369; Long Point Area Non-Profit Housing Corp., 144,210; Los Andes Housing Coperative, 716,497; Loyola Arrupe Corp., 1,069,218; Lucan Community Non-Profit Apartment Corp., 235,196; Lutheran Independent Living London, 105,832; Lutheran Social Services (Owen Sound), 762,177;

Machin Municipal Non-Profit Housing Corp., 333,784; Main Stream, 129,993; Maisons Fraternite (Cantin Street), 119,278; Maisons Co-operative St. Jacques Inc., 235,666; Manitouwadge

Family Housing II, 227,484; Manitouwadge Municipal Non-Profit Housing, 463,361; Maple Glen Housing Co-Op Inc., 239,636; Maple Heights Non-Profit Housing Corp., 176,337; Marathon Municipal Non-Profit Housing Corp., 541,526; Marconi Non-Profit Housing Corp., 759,515; Mariner's Co-Op Homes (Leamington) Inc., 160,914; Marmora District Non-Profit Housing Corp., 233,058; Masaryktown Non-Profit Residences Inc., 300,402; Matrix Affordable Home for the Disadvantaged, 184,275; Meadowdale Community Housing Co-Op., 218,604; Melbourne Housing Corp., 124,191; Men's Support Services of York Region, 235,760; Menno Lodge of Aylmer Inc., 447,240; Metro Toronto Housing Co. Ltd., 14,005,465; Metropolitan Toronto Assoc. for the Mentally Retarded, 1,096,956; Metta Housing Co-Op Inc., 170,000; Millbrook Non-Profit Housing Corp., 155,857; Lois Miller Co-Op Housing, 170,518; Milton Community Homes Inc., 419,657; Mimico Co-Op Homes, 1,895,516; Mission Services, 106,110; Moonstone Co-operative Homes, 434,617; Moosonee Non-Profit Housing Corp., 671,436; Morley Municipal Housing Corp., 118,582; Mount Forest Non-Profit Housing Corp., 324,302; Emily Murphy Non-Profit Housing Corp., 192,073; Mutually Assisting Residential Community, 124,739;

Nainstay Group Home, 235,914; National Council of Jewish Women of Canada, 261,855; Nepean Housing Corp., 1,255,084; New Generation Co-operative Homes, 143,471; New Haven Manor-Peel Non-Profit Housing Corp., 569,347; New Hibret Co-Op Homes Inc., 201,800; New Hope Housing, 331,704; New Leaf Living and Learning Together Inc., 132,896; New Liskeard Non-Profit Housing Corp., 173,105; Niagara Neighbourhood Housing Co-Op Inc., 470,964; Nipigon Non-Profit Housing Corp., 112,941; North Bay Municipal Non-Profit Housing Corp., 621,299; North Hasting Non-Profit Housing, 129,253; North Pickering Development Corp., 122,302; The Northminster Community Service Project of Toronto, 593,259; Northtown Cooperative Homes Inc., 614,462;

Odell-Jalna Residences of London, 992,656; Opeongo Non-Profit Community Residential Development Inc., 375,095; Optimism Place-Phase II, 254,995; Orion Co-operative Housing Corp., 292,931; Oshawa Branch #43 Legion Senior Citizen Manor Corp., 137,706; Oshawa Y.M.C.A., 652,694; Otonabee Municipal Non-Profit Housing Corp., 130,049; Ottawa Salus Corp., 191,085; Ottawa Vietnamese Non-Profit Residence Corp., 446,662; Ottawaska Housing Corp., 205,601; Our Lady of Smolensk Russian Orthodox Retirement Centre, 381,684; Our Lady of Victory, 132,625; Owen Sound Municipal Non-Profit Housing Corp., 456,545:

Pablo Neruda Housing Co-Op Inc., 155,835; Pam Gardens Non-Profit Housing Inc., 903,976; Parkview House Co-operative, 124,445; Parkview Retirement Village, 199,130; Parry Sound Friends of the Physically Handicapped, 256,560; Participation Lodge-Holland Centre., 156,865; Peel Non-Profit Housing Corp., 9,480,971; Pelerine Co-Op Homes Inc., 373,113; Percy Township Non-Profit Housing Corp., 220,074; Physically Handicapped Adult Residence Assoc., 560,462; Port Burwell Non-Profit Housing Corp., 143,331; Port Colborne Co-operative Homes, 142,508; Port Hope Municipal Non-Profit Housing Corp., 430,245; Porto Village Non-Profit Housing Corp., 343,242; Prism Co-operative Homes Inc., 407,375; Project 441 Non-Profit Homes Corp., 381,209;

Rakoczi Villa Non-Profit Housing Corp., 1,484,703; Red Rock Municipal Non-Profit Housing Corp., 141,787; Red Lake Municipal Non-Profit Housing, 399,945; The Reena Foundation, 538,104; Regeneration House Inc., 196,731; Region of York Housing Corp., 819,828; Regional Municipality of Durham Non-Profit Housing Corp., 107,189; Regional Municipality of Peel, 392,670; Residences Mutuelles (Legion #225), 151,992; Richmond Hill Co-Op Homes Inc., 1,227,963; Richview Baptist Foundation, 333,903; Ridley Terrace Non-Profit Homes, 650,686; River Park Non-Profit Housing Corp., 784,715; Riverdale Housing Action Group, 228,306; Robert Cooke Co-Op Homes, 125,900; Rockview Seniors Co-Op Homes Inc., 147,051; Rosetown Municipal Non-Profit Housing Corp., 672,257; Rotary (Don Valley) Cheshire Homes Inc., 124,184; Royal Oaks Co-Op Inc., 379,646; Russell Meadows Accommodations Inc., 121,244;

Saint Luke's Dixie Senior Residence Corp., 139,059; Salvation Army, 594,168; Sampaguita Fillipino Village of Mississauga, 166,888; Sandhills Co-operative Homes Inc., 743,655; Saorsie Co-Op Homes Inc., 644,832; Scarborough Heights Co-Op, 1,238,505; Serson Clarke Non-Profit Housing Corp., 134,826; Seven Maples Housing Co-Op Inc., 132,694; Shamrock Cooperative Homes, 795,311; Shriner's Creek Co-Op Homes Inc., 107,675; Signito Community Development Corp., 115,162; Sobriety House Inc., 113,199; Society of St. Vincent De Paul, 387,275; Sons of Italy (Hamilton), 1,111,838; South Niagara Gateway Family Homes Corp., 517.058: Spirit of 1919 Housing Co-Op, 603,027; Spruce Lodge Non-Profit Housing Corp... 116,046; St. Andrew Thomas Senior Housing Project, 329,029; St. Catherine Senior Citizens Residence, 336,186; St. Clair O'Connor Community Inc., 254,510; St. Demitrius Building Corp., 199,889; St. George Non-Profit Housing Co-Op, 251,086; St. Isidore Non-Profit Housing Corp., 191,122; St. John's Anglican Non-Profit Housing, 180,086; St. John's Retirement Homes, 621,506; St. John's Senior Citizen's Home, 278,679; St. Joseph's Non-Profit Housing Corp., 877,888; St. Luke's Close of Burlington Inc., 625,631; St. Mark's Non-Profit Housing Corp., 1,117,824; St. Martin's Co-Op Homes Inc., 181,892; St. Matthew's (Richmond Hill) Homes, 135,500; St. Matthew's Bracondale House, 433,422; St. Paul's United Church, 114,644; St. Thomas-Elgin Assoc, for Community Living, 127,537; St. Vladimir's Russian Residence Inc., 571,685; Staanworth Non-Profit Housing Corp., 385,928; Stamford Kiwanis Non-Profit Homes, 351,629; Stephenson Senior Link Homes, 1,848,725; Stoney Creek Municipal Non-Profit Housing Corp., 400,786; Strathroy and District Christian Retirement Assoc., 138,162; Street Haven at the Crossroads, 332,203; Sts. Peter and Paul Ukranian Community Homes, 315,496; Sturgeon Falls Municipal Non-Profit Housing Corp., 864,616; Sunrise Seniors Place (Oshawa-Durham) Inc., 909,950; Sunshine Homes Non-Profit Inc., 885,222; Suomi Koti of Thunder Bay Inc., 460,506; Supportive Housing Coalition, 2.941,138;

Eileen Tallman Co-Op Homes of Ottawa-Carleton, 108,892; Tamil Co-Op Homes Inc., 898,850; Tannenhof Co-Op Homes, 644,168; Tay Valley Housing Corp., 212,077; Temagami Non-Profit Housing Corp., 131,052; Terra Bella Non-Profit Housing Corp., 3,476,742; Thorne View Cooperative Homes Inc., 250,890; Thornhill St. Luke's Seniors Home Inc., 795,103; Thorold Municipal Non-Profit Housing Corp., 563,692; Tillsonburg Non-Profit Housing Corp., 377,412; Timmins Finnish Seniors' Home Inc., 149,896; Tomken Grove Non-Profit Homes, 184,044; The City of Toronto, 709,061; Toronto Dominion Bank, 233,436; Toronto Lithuanian Senior Citizens Inc., 203,113; Town of Blind River Non-Profit, 220,699; Town of Haldimand Non-Profit Housing Corp., 201,832; Town of Hearst Non-Profit—Edward Street, 270,924; Town of Hearst Non-Profit Housing Corp., 634,780; Township of Roxborough Non-Profit Housing Corp., 153,011; Trenton Memorial Lodge, 502,190; Trenton Non-Profit Housing Corp., 684,729; Trillium Place Housing Co-Op of Woodstock Inc., 215,215, Trinity Housing of Cobourg Corp., 153,210; Triple Link Housing, 327,984; Troy Village Housing Co-Op, 124,010;

Ujamaa Housing Co-Op, 147,300; Ukranian Non-Profit Homes Corp. of Niagara, 420,684; Ukranian Senior Citizens Complex of Sudbury Inc., 322,962; Upper Canada Lodge, 191,825;

Victor Home, 108,819; Victoria Park Community Homes Inc., 3,378,977; Villa Ciociara Senior Citizens Apartments Corp., 239,064; Villa Luso Non-Profit Housing Corp., 270,730; Villa Otthan, 3,810,397;

Walden Municipal Non-Profit Housing Corp., 305,038; Wallaceburg Municipal Non-Profit Housing Corp., 887,505; Stephen Washington Foundation, 134,446; Waterloo Region Non-Profit Housing Corp., 473,477; Waterloo Regional Homes for the Mental Health, 220,987; Watermark Co-Op Homes Inc., 172,383; Watford Optimist Non-Profit Housing Corp., 109,877; Wawa Villa Inc., 108,382; Wesley Urban Ministries, 123,149; West Carleton Non-Profit Housing Corp., 175,705; West Nipissing Non-Profit Housing Corp., 828,650; Westglenn Co-Op Homes, 434,095; Westwood Place Co-Op Home, 408,744; Whitby Christian Non-Profit Housing Corp., 226,813; Whiteoak Heritage Housing Co-Op., 338,659; Keith Whitney Homes Society, 1,228,634; Widworthy Charitable Foundation, 147,587; Wilcox Creek Co-Op,

1,088,010; Willowside Housing Co-Op, 484,744; Windsor Municipal Non-Profit Housing Corp., 3,487,300; Windsor Y Residence Inc., 708,000; Women in Crisis, 144,969; Women's Centre Grey and Bruce Inc., 164,427; Women's Community Co-operative Inc., 591,442; Wonderland Non-Profit Housing Corp., 268,010; Woodgreen Community Housing Inc., 645,910; Woodrose Co-operative Homes Inc., 348,073; Woodstock and District Developmental Services, 129,066; Woodstock Non-Profit Housing Corp., 483,559; Wotch, 227,605;

Y.W.C.A. of Metropolitan Toronto, 1,411,961; Y.W.C.A. (St. Thomas) Woman's Place, 121,990; Youth Habilitation Quinte Inc., 364,901; Youth Housing (Markham), 115,193; Yule Manor Cooperative Homes Inc., 648,767;

Zahev Charitable Foundation, 189,105;

1630 Lawrence Avenue West, 542,928; 442534 Ontario Inc., 178,457; Accounts under \$105,000—3,320,873.

Others (\$56,793,473):

Development Assistance—Social Housing Loans, 17,269,238; Housing Acquisition and Renovation, 1,333,497; Ontario Low Rise Rehabilitation Program, 23,852,104; Ontario Home Renewal Program, 6,441,187; Ontario Rental Conversion Loans, 7,729,547; Ontario Rental Supply Program, 167,900.

Less: Recoveries from Ontario Housing Corporation (\$20,850,403):

Financial and Administrative Services, 11,158,800; Social Housing Programs Administrative Services, 9,691,603.

Ontario Housing Corporation (\$255,014,300):

Subsidies in the form of contributions to Ontario Housing Corporation to finance its operations, 255,014,300.

North Pickering Development Corporation (\$514,279):

Advances to North Pickering Development Corporation to finance its operations, 514,279.

Statutory (\$41,557)

Minister's Salary (\$31,749)

Hon. D. Cooke	October 1, 1990 to March 31, 1991	15,874
Hon. J. Sweeney	April 1, 1990 to September 30, 1990	15,875

Parliamentary Assistant's Salary (\$9,808)

M. Harrington	October 1, 1990 to March 31, 1991	4,904
W. Elliot	April 1, 1990 to September 30, 1990	4.904

MINISTRY OF HOUSING - Concluded

Summary of Expenditure

Statutory	
586,619,025	
2,352,176	
10,385,203	
59,109,024	
	10,385,203 2,352,176 586,619,025

MINISTRY OF INDUSTRY, TRADE AND TECHNOLOGY

Hon. Allan Pilkey, Minister Hon. Monte Kwinter, Minister

DETAILS OF EXPENDITURE

Voted

Salaries and Wages (\$27,649,127)

Temporary Help Services (\$1,170,652):

DGS Personnel, 72,629; Kelly Services Ltd., 64,789; Management Board of Cabinet, 273,902; Norrell Services Ltd., 81,351; The People Bank, 199,526; Pinstripe Personnel Inc., 127,774; Tempting Personnel Inc., 91,470; Accounts under \$42,000—259,211.

Employee Benefits (\$5,544,611)

Payments for: Canada Pension Plan, 334,351; Group Life Insurance, 47,351; Long Term Income Protection, 216,110; Employer Health Tax, 534,679; Supplementary Health and Hospital Plan, 160,433; Dental Plan, 133,300; Public Service Pension Fund, 1,778,202; Unfunded Liability—Public Service Pension Fund, 629,561; Unemployment Insurance, 505,187.

Other Benefits: Maternity Leave Allowances, 86,457; Attendance Gratuities, 76,018; Severance Pay, 816,834; Death Benefits, 9,500; Voluntary Exit Options, 176,744; Accounts under \$42,000—38,584.

Workers' Compensation Board, 1,300.

Travelling Expenses (\$2,467,373)

Hon. A. Pilkey, 5.886; Hon. M. Kwinter, 30,417; D. Carrothers, 2,440; T. Armstrong, 23,623; D.S. Barrows, 20,450; J. Bass, 14,276; F. Bayer, 18,352; R. Beaulieu, 8,686; J. Blanchard, 20,966; D. Bond, 20,465; J. Brady, 10,021; S.E. Bruce, 20,338; E. Calisi, 24,842; W. Carradine, 35,066; O. Carroll, 27,049; D. Cooke, 13,084; D. Cooper, 9,444; D.R. Counsell, 12,268; L. Crispino, 29,954; P. Dawson, 8,696; R.L. Decent, 10,008; A. Donohue, 13,951; B. Donoghue, 15,576; J. Downing, 9,542; H.L. Duerr, 24,709; J. Emslie, 10,644; P. Frank, 17,626; D.M. Grant, 21,527; G. Hanus, 22,973; K. Harris, 32,712; R.C. Howard, 27,789; R.N. Howard, 8,529; G. Hutchison, 20,024; H. Idler, 23,975; W.R. Jamieson, 8,959; G. Jansen, 17,932; F. Johansen, 9,176; W. Long, 28,996; S. MacDonald, 39,424; C.J. MacFarlane, 16,073; B.C. Marvel, 12,424; R. McCaque, 11,815; J.D. McClure, 43,030; P. McDonald, 10,331; K.W. McLellan, 11,861; P.G. Milley, 10,276; E. Murack, 8,398; B. Ng, 27,750; M.J. Northcott, 8,493; C.K. Pan, 19,763; D. Patterson, 16,331; D.R. Peebles, 24,844; L. Pitura, 26,931; J. Radwanski, 8,097; P. Robertson, 8,641; R.C. Sawchuk, 23,318; R. Sears, 44.608; F.A. Sheehy, 11,353; S. Singh, 58,813; R. Smart, 15,827; J. Sutton Straus, 28,315; P. Tessier, 9,533; J.D. Thompson, 34,250; F. Traficante, 8,478; M. Vokes, 23,504; R.W. Wagner, 18,554; A. Wahba, 33,009; M.F. Walmsley, 20,276; J. Wessinger, 15,684; A.H. Williamson, 8,417; A.B. Wilson, 12,551; P.W. Wilson, 11,032; J. Wolfson, 9,288; P. Wong, 47,477; Accounts under \$8,000—1,047,633.

Other Payments (\$218,915,279)

Materials, Supplies, etc. (\$39,948,829):

ABS System Consultants Ltd., 217,836; John R. Allen, 47,279; Antares Technologies Inc., 58,423; Artistic Stationery Co. Ltd., 50,346; Bell Canada, 581,927; Sean Brady, 45,075; British Telecommunications, 110,798; Business International Corp., 206,187; Canada Consulting Group Inc., 136,550; Canada Post Corp., 166,777; Canadian Embassy—Washington, 194,373; Canebsco Subscription Services Ltd., 98,353; CGI Information Systems, 106,627; Chan-Ziegler Consulting Inc., 376,608; Chemical Bank, 1,364,812; Chi Wo Management Ltd., 63,107; Churchill LePage and Co., 83,491; Compugen Systems Ltd., 155,161; Comput-A-

Search Inc., 94,317; Computerland, 235,263; Concord Graphics Inc., 165,392; Contracts P.J. Ward, 54,731; J.H. Cook, 42,871; Coopers and Lybrand Consulting Group, 184,209; Cross and Brown Construction, 625,273; Crowntek Business Centres Inc., 2,185,068; DAL Brahm, 68,322; Dalhousie University, 150,000; DAR Enterprises, 47,500; Data Resources Inc., 59.648; Data Systems Network, 332,821; DGS Information Consultants, 100,174; DTR Group Inc., 82,831; Dun and Bradstreet Canada Ltd., 61,206; Dun and Bradstreet Software, 70,665; DVS Communications, 55,900; Electrocomponents/Fuller Peiser, 586,931; Empire Blue Cross/Blue Shield, 87,142; EnRoute, 111,017; Entré Computer Centre, 273,502; Ernst and Young Consulting, 162,405; Exhibition and Conference Management Ltd., 42,100; Financial Systems Implementations Inc., 141,379; Four L. Graphics Ltd., 81,520; Four Seasons Hotel, 51,928; Fox Jones and Associates, 50,000; France-Telecom, 57,486; Franklin Property Co., 50,007; Galer and MacMilan, 393,878; General Printers, 74,194; James Gray, 48,455; Grenville, 135,149; Henley International, 53,896; Herald Press, 118,066; Hogan and Hartson, 230,040; Homat Corporation, 129,075; Hope and Flower BP Partnership, 86,682; John Hopkinson, 43,151; Humphreys Estate (Branksome) Ltd., 93,466; Hutchison Estate Agents Ltd., 135,334; IBM Canada Ltd., 342,266; Impact Group, 50,000; Inland Revenue, 72,930; Institute for Space and Terrestrial Science, 50,000; ITSolutions, 67,508; Japan Travel Bureau. 157,493; J.S. and Associates Inc., 48,979; Kaihatsu Design Ltd., 146,644; Key Publishers Co. Ltd., 99,758; King West Communications, 114,804; Kokusai Denshin Denwa Kabushiki Kaisha, 74,249; Kowa Fudosan Kabushiki Kaisha, 140,218; K.Y.M. Estate, 64,662; The Lurie Company, 70,010; Miren Letemendia, 48,516; Martech Systems Inc., 80,887; McCann Computer Systems Ltd., 53,105; Media Buying Services, 203,469; MICA Management Centre 52,327; Microage Computer Centres, 390,356; Frank S. Miller, 50,246; Ministries/Agencies: Attorney General, 867,414; Government Services. Management Board of Cabinet, 237,807; Ontario Development Corporation, 46,319; Treasury and Economics. 64.148; MLH Income Realty Partnership, 74,370; MSA Canada Ltd., 64,000; M.S.J., 43,731; Nihon Office System, 132,396; Noribaku Kabayama, 50,420; OCTET Micro-Informatique, 100,442; Office Equipment Co. of Canada, 53,687; Ontario Furniture, 46,050; Ontario Science Centre, 207,886; Ottawa West-Carleton Aerospace, 100,000; Oversea Courier Service, 95,986; Paribas Ltd., 44,117; PCanada Systems Inc., 144,068; Peat Marwick Ltd., 55,153; Pitney Bowes, 47,902; Polaris Consulting Services, 43,695; Price Waterhouse, 56,734; Prior and Prior Associates, 57,191; Pro-Art Graphics Ltd., 46,523; Promanad Communications Inc., 304,851; Prospectus Publications Ltd., 55,622; Provincial Graphics Inc., 389,766; Receiver General for Canada, 444,427; Reff Incorporated, 138,152; R.M. Bradley and Co. Inc., 172,151; RMRS System, 110,000; The Royal Bank of Canada, 156,042; Sage Realty Corp., 317,752; M.R. Slough, 70,525; Somerset Graphics Co. Ltd., 178,494; Spencer Francey Group Inc., 376,464; SRI Strategic Resources Inc., 49,409; Statistics Canada, 103,315; Elliott Stikeman, 110,830; Summit Data Systems, 100,098; Sutton Place Hotel, 62,033; Telecompute Integrated Systems, 98,288; Thorn Press Ltd., 101,044; TNT Skypak Inc., 48,784; Toyo Fudosan Kabushiki Kaisha, 184,521; Toppan Moore Computer Systems Ltd., 80,523; Training To Go Inc., 125,400; Twin Dolphin Technologies, 84,100; Unilink, 147,698; University of Waterloo, 55,815; Vickers and Benson Companies Ltd., 1,318,114; Webcom, 45,763; World Trade Centre Building K.K., 262,104; Xerox Canada Inc., 208,421; Accounts under \$42,000—15,458,147.

Less: Recoveries from Other Activities (\$383,441): Accounts under \$42,000—383,441.

Foreign Service Allowances (\$2,473,555):

T. Armstrong, 138,911; J. Bass, 61,947; J. Blanchard, 90,935; D. Bond, 55,575; J. Brady, 61,338;
W. Carradine, 112,141; D. Cooper, 77,166; L. Crispino, 123,028; G. Doucet, 140,483; J. Emslie, 47,537; T. Gain, 44,562; G. Hanus, 62,540; R.N. Howard, 76,164; G. Hutchison, 92,557; H. Idler, 144,152; W. Long, 99,320; R. McCague, 77,127; P. McDonald, 43,129; B. Ng, 76,694; C.K. Pan, 82,469; R. Sears, 213,226; F. Simpkins, 83,018; R. Smart, 111,536; J. Sutton Straus, 78,034; T. Wells, 45,617; A.B. Wilson, 93,816; Accounts under \$42,000—140,533.

Grants, Subsidies, etc. (\$176,492,895): Special Grants in Support of Technology, 45,000.

Ortech Corporation (\$4,376,000): Capital Equipment (\$676,000): Ortech International, 676,000.

> General (\$3,700,000): Ortech International, 3,700,000.

Centre for Manufacturing Studies, Operating (\$1,170,900): Sir Sanford Fleming College, 1,170,900.

Technology Fund Grants (\$79,534,809): Centres of Excellence (\$38,209,254):

Information Technology Research Centre, 6,679,800; Institute for Space and Terrestrial Science, 7,867,433; Manufacturing Research Corporation, 6,239,300; Ontario Centre for Materials Research, 6,637,600; Ontario Laser and Lightwave Research Centre, 3,776,745; Telecommunications Research Institute, 5,360,000; Waterloo Centre for Groundwater Research, 1,648,376.

Industry Research Projects (\$23,743,520):

Adcom Electronics Ltd., 217,085; Cal Corporation, 315,287; Canadian Semi-conductor Design, 109,313; Cancarb Ltd., 360,428; CIGA-Geigy Canada Ltd., 216,037; Cognos Inc., 1,802,373; Connaught Laboratories Ltd., 4,231,758; Formtech Inc., 1,116,375; Gennum Corp., 884,997; Inco Ltd., 303,139; I.S.G. Technologies Inc., 491,421; Jacmorr Manufacturing Ltd., 324,613; Mitel Corp., 1,682,629; Mosaid Technologies Inc., 467,319; Newbridge Networks Corp., 711,798; Ontario Hydro, 1,999,982; Pylon Electronic Development, 408,033; Quantified Signal Imaging Inc., 226,555; Sciex Division of MDS Health Group Inc., 3,038,873; Semex Canada, 1,084,993; Telesat Mobile Inc., 1,432,856; The Toronto Hospital, 895,055; Ultra Lasertech Inc., 296,302; Unitron Industries Ltd., 368,292; University of Ottawa, 530,361; Urylon Canada Ltd., 131,220; Accounts under \$105,000—96,426.

University Research Incentive Fund (\$7,597,379): Ministry of Colleges and Universities, 7,597,379.

Centres of Entrepreneurship (\$900,000): Ministry of Colleges and Universities, 900,000.

Technology Personnel Program, 2,614,970.

Baden-Wuerttemberg Agreement, 561,527.

Technology Adjustment Research Project (\$757,289):
Ontario Federation of Labour, 757,289.

Rhone-Alpes Agreement (\$183,542):
Ontario Centre for Materials Research, 129,236; Accounts under \$105,000—54,306.

Radarsat Agreement (\$4,967,328):
Receiver General for Canada, 4,967,328.

Grants in Support of Industry and Trade Development, 111,000.

Hamilton Business Advisory Centre, 65,000.

Community Small Business Centres (\$397,350): Learning Enrichment Foundation, 112,500; Accounts under \$105,000—284,850.

Grants in Support of Small Business, 30,000.

Grant to Toronto Business Development Centre, 282,800.

University Small Business Network, 383,462.

Grants to Sector Associations, 331,800.

Grant to Jiangsu Centre, 72,931.

Pacific Rim Business Exchange Program, 70,997.

Eastern Ontario Economic Development Program (\$804,298): Capital Grants, 345,904.

Program Grants, 458,394.

Ontario International Marketing Intern Grants, 1,733,837.

Less: Recoveries from Other Ministries (\$1,733,837): Skills Development, 1,733,837.

Trade Expansion Fund (\$2,957,201): York University, 200,000; Accounts under \$105,000—2,757,201.

Pacific Rim Business Exchange Program—Capital Ambassadors, 38,145.

Grants in Support of Northern Industry, 19,342.

Enterprise Project Fund (\$113,168): Accounts under \$105,000—113,168.

East/West Enterprise Exchange Program (\$400,000): York University, 400,000.

Industrial Assistance Grants-Capital (\$391,841): Canadian Pacific Railway, 391,841.

Grant to Building Products Information Bureau, 90,317.

Ontario Development Corporation (\$52,375,805):

Biotechnology Assistance, 480,000; Contribution to Ontario Development Corporation to finance its operations, 11,936,848; Guarantees Honoured, 22,395,712; Interest Incentive, 951,000; Repayable Grants, 10,821,980; Special Assistance, 5,790,265.

Northern Ontario Development Corporation (\$3,804,709):

Contribution to Northern Ontario Development Corporation to finance its operations, 1,673,479; Guarantees Honoured, 668,230; Interest Incentive, 1,463,000.

Eastern Ontario Development Corporation (\$3,450,060):

Contribution to Eastern Ontario Development Corporation to finance its operations, 1,169,655; Guarantees Honoured, 140,405; Interest Incentive, 2,140,000.

Innovation Ontario Corporation (\$10,103,577):

Contribution to Innovation Ontario Corporation to finance its operations, 1,680,135; Pre-Venture Technology Assistance, 8,423,442.

Other Transactions (\$5,940,025):

Special Industrial Assistance Repayable Grants (\$1,359,006):
Ontario Development Corporation, 1,359,006.

Automotive Parts Investment Fund Repayable Grants (\$60,382): Ontario Development Corporation, 60,382.

Trade Expansion Fund Repayable Grants (\$1,333,763):
Agrodev Canada Inc., 119,778; Acounts under \$105,000—1,213,985.

Guarantees Honoured—Youth Venture Program (\$2,640,874): The Royal Bank of Canada, 2,639,962; Accounts under \$105,000—912.

Guarantees Honoured—Student Venture Program (\$546,000): The Royal Bank of Canada, 546,000.

Loans and Advances (\$9,132,358):

Loans for Automotive Parts Investment Fund, 89,101; Loans for Special Industrial Assistance, 9,043,257.

Statutory (\$57,983,903)

Minister's Salary (\$31,749)

Hon. Allan Pilkey	October 1, 1990 to March 31, 1991	15,875
Hon. Monte Kwinter	April 1, 1990 to September 30, 1990	15,874

Parliamentary Assistant's Salary (\$9,808)

N. Jamison	. October 1, 1990 to March 31, 1991	4,904
D. Carrothers	. April 1, 1990 to September 30, 1990	4,904

Advances to the Ontario Development Program (\$36,308,134)

Loan Program	20,717,684
Losses on Loans	15,590,450

Advances to the Northern Ontario Development Program (\$11,709,969)

Loan Program	8,219,650
Losses on Loans	3,490,319

Advances to the Eastern Ontario Development Program (\$9,924,243)

Loan Program	7,558,543
Losses on Loans	2 365 700

Summary of Expenditure

Total Expenditure, Ministry of Industry, Trade and Technology	\$312,560,293
Statutory	254,576,390 57,983,903
Other Payments	9
Travelling Expenses	3
Employee Benefits 5,544,61	
Salaries and Wages	7
Voted	

MINISTRY OF INTERGOVERNMENTAL AFFAIRS

Hon. Bob Rae, Minister Hon. David Peterson, Minister

DETAILS OF EXPENDITURE

Voted

Salaries and Wages (\$4,099,484)

Temporary Help Services (\$172,369):
Accounts under \$42,000—172,369.

Payments to Other Ministries (\$287,295):

Cabinet Office, 54,590; Education, 51,667; Industry, Trade and Technology, 53,499; Accounts under \$42,000—127,539.

Less: Recoveries from Other Ministries (\$336,491):

Attorney General, 52,600; Cabinet Office, 47,136; Housing, 50,147; Management Board of Cabinet, 45,814; Accounts under \$42,000—140,794.

Employee Benefits (\$851,805)

Payments for: Canada Pension Plan, 51,254; Employer Health Tax, 81,224; Public Service Pension Fund, 369,977; Unfunded Liability—Public Service Pension Fund, 92,724; Unemployment Insurance, 72,804; Accounts under \$42,000—59,505.

Other Benefits: Voluntary Exit Options, 75,333; Accounts under \$42,000—40,859.

Workers' Compensation Board, 791.

Payments to Other Ministries (\$51,546):
Accounts under \$42,000—51,546.

Less: Recoveries from Other Ministries (\$44,212):
Accounts under \$42,000—44,212.

Travelling Expenses (\$222,213)

Hon. D. Peterson, 1,529; J. Wolfson, 1,566; D. Obonsawin, 16,617; H. Intscher, 23,023; A. Patt, 8,098; E. Rigby, 15,794; K.A. Ritchie, 11,225; U. Schweneke, 12,314; Accounts under \$8,000—132,047.

Other Payments (\$4,631,794)

Materials, Supplies, etc. (\$3,333,049):

Beaver Foods Ltd., 69,692; Computercorp, 84,170; Crowntek Business Centres Inc., 75,104; Delta Web Graphics, 99,180; Four Seasons Hotel, 91,979; Goldfarb Consultants, 85,000; Interpretation and Translation Consultants, 78,985; M.F. Lease Co. Ltd., 76,220; Microlink Solutions Inc., 48,200; Ministries: Government Services, 304,621; Industry, Trade and Technology, 207,855; Sightlines Productions Ltd., 96,518; Skydome Catering Service, 204,845; Stadium Corporation of Ontario, 65,431; The King Edward Hotel, 47,354; Accounts under \$42,000—1,770,125.

Less: Recoveries from Other Ministries (\$72,230):
Accounts under \$42,000—72,230.

Hospitality (\$249,489):

American Society for Theatre Research and Theatre Library Association, Reception, 1,283; Army,

MINISTRY OF INTERGOVERNMENTAL AFFAIRS — Continued

Navy and Air Force Veterans of Canada, 40th Biennial Convention, Dinner, 3,000; Association of Paroling Authorities International Conference, Luncheon, 5,743; Association of American Geographers Annual Meeting, Reception, 3,300; Association of Jewish Family and Children's Agencies, Annual Conference, Reception, 3,000; Association of Media Literacy, First International Conference, Banquet, 2,000;

Canada/Germany Symposium, Luncheon, 6,361; Canadian-American Beef Improvement Federation, Reception and Dinner, 4,000; Canadian Association of College and University Students, Annual Conference Banquet, 3,500; Canadian Association of Young Political Leaders, Dinner, 724; Canadian Conference of the Arts, Annual Conference and Dinner, 3,500; Canadian Federation of Agriculture Semi-Annual Meeting, Dinner, 3,200; Canadian Hearing Society, 50th Anniversary Banquet, 4,000; Canadian Institute of Surveying and Mapping, 83rd Annual Meeting, Luncheon, 3,556; Canadian/US Legislative Project, 3,457; Canadian National Junior Baseball Championship Banquet, 2,000; Canadian Owners and Pilot Association Convention, Dinner, 2,200; Canadian Pakistani Community Inc., 1990 Toronto EID, Dinner, 1,500; Canadian Power and Sail Squadron, Annual Conference and Luncheon, 3.500; Canadian Printing Industries Association Annual National Convention, Chairman's Ball. 2,500; Canadian Society of Landscape Architects, Congress '91, Reception, 3,000; Canadian Society of Mechanical Engineering Forum 1990, Banquet, 3,750; Canadian Women's Open Squash Championships, Banquet, 1,500; Carl Orff's Music for Children Conference, Buffet, 1,500; Centre for Biomaterials, University of Toronto, Reception Dinner, 3,487; County Orange Lodge West, 300th Anniversary, Banquet, 994;

Farm Safety Association, National Summer Meeting and Banquet, 2,000;

Grand Festival of the Associazione Cattolica Colleberardi Di Veroli, Luncheon, 1,800;

HMCS GO 7 Athabaskan Association Reunion, Banquet, 2,000;

International Association of Arts Critic, Dinner, 2,671; International Association on Genesis of Ore Deposits, 8th Symposium, Reception, 3,000; International Association of Milk Control Agencies, 5th Annual Meeting, Banquet, 3,000; International Dairy Federation, 74th Annual Session and Banquet, 3,500; International District Heating and Cooling Association, Annual Meeting, Reception, 3,200; International Society of Aboriculture, 66th Annual Conference, Reception, 3,000; IODE National Chapter of Canada Annual Meeting, Dinner, 3,375;

Lake Superior Regiment (Motor) Association, 50th Anniversary Reunion, Banquet, 3,000;

Mascular Dystrophy Association of Canada, National Conference Banquet, 1,500; Model T Ford Club, 34th International Tour, Reception, 3,000;

National Association for Photographic Art, Awards Banquet, 3,000; National Conference on Entrepreneurship Education, Luncheon, 1,000; National Defence College, Dinner, 7,741; Naval Officers' Association of Canada Conference, Dinner, 2,000; Nepean Ottawa Diving Club International Competition, Banquet, 1,250; NO. 6 S.F.T.S., Dunnville RCAF 45th Annual Reunion, Dinner, 3,000; North American Serials Interest Group, 5th Annual Conference, Banquet, 3,000; Nursing Sisters' Association of Canada, 60th Anniversary Meeting, Dinner, 3,000;

Ontario Handball Association, 60th Canadian Nationals Tournament, Banquet, 3,000; Ontario Handicapped Skiing Association, Annual Meeting and Banquet, 1,260; Ontario Institute for Studies Education, Artswork International Conference on Arts and Education, Reception, 3,500; Ontario Library Association, 90th Anniversary Conference and Reception, 2,163; Ontario Medal for Good Citizenship, Dinner, 8,452; Ontario 5 Pin Bowlers Association, Canadian 5 Pin Championship, Banquet, 3,000; Order of Ontario, Banquet, 20,736; Ottawa-Hull Ice Carvers' Society Crystal Garden Competition, Banquet, 2,000;

MINISTRY OF INTERGOVERNMENTAL AFFAIRS — Continued

- Plenty Canada-Indigenous People's Dialogue on International Development, Reception, 2,000; Police and Firefighters' Bravery Awards, Dinner, 14,721;
- Royal Astronomical Society of Canada, 100th Anniversary, Banquet, 2,000; Royal Canadian Golf Association, Willingdon Cup, Dinner, 1,000; Royal Commonwealth Society of Canada, Annual Meeting and Banquet, 2,500;
- Soviet Media in the Age of Glasnost, Carleton University, Dinner, 852; State University of New York at Plattsburg, Summer Seminar and Dinner, 3,462;
- The Algonquin Regiment Veterans' Association, 50th Anniversary Dinner, 2,000; The Hellenic-Canadian Federation of Ontario Conference, Luncheon, 2,625; The Lung Association, 90th Annual Conference, Dinner and Reception, 2,300; Thunder Bay and District Injured Workers Support Group Conference, Dinner, 2,500; Toronto Theatre Alliance for the Dumaurier World Stage Contemporary Fest, Reception, 1,930; Training Institute in Sport Administration Conference, Banquet, 2,700; Trent University-Women's Study Program, National Conference, Reception, 1,500;
- Ukrainian Canadian Research and Documentation Centre, Banquet, 4,000; United Irish Societies of Canada, Irish Week '91, Brunch, 1,000; University of Guelph Conference on Aquatic Biotechnology, Reception, 1,250; University of Ottawa Faculty of Law Symposium of the Commission on Folk Law and Legal Pluralism, Dinner, 1,200; University of Ottawa Rehabilitation Centre, 3rd International Conference in Rehabilitation, Breakfast, 1,190;

Views for the Visually Impaired, Annual Conference and Reception, 695;

World Council of Enterostomal Therapists, 8th Biennial Congress, Reception, 3,000;

2nd International Rural Mental Health and Addiction Conference, Dinner, 3,000; 3rd International Conference of Short and Medium Span Bridges, Reception, 1,652; 8th Biennial Conference of the Canadian Artificial Intelligence Society, Conference Banquet, 2,771; 33rd International Congress of Asian and North African Studies, Reception, 5,000; Miscellaneous Supplies and Printing for Hospitality Functions, 2,938.

Grants, Subsidies, etc. (\$1,049,256):

Asia Pacific Foundation of Canada, 100,000; Canadian Intergovernmental Conference Secretariat, 494,046; Canadian Red Cross (Ontario Division), 200,000; Accounts under \$105,000—255,210.

Total Other Payments 4,631,794

Statutory (\$4,904)

Minister's Salary (\$ Nil)

Hon. Bob Rae October 1, 1990 to	March 31, 1991 Nil
Hon. David Peterson April 1, 1990 to Se	ptember 30, 1990 Nil

Parliamentary Assistant's Salary (\$4,904)

Alvin Curling	April 1, 1990 to September 30, 1990	4,904
---------------	-------------------------------------	-------

MINISTRY OF INTERGOVERNMENTAL AFFAIRS — Concluded

Summary of Expenditure

Total Expenditure, Ministry of Intergovernmental Affairs		\$9,810,200
Statutory	· · · · · · · · · · · · · · · · · · ·	9,805,296 4,904
Other Payments	4,631,794	
Travelling Expenses	222,213	
Employee Benefits	851,805	
Salaries and Wages	4,099,484	
Voted		

MINISTRY OF LABOUR

Hon. Bob Mackenzie, Minister Hon. Gerry Phillips, Minister

DETAILS OF EXPENDITURE

Voted

Salaries and Wages (\$87,600,630)

Temporary Help Services (\$3,171,605):

Creative Personnel Inc., 554,817; H T D I Associates, 54,437; Information Systems Network, 400,802; Management Board of Cabinet, 599,112; Manpower Services Ltd., 119,866; Manpower Temporary Services, 87,211; Olsten Personnel, 46,540; Pinstripe Personnel, 411,375; The People Bank, 96,098; Temporary Office Services Inc., 544,084; Accounts under \$42,000—257,263.

Less: Recoveries from Other Ministries and Agencies (\$579,051):

Attorney General, 74,527; Government Services, 96,063; Industry, Trade and Technology, 51,700; Management Board of Cabinet, 227,777; Accounts under \$42,000—128,984.

Employee Benefits (\$15,922,083)

Payments for: Canada Pension Plan, 1,129,747; Group Life Insurance, 151,545; Long Term Income Protection, 712,656; Employer Health Tax, 1,703,287; Supplementary Health and Hospital Plan, 615,139; Dental Plan, 507,802; Public Service Pension Fund, 5,624,001; Unfunded Liability—Public Service Pension Fund, 2,088,244; Unemployment Insurance, 1,605,959.

Other Benefits: Maternity Leave Allowances, 229,484; Attendance Gratuities, 44,782; Severance Pay, 847,483; Death Benefits, 35,732; Voluntary Exit Options, 452,421; Accounts under \$42,000—106,768.

Workers' Compensation Board, 166,522.

Less: Recoveries from Other Ministries and Agencies (\$99,489): Accounts under \$42,000—99,489.

Travelling Expenses (\$5,639,657)

Hon. B. Mackenzie, 627; Hon. G. Phillips, 1,781; S. Murdock, 906; M. Dietsch, 1,025; G.M. Thomson, 7,521; T. Aki, 12,288; M. Alchuk, 10,329; A. Alle, 15,285; I.W. Andre, 11,986; R. Armstrong, 17,264; B. Arnott, 10,252; L. Avedon, 16,070; M. Baker, 8,311; R. Balbaa, 9,058; A. Barbieri, 27,761; C.E. Basken, 9,441; J.I. Bauch, 9,559; G. Baxter, 9,012; R. Beaulieu, 15,699; D.D. Bechard, 11,175; P. Belanger, 8,736; W. Belyea, 11,454; J. Benard, 15,493; M. Bennett, 10,934; F. Berenbaum, 12,544; J.H. Berger, 18,897; F. Berry, 14,449; W. Bested, 8,287; G. Binmore, 8,856; D. Blackman, 19,521; J. Boeswald, 10,476; G.H. Boyce, 8,530; A.M. Brady, 19,340; D. Burke, 10,733; L. Burkart, 23,390; J. Caldwell, 16,923; M.J. Caron, 20,477; G. Carre, 9,270; D. Chambers, 8,878; D. Chorney, 10,682; R. Chyczij, 11,527; G. Clark, 15,175; D.W. Cochrane, 9.042; J.W. Cormier, 23,627; H. Conroy, 14,429; S.G. Craiq, 12,092; G. Crossman, 13,496; M.E. Cummings, 8,863; R. Cunningham, 8,067; A. Cutz, 8,627; K.S. Davies, 10,958; W. Davis, 25,670; I.A. Dawson, 19,373; S. Dennis, 8,558; K. Deveaux, 9,007; M.M. Djivre, 20,637; M. Douglas, 11,160; B. Dresner, 8,128; E. Ellis, 9,306; N.S. El-Nasrallah, 15,511; D. Farraway, 11,603; F.H. Fleming, 17,252; J.C. Fleming, 9,705; R. Fox, 10,578; W.N. Fraser, 8,643; D. Frenette, 8,651; P. Fuhry, 19,882; C. Gallant, 10,017; L. Genesove, 9,871; G.E. Giasson, 11,761; R.W. Goddard, 8,450; A. Gordan, 11,192; V.D. Gordon, 12,417; P. Grasso, 8,058; C.W. Greenaway, 16,101; J.J. Greenberg, 16,811; J.T. Gregor, 12,886; M. Grossman, 8,370; R. Grzela, 9,384; R. Gurevitch, 22,159; N.W. Guthrie, 8,574; D.C. Hall, 8,566; J. Halonen, 26,673; F.A. Harte, 22,391; M. Hassan, 8,137; T. Haukioja, 8,530; A.J. Heritage, 20,893; B. Hershorn, 9,571; V. Higgins, 9,526; W.E.

MINISTRY OF LABOUR — Continued

Hitchman, 11,193; J. Hoffman, 8,921; D. Howe, 19,130; E. Hudson, 13,778; E. Hunt, 15,770; P. Husistein, 9,278; G.R. Hussey, 22,328; W. Jackson, 33,438; B.B. Janisse, 18,469; D. Johansen, 9,384; E.R. Joyce, 8,580; H.G. Jurchuk, 26,998; P.V. Kivisto, 25,142; H.C. Kennedy, 10,430; R.J. Kennedy, 9,234; H. Kobryn, 11,621; H. Kowalewski, 8,813; M. Labelle, 15,977; R. Laframboise, 26,119; W.H. Lalonde, 8,997; B. Landon, 25,432; H.K. Laverdiere, 21,930; D.R. Leach, 9,039; G. Lee, 13,968; B. Lemire, 13,434; J.E. Leonard, 19,908; R. Leray, 9,905; W. Lloyd, 16,370; F.R. Long, 19,331; S. Longboat, 9,207; D. MacDonald, 13,333; J. Mandlowitz, 8,212; J.L. Mather, 18,472; S. McCartney, 11,054; A.M. McCuaig, 12,682; D. McGowan, 10,892; T.A. McGowan, 11,859; W. McMurray, 21,082; J. McVeigh, 16,740; A. McWilliam, 9,781; S. McSween, 10,186; A.G. Mercer, 10,085; T. Merla, 9,063; M.P. Metcalf, 19,149; J.D. Miller, 20,122; J. Mitchell, 18,791; R.R. Montague, 8,324; R. Moro, 9,146; D.A. Muir, 8,528; B. Mutuchky, 37,860; M. Nagalingam, 14.893; M. Nairn, 10.768; A. Naples, 19.736; D.W. Nelson, 19.423; S.V. Netherton, 12.912; C. Nichols, 9,269; S. Nicholson, 14,135; L. Niskanen, 8,940; B.A. Nurse, 9,920; M. O'Keefe, 11,204; R.K. Onyschuk, 8,829; P.F. Osborne, 12,615; T. Owens, 8,102; W. Owens, 12,015; M.H. Paczynski, 13.337; C. Paddock, 8,777; V. Pakalnis, 10.160; G. Paquette, 17.651; T. Parker, 25,813; R. Patacourk, 16,758; L. Patchell, 11,059; R. Pearson, 15,774; G.J. Phillips, 15,061; T.J. Phillips, 22,627; S. Pikor, 8,242; R.W. Pirrie, 16,227; I.M. Plummer, 16,585; B.P. Powers, 20,762; R.F. Pryor, 28,093; G. Reeds, 14,434; F. Reilly, 16,177; M.E. Reiser, 11,701; D. Revington, 8,575; S. Robbins, 14,196; J. Rundle, 8,899; M. Ryan, 23,153; J.M. Samson, 8,744; P. Scherzinger, 8,473; W. Schilke, 8,556; T. Scott, 10,947; D.B. Sheppard, 22,847; M. Simon, 22,035; W. Sinjakewitsch, 11,308; M.C. Skinner, 12,267; D.A. Skogstad, 11,226; R.M. Sloan, 10,279; D. Spina, 9,516; I. Stamp, 13,924; D.T. Stevenson, 12,834; L. Stickland, 33,915; D.J. Strang, 15,775; E.D. Stull, 16,837; D. Sweezey, 11,920; A. Tafaro, 8,253; D. Talbot, 17,378; G.Y. Tanner, 21,349; A. Thibert, 8,879; B.C. Thomson, 20,215; J. Tonellato, 26,614; G. Udasco, 20,293; E.R. Unger, 8,516; J. Vergunst, 10,382; R.C. Verheyen, 11,809; A. Vigar, 14,345; J.H. Vogt, 18,234; J.D. Wallace, 8,455; D.P. Walli, 13,609; F. Westerlaken, 10,512; L. Westlake, 12,671; J.M. Witherow, 8,762; P. Whyte, 9,179; J. Wilkinson, 11,471; D. Wilson, 14,294; P. Wolters, 8,327; W.L. Woolnough, 15,405; W. Woychuk, 13,723; R. Wright, 17,572; G. Zuk, 11,290; Accounts under \$8.000-2.679.285.

Other Payments (\$53,122,343)

Materials, Supplies, etc. (\$35,302,730):

Adjudication Services Ltd., 63,345; Allseating Corp., 60,239; Ampex Canada Inc., 62,771; AMS Management Systems Canada Inc., 374,117; Arthurs-Jones Lithographing Ltd., 203,623; Baka Communications Inc., 175,030; Bell Canada, 1,073,111; Bramview Ford Sales Ltd., 217,020; Bremner McCullough Associates Ltd., 71,884; CTG Division of Tie Communications Canada Ltd., 90,205; Cambridge Training and Consulting, 51,035; Canada Post Corporation, 440,902; Canadian Composition Inc., 62,009; Canadian Liquid Air Ltd., 54,606; Canadian Standards Association, 53,234; Canebsco Subscription Services Ltd., 117,120; Career Search, 42,916; CIBA Coring Canada Ltd., 47,201; Coda, 46,162; Compugen Systems Ltd., 161,625; Computer Aid Accessories, 104,309; Crowntek Business Centres Inc., 345,131; Cynthia Webster and Associates Ltd., 45,055; D.C. Montrose, 51,247; Dale and Company Ltd., 134,857; Digital Equipment of Canada Ltd., 628,788; Dispute Services, 80,000; Douglas C. Stanley, 72,317; East Algoma Community Initiatives Inc., 162,089; Environics Research Group Ltd., 63,054; Ernst and Young, 46,280; Estee Graphics, 282,859; Fanshaw College of Applied Arts and Technology, 44,032; Fasken Campbell Godfrey Barristers and Solicitors, 73,780; First City Trust Equipment Financing, 49,683; F.P. Labour Consultants Services, 46,355; G.H. Communications Ontario Ltd., 61,617; Geller Shedletsky and Weiss Inc., 71,241; Gibson Consulting, 82,756; G J W Graphic Services Ltd., 60,767; Global Upholstery Company Ltd., 74,903; Gorsky Arbitration Services Ltd., 132,241; Grand and Toy Ltd., 67,695; H.J. Waisglass, 62,855; Hamilton Computer Sales and Rentals, 363,841; Henrys, 60,510; Hewlett Packard Ltd., 52,052; Holiday Inn, 103,584; Horizon Construction Services, 151,536; Hutchinson Smiley Ltd., 299,683; I.J. Thomson, 47,566; Ian Springate Arbitrations Ltd., 47,287; Infoplace, 69,030; Information Systems Engineering Inc., 54,000; Integra Environmental Inc., 72,691; Inter-City Papers Ltd., 266,151; Interleaf Canada Inc., 43,988; Jane H. Devlin, 44,313; Jean-Claude Laniel, 62,862; Jennifer Penny, 63,600; Jim Davidson

MINISTRY OF LABOUR — Continued

Motors, 356,374; Jonathan Creaghan Consulting for Careers Issues, 54,808; Kirkwood Arbitration Services Ltd., 53,555; Labour Disputes Resolutions Ltd., 73,541; Learning Communications Inc., 70,562; Lowry Training and Consulting, 49,441; MacLean Hunter Communications Inc., 42,227; Manufacturer Finance Programs, 1,220,177; Margaret Foy, 45,882; M.B. Keller Associates, 78,953; Media Buying Services Ltd., 710,204; Metropolitan Toronto Police, 111,775; Michael F. O'Toole, 52,235; Michael Vincent Watters, 63,326; Ministries: Office of the Assembly, 54,133; Attorney General, 2,036,598; Government Services, 5,051,247; Management Board of Cabinet, 400,609; Millipore Ltd., 44,356; Municipality of Metropolitan Toronto, 57,642; Mutual Life Assurance Company of Canada, 933,186; Najja Modibo, 59,533; Nimal Dissanayake, 97,737; Northern Telephone Ltd., 66,329; Office Specialty, 52,702; Ogivar Technologies, 185,220; Ontario Furniture MFG Association, 50,000; Oracle Corporation Canada Inc., 157,515; Orapro Consulting Inc., 235,277; Owen V. Gray, 54,030; P.J. Ward Associates Ltd., 119,790; Peat Marwick Stevenson and Kellogg, 81,181; Perkin Elmer Canada Ltd., 77,180; Price Waterhouse, 104,799; Public Good, 66,280; Purolator Courier Ltd., 81,689; R.J. Roberts Inc., 53,812; Raxco Inc., 48,055; Receiver General of Canada, 74,156; Reed Stenhouse Ltd., 59,873; Reff Inc., 201,227; Richard L. Verity, 77,201; Richard Male Design Associates Ltd., 44,696; Safety Supply Canada, 86,365; Samuels Arbitration Services Ltd., 61,457; Savin Canada Inc., 221,264; Shiva Technologies Inc., 134,730; Sidus Systems Canada Inc., 105,732; Solarcomp Services, 133,740; Soma Inc., 73,940; SPR Associates Inc., 86,402; SQL Power Systems Inc., 108,853; Sterling Moving and Storage Inc., 57,726; Susan Stewart, 83,881; Telecom Computer Products, 46,305; The Cooper Helman Group, 67,502; The Magnetic Fax Corporation, 51,372; Thomas H. Wilson Arbitration Inc., 62,011: To The Point Office Consultants Inc., 71,237; Tory Tory DesLauriers and Binnington Barristers Solicitors, 50,289; Triathlon Vehicle Leasing, 448,116; Unitel, 71,539; Valerie Ryan, 42,089; Varian Canada Inc., 104,868; Waldie Brennan and Associates, 72,918; William Kaplan, 80,080; Workers' Compensation Board, 103,142; Xerox Canada Inc., 264,394; Zentronics Division of Westburne Industrial Enterprises Ltd., 788,502; Accounts under \$42,000—11,233,640.

Less: Recoveries from Other Ministries (\$1,133,237):

Citizenship, 491,821; Management Board of Cabinet, 480,999; Office Responsible for Women's Issues, 80,000; Accounts under \$42,000—80,417.

Grants, Subsidies, etc. (\$17,819,613):

Grants for Program for Older Worker Adjustment (\$6,273,016):

Assurance-Vie Desjardins (Administrator), 4,875,281; Industrial Alliance Life Insurance Co. (Administrator), 1,397,735.

Grants for Research, Training and Improved Occupational Health and Safety Practices (\$4,218,366):

Cambrian College of Applied Arts and Technology, 350,600; Chedoke McMaster Hospitals, 128,052; Lakehead University, 125,600; McMaster University, 410,000; Occupational Health Clinic for Ontario Workers Hamilton Inc., 780,000; Occupational Health Clinic for Ontario Workers Toronto Inc., 820,000; Queen's University, 125,600; University of Toronto, 228,190; University of Waterloo, 212,000; University of Western Ontario, 290,298; Accounts under \$105,000—748,026.

Grants for Transitions (\$3,896,805):

Community Opportunities Development Associations, 207,001; Drake Computer Training, 205,075; Durham Business Computer College, 153,070; K.W. Welding and Fitting Academy, 124,132; Toronto School of Business, 470,502; Accounts under \$105,000—2,737,025.

Grants for Help Centres (\$2,477,954):

City of York Help Centre, 148,352; Hamilton-Wentworth Help Centre, 300,000; London Unemployment Help Centre, 293,780; Unemployment Help Centre Windsor, 264,000; YM-YWCA Employment Services, 107,326; Accounts under \$105,000—1,364,496.

MINISTRY OF LABOUR — Continued

Grants to the Ontario Federation of Labour for Workers' Training Project (\$525,000): Ontario Federation of Labour (Administrator), 525,000.

Grants for Interim Contingency Fund Re: Varity Corp. (\$250,000): Employment Standards Director (Administrator), 250,000.

Grants for Improved Labour Relations Practices and Employment Opportunity (\$157,318): Accounts under \$105,000—157,318.

Grants for Blind Workers' Compensation (\$63,204): Accounts under \$105,000—63,204.

Grants for Experience 1990 (\$27,950):
Accounts under \$105,000—27,950.

Less: Recoveries from Other Ministries (\$70,000): Accounts under \$105,000—70,000.

Statutory (\$1,626,724)

Minister's Salary (\$31,749)

Hon. B. Mackenzie	October 1, 1990 to March 31, 1991	15,875
Hon. G. Phillips	April 1, 1990 to September 30, 1990	15,874

Parliamentary Assistant's Salary (\$9,808)

S. Murdock	October 1, 1990 to March 31, 1991	4,904
M. Dietsch	April 1, 1990 to September 30, 1990	4.904

Mine Rescue Training (\$1,585,167)

Salaries and Wages (\$538,193).

Employee Benefits (\$87,735):

Payments for: Canada Pension Plan, 6,119; Group Life Insurance, 941; Long Term Income Protection, 5,416; Employer Health Tax, 11,345; Supplementary Health and Hospital Plan, 4,437; Dental Plan, 3,319; Public Service Pension Fund, 30,756; Unfunded Liability—Public Service Pension Fund, 13,599; Unemployment Insurance, 10,359; Accounts under \$42,000—422.

Workers' Compensation Board, 1,022.

Travelling Expenses (\$84,623):

F.C. Burton, 9,423; E.H. Gulliver, 8,113; J. Hagan, 11,203; B. Hall, 8,070; M. Smith, 15,114; Accounts under \$8,000—32,700.

Other Payments (\$874,616):


Materials, Supplies, etc.(\$874,616):

Ministry of Government Services, 57,498; MSA Canada Inc., 226,138; Safety Supply Canada, 176,889; Accounts under \$42,000—414,091.

MINISTRY OF LABOUR — Concluded

Summary of Expenditure

Voted		
Salaries and Wages	87,600,630	
Employee Benefits	15,922,083	
Travelling Expenses	5,639,657	
Other Payments	53,122,343	
Statutory		162,284,713 1,626,724
Total Expenditure, Ministry of Labour		\$163,911,437



OFFICE OF THE LIEUTENANT GOVERNOR

Hon. Lincoln M. Alexander, Lieutenant Governor

DETAILS OF EXPENDITURE

Voted

Salaries and Wages (\$416,367)

Temporary Help Services (\$13,247): Accounts under \$42,000—13,247.

Employee Benefits (\$48,854)

Payments for: Canada Pension Plan, 5,857; Group Life Insurance, 802; Long Term Income Protection, 1,862; Employer Health Tax, 8,069; Supplementary Health and Hospital Plan, 3,048; Dental Plan, 3,204; Public Service Pension Fund, 12,762; Unfunded Liability—Public Service Pension Fund, 3,606; Unemployment Insurance, 9,215; Accounts under \$42,000—429.

Other Payments (\$186,284)

Materials, Supplies, etc. (\$77,884):
Accounts under \$42,000—77,884.


Expenses (\$108,400):

His Honour Lincoln M. Alexander, discretionary allowance, 108,400.

Summary of Expenditure

Voted

otal Expenditure, Office of the Lieutenant Governor	\$651,505
Other Payments	186,284
Employee Benefits	48,854
Salaries and Wages	416,367



MANAGEMENT BOARD OF CABINET

Hon. Frances Lankin, Minister Hon. Murray Elston, Minister

DETAILS OF EXPENDITURE

Voted

Salaries and Wages (\$62,465,712)

Temporary Help Services (\$2,750,368):

Management Board of Cabinet, 2,307,205; Linda Kaye and Assoc., 55,069; P. D. Bureau, 73,031; Shannon, 119,237; The People Bank, 55,238; Accounts under \$42,000—140,588.

Payments to Other Ministries (\$5,053,697):

Agriculture and Food, 218,211; Attorney General, 187,390; Cabinet Office, 252,011; Citizenship, 99,022; Colleges and Universities, 51,520; Community and Social Services, 483,427; Consumer and Commercial Relations, 241,116; Correctional Services, 112,775; Culture and Communications, 102,176; Education, 43,478; Energy, 92,295; Environment, 298,240; Financial Institutions, 57,623; Government Services, 230,781; Health, 256,969; Housing, 356,756; Industry, Trade and Technology, 159,747; Intergovernmental Affairs, 45,691; Labour, 204,838; Municipal Affairs, 63,830; Natural Resources, 283,684; Northern Development and Mines, 181,563; Revenue, 224,442; Office Responsible for Senior Citizens Affairs, 110,908; Solicitor General, 129,484; Tourism and Recreation, 63,619; Transportation, 334,398; Treasury and Economics, 107,194; Accounts under \$42,000—60,509.

Less: Recoveries from Other Ministries (\$1,132,946):

Cabinet Office, 45,109; Consumer and Commercial Relations, 57,550; Culture and Communications, 59,078; Education, 44,765; Financial Institutions, 70,597; Government Services, 104,166; Northern Development and Mines, 435,320; Tourism and Recreation, 102,629; Accounts under \$42,000—213,732.

Employee Benefits (\$7,185,572)

Payments for: Canada Pension Plan, 864,725; Group Life Insurance, 44,942; Long Term Income Protection, 109,270; Employer Health Tax, 1,119,832; Supplementary Health and Hospital Plan, 131,551; Dental Plan, 132,406; Public Service Pension Fund, 1,577,030; Unfunded Liability—Public Service Pension Fund, 557,522; Unemployment Insurance, 1,360,114; Accounts under \$42,000—15,416.

Other Benefits: Maternity Leave Allowances, 71,177; Attendance Gratuities, 53,092; Severance Pay, 494,339; Voluntary Exit Options, 278,710.

Workers' Compensation Board, 176,421.

Payments to Other Ministries (\$402,718):

Community and Social Services, 49,702; Accounts under \$42,000—353,016.

Less: Recoveries from other Ministries (\$203,693):

Northern Development and Mines, 82,711; Accounts under \$42,000—120,982.

Travelling Expenses (\$271,920)

Hon. M. Elston, 2,314; C. Hosek, 1,693; S. Lal, 66; J. Sloan, 380; E. Todres, 4,080; M. Addison, 11,864; Accounts under \$8,000—251,523.

MANAGEMENT BOARD OF CABINET — Continued

Other Payments (\$30,072,890)

Materials, Supplies, etc. (\$19,333,582):

Chartwell I.R.M Inc., 102,940; Compugen Systems Ltd., 91,095; Computer Corp. Inc., 116.605: Concept System Supplies, 64,732; Crowntek Business Centres, 508,535; Dav Gro Corp., 57,261; Day Advertising Group, 3,593,661; Entré Computer Centre, 147,392; Ethnic Ad Inc., 1,434,027; Exelcom Translex Inc., 67,240; Fleximation Systems Inc., 147,831; Fraser and Beatty, 380,654; Hewlett Packard, 156,474; Hicks Morley Hamilton Stewart Storie, 352,988; Hitner Starr Assoc., 77,320; Key Learning Group, 69,169; Mathews, Dinsdale and Clark, 244.823; Media Buying Services Ltd., 412,425; MICA Management Resources, 145,034; Ministries: Agriculture and Food, 92,076; Attorney General, 341,076; Community and Social Services, 93,546; Citizenship, 92,575; Consumer and Commercial Relations, 110,363; Correctional Services, 43,835; Culture and Communications, 74,551; Office for Disabled Persons, 195.132; Education, 122.924; Environment, 56.757; Financial Institutions, 57.563; Government Services, 1.626,762; Labour, 246,977; Management Board of Cabinet, 230,182; Natural Resources, 145,135; Skills Development, 242,770; Solicitor General, 156,789; Transportation, 270,304; Treasury and Economics, 546,315; Niagara Institute, 64,611; PC Canada Systems Inc., 72.521; Peat Marwick Stevenson and Kellogg, 137.623; Peat Marwick Thorne, 218,229; People Tech Consulting Inc., 70,567; Phillip Group of Companies, 71,533; Queens Landing Inn. 63,987; Regal Constellation Hotel, 66,483; RLS Technologies Inc., 42,687; Robert T. Brown, 50,838; Roch-Decter Associes, 69,513; Stringer, Brisbin, Humphrey, 69,440: Telecompute Business Centre, 147,903: Tempo Framing Systems, 56,716: The Caldwell Partners International, 373,762; The Pillar and Post Inn. 48,671; The Printing Corporation Inc., 77,069; Tower Litho Company Ltd., 243,230; Towers Perrin, 119,957; Ultralith Ltd., 169,454; Web Offset Publications Ltd., 390,671; Winkler, Filion and Wakely, Inc., 126.106: Zentronics. 79.265: Accounts 338.597: Xerox Canada \$42,000-4,885,159.

Less: Recoveries from Other Ministries (\$1,636,848):

Citizenship, 44,266; Community and Social Services, 43,576; Correctional Services, 315,089; Environment, 52,013; Government Services, 184,400; Health, 187,605; Housing, 72,010; Labour, 62,422; Natural Resources, 153,618; Revenue, 166,733; Solicitor General, 42,861; Transportation, 55,755; Accounts under \$42,000—256,500.

Grants, Subsidies, etc. (\$10,739,308):

Summer Experience Program (\$10.532,108):

Ministries: Agriculture and Food, 1,005,025; Attorney General, 243,297; Citizenship, 353,095; Colleges and Universities, 220,577; Community and Social Services, 756,280; Culture and Communications, 722,710; Education, 1,056,213; Environment, 205,947; Health, 342,279; Housing, 295,876; Labour, 290,565; Municipal Affairs, 109,946; Natural Resources, 2,814,561; Northern Development and Mines, 180,906; Solicitor General, 216,984; Tourism and Recreation, 1,261,219; Accounts under \$105.000—456,628.

Other (\$207,200):

Niagara Institute, 144,500; Accounts under \$105,000—62,700.

Recoveries from Other Ministries and Agencies (\$43,898,062)

Agriculture and Food, 381,132; Office of the Assembly, 470,620; Attorney General, 1,976,068; Cabinet Office, 141,731; Office of the Chief Election Officer, 794,386; Citizenship, 550,134; Colleges and Universities, 559,925; Community and Social Services, 1,477,047; Consumer and Commercial Relations, 716,163; Correctional Services, 961,500; Culture and Communications, 406,696; Education, 1,960,456; Energy, 93,670; Environment, 748,727; Financial Institutions, 419,657; Government Services, 2,865,604; Health, 12,454,191; Housing, 1,287,630; Industry, Trade and Technology, 492,352; Intergovernmental Affairs, 71,222; Information and Privacy Commission,


MANAGEMENT BOARD OF CABINET — Concluded

43,110; Labour, 947,768; Management Board of Cabinet, 2,666,493; Metro Toronto Housing Authority, 554,035; Municipal Affairs, 397,943; Natural Resources, 1,034,215; Northern Development and Mines, 366,470; Ontario Development Corporation, 152,858; Ontario Science Centre, 80,372; Revenue, 6,202,938; Skills Development, 268,266; Solicitor General, 518,836; Tourism and Recreation, 749,344; Transportation, 643,802; Treasury and Economics, 204,829; Office Responsible for Women's Issues, 62,629; Accounts under \$42,000—175,243.

Statutory (\$25,682)

Minister's Salary (\$15,874)

Hon. Frances Lankin		
Parliamentary	Assistant's Salary (\$9,808)	
Paul Johnson		
Sumn	nary of Expenditure	
Voted Salaries and Wages Employee Benefits Travelling Expenses Other Payments Less: Recoveries from Other Ministries and A	7,185,572 271,920 30,072,890	99,996,094 43.898.062
Statutory		56,098,032
Total Expenditure Management Board of		\$56 123 714



MINISTRY OF MUNICIPAL AFFAIRS

Hon. Dave Cooke, Minister Hon. John Sweeney, Minister

DETAILS OF EXPENDITURE

Voted

Salaries and Wages (\$22,421,637)

Temporary Help Services (\$501,139):

Management Board of Cabinet, 287,347; Temporary Office Services Inc., 43,580; Accounts under \$42,000—170,212.

Employee Benefits (\$4,472,159)

Payments for: Canada Pension Plan, 282,322; Group Life Insurance, 43,421; Long Term Income Protection, 165,863; Employer Health Tax, 442,570; Supplementary Health and Hospital Plan, 145,165; Dental Plan, 126,748; Public Service Pension Fund, 1,568,025; Unfunded Liability—Public Service Pension Fund, 500,238; Unemployment Insurance, 436,125; Accounts under \$42,000—1,297.

Other Benefits: Maternity Leave Allowances, 38,517; Attendance Gratuities, 48,020; Severance Pay, 265,300; Voluntary Exit Options, 374,948.

Payments to Other Ministries (\$33,600): Accounts under \$42,000—33,600.

Travelling Expenses (\$1,174,915)

D.G. Hobbs, 3,968; A. Ahmed, 10,976; D. Allan, 15,388; R. Anderson, 13,182; R. Bart, 11,701; M. Brown, 9,288; G. Church, 11,367; J. Currie, 8,252; T. D'Souza, 12,308; B. Donaldson, 9,237; A. Erickson, 15,102; J. Gregory, 8,733; S. Hope, 22,428; B. Isaac, 9,559; P. Jackson, 11,144; S. Kekkas, 16,121; T. Kennedy, 9,032; N. Kotecha, 9,099; B. Lo, 15,533; J. Mascarenhas, 8,349; J. McDiarmid, 12,551; E. McGrath, 9,157; R. McKinnell, 8,664; J. McReynolds, 10,647; F. Meens, 9,385; L. Peterson, 19,563; R. Poulin, 14,254; J. Ramsaran, 10,042; G. Raptopulos, 11,123; D. Riddell, 12,136; T. Ryall, 9,072; W. Sleeth, 9,066; I. Smith, 20,460; G. Soyatt, 15,200; C. Steffler, 8,896; Accounts under \$8,000—763,932.

Other Payments (\$994,952,614)

Materials, Supplies, etc. (\$12,051,298):

Amanda Graphics Ltd., 58,420; Apple Canada Inc., 58,473; Babbco Office Services Ltd., 47,921; Bell Canada, 233,502; C.C. Tatham and Associates Ltd., 100,000; Canadian Urban Institute, 44,925; Compugen Systems Ltd., 236,295; Conestoga-Rovers and Associates Ltd., 50,000; Cook Printing Canada Ltd., 50,572; Crawford Lovas and Stanley, 43,608; Crowntek Business Centre Inc., 57,902; Dell Computer Corp., 259,165; Deloitte and Touche Management Consultants, 95,650; Ethnic Ad Inc., 67,403; Georgian College of Applied Arts and Technology, 57,259; Giles Chevrolet-Olds Ltd., 81,256; Hinds Brian Associates Ltd., 44,186; IBI Group, 574,810; IBM Library, 60,556; Infonet Computer Sciences, 1,350,999; J.F. Moore Lithographers Inc., 83,005; Lincoln Graphics Inc., 54,679; M.M. Dillon Limited, 72,500; M.W.R. and Associates, 49.566; Media Buying Services Ltd., 103,494, Ministries; Attorney General, 983,141; Environment, 782,536; Government Services, 936,287; Housing, 541,664; Management Board of Cabinet, 120,335; Oracle Corp. Canada, 77,150; Osler Hoskin and Harcourt, 54,789; Price Waterhouse, 70,000; Professional Computer Product, 47,966; Receiver General For Canada, 90,550; Reff Inc., 185,048; Sheer Graphics Inc., 58,051; Standard Electric (Toronto) Ltd., 64,794; Stephen G. McLaughlin Consultants, 46,124; T.G. Hillis Associates, 128,003; Technology Transfer Inc., 47,550; Telecompute Integrated

Systems, 42,511; The Butler Group Inc., 95,482; The Public Relations Post Inc., 57,857; The Regional Municipality of Peel, 58,518; Triathlon Vehicle Leasing, 90,676; Western Management Consultants, 53,637; Accounts under \$42,000—3,482,483.

Less: Recoveries from Other Ministries (\$109,946): Accounts under \$42,000—109,946.

Grants, Subsidies, etc. (\$983,011,262):
Borough of East York, 3,258,452.

Cities (\$390.097,375):

Barrie, 4,025,015; Belleville, 4,689,701; Brampton, 4,503,896; Brantford, 8,717,547; Brockville, 2,676,632; Burlington, 2,913,878; Cambridge, 4,398,889; Chatham, 5,221,971; Cornwall, 6,010,492; Elliot Lake, 4,513,457; Etobicoke, 9,243,278; Gloucester, 5,061,311; Guelph, 5,700,013; Hamilton, 12,444,148; Kanata, 1,307,741; Kingston, 8,060,024; Kitchener, 6,377,490; London, 26,819,187; Mississauga, 8,626,588; Nanticoke, 427,931; Nepean, 4,396,808; Niagara Falls, 2,212,383; North Bay, 11,986,983; North York, 13,003,311; Orillia, 2,979,775; Oshawa, 5,763,977; Ottawa, 21,404,816; Owen Sound, 2,495,954; Pembroke, 2,046,053; Peterborough, 6,676,412; Port Colborne, 1,321,632; Sarnia, 4,761,825; Sault Ste. Marie, 17,194,603; Scarborough, 11,359,200; St. Catharines, 7,003,904; St. Thomas, 3,964,898; Stoney Creek, 922,454; Stratford, 3,011,861; Sudbury, 8,871,144; Thorold, 458,767; Thunder Bay, 28,099,895; Timmins, 10,278,675; Toronto, 43,009,956; Trenton, 2,576,028; Vanier, 3,262,775; Vaughan, 2,326,797; Waterloo, 1,845,619; Welland, 2,231,510; Windsor, 24,570,991; Woodstock, 1,948,206; York, 6,370,974.

Counties (\$18,760,923):

Brant, 208,701; Bruce, 1,053,945; Dufferin, 299,629; Elgin, 431,472; Essex, 1,292,733; Frontenac, 437,836; Grey, 732,814; Haliburton, 283,270; Hastings, 813,844; Huron, 967,969; Kent, 803,955; Lambton, 773,808; Lanark, 651,862; Leeds and Grenville, 433,097; Lennox and Addington, 417,821; Middlesex, 601,234; Northumberland, 566,007; Oxford, 2,212,274; Perth, 302,547; Peterborough, 642,638; Prescott and Russell, 1,032,161; Prince Edward, 447,389; Renfrew, 821,738; Simcoe, 1,157,346; Victoria, 738,016; Wellington, 636,817.

District Municipality of Muskoka, 2,023,567.

Improvement Districts (\$107,189): Matachewan, 107,189.

Municipality of Metropolitan Toronto, 136,327,880.

Regional Municipalities (\$202,297,127):

Durham, 17,739,732; Haldimand-Norfolk, 4,749,630; Halton, 14,161,709; Hamilton-Wentworth, 28,253,698; Niagara, 22,548,271; Ottawa-Carleton, 26,478,869; Peel, 30,322,787; Sudbury, 22,705,583; Waterloo, 17,516,771; York, 17,820,077.

Towns (\$121,948,512):

Ajax, 829,208; Alexandria, 378,113; Alliston, Beeton, Tecumseth, Tottenham, 1,518,578; Almonte, 529,478; Amherstburg, 652,586; Ancaster, 441,305; Arnprior, 207,968; Aurora, 649,327; Aylmer, 537,278; Belle River, 336,969; Blenheim, 468,982; Blind River, 660,811; Bracebridge, 695,037; Bradford West Gwillimbury, 1,090,746; Brighton, 286,604; Bruce Mines, 181,803; Cache Bay, 124,373; Caledon, 756,513; Campbellford, 422,744; Capreol, 389,708; Carleton Place, 780,045; Chesley, 221,775; Clearwater, 3,167,507; Clinton, 500,072; Cobalt, 437,304; Cobourg, 1,263,993; Cochrane, 1,264,509; Collingwood, 1,171,303; Deep River, 316,470; Deseronto, 469,627; Dresden, 469,811; Dryden, 1,638,755; Dundas, 880,355; Dunnville, 629,809; Durham, 347,138; East

Gwillimbury, 405,117; Englehart, 392,181; Espanola, 1,164,355; Essex, 634,681; Exeter, 474,259; Fergus, 671,893; Flamborough, 542,106; Forest, 338,078; Fort Erie, 1,649,608; Fort Francis, 2,901,474; Gananoque (Separated), 824,667; Georgina, 1,131,556; Geraldton, 1,095,452; Goderich, 980,281; Gore Bay, 303,573; Gravenhurst, 567,539; Grimsby, 652,762; Haileybury, 1,427,890; Haldimand, 512,936; Halton Hills, 1,123,764; Hanover, 671,384; Harriston, 297,119; Harrow, 200,365; Hawkesbury, 901,152; Hearst. 2,183,223; Huntsville, 463,608; Ingersoll, 986,572; Innisfil, 178,244; Iroquois Falls, 1,375,415; Jaffray and Melick, 389,777; Kapuskasing, 2,578,441; Kearney, 151,893; Keewatin, 584,384; Kemptville, 261,301; Kenora, 2,761,649; Kincardine, 830,462; Kingsville, 860,030; Kirkland Lake, 4,760,057; Leamington, 1,307,295; Lincoln, 612,464; Lindsay, 1,706,521; Listowel, 394,966; Little Current, 415,913; Longlac, 598,918; Marathon, 1,091,078; Markham, 2,185,125; Massey, 218,368; Mattawa, 505,727; Meaford, 808,537; Midland, 1,190,544; Milton, 725,905; Mitchell, 421,436; Mount Forest, 393,627; Napanee, 685,578; New Liskeard, 1,678,752; Newcastle, 943,647; Newmarket, 1,168,093; Niagara-on-the-Lake, 356,837; Nickel Centre, 1,084,242; Oakville, 2,867,075; Onaping Falls, 919,085; Orangeville, 1,243,572; Palmerston, 313,071; Paris, 896,531; Parkhill, 201,330; Parry Sound, 1,753,788; Pelham, 487,931; Penetanguishene, 814,200; Perth, 800,076; Petrolia, 743,157; Pickering, 1,540,923; Picton, 644,371; Port Elgin, 805,957; Port Hope, 916,923; Powassan, 254,806; Prescott, 589,034; Rainy River, 346,676; Rayside-Balfour, 1,466,378; Renfrew, 1,407,881; Richmond Hill, 1,796,964; Ridgetown, 426,793; Rockland, 497,468; Seaforth, 411,372; Shelburne, 407,444; Simcoe, 438,259; Sioux Lookout, 874,310; Smiths Falls, 1,235,880; Smooth Rock Falls, 382,023; Southampton, 591,176; Stayner, 243,858; St. Marys (Separated), 452,220; Strathroy, 955,274; Sturgeon Falls, 1,731,906; Tecumseh, 527,074; Thessalon, 355,070; Thornbury, 201,727; Tilbury, 462,518; Tillsonburg, 621,241; Valley East, 1,878,194; Vankleek Hill, 232,900; Walden, 1,021,522; Walkerton, 547,886; Wallaceburg, 1,986,430; Wasaga Beach, 722,048; Westminster, 225,928; Whitby, 1,225,498; Whitchurch-Stouffville, 312.747; Wiarton, 342.804; Wingham, 387.788.

Townships (\$76,474,670):

- Airy, 117,978; Aldborough, 129,464; Alfred, 197,804; Alice and Fraser, 143,483; Amabel, 306,497; Ameliasburg, 201,286; Anderdon, 301,160; Anson, Hindon and Minden, 340,422; Armour, 179,968; Armstrong, 260,371; Ashfield, 132,553; Assiginack, 234,782; Atikokan, 1,509,273; Augusta, 155,572;
- Bagot and Blythfield, 113,710; Bangor, Wicklow and McClure, 113,586; Bastard and South Burgess, 178,275; Bathurst, 110,518; Bayham, 167,769; Beardmore, 215,706; Beckwith, 185,267; Bedford, 131,184; Belmont and Methuen, 159,272; Biddulph, 132,335; Billings, 131,867; Black River-Matheson, 685,009; Blandford-Blenheim, 143,163; Bonfield, 195,969; Bosanquet, 286,850; Brant, 173,837; Brantford, 338,604; Brock, 472,540; Burford, 143,924; Burleigh and Anstruther, 144,072;
- Caldwell, 366,278; Cambridge, 252,223; Camden East, 191,098; Caradoc, 127,624; Cardiff, 107,162; Carling, 250,023; Carnarvon, 316,290; Carrick, 117,602; Casimir, Jennings and Appleby, 274,178; Cavan, 140,694; Chandos, 111,236; Chapleau, 901,757; Chapple, 113,027; Charlottenburgh, 348,132; Chatham, 170,598; Chisholm, 145,814; Christie, 146,185; Clarence, 538,455; Colborne, 132,288; Colchester North, 125,520; Colchester South, 363,660; Collingwood, 277,160; Cornwall, 299,941; Cosby, Mason and Martland, 261,303; Cumberland, 1,174,206;
- Delhi, 329,767; Douro, 130,515; Dover, 136,913; Drummond, 129,258; Dubreuilville, 212,234; Dummer, 123,056; Dunwich, 119,535; Dymond, 195,339; Dysart, Bruton, Clyde, Dudley, Eyre, Guilford, Harburn, Harcourt and Havelock, 479,802;
- Ear Falls, 573,703; East Ferris, 352,674; East Zorra-Tavistock, 435,140; Edwardsburgh, 207,250; Elizabethtown, 277,098; Ellice, 153,441; Elma, 182,628; Emily, 211,342; Emo, 243,666; Enniskillen, 160,433; Ennismore, 146,382; Eramosa, 175,009; Erin, 143,331;

Ernestown, 509,693; Essa, 390,981;

- Fauquier-Strickland, 200,404; Fenelon, 216,306; Field, 119,943; Finch, 142,808; Foley, 253,312; Front of Leeds and Lansdowne, 181,412; Front of Yonge, 200,712;
- Galway and Cavendish, 126,728; Georgian Bay, 215,886; Glackmeyer, 160,947; Glamorgan, 114,072; Glanbrook, 280,656; Goderich, 178,329; Golden, 551,552; Gosfield North, 152,239; Gosfield South, 400,301; Goulbourn, 448,994; Grey, 161,634;
- Hagar, 142,022; Hagarty and Richards, 116,977; Hagerman, 107,665; Haldimand, 106,961;
 Hallowell, 304,872; Hamilton, 355,928; Harvey, 200,003; Harwich, 427,500; Hawkesbury
 East, 425,777; Hawkesbury West, 147,985; Hay, 155,295; Himsworth North, 412,619;
 Himsworth South, 157,136; Holland, 106,946; Hope, 120,345; Hornepayne, 592,823;
 Howick, 172,529; Howland, 165,272; Hullett, 216,837; Humphrey, 281,456; Hungerford, 125,054; Huron, 188,939;

Ignace, 644,163; Innisfil, 1,367,589;

James, 119,144; Johnson, 181,513;

- Kaladar, Anglesea and Effingham, 127,932; Kenyon, 162,244; Keppel, 142,562; Kincardine, 223,206; King, 246,916; Kingston, 1,850,460; Kitley, 112,146;
- Laird, 109,358; Lake of Bays, 144,281; Lancaster, 288,610; Larder Lake, 270,231; Lavant, Dalhousie and North Sherbrooke, 109,430; Lobo, 125,753; Lochiel, 200,619; Logan, 109,068; London, 169,813; Loughborough, 204,027;
- MacDonald, Meredith and Aberdeen Additional, 185,085; Machar, 114,415; Machin, 182,313;
 Maidstone, 636,497; Malahide, 540,405; Malden, 220,820; Manitouwadge, 1,173,231;
 Manvers, 141,585; Mara, 248,926; Mariposa, 239,944; Marmora and Lake, 121,217;
 Maryborough, 119,712; Matilda, 163,439; Mattice-Val Cote, 193,218; McDougall, 265,699; McGarry, 307,619; McKellar, 214,393; McKillop, 130,480; McNab, 206,274;
 Medonte, 172,754; Mersea, 409,207; Michipicoten, 966,778; Minto, 169,513; Mono, 151,442; Montague, 178,374; Moonbeam, 320,567; Moore, 369,563; Mornington, 226,892; Morris, 143,393; Mountain, 141,882; Murray, 191,143; Muskoka Lakes, 369,332;
- Nakina, 384,507; Neebing, 127,129; Nichol, 127,448; Nipigon, 479,678; Nipissing, 170,601;
 Norfolk, 237,418; North Dorchester, 557,640; North Dumfries, 197,968; North Fredericksburgh, 151,630; North Plantagenet, 214,080; Norwich, 411,647; Nottawasaga, 164,009;
- Oliver, 207,050; Opasatika, 147,070; Ops, 125,443; Orillia, 286,680; Oro, 260,787; Osgoode, 405,290; Osnabruck, 307,268; Otonabee, 154,875; Oxford-On-Rideau, 202,886;
- Paipoonge, 283,894; Peel, 123,331; Percy, 143,532; Perry, 225,291; Petawawa, 220,740; Pickle Lake, 429,688; Pittsburgh, 318,513; Plummer Additional, 109,814; Plympton, 202,820; Portland, 217,218; Puslinch, 180,936;
- Raleigh, 167,968; Ramsay, 118,680; Ratter and Dunnet, 217,364; Rear of Leeds and Landsdowne, 165,415; Red Lake, 861,551; Red Rock, 420,192; Richmond, 223,819; Rideau, 272,237; Rochester, 128,504; Roxborough, 196,267; Russell, 446,419; Rutherford and George Island, 106,134;
- Sandwich South, 173,632; Sandwich West, 1,237,007; Saugeen, 113,886; Schreiber, 586,926; Scugog, 488,027; Seymour, 201,302; Shedden, 206,944; Sherborne, McClintock, Livingstone, Lawrence and Nightingale, 312,123; Sherwood, Jones and Burns, 151,253; Shuniah, 290,680; Sidney, 445,028; Smith, 303,738; Sombra, 267,923;

Somerville, 125,695; South Crosby, 119,177; South Dumfries, 207,023; South Elmsley, 126,960; South Plantagenet, 140,636; South-West Oxford, 289,096; Southwold, 132,394; Springer, 303,894; St. Edmunds, 105,279; St. Joseph, 255,910; Stafford, 187,641; Stanhope, 131,323; Stanley, 106,561; Stephen, 351,445; Stormont, Dundas and Glengarry, 992,560; Storrington, 192,587; Strong, 139,796;

Tay, 397,235; Tecumseth, 256,017; Temagami, 357,255; Terrace Bay, 701,510; The Archipelago, 555,248; The North Shore, 417,860; The Spanish River, 219,733; Thessalon, 109,055; Thurlow, 162,521; Tilbury East, 115,150; Tilbury North, 115,692; Tilbury West, 141,306; Tiny, 547,559; Tuckersmith, 291,619; Turnberry, 118,072;

Usborne, 107,796; Uxbridge, 329,963;

Val Rita-Harty, 277,670; Verulam, 140,034; Vespra, 338,762;

Wainfleet, 294,937; Wallace, 112,464; Wellesley, 317,104; West Carleton, 422,971; West Garafraxa, 117,047; West Gwillimbury, 133,022; West Lincoln, 343,679; Westmeath, 131,142; White River, 300,133; Wilberforce, 110,802; Williamsburg, 149,188; Wilmot, 363,058; Winchester, 182,297; Woolwich, 591,824;

Yarmouth, 300,730;

Zorra, 148,271.

Villages (\$10,293,481):

Arthur, 176,688; Bancroft, 228,931; Barry's Bay, 160,946; Beeton, 194,185; Belmont, 114,896; Blyth, 121,413; Bobcaygeon, 123,270; Burk's Falls, 195,226; Cardinal, 148,905; Casselman, 173,209; Chalk River, 132,378; Chesterville, 180,307; Cobden, 276,904; Colborne, 176,039; Coldwater, 127,952; Creemore, 110,781; Dundalk, 155,810; Eganville, 340,732; Elora, 165,623; Fenelon Falls, 160,497; Frankford, 186,263; Glencoe, 255,686; Grand Bend, 135,058; Hastings, 161,726; Havelock, 140,777; Hilton Beach, 230,930; Iron Bridge, 127,160; L'Orignal, 149,633; Lakefield, 328,878; Lucan, 146,640; Madoc, 139,400; Markdale, 166,207; Marmora, 157,565; Merrickville, 141,682; Millbrook, 184,134; Milverton, 204,524; Morrisburg, 145,829; Norwood, 166,766; Paisley, 164,231; Petawawa, 364,294; Point Edward, 201,584; Port Burwell, 110,879; Port McNicoll, 263,398; Port Stanley, 181,637; Rockcliffe Park, 135,391; South River, 183,495; St. Clair Beach, 193,137; Stirling, 215,711; Sundridge, 152,756; Thamesville, 111,765; Tottenham, 216,372; Tweed, 288,474; Victoria Harbour, 193,535; Wheatley, 162,212; Winchester, 166,507; Wyoming, 125,566; Zurich, 228,987.

Others (\$26,493,481):

Association of Municipal Clerks and Treasurers of Ontario, 263,710; Association of Municipalities of Ontario, 126,029; Central Lake Ontario Conservation Authority, 112,274; Cochrane-Iroquois Falls Roman Catholic Separate School Board, 142,745; Credit Valley Conservation Authority, 133,488; Essex Region Conservation Authority, 211,590; Grand River Conservation Authority, 714,496; Grey and Sauble Conservation Authority, 156,519; Halton Region Conservation Authority, 182,106; Hamilton Region Conservation Authority, 360,878; Lakehead Board of Education, 312,668; Long Point Region Conservation Authority, 105,084; Managed Forest Tax Rebate Program, 4,085,643; Metropolitan Toronto Region Conservation Authority, 609,781; Ministry of Treasury and Economics, 3,765,821; Moosonee Development Area Board, 1,462,972; Ontario Disaster Relief Program, 659,732; Ottawaska Housing Corp., 547,449; Saugeen Valley Conservation Authority, 113,366; Sault Ste. Marie North Planning Board, 120,250; Upper Thames River Conservation Authority, 282,054; Accounts under \$105,000—12,024,826.

Less: Recoveries from Other Ministries (\$8.870.315):

Natural Resources, 8,153,466; Office Responsible for Women's Issues, 716,849.

Other Transactions—Net Interes	st (\$3,798,920):
--------------------------------	-------------------

Commercial Area Improvement Program, 649,018; Regional Infrastructure Loans (Ontario Housing Action Program), 2,997,115; Shoreline Property Assistance Act, 152,787.

Total Other Payments			994,952,614
	Statutory (\$9,808)		
	Minister's Salary (\$Nil)		
Hon. D. Cooke			
Parlia	amentary Assistant's Salary (\$9,	808)	
W. Ferguson			
	Summary of Expenditure		
Employee Benefits Travelling Expenses		22,421,637 4,472,159 1,174,915 994,952,614	1,023,021,325

Total Expenditure, Ministry of Municipal Affairs

9,808

\$1,023,031,133

OFFICE RESPONSIBLE FOR NATIVE AFFAIRS

Hon. C.J. (Bud) Wildman, Minister Hon. Ian Scott, Minister

DETAILS OF EXPENDITURE

Voted

Salaries and Wages (\$1,453,203)

Temporary Help Services (\$12,778): Accounts under \$42,000—12,778.

Employee Benefits (\$246,238)

Payments for: Canada Pension Plan, 15,464; Group Life Insurance, 2,435; Long Term Income Protection, 8,340; Employer Health Tax, 26,539; Supplementary Health and Hospital Plan, 9,478; Dental Plan, 8,320; Public Service Pension Fund, 94,203; Unfunded Liability—Public Service Pension Fund, 29,764; Unemployment Insurance, 23,642.

Other Benefits: Severance Pay, 8,506.

Payments to Other Ministries (\$19,547):
Accounts under \$42,000—19,547.

Travelling Expenses (\$178,940)

L.C. Hansen, 15,488; M.R. Krasnick, 11,546; V.P. Lytwyn, 10,433; D. Mackey, 18,655; D.T. McNab, 19,569; M.M. Podlog, 13,074; W. Smith, 9,759; M. Stevenson, 16,545; Accounts under \$8.000—63.871.

Other Payments (\$5,186,909)

Materials, Supplies, etc. (\$840,457):

Ministries: Attorney General, 110,406; Government Services, 46,452; Receiver General for Canada, 46,385; Accounts under \$42,000—637,214.

Grants, Subsidies, etc. (\$4,352,413):

Support for Tripartite and Aboriginal negotiations between Governments and Native Groups (\$1,011,306):

Indian Commission of Ontario, 182,486; Ontario Metis and Aboriginal Association, 165,025; Six Nations Council, 113,145; Union of Ontario Indians, 116,110; Accounts under \$105,000—559,540.

Less: Recoveries from Other Ministries (\$125,000): Accounts under \$105,000—125,000.

Ontario Native Council on Justice (\$43,010): Ontario Native Council on Justice, 258,100.

Less: Recoveries from Other Ministries (\$215,090): Accounts under \$105,000—215,090.

Native Economic Participation (\$550,083):

Frontiers Foundations Inc., 285,000; Nishnawbe Aski Nation, 256,465; Ontario Metis and Aboriginal Association, 189,162; Accounts under \$105,000—203,500.

OFFICE RESPONSIBLE FOR NATIVE AFFAIRS - Concluded

Less: Recoveries from Other Ministries (\$384,044):
Northern Development and Mines, 285,000; Accounts under \$105,000—99,044.

Chiefs of Ontario, 264,400.

Ontario Native Women's Association, 416,300.

Ontario Federation of Indian Friendship, 482,300.

Community Agreement (\$788,450):

Teme-Augama Anishnabai, 788,450.

Community Negotiations (\$764,771):

Moose Deer Point First Nation, 156,630; Nishnawee Aski Nation, 183,000; Receiver General for Canada, 265,000; Accounts under \$105,000—425,141.

Less: Recoveries from Other Ministries (\$265,000):

Community and Social Services, 155,000; Accounts under \$105,000—110,000.

Accounts under \$105,000-31,793.

Less: Recoveries from Other Ministries (\$5,961):

Accounts under \$42,000-5,961.

Total Other Payments 5,186,909

Statutory (\$4,904)

Minister's Salary (\$Nil)

Hon. C.J. (Bud) Wildman October 1, 1990 to March 31, 1991	Nil
Hon. lan Scott	Nil

Parliamentary Assistant's Salary (\$4,904)

D. Winninger	October 1, 1990 to March 31, 1991	. 4,904

Summary of Expenditure

Voted

Salaries and Wages	1,453,203
Employee Benefits	246,238
Travelling Expenses	178,940
Other Payments	5,186,909

Statutory		
	_	

Total Expenditure, Office Responsible for Native Affairs		\$7,070,194
--	--	-------------

7,065,290 4,904

MINISTRY OF NATURAL RESOURCES

Hon. C.J. (Bud) Wildman, Minister Hon. Lyn McLeod, Minister

DETAILS OF EXPENDITURE

Voted

Salaries and Wages (\$272,672,966)

Temporary Help Services (\$1,469,072):

Adelaide Bilingual Personnel, 47,993; DGS Personnel, 77,148; Management Board of Cabinet, 659,556; Marberg, 49,097; The People Bank, 126,822; Pinstripe Personnel Inc., 91,525; Accounts under \$42,000—416,931.

Employee Benefits (\$48,243,085)

- Payments for: Canada Pension Plan, 4,167,156; Group Life Insurance, 392,548; Long Term Income Protection, 1,652,194; Employer Health Tax, 5,310,782; Supplementary Health and Hospital Plan, 2,227,392; Dental Plan, 1,781,663; Public Service Pension Fund, 13,512,962; Unfunded Liability—Public Service Pension Fund, 5,363,477; Unemployment Insurance, 6,410,127; Accounts under \$42,000—4,880.
- Other Benefits: Maternity Leave Allowances, 296,456; Attendance Gratuities, 1,048,730; Severance Pay, 1,215,547; Voluntary Exit Options, 1,836,135.

Workers' Compensation Board, 3,023,036.

Travelling Expenses (\$13,378,591)

- Hon. C.J. Wildman, 3,058; Hon. L. McLeod, 1,830; G. Tough, 13,794; K. Abraham, 15,572; E.M. Addison, 10,285; R.P. Alton, 10,860; J.S. Anderson, 14,213; G. Angeconet, 9,064; K. Aquino, 10,403;
- B. Bamber, 9,963; B.A. Barkley, 16,094; R.W. Beecher, 22,501; M.F. Bernier, 8,746; P. Bewick, 11,089; A. Bisschop, 11,631; A.R. Bisset, 11,429; G.A. Black, 10,314; B.R. Blais, 10,778; G.J. Boegh, 8,440; E.L. Borczon, 9,649; J.G. Boufford, 14,612; E.P. Boysen, 8,688; J. Breckenridge, 12,351; W.P. Brook, 8,956; C.S. Brousseau, 19,398; C. Brown, 9,080; S. Bryson, 8,997; G. Buchert, 8,730; M. Buck, 11,758; R. Buck, 10,758; V.E. Bursey, 11,308; M.E. Buss, 10,623;
- B. Callaghan, 17,842; D. Cameron, 9,200; M. Campbell, 13,796; T.E. Campbell, 19,289; R.B. Chang, 10,731; Y. Charette, 8,946; J.R. Chevalier, 25,402; J. Christian, 9,916; R.M. Christie, 10,349; J.J. Churcher, 23,870; A. Citro, 9,314; A. Clark, 15,126; C.D. Clark, 21,630; D.L. Clarke, 14,501; K.E. Cleary, 11,020; A.M. Coke, 13,886; W.J. Cook, 11,705; K. Creasey, 8,378; R. Crowell, 20,687; M.M. Crystal, 14,443; A. Currie, 10,371;
- L.D. D'Andrea, 11,738; D.A. Dasti, 12,816; J.C. Davies, 9,903; A.J. Denys, 16,408; D. Deyoe, 25,029; G. Doan, 15,395; D.P. Dodge, 16,425; G.A. Duckworth, 10,578; F. Dunn, 10,820;
- D. Euler, 9,242; R.W. Evers, 14,601;
- S.B. Feilders, 17,972; D.L. Ferguson, 8,733; T. Frisby, 9,600;
- P.R. Gagnon, 15,498; R. Galloway, 16,571; D. Gamble, 8,668; S.F. Gesner, 8,405; J.H. Gillham, 8,921;
 W.C. Gilmore, 8,344; P. Gonsalves, 10,180; J.F. Goodman, 32,854; D. Gordon, 8,937; L. Gravelines, 22,931; J.R. Grayston, 16,533; R.B. Greenwood, 15,773; R.W. Groves, 9,295;
- R.A. Hagman, 10,731; R.H. Hanlan, 9,729; C.D. Harrison, 14,262; R.J. Harrison, 10,164; M.J. Healey,

- 9,525; W.G. Helson, 9,875; R. Hilton, 11,217; P.B. Hogan, 8,973; D.M. Hogg, 10,448; P.F. Holder, 9,278; J. Houweling, 11,794; C. Howard, 15,879; D. Howell, 8,767; R.D. Hunter, 25,377;
- M. Irvine, 9,163; T.R. Isherwood, 25,298;
- R. Jones, 16,856; D. Joyce, 23,171;
- J. Kapron, 11,839; F. Kennedy, 28,468; J.R.E. Kenrick, 24,379; R. Kervin, 9,548; R.A. Klapprat, 8,680; H. Kling, 12,619; D.E. Kloss, 11,018; M.A. Klugman, 17,231; J. Kolodziej, 9,576; C. Krishka, 12,342;
- C. Laing, 11,072; R. Lalonde, 9,889; E.F. Lambrechts, 19,553; C.F. Lauer, 13,975; Y. Lavalley, 13,733;
 M. Law, 10,338; K. Leclaire, 15,216; C. Lemon, 8,014; R.A. Lessard, 11,272; M.G. Lewis, 14,253;
 H.A. Liljalehto, 14,214; L.H. Lingenfelter, 13,048; M. Litchfield, 15,685; B. Little, 12,455;
- S. MacFeeters, 12,523; J.A. MacLean, 17,811; J.L. Maffei, 15,716; W.D. Mansell, 8,566; D.P. Marinigh, 8,115; C. Mason, 11,888; A.G. Mathews, 15,320; P. McBay, 8,794; T. McCarthy, 11,282; G.N. McCauley, 19,589; D. McDonough, 14,304; J. McFadden, 8,476; D. McGowan, 10,149; D.E. McHale, 16,971; P.L. McKeen, 8,902; J. McNicol, 8,149; M. Mersereav, 8,458; I. Mettam, 11,572; T. Meyer, 11,938; H.A. Miles, 9,832; J. Miller, 18,697; W.H. Mills, 16,297; P. Mongraw, 17,756; D. Morin, 10,826; G.P. Munro, 14,139; E.E. Murphy, 37,225; L. Myllynen, 9,428;
- N.W. Nakamura, 8,166; J. Nickle, 10,600;
- R.W. Odell, 9,055; G. Oldford, 34,713; J.E. Osborn, 26,002; W. Osborn, 10,442;
- D.R. Paleczny, 10,004; K. Panco, 9,174; J. Park, 12,373; D. Parker, 15,460; H.P. Peter, 8,600; A. Perera, 10,535; D. Poletto, 12,486; L.L. Powell, 8,209; B. Purdy, 12,766;
- R.S. Rempel, 15,676; D.W. Renton, 18,512; N.R. Richards, 10,936; T.M. Richardson, 8,189; R.A. Riley, 44,830; G.K. Rodgers, 8,535; J.A. Rollock, 10,059; A. Ross, 8,128; J.T. Rudolph, 13,138; M.F. Rush, 12,829; A. Ryan, 11,466; R.A. Ryder, 12,087;
- J. Sargent, 21,912; W.E. Sault, 12,007; M. Dale Scale, 8,958; R. Schroeder, 13,815; R.D. Scott, 8,179;
 D. Semkiw, 8,599; D.E. Shewen, 20,174; J. Skelton, 16,741; L. Skinkle, 9,867; B.W. Smith, 14,358;
 G. Smith, 9,498; G.N. Smith, 17,458; D. Snedden, 10,649; R. Steedman, 11,357; N.H. Stephenson, 21,042; A. Stewart, 10,868; G. Stiletto, 11,704; B. Stivani, 8,210; J.R. Stork, 11,851;
 W.J. Straight, 8,929; S.E. Strobl, 10,754; F.D. Swant, 21,861;
- J.T. Taylor, 9,543; S. Teasdale, 8,158; A.G. Thomas, 8,789; B.I. Thompson, 11,561; R.I. Thompson, 16,284; W.R. Thornton, 19,839; W.D. Towill, 8,963; M. Treitz, 9,085; C.V. Turnpenny, 46,780; T.J. Tworzyanski, 14,470;
- P.W. Uhlig, 12,133; P.A. Umar, 9,215;
- J.A. Vandermeer, 8,855; W. Vonk, 20,090; R.J. Vrancart, 14,800;
- B. Wachsmuth, 13,525; R. Wagner, 18,296; G. Waldanski, 8,388; J.M. Waldram, 19,606; J. Walker, 12,479; H. Walsh, 13,868; L. Walton, 15,656; N. Ward, 12,534; P. Ward, 22,225; P. Waring, 13,130; W.R. Watt, 11,988; E.E. Wayne, 15,889; V.H. Wearn, 16,446; J. Weeks, 9,590; L. Whistance-Smith, 8,335; R.G. White, 13,238; R.A. White, 9,853; G.R. Whitney, 18,168; K. Widdifield, 26,906; M.J. Williams, 9,487; J.C. Williamson, 11,837; M. Willick, 29,483; F. Wilson, 9,466; G.K. Winterton, 18,627; M. Woods, 8,351; D.O. Wray, 16,407; E.A. Wright, 8,694; L. Wright, 11,603;
- H.K. Yoshida, 8,079; A. Young, 8,001;

J.M. Zarzycki, 16,218; G. Zillmer, 9,576; Accounts under \$8,000—10,093,125.

Other Payments (\$321,309,539)

Materials, Supplies, etc. (\$258,545,619):

A and M Enterprises, 199,941; A and R Greenhouses Limited, 187,091; Abbott Laboratories, 696,686; Abitibi Helicopters Limited, 112,120; Abitibi-Price Incorporated, 7,803,041; Abso Blue Prints Ltd., 46,766; Ace Auto Leasing Ltd., 220,869; Bernie F. Achtman, 91,685; Acklands Limited, 236,169; Acme Planning Mills (1979) Ltd., 42,653; Action Trailer Sales and Leasing Inc., 147,737; Active Scale Manufacturing Inc., 131,604; Advance Business Forms, 53,548; Adventure Construction Ltd., 55,720; Aero Academy Inc., 50,434; Aero Arctic Helicopter Services, 86,864; AGA-MA-KI-MI-SA-BAI Greenhouse Ltd., 419,246; Agassiz Forestry and Evironmental Services, 99,191; Aidie Creek Gardens, 312,527; Air Creebec Inc., 230,132; Air Muskoka Ltd., 493,522; Airborne Sensing Corporation, 50,447; Airquest Resource Surveys Ltd., 126,384; Peter Aitken Trucking, 130,174; Leo Alarie and Sons Ltd., 191,335; Algoma Telephone Systems, 78,080; Algonquin Forestry Authority, 1,085,876; Greg Allan, 120,530; Allan's Home Hardware, 42,065; Anagram Typographers Inc., 69,511; Anchor Textiles, 217,437; Ancliffe Timber Ltd., 54,448; Anderson Bros. Timber, 42,682; Andrews and Campbell Associates, 75,400; B.F. Andrews Motors Ltd., 49,552; Angus Fire Armour Ltd., 783,665; Antares Electronics Inc., 75,942; Apple Canada Inc., 739,567; Aquafarms Canada Ltd., 47,162; Arbex Forest Development Company, 137,245; Arbor International Inc., 1,357,328; Archaeological Services Inc., 47,610; Arcop Architects Inc., 158,836; Armstrong Motors, 264,072; Armstrong Resources Development, 87,623; Armstrong Van and Storage Ltd., 77,753; Armtec Inc., 232,509; Arnone Transport, 123,897; Arnone Van and Storage, 49,929; Arnstein Industrial Equipment, 98,039; Arrowhead Motors Inc., 109,035; Art's Repair Centre, 82,307; Arthur Chrysler Plymouth Limited, 337,407; Atco Space Rentals, 44,664; Atikaki Motors Ltd., 49,870; Atikokan Forest Products Inc., 42,625; Atkinson and Huizer Biosurveys, 71,745; Atkinson's Service Garage (Dorion), 142,087; D. Aubertin Sand and Gravel, 104,554; Scott Austin, 74,746; Avery Construction, 2,108,894; Aviall, 326,991; Avis Rent-A-Car, 368,472; Avnet Computer, 114,963; Awood Air Ltd., 280,942;

B and J Equipment Rentals Limited, 86,128; B and S Emblem Limited, 47,725; BGM Colour Laboratories Limited, 119,902; Baka Communications Inc., 48,984; Ball Forestry Service, 78,750; Barino Construction Ltd., 50,594; Danny A. Barkley, 43,696; J.D. Barnes Limited, 551,590; Ronald and Jean Barrett, 514,700; Bas Laboratories Ltd., 50,914; Basco Steel Products Ltd., 65,654; Bay City Contractors (Thunder Bay), 484,934; K.J. Beamish Construction Co. Limited, 212,252; Bearskin Lake Air Service Ltd., 1,069,033; Gerald Beaulne, 59,500; Beaver Lumber Company Limited, 227,446; G.R. Belanger Enterprises Ltd., 123,496; Bell and Howell Ltd., 54,222; Bell Canada, 3,732,482; Belleville ¶ree Service. 95,937; Benchmark Construction, 73,678; Gerald Best Excavating Ltd., 73,640; Best Western Water Tower Inn, 49,658; Biloski Contractors Ltd., 277,476; Binkley Lawn and Garden Care Inc., 615,107; Bisco, 134,410; Biorkemar Construction and Consulting, 43,340; Black Bay Contracting and Enterprises, 82,450; Blazecka's Greenhouses Inc., 300,315; Boeing of Canada Ltd., 60,965; Boise Cascade Canada Ltd., 6,937,950; Amy Jean Bolduc, 345,429; Vic Bolduc, 58,614; Bombardier Inc., 153,460; Borden Boothby and Co. Ltd., 339,858; Borden and Elliot, 62,542; Boreal Resources F M, 65,785; Bouchard Home Centre, 96,188; Bramview Ford Sales Ltd., 45,333; Brinkman and Associates Forest Renewal Centre Inc., 324,284; Brinkman and Associates Reforestation Ltd., 468,139; Brisson Business Products Inc., 53,712; Broland Enterprises Inc., 263,044; Brooks Marketing, 178,897; Brubacher Campbell Wyman and Auer Ltd., 43,687; Bruno's Contracting (Thunder Bay), 104,798; T.J. Bryson Silviculture Service, 94,356; Buchanan Forest Products Ltd., 751,300; Les Burch and Son Contracting, 58,136; Business World, 87,011;

Cadix Research and Development, 45,516; La Caisse Populaire de Kapuskasing, 961,849; Calcomp Canada Inc., 44,152; Cambrian Business Products Limited, 45,048; Cambrian Ford Sales (1975) Limited, 77,185; Campbell Helicopters, 1,644,515; Campbell Scientific Canada Corp., 57,068; Canada Post Corporation, 997,350; Canada Wire and Cable Ltd., 154,657;

Canada Air Ltd., 516,931; Canebsco Subscription Services Ltd., 59,692; Cantech Construction Ltd., 268.592; Cantel, 73.879; Carman Construction Inc., 259.459; Carr Steel Construction Ltd., 56,597; Cartel Electronic Distributors Inc., 47,976; Case Power and Equipment Ltd.. 63,851; Cashway Building Centres, 186,708; Castle and Cooke Techniculture Inc., 62,366; Canadian Airlines International, 64,041; Canadian Climate Centre, 56,413; Canadian Computer Era, 99,122; Canadian Forestry Equipment Limited, 100,621; Canadian General Electric Company, 83,431; Canadian Haliburton Estates, 46,266; Canadian Helicopters. 2,006,088; Canadian Interagency Forest Fire Centre, 49,450; Canadian Mat Rentals and Janitorial, 89,500; Canadian National Railways, 111,901; Canadian Pacific Forest Products. 14,305,202; Canadian Territorial Helicopters, 335,026; Canadian Tire Associate Store, 383,962; Canadian Wildlife Federation, 59,896; Cemtech Ltd., 158,830; Centra Gas, 76,660; Brenda Chambers, 49,424; Champlain Air Surveys Ltd., 120,115; Chapleau Supermarket Ltd., 61,744; Ch2m Engineering Ltd., 50,260; Ciba-Geigy Canada Ltd., 95,170; City Motors, 109.041; Clarm-Aire Ltd., 129,590; Clascom Computers, 56,522; Classic Roofing Systems, 59.620: Clemmer Industries Limited, 44.099; Cliffe Printing (1979) Limited, 64.303; Hector Clouthier and Sons Inc., 45,029; Clow Darling Ltd., 63,697; Coast Range Contracting Ltd., 66,457; Cochrane Public Utilities Commission, 145,010; Collegiate Planting Services, 133,211; Collins Home Hardware, 115,186; Colour Prints, 175,442; Comco Service Station Construction, 143,602; Compugen Systems Ltd., 464,730; Compuserve, 42,971; Computerland, 632,068; Comtronic Computer Centre, 180,753; Con-Pro Industries Ltd., 371,730; Conair Aviation Ltd., 239,436; Condie Napanee Ltd., 275,345; Connaught Laboratories Limited, 386,879; Connor's Eastown Chevrolet, 74,344; Conservation Authorities: Cataraqui Region, 53,783; Credit Valley, 70,331; Essex Region, 45,087; Grand River, 207,409; Lake Simcoe, 105,548; Maitland Valley, 43,042; Metro Toronto and Region, 182.852; Otonabee Region, 70.280; Rideau Valley, 168.283; Saugeen Valley, 53.308; Cook Lake Nurseries Ltd., 211,244; The Coopers and Lybrand Consulting, 91,250; Copytrox Limited, 49,070; Creekside Nursery Limited, 443,506; Crosstown Oldsmobile Chevrolet Ltd., 65,765; Crownpaper, 82,639; Crowntek Business Centres Inc., 142,460; Culligan of Kap. 77,476; Custom Helicopters Ltd., 99,233;

D and D Contracting, 81,252; D and R Equipment Rentals and Sales Ltd., 240,908; D M R Group Inc., 65,000; Dale and Company Ltd., 673,556; Daneff's Food Market, 59,706; Dap Electronique Canada Limitée, 44,665; Data Business Forms, 191,180; Datafile Wright Line, 76,117; Davis and Henderson Ltd., 92,561; Dawn Enterprises Ltd., 154,342; Leon Degagne Ltd., 112,049; Dell Computer Corporation, 143,189; The Delta Chelsea Inn, 43,415; Delta Helicopters Ltd., 65,766; Dendron Resource Surveys Ltd., 310,068; Denjon Construction Limited, 93,508; Lawrence Derouard, 46,318; Derouard Motor Products Ltd., 49,570; Devlin Timber Company Limited, 143,563; Didier Fiszel Dessinateur Graphiste Inc., 64,052; Digital Equipment of Canada Ltd., 2,184,057; Dilog Computer Products (Canada), 58,007; Dipix Technologies Inc., 80,085; Dominion Chain, 79,373; Dominion Motors (Thunder Bay-1984), 226,002; Domtar Forest Products, 4,895,958; Donnelly and Murphy, 157,925; Dorsey Contracting Inc., 46,927; Town of Dryden, 65,279; Dubreuil Forest Products Limited, 1,947,893; Dennis M. Dumphy, 167,982; Duncan Contracting Inc., 348,887; Duncanson Investment Research Inc., 52,486; Dupuis and Sons, 42,000;

Eastview Pontiac Buick Ltd., 127,586; Ecological Services For Planning Ltd., 401,513; Economic Development Corporation, 79,589; E.B. Eddy Forest Products Limited, 4,201,404; Edwards Equipment, 45,190; Electrogen Corporation, 65,991; R.M. Elliott Construction Sault Ste. Marie, 945,170; John Emery Gotechnical Engineering, 48,337; Emo Sales and Service, 187,196; Energreen Enterprises Inc., 282,347; Department of Energy, Mines and Resources of Canada, 1,929,638; Enforser, 56,446; Environmental Systems Research, 109,333; Epson Canada Ltd., 77,781; Ericsson Ge Mobile Communications, 427,419; Erjac Inc., 330,695; Ernst and Young Management Consultant, 110,000; Esri Canada Ltd., 238,049; Essa Ltd., 459,045; Esso Chemical Canada, 98,673; Esso Petroleum Canada, 2,683,708; Extender Minerals Ltd., 146,457;

Farmer Cartage Ltd., 88,405; Farr and Associates Reporting Inc., 104,448; Federation of Ontario

Naturalists, 190,687; Field Aviation Co. Ltd., 172,552; Field Aviation Parts Sales Ltd., 333,513; Jack Findlay Motors Ltd., 204,624; Finlay Resource Management, 121,218; Firestone, 51,919; First City Trust Equipment, 70,876; Fisher Scientific Ltd., 96,050; Department of Fisheries and Oceans of Canada, 77,195; J. Fitzpatrick Industries Inc., 177,775; Flightsafety Canada Ltd., 69,187; Blair L. Flowers Construction Co., 55,287; Flynn McNeil Raheb and Associates Ltd., 44,893; Barry Forbes, 70,532; Forest and Lawn Equipment Supply, 42,055; Forest Engineering Research, 156,443; Forest Management Surveys, 56,030; Department of Forest Resources and Land of Newfoundland, 89,750; Forest Technology Systems Ltd., 48,845; Forestply Industries Inc., 55,990; Formac, 103,995; The Corporation of the Town of Fort Erie, 135,865; Fort Ignition Ltd., 58,507; Fort William First Nation, 57,645; Four Seasons Aviation Ltd., 68,764; The Friends of Algonquin Park, 73,357; The Friends of Presquile Park, 50,115; Frontier Helicopters Ltd., 79,293; Future Forest Projects, 68,029;

- G.B. Catering Service Limited, 65,297; Garden City Oxygen Limited, 105,917; Gear Up for Outdoors Ltd., 57,642; Geneq Inc., 173,170; General Airspray Limited, 65,945; General Chemical Canada Ltd., 168,605; General Motors of Canada Limited, 74,561; Gentian Electronics Ltd., 50,668; Geomatics International Inc., 93,981; Get Info, 46,548; Gilbertson Enterprises, 66,379; Giles Chevrolet Oldsmobile Ltd., 60,374; Glenayre Communications Inc., 80,193; Global Upholstery Company Limited, 99,605; Goodfellow Construction Ltd., 1,137,928; Goodfellow Inc., 288,456; Goodyear Go Centre, 81,493; Gordon Trailer Sales and Rentals, 75,094; Gough Masonry Ltd., 120,633; Goulard Lumber and Builders Supplies, 284,811; Grand and Toy Ltd., 207,287; Grand National Trouser Inc., 61,436; Grant Development Corporation, 801,254; Grant Emblems Ltd., 75,205; The Great Lakes Institute, 82,600; Great Slave Helicopters Ltd., 179,481; Great West Timber Limited, 1,636,268; Greentek Contracting, 123,519; Greenwood Maintenance, 94,722; Ground Heat Mechanical Systems, 310,400; Grundy's Nurseries Limited, 254,765; Guillevin International Inc., 90,310;
- Hakmet Ltd., 168,747; Hamilton Computer Sales and Rentals, 1,243,008; Hamilton Wentworth Protection Services, 47,792; Haveman Bros. Forest Ltd., 52,197; Haveman Bros. Forestry Services Inc., 91,525; Hearst Forest Management Inc., 6,228,394; Heikke Lampe Sand and Gravel Ltd., 316,206; Heli-North Aviation Inc., 104,147; Henley Fabrications Ltd., 43,353; Henry's, 82,830; The Village of Hensall, 45,130; Heroux Inc., 96,575; Hicks and Lawrence Ltd., 1,041,225; Highland Ford Sales Limited, 150,272; Highland Helicopters Ltd., 499,520; George O. Hill Supply Ltd., 85,116; Hill's Greenhouses Limited, 291,008; Hodwitz Enterprises Ltd., 203,173; Holiday Inn Cambridge, 79,445; Hotchkiss Forestry Enterprises, 226,873; Houde's Supermarket, 62,640; Hough Stansbury and Woodland Ltd., 78,216; Houser Henry Loudon and Syron, 1,113,029; C.D. Howe Central Ltd., 61,335; Kerry T. Howe (Niagara) Ltd., 55,436; Huisson Aviation, 53,733; Huisson Aviation (1989) Limited, 846,350; The Huntsville Planning Mills, 77,876; Hurley Bros. Ltd., 55,234; Huron Air and Outfitters, 59,161; Husky Oil Marketing Co., 51,156; Thomas Huston, 131,885; Hysperus Systems Inc., 139,392;
- IBM Canada Ltd., 87,314; I C G Liquid Gas Ltd., 68,513; I C G Propane, 173,362; I G A Food Stores, 140,932; IPL Inc., 225,723; The Ideal Printing Company Ltd., 151,374; Ignace Airways Ltd. Chartered Flying, 44,947; Images in Sign and Textile, 139,604; Incon Construction Ltd., 92,804; Inmac Inc., 79,697; Innova Envelope, 85,956; Inter-City Papers Limited, 155,414; Intera Tydac Technologies, 80,024; Interactive Technology Inc., 94,107; Intercity Ford Sales Limited, 281,896; Intercity Industrial Supply (1980), 42,058; Inwood Forest Products Limited, 42,961; William Irving, 70,560;
- James Bay Travel Ltd., 58,330; Jan Lumber Company Ltd., 92,037; Jellien Nurseries Armstrong Ltd., 333,752; R.G. Johnston and Royal Bank of Canada, 238,281; Journal Printing, 81,845; T. Judson and Son Ltd., 182,697;
- KBM Forestry Consultants Inc., 763,600; K.C. E. Microcomputers Inc., 63,183; K.G. S. Group, 46,895; K-W Food Services, 42,355; Kam Motors Limited, 338,648; Kanter Yachts, 166,611; Kantola Motors Ltd., 61,829; Karam and Lanthier in Trust, 50,172; V. Kelner Airways Ltd., 1,318,934; Kepac Canada, 57,820; Kiashke River Native Development, 164,317; Larry and

Bonnie Kielczewski, 115,000; Kimberly-Clark of Canada Limited, 3,638,548; The Corporation of the City of Kingston, 60,000; Klimack Construction Limited, 61,780; Fred Klug, 75,821; Knight Security and Investigation, 76,471; Knowles Building Centre, 74,125; Kodak Canada Inc., 200,749; Kresin Engineering and Planning, 166,178; G. Leslie Kristjanson, 62,494; Walter Kuch and John K. Stephenson, 175,889; Greenfield and Barrie in Trust, G. Kuglin, 120,000; Kwik-Kopy Printing, 58,312; Kylden Construction Inc., 251,697;

L and E Contracting (Dryden) Ltd., 46,620; L G L Ltd., 62,681; L G S Data Processing Consultants. 160,962; L.S. Silviculture Cont. Inc., 657,266; La Medeole, 206,283; M.J. Labelle Co. Ltd., 43,148; K.T. Lacarte Construction, 223,040; Lackie Industrial Contractors Ltd., 84,167: Lafleur Gardens Limited, 432,654; Deano Lafond, 71,118; Theo Lafond, 43,435; Lajambe Forest Products Ltd., 369,255; Lake Erie Fish Packers and Processors, 154,317; Lake of the Woods Contracting, 46.679; Lakehead Freightways Limited, 53,366; Lakehead Motors Limited, 60.475; Luc Lambert, 45,297; Lamon Motors Ltd., 51,677; Lancaster Business Forms Canada Ltd., 93,079; Land of Software, 48,178; The Landplan Collaborative Ltd., 61,450; Landford Inc., 367,934; Ray Laguerre, 86,715; Lava Mountain Ltd., 574,135; Lawrence's Springwater Farms Inc., 149,328; Leavens Aviation Inc., 61,572; Leeds Transit Sales Ltd., 57,526; Leib Service Printing Limited, 77,136; Leica Canada, 93,543; Les Industries Harnois Incorporated, 85,239; J and P Leveque Bros. Haulage Limited, 343,945; Levesque Lumber (Hearst) Ltd., 394,728; Lexstar Batteries Canada Inc., 61,732; Lindsley Enterprises Inc., 212,225; Liskeard Lumber Ltd., 1,341,502; Logicsys Technologies Inc., 207,136; The Corporation of The City of London, 98,469; London General Contractors Ltd., 395,055; Township of London, 49,928; Long Point Bird Observatory, 80,055; Longwood Forestry Services, 60,156; Lotek Engineering Inc., 83,584; William J. Lougheed, 47,560; Louis A. Low, 97,077; Lynch Contracting Service, 74.900: Lyons Ready Mix Co., 62.879:

MBB Helicopter Canada Ltd., 50,592; M and G Fencing, 108,190; M and K Rent-A-Car Company Limited, 43,094; M P Truck Service and Repair, 45,767; MacDonalds Consolidated Limited, 46,169; MacInnes Ltd. General Contractor, 73,091; MacLaren Engineers Inc., 47,889; MacPherson Chevrolet Oldsmobile, 76,216; Magnetawan Crushing, 123,402; Makwa Forestry Service, 60,689; Malette Lumber, 2,914,020; Manitoulin Transportation, 57,009; Mark Manley Welding Limited, 50,613; Manufacturer Finance Programs Ltd., 870,985; Fred Marion General Trucking, 47,082; Marlin Travel, 50,923; Marshall Macklin Monaghan Limited, 2,978,566; J.E. Martel and Sons Lumber Limited, 973,553; Martin Feed Mills Limited, 265,760; Matcam Forestry Consultants Inc., 48,358; Maxtower Company Limited, 106,528; W.M. McCarthy Ltd., 48,277; McColl Frontenac, 253,195; Cole McCubbin Limited, 46,424; McCutcheon Business Forms Limited, 53,791; H.J. McFarland Construction Company, 254,373; McKenzie Forest Products Inc., 2,401,620; William McKinstry Limited, 97,775; McLennan Wright, 56,445; McRae Lumber Co. Ltd., 72,587; Meadowside Lumber Ltd., 112,070; Media Buving Services Limited, 167,147; Memotec Data Inc., 45,792; G. Menei and Sons, 43,253; Mercantile United Leasing Limited, 69,645; Mert's Enterprise, 672,377; Meteomedia Inc., 60,498; Metro Plymouth Chrysler Ltd., 124,474; M. Michaud and Sons Co. Ltd., 322,583; Micro Market Inc., 81,657; Micro Matters Inc., 49,610; Microage Computer Stores, 279,189; Microbest Computers Inc., 57,299; Midway Lumber Mills Ltd., 50,000; Midwest Helicopters Ltd., 1,099,375; Milano Trailers, 47,111; Harry Miller Construction Ltd., 108,172; Miller Paving Ltd., 102,630; Miller Precast Ltd., 56,180; D. Mills Contracting Ltd., 53,398; Mitchell Equipment Service Ltd., 75,096; Ministries: Attorney General, 1,451,334; Colleges and Universities, 634,038; Correctional Services, 298,956; Energy, 42,501; Government Services, 8,185,862; Management Board of Cabinet, 519,797; Municipal Affairs, 123,710; Northern Development and Mines, 96,188; Transportation, 434,243; Treasury and Economics, 282,736; Monarch Industries Limited, 70,676; Monsanto Canada Inc., 1,599,121; Moose Creek Co., 182,183; Mosquin Bio-Information Ltd., 46,316; Motorola Limited, 2,710,601; Mel Murdoch Ltd., 104,045; Murray Bros. Lumber Company Limited, 136,890; Muskoka Containerized Services Ltd., 87,429; District Municipality of Muskoka, 51,630; Mutch Contracting, 51,009; Mutual Life Assurance Company, 137,753;

National Bank Leasing, 115,113; Natural Water Supply, 306,952; The Nelson Paint Co., 113,271; Joe Neniska, 58,160; Thomas J. Neuman Lumber Co., 69,200; New Forest Contractors Inc., 1,605,977; New Generations II, 70,955; New North Greenhouses Inc., 486,318; Newcal Aviation Inc., 49,500; Government of Newfoundland, 79,482; R. Nicholls Distributors Inc., 93,314; Carl Nicholson, 52,285; Nipissing Helicopters (1984) Inc., 880,290; Nipissing Resource Consultants Ltd., 247,037; James D. Nisbet, 340,532; Terry Noble, 133,907; Norco Industries Ltd., 74,446; Norex Leasing Inc., 93,447; Normick Perron Inc., 386,988; North Bay Chrysler Ltd., 68,125; North Bay Forest Renewal Center Inc., 144,634; North Bay Railing and Wrought Iron, 61,727; North Country Cycle and Sports, 53,282; The Corporation of the Township of North Dorchester, 56,780; North East Air Services, 73,229; North Shore Air, 1,050,550; North Star Computer Ltd., 73,133; Northern Allied Supply Co. Ltd., 59,100; Northern Clonal Forestry Centre, 889,384; Northern Greenhouse Farms Ltd., 1,326,200; Northern Harvest Forestry Inc., 87,041; Northern Telephone Limited, 615,611; Northway Map Technology Limited, 383,779; The Northwest Company Inc., 52,526; Northwest Marine Technology Inc., 56,771; Northwest Tent and Awning Co. Ltd., 167,482; Government of the Northwest Territories, 310,634; Norway House General Enterprises, 393,470; Nottawasaga Inn, 82,433; Novo Nordisk, 687,662; Nuttall's Charter, 90,699;

Oakville Hydro-Electric Commission, 62,895; Odnokon Construction Limited, 86,992; Office Equipment Co. of Canada, 124,387; Office Specialty, 72,378; Glen D. Ogilvie Ltd., 83,856; Ogilvie, Ogilvie and Company, 56,291; Olympic Drilling Co. Ltd., 48,120; Ontario Federation of Anglers and Hunters, 372,609; Ontario Forestry Association, 163,368; Ontario Helicopter Services Limited, 97,535; Ontario Hydro, 1,314,133; Ontario Northland Telecom, 191,373; Ontario Northland Boatlines, 67,490; Ontario Tree Improvement Council, 150,751; Onyx Computers Inc., 47,807; Oppiimika Camp, 67,535; Oracle Corporation Canada Inc., 292,344; Orion Technical Consulting Ltd., 45,480; Simon Ouellette Contracting Co. Ltd., 59,753; Outboard Marine Corporation of Canada Ltd., 169,707; Outland Reforestation Inc., 275,241; Overfield Silviculture Inc., 166,999; Oxford Air Services Ltd., 184,841;

PBSC Computer Training Centres, 73,718; PCI Inc., 47,047; PDM National Helicopters Inc., 224,376; Wilfred Paiement Lumber, 231,445; Paper Tree Planters, 643,591; Paragon Helicopters, 79,497; Paris Playground Equipment Inc., 75,199; KPMG Peat Marwick Stevenson and Kellogg, 43,309; Pegasus Helicopters Inc., 47,264; Pendulum Contractors. 420,944; Peninsula Ford Mercury Sales Ltd., 42,947; Perkins Motors Limited, 42,541; Gordon Persson, 74,760; Petro-Canada Enterprises Inc., 1,744,357; Al Petty Machine Shop Limited, 97,002; Harold Phillips Trucking, 43,999; Philpott Associates Coastal Engineers Ltd., 55,739; Phoenix Enterprises, 82,531; M. Pickard Construction Co. Ltd., 57,210; H. Piller Corporation Ltd., 64,652; Pineland Timber Company Limited, 2,641,728; Pinewood Mercury Sales Limited, 452,675; W. Pitfield Distributors, 206,757; Pitney Bowes, 303,082; Planon Systems Inc., 59,497; Plant Products Company Ltd., 93,401; Pole Air Aviation Inc., 59,755; Polytarp Products, 86,774; Porcupine Forestry Prospects, 109,006; Port-A-Room Manufacturing Ltd., 72,871; Gaston H. Poulin Contractor Ltd., 141,103; The M.J. Poupore Lumber Company, 54,423; Pratt and Whitney Canada Inc., 56,955; Premier Peat Moss Ltd., 65,876; Print Three Inc., 42,602; Printing Unlimited (Barrie), 84,441; Prior and Prior Associates Ltd., 220,146; Professional Computer Products Inc., 128,011; Project Canoe, 46,943; Franklin Prouse Motors Ltd., 105,296; Mike Prpich Logging, 185,265; Public Focus, 45,644; Purolator Courier Ltd., 273,732; Purvis Marine Ltd., 123,875;

Quaile Engineering Ltd., 52,150; The Quartex Corporation, 63,026; Quebec and Ontario Paper Co. Ltd., 5,467,719; Quetico Centre, 45,500;

Rabco Systems Group, 170,704; Ramada Inn, 77,044; K.B. Ray Construction Ltd., 148,942; Red Oak Inn, 54,370; Reed Stenhouse Limited, 714,098; Reff Incorporated, 93,527; F.J. Reinders and Associates Canada, 527,362; M.K. Rittenhouse and Sons Ltd., 47,751; Hald W. Robinson Haulage, 84,644; Robert D. Robinson Logging Ltd., 42,219; Rolling Lake Holdings Limited, 93,757; Roots Reforestation (Ontario) Ltd., 228,886; Ropak Can-Am Ltd., 102,620; David Roscoe, 50,068; Rose Drilling Enterprises Inc., 80,913; Roto Flite, 115,460; Rouville Paper

Inc., 93,610; The Royal Bank of Canada and J. Garvie, 652,839; Royal Ontario Museum, 86,095; Rugby Lake Cedar Works, 480,619;

Sabourin Air, 94,999; Paul Sadlon Motors Inc., 63,388; Safety Supply Canada, 77,530; Sandwell Inc., 148,159; Sar-Gin Developments (Sault) Ltd., 127,890; Saugeen Road Spraying Co. Ltd., 220,515; The Sault College of Applied Arts, 846,277; Savin Canada Inc., 52,343; F.H. Schaedlich Consulting Limited, 67,420; Scott Paper Limited, 45,298; Seed Cone Collection. 1,343,372; T and K Sharp Construction, 117,052; Shaw Lumber, 92,959; Shaw Milling Limited, 55,692; Shel/Don Reproduction Centre Ltd., 89,224; Shell Canada Products Ltd., 3,554,997; Shelley Machine and Marine Inc., 93.877; Sherwood Forestry, 408,007; B and F Shier, 70.055; Sidac Group Inc., 52,308; Sidus Systems Canada Inc., 982,719; Silva Forest Enterprises, 306,477; Silvico Forestry Services, 116,392; Silviserve, 73,120; Simpsons, 42,209; Sir Sandford Fleming College, 80,764; T.B. Skidmore Forest Products Ltd., 74,926; Skookum Bay Logging Ltd., 148,298; Skycraft Air Transport Inc., 94,165; Skytech Aviation Ltd., 114,677; Snider Forest Operations, 58,332; Somerville National Leasing, 638,560; Soo Van and Storage, 70,283; Southam Paragon Graphics Limited, 121,394; Speedy Auto Glass Limited, 66,528; Spencer-Lemaire Industries Ltd., 227,536; Spruce Falls Power and Paper Co. Ltd., 7,151,658; St. John Ambulance-Ontario Council, 53,387; St. Joseph Printing Limited, 279,369; St. Mary's Paper Inc., 466,475; Town of St. Mary's, 85,028; Standard Auto Glass Canada Limited, 79,121; Steel Electronics Ltd., 61,979; John Stewart Forest Products, 68,977; Stillar General Building Contractor, 70,202; George Stone and Sons, 168,658; Stratton Equipment Sales and Service, 892,254; Sturgeon Falls Brush Spraying, 221,911; The Regional Municipality of Sudbury, 63,160; Sunex Aero Engines Ltd., 143,117; Sunoco Inc., 122,211; Superior Forest Management Ltd., 3,406,003; Superior Net and Twine Co., 55,188; Superior Petroleum Maintenance Ltd., 83,516; Superior Propane, 283,907; Superior Safety, 68,510; Supermarine Aircraft Inc., 232,993; Sure-Way Aerial Applications Ltd., 46,192; Swish Maintenance Limited, 100,051; Swiss Print and Graphics Limited, 121,606;

TV Ontario, 50,707; Taiga Resource Management, 393,242; Tamarac Nurseries Ltd., 208,890; Tandy Computer Centre, 69,402; Techniculture Inc., 257,976; Technology Service Corporation, 60,780; Tekscience (Canada) Inc., 80,157; Telecommunications Terminal, 47,701; Telecompute Integrated Systems Inc., 54,102; Telesat Canada, 51,420; Temagami Transport Ltd., 49,415; Tembec Forest Products 1990 Inc., 93,338; Tembec Forest Products Inc., 218,235; Temiskaming Industrial Mining Equipment, 59,736; Terr Marc Enterprises Ltd., 57,591; Terra Surveys Limited, 1,893,242; Testpoint Technical Services Inc., 76,050; Village of Thamesville, 45,095; Thaw Computer Technology Inc., 105,810; B. Thomas Bulldozing Inc., 79,399; Thomas Waste Management Ltd., 1,225,949; Thomas Wood Developments Ltd., 71,963; Thorn Press Limited, 169,940; The Corporation of the City of Thunder Bay, 201,948; Tikal Construction, 91,493; Tilden Rent-A-Car, 46,115; Time Software, 71,452; Timmins Automotive Ltd., 86,043; Timmins Forest Products, 64,616; Timmins Garage Co. Limited, 42,702; Timmins Stationery (1982) Ltd., 77,122; Today's Business Products Ltd., 69,488; The Municipality of Metropolitan Toronto, 101,500; Toshiba of Canada Limited, 86,791; Totten Sims Hubicki Associates Ltd., 57,378; Touch Control Air Systems, 114,376; Towland-Hewitson Construction Ltd., 213,069; Track-Corp. Equipment Ltd., 175,649; The Tractor Barn Ltd., 68,904; The Travel Masters, 79,970; Treeline Reforestation, 332,144; Trees for Tomorrow Inc., 162,464; A. Tremblay Contracting Ltd., 213,705; Trillium Footwear Co. Ltd., 42,517; Trimarine Canada Ltd., 102,707; Trimension Systems Inc., 51,932; Trojan Business Systems Inc., 321,324; Trow Ontario Ltd., 102,279; Trudeau Motors Limited, 97,352;

Ultramar Canada Inc., 257,723; Uma Engineering Ltd., 63,070; Union Helicopters Ltd., 290,933; Uniroyal Centres-Brantford, 106,423; United Co-operatives of Ontario, 120,969; United Van Lines (Canada) Ltd., 68,719; Universities of: Guelph, 508,195; Lakehead, 403,094; Laurentian, 102,948; Laval, 56,712; Ottawa, 280,000; Queen's, 162,122; Toronto, 700,520; Waterloo, 89,317; Upper Canada Forestry Consulting, 204,845; Uscan Aviation Sales Ltd., 419,113;

Ltd., 1,094,267; Vanden Bussche Irrigation and Equipment Limited, 117,894; Vary Industries (1982) Ltd., 129,682; Vaughan Hydro-Electric Commission, 96,090; Versatec Canada, 45,402; Viking Air Limited, 115,522; Viking Helicopters Limited, 126,743; Villeneuve Construction Co. Ltd., 444,483; Voyageur Airmotive Ltd., 53,286; VWR Scientific Inc., 43,248;

Norman Wade Company Limited, 81,441; Wajax Industries Limited, 675,664; J.E. Walker Surveying Ltd., 64,301; Walsh Nursery Ltd., 71,299; Wanson Lumber Company (1957), 57,353; Regional Municipality of Waterloo, 45,501; Waweig Lake Outfitters Ltd., 49,522; Webb's Greenhouse, 156,887; Webbco, 44,248; Webcom Ltd., 65,298; Wellair Concepts Inc., 497,845; Wellington Bros. Construction Ltd., 157,562; West End Motors (Fort Frances) Inc., 57,052; Westburne, 174,461; The Westbury Hotel, 42,442; Western Propeller (Atlantic) Ltd., 53,755; The Corporation of the Town of Westminister, 79,870; The Corporation of the Town of Whitby, 197,214; Wikwemikong Development Commission, 134,811; Wilfor Construction Ltd., 55,249; Jeremy Williams, 51,643; Wills Transfer Limited, 180,487; Alex Wilson Coldstream Ltd., 53,034; Wilson Chevrolet Oldsmobile Ltd., 105,576; Wilson's Helicopter Transit Inc., 193,684; Wilson's Stationery Office, 144,507; Winkler Filion and Wakely, 132,021; Wiz Dom Plant and Equipment Recycling, 45,353; Ed Wunsch Forest Products Ltd., 194,785;

Xerox Canada Inc., 1,174,672;

Yarzab Brothers Limited, 222,398; Y.M.C.A. Geneva Park Conference Centre, 91,777; Yorkton Flying Services Ltd., 125,115;

Zentronics, 1,061,984; Zimmer Air Services Inc., 110,612;

531689 Ontario Inc., 279,449; 657405 Ontario Ltd., 807,313; 680089 Ontario Inc., 57,190; 881895 Ontario Limited, 318,735; Accounts under \$42,000—59,716,254.

Less: Recoveries from Other Ministries (\$60,942,268):

Agriculture and Food, 42,901; Citizenship, 101,212; Community and Social Services, 118,067; Environment, 6,296,604; Government Services, 778,000; Health, 98,039; Management Board of Cabinet, 3,187,501; Northern Development and Mines, 14,442,022; Solicitor General, 1,262,114; Transportation, 70,513; Treasury and Economics, 34,341,488; Accounts under \$42,000—203,807.

Grants, Subsidies, etc. (\$62,763,920):

Conservation Authorities (\$51,577,682):

Ausable-Bayfield, 1,068,145; Cataraqui Region, 748,583; Catfish Creek, 457,854; Central Lake Ontario, 602,744; Credit Valley, 1,746,649; Crowe Valley, 406,508; Essex Region, 980,199; Ganaraska Region, 528,613; Grand River, 6,345,747; Grey Sauble, 831,399; Halton Region, 2,329,895; Hamilton Region, 1,148,384; Kawartha Region, 339,800; Kettle Creek, 336,396; Lake Simcoe Region, 941,083; Lakehead Region, 659,503; Long Point Region, 566,705; Lower Thames Valley, 3,805,493; Lower Trent Region, 419,591; Maitland Valley, 939,240; Mattagami Region, 820,906; Metro Toronto and Region, 10,401,919; Mississippi Valley, 845,173; Moira River, 1,500,329; Napanee Region, 273,592; Niagara Peninsula, 1,022,093; Nickel District, 1,394,235; North Bay Mattawa, 876,617; Nottawasaga Valley, 749,059; Otonabee Region, 597,475; Prince Edward Region, 298,021; Raisin Region, 874,277; Rideau Valley, 969,359; Saugeen Valley, 1,581,468; Sault Ste. Marie Region, 361,748; South Nation River, 626,774; St. Clair Region, 1,254,726; Upper Thames River, 1,801,216; Accounts under \$105,000—126,164.

Other (\$11,186,238):

Aerial Spraying (\$1,609,766):

Conservation Authority Niagara Peninsula, 145,241; The Corporation of Lanark, 179,452; Northumberland, 194,205; County of Leeds and Grenville, 118,308; Haldimand-Norfolk, 135,801; Hastings, 155,800; Frontenac, 116,821; Peterborough, 257,567; Accounts under \$105,000—306,571.

MINISTRY OF NATURAL RESOURCES -- Concluded

Conservation Land Tax Rebates, 5,201,906.

Managed Forest Tax Reduction Program, 2,951,561.

Ontario Renewable Resources Research Program (\$710,021):
Universities of: Lakehead, 136,196; Toronto, 244,777; Accounts under \$105,000—329,048.

Accounts under \$105,000-712,984.

Total Other Payments	 321,309,53
Total Other Payments	 321,309,

Statutory (\$8,283,087)

Minister's Salary (\$31,749)

Hon. B. Wildman	October 1, 1990 to March 31, 1991 15,875
Hon, L. McLeod	April 1, 1990 to September 30, 1990 15.874

Parliamentary Assistant's Salary (\$9,808)

L. Wood October 1,	1990 to March 31, 1991	4,904
J. Riddell April 1, 199	00 to September 30, 1990	4,904

Algonquin Forestry Authority (\$300,000)

Advances to the Algonquin Forestry Authority	300,000
--	---------

Settlement of Land Claim (\$7,941,530)

United Chiefs and Councils of Manitoulin Island		7,941,530
---	--	-----------

Summary of Expenditure

٧	0	te	d		
				4	

Salaries and Wages	272,672,966
Employee Benefits	48,243,085
Travelling Expenses	13,378,591
Other Payments	321,309,539

 Statutory
 8,283,087

 Total Expenditure, Ministry of Natural Resources
 \$663,887,268

655,604,181

MINISTRY OF NORTHERN DEVELOPMENT AND MINES

Hon. Shelley Martel, Minister—Northern Development Hon. David Ramsay, Minister—Northern Development Hon. Rene Fontaine, Minister—Northern Development Hon. Gilles Pouliot, Minister—Mines Hon. Hugh O'Neil, Minister—Mines

DETAILS OF EXPENDITURE

Voted

Salaries and Wages (\$29,263,346)

Temporary Help Services (\$693,748):

Management Board of Cabinet, 205,123; Manpower Temporary Services, 209,449; Pellatt Temporary Services, 219,334; Accounts under \$42,000—59,842.

Less: Recoveries from Other Ministries (\$664,567): Treasury and Economics, 664,567.

Employee Benefits (\$5,626,288)

Payments for: Canada Pension Plan, 419,049; Group Life Insurance, 49,579; Long Term Income Protection, 223,612; Employer Health Tax, 493,222; Supplementary Health and Hospital Plan, 187,188; Dental Plan, 179,820; Public Service Pension Fund, 1,449,374; Unfunded Liability—Public Service Pension Fund, 571,961; Unemployment Insurance, 618,083.

Other Benefits: Maternity Leave Allowances, 381,282; Attendance Gratuities, 155,384; Severance Pay, 424,524; Voluntary Exit Options, 304,482.

Workers' Compensation Board, 198,657.

Less: Recoveries from Other Ministries (\$29,929): Treasury and Economics, 29,929.

Travelling Expenses (\$3,377,956)

Hon. S. Martel, 8,810; Hon. R. Fontaine, 23,218; Hon. G. Pouliot, 6,470; Hon. H. O'Neil, 6,870; G. Bisson, 1,524; T. Kozyra, 1,510; L. South, 267; B. Smith, 23,022; G. Anders, 8,934; K. Anderson, 22,936; G. Ansell, 12,108; D.K. Armstrong, 8,361; K. Armstrong, 8,723; D.G. Ashbee, 8,250; C. Baker, 15,009; M. Barker, 39,857; R.C. Beard, 31,983; E. Belfry, 20,855; L. Binette, 14,957; A. Bloomfield, 10,534; D. Cameron, 12,223; R. Campbell, 11,117; C.E. Carter, 9,487; D. Chaters, 9,987; L. Chemerynsky, 15,807; D. Cholette, 9,266; D. Clute, 31,276; J. Colombe, 16,209; M.S. Couse, 19,792; W.S. Cowan, 14,953; M. Cuda, 24,546; A. Currie, 17,951; K. Dahl, 27,770; D. Desjardins, 12,785; A. Dimatteo, 15,849; J. Donald, 8,011; B. Dressler, 15,690; B. Dussiaume, 17,724; B. England, 9,990; J. Ernsting, 9,149; S. Everett, 9,325; R. Fabbro, 19,569; S. Fenton, 8,570; K. Fenwick, 18,860; J.A. Fortescue, 9,104; A.J. Fvon, 14,400; J.B. Gammon, 33,438; R.C. Gashinski, 21,889; G. Gavrel, 9,623; K. Gazdic, 8,242; M. Gerow, 16,484; M. Gravelle, 20,133; M. Hall, 20,254; J. Hambleton, 10,910; R. Hawkins, 8,153; K. Heikkinen, 23,401; D. Ignacy, 8,431; S. Jackson, 10,900; J. Junkin, 9,648; J. Kantovaara, 12,859; J. Kennedy, 20,032; C. Kerr, 15,357; B.T. Kite, 12,782; D. Kochanowski, 9,444; L. Koff, 13,185; C.O. LaBelle, 14,183; F. Lalonde, 15,915; E. Lane, 16,665; R. Levesque, 12,142; A. Lupton, 17,357; W.O. MacKasey, 21,602; A. Malo, 11,822; D. Mann, 11,502; T. Marcolini, 15,686; J. Mason, 12,080; D. May, 13,462; D. Maynard, 15,396; C. McDonald, 18,494; B. McIlwaine, 23,527; J.A. McIntosh, 27,727; R. Milligan, 12,176; V.G. Milne, 11,921; D. Moorhouse, 32,134; B. Morley, 11,415; D. Murphy, 9,947; D. Myles, 12,215; J. Norwood, 10,649; G. Ormerod, 11,672; L. Owsiacki, 37,820; B. Parker, 19,469; W. Parker, 9,705; B. Pollard, 12,811; R. Pong, 14,238; H.J. Rabski, 8,573; D. Richard, 8,694; R. Rivard, 19,629; S. Rivett, 8,663; H.M. Robertson, 9,874; J.A. Robertson, 9,799; G. Robitaille,

MINISTRY OF NORTHERN DEVELOPMENT AND MINES — Continued

8,280; M. Robitaille, 8,973; D.A. Romani, 8,561; W.P. Russel, 11,426; B. Shnieders, 9,569; J. Sewell, 8,097; K. Shaw, 12,092; C. Smith, 15,402; J.A. Smith, 8,758; A. Sorensen, 37,604; R. St. Louis, 9,081; S. Stepinac, 10,293; J. Storozuk, 8,478; J. Thibert, 19,586; P.C. Thurston, 8,346; D. Tortosa, 15,226; D. Vallillee, 12,031; N.C. Vigneult, 11,047; D.G. Walters, 35,232; C. Ward, 12,893; P. Wardhaugh, 15,065; B. Webb, 17,288; G. White, 9,571; O.L. White, 15,660; S. Willis, 17,421; J. Wood, 40,530; S. Wright, 8,134; S. Yakub, 10,168; Accounts under \$8,000—1,505,407.

Other Payments (\$313,214,308)

Materials, Supplies, etc. (\$180,696,403):

Aerodat Ltd., 1,076,269; American Express, 139,869; AMS Management Systems, 288,931; Atlas Van Lines, 42,958; J. Ayer, 86,773; Bay Consulting Group, 221,672; Bedrock Consulting, 45,446; Bell Canada, 232,082; Brinkmann Instrument, 56,292; Cadcorp Inc., 57,964; Canada Post Corporation, 85,420; Canadawide Scientific Ltd., 63,419; Canebsco Subscription Services Ltd., 45,892; CNCP, 47,166; Town of Cobalt, 421,177; Cognos Incorporated, 172,485; Compugen Systems Ltd., 55,193; Computerland, 232,641; Coopers and Lybrand Consulting Group, 87,502; Digital Equipment of Canada, 1,957,955; Dilog Computer Products Group, 119,010; EG and G Geometrics, 67,975; Empress Software Inc., 61,783; Ernst and Young Management Consultants, 65,086; Esso Petroleum, 53,034; Forrest Design Group Ltd., 48,326; George Radwanski and Associates, 84,396; GPR Group Ltd., 54,951; Geoterrex Ltd., 1,370,028; Green Airways Ltd., 49,670; GSA Consulting Group Inc., 130,000; GTD Inc., 53,136; Hamilton Computer Systems, 81,632; Hatch Associates Limited, 42,333; Heritage House Graphics Inc., 65,261; Hewlett Packard, 128,518; Hope Consulting Group (Ontario) Inc., 85,109; IBI Group, 342,296; Ideal Printing Company, 146,394; Index Technology Corporation, 52,334; Intercontinental Map, 421,813; Kodak Canada Inc., 58,650; Lacoste and Romberg Group, 43,935; Lakehead University, 144,550; Laurentian University, 119,916; Manufacturer Finance Programs Ltd., 263,520; Maracle Press Ltd., 50,945; McAllister and Company, 48.661; McEwen and Gordon, 172,181; Media Buving Service, 75.829; Ministries; Agriculture and Food, 761,199; Attorney General, 367,967; Government Services, 2,807,590; Management Board of Cabinet, 694,560; Natural Resources, 12,496,285; Transportation, 141,004,850; MVW White and Associates Ltd., 44,562; Northern Telephone, 179,282; Office Equipment Company, 49,556; Ontario Data Service, 49,111; Ontario Place Corporation, 90,683; Ovalbay Geological, 77,814; Paragon Industrial, 128,290; Pathfinder Software, 57,953; PDM Information, 209,553; Peat Marwick Stevenson and Kellogg Consultants, 184,940; Perfect Auto Collision and Repair, 74,519; Pitney Bowes, 99,546; Purolator Courier, 57,553; Queen's University, 107,247; Reff Incorporated, 45,985; Roger Bernard, 46,464; Savin Canada, 54,483; Sorbus Canada, 72,234; Steffen Robertson and Kirsten (B.C.) Inc., 105,046; Sypac Corporation, 264,432; Total Energold Corporation, 88,757; United Van Lines, 53.814; Unitel, 376.023; University of Toronto, 43.530; Xerox Canada Inc., 135,561; Accounts under \$42,000—9,948,636.

Less: Recoveries from Other Ministries and Agencies (\$1,844,658):

Citizenship, 51,467; Education, 47,415; Management Board of Cabinet, 220,558; Accounts under \$42,000—1,525,218.

Grants, Subsidies, etc. (\$137,583,855):

Algoma Child and Youth Services, 186,500; Township of Atikokan, 161,138; Battle Mountain Canada Inc., 211,627; Blue Heaven Resources Corporation, 168,000; Bond Gold Canada Inc., 367,946; Cambrian College of Applied Arts, 350,000; Canadore College, 346,418; Canamax Resources Inc., 128,563; Central Crude Ltd., 300,000; Chapleau Cree First Nation, 733,796; Township of Chapleau, 120,000; Chevron Minerals Ltd., 435,568; Town of Cobalt, 247,009; Confederation College of Applied Arts and Technology, 120,724; Corona Corporation, 200,340; Cryderman Gold inc., 193,980; Deer Lake First Nation, 133,450; Town of Dryden, 159,673; East Nipissing District Home for the Aged, 194,780; ECMO Baymines Ltd., 157,814; EGO Resources Ltd., 143,112; Town of Elliot Lake, 964,482; Town of Englehart, 145,000; Esso Minerals Canada Limited, 453,181; Town of Fort Frances, 760,103; Geneva Lake Mineral Corporation, 116,961; Gold Fields Mining Corporation, 448,722; Gold Post Resources,

MINISTRY OF NORTHERN DEVELOPMENT AND MINES — Continued

107,930; Town of Haileybury, 647,223; Homestake Mineral Development Company, 124,485; Township of Howland, 110,698; Hudson Bay Gold Inc., 202,300; Township of Ignace, 345,053; INCO Exploration Inc., 208,917; Town of Iroquois Falls, 167,946; Jack Satterly Geographics Lab Royal Ontario Museum, 150,000; Township of James, 141,859; Town of Keewatin, 238,145; Town of Kenora, 1,149,811; Kirkton Resources Corporation, 107,217; Town of Kirkland Lake, 367,640; Lake of the Woods Economic Development Corporation, 110,000; Lakehead University, 314,567; Township of Larder Lake, 178,028; Laurentian University, 1,089,653; Municipality of Machin, 119,750; MacMillan Gold Corporation, 250,000; Major General Resources, 192,056; Township of Manitouwadge, 245,134; Township of Marathon, 140,450; Matawa First Nation, 565,769; Township of Michipicoten, 304,000; Mingold Resources Inc., 181,266; Ministries: Agriculture and Food, 3,061,634; Attorney General, 285,000; Citizenship, 3,000,000; Colleges and Universities, 1,100,000; Community and Social Services, 340.500; Culture and Communications, 2.982,754; Environment, 4.922,441; Health, 4,725,000; Natural Resources, 5,341,626; Tourism and Recreation, Transportation, 5,947,064; Treasury and Economics, 1,500,000; Moosonee Development Area Board, 671,200; MRD Mining Research Directorate Inc., 150,000; Township of New Liskeard, 188,986; Nipigon District Memorial Hospital, 110,000; North Shore Development, 107,685; North Shore Tribal Council, 250,000; Northern Ontario Heritage Fund Corporation, 40,000,000; Northern Ontario Teleconference Network, 237,853; Ontario Finnish Resthome Association, 365,000; Ontario Northland Transportation Commission, 21,697,000; Pamorex Minerals Inc., 281,624; Parry Sound Area Economic Development Corporation, 110,848; Queenston Mining Inc., 185,739; Township of Red Lake, 307,986; Township of Red Rock, 124,307; Sandy Lake Band, 196,352; City of Sault Ste. Marie, 404,754; Township of Shedden, 106,412; Sheridan Platinum Group Ltd., 465,500; Municipality of Shuniah, 200,509; Town of Sioux Lookout, 377,535; Spirit Lake Explorations Limited, 115,891; Sudbury Contract Mines Limited, 123,037; Sudbury Kinsmen Family Centre Foundation, 400,000; Township of Temagami, 251,989; City of Timmins, 2,107,105; Timmins Nickel Inc., 257,447; University of Toronto, 209,778; Township of White River, 120,018; WTE Resources Inc., 106,221; Accounts under \$105,000-14,286,828.

Less: Recoveries from Other Ministries and Agencies (\$3,221,292):

Environment, 204,492; Tourism and Recreation, 138,818; Office Responsible for Women's Issues, 216,507; Accounts under \$105,000—2,661,475.

Total Other Payments	 313,214,308

Statutory (\$73,614)

Minister's Salary (\$58,902)

Hon. S. Martel	October 1, 1990 to March 31, 1991	15,875
Hon. D. Ramsay	August 9, 1990 to September 30, 1990	Nil
Hon. R. Fontaine	April 1, 1990 to August 8, 1990	11,278
Hon. G. Pouliot	October 1, 1990 to March 31, 1991	15,875
Hon. H. O'Neil	April 1, 1990 to September 30, 1990	15,874

Parliamentary Assistant's Salary (\$14,712)

G. Bisson October 1, 1990 to March 31, 1991	4,904
T. Kozyra April 1, 1990 to September 30, 1990	4,904
L. South	4.904

MINISTRY OF NORTHERN DEVELOPMENT AND MINES -- Concluded

Summary of Expenditure

Total Expenditure, Ministry of Northern Development and Mines		\$351,555,512
Statutory	·	351,481,898 73,614
Employee Benefits Travelling Expenses Other Payments	5,626,288 3,377,956 313,214,308	
Voted Salaries and Wages	29,263,346	

OMBUDSMAN ONTARIO

Roberta Jamieson, Ombudsman

DETAILS OF EXPENDITURE

Voted

Salaries and Wages (\$5,030,725)

Temporary Help Services (\$92,764): Accounts under \$42,000—92,764.

Payments to Other Ministries (\$3,015): Accounts under \$42,000—3,015.

Less: Recoveries from Other Ministries (\$65,152): Accounts under \$42,000—65,152.

Employee Benefits (\$1,120,404)

Payments for: Canada Pension Plan, 76,982; Group Life Insurance, 12,935; Long Term Income Protection, 24,465; Employer Health Tax, 105,438; Supplementary Health and Hospital Plan, 32,278; Dental Plan, 35,852; Public Service Pension Fund, 323,104; Unfunded Liability-Public Service Pension Fund, 137,040; Legislative Assembly Retirement Allowances, 11,225; Unemployment Insurance, 113,450.

Other Benefits: Maternity Leave Allowances, 23,745; Severance Pay, 160,342; Voluntary Exit Options, 72.950.

Workers' Compensation Board, 82.

Payments to Other Ministries (\$603): Accounts under \$42,000—603.

Less: Recoveries from Other Ministries (\$10,087): Accounts under \$42,000—10,087.

Travelling Expenses (\$138,522)

Roberta Jamieson, 12,561; F. Crean, 9,033; I.R. Knudson, 10,050; Accounts under \$8,000—106,878.

Other Payments (\$1,978,749)

Materials, Supplies, etc. (\$1,978,749):

Bell Canada, 223,344; East Humber Sales Ltd., 55,352; Hay Management Consultants Ltd., 82,716; IS FIVE Printing and Graphics, 47,424; Ministries: Government Services, 88,619; Solicitor General, 55,058; Victoria University, 645,600; Wang Canada Limited, 52,070; Accounts under \$42,000—728,566.

OMBUDSMAN ONTARIO — Concluded

Summary of Expenditure

Total Expenditure, Ombudsman Ontario	\$8,268,400
Other Payments	1,978,749
Travelling Expenses	138,522
Employee Benefits	1,120,404
Salaries and Wages	5,030,725
voieu	

OFFICE OF THE PREMIER

Hon. Bob Rae, Premier and President of the Council Hon. David Peterson, Premier and President of the Council

DETAILS OF EXPENDITURE

Voted

Salaries and Wages (\$2,109,545)

Temporary Help Services (\$9,154): Accounts under \$42,000—9,154.

Payments to Other Ministries (\$1,311): Accounts under \$42,000—1,311.

Less: Recoveries from Other Ministries (\$89,830): Housing, 42,022; Accounts under \$42,000—47,808.

Employee Benefits (\$920,308)

Payments for: Employer Health Tax, 42,656; Public Service Pension Fund, 172,426; Accounts under \$42,000—91,228.

Other Benefits: Severance Pay, 587,850.

Workers' Compensation Board, 138.

Payments to Other Ministries (\$35,653): Accounts under \$42,000—35,653.

Less: Recoveries from Other Ministries (\$9,643): Accounts under \$42,000—9,643.

Travelling Expenses (\$66,325)

Hon. Bob Rae, 363; Hon. David Peterson, 1,889; David Agnew, 426; D. Gagnier, 4,041; A. Borreicho, 8,103; D. Kirkpatrick, 12,246; G. Skipworth, 8,291; Accounts under \$8,000—30,966.

Other Payments (\$470,020)

Materials, Supplies, etc. (\$470,020):
Ministries: Government Services, 310,748; Transportation, 72,728; Xerox Canada Inc., 44,022;
Accounts under \$42,000—223,699.

Less: Recoveries from Other Ministries (\$181,177): Cabinet Office, 156,919; Accounts under \$42,000—24,258.

Statutory (\$45,240)

Premier's Salary (\$45,240)

Hon, Boh Bae	October 1, 1990 to March 31, 1991	22 620
	· · · · · · · · · · · · · · · · · · ·	
Hon, David Peterson	April 1, 1990 to September 30, 1990	22 620

OFFICE OF THE PREMIER - Concluded

Summary of Expenditure

Voted Salaries and Wages Employee Benefits Travelling Expenses	2,109,545 920,308 66,325	
Other Payments	470,020	
Statutory		3,566,198 45,240
Total Expenditure, Office of the Premier		\$3,611,438

OFFICE OF THE PROVINCIAL AUDITOR

Douglas F. Archer, Provincial Auditor

DETAILS OF EXPENDITURE

Voted

Salaries and Wages (\$4,708,966)

Temporary Help Services (\$4,100): Accounts under \$42,000—4,100.

Less: Recoveries from Other Ministries and Agencies (\$143,322):
Culture and Communications, 62,675; Accounts under \$42,000—80,647.

Employee Benefits (\$963,510)

Payments for: Canada Pension Plan, 67,535; Group Life Insurance, 9,251; Long Term Income Protection, 21,020; Employer Health Tax, 103,013; Supplementary Health and Hospital Plan, 24,014; Dental Plan, 23,953; Public Service Pension Fund, 330,609; Unfunded Liability—Public Service Pension Fund, 113,210; Unemployment Insurance, 99,995.

Other Benefits: Attendance Gratuities, 1,060; Severance Pay, 92,252; Voluntary Exit Options, 104,542.

Less: Recoveries from Other Ministries and Agencies (\$26,944): Accounts under \$42,000—26,944.

Travelling Expenses (\$198,910)

D.F. Archer, 2,307; J. Loncke, 9,008; S. Maskens, 8,376; Accounts under \$8,000—179,219.

Other Payments (\$1,606,993)

Materials, Supplies, etc. (\$1,556,993):

Apple Canada Inc., 161,248; Bay Street Atria Limited, 784,631; Hamilton Computer Sales and Rentals, 104,348; Ministry of Government Services, 66,544; Osgoode Technical Translations, 51,967; Accounts under \$42,000—388,255.

Grants, Subsidies, etc. (\$50,000): Accounts under \$105,000—50,000.

Statutory (\$122,095)

OFFICE OF THE PROVINCIAL AUDITOR - Concluded

Summary of Expenditure

Employee Benefits	963,510 198,910	
Other Payments	1,606,993	
		7,478,379
		122.095
Statutory		,

MINISTRY OF REVENUE

Hon. Shelley Wark-Martyn, Minister Hon. Remo Mancini, Minister

DETAILS OF EXPENDITURE

Voted

Salaries and Wages (\$166,253,837)

Temporary Help Services (\$5,377,528):

Kelly Services Ltd., 46,114; Management Board of Cabinet, 5,025,309; Manpower Services Ltd., 76,183; Olsten Personnel, 164,183; Accounts under \$42,000—65,739.

Employee Benefits (\$32,160,299)

Payments for: Canada Pension Plan, 2,356,013; Group Life Insurance, 327,025; Long Term Income Protection, 1,625,907; Employer Health Tax, 3,209,590; Supplementary Health and Hospital Plan, 1,436,638; Dental Plan, 1,144,754; Public Service Pension Fund, 11,140,075; Unfunded Liability—Public Service Pension Fund, 4,078,600; Unemployment Insurance, 3,684,107.

Other Benefits: Maternity Leave Allowances, 436,637; Attendance Gratuities, 151,739; Severance Pay, 743,496; Death Benefits, 27,740; Voluntary Exit Options, 1,629,471.

Workers' Compensation Board, 196,454.

Less: Recoveries from Other Ministries (\$27,947):
Accounts under \$42,000—27,947.

Travelling Expenses (\$5,729,237)

Hon. Shelley Wark-Martyn, 1,625; Hon. Remo Mancini, 12,448; A. Perruzza, 800; H. Daigeler, 337; T.M. Russell, 4,621; E. Anderson, 8,563; N. Anderson, 10,070; W. Arblaster, 8,150; S. Ashton, 9,458; P. Babic, 10,352; J. Barretto, 11,298; A.J. Belanger, 16,609; C. Bott, 8,875; R. Brewe, 8,184; B.S. Bridgwater, 12,931; K.L. Brown, 9,679; R.W. Caines, 9,444; G.R. Cameron, 11,284; D.J. Carmichael, 13,373; P. Chiong, 14,670; E.L. Clarke, 8,947; W.E. Covert, 13,713; G.A. Cox, 10,024; M.C. D'Amour, 8,277; C.J. Dagenais, 8,657; B. Dargel, 8,297; M. Denyes, 8,635; D. Dias, 10,373; P. Doherty, 8,355; R. Dubis, 13,107; G.G. Dupont, 9,062; A. Durk, 10,865; B. Edwards, 15,843; P. Ellison, 17,339; R. Francella, 8,085; W. Francey, 9,824; D. Gabriel, 10,746; R. Gagnon, 11,273; G. Georgei, 8,707; J.R. Godden, 8,142; D.E. Graham, 13,659; J. Hall, 13,611; C.G. Harvey, 8,967; K. Helget, 8,812; G.D. Hilson, 8,775; C. Hoffmann, 8,106; A.O. Hogg, 9,043; L.S. Hollister, 8,454; S. Huff, 10,084; J. Kareclas, 9,301; K. Kawall, 9,142; M. Ladha, 8,934; G.P. Laframboise, 8,258; J. Lalonde, 8,527; M.A. Laschuk, 10,369; W.L. Lau, 14,123; R. Lavigne, 8,694; W.J. Lettner, 8,911; F. Longe, 12,425; J.R. Lucas, 12,661; S. Mahajan, 8,946; P.G. Masse, 12,972; J. McCauley, 8,399; M. McDonald, 9,097; J. McKesey, 10,937; R. McLaren, 9,129; D. McLeod, 12,407; B.F. McParland, 9,557; A.J. Miranda, 12,516; M. Morrison, 8,729; M. Murray, 9,817; R.J. Muscat, 10,118; M. Nieto-Sanz, 10,102; D. Pagett, 14,887; T. Phull, 9,482; M. Pilkington, 8,952; Y. Poulin, 10,106; J.S. Purdon, 8,386; D.C. Ramalho, 11,207; S.S. Ramessar, 8,356; J. Randolph, 16,515; R. Robertson, 8,355; H. Rorison, 15,160; L.K. Roy, 9,870; R. Sato, 10,296; T. Schoeps, 12,914; P. Sears, 9,318; L.R. Serre, 12,761; L. Singh, 8,557; C. Southcott, 8,975; R. Steinbock, 8,250; J.W. Stewart, 9,637; L. Stubbs, 10,801; S. Toledano, 20,634; R.W. Tooke, 10,752; E. Trapp, 8,599; C. Tsang, 10,161; G. Tymec, 12,961; D.H. Van Rijt, 10,563; G.E. Vine, 13,064; T.S. Wang, 14,663; R.J. Waterman, 10,927; P.C. Watson, 8,225; M. Weaver, 9,059; A.B. Williams, 8,876; E. Wong, 8,547; D. Wright, 11,180; W. Wu, 9,387; I.B. Wyse, 9,069; A. Yeo, 8,761; Accounts under \$8,000—4,606,400.

MINISTRY OF REVENUE — Continued

Other Payments (\$648,485,546)

Materials, Supplies, etc. (\$52,931,569):

Aicorp Inc., 452,622; Allseating Corporation, 162,669; American Management Systems Inc., 54.670; Andersen Consulting, 202,387; Application Enabling Inc., 56,100; Atlantic Computer Systems, 77,230; Bachman Information Systems, 60,162; Baka Communications Inc., 50,831; BASF Canada Inc., 316,708; Bell Canada, 2,231,314; Bellingham Computer Management, 47,612; C C H Canadian Ltd., 73,187; Cambrian-Parsons, 103,592; Canada Post Corporation, 4.366.933: Canadian Institute of Chartered Accountants, 70,395; CCG Computer Consultation, 57,546; CGI Information Systems and Management Consultants, 210,654; Chartwell I.R.M. Inc., 140,224; Chernos Conway and Hutchinson, 1,500,422; Churchill LePage and Company, 230.821; Compu-Redi, 53,105; Compugen System Ltd., 2,665,303; Computer Action Inc., 103,293; Computer Associates Canada Ltd., 235,596; Computerland, 1,608,765; Conpute, 152,859; Consortech Inc., 107,860; Contractors Network Corporation, 168,089; CP Express and Transport, 89,150; Crain-Drummond Inc., 164,905; Crowntek Business Centres Inc., 60,775; CSC Consulting, 197,775; CTG Inc., 130,260; Cusi Operation and Maintenance Services, 281,818; DGS Personnel, 131,737; Dale Intermediaries Ltd., 69,065; Data Business Forms, 154,547; DataFile Limited, 58,476; David Thomas Printing Ltd., 42,330; Davis, Webb and Shulze, 407,096; Digital Equipment of Canada Ltd., 209,085; Emex Systems Inc., 82,036; Ernst and Young Consulting, 230,787; Ethnic Ad Inc., 585,995; Fabco, Division G.A. Blanco, 90,890; Fotis Systems Inc., 135,300; Global Upholstery Co. Ltd., 73,849; Greb Tele-Data Inc., 97,437; GSI International Consulting, 67,005; Hamilton Computer Sales, 1,227,258; Herbert A. Watts Ltd., 80,576; Hindsbrian Associates Ltd., 1,070,689; Hutchinson Smiley Ltd., 113,264; IBM Canada Ltd., 2,169,786; Impact Business Forms Ltd., 44,982; Imperial Oil Ltd., 144,257; Independent Services, 56,495; Index Group Inc., 1,231,510; Infobuild Inc., 42,447; Innova Envelope, 322,233; Institute of Municipal Assessors of Ontario, 44,210; Inter-City Papers Limited, 157,009; Intermec Systems Corporation, 167,949; International Mailing Systems, 69,099; J and D Systems Limited, 142,627; Jacklyn Industries, 87,117; Keycontact Lettershop, 93,843; KM Mailing Services Inc., 111,181; Kodak Canada Limited, 139,792; Lancaster Business Forms, 97,090; Lang Michener Honeywell, 233,348; LGS Data Processing Consultants, 278,109; Maqill Business Forms, 81,346; Maracle Press Ltd., 126,356; Media Buying Services Ltd., 769,193; Micro Mart Computers Ltd., 54,312; Microage Computer Stores, 44,006; Microbest Computers Inc., 59,261; Ministries: Attorney General, 1,085,055; Consumer and Commercial Relations, 82,694; Government Services, 7,785,814; Treasury and Economics, 532,622; Modular Telephone Interface Ltd., 169,498; Moore Business Forms and Systems, 54,726; Natco Leasing, 325,106; National Computer Professionals, 123,747; NCR Canada Ltd., 49,135; Norman Wade Co. Ltd., 111,961; Office Equipment Company, 58,127; Office Specialty (O E L), 85,731; P.J. Ward Contracts, 49,772; Pansophic Systems of Canada Ltd., 135,750; Patrick Chow's Consultant, 54,158; Peat Marwick Stevenson and Kellogg, 52,425; Petro Canada Products, 146,686; Phoenix Information Systems Ltd., 156,784; Pitney Bowes of Canada, 108,785; Polaris Consulting Services Ltd., 72,169; Postage By Phone, 130,000; Prism Data Services Ltd., 72,274; Professional Career Connections, 87,363; Questech, 45,963; Rabco Systems, 62,437; Ranfeld Rapid Reproductions Inc., 55,826; RCG Professional Services, 64,496; Real Time Datapro Ltd., 90,278; Reed Stenhouse, 84,123; Reff Incorporated, 1,407,679; Robert Paulin, 63,800; Roger Perry, 79,155; Roland Translations Inc., 54,866; Rumble Pontiac Buick GMC Inc., 55,507; RWW Systems Inc., 44,805; Savin Canada Incorporated, 81,721; Scan-Optics (Canada) Ltd., 902,817; Seromski's Mailing and Fulfillment Services, 552,915; Shell Canada Limited, 174,629; Shiva Technologies Inc., 76,230; Southam Paragon Graphics Ltd., 120,162; St. Joseph Printing Ltd., 375,001; Sterling Software International, 47,835; Stirling Douglas Group Inc., 78,049; Storage-Plus Systems Ltd., 86,421; Strategic Resources Inc., 91,855; Swansea Computer Specialists, 178,832; Syscon Systems Personnel, 52,733; City of Thunder Bay, 107,134; Time Software, 62,932; Toshiba of Canada Ltd., 132,460; Transletters Inc., 54,963; TRS Food Service Limited, 42,764; TVJ Enterprises, 100,780; Unique Envelope Inc., 435,657; Unisys Finance Canada Ltd., 159,163; Walker Interactive Systems, 158,124; Weldo Plastics Canada Ltd., 48,108; Xerox of Canada Ltd., 175,611; 3R Computer Systems and Services Inc., 63,357; Accounts under \$42,000—6,751,387.

MINISTRY OF REVENUE — Continued

Grants, Subsidies, etc. (\$595,639,322):

Small Business Development Corporations (\$3,803,968):

V.R. Brand, 135,015; P.J. O'Meara, 187,813; B. Sherman, 225,000; Accounts under \$105,000—3,256,140.

Employee Share Ownership Plan, 7,242.

Guaranteed Annual Income Payments, 94,980,440.

Institute of Municipal Assessors, 35,000.

Property Tax Grants, 439,362,100.

Sales Tax Grants, 57,450,572.

Less: Recoveries from Other Ministries (\$85,345):

Skills Development, 85,345.

Statutory (\$13,522,576)

Minister's Salary (\$31,749)

Hon. Shelley Wark-Martyn	October 1, 1990 to March 31, 1991	15,875
Hon. Remo Mancini	April 1, 1990 to September 30, 1990	15,874

Parliamentary Assistant's Salary (\$9,808)

A. Perruzza October 1, 1990 to March 31, 1991	4,904
H. Daigeler April 1, 1990 to September 30, 1990	4,904

Province of Ontario Savings Office (\$13,481,019)

Salaries and Wages (\$6,777,095):

Temporary Help Services (\$805,823):

Management Board of Cabinet, 805,823.

Employee Benefits (\$1,273,168):

Payments for: Canada Pension Plan, 104,128; Group Life Insurance, 11,407; Long Term Income Protection, 61,660; Employer Health Tax, 125,922; Supplementary Health and Hospital Plan, 61,929; Dental Plan, 49,216; Public Service Pension Fund, 389,059; Unfunded Liability—Public Service Pension Fund, 161,434; Unemployment Insurance, 155,883.

Other Benefits: Maternity Leave Allowances, 36,248; Attendance Gratuities, 3,161; Severance Pay, 25,603; Voluntary Exit Options, 86,102.

Workers' Compensation Board, 1,875.

Less: Recoveries from Other Programs (\$459): Accounts under \$42,000—459.

Travelling Expenses (\$215.925):

K.J. Archer, 16,660; N. Arno, 10,141; M.M. Coney, 21,614; K. Deering, 19,075; S.S. Fortunato, 21,595; J.S. Harcourt, 12,739; G.M. Martin, 21,286; L.L. McKinnon, 9,306; M. Pala, 17,273; P. Roberts, 9,269; Accounts under \$8,000—56,967.

MINISTRY OF REVENUE — Concluded

Other Payments (\$5,214,831):

Materials, Supplies, etc. (\$5,214,831):

Chubb Security Safes, 72,102; City Alarms, 89,111; Compugen Systems Ltd., 202,959; Ernst and Young Consulting, 73,550; LDI Computers Ltd., 48,733; Maracle Press Ltd., 53,464; Ministries: Government Services, 1,902,194; Municipal Affairs, 107,638; Receiver General for Canada, 115,000; STM Systems Corp., 1,369,075; Accounts under \$42,000—1,181,005.

Summary of Expenditure

voled

 Salaries and Wages
 166,253,837

 Employee Benefits
 32,160,299

 Travelling Expenses
 5,729,237

 Other Payments
 648,485,546

Statutory

852,628,919 13,522,576

Total Expenditure, Ministry of Revenue

\$866,151,495

OFFICE RESPONSIBLE FOR SENIOR CITIZENS AFFAIRS

Hon. Elaine Ziemba, Minister Hon. Gilles E. Morin, Minister

DETAILS OF EXPENDITURE

Voted

Salaries and Wages (\$2,161,859)

Temporary Help Services (\$38,011): Accounts under \$42,000—38,011.

Employee Benefits (\$438,919)

Payments for: Canada Pension Plan, 39,753; Group Life Insurance, 2,564; Long Term Income Protection, 6,187; Employer Health Tax, 41,566; Supplementary Health and Hospital Plan, 7,069; Dental Plan, 19,223; Public Service Pension Fund, 74,616; Unfunded Liability—Public Service Pension Fund, 96,499; Unemployment Insurance, 39,399; Accounts under \$42,000—2,837.

Other Benefits: Maternity Leave Allowances, 5,630; Attendance Gratuities, 7,997; Severance Pay, 101,937.

Less: Recoveries from Other Ministries (\$6,358):
Accounts under \$42,000—6,358.

Travelling Expenses (\$70,510)

Hon. G.E. Morin, 2,044; Accounts under \$8,000-68,466.

Other Payments (\$5,492,736)

Materials, Supplies, etc. (\$3,172,963):

Baldwin Associates Inc., 69,579; Bayweb Limited, 246,797; Canada Post Corporation, 487,471; Canadian Broadcasting Corp., 50,000; John Deyell Ltd., 59,346; Ethnic Ad Inc., 60,768; Lockwood Films (London) Inc., 58,867; Milner Graphics, 122,187; Multicolour Printing Ltd., 45,188; Ministries: Government Services, 169,550; Health, 86,685; Older Adult Centres' Assoc., 148,680; The Printing Corporation Inc., 72,659; Twin Offset Ltd., 44,471; Westbridge Systems Corp., 46,901; Accounts under \$42,000—1,403,814.

Grants, Subsidies, etc. (\$2,319,773):

The Royal Canadian Legion, 187,518; Accounts under \$105,000—2,132,255.

Statutory (\$12,875)

Minister's Salary (\$7,971)

Hon. Elaine Ziemba	1 October 1, 1990 to March 31, 1991	Nil
Hon. Gilles Morin	April 1, 1990 to September 30, 1990	7,971

Parliamentary Assistant's Salary (\$4,904)

G. Malkowski October 1, 1990 to March 31, 1991	Nil
D. Drainville October 1, 1990 to March 31, 1991	Nil
D. Poole	4 904

OFFICE RESPONSIBLE FOR SENIOR CITIZENS AFFAIRS — Concluded

Summary of Expenditure

Voted Salaries and Wages Employee Benefits Travelling Expenses Other Payments	2,161,859 438,919 70,510 5,492,736	
Statutory		8,164,024 12,875
Total Expenditure, Office Responsible for Senior Citizens Affairs .		\$8,176,899

MINISTRY OF SKILLS DEVELOPMENT

Hon. Richard Allen, Minister, Hon. Sean Conway, Minister

DETAILS OF EXPENDITURE

Voted

Salaries and Wages (\$17,999,745)

Temporary Help Services (\$909,498):

Dean Temporaries Ltd., 44,547; Kelly Temporary Services, 128,960; Linda Kaye and Associates Inc., 74,697; Management Board of Cabinet, 138,922; Manpower Temporary Services Ltd., 116,079; Office Automation, 52,480; Olsten Personnel, 116,810; Temporarily Yours, 58,149; Accounts under \$42,000—178,854.

Payments to Other Ministries (\$249,022):

Management Board of Cabinet, 60,465; Accounts under \$42,000—188,557.

Less: Recoveries from Other Ministries (\$962,203):

Education, 357,830; Labour, 270,315; Management Board of Cabinet, 129,453; Municipal Affairs, 107,484; Accounts under \$42,000—97,121.

Employee Benefits (\$3,719,811)

Payments for: Canada Pension Plan, 262,537; Group Life Insurance, 34,798; Long Term Income Protection, 169,454; Employer Health Tax, 361,658; Supplementary Health and Hospital Plan, 138,720; Dental Plan, 110,678; Public Service Pension Fund, 1,175,058; Unfunded Liability-Public Service Pension Fund, 562,362; Unemployment Insurance, 383,742.

Other Benefits: Maternity Leave Allowances, 108,377; Attendance Gratuities, 44,631; Severance Pay, 245,930; Voluntary Exit Options, 139,963; Accounts under \$42,000—155,224.

Payments to Other Ministries (\$43,364): Accounts under \$42,000—43.364.

Less: Recoveries from Other Ministries and Agencies (\$216,685): Education, 94,208; Labour, 65,088; Accounts under \$42,000—57,389.

Travelling Expenses (\$869,655)

Hon. R. Allen, 9,866; B. Ward, 593; T. Sosa, 20,709; D.J. Baldock, 9,605; S.J. Blake, 12,463; E.W. Christiansen, 10,934; W.E. Collins, 11,757; A. Cupido, 17,836; T. Dugas, 9,792; L.E. Elsey, 10,559; W.B. Fields, 8,304; W. Fish, 8,232; J. Gibson, 11,297; S. Greaves, 9,969; T.L. Horswill, 8,314; H. Hull, 8,449; J.J. Labrecque, 13,047; P.T. Landry, 13,751; R. LeBlanc, 12,361; P. McDonell, 8,614; R.C. Miller, 8,078; D.W. Muncaster, 14,537; L.A. Sauve, 14,170; H. Zisser, 8,140; Accounts under \$8,000—608,278.

Other Payments (\$220,580,938)

Materials, Supplies, etc. (\$10,328,276):

A R A Consultants Ltd., 59,668; Allseating Corporation, 69,762; Amtra, 67,193; Apple Canada Inc., 46,409; Avant Litho Graphics Inc., 75,770; Beinhaker, Irwin and Assoc., 60,250; Bell Canada, 224,968; Best Displays, 56,360; Canadore College, 94,035; Compugen System Ltd., 105,467; Computerland, 74,208; Crowntek Business Centres Inc., 438,241; Ekos Research Associates Inc., 121,838; Four Star Printing Services Inc., 43,233; Grant's Mailing Services Inc., 174,205; Granx Inc., 71,839; Halcyon Products Inc., 86,389; Humber College, 107,487; IBM Canada Ltd., 187,555; Image Studio, 82,952; J.F. Moore Lithographers Inc., 66,823; JHF Productions

MINISTRY OF SKILLS DEVELOPMENT — Continued

Canada Ltd., 54,604; Kawartha Skills Development Committee, 48,780; Levy-Coughlin Partnership Inc., 52,595; Logic Software Inc., 81,115; Lowe-Martin Company Inc., 53,590; Media Buying Services Ltd., 68,686; Milner Graphics, 84,458; Ministries: Attorney General, 122,020; Education, 814,052; Government Services, 1,030,666; Health, 91,232; Management Board of Cabinet, 140,032; Mohawk College, 46,895; Noble Scott Company, 50,781; Polaris Consulting Services Ltd., 146,897; Reff Incorporated, 446,988; Synon Inc., 85,791; Telecompute Integrated Systems Inc., 515,709; Thorn Press, 167,074; W.S. Kubiski and Associates Ltd., 69,815; Xerox Canada Inc., 148,384; Young's Data Centre Ltd., 110,761; Accounts under \$42,000—3,668,795.

Less: Recoveries from Other Ministries and Agencies (\$86,096):
Office of Francophone Affairs, 65,520; Accounts under \$42,000—20,576.

Grants, Subsidies, etc. (\$210,252,662):

Canada/Ontario Agreement on Training (\$109,986,023):

Algonquin College, 7,983,569; Cambrian College, 2,110,299; Canadore College, 1,915,009; Carpenters Local Apprentice Committee, 113,434; Centennial College, 5,381,600; Conestoga College, 6,644,482; Confederation College, 3,451,271; Durham College, 3,215,945; Fanshawe College, 8,034,820; George Brown College, 15,467,550; Georgian College, 2,917,417; Humber College, 6,412,149; La Cite Collegiale, 588,980; Lambton College, 1,669,052; Loyalist College, 1,972,708; Ministry of Agriculture and Food, 318,516; Mohawk College, 13,921,656; Niagara College, 2,559,396; Northern College, 1,776,457; Ontario Hydro, 111,611; Sault College, 2,980,444; Seneca College, 2,915,531; Sheridan College, 4,782,492; Sir Sandford Fleming College, 3,295,375; St. Clair College, 4,808,661; St. Lawrence College, 3,969,097; Stratford Chef School, 152,990; Workers' Compensation Board, 249,752; Accounts under \$105,000—65,760.

Payments to other Programs within the Ministry, 200,000.

Apprenticeship Training (\$20,999,155):

Algonquin College, 1,755,918; Cambrian College, 142,573; Canadore College, 36,715; Carpenters Local Apprentice Committee, 59,553; Centennial College, 2,164,214; Conestoga College, 1,405,660; Confederation College, 353,954; Durham College, 848,476; Fanshawe College, 1,362,488; George Brown College, 4,008,982; Georgian College, 165,085; Humber College, 999,638; La Cite Collegiale, 2,370; Lambton College, 344,027; Loyalist College, 163,546; Ministry of Agriculture and Food, 38,923; Mohawk College, 3,219,182; Niagara College, 221,052; Northern College, 106,491; Ontario Hydro, 58,594; Sault College, 588,851; Sheridan College, 397,026; Sir Sandford Fleming College, 746,014; St. Clair College, 757,459; St. Lawrence College, 804,516; Stratford Chef School, 80,320; Workers' Compensation Board, 131,120; Accounts under \$105,000—36,408.

Employer and Community Support (\$22,073,757):

Algonquin College, 1,355,337; Cambrian College, 510,469; Canadore College, 457,066; Centennial College, 843,922; Conestoga College, 923,524; Confederation College, 777,085; Durham College, 581,665; Durham Region Action Committee for Training, 135,327; Fanshawe College, 1,202,502; George Brown College, 1,335,807; Georgian College, 1,026,570; Halton and Peel Industrial Training Advisory Committee, 109,590; Hearst Community Industrial Training Committee, 109,069; Humber College, 519,777; Kawartha Skills Development Committee, 117,472; Kent Industrial Training Advisory Committee, 111,942; La Cite Collegiale, 180,989; Lakehead Occupational Skills Development Inc., 138,774; Lambton College, 361,693; Loyalist College, 401,003; Mohawk College, 926,450; Niagara College, 717,297; Northern College, 599,133; Ottawa-Carleton Training Advisory Council, 111,509; Renfrew County Industrial Training Committee, 168,249; Sault College, 622,835; Seneca College, 1,503,549; Sheridan College, 1,432,657; Sir Sandford Fleming College, 423,449; St. Clair College, 747,163; St. Lawrence College, 814,450; West Metro Skills Training Council Inc., 145,143; Windsor

MINISTRY OF SKILLS DEVELOPMENT — Concluded

Essex Skills Training Committee, 117,550; Accounts under \$105,000—3,014,740.

Less: Recoveries from Other Ministries (\$270,000):

Management Board of Cabinet, 165,000; Accounts under \$105,000—105,000.

Less: Payments from Other Programs within the Ministry (\$200,000): Accounts under \$105,000—200,000.

Training Incentives (\$45,856,677):

Algonquin College, 2,840,977; Ault Foods Ontario Training Trust Fund, 300,000; Cambrian College, 894,879; Canadore College, 761,216; Centennial College, 2,818,430; Conestoga College, 2,725,218; Confederation College, 1,776,574; Durham College, 1,463,672; Fanshawe College, 1,844,585; George Brown College, 3,854,045; Georgian College, 1,987,106; Humber College, 1,633,377; La Cite Collegiale, 50,994; Lambton College, 716,571; Loyalist College, 783,168; Ministry of Education, 500,000; Ministry of Industry, Trade and Technology, 1,733,837; Mohawk College, 2,522,363; Niagara College, 1,030,847; Northern Auto Scope Ltd., 948,800; Northern College, 1,221,059; Sault College, 869,437; Sectoral Skills Council of CEEMI, 500,000; Seneca College, 3,690,031; Sheridan College, 2,508,430; Sir Sandford Fleming College, 780,820; St. Clair College, 1,315,545; St. Lawrence College, 1,655,697; Accounts under \$105,000—2,128,999.

Apprentice Tool Fund (\$4,237,050).

Ontario Training Corporation (\$7,100,000).

Statutory (\$25,682)

Minister's Salary (\$15,874)

Hon. R. Allen	October 1, 1990 to March 31, 1991	15,874
Hon. S. Conway	April 1, 1990 to September 30, 1990	Nil

Parliamentary Assistant's Salary (\$9,808)


B. Ward	October 1, 1990 to March 31, 1991	4,904
J. Fawcett	April 1, 1990 to September 30, 1990	4,904

Summary of Expenditure

Voted

Salaries and Wages	
Employee Benefits	3,719,811
Travelling Expenses	869,655
Other Payments	220,580,938

243,170,149



MINISTRY OF THE SOLICITOR GENERAL

Hon. Mike Farnan, Minister Hon. Steven Offer, Minister

DETAILS OF EXPENDITURE

Voted

Salaries and Wages (\$341,164,940)

Temporary Help Services (\$888,910):

Kelly Services Ltd., 88,047; Management Board of Cabinet, 195,575; Manpower Temporary Services, 77,545; TOSI, 177,469; Accounts under \$42,000—350,274.

Less: Recoveries from Other Ministries (\$356,800):

Office of the Assembly, 149,309; Management Board of Cabinet, 207,491.

Employee Benefits (\$67,588,219)

Payments for: Canada Pension Plan, 4,228,254; Group Life Insurance, 665,677; Long Term Income Protection, 3,079,930; Employer Health Tax, 6,854,931; Supplementary Health and Hospital Plan, 3,121,439; Dental Plan, 2,573,451; Public Service Pension Fund, 26,119,108; Unfunded Liability—Public Service Pension Fund, 7,712,757; Unemployment Insurance, 6,746,119.

Other Benefits: Maternity Leave Allowances, 320,344; Attendance Gratuities, 1,285,380; Severance Pay, 1,528,206; Death Benefits, 34,675; Voluntary Exit Options, 456,334.

Workers' Compensation Board, 2,703,011; Accidental Death Insurance, 192,460.

Less: Recoveries from Other Ministries (\$33,857):
Accounts under \$42,000—33,857.

Travelling Expenses (\$8,385,710)

Hon. M. Farnan, 1,157; Hon. S. Offer, 2,759; G. Mills, 726; D. Obonsawin, 1,644; S.K. Lal, 12,113; F.L. Abbott, 13,064; F.B. Ali, 9,085; K.P. Allen, 31,897; W.I. Arbing, 12,569; G. Armstrong, 11,562; J.L. Armstrong, 8,454; B.J. Baggs, 9,070; P. Bailey, 16,396; S. Baker, 12,609; R. Baks, 8,423; S.P. Barker, 16,753; B.G. Bell, 12,445; G.D. Bihun, 8,753; T.P. Blace, 8,129; J.F. Blazo, 18,318; G.N. Boose, 11,387; J.M. Braney, 10,698; C.F. Brennan, 8,166; G.W. Brunton, 11,723; E.J. Buchanan, 8,684; L.J. Burgess, 12,278; E.B. Burkeholder, 11,333; B.R. Burley, 9,611; P.E. Burns, 8,257; T.J. Burns, 11,333; R.R. Burton, 48,862; A.R. Bush, 9,541; S.M. Byrd, 9,102; M.A. Byrne, 8,020; D.E. Caffin, 10,181; P.J. Campbell, 8,595; D.M. Carr, 15,473; J.S. Cavanaugh, 8,656; P. Charlebois, 11,638; R. Charlebois, 9,057; J.M. Cooper, 10,312; P.S. Cox, 8,321; J.P. Crozier, 25,868; G.A. Currie, 11,671; R.D. Danyluk, 9,608; G.A. Davenport, 10,901; K.C. Deane, 8,499; R.E. Debus, 9,345; M.A. Depatie, 16,589; M. Douglas, 11,913; A. Dupuis, 15,278; C.E. Dyck, 8,025; O.P. Eddy, 21,010; G.S. Edwards, 10,003; F.T. Elbers, 8,217; M.P. Elbers, 9,058; J.L. Ellard, 10,818; B. Finger, 8,031; R.P. French, 8,114; F.L. Giffin, 19,768; J.M. Girard, 8,659; A. Gregorash, 8,845; K.P. Griffin, 12,141; M. Griffiths, 9,149; R.R. Guillenette, 8,660; R.G. Haines, 33,070; T.L. Hall, 8,542; F.C. Hamelink, 15,762; W.B. Harrington, 8,445; B.M. Harris, 16,394; D.J. Harrison, 11,007; F. Haylow, 10,604; A.C. Headrick, 9,344; A.M. Hickey, 8,681; R.H. Hodgson, 10,534; C. Hughes, 14,033; J.W. Hutton, 13,098; J. Irvine, 9,491; K.R. Jones, 8,889; W. Jurgen, 10,855; J. Kajganich, 22,865; A.K. Kaknevicius, 8,293; W. Kalilnski, 11,390; P.B. Kennedy, 15,149; C.E. Knapp, 13,086; Y. Lazor, 10,254; G.V. Lucas, 12,585; I. MacDiarmid, 9,367; D.J. MacNiel, 9,913; A.F. Maksymchuk, 11,487; W.C. Marks, 12,932; R. McEwen, 21,378; M.T. McInerney, 11,717; D. McIntyre, 13,298; B.C. McKenzie, 8,651; B. McKinnon, 9,425; J.J. Mesich, 11,145; D.J. Milne, 9,240; J.H. Mink, 16,525; I. Moftah, 9,912; R.B. Montone, 8,059; R.C. Mosher, 8,300; R.D. Mulligan, 11,773; D.O. Munn, 8,507; T. Nanthakumanan, 8,237; R.B. Negus, 8,400; T.A. Nicholls. 9,683; P.J. O'Brien, 15,815; G.S. Parmenter, 13,474; C. Paupst, 9,495; T.W. Phillips, 11,574; K.H.

MINISTRY OF THE SOLICITOR GENERAL — Continued

Porter, 10,957; J.L. Potts, 12,474; P.L. Prescott, 26,261; S.F. Prout, 8,753; A.J. Ranger, 29,053; K.I.W. Reeves, 8,323; R. Reid, 8,450; H.J. Riley, 8,487; D.W. Robinson, 11,131; D. Robson, 9,701; G.E. Rombough, 12,503; E.W. Rowe, 10,405; J.B. Rupert, 12,158; M.F. Ryder, 8,807; S.J. Saunders, 8,175; R.L. Schweyer, 9,183; D.G. Scott, 9,698; M. Scott, 10,006; T.E. Sibley, 8,761; T.F. Smith, 13,017; R.R. Spirito, 8,186; C.L. Steer, 17,160; A.G. Stewart, 8,026; R.E. Sues, 8,437; G.B. Sunstrum, 8,726; J.E. Szarka, 9,086; M.J. Thompson, 10,666; T.C. Thrush, 8,442; H. Tiernan, 8,252; G.E. Titley, 11,263; L. Torlone, 12,517; P.R. Trivett, 16,839; K.R. Turriff, 11,136; M.R. Vanderjagt, 13,876; R.A. Vanstone, 8,209; M.R. Vanzant, 10,147; H.K. Weir, 12,306; R. Welbourn, 17,959; J.R. Welsch, 8,279; J. Wigmore, 11,695; W.R. Wilson, 14,881; P.H. Wood, 10,434; K.A. Wright, 11,108; J.G. Young, 11,706; E. Yzan, 10,104; A.D. Zunder, 9,750; Accounts under \$8,000—6,562,215.

Other Payments (\$146,126,617)

Materials, Supplies, etc. (\$145,485,360):

- A and B Customized Emblems Inc., 52,571; Aerospatiale Helicopter Corporation, 3,625,634; Aitken Motors Ltd., 410,825; Leo Alarie and Sons Ltd., 2,995,751; Almonte Fire Trucks Ltd., 126,647; Alpine Graphic Productions Ltd., 42,358; Amtelcom Inc., 98,886; B.F. Andrews Motors Ltd., 492,858; Anixter Canada Inc., 78,328; A-Portable Leasing Inc., 44,712; Armstrong Van and Storage Ltd., 44,027; Arrowhead Motors, 292,055; Atlas Van Lines (Canada) Ltd., 50,296;
- Ellis Barber, 68,154; Barrday, 64,206; Belisle Autos Ltd., 127,696; Bell Canada, 2,588,380; Dr. R.C. Bennett, 72,139; Bombardier Inc., 111,741; Boston's Ltd., 294,614; Bramview Ford Sales Ltd., 935,500; Brantford Police Force, 67,522; Brown Book Company (BBC) Ltd., 93,530; Dr. D.G. Bunt, 46,158; Business World, 57,430;
- Campbell Ford Sales Ltd., 768,510; Campbell Chevrolet Ltd., 337,685; Canaplan Leasing, 129,230; Canebsco Subscription Services, 53,354; Cango Petroleums Limited, 277,309; Canada Post Coporation, 149,728; Canadian Corps of Commissionaires, 161,060; Canadian Corps of Commissionaires (London), 131,396; Canadian Pacific Express Ltd., 45,231; Canadiana Textile Screen Prints Limited, 42,971; Canadian Tire Acceptance Limited, 207,217; Dr. E. Cass, 86,494; Dr. T.C. Chen, 51,909; City of London Police Force, 75,909; City Motors, 164,332; Clark Media Products Ltd., 89,838; CNCP Telecommunications, 43,711; Cole Division Joyce Furniture Inc., 91,327; Colonial Chev-Olds Ltd., 46,610; Compugen Systems Ltd., 203,652; Compusearch Market and Social Research Limited, 64,361; Alec Connor's Eastown Chevrolet Oldsmobile Ltd., 141,951; Continuous Improvement Services Inc., 280,117; The Coopers and Lybrand Consulting Group, 77,704; Cornwall Police Force, 61,513; Corporation of the City of Chatham, 44,944; Corporation of the Town of Repean, 85,096; Coventry Associates, 50,115; Crowntek Business Centres Inc., 401,398; Custom Bullets and Ammunition, 85,482;
- Dale and Company Limited, 1,131,951; W.T. Dampier and Associates Ltd., 52,443; Datamex Technologies Inc., 154,442; Decal Industries Incorporated, 66,354; Dr. John H. N. Deck, 55,585; Deloitte and Touche, 46,912; Dependable Truck and Tank Limited, 47,496; Dr. James Dickson, 69,822; Discount RV and Marine, 44,172; Dominion Motors (Thunder Bay) Ltd., 237,801; D and R Electronics Co. Ltd., 237,954; Durham Regional Police Force, 102,100;
- Edwards Ford Sales (Kingston) Ltd., 136,991; Empire Shirt Ltd., 279,714; Equal Opportunity Consultants, 46,870; Ernst and Young, 143,122; Esso Petroleum Canada, 2,298,622; Evan Inc., 186,790;
- Federated Co-operatives Limited, 219,282; Dr. J.T. Feltis, 47,140; Fisher Scientific, 57,527; Flir Systems Inc., 162,810; Dr. K. Flynn, 45,254; Franklin Prouse Motors Ltd., 80,777; Freeway Ford Sales Ltd., 44,956; Fuji Photo Film Canada Inc., 47,085;

MINISTRY OF THE SOLICITOR GENERAL — Continued

- G B Catering Limited, 266,350; Dr. J.D. Giddens, 45,996; Giles Chevrolet-Oldsmobile Ltd., 1,181,054; Glenayre Communications Inc., 121,865; Global Upholstery Company Ltd., 169,781; Gloucester, 61,796; Golden Bay Sportswear Ltd., 123,804; Goodyear Canada Inc., 46,320; Grand and Toy, 52,424;
- Hamilton Civic Hospitals, 221,961; Helitrades Inc., 45,011; Henry's, 84,603; Hewlett Packard, 285,712; Hickeson-Langs Supply Co., 113,633; Hike Metal Products, 258,515; David Hoath, 60,563; HongKong Bank of Canada, 62,061; Hovey Industries Ltd., 44,345; Howarth and Smith Limited, 118,809; Huronia Ford Sales Ltd., 180,709; Husky Oil Marketing Co., 247,715; W. Robert Hutcheson Sand and Gravel Ltd., 266,917;
- IBM Canada Ltd., 2,618,716; The Ideal Printing Co. Ltd., 143,957; Inter-City Papers Limited, 146,448;
- Dr. F.A. Jaffe, 84,347; J.B. Marketing, 63,354; Jeelick Incorporated, 84,225; Dr. A.E. Jones, 64,283;
- Dr. N.R. Kallie, 46,177; Kam Motors Limited, 454,725; Kantola Motors Ltd., 48,856; Dr. E.P. King, 49,938; Kirkpatrick's Leather Products, 44,064;
- Laurentide Gloves Ltd., 57,815; Lava Mountain Lodge, 179,344; Ed Learn Ford Sales Ltd., 48,072; Leblanc and Royle Telcom Inc., 6,673,327; G Leroux Excavating (North Bay) Inc., 343,100; L and H Motors Ltd., 214,467; Lloyd Libke Police Sales, 112,429; Micheal Lomer, 57,746;
- Jim MacDonald Motors Ltd., 247,215; MacEwen Petroleum Inc., 79,957; Gary MacKie Ltd., 404,666; MacKinnon and Bowes Ltd., 93,716; MacLean Hunter Communications Inc., 96,197; MacPherson Chevrolet Oldsmobile Cadillac Inc., 341,210; Maher Inc., 200,886; Manifest Communications Inc., 68,018; Marketing and Promotion Group, 227,661; McArthurs in Markham, 81,476; Dr. D. McAuliffe, 188,289; McCleave Truck Sales, 77,097; McColl-Frontenac Inc., 376,045; McWilliams Cartage Limited, 56,955; Mechron Energy Ltd., 3,528,488; Media Sound, 44,660; Mercury Marine Limited, 57,624; Metropolitan Toronto Police, 294,129; Dr. C.R. Meyer, 52,548; Midland Canada Limited, 226,807; Dr. M.E. Milton, 130,307; Ministries: Attorney General, 1,029,236; Government Services, 8,247,102; Management Board of Cabinet, 248,214; Natural Resources, 1,275,825; Transportation, 236,493; L. and B. Moore Co. Ltd., 70,813; Motorola Limited, 7,164,001; Muir Cap and Regalia Ltd., 62,513; Municipality of Metropolitan Toronto, 42,181;
- Dr. M.B. Naiberg, 135,674; Navair Limited, 277,383; Nedco, 83,354; Nethercott Chev Olds Ltd., 941,180; Roy Nichols Motors Ltd., 292,072; R. Nicholls Distributors Inc., 177,036; Northern Telephone Limited, 110,954; Northern Stores Inc., 60,281; Northern Miner Press Inc., 149,271; Northtown Ford Sales, 160,313; North York Chev Olds Ltd., 487,860;
- OE Inc., 45,383; Office Specialty, 91,533; OLCO Petroleum Group Inc., 136,830; Olivetti Systems and Networks Canada Ltd., 1,499,111; Omni Character Productions, 71,874; Ontario Hydro, 205,277; City of Ottawa, 199,071; Outboard Marine, 49,669;
- Dr. P.D. Pan, 60,955; Pantelecom Consortium, 9,881,716; Panther Boats Ltd., 280,019; Parkwood Central Ltd., 74,665; Pat's Outboard Marine Ltd., 54,924; Peat Marwick Stevenson and Kellogg, 42,622; Perfect Printing Co. Limited., 280,493; Perth Motors 1955 Ltd., 507,187; City of Peterborough, 56,196; Peterborough Guns Ltd., 107,068; Petro-Canada Products, 2,393,245; Pioneer Petroleums, 221,881; Wayne Pitman Ford Sales Ltd., 88,113; Pitney Bowes, 70,845; Plaza Pontiac Buick Ltd., 102,550; Port Arthur Motors Ltd., 163,161; Postage By Phones, 53,000; Proactive Consultants, 55,174; Purolator Courier Ltd., 73,668;
- QEW/427 Dodge Chrysler Inc., 83,895;
- The Racer's Edge, 132,310; Rayonics Scientific Inc., 50,497; Receiver General For Canada,

MINISTRY OF THE SOLICITOR GENERAL — Continued

Communications, 219,262; Receiver General For Canada, Supply and Services Canada, 110,124; Reed Stenhouse Limited, 2,015,948; Regional Municipality of Halton, 176,253; Regional Municipality of Hamilton-Wentworth, 252,266; Regional Municipality of Niagara, 83,495; The Regional Municipality of Peel, 113,078; Regional Municipality of Sudbury, 62,013; Richmond Tower Ltd., 86,023; Dr. R.G. Ritchie, 57,700; Robertson Motors (1972) Limited, 45,703; Rumble Pontiac Buick Ltd., 157,949; Dr. D.E. Ryder, 76,529;

Paul Sadlon Motors Inc., 608,327; Safeco Manufacturing Limited, 55,170; Safety Supply Canada Ltd., 190,160; Sainthill Levine Uniforms of Canada Ltd., 765,093; Satellite Sewn Products, 141,035; Sault Ste. Marie Police Force, 87,842; Scarborough Utilities, 48,415; Dr. H. Sepp, 94,183; Shell Canada Products Limited, 2,259,602; Shuriken Distributors Inc., 74,549; Sinclair Radio Laboratories Limited, 226,661; Dr. C.R. Smith, 51,291; Soo Van and Storage, 71,973; Speedy Muffler King, 52,097; Standard Auto Glass Limited, 83,112; Standard Aero Limited, 176,705; Starfield Safetywear Manufacturing Co., 96,262; Steeles Camera, 81,063; Stokes Cap and Regalia Limited, 53,962; The Stratquest Group Limited, 73,000; Sunoco Inc., 780,949; Sunys Petroleum Inc., 53,407; Swish Maintenance Limited, 287,034;

Tandem Computers Canada Ltd., 2,857,589; Dr. M. Taylor, 55,904; Dr. P.B. Tepperman, 56,337; Thorn Press Ltd., 48,575; Tier One Communications Inc., 108,612; Toronto Central Services, 64,548; Toshiba of Canada Limited, 303,701; Total Office Systems Ltd., 47,864; Treck/Hall Photographics, 47,536; Trevcon Enterprises Ltd., 246,980; Tribar Industries of Radaresearch Inc., 118,418; Triform Business Systems Ltd., 60,844; Trillium Footwear Co. Ltd., 144,585; Turkewych and Associates, 45,085;

Ultramar Canada Inc., 371,233; The Uniform Group, 60,776; Uniroyal Goodrich Canada Inc., 916,536; United Van Lines, 138,744; Unitel, 136,281;

Vistek Ltd., 159,381; VPlus, 42,140;

Dr. M.J. Walsh and Associates, 79,802; The Westbury Hotel Toronto, 43,851; Wildwood Ford Sales, 48,949; Wills Transfer Ltd., 161,350; Wilson Chevrolet Oldsmobile Ltd., 209,135; Wilson Niblett Motors Ltd., 128,141; The City of Windsor, 156,726; Winmac Electronics Limited, 83,811; G.H. Wood and Co. Ltd., 42,690; W/S Consultants Ltd., 50,487;

Xerox of Canada Ltd., 388,363;

Yamaha Motor Canada Ltd., 70,521; York Regional Police, 184,729;

Carl Zeiss Canada, 299,688;

870774 Ontario Ltd., 44,174; Accounts under \$42,000—43,216,193.

Less: Recoveries from Other Ministries/Activities (\$5,221,805):

Community and Social Services, 330,000; Correctional Services, 116,653; Ontario Provincial Police, 4,700,000; Accounts under \$42,000—75,152.

Grants, Subsidies, etc. (\$5,863,062):

Corporation of the Town of Learnington, 461,914; Corporation of the Municipality of Peel, 150,058; Corporation of the City of Toronto, 111,362; Municipality of Metropolitan Toronto, 441,384; Ontario Humane Society, 125,000; Sexual Assault Centre Hamilton, 129,829; Toronto Rape Crisis Centre, 153,499; Accounts under \$105,000—4,290,016.


Total Other Payments 146.126.617

MINISTRY OF THE SOLICITOR GENERAL — Concluded

Statutory (\$3,422,526)

Minister's Salary (\$31,749)

Hon. M. Farnan			
Parliamentary Assistant's Salary (\$9,808)			
G. Mills			
The Ministry of Treasury and Economics Act (\$3,311,007)			
Sundry Payments	3,311,007		
Hearings under the Police Services Act (\$69,453)			
Sundry Payments	69,453		
Payments under the Police Services Act (\$509)			
Sundry Payments	509		
Sundry Payments Summary of Expenditure	509		
Summary of Expenditure Voted 341,164,940 Employee Benefits 67,588,219 Travelling Expenses 8,385,710 Other Payments 146,126,617	563,265,486		
Summary of Expenditure Voted Salaries and Wages 341,164,940 Employee Benefits 67,588,219 Travelling Expenses 8,385,710			



MINISTRY OF TOURISM AND RECREATION

Hon. Peter North, Minister Hon. Kenneth Black, Minister

DETAILS OF EXPENDITURE

Voted

Salaries and Wages (\$36,076,540)

Temporary Help Services (\$596,738):

DGS Group, 362,569; Accounts under \$42,000—234,169.

Payments to Other Ministries/Agencies (\$776,581):

Management Board of Cabinet, 506,035; Accounts under \$42,000-270,546.

Less: Recoveries from Other Ministries (\$611,260):

Management Board of Cabinet, 333,696; Northern Development and Mines, 119,515; Treasury and Economics, 108,306; Accounts under \$42,000—49,743.

Employee Benefits (\$7,100,708)

Payments for: Canada Pension Plan, 549,417; Group Life Insurance, 55,210; Long Term Income Protection, 237,766; Employer Health Tax, 712,766; Supplementary Health and Hospital Plan, 264,811; Dental Plan, 213,844; Public Service Pension Fund, 2,495,683; Unfunded Liability—Public Service Pension Fund, 261,787; Unemployment Insurance, 830,712.

Other Benefits: Maternity Leave Allowances, 75,341; Attendance Gratuities, 126,355; Severance Pay, 485,272; Death Benefits, 4,414; Voluntary Exit Options, 597,105; Miscellaneous Employee Benefits, 72.166.

Workers' Compensation Board, 116,901.

Payments to Other Ministries/Agencies (\$54,492):

Management Board of Cabinet, 51,466; Accounts under \$42,000—3,026.

Less: Recoveries from Other Ministries (\$53,334):
Accounts under \$42,000—53,334.

Travelling Expenses (\$1,811,761)

Hon. P. North, 737; Hon. K. Black, 859; E. Fulton, 1,104; J. Henderson, 1,542; D.B. Tully, 19,930; T.L. Arial, 9,750; G. Bell, 16,166; I. Brand, 25,584; T. Bryson, 11,167; S. Buonocore, 23,567; D.R. Clarke, 28,208; J. Cole, 10,541; S.C. Courtney, 14,995; L.A. Cox, 10,118; J.M. Cruickshank, 23,232; B. Fallen, 12,778; M. Furlong, 18,199; M. Gagnon, 10,756; A. Gardner, 16,411; C.M. Grauer, 12,832; E. Halfpenny, 15,873; P. Jackman, 28,890; C.V. Malcolm, 9,861; A.E. McCall-Simms, 12,352; B. McIntosh, 8,981; M. McLaughlin, 8,956; R. Merwin, 13,231; C. Milner, 8,121; D. Murphy, 9,004; J.H. Payne, 8,770; J. Pinkney, 9,756; D.B. Pritchard, 10,926; T. Rankin, 15,733; R. Rivard, 11,246; J. Robertson, 8,359; D. Ross, 10,159; M. Ruby, 26,397; J. Shuttleworth, 10,527; P. Sorbara, 14,322; V. Telford, 9,026; D. Vanwagoner, 16,929; M.A. Walker, 13,632; A. Weber, 13,695; M.W. Wozny, 12,758; R. Zizman, 35,200; Accounts under \$8,000—1,200,581.

Other Payments (\$163,469,497)

Materials, Supplies, etc. (\$50,709,058):

Advanced Business Interior Inc., 141,899; Alexandra Associates Inc., 54,450; Alltour Marketing Support Services Ltd., 232,936; AMK Souvenirs—A Division of AMK Investments Ltd., 143,178; Anistics Ltd., 145,600; ARA Consulting Group Inc., 54,888; Ashton-Potter Ltd.,

240,086; Bayweb-A Division of Georgian Industries Inc., 142,487; Beaver Foods Ltd.. 73,448; Beinhaker/Irwin Associates, 45,719; Bell Canada, 1,070,974; Bookstore Coaching Association of Canada, 162,373; Camelford Graham Research Group Inc., 87,177; Canada Consulting Cresap, 278,716; Canada Market Research Limited, 216,500; Canada Post Corporation, 387,302; Canadian Pacific Express and Transport Ltd., 99,285; Canadian Parcel Delivery, 645,642; Canadian Tourism Research Institute, 55,000; Capital City Tractor (1987) Ltd., 49,032; City of Thunder Bay, 46,316; Coaching Association of Canada, 58,538; Compugen Systems Ltd., 142,355; Computerland, 54,249; Cook Printing Ltd., 72,868; Coopers and Lybrand Consulting Group, 93,326; Council of Great Lakes Governors, 57,915; Creative Stock Photography Agency Ltd., 146,150; Crowntek Business Centres Inc., 267,314; Data North Computer Systems, 78,815; Data Systems Network, 56,867; David Brown Construction, 111,605; Daytech Manufacturing Ltd., 328,582; Del/Charters Litho Inc., 520,832; Digital Equipment of Canada, 378,705; Display Service Company Inc., 64,148; Duron Ottawa Ltd., 49,801; E.S. Fox Ltd., 75,902; Econometric Research Limited, 44,066; Edgerton-Baker Fuels, 81,713; Gilmore and Associates, 183,113; Giltspur Exhibits of Canada Incorporated, 48,759; GJW Graphic Services Ltd., 52,296; GM and A Advertising Ltd., 838,998; Goodman Communications Inc., 58,680; Grandview Inn, 46,904; Grant and Denike Ltd., 89,700; Grenville Printing and Management, 140,956; GSA Consulting Group Inc., 63,797; Hearn Plumbing Heating, 59,356; Holman Design Ltd., 54,619; Hope Consulting Group, 118,402; Huronia Education Foundation, 118,300; The Hutchison Group, 66,134; Interior Design Group, 100,000; Is-Five Printing and Graphics, 64,677; Jansen Construction, 71,402; Joff Canada Inc., 101,834; J. Terry Johnston, 62,712; R.C. Johnston, 42,800; King West Communications Inc., 75,869; Lawrence Finn and Associates Ltd., 73,792; Rita E. Legarde, 47,173; M and S Productions Limited, 166,662; MacEwen Fuels Ltd., 47,758; MacLean Hunter Limited, 84,708; Mallon Hudolin and Associates, 53,111; Manifest Communications Inc., 246,078; Manufacturer Finance Programs Ltd., 341,283; Mathieu Letheren Associates, 50,000; McLaren Morris and Todd Ltd., 230,767; Media Buying Services Ltd., 2,677,378; Mediaplus Advertising, 103,572; Metro Plymouth Chrysler Ltd., 47,156; Metropolitan Toronto Convention and Visitors Association. 151.428: Mevknecht-Lischer Construction. 64.927: Microage Computer Centres, 60,016; Microage Computer Stores, 171,602; Microspec Systems Inc., 73,302; The Association of Ontario Motels, Motor Inns and Motor Hotels, 48,605; Neucom Management Systems Inc., 148,392; Niagara Falls Canada Visitor and Convention Bureau, 66,600; Northern Ontario Tourist Outfitters Association, 146,786; Office Equipment Company of Canada, 55,690; Ogilvie, Ogilvie and Co., 61,991; Ontario Hydro, 269,781; Ontario Ski Resorts Association, 43,250; Ottawa Tourism and Convention Authority, 51,105; P. Lawson Travel, 212,983; The Partners' Film Co. Ltd., 155,290; Peat Marwick Stevenson Kellogg Limited, 55,999; Penta Web Printing, 139,521; Pinkertons of Canada Ltd., 94,961; Pitney Bowes, 54,228; The Planet Typographic Art, 50,633; Pulsar Printing Ltd., 159,961; R.H. Entertainments, 217,168; Resource Systems International Inc., 82,705; Ralph Tibbles Design Inc., 55,880; Tom Rankin, 80,949; Receiver General for Canada, 176,660; Receiver General for Canada—Revenue and Receivables Section, 280,235; Reff Incorporated, 334,743; Reich and Petch Architects Inc., 340,652; Reserve a Resort, 52,418; Resorts Ontario, 264,811; Canadian Pacific-Hotels and Resorts-Royal York Hotel, 62,952; Sabin Charlebois Excavating and Trucking, 56,675; Saint Joseph Printing Ltd., 810,062; See Hear Now Media, 44,512; Sheldon M. Kasman Ltd., 63,859; Smith and Milne Architects Inc., 50,691; Stone Film, 218,986; Testerink Construction Ltd., 55,765; Thompson Ahern and Company Ltd., 77,029; Thompson Lightstone and Co. Ltd., 130,000; Thunder Bay Hydro, 70,760; Thunder Bay Travel Ltd., 90,638; Toshack Brothers (Prescott) Ltd., 57,375; Twin Offset—A Division of Thorn Press Ltd., 46,832; Unitilized Manufacturing Ltd., 49,986; Velar Cable Systems, 74,190; Vickers and Benson Advertising Limited, 10,624,506; Village Treats, 44,352; Westin Hotel, 76,434; Xerox Canada Inc., 105,521; Accounts under \$42,000—14,979,649.

Payments to Other Ministries (\$7,185,787):

Attorney General, 267,638; Culture and Communications, 313,320; Financial Institutions, 76,688; Government Services, 2,881,098; Industry, Trade and Technology, 3,171,631; Management Board of Cabinet, 201,148; Natural Resources, 58,364; Transportation, 215,900.

Less: Recoveries from Other Ministries (\$2,176,280):

Community and Social Services, 178,522; Northern Development and Mines, 1,762,720; Treasury and Economics, 229,224; Accounts under \$42,000—5,814.

Grants, Subsidies, etc. (\$108,160,137):

Miscellaneous Non-Statutory Grants, 20,000.

Experience Program (\$899,442):

City of North Bay, 1,033; City of Timmins, 2,124; Sachigo Lake Band, 2,428; Thunder Bay Ski Jumps Ltd., 10,000; Town of Gravenhurst, 2,322; Town of Haileybury, 2,321; Town of Hearst, 2,436; Town of Parry Sound, 2,156; Town of Sioux Lookout, 2,477; Town of Sturgeon Falls, 2,653; Township of Larder Lake, 1,296; Township of Nipigon, 3,606; Township of Terrace Bay, 1,084; Y.M.C.A. of Sault Ste. Marie, 4,092; Accounts under \$105.000—859.414.

Less: Recoveries from Other Ministries (\$899,442): Management Board of Cabinet, 899,442.

Grants for Environmental Youth Corps '90 (\$349,891): Y.M.C.A. of Midland, 8,764; Accounts under \$105,000—341,127.

Less: Recoveries from Other Ministries (\$349,891): Environment, 349,891.

Tourism Redevelopment Incentive Program (\$4,427,018):

Eastern Ontario Development Corporation, 1,148,914; Northern Ontario Development Corporation, 1,338,106; Ontario Development Corporation, 1,939,998.

Canada/Ontario Tourism Development Agreement (\$161,020): Accounts under \$105,000—161,020.

Less: Recoveries from Other Ministries (\$161,020): Treasury and Economics, 161,020.

Ontario Place Corporation, 9,341,800.

Ontario Trillium Foundation, 17,000,000.

Ottawa Congress Centre, 1,433,700.

Grants to Youth Focus Initiative (\$290,000): Parks and Recreation Federation, 290,000.

Less: Recoveries from Other Ministries (\$290,000): Community and Social Services, 290,000.

St. Lawrence Parks Commission, 25,302.

Research Grants (\$272,366):

City of Peterborough, 5,250; Sport for Disabled—Ontario, 31,350; Accounts under \$105,000—235,766.

Grants for Non-Profit Camps (\$19,821):
Accounts under \$105,000—19,821.

Provincial Sports Organizations (\$8,979,038):

Boxing Ontario, 148,619; Canadian Amateur Diving Association, 75,713; Canadian Figure

Skating Association, 314,553; Canoe Ontario, 286,460; Federation of Broomball Association, 84,523; Field Hockey Ontario, 216,869; Hockey Development Centre of Ontario, 534,717; Judo Ontario, 126,954; Ontario Amateur Basketball Association. 198,079; Ontario Amateur Football Association, 112,647; Ontario Amateur Wrestling Association, 230,510; Ontario Badminton Association, 158,674; Ontario Baseball Association, 69,790; Ontario Council of Shooters, 64,842; Ontario Cricket Association, 84,307; Ontario Curling Federation, 131,252; Ontario Cycling Association, 124,590; Ontario Equestrian Federation, 203,656; Ontario Federation of School Athletic, 25,000; Ontario 5-Pin Bowlers Association, 188,797; Ontario Gymnastic Federation, 444,925; Ontario Lacrosse Association, 146,932; Ontario Physical and Health Education, 115,000; Ontario Ringette Association, 119,176; Ontario Rowing Association, 141,154; Ontario Sailing Association, 333,558; Ontario Ski Council, 756,803; Ontario Soccer Association, 327,788; Ontario Speed Skating Association, 121,849; Ontario Synchronized Swimming, 134,378; Ontario Tennis Association, 251,090; Ontario Track and Field Association, 405,817; Ontario Volleyball Association, 187,271; Ontario Water Polo Association, 118,389; Rugby Union, 101,402; Softball Ontario, 105,563; Sport for Disabled-Ontario, 57,368; Squash Ontario, 118,277; Swim Ontario, 546,700; Accounts under \$105,000-1,065,046.

Ontario Sports Centre, 3,688,100.

Sports Services Unit (\$677,137): Ontario Sports Centre, 677,137.

Financial Assistance For Special Sports Activities and Fitness Programs (\$1,543,181):

City of Barrie, 225,000; City of Etobicoke, 20,000; City of Hamilton, 100,000; City of Kitchener, 225,000; City of Waterloo, 897; Ontario Physical and Health Education, 50,000; Ontario Group Fitness Office, 350,000; Sport for Disabled—Ontario, 70,000; Accounts under \$105,000—502,284.

Sports Safety Grants (\$549,060):

Canoe Ontario, 19,165; Hockey Development Centre of Ontario, 101,417; Judo Ontario, 2,300; Ontario Amateur Basketball Association, 1,500; Ontario Amateur Football Association, 9,000; Ontario Amateur Wrestling Association, 3,000; Ontario Badminton Association, 1,275; Ontario Equestrian Federation, 500; Ontario Gymnastic Federation, 4,000; Ontario Ringette Association, 3,325; Ontario Rowing Association, 165; Ontario Rugby Union, 6,500; Ontario Sailing Association, 9,920; Ontario Ski Council, 9,500; Ontario Sports Centre, 256,438; Ontario Volleyball Association, 1,200; Sport for Disabled—Ontario, 2,000; Swim Ontario, 2,600; Accounts under \$105,000—115,255.

Grant to Toronto/Ontario Olympic Council, 890,000.

Thunder Bay Ski Jumps, 2,353,900.

St. Clair Parkway Commission, 1,331,577.

Grants for Recreational Capital (\$32,001,000):

Borough of East York, 81,981; City of Barrie, 56,554; City of Belleville, 215,000; City of Brampton, 313,524; City of Brantford Parks and Recreation, 350,734; City of Cambridge, 123,615; City of Etobicoke, 400,000; City of Gloucester, 191,000; City of Guelph, 168,333; City of Hamilton, 100,000; City of Kitchener, 712,843; City of Mississauga, 592,037; City of North Bay, 263,700; City of Oshawa, 112,587; City of Ottawa, 1,587,300; City of Pembroke, 244,750; City of Peterborough, 554,965; City of Sault Ste. Marie, 121,009; City of Scarborough, 230,000; City of Stoney Creek, 343,383; City of Stratford, 246,667; City of Sudbury, 229,665; City of Thunder Bay Canada Games Committee, 150,000; City of Timmins, 79,656; City of Toronto, 193,638; City of Waterloo, 500,000; City of Windsor, 308,100; City of York, 325,260; Hollinger Golf Club, 124,000; Long Island Aquatic Club,

125,000; Municipalite de Russell, 149,000; Ojibways of Onegaming First Nation, 150,000; Red Lake Area Golf and Country, 174,544; Royal Canadian Legion Branch, 242,700; Sachigo Lake Band, 255,000; Sault Ste. Marie Board of Education, 93,396; Town of Bradford, 109,694; Town of Cobourg, 194,000; Town of Collingwood, 72,000; Town of Fergus, 100,000; Town of Fort Frances, 41,347; Town of Gravenhurst, 147,787; Town of Grimsby, 110,667; Town of Haileybury, 228,300; Town of Hearst, 24,464; Town of Ingersoll, 744,000; Town of Leamington, 14,812; Town of Listowel, 100,100; Town of Marathon, 380,000; Town of Milton, 433,500; Town of Newcastle, 103,579; Town of Niagara-on-the-Lake, 175,362; Town of Oakville, 100,000; Town of Parry Sound, 150,000; Town of Port Elgin, 139,333; Town of Renfrew, 95,000; Town of Richmond Hill, 781,837; Town of Sioux Lookout, 80,067; Town of Sturgeon Falls, 614,918; Town of Walden, 156,445; Town of Whitby, 452,132; Township of Amaranth, 152,167; Township of Cumberland, 100,000; Township of Elma, 172,613; Township of Goulbourn, 121,625; Township of Ignace, 100,800; Township of Kingston, 150,000; Township of Mono, 214,650; Township of Osnabruck, 400,000; Township of Perry, 41,500; Township of St. Joseph, 110,250; Township of Terrace Bay, 18,537; Township of Uxbridge, 250,944; Ville de Vanier, 526,798; Village of Victoria Harbour, 123,314; Village of Marmora, 500,000; Windsor-Essex County Family Y.W.C.A., 550,285; Y.W.C.A. of Hamilton, 575,561; Y.M.-Y.W.C.A. of Ottawa, 475,000; Y.M.C.A. of Sault Ste. Marie, 225,492; Y.M.C.A. of Midland, 100,000; Accounts under \$105,000-11,432,179.

Eastern Ontario Tourism Grant Program (\$432,324): City of Ottawa, 25,000; Accounts under \$105,000—407,324.

Northern Ontario Tourism Information Centres Program (\$1,888,599):

Town of Hearst, 122,828; Township of Ignace, 245,923; Township of Nipigon, 170,068; Township of Perry, 457,551; Township of Terrace Bay, 278,800; Accounts under \$105,000—613,429.

Less: Recoveries from Other Ministries (\$1,888,599): Northern Development and Mines, 1,888,599.

Community Waterfront Development (\$2,382,629):

City of Cornwall, 250,000; City of Sarnia, 250,000; Town of Cobourg, 250,000; Town of Fort Frances, 66,071; Town of Haileybury, 81,022; Town of Leamington, 151,665; Town of Lindsay, 201,247; Town of Longlac, 192,253; Town of Newcastle, 50,000; Township of Larder Lake, 100,000; Township of Red Lake, 160,000; Township of Temagami, 150,000; Township of Wilmot, 211,293; Accounts under \$105,000—269,078.

Cleary International Centre (\$1,500,000): City of Windsor, 1,500,000.

Grants to Municipal Programs of Recreation (\$5,202,013):

Borough of East York, 5,820; City of Barrie, 5,820; City of Belleville, 5,820; City of Brampton, 5,820; City of Brantford Parks and Recreation, 5,820; City of Cambridge, 5,820; City of Cornwall, 5,820; City of Etobicoke, 5,820; City of Gloucester, 5,820; City of Guelph, 5,820; City of Hamilton, 5,820; City of Kitchener, 5,820; City of Mississauga, 5,820; City of North Bay, 5,820; City of Oshawa, 5,820; City of Ottawa, 5,820; City of Pembroke, 6,300; City of Peterborough, 5,820; City of Sarnia, 5,820; City of Sault Ste. Marie, 5,820; City of Scarborough, 5,820; City of Stoney Creek, 5,820; City of Stratford, 5,820; City of Sudbury, 5,820; City of Thunder Bay, 5,820; City of Timmins, 5,820; City of Toronto, 5,820; City of Waterloo, 5,820; City of Windsor, 5,820; City of York, 5,820; Ministry of Northern Development and Mines, 135,477; Ojibways of Onegaming First Nation, 6,000; Sachigo Lake Band, 6,000; Sault Ste. Marie Board of Education, 22,587; Town of Bradford, 6,300; Town of Cobourg, 6,300; Town of Gravenhurst, 6,300; Town of Fergus, 6,300; Town of Fort Frances, 6,300; Town of Gravenhurst, 6,300; Town of Grimsby, 6,300; Town of Haileybury, 6,000; Town of Hearst, 6,300; Town of Ingersoll, 6,300; Town of Leamington,

6,300; Town of Lindsay, 6,300; Town of Listowel, 6,300; Town of Longlac, 6,000; Town of Marathon, 6,300; Town of Milton, 5,820; Town of Newcastle, 5,820; Town of Niagara-on-the-Lake, 6,300; Town of Oakville, 5,820; Town of Parry Sound, 6,300; Town of Port Elgin, 6,300; Town of Renfrew, 6,300; Town of Richmond Hill, 5,820; Town of Sioux Lookout, 6,000; Town of Sturgeon Falls, 6,300; Town of Walden, 6,300; Town of Whitby, 5,820; Township of Amaranth, 6,000; Township of Cumberland, 5,820; Township of Elma, 6,000; Township of Goulbourn, 6,300; Township of Ignace, 6,000; Township of Kingston, 5,820; Township of Larder Lake, 6,000; Township of Mono, 6,000; Township of Nipigon, 6,000; Township of Osnabruck, 6,000; Township of Perry, 6,000; Township of Red Lake, 6,000; Township of St. Joseph, 6,000; Township of Temagami, 6,000; Township of Terrace Bay, 6,000; Township of Uxbridge, 6,300; Township of Wilmot, 6,300; Village of Marmora, 6,000; Village of Victoria Harbour, 6,000; Ville de Vanier, 6,300; Accounts under \$105,000—4,569,229.

Grants for Recreational Development (\$12,102,170):

Association of Aquatic Personnel of Ontario, 120,776; Borough of East York, 40,625; Boxing Ontario, 26,250; Boys and Girls Clubs of Ontario, 151,290; Canadian Amateur Diving Association, 33,529; Canadian Figure Skating Association, 78,980; Canoe Ontario, 52,614; City of Barrie, 96,115; City of Belleville, 79,693; City of Brampton, 117,909; City of Brantford Parks and Recreation, 6,000; City of Cambridge, 24,210; City of Cornwall, 3,045; City of Etobicoke, 52,994; City of Gloucester, 73,770; City of Guelph, 32,912; City of Hamilton, 1,500; City of Kitchener, 35,419; City of Mississauga, 150,313; City of North Bay, 65,946; City of Oshawa, 11,789; City of Ottawa, 45,000; City of Pembroke, 35,541; City of Peterborough, 10,711; City of Sault Ste. Marie, 2,223; City of Sudbury, 9,770; City of Thunder Bay, 184,838; City of Timmins, 61,500; City of Toronto, 85,700; City of Windsor, 27,320; City of York, 47,456; Federation of Broomball Associations, 103,200; Field Hockey Ontario, 34,438; Hockey Development Centre of Ontario, 114,600; Judo Ontario, 59,861; Municipalite de Russell, 26,280; Ontario Amateur Basketball Association, 30,168; Ontario Amateur Football Association, 86,130; Ontario Amateur Wrestling Association, 83,700; Ontario Badminton Association, 64,195; Ontario Baseball Association, 76,070; Ontario Council of Shooters, 75,681; Ontario Cricket Association, 242,755; Ontario Curling Federation, 86,241; Ontario Cycling Association, 59,454; Ontario Equestrian Federation, 158,682; Ontario Federation of School Athletic, 170,000; Ontario 5-Pin Bowlers Association, 148,100; Ontario Group Fitness Office, 50,000; Ontario Gymnastic Federation, 94,653; Ontario Lacrosse Association, 111,743; Ontario Physical and Health Education, 17,000; Ontario Ringette Association, 51,322; Ontario Rowing Association, 55,946; Ontario Rugby Union, 23,856; Ontario Sailing Association, 49,876; Ontario Ski Council, 240,067; Ontario Soccer Association, 38,848; Ontario Speed Skating Association, 58,575; Ontario Synchronized Swimming, 47,683; Ontario Tennis Association, 38,900; Ontario Track and Field Association, 300,726; Ontario Volleyball Association, 45,935; Ontario Water Polo Association, 21,285; Parks and Recreation Federation, 66,075; Sault Ste. Marie Board of Education, 3,437; Softball Ontario, 128,633; Sport for Disabled—Ontario, 31,350; Squash Ontario, 33,512; Swim Ontario, 227,486; Town of Collingwood, 36,687; Town of Fergus, 25,489; Town of Fort Frances, 19,397; Town of Gravenhurst, 64,001; Town of Haileybury, 22,500; Town of Hearst, 10,250; Town of Ingersoll, 28,972; Town of Leamington, 33,845; Town of Lindsay, 53,096; Town of Longlac, 2,985; Town of Marathon, 3,348; Town of Newcastle, 76,296; Town of Parry Sound, 1,398; Town of Port Elgin, 3,110; Town of Renfrew, 16,320; Town of Richmond Hill, 33,300; Town of Sioux Lookout, 22,989; Town of Sturgeon Falls, 19,631; Town of Walden, 1,601; Township of Amaranth, 18,139; Township of Goulbourn, 4,976; Township of Mono, 19,371; Township of Red Lake, 655; Township of Terrace Bay, 5,177; Village of Marmora, 1,659; Village of Victoria Harbour, 1,638; Windsor-Essex County Family Y.W.C.A., Y.M.C.A. of Sault Ste. Marie, 16,504; Accounts 114,253; \$105,000-6,322,382.

Grants to Regional Travel Associations (\$1,988,001):

Algoma Kinniwabi Travel Association, 145,000; Almaguin Nipissing Travel Association Inc.,

145,000; Cochrane Timiskaming Travel Association Inc., 145,000; Eastern Ontario Travel Association, 245,000; Getaway Country Cota, 145,000; Metropolitan Toronto Convention and Visitors Association, 145,000; Niagara and Mid-Western Ontario Travel Association, 145,000; North of Superior Travel Association, 159,001; Ontario's Sunset Country Travel Association, 153,000; Rainbow Country Travel Association, 170,000; Southwestern Ontario Travel Association, 157,500; Tourism Ontario Inc., 120,000; Accounts under \$105,000—113,500.

Northern Ontario Regional Development Program (\$251,178): Accounts under \$105,000—251,178.

Less: Recoveries from Other Ministries (\$251,178):
Northern Development and Mines, 251,178.

Loans and Investments (\$4,600,302):

Northern Ontario Capital Construction Assistance Program (\$3,361,902): Northern Ontario Development Corporation, 3,361,902.

Eastern Ontario Tourism Loan Program (\$1,238,400): Eastern Ontario Development Corporation, 1,238,400.

Total Other Payments		163,469,497
----------------------	--	-------------

Statutory (\$51,365)

Minister's Salary (\$31,749)

Hon. Peter North	October 1, 1990 to March 31, 1991	15,875
Hon. Kenneth Black	April 1, 1990 to September 30, 1990	15,874

Parliamentary Assistant's Salary (\$19,616)


D. Waters October 1, 1990 to March 31, 1991	4,904
G. Mammoliti October 1, 1990 to March 31, 1991	4,904
E. Fulton	4,904
J. Henderson April 1, 1990 to September 30, 1990	4,904

Summary of Expenditure

١,	0	to	М
v	v	ιυ	u

Salaries and Wages	36,076,540
Employee Benefits	7,100,708
Travelling Expenses	1,811,761
Other Payments	163,469,497

208,458,506 tatutory 51,365



MINISTRY OF TRANSPORTATION

Hon. Ed Philip, Minister Hon. William Wrye, Minister

DETAILS OF EXPENDITURE

Voted

Salaries and Wages (\$368,034,495)

Temporary Help Services (\$1,926,537):

CDI Temporary Services, 48,173; Creative Personnel, 60,881; DGS Personnel, 49,621; Georgian College, 53,161; Kelly Temporary Services, 158,282; Manpower Services Ltd., 76,428; North York Personnel, 116,485; Olsten of Kingston, 872,332; Accounts under \$42,000—491,174.

Employee Benefits (\$82,144,825)

Payments for: Canada Pension Plan, 5,849,621; Group Life Insurance, 734,811; Long Term Income Protection, 3,393,296; Employer Health Tax, 7,377,481; Supplementary Health and Hospital Plan, 3,570,084; Dental Plan, 2,841,747; Public Service Pension Fund, 24,257,496; Unfunded Liability—Public Service Pension Fund, 8,999,114; Unemployment Insurance, 9,190,403.

Other Benefits: Maternity Leave Allowances, 358,960; Attendance Gratuities, 2,927,114; Severance Pay, 2,234,333; Death Benefits, 86,925; Voluntary Exit Options, 5,940,286.

Workers' Compensation Board, 4,480,869.

Less: Recoveries from Other Ministries (\$97,715): Accounts under \$42,000—97,715.

Travelling Expenses (\$17,530,832)

- Hon. E. Philip, 2,854; Hon. W. Wrye, 4,741; P. Jacobsen, 18,790; W.J. Abbott, 11,972; R. Adams, 13,382; F.M. Adams, 11,660; V.S. Adams, 10,992; E.J. Aide, 12,132; A. Anifowose, 9,270; J.A. Annand, 12,044; M. Apostolakos, 8,126; J.J. Archer, 10,449; E.J. Armstrong, 11,003; R.D. Armstrong, 9,199; P.S. Askie, 9,210; R.R. Atkinson, 9,144; R.H. Avery, 17,422;
- M. Bailey, 15,650; J.C. Bales, 9,432; R.G. Barker, 8,519; D.G. Barnard, 10,507; P.E. Beaucage, 11,429; W.C. Beavis, 11,231; J.M. Beech, 14,327; C.D. Berry, 9,308; G.L. Berry, 10,585; H. Bertrand, 8,361; J.R. Billing, 10,932; N.H. Birch, 8,222; R.N. Black, 9,613; F.A. Blais, 10,729; W.J. Blommaert, 9,064; T.J. Bonaparte, 12,956; D.T. Bonnah, 8,471; M.S. Boomhour, 11,973; G.R. Boucher, 9,197; R.S. Boulanger, 11,744; P.J. Bound, 9,441; G.C. Brewster, 8,260; C.A. Brown, 20,690; R.C. Brown, 8,540; T.A. Brown, 11,730; P.J. Bryant, 11,393; G.A. Buck, 8,197; C.A. Budgell, 8,499; D.A. Budgeon, 16,991; E.M. Burch, 11,427; W.C. Busch, 8,924; D.R. Buttle, 10,291; R.M. Butzer, 8,015;
- D.W. Calder, 8,969; D.J. Caldwell, 10,842; W.C. Caldwell, 10,184; D.E. Cameron, 23,674; A.R. Campbell, 10,187; D.C. Campbell, 8,485; A.J. Caputo, 15,472; D.F. Card, 17,391; N.J. Card, 12,852; R.F. Carney, 17,339; B.N. Carruthers, 16,161; E.R. Case, 10,561; E.D. Cassidy, 8,871; W.G. Cassidy, 8,286; P.J. Cech, 8,094; I.R. Chadwick, 25,107; B.J. Chiasson, 8,824; D.W. Clark, 8,744; A. Clements, 9,880; F.C. Climo, 8,236; A.R. Clinton, 8,850; D.M. Clouthier, 11,897; R.I. Cohen, 10,426; O.M. Colavincenzo, 10,595; J.B. Connor, 9,506; G.A. Cook, 8,350; G.G. Cook, 16,407; W.R. Cooke, 11,557; B.P. Cote, 11,281; R.D. Couse, 19,323; R. Covello, 9,035; J.B. Covey, 12,176; M.W. Craig, 15,624; D.R. Crawford, 8,354; C.K. Cross, 9,041; H. Cyr, 11,643;
- M.J. D'Orsay, 8,387; J.E. Daigneault, 10,381; D.A. Daneff, 17,751; J.E. Dart, 8,444; B.R. Davidson, 11,479; J.A. Davidson, 8,013; K.R. Davidson, 13,147; D.W. Davis, 10,726; N.E. Denis, 9,979; R.D. Denison, 11,860; M.H. Desjardins, 11,694; J.J. Desrochers, 12,179; K.T. Devooght, 12,567; A.

Dewitt, 10,893; E.G. Dickson, 10,072; R.D. Dillabough, 8,253; K.A. Donay, 10,547; D.C. Drinkwalter, 10,785; J. Drope, 8,858; E.G. Druery, 21,413; C.E. Dube, 15,379; G.J. Dudgeon, 10,067; P. Dudka, 11,292; D.W. Duke, 19,080; D.W. Dunlop, 10,799; C.C. Durand, 9,549; D.C. Dykstra, 8,453;

- R.J. Edwards, 15,597; C.P. Ellis, 16,010; W.R. Emlyn, 13,085; M.C. English, 13,317; M.R. Ernesaks, 20,074; D. Evans, 8,458; D.K. Evans, 9,724; M.A. Evans, 8,153;
- G. Favron, 8,124; J.H. Fawcett, 16,144; R.W. Faykes, 22,441; A.J. Fediw, 10,650; R.S. Fekete, 12,454;
 R.J. Ferguson, 9,416; T.A. Ferguson, 16,980; R.M. Finner, 8,962; D.P. Flegel, 28,996; G.J. Fletcher, 8,923; R.B. Forrest, 14,003; J.E. Freeman, 12,934; J.M. Freeman, 12,584; R.M. Fulton, 17,360; S.P. Furrow, 13,146;
- W.R. Gadd, 18,897; P. Gagne, 9,412; J.P. Gagnon, 11,658; D.I. Galloway, 8,124; I.F. Galloway, 16,597; S.H. Galloway, 8,486; P.M. Gartshore, 12,097; D.M. Gauthier, 11,601; G. Gera, 20,936; A.E. Gerow, 9,319; M. Gibbens, 8,954; G.A. Gibson, 13,718; R.A. Gibson, 12,033; D.J. Gillis, 8,275; P.C. Ginn, 8,643; A.J. Golding, 13,218; L.C. Golding, 11,483; G.R. Gombola, 13,774; T. Goudreau, 8,235; J.E. Graham, 16,074; P.E. Graham, 8,313; A.R. Grant, 8,524; D.E. Green, 13,844; D.V. Green, 9,497; G.E. Greene, 9,246; M.P. Greenwood, 21,311; W.H. Greer, 12,152; H.L. Gregor, 11,120; K. Groskopf, 10,843;
- J.P. Hacquoil, 12,583; R.E. Hammond, 9,907; D.P. Hanley, 9,235; P.N. Harasemchuk, 18,438; M.D. Harmelink, 17,962; D.E. Harrington, 17,439; J.B. Hawkins, 9,231; J.E. Heffernan, 9,055; P.R. Henry, 8,651; Y.D. Henry, 12,043; D.W. Hertz, 8,932; G. Heti, 11,589; E.M. Hickey, 11,465; L.D. Hodgkinson, 13,636; E.G. Hogg, 17,995; R.E. Hood, 8,407; T.D. Hoover, 8,867; J.W. Hope, 12,144; G.S. Howden, 11,277; R.W. Howe, 9,197; R.T. Hue, 9,701; D. Hughson, 8,630; R.A. Hurley, 8,878; P.A. Hutton, 8,196; B.C. Hyatt, 11,034; P.L. Hyde, 23,184;
- H.D. Ingram, 11,764; J. Iwachewski, 12,537;
- L.A. Jackson, 12,439; J.R. Jagger, 9,886; J.M. Jamieson, 9,864; A.T. Jardine, 14,272; D.A. Jarvis, 9,804; G.W. Jarvis, 8,013; R.W. Jelly, 9,044; J.E. Johansson, 13,767; G. Johnston, 12,961; J.D. Johnston, 35,342; R.D. Johnston, 11,721; K.F. Jonasson, 18,827; T.H. Julian, 8,032;
- W.H. Kaniecki, 8,031; B.H. Karel, 11,364; D.L. Kay, 8,297; T.J. Kazmierowski, 15,956; E.W. Keen, 11,139; M. Kelch, 17,302; R.C. Kellar, 12,321; A.G. Kelly, 10,299; M.J. Kelly, 8,800; M.L. Kelly, 13,141; G.J. Kennepohl, 11,574; D.K. Kerr, 15,727; M.A. Khan, 15,963; A.E. Kibedi, 12,131; C.G. Kidd, 11,428; A.L. Killian, 12,928; T.C. Kim, 9,636; R.B. King, 14,123; R.D. King, 8,132; P.A. Kitching, 21,668; R.Z. Klodnicki, 9,520; W.M. Kmet, 9,021; B.G. Knight, 12,158; T.A. Konkin, 9,368; D. Koolhaas, 10,778; R.E. Krieg, 8,987; R.J. Krisciunas, 16,059; V. Kyllonen, 9,749;
- D.D. Lambe, 10,717; R.O. Laukkanen, 8,058; R. Lauricella, 8,949; R.M. Lauzon, 18,344; P.Y. Lecoarer, 8,251; R.C. Lemax, 11,619; T. Lemieux, 8,775; D. Levanto, 9,489; D.C. Levere, 13,898; J.R. Levesque, 9,124; D.L. Locke, 11,190; H.R. Lodwick, 8,111; D.A. Lott, 11,183; C.E. Louiseize, 11,895; G. Low, 16,510; V.T. Lucas, 8,900; G. Luyt, 17,640; D.F. Lynch, 10,341;
- M.K. MacCuaig, 12,441; D.I. MacDonald, 10,643; J.B. MacMaster, 8,808; M.J. MacMaster, 10,054; E.R. Madill, 10,164; A.J. Mainland, 11,447; M.M. Majesky, 10,259; S. Maki, 14,857; G.C. Malcolm, 8,685; M.R. Maltais, 12,785; Y.R. Maltais, 8,989; M.J. Mann, 22,955; D.G. Manning, 13,807; R.J. Mantha, 13,176; J.N. Massey, 10,816; N.H. Mathon, 19,743; D.G. Matte, 11,482; M.F. Matthews, 17,518; W.J. Matyczuk, 10,316; D.J. Mcash, 8,861; E.J. McCabe, 8,115; J.C. McCammon, 12,870; W.J. McCoppen, 9,033; G.G. McCutcheon, 8,223; M.H. McKay, 18,159; M.M. McKinlay, 10,525; S.J. McMullen, 13,789; J.D. McPherson, 8,062; W.F. McQuaker, 12,939; B.J. McQuoid, 10,509; I.A. McRae, 9,158; W.H. McShane, 8,972; N.E. Mealing, 13,990; E.P. Merkley, 20,339; W.W. Mersereau, 22,602; M. Michon, 8,999; W.L. Miller, 9,721; T.H. Mills, 12,594; D.J. Miln, 9,659; E.S. Moon, 25,000; H. Morel, 15,628; B.D. Morris, 9,277; M.M. Mulvihill, 21,732; J.M. Munro, 12,933; D. Murphy, 15,126; A.D. Murphy, 9,393; M.M. Muscat, 15,123;

- R.F. Nation, 8,622; I.G. Neil, 18,764; M.J. Neilson, 8,092; I.M. Nethercot, 25,555; G.E. Norman, 13,323; T. Nuttall, 20,695;
- H.W. O'Brien, 15,122; L.M. O'Malley, 8,324; M.A. O'Malley, 11,726; P. O'Shaughnessy, 9,082; P.G. O'Shaughnessy, 16,915; R.B. Oddson, 9,326; R.W. Oddson, 9,273; B.L. Oden, 9,621; D.W. Odrowski, 8,349; I.V. Oliver, 8,652; W. Oostenbrug, 10,502; P.M. Otway, 9,523;
- G.J. Paquette, 12,274; D. Parise, 9,551; K.R. Pask, 8,417; W.A. Patterson, 8,343; D.C. Pearson, 10,112; D.E. Peebles, 8,081; J.K. Petrak, 11,874; P.S. Pidluzny, 12,217; P.J. Piwniuk, 9,141; M.D. Plant, 15,913; T.H. Pocock, 22,873; B.A. Porter, 13,734; A. Prakash, 8,343; A.G. Price, 9,276; C.E. Pritchard, 9,454; R.E. Proctor, 8,761; R. Puccini, 11,888; B. Puhalski, 9,320; T.L. Pullen, 9,763; P.E. Pyne, 12,812;
- J.D. Quinn, 10,420;
- S.C.J. Radbone, 15,843; W.F. Raney, 8,644; C.M. Raymond, 13,365; K.J. Raynor, 13,435; J.S. Rea, 12,208; F.L. Reynolds, 19,819; E.S. Rhodes, 8,039; M.M. Rhodes, 9,824; L.P.J. Richard, 12,214; D.W. Richards, 12,450; W.G. Richardson, 16,395; G. Ridley, 10,252; P.S. Ridsdill, 16,132; D.J. Robbins, 11,633; W.J. Robertson, 8,252; C.A. Rogers, 11,200; J.A. Rogerson, 8,776; A.A. Roldan, 9,151; C.L. Romppai, 18,340; J.P. Ross, 13,186; M.A. Roy, 8,367; K.R. Russell, 8,489;
- P.E. Salerno, 9,230; P.R. Sararas, 9,646; R.J. Sararas, 8,488; D.R. Savage, 8,303; D.L. Schram, 11,399; D.H. Schutte, 18,199; F.A. Seabrook, 8,145; L.M. Sebastien, 14,278; B.W. Sedgwick, 17,874; T.W. Sefton, 18,427; B.D. Sharpe, 8,731; D.W. Shaver, 8,668; C. Shaw, 8,647; M.J. Sheedy, 11,864; H.A. Sheppard, 11,152; B.E. Smith, 14,498; J.D. Smith, 19,221; P. Smith, 9,191; R.R. Smith, 11,179; A.J. Sparks, 9,458; B.J. Speedie, 8,242; J.E. Sprenkle, 18,845; J.D. Steele, 11,257; M.B. Steele, 11,807; W.R. Stephenson, 16,248; D.H. Stinson, 8,427; D.B. Stone, 8,319; R.S. Sutch, 12,669; S.C. Swaren, 19,051; S.O. Sweezey, 11,547; S.V. Sweezey, 12,075;
- D.E. Tasker, 8,513; L. Tay, 18,146; J.E. Taylor, 9,464; J.F. Taylor, 8,470; R. Taylor, 13,654; R.B. Taylor, 8,246; D.C. Teddy, 11,434; G.F. Telford, 10,358; C.F. Thibeault, 11,188; B.E. Tholberg, 8,069; A.R. Thompson, 8,198; M.C. Thompson, 12,326; R.D. Tolton, 8,131; K.H. Tosberg, 21,288; C.L. Tracey, 10,774; W.E. Triskle, 10,567; G.L. Trudel, 29,286; J.C. Trudel, 11,575; A.C. Truman, 10,653; T. Tuinstra, 13,966;
- M.G. Valade, 9,396; R. Van Veen, 9,453; M.J. Vanderaa, 8,983; J.R. Vanderlip, 16,889; A.P. Vandervalk, 12,709; W.C. Vanness, 8,151; A.H. Vaughan, 8,720; E.M. Viikeri, 14,849; H.C. Villneff, 9,358; A. Virani, 8,576; F.M. Vock, 12,499; D.C. Vye, 9,528;
- D.E. Wales, 11,569; R.E. Walker, 8,346; H. Wanecki, 11,943; G.E. Ward, 8,807; J.F. Wark, 9,208; P.A. Waterman, 8,687; C.G. Watson, 10,076; R.K. Weafer, 12,052; D.R. Whitesell, 8,042; W.T. Wickett, 8,612; R.J. Willett, 10,921; R.C. Wink, 17,610; W.D. Winkworth, 12,080; M.E. Wolkowicz, 12,444; P.C. Woodruff, 10,917; J.H. Wyborn, 9,487;
- J.D. Young, 9,972; J.W. Young, 9,156;
- N.J. Zebruck, 9,285; E.V. Zelinski, 8,877;

Accounts under \$8,000—12,264,145.

Other Payments (\$2,526,606,274)

Material, Supplies, etc. (\$350,719,736):

A.M. International, 44,548; A-One Filter and Supply, 69,311; Abitibi-Price Inc., 105,851; Abrams Towing and Storage, 164,279; Abso Blue Prints Ltd., 124,783; ABT Associates of Canada, 103,218; Ace Asphalt and Maintenance Ltd., 838,559; Ace Auto Leasing Ltd., 48,972; Acklands Ltd., 222,802; Acme Signs Inc., 160,820; Acres International, 132,031; Acrow

(Canada) Ltd., 704,189; AHS/Canlab, 66,149; Ainley and Associates Ltd., 98,860; Ainley Graham and Associates Ltd., 476.372; Air Creebec Inc., 93.029; Aitken Motors Ltd., 46.944; Akzo Salt Ltd., 5,550,416; Albion Seed, 49,195; Algoma Central Railway, 64,780; Allseating Corp., 106,335; Almag Aluminum Ltd., 101,683; Alpine Graphic Productions Ltd., 55,987; Altec Industries Ltd., 110,535; Altruck Transportation Services, 173,903; Ambassador Motor Hotel, 47,732; American Standard, 128,000; Amulus Communications, 56,415; Anachemia Solvents Ltd., 85,503; Anchor Textiles, 137,716; And-Son Contracting and Gravel Enterprises Inc., 173,274; Andersen Consulting Arthur Andersen and Co., 112,727; J.R. Anderson, 179,562; Anderson Advertising, 287,507; R.V. Anderson Associates Ltd., 488,470; B.F. Andrews Motors Ltd., 174,650; Anixter Canada Inc., 46,742; Antares Electronics Inc., 202,752; Apple Canada Inc., 202,404; Apple Fence Inc., 343,811; Archer Truck Services Ltd., 68,733; Arctic Northern Transportation, 272,423; Arkon Inc., 52,202; Armtec Inc., 112,976; Nelson Arnold Construction, 200,675; Arrowhead Motors Inc., 63,012; Township of Ashfield, 161,990; Ashton-Potter Ltd., 54,904; Ashwarren International Inc., 2,059,161; Asphalt Engineering, 65,346; Asplundh Utility Services Ltd., 160,203; Atkinson's Service Garage (Dorion) Ltd., 129,601; Atlantic Industries Canada Ltd., 179,805; Atwood Shaw Labine in Trust, 195,938; Aurora Steel Services Ltd., 65,690; Auto-Trol Technology Canada Ltd., 1,088,129; Avebury Research and Consulting Ltd., 70,050; AVIS, 72,978;

- B. and M. Utility Contractors, 234,875; B. and R. Construction, 61,091; Baka Communications Inc.. 84,235; Bangs Brothers Ltd., 44,725; Bansley Investments, 132,700; Barber-Ellis Fine Papers, 130,788; H. Barker, 62,359; Ray Barker, 89,120; J.D. Barnes Ltd., 205,629; M.A. Barr Service Station Maintenance Ltd., 210,906; D. Barry, 44,827; Barton Auto Parts Ltd., 45,558; Barwick Service, 85,051; Bay City Contractors, 55,261; K.J. Beamish Construction Co. Ltd., 530,048; Bearskin Lake Air Service Ltd., 43,749; Beauparlant Trucking Ltd., 90,105; Beaver Foods Ltd., 67,850; Beaver Well Drilling (1983) Ltd., 93,038; Barry Beckett Trucking, 57,073; G. Beger, 65,891; Behavioural Team, 85,850; Belanger Construction (1981) Inc., 49,190; Bell and Howell Ltd., 263,890; Bell Canada, 3,541,017; Bell Cellular, 55,593; Bell Technical Services, 126,474; Claude Bellaire, 58,145; John Bennett, 191,628; Bennett and Norgrove Ltd., 154,064; Bennett Paving and Materials Ltd., 46,293; Berdan Paving Ltd., 51,376; Berthiaume Fuels, 143,710; Bertrand and Frere Construction Co. Ltd., 45,353; E. Bertrand Trucking Ltd., 44,672; Best Weigh Scale Sales and Service Ltd., 53,082; Bestway Truck Centre, 122,783; Big Trout Lake Band, 234,896; Bill's Load and Go, 59,971; Biloski Contractors Ltd., 69,374; Ken Bissonette, 46,968; Bitumar Inc., 254,771; Blacktop Enterprises Ltd., 113,164; Blackwood Hodge Equipment Ltd., 392,276; R. Blain Trucking Ltd., 48,357; E. and W. Blane Trucking, 74,218; Earl N. Blane Trucking, 65,226; Roger Boadway Enterprises Ltd., 142,792; Bob's Welding, 58,874; M. and G. Bois Ltd., 66,718; Bolton Steel Tube Co. Ltd., 118,112; S.D. Boomhower, 42,439; David Boothby, 47,209; Bot Construction Canada Ltd., 133,542; Bouffard Contracting Ltd., 49,475; Lloyd Boyce Paving, 54,643; Boyes Explosives Ltd., 46,212; W.D. Bradford, 45,536; Bradwick Paving Ltd., 539,297; Bramview Ford Sales Ltd., 48,260; City of Brantford, 75,469; A.J. Braun Manufacturing Ltd., 215,213; Bravo Cement Contracting Inc., 127,500; Bresnahan Contracting, 63,062; Jack Brezinski, 119,021; Bright Sand and Gravel Ltd., 62,948; Brink's Canada Ltd., 67,977; Brockville Truck Centre, 70,009; Brome Stampings and Alloys Co., 42,775; H.J. Brooks Contracting Ltd., 651,682; Brooks Transport, 58,618; Brousseau Contracting Ltd., 284,105; Don Brown Trucking, 95,396; Dennis M. Brown, 89,914; H.E. Brown Supply Co. Ltd., 135,807; Sid Bruinsma Excavating, 60,415; Bruman Leasing Ltd., 93,187; Bruno's Contracting Ltd., 343,070; Buchanan Forest Products Ltd., 88,613; Bucyrus Blades of Canada, 136,878; Bulk-Store Structures Ltd., 304,114; H.F. Burger and Sons Haulage, 52,179; J. Burkholder, 49,961; Buset Eryou Firman In Trust, 45,000; David Bushell, 64,704; E.L.K. Bushell Construction, 153,966; Businessland, 54,435;
- C. and D. Systems, 117,325; C.B. Non-Destructive Testing Ltd., 105,296; C.M. Inc., 52,875; Calcomp Canada Inc., 62,721; Bill R. Calderwood, 52,682; N. Calderwood, 82,395; Caledon Fence Ltd., 67,489; City of Cambridge, 92,440; William Campbell Construction, 58,323; C.R.L. Campbell Bros. Construction Ltd., 78,927; Campbell Ford Sales Ltd., 76,082; Campbell Paving, 54,128; Camroy Construction Ltd., 117,856; Canada Consulting Cresap, 140,475; Canada Culvert and Metal Products Ltd., 187,733; Canada Post Corporation, 1,871,819;

Canadian Construction Controls Ltd., 112,999; Canadian Council of Motor Transport Administrators, 106,009; Canadian Institute of Guided Ground Transport, 102,994; Canadian Metal Rolling Mills, 199,189; Canadian National Railways, 869,977; Canadian Pacific Express and Transport, 164,766; Canadian Pacific Ltd., 411,988; Canadian Printco Ltd., 112,641; Canadian Salt Co. Ltd., 9,811,711; Canadian Scale Co. Ltd., 82,633; Canadian Ship Building and Engineering, 650,500; Canadian Tire Acceptance Ltd., 55,607; Canadian Tire Assoc., 116,995; Cansult Engineering Ltd., 317,203; Capital Equipment Inc., 165,541; Capital Paving Inc., 402,162; Capital Water Supply Ltd., 50,315; Cardon Communications Inc., 110,103; Carleton University, 101,671; Carlson Sports Ltd., 141,395; Robert Case Construction, 67,284; Case Power and Equipment, 415,539; Cashway Building Centres, 121,060; Don Casselman and Son Ltd., 188,310; Castrol Canada Inc., 241,796; Caswell Concrete Products. 121,729; Cat Lake Band, 52,989; Cayuga Materials and Construction Co. Ltd., 65,144; Central Welding and Iron Works, 76,421; D. Chabot, 88,845; Chamney Equipment Rental, 87,411; Champion Road Machinery Ltd., 949,335; Gordon Chapman, 141,943; Chartwell I.R.M. Inc., 62,669; Cherney Communications, 55,459; Chevron Chemical Ltd., 317,415; Frank Chisholm, 57,850; Clark Dorland and Miller Ltd., 126,833; Clemmer Industries Ltd., 136,986; Cliftondale Construction Co. Ltd., 106,133; Clintar Groundskeeping Services, 169,920; Cloutier Builders and Supplies Ltd., 45,514; Cloutier and Heir Trucking, 93,212; Co-Op Towing Ltd., 74,779; Cochrane-Dunlop Industrial Products, 85,871; Cole Business Furniture, 56,572; Hugh Cole Construction, 106,977; Cole Sherman, 2,249,869; Leon Collins Trucking Ltd., 86,571; Commercial Spring and Tool Co. Ltd., 52,626; Community Well Drilling, 299,148; Compugen Systems Ltd., 2,199,576; Computer Aid Accessories, 186,497; Computer Assist R. Swanson Assoc. Inc., 106,685; Computerland, 179,589; Condie Pontiac Buick Ltd., 108,778; Conestoga-Rovers and Assoc. Ltd. Consulting Engineers, 133,471; Connon Nurseries Ltd., 53,765; Connor's Eastown Chev Olds, 62,213; Construction Control Group 738139 Ontario Ltd., 206,961; Consumers Gas System, 53,594; Allan G. Cook Ltd., 53,414; R.C. Cook, 54,311; Wade D. Cook Associates Ltd., 56,190; Coopers and Lybrand Consulting Group, 241,923; Coote Jackson and Hiley Ltd., 117,773; Corbett and Young Inc., 58,494; Lou Cordeiro Construction, 51,409; Core Rentals Ltd., 48,359; Cornwall Gravel Co. Ltd., 321,244; Corrweb Litho Inc., 86,836; Corush Sunderland Wright Ltd., 124,249; Court Galvanizing Ltd., 85,354; B. Cox, 77,896; Jeff Cox, 71,445; P.T. Cox, 107,818; Cox Construction Ltd., 224,668; R.L. Crain Inc., 58,414; Crain-Drummond Inc., 60,334; Crains Construction Ltd., 62,345; Crea-Mac Contracting (1980) Ltd., 44,971; W.M. Creed, 135,755; Cresswell Inc., 132,595; Crosstown Oldsmobile Chevrolet Ltd., 47,464; Crowntek Business Centres Inc., 2,663,618; Culligan Water Conditioning, 62,611; Cumming Cockburn Ltd., 298,168; Cummings Ontario Inc., 203,674; Ken Cunnington Haulage, 48,775; Currie Truck Centre, 171,484; Curtis Products Inc., 53,573;

D. and D. Contracting, 85,320; D.F.M. Enterprises Inc., 246,351; D. and S. Signs and Installations (1988) Inc., 80,232; Dale and Co. Ltd. Insurance, 3,340,905; W.B. Dalton and Sons, 52,153; Dansk Marine Electronics Ltd., 45,173; Data Business Forms, 106,796; Datapoint Canada Inc., 170,474; Dave's Trucking and Contractors, 133,748; Tom Dawson and Son, 65,060; William Day Construction Ltd., 102,594; Degagne Bros. Ltd., 90,763; Del Equipment Ltd., 71,297; Delcan Corp., 3,717,607; Bill Deley, 85,975; Delmar Contracting, 79,126; Ivan Denning and Sons, 169,357; Dennis Consultants, 310,158; Derouard Motor Products Ltd., 42,285; Dibblee Construction Ltd., 341,953; Dickey-John Canada, 91,707; Digital Equipment of Canada, 362,792; M.M. Dillon Ltd., 3,509,794; Dingwall Ford Sales, 44,154; Marcel Dion, 62,396; Display Signs, 46,012; Dominion Automotive Industries Inc., 94,284; Dominion Soil Investigation Ltd., 572,948; Domtar Chemicals Group, 2,132,302; Domtar Fine Papers, 176,910; Domtrec Ltd., 62,749; Dave Donaldson Sr., 44,355; Donegan's Haulage Ltd., 53,127; C. Doney Construction, 212,249; Harvey Dool, 57,887; H.R. Doornekamp Construction Ltd., 62,966; Doug's Auto Repair, 48,772; Doughty Aggregates, 353,939; Douglas Lincoln Mercury Sales Ltd., 719,210; Dow Chemical Canada Inc., 221,062; DRC Consultants Inc., 68,082; Robert Dudman Trucking Ltd., 132,805; Dudman Construction (1980) Ltd., 84,133; G.C. Duke Equipment, 118,968; Dupont Canada Inc., 269,180; Lucien Dupuis Contracting, 79,105; Dynapatch Co. Ltd., 374,245;

Don Eadie Construction Ltd., 68,584; Eastern Engineering Group, 92,676; Easton and York Enterprises Inc., 60,592; Econolite Canada Inc., 67,514; Ed's Landscaping (Kenora) Ltd., 88,422; E.B. Eddy Forest Products Ltd., 131,565; Edwards Ford Sales (Kingston) Ltd., 453,822; Electronic Integrated Systems Inc., 115,875; City of Elliot Lake, 46,280; D.F. Elliott Consulting Engineers Ltd., 276,650; Elpeco Fabricators Ltd., 47,490; Emergi-Lite Landmark, 389,435; John Emery Geotechnical Engineering, 83,453; R.D. Emlyn Construction, 48,765; Engel and Townsend, 74,769; Equipment Sales and Service (1968) Ltd., 258,123; Ericsson G.E. Mobile Communications Canada Inc., 85,500; Ernst and Young Case Technologies, 314,719; Ernst and Young Consultants, 56,766; Ernst and Young Inc., 103,338; Esso Petroleum Canada, 1,528,806; Ethier Sand and Gravel Ltd., 153,826; Etobicoke City Water Revenue, 183,969; Evans Contracting Ltd., 109,563; Eyretechnics Ltd., 99,979;

Facca Construction, 95,514; Fahramet Steel Castings, 50,348; Gary Falconer Transport Ltd., 63,197; Farris Vaughan Wills and Murphy, 460,762; Faulkner Well Drilling, 50,326; Federal Technical Surveys Inc., 126,754; Federated Co-operatives Inc., 48,613; Fenco Engineers Inc., 3,310,099; Fibramulch, 50,519; Fidale Farms Ltd., 79,000; Fidelity Service Station Maintenance Ltd., 50,596; Gerald Finlay Construction Ltd., 47,899; J.F. Fitzpatrick Industries Inc., 109,231; Five Wheels Auto and Truck Service, 49,259; Neil Flegg Cartage, 114,015; Fletcher Challenge Canada Ltd., 147,536; Fletcher's Welding, 49,317; Flex-O-Lite Ltd., 892,793; Fort Ignition Ltd., 48,090; Fortran Traffic Systems Ltd., 160,043; Roy Foss Motors Ltd., 69,250; N. and R. Fournier Trucking Inc., 75,378; Fowler Construction Co. Ltd., 706,741; Franklin Prouse Motors Ltd., 185,490; E. Franzese, 54,597; S. Franzese Trucking Ltd., 521,995; Fraser Trucking, 64,664; Fred's Trucking, 79,200; Freightliner Truck, 46,094; Frink Canada, 346,733; Louis Fulop, 76,781; B.R. Fulton Construction Ltd., 57,833; Future Tron Ltd., 88,856;

Gallant Architect Inc., 109,979; Gamble Bus and Construction Co. Ltd., 358,779; Gamsby and Mannerow Ltd., 242,206; Garritano Bros. Ltd., 67,275; Gartner Lee Associates Ltd., 52,887; Gateway Pumps Ltd., 61,479; Gateway Well Drilling Co. Ltd., 130,401; Ken Gaudette, 140,934; Dale Gemmill, 58,577; General Chemical Canada Ltd., 1,135,678; General Tire Canada Inc., 58,383; Geo Canada, 331,585; Geocon Inc., 74,623; Georgian College of Applied Arts and Technology, 83,268; Gerrie Electric Wholesale Ltd., 93,603; Gesmec Inc. Consulting Engineers, 79,667; Giffels Associates Ltd., 2,074,404; Gilbertson Enterprises, 279,022; Glenayre Communications Inc., 51,351; Global Upholstery Co. Ltd., 222,516; Globe Tek Systems Ltd., 92,551; City of Gloucester, 84,326; Go Transit, 197,872; Goderich Plymouth Chrysler Ltd., 127,268; Omer Godmaire Exc. Ltd., 49,728; Golden Bay Sportswear Ltd., 86,747; Golder Associates Ltd., 690,207; Goodfellow Inc., 68,109; Goodyear Canada Inc., 677,606; Gormley Aggregates Ltd., 110,656; W.J. Graham, 45,899; Grand and Toy Ltd., 107,153; Roy Grandy, 43,349; Grant Development Corp., 114,483; Graydex Ottawa Inc., 51,103; Great Lakes Marine Contracting Ltd., 63,963; W.P. Green and Sons Ltd., 110,134; Greer Galloway and Associates Ltd., 1,003,038; Greer Galloway Group Inc., 347,214; Gregg and Edens Ltd., 197,730; G.W. Grexton, 73,710; R.T. Grills Construction Ltd., 57,502; Guild Electric Ltd., 115,719; Guillevin International Inc., 180,429; Gunter Contracting, 52,668;

Hacquoil Construction Ltd., 205,297; Halo of Canada, 79,310; Hamilton Street Railway Co., 120,715; Hamilton Video and Sound Ltd., 215,264; F.C. Hammond Well Drilling Ltd., 80,004; Hangar 13 Advertising and Design, 118,595; L. Hansen, 56,835; Paul Hansen Construction Ltd., 92,007; Hard Rock Paving Co. Ltd., 79,517; Hardware Unlimited, 70,758; R.S. Hardy Road Builders (Eastern) Ltd., 265,318; Harnden and King Construction (Ontario) Ltd., 819,718; John R. Harrison Haulage, 63,045; G. Hart and Sons Well Drilling Ltd., 271,201; J. Hartviksen, 75,745; Harvest Business Centres, 65,341; Hatch Associates Ltd., 135,698; Haughton Graphics Ltd., 375,830; Willard Hayes, 44,759; E.D. Hazelwood, 56,614; Bob Hendrickson Construction, 91,455; James F. Hicklin, 65,290; Highland Ford Sales Ltd., 470,736; Highway Products International Inc., 198,400; George O. Hill, 86,948; Hillsdale Haulage Ltd., 56,740; Rodney Hogan, 49,487; Holophane Canada Inc., 378,076; Holt Culvert and Metal Products Ltd., 53,156; Robert and Linda Honey, 45,428; Hortis Diesel Co. Ltd., 69,961; Hoskin Scientific Ltd., 115,232; C.D. Howe Central Ltd., 151,651; I.L. Hughes, 51,553;

Humber College of Applied Arts and Techology, 147,955; Huron Construction Co. Ltd., 412,491; Husky Oil Marketing Co., 903,901; Hutchinson Farm Supply Ltd., 127,077; Hutchinson Smiley Ltd., 225,048; Allan H. Hutchison Contracting Ltd., 66,701;

- I.P. and Associates Ltd., 71,460; IBI Group, 1,745,906; IBIS Products Ltd., 2,619,590; IBM Canada Ltd., 6,704,984; IDEA Courier Inc., 203,495; IKO Industries Ltd., 613,953; Imagis Inc., 108,858; Impact Business Forms, 140,815; Industrial Diesel Products Inc., 88,451; Inglis and Downey Architects Inc., 46,628; Inmac Inc., 60,282; Innova Envelope, 138,497; Innovative Building Products, 65,296; Inter-City Papers Ltd., 211,103; Intera Kenting, 64,136; Intercity Ford Sales Ltd., 658,635; Intergraph Canada Ltd., 98,992; International Exteriors Ontario Ltd., 50,540; International Road Dynamics Inc., 100,112; Interprovincial Insulation Inc., 42,848;
- J.B. and D. Co. Ltd., 63,814; J. and S. Construction, 125,720; Jackal Trades Inc., 207,722; G. Jacksic, 72,920; A.J. Jackson, 51,504; Jacques Whitford Ltd., 211,677; Jagger Hims Ltd., 79,239; Charles Jean, 102,786; Joe Johnson Equipment Inc., 70,289; F.E. Johnston Drilling Co. Ltd., 48,166; O. Jones, 92,183; Albert Jouliet, 60,082; M.L. Judson, 184,247; T.D. Judson, 72,065; T.W. Judson and Son Ltd., 284,535; Juno Systems Inc., 43,886;
- KAM Aggregates Ltd., 43,666; KAM Motors Ltd., 67,314; Kantola Motors Ltd., 131,224; Kap Petroleum Nor-Lite Signs, 55,122; E. Karockai, 49,873; Keeler Sales and Service (Kingston) Ltd., 44,216; Keiths Plumbing and Heating Inc., 323,534; Kelner Airways Ltd., 537,795; Kember Fence, 66,461; Kenabeek Contractor Ltd., 91,820; Kenworth of Thunder Bay, 45,972; R. Keown Haulage, 72,361; J.A.C. Kernohan Construction Ltd., 46,779; Kimball Systems, 1,247,724; E.C. King Contracting, 84,664; E.G. King Construction Ltd., 50,938; Kingslea Developments Ltd., 73,743; Kingston Kenworth, 51,839; Koch Materials Co., 251,724; Kodak Canada Inc., 649,343; L. Komulainen, 55,369; Kostuch Engineering Ltd., 289,057; Kresin Engineering and Planning Ltd., 346,524; Kupper Contracting Ltd., 183,077;
- J. Labelle Contracting Ltd., 106.836; M.J. Labelle Co. Ltd., 349,134; G. Labrash, 55,245; H.J. Labrash, 78,432; K.T. Lacarte Construction Ltd., 428,920; Laemers Trucking Ltd., 50,435; M. Lafond, 43,372; Lafrentz Road Services Ltd., 143,227; Laidlaw Waste Systems Ltd., 93,695; Lake Superior Surveying Services, 73,262; Lakehead Burner Service, 63,280; Lakehead Truck Services Ltd., 287,342; Lakeway Truck Centre Ltd., 192,914; Paul Lamb, 43,974; Lancaster Business Forms Canada Ltd., 101,676; Dalma Landry, 90,426; R. Landry, 80,651; Landseaair Airport Project, 108,145; James Lathem, 100,691; Martin A. Lautoaja Construction Ltd., 157,221; Lavallee Michael, 55,473; D.S. Lea Associates Ltd., 742,624; Leach Bros. Trucking, 43,495; E.D. Learn Ford Sales Ltd., 170,322; Lecol Co. Ltd., 322,193; Leica Canada Inc., 59,819; Lely Agricultural Implements, 113,477; George Leng Chrysler Plymouth, 66,240; Lennox Snow Fence Co. Ltd., 53,477; Leroux and Frères Engineering Ltd., 94,868; Lerov Construction, 201,590; Letco Ltd., 44,591; Leuschners Landscaping and Spraying, 118,639; Darcy Leveille, 74,112; David Leveille, 64,423; B.A. Lindgren Electric Ltd., 54,621; L. Linklater, 52,493; Don Lipsit Trucking, 108,234; London Machinery Inc., 1,557,813; London Soil Test Ltd., 51,951; Armindo and Janet Lopes, 46,671; R.J. Lougheed Trucking Ltd., 102,949; Lovas and Patterson Inc., 53,977; Lynx Petrochemical Services Ltd., 57,739;
- M. and J. Ditching Ltd., 129,626; M. and L. Testing Equipment Co. Ltd., 90,649; M. and P. Trucking 726075 Ontario Ltd., 54,819; M. and W. Road Services Ltd., 50,573; Macbro Drilling and Blasting Ltd., 75,114; Monty MacIntyre, 156,485; Gary Mackie, 125,637; MacKlaim Construction Ltd., 81,050; MacPherson Chev Olds Cadillac Ltd., 95,438; Magnetawan Crushing Ltd., 78,072; Main Fencing Ltd., 106,939; Maple Structures Ltd., 97,525; Township of Mara, 262,662; Marathon Drilling Company Ltd., 111,564; Marathon Equipment Ltd., 81,113; Marcom Computer Services Ltd., 141,600; Mark Manley Welding, 70,524; Marmac Ltd., 64,116; Marshall Macklin Monaghan Ltd., 1,722,394; Merle D. Martin, 46,500; B. Maskell Ltd., 69,793; R. Maslach Communications Ltd., 87,239; Master Soil Investigations Ltd., 137,221; L.W. Matthews Equipment Ltd., 120,157; Maurice Souriol, 77,444; Maxim Visual Aids Ltd., 64,802; McAsphalt Industries Ltd., 7,516,967; McCleave International, 1,165,598; McClymont and Rak Engineers Inc., 155,066; McColl-Frontenac Inc., 367,867; D.J. McConville, 49,674;

McCormick Rankin and Associates Ltd., 5,208,884; McCutcheon Business Forms Ltd., 72,278; W. McKee, 81,300; McKendry Quarries Ltd., 60,325; McKerlie-Millen (Ontario) Inc., 55,703; McLaren Brothers Construction Ltd., 48,979; McLaren Morris and Todd Lithographers Ltd., 161,900; McLean Paving KI Ltd., 42,264; McMaster University, 75,004; L. McMillen, 64,778; McNeeley Engineering and Structures Ltd., 562,933; Harold McQuaker. 42.473: Media Buying Services Ltd., 924,975; G.B. Meiler Excavating Ltd., 127,046; Memorex Telex Inc., 43,889; Merlex Engineering, 144,543; Merol Constructors, 45,974; Metalwelding Supply Co. Ltd., 43,077; C. Methe, 66,577; Meti Telecommunications Installations Inc., 47,885; Metro Plymouth Chrysler Ltd., 92,655; Municipality of Metropolitan Toronto, 245,358; Michelin, 96.075; Micro Decisionware, 45,250; Microage Computer Stores, 200,167; Microfilm Equipment Services Ltd., 43,561; Mid North Motors, 42,412; MIE Marine Ltd., 47,321; Harry Miller Construction Ltd., 233,063; Miller Paving Ltd., 1,015,048; Millers Garage (Owen Sound) Ltd., 53.323: Milner Graphics, 45,481; Ministries: Attorney General, 942,809; Correctional Services, 1,757,679; Energy, 135,145; Environment, 135,887; Government Services, 22,360,308; Management Board of Cabinet, 511,593; Municipal Affairs, 60,152; Natural Resources, 132,230; Transportation, 122,709; Mitchell Pound and Braddock Ltd., 689,105; Mohawk Data Science Canada Ltd., 2,375,710; Moore Business Form, 86,016; Frank Moore Roofing, 49,665; Moose Band, 114,422; Mopal Construction Ltd., 91,337; Mac Morris, 46,716: Morrison Construction Co., 67,404; Morrison Hershfield Ltd., 2,524,553; R. Morrow, 73,585; Morsettes Welding, 81,368; Motorola Ltd., 247,517; Mrazco Metalworks Inc., 115,339; Mulder Construction, 213,968; Michael Mulrooney, 81,735; Multisystems Consultants, 75,470; Murrays Haulage, 60,732; Muskoka Auto Parts, 65,240; Cecil Mussel, 64,265; Gary Mussell, 81.245; Muskrat Dam Band, 48.213; Mutch Better Service Ltd., 72,398; Mutch Contracting, 138,493; Mutual Development Agency, 178,124;

- NDE Service Group, 102,601; N.W.D. Diesel Power Ltd., 90,962; Nakogee Service, 93,410; National Capital Commission, 61,917; National Rubber Co., 47,351; NEDCO, 132,734; Nedow Construction, 56,177; Nelson Aggregate Co., 102,032; Nelson Granite Ltd., 155,096; Neovac Ltd., 165,614; Nepean Hydro, 256,083; Networking North, 57,198; Town of Newcastle, 84,102; Niagara Crack Sealing, 93,863; Niagara Paint and Chemical Co. Ltd., 1,776,557; Doug Nicholson, 45,979; H. and R. Noble Construction Ltd., 61,551; Norcast Corp., 174,900; Norjohn Contracting Ltd., 273,057; North Land Enterprises, 135,353; The Northwest Company Inc., 134,732; North York Chevrolet Oldsmobile Ltd., 325,987; North York Hydro, 45,120; Northern Telephone Ltd., 181,709; Northland Bitulithic Ltd., 687,688; Northland Engineering Ltd., 397,725; Northland Petroleum Ltd., 328,565; Northtown Ford Sales, 142,118; Northway Map Technology Ltd., 53,858; Northwest Petroleum Equipment Ltd., 417,641; Novax Industries Corp., 765,837; Nu Salt Corp., 934,978; Joseph Nychuk Trucking Ltd., 163,983;
- Harold O'Brien and Sons, 50,980; Harry O'Brien, 67,607; Oak Supply Inc., 123,492; Oakville Hydro, 70,059; Office Specialty, 55,082; Oliver Mangione McCalla and Assoc., 76,978; Ontario Bus Industries Inc., 113,134; Ontario Glove Manufacturing Co. Ltd., 75,687; Ontario High Tensil Fencing Co., 146,975; Ontario Hydro, 1,829,721; Ontario Motor Coach Association, 71,786; Ontario North Engineering Corp., 224,627; Ontario Northland, 466,797; Ontario Paving Co. Ltd., 48,494; Ontario Safety League, 71,881; Ontario Urban Transit Association, 247,815; Ottawa Truck Centre, 52,027; Ottawa-Carleton Regional Transit Commission, 80,829; Regional Municipality of Ottawa-Carleton, 135,465; H. Otto, 45,873; Oxford Intashade Inc., 62,102;
- P. and L. Trucking, 118,811; P.C. Etcetera Inc., 58,864; P.M. Film Production, 63,336; Wilf Paiement and Sons, 226,922; P. Palo, 59,902; Fred Palson Contracting Ltd., 64,534; Paravant Computer Systems, 45,609; C.C. Parker Consultants Ltd., 1,146,899; Grant Parker, 44,440; Partners Labels Ltd., 60,467; Pat Measuring Systems Ltd., 77,987; Janota Patrick, 52,151; Patrick Transportation Services, 54,474; Paul Price Ford Sales Inc., 58,905; Pawlech Excavating, 75,858; C.H. Pearson and Son Excavating and Haulage Ltd., 55,086; Peat Marwick Consulting Group, 290,190; Peat Marwick Stevenson and Kellogg, 291,464; Pecarski Paving Ltd., 122,388; People Tech Change, 69,651; Petro-Canada, 11,158,187; Petwin Industries Ltd., 68,940; Phillips Planning and Engineering Ltd., 478,698; Harold Phillips

Trucking, 84,183; Picard Industries Inc., 81,207; E. Pilgrim, 95,663; Pinkerton Construction, 56,724; Pioneer Construction Inc., 155,919; Pitney Bowes Leasing, 213,492; Pitney-Bowes Postage By Phone, 121,100; Planmac Consultants, 141,053; Pol-E-Mar Inc., 99,563; Polaroid Canada Inc., 3,306,603; Pole-Lite Ltd., 93,973; Polefab Inc., 187,079; Polesystems, 633,592; Pollard Bros. (Calcium) Ltd., 73,211; Polytarp Products, 74,929; W. James Porcher, 93,163; A.J. Positano Paving Ltd., 77,636; Possamai Construction, 46,249; C.C. Poulin Equipment, 77,239; Gaston H. Poulin Contractor Ltd., 360,975; Poulin Fencing Co. Ltd., 60,301; Powco Steel Products, 81,256; Powell (Richmond Hill) Contracting, 325,208; Powell Equipment, 96,057; Preston's Haulage, 56,680; H. Prevost, 45,959; Print All, 90,516; Print 637 Inc., 55,782; The Printing Corporation Inc., 101,411; The Printing House Ltd., 101,034; The Printing Mill, 50,858; Fred E. Prior and Sons Ltd., 310,417; The Proctor Redfern Group, 2,835,339; Procomp Services, 133,200; Professional Computer Products Inc., 193,547; Provincial Traffic Signs, 49,498; Public Works Canada, 91,732; N.A. Puckalo, 138,053; Purolator Courier Ltd., 326,008; E. Pyhtila, 115,574;

- QMS Canada Inc., 48,500; Quadsons Construction Ltd., 176,241; Quaile Engineering Ltd., 91,595; Quantum Inspection and Testing Ltd., 62,666; Queen's University, 73,612; Quesnel Drilling, 55,627;
- R. and R. Trucking Numberstone Ltd., 102,366; R.M.R.S. Data Centre, 210,000; R.S. Electric Contracting Ltd., 133,693; R-Home Security Ltd., 59,480; Mike Rainone Trucking, 89,446; Ramada 400/401, 79,063; Ransteel Works Ltd., 63,228; E. Rasinaho, 50,430; Receiver General for Canada, 602,059; Redland Construction, 109,355; Reed Stenhouse Ltd., 716,146; Reff Inc., 1,539,014; Regional Car Sales Ltd., 66,416; S. Resmer, 67,275; Wayne Resmer, 61,725; W.S. Resmer, 80,025; Rhone-Poulenc Canada Inc., 49,101; Rocco Ricci Trucking, 172,938; J.L. Richards and Assoc. Consulting Engineers, 293,257; Rejean Richer, 53,769; Rick's Haulage, 105,786; M. Ringuette, 48,665; Lucien Rivard and Orlando, 125,805; Yves Rivest, 61.882; Roadmaster Road Construction and Sealing Ltd., 230.133; Road Savers Ontario Ltd., 272,471; J.A. Robbins Construction Co. Inc., 140,777; Roberts Haulage Ltd., 248,131; Robinson Haulage, 224,427; Wald W. Robinson Haulage, 65,278; Rochefort Aggregate Supplies Ltd., 209,533; T.E. Rody Ltd., 83,014; Roma Fence Ltd., 925,930; Rondar Inc., 135,400; Rooney Bros., 44,010; B.M. Ross and Associates Ltd., 57,375; Reginald Roy, 51,560; Royal Bank of Canada, 47,109; Royal Fence Ltd., 1,000,036; Royal Moving and Storage Ltd., 85,519; Royel Paving Ltd., 724,138; R. Rubino, 48,591; Ruddy Electric Wholesale Co. Ltd., 43,207; Rumble Pontiac Buick GMC Inc., 181,171; Russell Trucking, 69,801; Rust Check Centre, 55,204; Ryerson Polytechnical Institute, 66,491;
- S.M.W. Advertising Ltd., 113,060; Joe Sabourin, 47,539; R. Sabourin Haulage, 55,283; Paul Sadlon Motors, 77,779; Safety House of Canada Ltd., 56,145; Safety Supply Canada Ltd., 174,334; Morris Saftenberg, 50,051; Sainthill Uniforms Ltd., 95,920; Sandwell Inc., 394,521; Sandwell Swan Wooster Inc., 95,388; M. Santorelli, 69,926; Sartell Instrumentation Ltd., 60,898; E. Saunders, 182,791; Sauriol Dawn, 51,732; E. Savela and Son Contracting Inc., 111,793; Savin Canada Inc., 583,261; Scaletta Sand and Gravel Ltd., 77,985; Gord Scarlett Construction Ltd., 54,573; Scott's Towing Inc., 74,779; Scotts Excavating, 48,920; Seal-On Paving Ltd., 325,201; William L. Sears and Associates Ltd., 221,890; E. and E. Seegmiller Ltd., 164,460; Seeley and Arnill Aggregates Ltd., 79,620; Sentinel Pole and Traffic Equipment Ltd., 74,344; Nick Serdultz Construction Co. Ltd., 91,139; Serials Management Systems, 66,353; Jim Serson, 147,917; Ray Sexsmith, 108,336; Shawflex Inc., 42,866; Sheehan Equipment Co. Inc., 144,971; Shell Canada Products Ltd., 4,181,292; B. and F. Shier, 455,217; Shortall's Sand and Gravel Ltd., 46,020; Sierra Sand and Gravel, 81,264; Sifto Canada Inc., 12,472,459; M.W. Simpson Construction Ltd., 89,326; Simpsons Commercial Interiors and Designs, 46,043; H.A. Singbeil, 52,848; J. Skipper, 74,681; Skyline Triumph, 86,810; Robert Slessor Pontiac Buick Inc., 83,841; Smart Telecom, 82,473; Keith Smith Contracting Ltd., 53,158; Rodney Smith and Son Construction Ltd., 52,318; Smiths Construction Company Amprior Ltd., 645,075; Solar Data Services, 185,361; Sorcon Construction and Equipment Rental, 51,781; South Ward Automotive Service, 52,546; Southwood Construction Ltd., 55,907; Speedside Construction Ltd., 92,382; Speedy Auto

Glass, 151,255; Spina's Steel Workers Co. Ltd., 105,440; H. St. Amant and Sons Construction, 48,834; St. John Ambulance, 56,712; Stacey Electric Co. Ltd., 99,887; Standard Aggregates Inc., 76,079; Standard Auto Glass, 63,758; Standard Paving Co., 401,171; Steed and Evans Ltd., 57,230; G. Steele Haulage, 170,502; J.D. Stevens Power Line Contracting, 103,732; Gordon Stewart Trucking, 97,748; Russell H. Stewart Construction Ltd., 274,143; William H. Stewart Trucking, 95,816; Stinson Equipment Ltd., 315,475; Stirling Sand and Gravel Ltd., 288,412; Strata Engineering Corp., 445,467; Stratsys Management Inc., 204,601; P.J. Stringer Surveying Ltd., 63,332; W. Strok and Associates Ltd., 152,737; Summer Beaver Band, 63,572; Summers' logging and Tree Service Ltd., 56,850; Sunny Plastics, 248,092; Sunoco Inc., 155,411; Superior Propane Inc., 62,038; Surgenor Truck Centre, 53,166; H. Sutcliffe Ltd., 297,053;

T.K. Hydraulics Ltd., 48,815; Tacel Ltd., 58,291; G. Tackaberry and Sons Contracting Co. Ltd., 53,098; TCG Materials Ltd., 398,250; Teal Manufacturing (Windsor) Ltd., 63,973; Technovision Inc., 401,476; Telecompute Business Centre, 62,415; Telefix Canada Inc., 54,799; Temfibre Inc., 42,725; Terraprobe Ltd., 96,714; Terraspec, 255,450; Texas A and M Research Foundation, 54,397; Texcan Cables Ltd., 77,249; B. Thomas Bulldozing Inc., 156.823: Thompson Ahern and Co., 71,798: Thompson's Machine Shop Ltd., 94,869: Gilford R. Tilson, 99,405; TMS Western Star Inc., 45,299; Toledo Scale, 42,268; Paul Toohev. 147,340; Topping Electronics Ltd., 275,343; Toronto Harbour Commissioners, 743,002; Toronto Transit Commission, 233,408; Totten Sims Hubicki Associates (1981) Ltd., 2,343,108; G. Touchette, 43,301; Towland-Hewitson Construction Ltd., 1,195,683; Town and Country Fencing Ltd., 157,810; Leon Trader Haulage, 119,882; Transit Development Corp. Inc., 50,000; Transportation Economics and Management Systems Inc., 119,471; Donat Tremblay, 155,219; Trenton Gravel Products Ltd., 59,648; Trepanier Armand, 43,031; Tri Town Parts and Service, 42,068; Tri-Ontario Drilling, 58,344; Triathlon Vehicle Leasing, 247,290; Trow Geotechnical Ltd., 778,833; Trow Ontario Ltd., 430,107; Truck and Tractor Equipment Ltd., 285,651; Turner's Garage, 87,250; Twin Hills Mercury Sales Ltd., 388,832; Tyke's Road Preservers of Stevensville, 90,294; Gerry Tysoski and Sons, 240,442; Gordon Tysoski and Son. 152.216; R. Tysoski and Sons Ltd., 220,566;

Ultramar Canada Inc., 459,331; UMA Engineering Ltd., 604,436; Union Electric Supply Co. Ltd., 46,675; Union Gas Ltd., 146,828; Unique Envelope Inc., 73,147; United Agri Products, 426,469; United Co-operative of Ontario, 49,662; Unitel, 106,445; Universal Logging Supplies Co. Ltd., 49,698; University of Toronto, 93,717; Urban Transportation Development Corp., 2,074,276; Utility Installation Ltd., 246,127;

V.B. Sand and Gravel Ltd., 47,382; F. Vallee, 61,295; Valley Blades Ltd., 628,248; Valley Heights Mobile Ltd., 47,676; Valspar Inc., 407,747; Vance Motors Ltd., 51,187; Vanderweyden Landscaping, 49,600; C.W. Vandrunen, 44,851; Donald D. Varcoe, 69,024; Varnicolor Chemical Ltd., 61,451; Versatec Canada, 76,673; L.V. Vickery Ltd., 171,787; C. Villeneuve, 245,710; Virg Hotel Ltd., 45,230; Vulcan Machinery and Equipment Ltd., 74,485; VWR Scientific Inc., 69,177;

Wackid Radio, 122,214; Wajax Industries Ltd., 59,190; B.P. Walker Associates, 296,786; Wanson Lumber Co. (1957) Ltd., 99,369; Jack Warden, 54,538; Wardrop Engineering Consultants, 199,921; Warnock Hersey Professional Services Ltd., 55,692; Warren Bitulithic Ltd., 966,309; Waste Management Niagara, 44,594; Waterloo Glass and Mirror Ltd., 68,418; Regional Municipality of Waterloo, 69,342; University of Waterloo, 524,537; Watermaker Inc., 89,640; Wayne Safety Inc., 56,099; Weber Engineered Construction Ltd., 168,754; Weiler Maloney Nelson Barrister and Solicitors, 54,645; Wellington Disposal Co., 111,938; West End Motors (Fort Frances) Inc., 49,560; West Trucking, 42,119; Westburne Electric Supply, 146,207; Western Signs and Line Painting Ltd., 87,392; Western University, 49,550; Westman Steel Industries, 64,041; Whelan Ltd., 135,341; White's Trucking, 273,375; Whitmell's, 62,827; Williams Equipment Inc., 167,520; Donald H. Wills, 114,590; D.M. Wills Associates Ltd., 320,216; Ian Wilson, 43,554; Wilson Chevrolet Oldsmobile Ltd., 68,051; Winkler Filion and Wakely, 120,576; Winslow-Gerolamy Motors Ltd., 174,337; R.E. Winter Associates Ltd.,

1,140,041; Winter-Summer Maintenance Contracting, 154,990; John Wlad and Sons Construction Ltd., 141,334; Wood-Land Tractor Inc., 244,107; Woodbury Trucking, 44,892; Jan Woodlands Ltd., 202,279; Don Woods Fuels Ltd., 44,370; Work Wear Corp. of Canada Ltd., 48,490; World Weatherwatch, 203,756; Wraymar Construction and Rental Sales Ltd., 151,276; John W. Wren Construction Ltd., 78,505; Wyllie and Ufnal Consultants Ltd., 1,366,272;

Xerox Canada Inc., 576,823;

A. Yantha, 45,997; Yarzab Brothers Ltd., 58,717; YMCA Canada, 64,437; Young Landscaping and Snowplowing Inc., 44,175; Dean Young, 56,348; J.K. Young Ltd., 55,000; Yundt Brothers Construction Ltd., 109,865;

Dave Zeppa, 48,838; Stan Zurbrigg, 72,631;

3M Canada, 1,229,907; 613053 Ontario Ltd., 92,565; Accounts under \$42,000—46,284,462.

Material, Supplies-Municipal Payments (\$66,388,015):

Township of Alice and Fraser, 977,959; Town of Alliston, 45,615; Town of Almonte, 256,536; Town of Arnprior, 614,943; Township of Atikokan, 111,868; Town of Aurora, 125,398; Town of Aylmer, 511,049;

Village of Bancroft, 457,479; City of Barrie, 1,226,351; City of Belleville, 1,100,769; Township of Black River Matheson, 51,933; Town of Blind River, 1,702,416; Town of Bradford, 1,081,333; City of Brampton, 62,686; City of Brantford, 1,168,671; City of Brockville, 356,024; City of Burlington, 362,248;

Town of Carleton Place, 154,138; Township of Chapleau, 120,556; City of Chatham, 783,745; Town of Cobalt, 731,981; Town of Cobourg, 416,456; Town of Cochrane, 132,699; Village of Colborne, 130,877; Town of Collingwood, 440,218; Village of Cookstown, 58,541; City of Cornwall, 530,172;

Town of Dresden, 42,249; Town of Dryden, 84,827; Town of Dunnville, 484,669; Regional Municipality of Durham, 235,207;

Town of Espanola, 896,135; City of Etobicoke, 268,168;

Town of Flamborough, 127,051; Village of Flesherton, 76,837; Town of Fort Frances, 717,785;

Georgian Bay Airport Commission, 44,593; Town of Geraldton, 56,078; Town of Goderich, 701,612; Township of Griffith and Matawatchan, 714,810; City of Guelph, 614,686;

Town of Haileybury, 285,017; Town of Haldimand, 83,129; Town of Halton Hills, 317,565; Regional Municipality of Halton, 191,155; Regional Municipality of Hamilton Wentworth, 144,855; Town of Hanover, 128,471; Town of Harrow, 165,526; County of Hastings, 68,367; Village of Havelock, 136,334; Town of Hawkesbury, 141,441; Town of Hearst, 706,527; Township of North Himsworth, 1,331,310; Township of South Himsworth, 68,027;

Township of Ignace, 50,575; Town of Iroquois Falls, 1,147,821;

Town of Jaffray and Melick, 144,582;

Town of Kapuskasing, 2,156,109; Town of Kenora, 215,391; City of Kingston, 1,454,007; Town of Kirkland Lake, 103,800; City of Kitchener, 89,489;

Town of Learnington, 83,441; Town of Lindsay, 113,122; Town of Listowel, 70,628; City of London, 229,018;

- Township of Machar, 491,342; Township of Machin, 61,135; Township of Manitouwadge, 55,388; Town of Marathon, 74,915; Town of Markham, 1,418,485; Town of Meaford, 73,219; Municipality of Metro Toronto, 1,160,400; Township of Michipicoten, 101,636; Town of Milton, 1,698,262; City of Mississauga, 3,872,408; Town of Mount Forest, 157,276;
- Town of New Liskeard, 613,458; Regional Municipality of Niagara, 114,231; Township of Nipissing, 231,834; City of North Bay, 596,225; City of North York, 125,976;
- Town of Oakville, 819,618; Town of Orangeville, 63,123; City of Oshawa, 276,071; City of Ottawa, 341,744; Regional Municipality of Ottawa-Carleton, 681,996; City of Owen Sound, 1,639,893;
- Town of Paris, 347,358; Town of Parry Sound, 1,462,884; Regional Municipality of Peel, 473,783; City of Pembroke, 132,747; Town of Penetanguishene, 61,801; Township of Perry, 133,220; Town of Perth, 101,556; City of Peterborough, 362,207; Town of Picton, 308,186; Township of Pittsburgh, 120,753; Town of Port Elgin, 165,347; Town of Port Hope, 68,426; Village of Port Stanley, 72,403; Town of Powassan, 481,241;
- Town of Renfrew, 91,110; Town of Richmond Hill, 168,917;
- City of Sarnia, 577,381; Saugeen Municipal Airport Commission, 375,081; City of Sault Ste. Marie, 1,793,176; City of Scarborough, 106,007; Town of Simcoe, 55,678; Town of Sioux Lookout, 186,923; Separated Town of Smiths Falls, 861,004; South Renfrew Municipal Airport Commission, 77,263; Town of Southampton, 191,556; City of St. Catharines, 128,469; City of Stratford, 487,571; Town of Sturgeon Falls, 91,782; City of Sudbury, 49,935; Regional Municipality of Sudbury, 710,560;
- Township of Temagami, 60,561; City of Thunder Bay, 617,781; Town of Tillsonburg, 858,512; City of Timmins, 221,085; City of Trenton, 2,681,388;
- Town of Walkerton, 149,257; Town of Wallaceburg, 1,008,852; City of Waterloo, 221,943; Regional Municipality of Waterloo, 338,223; Waterloo-Guelph Airport Commission, 50,000; Township of West Carleton, 153,138; Town of Whitby, 133,356; Town of Whitchurch-Stouffville, 281,770; City of Windsor, 2,651,785;

Regional Municipality of York, 306,661; Accounts under \$42,000—3,337,668.

Material, Supplies—Utilities (\$7,479,295):

Burlington Hydro, 102,776; Centra Gas Ontario, 70,529; Consumers Gas System, 81,625; Esso Petroleum Canada, 51,670; Etobicoke Hydro, 299,958; Gloucester Hydro, 89,756; Great Lakes Power Ltd., 55,429; Hamilton Hydro Electric, 95,704; ICG Liquid Gas Ltd., 44,866; ICG Propane Inc., 152,221; ICG Utilities (Ontario) Ltd., 185,260; Kingston P.U.C., 55,213; Kitchener-Wilmot Hydro, 44,603; Mississauga Hydro Electric, 293,828; Niagara Falls Hydro, 77,596; North Bay Hydro Electric, 83,750; North York Hydro, 273,838; Northland Petroleum, 236,689; Oakville Hydro, 82,867; Ontario Hydro, 2,000,393; Oshawa P.U.C., 57,613; Ottawa Hydro, 88,805; Petro-Canada Inc., 152,924; Pickering Hydro, 48,404; St. Catharines Hydro, 66,245; Scarborough P.U.C., 404,067; Shell Canada Products, 149,253; Stoney Creek Hydro, 50,212; Superior Propane Inc., 186,915; Thorold Hydro, 168,788; Union Gas Ltd., 152,641; Vaughan Hydro, 132,657; Welland Hydro, 50,324; Westminster P.U.C., 49,423; Windsor P.U.C., 63,298; Accounts under \$42,000—1,279,155.

Contracts (\$412,323,990):

- Leo Alarie and Sons Limited, 3,912,981; Ambro Materials and Construction Ltd., 37,945,718; Armitage (Ontario) Construction Co. Limited, 375,300; George Armstrong Co. Ltd., 4,574,464;
- Baltimore Development and Services Limited, 699,427; Bannerman Contracting Limited, 214,290; K.J. Beamish Construction Co. Ltd., 3,067,601; Beaver Road Builders Ltd., 3,422,346; Belanger Construction (1981) Inc., 424,888; Bot Construction Ltd., 42,342,128; Brennan Paving and Construction Ltd., 4,896,314; Bridgecon Construction Ltd., 3,235,390; Bruel Contracting Ltd., 450,245; Bruno's Contracting (Thunder Bay) Ltd., 2,106,725;
- Camaro Enterprises Limited, 9,213,826; William Campbell Contractors Limited, 415,724; Capital Paving Inc., 5,700,979; Circle Construction Co. Limited, 1,739,074; Clara Industrial Services Limited, 839,162; R.G.T. Clouthier Construction Ltd., 60,894; Coco Paving Inc., 1,825,774; Allan G. Cook Ltd., 6,090,296; Cornell Construction (1971) Ltd., 346,731; Cornwall Gravel Company Limited, 2,231,271; Cox Construction Ltd., 1,664,209; G.E. Crandell Construction Limited, 1,151,822; Cruickshank Construction Limited, 6,243,333;
- Dagmar Construction Inc., 5,824,059; Denjon Construction Ltd., 9,891,325; Deschenes Structures (Eastern) Inc., 1,314,284; Dibblee Construction Ltd., 8,490,060; James Dick Construction Ltd., 765,688; Doughty Aggregates and Construction, 142,071; Dufferin Construction Company, 28,382,666; Dufresne Piling Company (1967) Ltd., 2,759,805; Dunn Paving Ltd., 2,728,146;
- Ellwood Robinson Ltd., 1,155,445; Evans Contracting Ltd., 1,157,601; Evercrete Ltd., 346,002;
- FACCA Construction Incorporated, 4,048,832; Fermar Paving Ltd., 6,840,561; H. Fiset and Sons Ltd., 42,730; Fowler Construction Company Limited, 2,181,230;
- Gamble Bus and Construction Co. Limited, 265,432; Gazzola Paving Ltd., 449,974; General Chemical Canada Ltd., 431,033; Gest Network Xpertise Inc., 498,402; Bernt Gilbertson Enterprises, 2,286,127; Graham Bros. Construction Limited, 7,353,812; J.M. Grant Contractors (1986) Ltd., 2,768,554; Grants Transport Ltd., 99,487; Grascan Construction Ltd., 2,244,310; Guild Electric Ltd., 130,109;
- Hard Rock Paving Co. Ltd., 5,428,131; Harnden and King Construction, 10,144,476; Harrison-Muir Ltd., 1,355,470; C.H. Heist Ltd., 467,695; Bob Hendricksen Construction Ltd., 1,695,993; Huntington Aggregates A. Division of 600923 Ontario Ltd., 343,383; Huron Construction Co. Limited, 7,653,406;
- J-Aar Excavating Ltd., 3,381,519; Jacksic Brothers (472205 Ontario Ltd.), 528,992; James Murray Construction, 163,827; Johnston Bros. (Bothwell) Ltd., 327,990; T.W. Judson and Son Ltd., 351,929;
- Kara Consultants Inc. Engineers and Contractors, 1,055,006; W.G. Kelly Construction, 140,524; Kinalea Contracting Corp., 825,141; King Paving and Materials Company, 2,657,661; J.F. Kitching and Son Limited, 170,226;
- M.J. Labelle Co. Ltd., 3,808,857; W.D. Laflamme Ltd., 1,213,318; D. Lamothe Northern Ltd., 4,054,673; Lebrun Northern Construction, 3,647,219; Ledcor Industries Limited, 1,168,973; Logan Contracting Limited, 744,027; Looby Construction Limited, 2,210,507;
- M.S.O. Construction Ltd., 3,288,430; Macklaim Construction Limited, 184,323; Man-Co Construction Limited, 1,614,112; H.J. McFarland Construction Company, 5,847,251; McLean Taylor Construction Limited, 231,545; S. McNally and Sons Ltd., 269,323; Miller Paving Ltd., 13,875,900; Hugh Munro Construction Ltd., 8,334,251;
- Niakwa Construction Limited, 261,093; Norjohn Limited, 633,144; Northland Construction Ltd., 134,657;

Ontario Paving Co. Ltd., 1,614,262;

Peterson Electric Co. Limited, 226,317; Gaston H. Poulin Contractor Ltd., 615,578;

George Radford Construction Ltd., 226,767; Ramar Contractors Inc., 157,555; G.J. Raney Ltd. and Raney Construction Limited, 72,582; Road Savers Ontario Limited, 83,532; Roel Paving Ltd., 3.523,875:

Saugeen Road Spraying Company Ltd., 133,890; E. and E. Seegmiller Ltd., 18,040,583; Seeley and Arnill Aggregates Ltd., 2,780,640; Sentinel Paving and Construction Ltd., 1,336,373; Sintra Inc., 1,842,028; Smiths Construction Co. Arnprior Ltd., 3,903,545; Sonterlan Construction Corporation, 608,466; Standard Paving Co., 1,623,750; Steed and Evans Ltd., 4,794,427; Stephens and Rankin Inc., 4,825,411;

Taggart Construction Limited, 66,376; Tarcon Limited, 591,240; G. Tari Ltd., 13,605,131; TCG Materials Ltd., 1,421,851; Thomas Cavanagh Construction Limited, 136,867; Thunder Bay Harbour Improvements Ltd., 2,636,716; Towland (London)1970 Ltd., 7,916,491; Towland-Hewitson Construction Ltd., 2,522,136;

UCL Belor Contractors, 2,717,956;

Vie-Built General Contractors Inc., 407,791; Vipco Electronic Industries Inc., 3,554,755;

Warren Bitulithic Ltd., 812,545; George Wimpey Canada Ltd., 535,771; A.J. Wing and Sons Construction Ltd., 808,633;

Yundt Brothers Construction Ltd., 328,223;

255328 Ontario Ltd., 672,164; 472205 Ontario Ltd., 175,726; 733559 Ontario Inc., 462,213; 737970 Ontario Ltd., 283,306; Accounts under \$42,000—256,889.

Property Payments (\$53,827,817):

Alcove Motel and Restaurant, 703,758; Bank of Nova Scotia, 4,770,000; Berardino and Carmela D'Amato, 51,592; Blue Mountain Power Line Construction Ltd., 68,139; James Bradley, 74,125; Bramalea Ltd., 955,264; Marcel Brazeau, 227,800; Harold and Walter and Arthur and Kenneth Brownlee, 70,048; Sonny, Mory, Dean, Jay, Sean Burnstein, 74,500; Robert J. Cada, 65,925; Canada Trust Mortgage Co., 85,438; Canadian Imperial Bank of Commerce, 197,555; Carman Leroy Foster Livingston, 101,257; Patricia Joy Casselli Et Al, 187,022; Charles Henry Clark, 89,140; Walter Joseph Cornelius Clarke, 102,496; Corporation of The City of Cambridge, 270,215; Josip and Iva Curkovic, 56,200; Peter Curkovic, 111,000; Andrew Danyliw, 51,950; Dilla Macil and Edgar Alexander Goodfellow, 63,300; Roy Paul Desjardins, 51,040; Dieter Rauhut, 75,970; Nino and Salvatore Digregorio, 180,000; Assunta Dipasquale, 63,313; Donald Cormier Jenn, 65,000; George W. Drummond Ltd., 175,000; East Parry Sound Board of Education, 709,700; Margreta Arnoldina Eichorn, 189,764; Larry Norman and Glen Norman Engel, 205,653; Erin Mills Development Corporation, 249,899; Donald McLellan Featherston, 270,248; Goldstein Edward Hurwitz Louis, 732,325; Frank Guerra and Willy Quaglietta, 49,103; Gordon Hogan, 57,261; Gladys J. Hope, 50,000; Hugh Ronald Robb, 86,404; Robert John Hunt, 244,241; Imperial City Corporation, 83,000; Elias Infante, 55,000; Jayef Investments Ltd., 732,950; Kaija Mikko Armas, 61,000; Kenmit Inc., 518,696; Estate of Robert Hector Kersey, 47,250; Kleimaker and Bruse Real Estate Ltd., 46,629; Kovacs Resort Bela and Ilona Kovacs, 864,343; Lega Holdings Ltd., 55,650; Peter Francis Lupton, 62,602; James MacLaren Industries Inc., 143,062; Mad Term Inc., 76,818; Eugene and Rosa Mangione Pietro and Nicolina Serraino, 123,950; Marjorie Mather, 116,283; McGovern Roine in Trust, 240,000; McMahon and Wallis in Trust, 355,364; Theodore P. Metrick in Trust, 432,350; Frank Milton, 105,618; Ministry of Government Services, 10,119,353; Minto Construction, 43,000; Moccasin Trail Developments Ltd., 80,009; Michael Carmen Moloughney, 228,600; William Leo Moloughney Jr., 371,000; Moretti Properties Ltd., 46,260;

National Capital Commission, 15,098,033; Ontario Hydro, 234,138; John Ort in Trust, 62,226; Mary Plafchak, 212,587; Plaza One Developments Corp., 380,000; Porco Bros. La Gustosa Ltd., 63,000; Eugene Joseph and Barbara Pawlech, 49,000; Salvatore and Rosaria Pusateri, 44,193; Liliana Ragogna, 59,665; Norman Henry and Margaret Grace Ross, 90,333; Silver-Road Properties, 83,230; Paul J. Sitler, 259,808; Tony and Justina Srebrnjak, 44,100; Talihina Investment, 63,581; Frank M. and Ines M. Teixeira, 90,200; Andrew Torok, 63,029; Barbara Trealeaven, 296,692; Edmond Vanhaverbeke, 57,000; Vidican Holding Co., 71,271; Francesco and Nicolina Volpe, 162,195; W.D.P. Developments, 74,570; Weir and Foulds, 47,960; Weston-400 Business, 480,240; Whirl Construction Ltd., 300,000; Soloway Wright, 2,352,657; George Douglas and Mary McConnell Zimmerman, 78,865; 368654 Ontario Ltd., 532,540; 653099 Ontario Ltd., 115,346; 783115 Ontario Ltd., 1,950,019; Accounts under \$42,000—3,570,907.

Grants, Subsidies, etc. (\$1,790,730,148):

Grants (\$1,340,289):

Canadian Council of Motor Transportation Administrators, 150,696; Highway Safety Research Grants, 112,858; Ontario Good Roads Association, 132,810; Transportation Association of Canada, 647,571; Accounts under \$105,000—296,354.

Urban Transportation Development Corporation, 407,000,000.

Toronto Area Transit Operating Authority (\$283,070,000): GO Transit, 283,070,000.

Subsidies—Counties (\$93,420,000):

Brant, 1,575,600; Bruce, 3,493,700; Dufferin, 1,230,700; Elgin, 5,913,700; Essex, 3,079,300; Frontenac, 2,133,200; Grey, 5,143,300; Haliburton, 2,850,700; Hastings, 4,113,300; Huron, 4,752,400; Kent, 3,374,800; Lambton, 3,017,800; Lanark, 3,273,400; Leeds and Grenville, 3,426,400; Lennox and Addington, 2,441,200; Middlesex, 5,322,300; Northumberland, 2,122,300; Oxford, 3,401,000; Perth, 2,807,100; Peterborough, 3,527,500; Prescott and Russell, 3,739,900; Prince Edward, 1,828,800; Renfrew, 3,242,000; Simcoe, 3,685,200; Stormont, Dundas and Glengarry, 4,954,400; Victoria, 3,858,100; Wellington, 5,111,900;

Subsidies—Township Roads, Improvement Districts (\$161,802,941):

Adelaide, 190,600; Adjala, 402,900; Admaston, 367,700; Albemarle, 305,900; Aldborough, 425,900; Alfred, 273,300; Alice and Fraser, 460,100; Alnwick, 128,800; Amabel, 496,900; Amaranth, 567,600; Ameliasburgh, 246,400; Amherst Island, 1,122,800; Anderdon, 135,100; Anson Hindon and Minden, 296,500; The Archipelago, 161,000; Armour, 284,600; Armstrong, 490,600; Arran, 440,200; Artemesia, 565,100; Arthur, 408,000; Ashfield, 329,200; Asphodel, 299,800; Assiginack, 203,800; Athol, 135,900; Atikokan, 345,200; Atwood, 146,600; Augusta, 373,600;

Bagot and Blythfield, 494,500; Bangor Wicklow and Mcclure, 409,700; Barrie, 122,300; Bastard and South Burgess, 343,500; Bathurst, 372,700; Bayham, 392,500; Beckwith, 479,600; Bedford, 278,200; Belmont and Methuen, 255,000; Bentinck, 476,900; Bexley, 107,600; Biddulph, 203,900; Black River-Matheson, 2,039,400; Blandford Blenheim, 672,700; Blanshard, 200,200; Bonfield, 395,500; Bosanquet, 368,100; Brant, 343,000; Brantford, 579,400; Brethour, 189,900; Brighton, 295,000; Brock, 1,288,300; Bromley, 320,800; Brooke, 539,400; Brougham, 277,400; Bruce, 600,100; Brudenell and Lyndoch, 253,100; Burford, 413,100; Burleigh and Anstruther, 133,500;

Caldwell, 129,500; Caledonia, 373,700; Calvin, 207,400; Cambridge, 349,700; Camden, 223,100; Camden East, 756,400; Caradoc, 391,500; Carden, 138,000; Cardiff, 116,200; Carling, 154,600; Carlow, 202,600; Carnarvon, 170,800; Carrick, 495,900; Casey, 263,500; Casimir Jennings and Appleby, 197,900; Cavan, 330,400; Chamberlain, 231,600; Chandos, 162,800; Chapleau, 136,900; Chapman, 121,800; Chapple, 430,400;

Charlottenburg, 672,400; Chatham, 421,600; Chisholm, 349,000; Clarence, 558,900; Clarendon and Miller, 178,000; Colborne, 181,000; Colchester North, 194,100; Colchester South, 249,700; Collingwood, 420,200; Conmee, 216,900; Cornwall, 557,587; Cosby Mason and Martland, 116,100; Cramahe, 621,600; Culross, 338,000; Cumberland, 1.327,000;

- Dack, 123,300; Darling, 175,300; Dawn, 488,200; Day and Bright Additional, 108,100;
 Delaware, 201,500; Delhi, 1,068,800; Denbigh Abinger and Ashby, 198,800; Derby, 275,700; Dorion, 130,900; Douro, 194,500; Dover, 449,600; Downie, 213,700;
 Drummond, 255,600; Dummer, 195,800; Dungannon, 156,300; Dunwich, 370,200;
 Dymond, 143,427; Dysart Et Al, 860,860;
- East Ferris, 332,600; East Garafraxa, 288,000; East Hawkesbury, 400,600; East Luther, 311,700; East Wawanosh, 277,200; East Williams, 239,300; East York, 1,482,400; East Zorra-Tavistock, 452,900; Eastnor, 285,400; Edwardsburgh, 340,900; Egremont, 572,300; Ekfrid, 285,000; Elderslie, 409,300; Eldon, 321,500; Elizabethtown, 469,900; Ellice, 295,000; Elma, 461,300; Elzevir and Grimsthorpe, 224,300; Emily, 336,700; Emo, 322,300; Enniskillen, 690,400; Ennismore, 177,600; Eramosa, 266,000; Erin, 455,500; Ernestown, 429,526; Essa, 553,200; Euphemia, 336,800; Euphrasia, 652,100;
- Faraday, 173,000; Fauquier-Strickland, 271,000; Fenelon, 370,000; Finch, 289,000; Flos, 546,400; Foley, 144,700; Front of Leeds and Lansdowne, 222,300; Front of Yonge, 166,400; Fullarton, 266,900;
- Galway and Cavendish, 178,500; Georgian Bay, 189,200; Gillies, 191,300; Glackmeyer, 382,300; Glamorgan, 107,100; Glanbrook, 451,000; Glenelg, 493,800; Goderich, 252,100; Golden, 201,800; Gosfield North, 159,300; Gosfield South, 208,500; Goulbourn, 658,500; Grattan, 348,000; Greenock, 874,400; Grey, 481,500; Griffith and Matawatchan, 176,000; Guelph, 119,900;
- Hagar, 803,300; Hagarty and Richards, 262,500; Haldimand, 565,100; Hallowell, 144,400; Hamilton, 802,100; Harley, 271,600; Harvey, 221,600; Harwich, 521,200; Hay, 294,700; Herschel, 211,700; Hibbert, 204,000; Hilliard, 966,900; Hillier, 184,500; Himsworth South, 148,800; Hinchinbrooke, 276,600; Holland, 600,800; Hope, 339,700; Hornepayne, 107,400; Horton, 322,700; Howard, 287,600; Howe Island, 178,200; Howick, 522,500; Howland, 294,400; Hudson, 137,400; Hullett, 269,900; Humphrey, 143,700; Hungerford, 709,600; Huntingdon, 261,900; Huron, 430,700;

Ignace, 115,800; Innisfil, 824,000;

Jocelyn, 122,600; Johnson, 280,600;

- Kaladar Anglesea and Effingham, 194,200; Kearney, 107,400; Kennebec, 365,600; Kenyon, 498,400; Keppel, 484,600; Kerns, 704,800; Kincardine, 615,200; King, 788,000; Kingston, 987,798; Kinloss, 418,800; Kitley, 373,800;
- La Vallee, 191,800; Laird, 192,700; Lake of Bays, 381,500; Lanark, 377,300; Lancaster, 301,500; Lavant Et Al, 568,100; Laxton Digby and Longford, 106,200; Leeds and Grenville, 1,211,300; Limerick, 138,500; Lindsay, 240,100; Lobo, 576,500; Lochiel, 572,800; Logan, 262,000; London, 498,500; Loughborough, 280,000; Lutterworth, 127,500;
- MacDonald Meredith and Aberdeen Additional, 191,100; Machar, 221,000; Machin, 136,900; Madoc, 379,000; Maidstone, 361,100; Malahide, 466,500; Malden, 114,200; Manitouwadge, 149,200; Manvers, 392,400; Mara, 1,151,000; Mariposa, 598,100; Marmora and Lake, 321,400; Maryborough, 358,200; Matilda, 727,300; Mattice Val Cote, 141,700; Mayo, 163,500; McDougall, 161,600; McGarry, 180,400; McGillivray, 305,500;

McKellar, 133,600; McKillop, 416,500; McMurrich, 255,300; McNab, 453,600; Medonte, 734,000; Melancthon, 521,600; Mersea, 290,900; Metcalfe, 184,400; Michipicoten, 206,000; Minto, 536,600; Monmouth, 300,600; Mono, 614,400; Montague, 461,900; Monteagle, 325,300; Moonbeam, 272,500; Moore, 384,000; Moosonee, 329,200; Morley, 179,700; Mornington, 251,100; Morris, 425,800; Mosa, 296,700; Mountain, 436,800; Mulmur, 568,900; Murray, 430,200; Muskoka Lakes, 769,900;

- Neebing, 388,200; Nichol, 206,700; Nipigon, 318,500; Nipissing, 214,800; Norfolk, 1,293,600;
 Normanby, 582,000; North Burgess, 117,300; North Crosby, 167,200; North Dorchester,
 377,900; North Dumfries, 271,700; North Easthope, 197,900; North Elmsley, 115,600;
 North Fredericksburgh, 135,300; North Marysburgh, 106,200; North Plantagenet,
 330,500; Norwich, 638,800; Nottawasaga, 718,700;
- O'Connor, 262,800; Olden, 356,500; Oliver, 355,100; Onondaga, 239,400; Opasatika, 166,900; Ops, 349,100; Orford, 313,300; Orillia, 753,700; Oro, 442,000; Osgoode, 1,200,400; Osnabruck, 315,400; Oso, 288,300; Osprey, 598,700; Otonabee, 462,500; Oxford on Rideau, 370,500;
- Paipoonge, 349,600; Pakenham, 348,100; Palmerston, 148,400; Papineau, 111,400; Peel, 366,900; Pelee, 1,145,300; Percy, 461,500; Perry, 204,900; Petawawa, 289,000; Pilkington, 225,400; Pittsburgh, 208,500; Plummer Additional, 292,500; Plympton, 533,800; Portland, 394,100; Proton, 703,300; Puslinch, 269,800;
- Radcliffe, 174,100; Raglan, 179,900; Raleigh, 350,300; Rama, 194,800; Ramsay, 486,500; Ratter and Dunnet, 263,500; Rawdon, 552,200; Rear of Leeds and Lansdowne, 250,400; Rear of Yonge and Escott, 141,000; Red Lake, 211,800; Richmond, 292,000; Rideau, 651,500; Rochester, 160,400; Rolph Buchanan Wylie and McKay, 152,400; Romney, 152,100; Ross, 467,000; Roxborough, 444,800; Russell, 496,400; Ryerson, 335,100;
- St. Edmunds, 172,200; St. Joseph, 162,500; St. Vincent, 321,800; Sandwich South, 225,100; Sandwich West, 1,269,290; Sarawak, 204,600; Saugeen, 366,000; Scugog, 983,350; Sebastopol, 134,100; Seymour, 638,100; Shedden, 269,300; Sheffield, 275,500; Sherwood Jones and Burns, 261,500; Shuniah, 283,100; Sidney, 544,500; Smith, 342,700; Sombra, 480,200; Somerville, 167,200; Sophiasburgh, 136,100; South Algona, 180,900; South Crosby, 186,600; South Dorchester, 251,000; South Dumfries, 352,700; South Easthope, 110,600; South Elmsley, 126,700; South Marysburgh, 144,900; South Plantagenet, 445,700; South West Oxford, 535,300; Southwold, 416,200; The Spanish River, 747,100; Springer, 355,600; Stafford, 242,600; Stanhope, 151,500; Stanley, 207,300; Stephen, 275,600; Storrington, 371,000; Strong, 236,100; Sullivan, 572,100; Sunnidale, 501,900; Sydenham, 588,200;
- Tarbutt and Tarbutt, 121,600; Tay, 626,000; Tecumseth, 513,100; Tehkummah, 123,200; Thessalon, 345,700; Thurlow, 285,700; Tilbury East, 406,800; Tilbury North, 141,300; Tilbury West, 115,500; Tiny, 779,200; Tosorontio, 269,900; Tuckersmith, 587,900; Tudor and Cashel, 152,200; Turnberry, 801,300; Tyendinaga, 469,400;

Usborne, 208,200; Uxbridge, 1,081,600;

Val Rita Harty, 248,400; Verulam, 355,200; Vespra, 334,600;

Wainfleet, 468,500; Wallace, 276,400; Warwick, 305,800; Wellesley, 452,300; West Carleton, 1,486,400; West Garafraxa, 573,000; West Gwillimbury, 501,800; West Hawkesbury, 261,200; West Lincoln, 1,133,800; West Luther, 281,900; West Nissouri, 271,500; West Wawanosh, 310,200; West Williams, 187,100; Westmeath, 490,300; Wilberforce, 476,800; Williamsburg, 398,700; Wilmot, 535,500; Winchester, 289,000; Wolfe Island, 301,700; Wolford, 227,400; Wollaston, 152,100; Woolwich, 875,000;

Yarmouth, 446,900;

Zone, 175,600; Zorra, 939,900; Accounts under \$105,000—3,784,003.

Subsidies-Indian Reserves (\$2,317,600):

Cape Croker, 127,100; Caradoc, 125,100; Six Nations, 539,600; Walpole Island, 176,900; Wikwemikong, 229,000; Accounts under \$105,000—1,119,900.

Subsidies—Regional Government (\$217,543,284):

Durham, 10,455,300; Haldimand Norfolk, 6,830,000; Halton, 3,543,959; Hamilton Wentworth, 37,527,012; Muskoka, 6,443,700; Niagara, 10,467,800; Ottawa Carleton, 103,777,980; Peel, 7,375,033; Sudbury, 10,572,000; Waterloo, 6,959,800; York, 13,590,700.

Subsidies—Cities, Towns, Villages, etc. (\$624,236,034): Metropolitan Toronto, 237,725,317;

- Ajax, 1,523,218; Alexandria, 158,500; Alliston, 238,400; Almonte, 203,500; Amherstburg, 264,161; Ancaster, 852,500; Arnprior, 354,500; Aurora, 763,341; Aylmer, 148,500;
- Bancroft, 126,100; Barrie, 3,045,628; Belle River, 114,300; Belleville, 4,702,261; Blenheim, 185,800; Blind River, 189,000; Bracebridge, 783,325; Bradford, 262,800; Brampton, 12,095,480; Brant, 125,600; Brantford, 4,793,291; Brighton, 127,000; Brockville, 1,059,207; Burlington, 7,652,928;
- Caledon, 2,196,400; Cambridge, 2,831,107; Campbellford, 152,600; Capreol, 164,900;
 Carleton Place, 394,300; Chatham, 3,299,826; Chesley, 106,700; Clearwater, 654,862;
 Clinton, 132,000; Cobalt, 157,826; Cobourg, 727,277; Cochrane, 316,500; Colborne, 161,500; Collingwood, 528,018; Cornwall, 3,052,134;
- Deep River, 163,600; Dryden, 788,392; Dundas, 877,400; Dunnville, 584,700; Durham, 109,400;
- East Gwillimbury, 1,042,400; East York, 1,088,200; Elliot Lake, 1,187,919; Elora, 144,600; Erin, 108,900; Espanola, 322,604; Essex, 205,900; Etobicoke, 8,834,800; Exeter, 146,400;
- Fergus, 265,200; Flamborough, 1,377,200; Forest, 329,200; Fort Erie, 1,596,216; Fort Frances, 619,058;
- Gananoque, 332,091; Georgina, 1,444,129; Geraldton, 280,600; Gloucester, 2,446,900; Goderich, 385,000; Gravenhurst, 660,900; Grimsby, 539,700; Guelph, 4,039,685;
- Haileybury, 461,581; Haldimand, 1,102,300; Halton Hills, 1,811,423; Hamilton, 6,557,000; Hanover, 248,600; Hawkesbury, 340,400; Hearst, 775,000; Hensall, 113,500; Huntsville, 1,332,400;

Ingersoll, 682,800; Iroquois Falls, 404,000;

Jaffray and Melick, 355,200;

- Kanata, 844,600; Kapuskasing, 769,458; Kearney, 173,300; Keewatin, 118,825; Kenora, 599,789; Kincardine, 315,900; Kingston, 3,957,123; Kingsville, 479,700; Kirkland Lake, 872,126; Kitchener, 8,292,654;
- Leamington, 462,889; Lincoln, 993,700; Lindsay, 788,587; Listowel, 219,000; Little Current, 142,300; London, 21,313,611;

- Madoc, 254,400; Marathon, 235,200; Markham, 6,584,502; Mattawa, 113,800; Meaford, 344,061; Midland, 926,291; Milton, 1,975,411; Mississauga, 38,700,650; Mitchell, 152,800; Morrisburg, 137,300; Mount Forest, 193,300;
- Nanticoke, 1,240,200; Napanee, 196,000; Nepean, 2,773,100; New Liskeard, 388,300; Newcastle, 2,507,466; Newmarket, 1,535,175; Niagara Falls, 4,567,582; Niagara On The Lake, 893,800; Nickel Centre, 784,063; North Bay, 4,885,798; North York, 11,409,800;
- Oakville, 11,153,507; Onaping Falls, 275,000; Orangeville, 474,200; Orillia, 1,150,429; Oro, 173,300; Oshawa, 4,645,147; Ottawa, 8,554,200; Owen Sound, 1,226,989;
- Paris, 310,950; Parkhill, 106,500; Parry Sound, 337,600; Pelham, 541,000; Pembroke, 991,928; Penetanguishene, 379,300; Perth, 243,000; Petawawa, 211,200; Peterborough, 4,485,353; Petrolia, 283,400; Pickering, 2,713,428; Picton, 119,700; Point Edward, 184,759; Port Colborne, 985,100; Port Elgin, 343,700; Port Hope, 588,710; Port McNicoll, 123,900; Prescott, 228,200;
- Rayside Balfour, 642,700; Renfrew, 320,016; Richmond Hill, 3,062,226; Ridgetown, 135,100; Rockcliffe Park, 138,000; Rockland, 233,300;
- St. Catharines, 11,419,884; St. Clair Beach, 140,600; St. Marys, 339,400; St. Thomas, 1,701,876; Sarnia, 2,468,328; Sault Ste. Marie, 6,458,955; Scarborough, 11,046,800; Seaforth, 131,500; Shelburne, 125,100; Simcoe, 758,200; Sioux Lookout, 183,600; Smiths Falls, 458,700; Smooth Rock Falls, 218,200; Southampton, 254,900; Stayner, 147,900; Stoney Creek, 900,300; Stratford, 1,984,356; Strathroy, 336,500; Sturgeon Falls, 407,300; Sudbury, 6,337,418;
- Tecumseh, 280,000; Thornbury, 108,300; Thorold, 718,774; Thunder Bay, 12,527,077; Tilbury, 154,100; Tillsonburg, 526,000; Timmins, 3,522,249; Toronto, 13,485,800; Tottenham, 133,900; Trenton, 513,100; Tweed, 106,800;
- Valley East, 756,800; Vanier, 416,300; Vankleek Hill, 143,600; Vaughan, 7,463,968;
- Walden, 944,317; Walkerton, 258,100; Wallaceburg, 420,900; Wasaga Beach, 438,500; Waterloo, 2,626,726; Welland, 2,286,700; Westminster, 321,500; Whitby, 3,554,000; Whitchurch Stouffville, 494,900; Wiarton, 181,100; Winchester, 136,600; Windsor, 12,469,201; Wingham, 130,400; Woodstock, 1,388,033;

York, 3,218,400; Accounts under \$105,000—5,709,764.

Less: Recoveries from Other Ministries and Agencies (\$154,862,727):

Attorney General, 167,537; Citizenship, 163,566; Colleges and Universities, 65,566; Consumer and Commercial Relations, 48,078; Culture and Communications, 90,785; Energy, 1,356,645; Environment, 1,685,525; Government Services, 248,667; Health, 77,293; Housing, 42,533; Management Board of Cabinet, 721,260; Municipal Affairs, 177,071; Natural Resources, 587,636; Northern Development and Mines, 146,937,012; Office of the Premier, 77,704; Skills Development, 62,730; Solicitor General, 246,858; Tourism and Recreation, 1,574,733; Accounts under \$42,000—531,528.

Statutory (\$41,557)

Minister's Salary (\$31,749)

Hon. Ed Philip	October 1, 1990 to March 31, 1991	15,874
Hon. William Wrye	April 1, 1990 to September 30, 1990	15,875

Parliamentary Assistant's Salary (\$9,808)

G. Dadamo October 1, 1990 to Marc G. Miller April 1, 1990 to Septem	ch 31, 1991 ber 30, 1990	4,904 4,904
Summary of Expenditure		
Voted Salaries and Wages Employee Benefits Travelling Expenses	368,034,495 82,144,825 17,530,832	
Other Payments	2,526,606,274	2,994,316,426

Total Expenditure, Ministry of Transportation

MINISTRY OF TREASURY AND ECONOMICS

Hon. Floyd Laughren, Minister Hon. Robert F. Nixon, Minister

DETAILS OF EXPENDITURE

Voted

Salaries and Wages (\$20,577,454)

Temporary Help Services (\$302,824):

Management Board of Cabinet, 103,654; Olsten Personnel, 43,931; Accounts under \$42,000—155,239.

Payments to Other Ministries/Agencies (\$377,265):

Financial Institutions, 80,869; Industry, Trade and Technology, 47,736; Accounts under \$42,000—248,660.

Less: Recoveries from Other Ministries/Agencies (\$496,899):

Health, 78,543; Industry, Trade and Technology, 85,095; Management Board of Cabinet, 90,062; Revenue, 59,254; Accounts under \$42,000—183,945.

Employee Benefits (\$4,057,353)

Payments for: Canada Pension Plan, 263,586; Long Term Income Protection, 128,639; Employer Health Tax, 413,963; Supplementary Health and Hospital Plan, 129,890; Dental Plan, 122,086; Public Service Pension Fund, 1,384,810; Unfunded Liability—Public Service Pension Fund, 513,456; Unemployment Insurance, 390,438; Accounts under \$42,000—41,808.

Other Benefits: Maternity Leave Allowances, 80,046; Severance Pay, 362,614; Voluntary Exit Options, 204,398; Accounts under \$42,000—908.

Workers' Compensation Board, 10,109.

Payments to Other Ministries (\$83,827): Accounts under \$42,000—83,827.

Less: Recoveries from Other Ministries (\$73,225): Accounts under \$42,000—73,225.

Travelling Expenses (\$228,092)

Hon. F. Laughren, 3,074; Hon. R. Nixon, 6,610; B. Davies, 14,004; E. Clitheroe, 12,289; C. Slater, 8,633; Accounts under \$8,000—183,482.

Other Payments (\$51,178,454)

Materials, Supplies, etc. (\$44,470,203):

Apple Canada Inc., 88,492; Bowne of Toronto Inc., 105,537; Canada Post Corp., 155,878; Compugen Systems Ltd., 213,183; Computer Corp., 166,942; Concept System Supplies Ltd., 135,749; Crowntek Business Centres Inc., 389,141; Decima Research Ltd., 67,500; DRI/McGraw Hill, 73,282; Ecom Systems Ltd., 110,879; Entré Computer Centre, 108,137; Environics Research Group Ltd., 63,040; Gemesys Ltd., 100,803; Global Upholstery Co. Ltd., 44,225; Goldfarb Consultants, 250,000; Gordon Capital Corp., 148,143; Howarth and Smith Ltd., 171,259; IBM Canada Ltd., 244,786; Inter-City Papers Ltd., 142,848; Interware Systems Inc., 526,029; Microbest Computers Inc., 53,032; Ministries: Attorney General, 424,394; Culture and Communications, 117,791; Environment, 74,399; Government Services, 1,315,977; Management Board of Cabinet, 107,103; Natural Resources, 35,311,022; Solicitor

MINISTRY OF TREASURY AND ECONOMICS — Continued

General, 98,819; Tourism and Recreation, 120,824; Peat Marwick Stevenson and Kellogg, 130,924; Price Waterhouse Assoc., 239,513; QMS Canada Inc., 133,074; Receiver General For Canada, 240,765; Reff Inc., 366,994; Serials Management Systems Canada Ltd., 80,155; Standard and Poor's Corp., 67,550; Synerfax Inc., 89,370; Telecompute Integrated Systems Inc., 77,462; University of Toronto, 53,264; University of Waterloo, 228,786; Utlas International Canada, 43,617; Xerox Canada Inc., 498,726; Accounts under \$42,000—2,553,726.

Less: Recoveries from Other Ministries (\$1,262,937):

Attorney General, 45,390; Community and Social Services, 146,398; Energy, 77,756; Government Services, 72,486; Housing, 81,872; Industry, Trade and Technology, 64,148; Management Board of Cabinet, 540,120; Accounts under \$42,000—234,767.

Grants, Subsidies, etc. (\$6,613,427):

Other (\$8,113,427):

Conference Board of Canada, 141,440; Corporation of the City of Brampton, 3,000,000; Corporation of the Town of Little Current, 150,000; Ministries: Culture and Communications, 1,619,300; Tourism and Recreation, 390,044; Norfolk County Agricultural Society, 500,000; Ontario Development Corporation, 1,500,000; Town of Flamborough, 123,000; Town of Fort Erie, 300,000; Township of Sandwich West, 257,334; Accounts under \$105,000—132,309.

Less: Recoveries from Other Ministries (\$1,500,000): Northern Development and Mines, 1,500,000.

Loans and Investments (\$94,824):

Ontario Development Corporation, 94,824.

Total Other Payments	51,178,454
----------------------	------------

Statutory (\$4,642,587,173)

Minister's Salary (\$31,749)

Hon. F. Laughren October 1, 1990 to March 31, 1991	15,874
Hon. R. Nixon April 1, 1990 to September 30, 1990	15,875

Parliamentary Assistant's Salary (\$9,808)

D. Christopherson O	ctober 1, 1990 to March 31, 1991	4,904
D. Revcraft Ar	nril 1 1990 to September 30, 1990	4 904

Interest and Other Expenses on Provincial Debt (\$4,313,193,823)

Interest on Ontario Securities

Public Issues

Provincial Issues to Public	13,558,395	
Discount on Treasury Bills	11,927,250	
Less: Accrued Interest on Bonds	(9.326,199)	16,159,446

MINISTRY OF TREASURY AND ECONOMICS — Continued

Non-Public Issues		
Canada Pension Plan Investment Fund	1,441,314,212	
Teachers' Pension Fund	1,757,897,284	
Public Service Pension Fund	703,955,946	
Ontario Municipal Employees Retirement Fund	117,250,592	
Canada Mortgage and Housing Corporation	26,354,141	
Federal-Provincial Winter Capital Works	1,958,026	
The Municipal Marks Assistance Act		
The Municipal Works Assistance Act	415,570	
Federal-Provincial Employment Loans Federal-Provincial Special Development Loans	400,114 45,738	4 040 501 602
rederal-Provincial Special Development Loans	45,736	4,049,591,623
nterest on The Province of Ontario Savings Office Deposits		198,484,394
Therest of The Flovince of Orland Savings Office Deposits		130,404,034
Other Interest, Exchange, Discount and Commission:		
Loan Floatation:		
Underwriting commission on issue of debentures	13,125,000	
Discount and premiums on issue of debentures	(2,750,000)	
Underwriting commission, discount and premiums	,	
on Euro Bonds	6,728,544	
Other expenditures	639,255	
Interest rate and currency exchange agreements	(5,678,324)	
Interest on the Provincial Judges Benefits Fund	7,259,524	
Interest on the Legislative Assembly Retirement	.,_00,0	
Allowances Account	5,093,977	
Interest on the Superannuation Adjustment Fund—	0,000,077	
Ryerson	1,883,484	
Interest on the Deputy Ministers' Supplementary	1,005,404	
Benefit Account	1,449,692	
The Pits and Quarries Control Fund	5,006,117	
Motor Vehicle Accident Claims Fund	3,783,028	
	3,703,020	
Ministry of the Environment Sinking Fund for Recovery of Cost of Capital Assets	0.007.054	
	2,807,051	
Ministry of the Environment Reserve Fund for	1 000 407	
Renewal, Replacement and Contingencies	1,288,407	
Interest on bank overdraft	2,726,718	
Banking service charges	2,322,933	
Foreign exchange	1,162,280	
Personal Property Security Assurance Fund	1,089,202	
The Fund for Milk and Cream Producers	302,297	
Terry Fox Research Fund	196,828	
Bequests and Scholarships	183,168	
Premium on purchase of U.S. funds	(152,386)	
Financial Assurance Trust Fund—Environmental		
Protection Act	145,628	
General administrative expenses	115,914	
Waste Well Disposal Security Fund	81,886	
Public debt administration costs	62,976	
Queen Elizabeth II Ontario Scholarship Fund	56,995	
Ontario Agricultural Museum Trust Fund	8,137	
Assurance Fund—Land Titles Office	7,500	
Waste Disposal Sites Trust Fund	6,984	
Bank commission	3,554	
Ontario Police College Library Trust Fund	1,685	
Ontario Heritage Foundation	306	48,958,360
		4,313,193,823
		7,010,190,020

MINISTRY OF TREASURY AND ECONOMICS — Concluded

Pension and Related Benefit Funds (\$7,872,493)

Superannuation Adjustment Fund Allowances, Refunds, etc. (\$402,347)

Payments from Superannuation Adjustment Fund Account for the Retirement Pension Plan of Ryerson Polytechnical Institute	402,347	
Legislative Assembly Retirement Allowances Account Allowances, Refunds (\$3,774,107)		
Payments from Legislative Assembly Retirement Allowances Account	3,774,107	
Provincial Judges Benefits Fund Allowances (\$3,476,217)		
Payments from Provincial Judges Benefits Fund, the Courts of Justice Act	3,476,217	
Deputy Ministers' Supplementary Benefits Account Allowances (\$219,822)		
Payments from Deputy Ministers' Supplementary Benefits Account	219,822	
	7,872,493	
The Financial Administration Act—Write-Offs (\$321,479,300)		
Promissory notes from Stadium Corporation of Ontario Limited	321,479,300	
Summary of Expenditure		
Voted		
Salaries and Wages		
Employee Benefits 4,057,353 Travelling Expenses 228,092		
Other Payments		
Statutory	76,041,353 4,642,587,173	
Total Expenditure, Ministry of Treasury and Economics	\$4,718,628,526	

OFFICE RESPONSIBLE FOR WOMEN'S ISSUES

Hon. Anne Swarbrick, Minister Hon. Mavis Wilson, Minister

DETAILS OF EXPENDITURE

Voted

Salaries and Wages (\$5,759,519)

Temporary Help Services (\$87,565): Accounts under \$42,000—87,565.

Employee Benefits (\$1,103,746)

Payments for: Canada Pension Plan, 89,357; Group Life Insurance, 6,909; Long Term Income Protection, 25,479; Employer Health Tax, 18,435; Supplementary Health and Hospital Plan, 22,174; Dental Plan, 19,361; Public Service Pension Fund, 230,053; Unfunded Liability—Public Service Pension Fund, 162,111; Unemployment Insurance, 80,380; Accounts under \$42,000—3,147.

Other Benefits: Maternity Leave Allowances, 50,700; Severance Pay, 172,650; Voluntary Exit Options, 60,870.

Payments to Other Ministries (\$213,030): Accounts under \$42,000—213,030.

Less: Recoveries from Other Ministries (\$50,910): Accounts under \$42,000—50,910.

Travelling Expenses (\$161,653)

Hon, M. Wilson, 2,264; N. Alboim, 25; R.A. Honey, 14,717; Accounts under \$8,000—144,647.

Other Payments (\$12,309,927)

Materials, Supplies, etc. (\$6,814,427):

Apricot in Canada (A I C Computers), 221,065; Avebury Research, 80,775; Catalyst Research and Communications, 55,000; Crowntek Business Centres Inc., 79,320; D.J. Russell, 55,002; Denise Sedna House, 43,025; Ethnic Ad Inc., 54,235; Higdon Ormsby Design Assoc. Inc., 103,926; Infocentre Network, 131,328; Jamieson-Beals-Lalonde and Associates, 44,900; Media Buying Services Ltd., 405,685; Metro Labour-Education and Skills Training Program, 166,209; Middleton and Double Inc., 46,831; Milner Graphics, 42,439; Ministries: Attorney General, 1,027,200; Correctional Services, 820,473; Education, 182,094; Government Services, 249,589; Health, 100,527; Labour, 80,183; Solicitor General, 507,398; Mobius Media Corporation, 123,141; MPH Graphics Inc., 83,183; Pcanada Systems Inc., 46,211; Sylvia Novac, 65,000; University Copy, 42,924; Xerox Canada Inc., 43,835; Accounts under \$42,000—1,912,929.

Grants, Subsidies, etc. (\$5,495,500):

Ministries: Attorney General, 150,000; Citizenship, 545,997; Colleges and Universities, 150,000; Community and Social Services, 817,500; Education, 770,000; Health, 199,991; Municipal Affairs, 263,592; Northern Development and Mines, 216,527; Office Responsible for Native Affairs, 166,897; Accounts under \$105,000—2,214,996.

OFFICE RESPONSIBLE FOR WOMEN'S ISSUES -- Concluded

Statutory (\$20,846)

Minister's Salary (\$15,942)

Hon. A. Swarbrick October 1, 1990 to March 31, 1991 7 Hon. M. Wilson April 1, 1990 to September 30, 1990 7		
Parliamentary Assistant's Salary (\$4,904)		
D. Fleet April 1, 1990 to September 30, 1990 4,904		
Summary of Expenditure		
Voted Salaries and Wages Employee Benefits Travelling Expenses Other Payments	5,759,519 1,103,746 161,653 12,309,927	
Statutory	-	19,334,845 20,846
Total Expenditure, Office Responsible for Women's Issues		\$19,355,691