# MINISTRY OF AGRICULTURE AND FOOD

Hon. David Ramsay, Minister Hon. Jack Riddell, Minister

#### DETAILS OF EXPENDITURE

#### Voted

### Salaries and Wages (\$81,732,466)

Temporary Help Services (\$846,726):

DGS Personnel, 123,469; Kelly Services Ltd., 77,578; The People Bank, 112,530; Templus, 110,565; Management Board of Cabinet, 91,628; Accounts under \$40,000 — 330,956.

Less: Recoveries from Other Ministries and Agencies (\$1,140,258):

Northern Development and Mines, 113,455; Skills Development, 771,708; Accounts under \$40,000 — 255,095.

# **Employee Benefits (\$12,930,663)**

Payments for: Canada Pension Plan, 1,191,800; Group Life Insurance, 140,307; Long Term Income Protection, 694,756; Ontario Health Insurance Plan, 782,213; Employer Health Tax, 399,336; Supplementary Health and Hospital Plan, 597,167; Dental Plan, 437,985; Public Service Pension Fund, 4,393,762; Unfunded Liability — Public Service Superannuation Fund, 499,761; Unemployment Insurance, 1,702,211.

Other Benefits: Maternity Leave Allowances, 215,403; Attendance Gratuities, 238,970; Severance Pay, 717,204; Death Benefits, 10,879; Voluntary Exit Options, 681,591.

Workers' Compensation Board, 335,521.

Payments to Other Ministries (\$44,407): Accounts under \$40,000 — 44,407.

Less: Recoveries from Other Ministries (\$152,610):

Skills Development, 43,232; Accounts under \$40,000 — 109,378.

### Travelling Expenses (\$4,058,755)

Hon. David Ramsay, 29,640; Hon. Jack Riddell, 9,363; J. Cleary, 1,668; J. McGuigan, 697; G. Miller, 1,536; R. Burak, 5,152; C. Switzer, 389; D. K. Alles, 9,003; B. Barber, 8,560; D. Beattie, 9,608; K. Bereza, 8,582; J. R. Bird, 18,303; P. K. Blay, 24,736; K. G. Boyd, 7,677; K. D. Cameron, 8,978; M. L. Chartrand, 14,703; G. H. Collin, 14,363; J. D. Curtis, 13,958; J. R. Dalrymple, 9,550; L. L. Davies, 8,041; R. J. Demaray, 9,431; J. C. Drury, 8,105; R. Duckworth, 9,445; H. Ediger, 8,683; J. C. Fisher, 8,092; A. W. Forsyth, 8,240; R. Frank, 7,625; J. J. Gardner, 8,590; G. A. Garland, 8,485; P. Y. Gasser, 7,512; G. Gellner, 9,987; C. L. Goubau, 9,235; D. Gray, 10,408; J. J. Hagarty, 9,730; W. C. Haggart, 9,009; F. R. Hayward, 34,116; J. R. Heard, 8,063; J. N. Henry, 18,100; J. J. Heon, 10,574; G. S. Hooper, 10,079; D. G. Hope, 11,668; C. Horbasz, 7,707; G. A. Howlett, 9,765; K. M. Hubbs, 8,851; S. Humphries, 8,961; F. J. Ingratta, 15,301; C. M. Jacobs, 20,373; J. P. Johnson, 7,806; R. S. Kalbfleisch, 9,303; R. A. Kemp, 9,652; I. J. Kennedy, 10,852; B. J. Kennedy, 7,912; K. Knox, 9,389; W. A. Lawson, 8,587; M. K. Loh, 10,387; H. Luyken, 7,513; A. L. Maier, 7,510; S. J. Martin, 10,306; R. A. McKenzie, 18,501; K. McNabb, 8,212; D. McRory, 14,819; G. J. McTavish, 9,873; W. Y. Moore, 11,149; B. B. Murray, 9,659; J. C. Nixon, 7,730; H. Olechowski, 7,771; M. J. Paulhus, 12,677; H. C. Pauls, 9,935; J. R. Pettit, 14,893; P. J. Prochazka, 35,164; R. Quinton, 12,646; J. C. Rennie, 29,754; G. B. Richards, 16,137; K. R. Lavis, 8,013; P. E. Rzadki, 14,747; J. R. Sandever, 17,037; B. Seguin, 16,664; A. J. Stampfer, 18,062; J. D. Stone, 7,882; R. D. Stork, 19,124; E. J. Tomecek, 7,929; J. R. Uyenaka, 10,375; L. H. M. Vasarais, 7,613; G. G. Ward, 9,678; M. Warren, 11,937; A. W. Whitehead, 10,784; R. G. Wright, 11,492; Accounts under \$7,500 — 3,068,639.

#### Other Payments (\$383,567,511)

Materials, Supplies, etc. (\$65,518,039):

A and B Ford Auto Body Ltd., 48,097; Adcom Electronics Limited, 45,565; Ahearn and Soper Inc., 58,319; Albian Computer Systems Ltd., 101,337; D. Albin, 44,904; American Hospital Supply, 166,398; Ampol Data Systems, 41,789; Ansco Systems Consultants Inc., 125,842; Argue and Associates, 55,837; Bank of Montreal, 402,510; T. Beach, 74,967; Beauregard Printers, 40,317; B. Bedard, 131,192; Belisle Automobile

#### MINISTRY OF AGRICULTURE AND FOOD — Continued

Ltd., 62,592; Bell Canada, 2,364,382; M. Beveridge, 45,459; Bhimji Computer Consultants, 67,830; A. Brandenburg, 55,012; D. Broome, 45,003; G. and B. Campbell, 41,751; Canada Post Corporation, 895,835; Canadian Corps of Commissionaires, 45,818; Cable Assembly Systems Ltd., 64,848; Canadian Media Solutions Ltd., 657,687; Caledon Laboratories Ltd., 70,164; Canebsco Subscription Services Ltd., 164,293; Carleton Board of Education, 71,610; G. Carriere, 48,275; CDMV Inc., 86,086; C M Inc., 986,008; Commerce Press Inc., 76,324; Commission Hydro Electrique D'Alfred, 64,869; Compucentre, 733609 Ontario Inc., 63,674; Compugen Systems Ltd., 2,386,334; Compu-Redi, 72,425; Computer Corporation of America, 98,000; Coopers and Lybrand, 178,219; Coulter Electronics of Canada Ltd., 137,092; Crowntek Business Centre Inc., 611,315; Dale and Company Limited, 101,301; Data Distribution Services Inc., 131,605; Data Technologies Inc., 419,772; Dekko Computer Solutions, 48,245; DEL Equipment, 44,090; G. and A. Delanghe, 53,056; Deloitte and Touche-Haskins and Sells Associates, 135,368; Devereux Drainage Ltd., 69,445; DGS Personnel, 58,377; DI Associates Inc., 208,355; Dickey-John Canada Inc., 159,354; R. Dick, 58,387; Domco Food Services, 46,551; P.J.K. Durham, 43,656; Ebert Welding Limited, 43,785; N.A. Edgar, 57,901; W.J. English, 56,126; Epson Canada Limited, 53,772; Esso Petroleum Canada, 135,801; Fabro Enterprises Limited, 48,732; Farm Credit Corporation, 400,000; Farm Safety Association Inc., 47,911; J.L. Fisher Inc., 223,563; Fisher Scientific Limited, 320,534; Fleximation Systems Inc., 50,795; Freeway Ford Sales Ltd., 56,543; Gestetner Inc., 534,062; Gestetner Canada Limited, 121,112; Glengarry Biotech, 45,065; Global Upholstery Company Limited, 77,687; Grand and Toy Limited, 234,645; Green Valley Farms Inc., 64,996; Griffith Laboratories Limited, 253,146; D. Hall, 52,144; Halton Board of Education, 59,379; W.B. Hanna, 49,703; Harris Systems Limited, 56,439; C and C Hay, 40,848; Hewlett-Packard (Canada) Ltd., 253,936; High Quality Computer Services, 79,755; D. Hodgins, 60,990; Holiday Inn, 136,227; Huckabone, Shaw, O'Brien, Radley-Walters and Reimer, 95,680; International Business Machines Canada Limited, 70,656; Idexx Corporation, 52,665; Innova Envelope, 57,642; Inter City Papers Limited, 271,134; Intercan Truck and Trailer Leasing, 109,653; Inter-City Welding Supplies Limited, 67,496; D. Jack, 83,779; Ginty Jocius and Associates, 66,092; Johns Scientific Inc., 58,772; Kent County Board of Education, 47,019; Kerr-Progress Printing Limited, 53,807; Lambton Motors Ltd., 43,764; C. Lapierre Inc. 59,728; P. Lawson Travel, 225,883; Ed Learn Ford Sales Ltd., 84,084; R. J. Leroux Security Guards, 73,331; E.G. Lewin, 67,752; Librairie Trillium Inc., 42,328; Listowel Feed Mill (1988) Ltd., 272,157; Logical Access, 64,275; M.K. Loh, 46,492; Lord Farms, 50,854; MacPherson, Swire and Associate, 93,610; Magna Informatics, 154,415; Mandel Scientific Company Ltd, 54,417; Maple Grove (Kemptville) Ltd., 61,629; Marion's Contract Cleaning, 43,200; L. McClure, 79,203; McColl-Frontenac Inc., 63,607; B. McCulloch, 111,880; Media Buying Services Limited, 782,433; Memorex Telex Inc., 302,921; Mercury Press (Chatham) Ltd., 62,426; Microbest Computers Inc., 127,847; Milton Hydro Electric Commission, 55,171; Ministries: Attorney General, 580,760; Government Services, 7,477,686; Industry, Trade and Technology, 1,618,378; Management Board of Cabinet, 240,889; Natural Resources, 71,874; Model 204, Inc., 56,000; Moffitt Print Craft Limited, 59,959; Moon, Heath, Hamilton, Woolfrey and Farley in Trust, 610,000; J.L. Morgan, 40,200; Motion Lincoln Mercury Sales Ltd., 258,196; R. Mullin, 41,276; Multicolor Printing Limited, 77,649; NEC Canada, Inc., 167,160; Northern Telephone Limited, 57,955; Northern Microsolutions Ltd., 143,535; Nothers Awards and Identifications Ltd., 50,361; Nutritional Management Services Ltd., 140,108; Office Equipment Company of Canada Inc., 60,420; Ontario Milk Marketing Board, 77,749; Palmer Bonner BCP, 270,730; Parkway Ford Sales (Waterloo) Ltd., 101,594; Peat Marwick Stevenson and Kellogg, 49,462; Perception Media, 49,692; Perkin Elmer Canada Ltd., 99,576; Perth Motors Inc., 51,327; C.M. Peterson Company Ltd., 55,954; Petro-Canada Inc., 253,771; J. and N. Poel, 49,486; Phoenix Information Systems Ltd., 306,689; Wayne Pitman Ford Sales Limited, 99,856; Pitney Bowes, 163,432; Plantagenet Printing, 186,327; Polaris Consulting Services Ltd., 79,476; Postage By Phone, 232,851; Powerhouse Strategic Design Inc., 46,429; Professional Computer Consultants Group Ltd., 257,372; Purolator Courier Ltd., 227,739; Quiet Touch Computer Products Inc., 197,737; RBW Graphics, 70,229; Receiver General for Canada, 270,727; Reed Stenhouse Companies Limited, 128,411; Reff Incorporated, 930,992; Regal Constellation Hotel, 44,045, Richards Packaging Inc., 74,745; Rosenfeld Insurance, 51,380; P.A. Roy Insurance Brokers Inc., 41,935; Royal Agricultural Winter Fair, 49,536; Sales Support Company, 262,155; Shell Canada Limited, 195,279; SMW Advertising Ltd., 393,396; Spanyi and Associates, 67,555; Langdon Starr Inc., 83,692; STM Systems Corporation, 2,046,703; Sunoco Inc., 63,253; The Swail Group Inc., 67,062; Swiss Print and Graphics Limited, 126,899; Tab Products of Canada Limited, 74,919; Telecompute Business Centre, 82,702; Telecompute Integrated Systems Inc., 159,874; Texaco Canada Inc., 55,124; Translex Toronto, 55,866; Treleaven's (Lucknow) Feed Mill Ltd., 64,119; Tri-Graphic Printing Ottawa Limited, 55,836; United Co-operatives of Ontario Livestock Marketing Division, 73,888; Unionville Press Inc., 60,223; United Co-operatives of Ontario, 723,879; University of Guelph, 1,163,639; University of Waterloo, 44,113; M. Van Gassen, 50,403; Vanden Bussche Irrigation and Equipment Limited, 49,081; O and M Vandewynckel, 49,644; L. and E. Vantrigt, 42,581; Versa Services (A Division of VS Services Ltd.), 84,588; C and L Walkom, 51,497; P. Walsh, 56,286; Ward Mallette Chartered Accountants, 83,400; C.J. Watson, 187,333; Webcom Limited, 109,925; W.F. Wehenkel, 62,569; D.H. Weigand, 44,588; Wintersteiger America, Inc., 89,085; W. Janitorial Service,

#### MINISTRY OF AGRICULTURE AND FOOD — Continued

54,162; Xerox Canada Inc., 979,675; Accounts under \$40,000 — 22,842,014.

Less: Recoveries from Other Ministries and Agencies (\$1,559,563):

Environment, 40,953; Northern Development and Mines, 1,313,191; Accounts under \$40,000 — 205,419.

Grants, Subsidies, etc. (\$318,049,472):

Grants specified in Expenditure Estimates (\$176,350):

Royal Agricultural Winter Fair, 150,000; Ottawa Winter Fair, 26,000; College "Royals" Ontario Agriculture College, 350.

Grants, Other (\$317,873,122):

Grants (operating) to Ontario Grain Corn Council, (\$1,471).

Grants (Capital) re: Food Processing Assistance (\$1,335,333): Accounts under \$100,000 — 1,335,333.

Grants (Capital) re: Marketing Assistance Plan for Pork (\$1,794,263):

F.W. Fearman Company Ltd., 566,485; Jadee Meat Packers Ltd., 320,000; Piller Sausages and Delicatessens Ltd., 336,695; Quality Meat Packers Limited, 283,250; J.M. Schneider Inc., 287,833.

Grants (operating) re: Tobacco Producers Assistance Fund (\$6,500,000):

Grants (operating) re: Foodland Ontario Shared Cost (\$1,119,567): Accounts under \$100,000 — 1,119,567.

Grants (operating) re: Export Sales Aid (\$478,036): Accounts under \$100,000 — 478,036.

Grants (operating) re: Grape and Wine Adjustments Fund (\$20,059,147).

Grants (operating) re: Loan Guarantee (\$1,428,364): Ontario Development Corporation, 1,428,364.

Grants (operating) re: Sector Support Payments (\$422,589):

Ontario Sheep Marketing Agency, 100,000; Nestle Enterprises Ltd., 234,500; Accounts under \$100,000 - 88,089.

Grants (operating) re: Food Processing Assistance (\$6,734): Accounts under \$100,000 — 6,734.

Grants (operating) re: Ontario Stock Yards (\$236,012): Ministry of Municipal Affairs, 236,012.

Grants (operating) re: Sector Support payments (\$90,895): Accounts under \$100,000 — 90,895.

Grant Payments to University of Guelph re: Research Projects, Agricultural Services, Diploma Courses and other training programs (\$31,065,700).

Grants to Ontario Veterinary College (\$4,800,000).

Grants to Agricultural and Research Fund (\$2,000,000).

Grants to Food Systems 2002 Research Fund (\$800,000).

Grants to Red Meat II Research Fund (\$1,908,200).

Grants to Pork Industry Improvement Research Fund (\$700,000).

Grants to Land Stewardship Research Fund (\$750,000).

### MINISTRY OF AGRICULTURE AND FOOD - Continued

Grants re: Crop Introduction and Expansion Program (\$388,748): Accounts under \$100,000 — 388,748.

Grants to Rural Organizations and Services (\$1,683,399):

Named Grants (\$284.920):

Ontario Plowmen's Association, 127,920; Foundation for Rural Living, 75,000; Federated Women's Institute of Ontario, 25,000; Ontario Association of Agricultural Societies, 25,000; Junior Farmer's Association of Ontario, 32,000.

Other Grants to Rural Organizations (\$195,508):
Accounts under \$100.000 — 195,508.

Agricultural and Horticultural Societies (\$1,202,971): Accounts under \$100,000 — 1,202,971.

Less: Recoveries from Other Ministries (\$72,900): Accounts under \$100,000 — 72,900.

Grants re: Environmental Youth Corps Program (\$108,798): Accounts under \$100,000 — 108,798.

Grants (capital) re: Designated Area Veterinary Assistance (\$656,340): Accounts under \$100,000 — 656,340.

Grants to Ontario Dairy Herd Improvement Corporation (\$3,050,000).

Grants under the Drainage Act (\$5,655,705):

Townships (\$5,168,977):

Aldborough, 130,500; Bosanquet, 312,648; Maidstone, 140,358; Osgoode, 124,805; Tecumseth, 210,636; Tilbury East, 158,239; Accounts under \$100,000 — 4,091,791.

Towns (\$122,609):

Accounts under \$100,000 — 122,609.

Cities (\$217,334):

Stoney Creek, 211,684; Accounts under \$100,000 — 5,650.

Villages (\$13,682):

Accounts under \$100,000 — 13,682.

Conservation Authorities (\$62,345): Accounts under \$100,000 — 62,345.

Personal Payees (\$70,758):

Accounts under \$100,000 — 70,758.

Grants (capital) under the Ontario Soil Conservation and Environment Protection Program (\$3,919,510): Accounts under \$100,000 — 3,919,510.

Grants (capital) for Land Conservation Management (\$11,287,337): Accounts under \$100,000 — 11,287,337.

Less: Recoveries (capital) from Other Ministries (\$256,674): Environment, 256,674.

Grants (capital) re: Red Meat Industry Development (\$105,249): Cow Calf Program (\$31,751):

Accounts under \$100,000 — 31,751.

Stocker Slaughter Program (\$45,945): Accounts under \$100,000 — 45,945.

#### MINISTRY OF AGRICULTURE AND FOOD - Continued

Sheep Program (\$27,553): Accounts under \$100,000 — 27,553.

Grants (capital) re: Pork Industry Development (\$1,001,601): Accounts under \$100,000 — 1,001,601.

Grants (capital) re: Northern Ontario Agricultural Projects (\$177,930): Accounts under \$100,000 — 177,930.

Less: Recoveries (capital) from Other Ministries (\$177,930): Northern Development and Mines, 177,930.

Grants (capital) re: Tender Fruit Tree Planting Program (\$100,963): Accounts under \$100,000 — 100,963.

Grants (operating) re: Land Conservation Management (\$1,000,000): Ontario Soil and Crop Improvement Association, 1,000,000.

Grants (operating) re: Red Meat Industry Development (\$1,009,377):
Cow Calf Program (\$671,518):
Accounts under \$100,000 — 671,518.

Stocker Slaughter Program (\$7,930): Accounts under \$100,000 — 7,930.

Sheep Program (\$158,679): Accounts under \$100,000 — 158,679.

Farm Business Management Assistance (\$171,250): Accounts under \$100,000 — 171,250.

Grants (operating) re: Pork Industry Development (\$1,514,196):
Ontario Swine A.I. Association, 280,000; Accounts under \$100,000 — 1,234,196.

Grants (operating) re: Northern Ontario Agriculture Projects (\$428,757): Accounts under \$100,000 — 428,757.

Less: Recoveries from Other Ministries (\$420,509): Northern Development and Mines, 420,509.

Grants to Other Rural Organizations and Services (\$223,802):

Named Grants (\$103,041):

Elite Seed Potato Assistance, 28,201; Ontario Soil and Crop Improvement Association, 74,840.

Accounts under \$100,000 — 120,761.

Tile Drainage Debenture and Loans — Interest Subsidy to borrowers under Tile Drainage Act (\$3,807,639).

Tile Drainage Loans Northern Ontario (\$26,200): Accounts under \$100,000 — 26,200.

Capital Grants (\$1,098,979):
Agrinorth Program (\$419,545):
Accounts under \$100,000 — 419,545.

Less: Recoveries (capital) from Other Ministries (\$416,170): Northern Development and Mines, 416,170.

Seasonal Housing Assistance Program (\$645,604): Accounts under \$100,000 — 645,604.

#### MINISTRY OF AGRICULTURE AND FOOD - Continued

Ontario Beekeeping Industry Assistance Fund (\$450,000).

Operating Grants (\$206,050,801):

Farm Tax Rebate Program (\$145,880,649):

Cold Springs Farm Limited, 207,137; Cuddy International Corporation, 207,053; Accounts under \$100.000 -- 145,466,459.

Family Farm Interest Rate Reduction Program (\$13,148,530):

Accounts under \$100,000 — 13,148,530.

Farm Income Stabilization Program (\$20,091,296):

Ontario Tripartite Stabilization Fund: Hogs, 13,434,115; Slaughter Cattle, 4,416,777; Lambs, 55,048; Cow Calf, 104,983; White Beans, 899,571; Apples, 811,437; Coloured Beans, 153,873; Honey, 91,034; Onions, 124,458.

Beginning Farmers' Assistance Program (\$11,175,454):
Accounts under \$100,000 — 11,175,454.

Farm-Start Program (\$9,638,298):

Accounts under \$100,000 — 9,638,298.

Crop Disaster Relief Program (\$2,358,440): Accounts under \$100,000 — 2,358,440.

Operating Loan Guarantees Program (\$1,360,633):

Bank of Montreal, 243,006; Royal Bank of Canada, 974,334; Accounts under \$100,000 — 143,293.

The Ontario Junior Farmer Establishment Loan Corporation (\$369,664).

Ontario Beekeeping Industry Assistance Fund (\$300,000).

Rabies Indemnities (\$292,097):

Accounts under \$100,000 — 292,097.

Grants and Subsidies re: Livestock (\$194,906):

Accounts under \$100,000 — 194,906.

Wolf, Bear and Hunter Damage Compensation Payments (\$436,379): Accounts under \$100,000 — 436,379.

Grants re Guaranteed Bank Loans to Farmers and Interest Payments re Ontario Tornado Disaster Aid Program 1979 and Commercial Disaster Relief Program (\$39,385):

Various Banks under \$100,000 — 39,385.

Grants to Municipalities in Lieu of Taxes (\$50,532).

Livestock Drought Assistance Program (\$714,538):

Receiver General for Canada, 683,344; Accounts under \$100,000 — 31,194.

Municipal Taxes on A.R.D.A. owned property (\$9,493):

Accounts under \$100,000 — 9,493.

#### Statutory (\$40,021,989)

#### Minister's Salary (\$31,749)

Hon. David Ramsay	August 2, 1989 to March 31, 1990	21,050
Hon. Jack Riddell	April 1, 1989 to August 1, 1989	10,699

### MINISTRY OF AGRICULTURE AND FOOD - Concluded

### Parliamentary Assistant's Salary (\$14,860)

John C. Cleary	September 25, 1989 to March 31, 1990	5,052
Jim McGuigan	September 25, 1989 to March 31, 1990	5,052
Gordon Miller	April 1, 1989 to September 24, 1989	4,756

# Subsidy Payments to the Ontario Crop Insurance Fund (\$26,736,545)

### Payment of Guarantees under the Financial Administration Act (\$97,935)

Payments re: Guaranteed Bank Loans:

Canadian Imperial Bank of Commerce, 50,866; The Royal Bank of Canada, 47,069.

## Tile Drainage Debentures, The Tile Drainage Act (\$13,140,900)

### Tile Drainage Debentures:

Townships (\$11,674,500):

Aldborough, 102,300; Arran, 127,200; Arthur, 160,400; Ashfield, 218,600; Bosanquet, 138,300; Cambridge, 195,100; Chatham, 146,200; Dawn, 148,300; Downie, 182,800; Dunwich, 104,600; East Hawkesbury, 149,800; East Williams, 110,100; Ellice, 179,700; Enniskillen, 148,700; Finch, 119,900; Fullarton, 188,500; Grey, 101,100; Harwich, 109,500; Lancaster, 146,800; Logan, 130,000; London, 207,800; Maryborough, 114,400; Matilda, 135,100; McGillivray, 242,000; McKillop, 156,000; Mersea, 185,400; Moore, 171,500; Mornington, 147,800; Mountain, 191,500; Peel, 192,300; Plympton, 118,900; Raleigh, 144,200; Roxborough, 209,600; Russell, 164,700; Sombra, 186,500; South Plantagenet, 148,900; Tilbury East, 302,700; Tilbury North, 103,900; Warwick, 217,200; West Nissouri, 128,100; Winchester, 222,500. Accounts under \$100,000 — 5,075,600.

#### Regional Municipalities (\$864,100):

Haldimand-Norfolk, 200,600; Niagara, 163,200; Ottawa Carleton, 265,200; Waterloo, 142,600; Accounts under \$100,000 — 92,500.

Counties (\$574,200):


County of Oxford, 574,200.

Cities (\$28,100):

Accounts under \$100,000 — 28,100.

#### Summary of Expenditure

Voted	
Salaries and Wages	
Employee Benefits	
Travelling Expenses	
Other Payments	
Statutory	482,289,395 40,021,989
Total Expenditure, Ministry of Agriculture and Food	\$522,311,384



# OFFICE OF THE ASSEMBLY

#### DETAILS OF EXPENDITURE

#### Voted

#### Salaries and Wages (\$16,646,758)

Temporary Help Services (\$425,255):

Management Board of Cabinet, 239,268; PD Bureau, 47,124; TOSI, 69,887; Accounts under \$40,000 — 68,976.

# Employee Benefits (\$2,791,084)

Payments for: Canada Pension Plan, 189,955; Group Life Insurance, 22,908; Long Term Income Protection, 56,904; Ontario Health Insurance Plan, 124,821; Employer Health Tax 83,512; Supplementary Health and Hospital Plan, 78,665; Dental Plan, 74,271; Public Service Pension Fund, 723,517; Unfunded Liability - Public Service Superannuation Fund, 213,227; Unemployment Insurance, 270,486.

Other Benefits: Maternity Leave Allowance, 45,374; Severance Pay, 96,370; Voluntary Exit Options, 154,912.

Workers' Compensation Board, 5,777.

Payments to Other Ministries (\$650,385):

Government Services, 623,559; Accounts under \$40,000 — 26,826.

### Travelling Expenses (\$149,607)

C. DesRosiers, 4,072; H. Edighoffer, 2,490; J. Poirier, 6,053; Accounts under \$7,500 — 136,992.

## Other Payments (\$64,385,671)

Materials and Supplies (\$19,525,705):

Apple Canada Inc., 121,338; Artistic Stationery Company Ltd., 157,069; Ault Dairies, Division of Ault Foods Limited, 40,818; Bell Canada, 103,588; Canada Packers Inc., 49,483; Charlez Translation Ltd., 43,715; Commerce Press Inc., 44,427; Corel Systems Corporation, 164,007; John Coutts Library Services Ltd., 40,669; Datapoint Canada Inc., 468,026; Davis Printing (1981) Ltd., 52,809; Day Advertising Group Inc., 98,879; Del Charters Litho Inc., 487,649; ELC Conference Communications Ltd., 70,112; Entré Computer Centre, 267,275; GEAC Canada Limited, 71,994; General Printers, 99,179; Hamilton Computer Sales and Rentals, 331,999; Heritage Press Co. Ltd., 185,615; Hickeson-Langs Supply Company, Division of Oshawa Holdings Limited, 45,547; Hurley Printing Company Inc., 115,439; Inter City Papers Ltd., 69,228; International Business Machines Canada Ltd., 86,125; Mactronix Limited, 41,178; Micromedia Ltd., 64,570; Ministries: Culture and Communications, 1,067,814; Government Services, 7,378,061; Solicitor General, 146,603; Treasury and Economics, 142,329; National Press Ltd., Fine Printers and Lithographers, 85,975; Noble Scott Company, 719,208; Patrick Office Inc., 70,244; Pro-Art Graphics, 718,775; Purolator Courier Ltd., 43,030; St. Lawrence Foods, 69,997; Sous-Titrage Plus Inc., 57,038; Telesis Systems Inc., 49,804; Thistle Printing Ltd., 219,616; TV Ontario, 1,481,908; Twin Offsett Ltd., 470,142; Ultra Premium Marketing Inc., 134,770; University of Toronto Press Printing Division, 597,115; Wang Canada Ltd., 171,131; Xerox Canada Inc., 216,801; Accounts under \$40,000 — 3,235,243.

Less: Recoveries from Sales and Miscellaneous Deposits (\$870,637): Food and Beverage/Gift Shop Services, 868,731; Accounts under \$40,000 — 1,906.

Allowance for Mr. Speaker in lieu of contingencies (\$14,912): Honourable H. Edighoffer, 14,912.

Transfer Payments (\$159,120):

Canadian Political Science Association re: Legislative Interns, 159,120.

Members' and Caucus Support Services (\$24,841,767):

Salaries and Wages (\$19,226,865):

Temporary Help Services (\$189,147):

Management Board of Cabinet, 91,023; Accounts under \$40,000 — 98,124.

#### OFFICE OF THE ASSEMBLY - Continued

Employee Benefits (\$2,693,375):

Payments for: Canada Pension Plan, 311,705; Group Life Insurance 36,502; Long Term Income Protection, 90,260; Ontario Health Insurance Plan, 178,204; Employer Health Tax, 121,818; Supplementary Health and Hospital Plan, 120,559; Dental Plan, 113,461; Public Service Pension Fund, 992,404; Unemployment Insurance, 450,097.

Other Benefits: Maternity Leave Allowance, 38,799; Severance Pay, 214,733; Voluntary Exit Options, 510.

Workers' Compensation Board, 24,323.

Travelling Expenses (\$235,218):

D. Innes, 8,549; W. Murray, 9,682; Accounts under \$7,500 — 216,987.

Materials and Supplies (\$2,686,309):

AM International Inc., 178,256; Apple Canada Inc., 87,833; AB Dick Company of Canada, 70,584; Buntin Reid Paper, 101,466; Datapoint Canada Inc., 124,018; Digital Equipment of Canada, 94,106; Entré Computer Centre, 168,880; Environics Research Group Ltd., 63,000; Hamilton Computer Sales and Rentals, 141,288; Inter City Papers Ltd., 42,023; SMED Manufacturing Inc., 43,617; Telesis Systems Inc., 70,673; Xerox Canada Ltd., 168,243; Accounts under \$40,000 — 1,332,322.

Members' Indemnities and Allowances, Accommodation and Travel (\$10,626,818):

Indemnities (\$5,636,837):

129 Members at \$43,374 per annum, 5,595,246; 1 Member at \$41,591, 41,591.

Additional Indemnities (\$212,642):

Leader of the Opposition - R. Rae, 31,749; Leader of the Progressive Conservative Party - A. Brandt, 17,582; Opposition House Leader - D.R. Cooke, 12,127; Opposition Deputy House Leader - R. Grier, 5,995; Speaker - Hon. H. Edighoffer, 23,436; Deputy Speaker and Chairman of the Committees of the Whole House - J. Poirier, 9,808; Deputy Chairman of the Committees of the Whole House - M. Breaugh, 3,228; S. Cureatz, 3,228; M. Ray, 3,601; Chief Government Whips - D. Reycraft, 4,086; E.J. Smith 8,039; Deputy Government Whips - B. Nixon, 2,078; M. Roberts, 6,259; Government Whips - M. Bossy, 2,906; H. Daigeler, 2,906; R. Lipsett, 2,906; K. MacDonald, 3,087; G. Matrundola, 3,087; J. Sola, 3,087; Government Caucus Chairman - M. Roberts, 8,307; Chief Opposition Whips - D. Reville, 8,551; Opposition Caucus Chairman - B. Wildman, 8,311; Opposition Whips - R. Allen, 1,499; B. Charlton, 1,499; B. Wildman, 4,319; Chief Progressive Conservative Party Whip - E.L. Eves, 5,132; N. Villeneuve, 2,092; Progressive Conservative Caucus Chairman - J. Johnson, 7,480; Progressive Conservative Party House Leader - E. Eves, 2,551; M. Harris, 6,875; Progressive Conservative Deputy House Leader - M. Marland, 1,362; Progressive Conservative Party Whip - J. Johnson, 4,106; J. Pollock, 1,363.

Chairmen and Vice Chairmen of Standing and Select Committees (\$89,412):

M. Brown, 1,328; B. Callahan, 6,09; S. Campbell, 2,207; B. Chiarelli, 3,297; D.R. Cooke, 2,823; D. Cousens, 1,328; W. Elliott, 2,794; H.A. Epp, 6,178; F. Faubert, 1,328; A. Furlong, 4,999; R. Kanter, 1,328; F. Laughren, 6,177; L. Lebourdais, 1,328; B. Mackenzie, 1,328; S. Mahoney, 3,253; G. McCague, 3,369; C. McClellan, 1,328; D. McGuinty, 1,091; A. McLean, 5,313; F. Miclash, 1,328; L. Munro, 1,328; D. Neumann, 4,132; C. Nicholas, 2,808; Y. O'Neil, 3,180; H. Pelissero, 3,253; E. Philip, 6,178; G. Pouliot, 1,328; M. Ray, 1,310; N. Sterling, 2,176; B. Sullivan, 2,207; M. Velshi, 3,297.

Allowance for Expenses (\$1,890,640):

129 Members at \$14,548, 1,876,692; 1 Member at \$13,948, 13,948.

Leaders' Allowance (\$16,371):

Hon. D. Peterson, 8,185; R. Rae, 5,458; A. Brandt, 2,728.

Members' Benefits (\$404,885):

Payments for: Canada Pension Plan, 70,172; Group Life Insurance, 72,327; Long Term Income Protection, 16,577; Ontario Health Insurance Plan, 60,005; Employer Health Tax, 47,215; Supplementary Health and Hospital Plan, 54,163; Dental Plan, 62,739.

Other Benefits: Death Benefits, 21,687.

#### OFFICE OF THE ASSEMBLY - Continued

Accommodation and Travel (\$2,376,031):

Members' Accommodation and Travel Expenses, 2,376,031.

Constituency Offices (\$3,405,834):
Travelling Expenses (\$113,371):
Accounts under \$7,500 — 113,371.

Materials and Supplies (\$3,292,463).

### Committees (\$1,019,273):

Per Diem Allowances for Meeting Expenses (\$263,743):

P. Adams, 3,432; R. Allen, 1170; B. Ballinger, 2,808; C. Beer, 156; K. Black, 234; M. Bossy, 1,482; M. Breaugh, 4.602; M. Brown, 2.730; M. Bryden, 468; R. Callahan, 5,076; S. Campbell, 3,066; D. Carrothers, 4,788; B. Charlton, 2,106; B. Chiarelli, 990; J. Cleary, 2,496; D.R. Cooke, 2,022; D.S. Cooke, 546; J. Cordiano, 1,716; D. Cousens, 1,170; D.E. Cunningham, 3,822; S. Cureatz, 6,162; A. Curling, 1,794; H. Daigeler, 2,730; M. Dietsch, 6,084; J. Eakins, 78; W. Elliot, 1,428; H.A. Epp, 4,002; E.L. Eves, 1,326; M. Farnan, 4,290; F. Faubert, 3,120; J. Fawcett, 2,574; R.E. Ferraro, 936; D. Fleet, 2,808; E. Fulton, 702; A. Furlong, 3,270; B. Grandmaître, 390; R. Grier, 702; R. Haggerty, 2,730; H. Hampton, 1,248; M. Harris, 780; J. Henderson, 390; C. Hošek, 1,326; C. Jackson, 5,070; J. Johnson, 2,808; R. Johnston, 3,588; R. Kanter, 1,092; V. Kerrio, 468; K. Keyes, 2,808; P. Kormos, 3,198; T. Kozyra, 5,694; F. Laughren, 5,760; L. Lebourdais, 3,705; L. Leone, 780; R. Lipsett, 2,496; T. Lupusella, 2,028; K. MacDonald, 390; R. Mackenzie, 2,886; S. Mahoney, 2,874; M. Marland, 4,212; S. Martel, 2,730; G. Matrundola, 2,028; G. McCague, 1,716; C. McClelland, 3,042; J. McGuigan, 2,340; D. McGuinty, 2,340; A. McLean, 5,706; F. Miclash, 3,042; G. Miller, 2,652; G. Morin, 312; K. Morin-Strom, 5,304; L. Munro, 2,028; D. Neumann, 3,552; C. Nicholas, 2,790; B. Nixon, 3,042; S. Offer, 468; Y. O'Neill, 3,828; B. Owen, 1,950; H. Pelissero, 5,022; E. Philip, 5,256; J. Pollock, 1,638; C. Polsinelli, 2,418; D. Poole, 3,972; A. Pope, 78; G. Pouliot, 1,872; M. Ray, 1,794; D. Reville, 1,014; D. Reycraft, 3,744; J. Riddell, 2,418; M. Roberts, 2,496; R. Runciman, 3,198; T. Ruprecht, 858; D.W. Smith, 2,418; E.J. Smith, 936; J. Sola, 3,042; L. South, 1,786; N. Sterling, 7,176; N. Stoner, 2,028; B. Sullivan, 2,268; C. Tatham, 2,184; M. Velshi, 3,042; N. Villeneuve, 4,524; C. Wildman, 2,652; D.J. Wiseman, 3,432.

Travelling Expenses (Members of Provincial Parliament) (\$306,992):

P. Adams, 3,226; R. Allen, 1,247; B. Ballinger, 3,273; C. Beer, 54; K. Black, 27; M. Bossy, 1993; M. Breaugh, 1,927; M. Brown, 5,483; M. Bryden, 536; R. Callahan, 6,852; S. Campbell, 5,131; D. Carrothers, 4,484; B. Charlton, 772; B. Chiarelli, 1,241; J. Cleary, 2,926; D.R. Cooke, 1,259; D.S. Cooke, 397; J. Cordiano, 640; D. Cousens, 1,679; D. Cunningham, 2,995; S. Cureatz, 5,156; A. Curling, 801; H. Daigeler, 4,124; M. Dietsch, 11,340; J. Eakins 15; W. Elliot, 1313; H.A. Epp, 3,270; E.L. Eves, 1,613; M. Farnan, 2,952; F. Faubert, 2,047; J. Fawcett, 4,011; R.E. Ferraro, 2,214; D. Fleet, 3,329; E. Fulton, 410; A. Furlong, 3,946; B. Grandmaître, 749; R. Grier, 131; R. Haggerty, 1.631; H. Hampton, 3,402; M. Harris, 1,145; J. Henderson, 161; C. Hosek, 1,192; C. Jackson, 4,519; J. Johnson, 1,707; R. Johnston, 2,596; R. Kanter, 351; V. Kerrio, 565; K. Keyes, 3,123; P. Kormos, 3,983; T. Kozyra, 9,807; F. Laughren, 7,527; L. Lebourdais, 3,235; L. Leone, 270; R. Lipsett, 2,842; T. Lupusella 702; K. MacDonald, 328; R. Mackenzie, 5,267; S. Mahoney, 3,433; M. Marland, 6,193; S. Martel, 4,373; G. Matrundola, 2,228; G. McCague, 1,055; C. McClelland, 4,444; J. McGuigan, 3,194; D. McGuinty, 2,676; A. McLean, 3,839; F. Miclash, 5,912; G. Miller, 2,652; G. Morin, 1,195; K. Morin-Strom, 8,066; L. Munro, 3,944; D. Neumann, 1,874; C. Nicholas, 2,647; B. Nixon, 3,181; S. Offer, 287; Y. O'Neill, 4,463; B. Owen, 1,458; H. Pelissero, 7,329; E. Philip, 5,099; J. Pollock, 1,138; C. Polsinelli, 1,937; D. Poole, 2,331; A. Pope, 10; G. Pouliot, 3,600; M. Ray, 2,738; D. Reville, 388; D. Reycraft, 3,316; J. Riddell, 3,949; M. Roberts, 2,945; R. Runciman, 4,134; R. Ruprecht, 550; D.W. Smith, 3,255; E.J. Smith, 379; J. Sola, 3,555; L. South, 1,887; N. Sterling, 12,302; N. Stoner, 3,665; B. Sullivan, 3,116; C. Tatham, 2,323; M. Velshi, 2,371; N. Villeneuve, 7,244; C. Wildman, 5,357; D.J. Wiseman, 7,044.

Travelling Expenses (Non Members) (\$92,964): Accounts under \$7,500 — 92,964.

Materials and Supplies (\$355,574):

Day Advertising Group Inc., 121,748; Ministry of Government Services, 69,155; Accounts under \$40,000—164,671.

#### OFFICE OF THE ASSEMBLY - Continued

(Note: Total Expenditures Above of (\$1,019,273): Restated by Committee:

Standing Committee on Administration of Justice, 53,483; Standing Committee on Estimates, 1,885; Standing Committee on Finance and Economic Affairs, 97.125; Standing Committee on General Government, 130,919; Standing Committee on Government Agencies, 97,291; Standing Committee on the Legislative Assembly, 56,532; Standing Committee on the Ombudsman, 25,051; Standing Committee on Public Accounts, 95,772; Standing Committee on Regulations and Private Bills, 18,152; Standing Committee on Resources Development, 192,595; Standing Committee on Social Development, 64,727; Special Committee on the Parliamentary Precinct, 50; Select Committee on Education, 110,795; Select Committee on Energy, 57,788; Select Committee on Constitutional and Intergovernmental Affairs, 17,108.)

Commission on Election Finances (\$1,137,270):

Salaries and Wages (\$477,676):

Temporary Help Services (\$3,018): Accounts under \$40,000 — 3,018.

Employee Benefits (\$67,338):

Payments for: Canada Pension Plan, 5,890; Group Life Insurance, 789; Long Term Income Protection, 1,949; Ontario Health Insurance Plan, 3,451; Employer Health Tax, 2,852; Supplementary Health and Hospital Plan, 2,606; Dental Plan, 2,453; Public Service Pension Fund, 25,218; Unemployment Insurance, 8,252.

Other Benefits: Maternity Leave, 2,423; Voluntary Exit Options, 11,455.

Travelling Expenses (\$18,476):

Accounts under \$7.500 — 18.476.

Materials and Supplies (\$573,780):

Nayman Grabowski, 41,850; Ministry of Government Services, 143,507; Stockwood Blair Spies and Ashby, 65,182; Accounts under \$40,000 — 365,573.

Less: Miscellaneous Recoveries (\$42,332).

Information and Privacy Commission (\$3,396,939):

Salaries and Wages (\$2,105,291):

Temporary Help Services (\$54.621):

Accounts under \$40,000 — 54,621.

Employee Benefits (\$263,774):

Payments for: Canada Pension Plan, 24,606; Group Life Insurance, 3,460; Long Term Income Protection, 8,543; Ontario Health Insurance Plan, 15,364; Employer Health Tax, 11,777; Supplementary Health and Hospital Plan, 11,349; Dental Plan, 10,689; Public Service Pension Fund, 106,307; Legislative Assembly Retirement Allowances Account, 10,474; Unemployment Insurance, 35,617.

Other Benefits: Severance Pay, 25,453.

Workers' Compensation Board, 135.

Travelling Expenses (\$43,949):

S.B. Linden, 8,160; Accounts under \$7,500 — 35,789.

Materials and Supplies (\$983,925):

Charlez Translation Limited, 47,254; Commerce Press Inc., 52,235; Krugarand Corporations, 314,978; Reff Incorporated, 48,011; Crowntek Business Centres Inc., 112,939; Accounts under \$40,000 — 408,508.

Commission on Conflict of Interest (\$258,033):

Salaries and Wages (\$52,504).

Employee Benefits (\$6,142):


Payments for: Canada Pension Plan, 584; Group Life Insurance, 95; Long Term Income Protection, 234; Ontario Health Insurance Plan, 268; Employer Health Tax, 329; Supplementary Health and Hospital Plan, 312; Dental Plan, 294; Public Service Pension Fund, 3,109; Unemployment Insurance, 917.

\$85,964,233

# OFFICE OF THE ASSEMBLY — Concluded

Travelling Expenses (\$805): Accounts under \$7,500 — 805.		
Materials and Supplies (\$198,582): G. T. Evans, 100,785; Ministry of Government Services, 54,667; Accounts up	nder \$40,000 — 43	3,130.
Total Other Payments		64,385,671
Statutory (\$1,991,113)		
Contributions To The Legislative Assembly Retirement Allowances Acco	ount (\$1,991,113)	
Payment to the account		1,991,113
- Summary of Expenditure		
Voted		
Salaries and Wages	16,646,758	
Employee Benefits	2,791,084	
Travelling Expenses	149,607	
Other Payments	64,385,671	
Statutory		83,973,120 1,991,113

Total Expenditure, Office of the Assembly .....



# MINISTRY OF THE ATTORNEY GENERAL

Hon. I. G. Scott, Minister

### DETAILS OF EXPENDITURE

### Voted

### Salaries and Wages (\$227,119,930)

Temporary Help Services (\$6,214,038):

CDI Temporary Services Ltd., 40,259; Consider Us Personnel Inc., 57,176; DSG Group, 397,353; Drake Office Overload, 138,757; Eleanor Michael Personnel Inc., 84,225; Jackie Holmes Personnel, 43,516; Kent Legal, 78,857; Kelly Girl Service of Canada Ltd., 44,315; Legal Personnel Consultants, 247,341; Linda Kaye and Associates Inc., 74,337; Ministries: Government Services, 85,301; Intergovernmental Affairs, 67,238; Labour, 128,294; Management Board of Cabinet, 1,602,354; Office Automation, 59,246; P D Bureau (England), 1,856,436; Profile Consultants, 43,698; Read, Davis, Walker Management Ltd., 126,935; Staffing Consultants Limited, 110,187; Temporarily Yours, 98,707; Thorek/Scott and Partners, 168,237; TOSI Temporary Office Service Inc., 106,324; Tower Total Personnel Service Inc., 59,742; Vary-Staff Limited, 103,620; Accounts under \$40,000 — 391,583.

## **Employee Benefits (\$32,816,885)**

Payments for: Canada Pension Plan, 2,703,003; Group Life Insurance, (360,731); Long Term Income Protection, 1,306,773; Ontario Health Insurance Plan, 1,637,555; Employer Health Tax, 1,045,363; Supplementary Health and Hospital Plan, 1,224,488; Dental Plan, 960,033; Provincial Judges' Benefit Fund, 6,196,000; Public Service Pension Fund, 9,428,845; Unfunded Liability — Public Service Superannuation Fund, 1,051,794; Unemployment Insurance, 3,175,102.

Other Benefits: Maternity Leave Allowances, 406,372; Attendance Gratuities, 771,386; Severance Pay, 2,286,150; Death Benefits, 30,833; Voluntary Exit Options, 838,577.

Workers' Compensation Board, 115,342.

### Travelling Expenses (\$5,964,893)

Hon. I. G. Scott, 10,169; R. F. Chaloner, 6,505; R. J. Abbey, 10,152; J. Adams, 9,181; C. B. Allott, 22,130; H. T. Andrews, 13,578; A. S. Badiere, 9,161; P. A. Bailey, 9,100; A. B. Ball, 11,331; J. D. Bark, 9,145; P. A. Barnes, 7,597; R. N. Beaudoin, 21,771; N. Belair, 9,605; P. R. Belanger, 7,961; A. M. Belzile, 8,416; M. N. Bernstein, 12,851; A. Birkenmayer, 9,480; H. Blackley, 7,840; W. J. Blacklock, 14,360; R. E. Bogusky, 14,179; L. Brossard, 9,963; D. W. Brown, 13,359; L. M. Budzinsky, 8,489; E. C. Burton, 23,921; J. H. Caldbick, 9,747; H. J. Campbell, 10,924; G. A. Campbell, 8,019; B. Cavion, 30,200; L. Cavion, 12,757; A. J. Chapman, 11,863; W. S. Chmiel, 17,373; J. A. Clarke, 7,519; A. J. Clement, 26,061; M. Clement, 34,421; G. E. Cloutier, 22,787; W. W. Cohen, 14,020; D. S. Colbourne, 10,783; J. Corelli, 7,902; J. A. Cousineau, 9,269; J. E. Crawford, 11,455; E. F. Crossland, 17,883; R. D. Cummine, 9,679; J. A. Currie, 9,673; R. A. Dafoe, 10,943; J. F. Dale, 13,679; A. Delfino, 11,894; G. F. Demarco, 9,050; T. Dier, 8,074; N. S. Douglas, 14,570; C. Dufresne, 14,796; P. W. Dunn, 17,226; E. Earle-Renton, 14,022; B. P. Evans, 8,295; J. D. Evans, 22,295; R. H. Fair, 8,521; D. Fairgrieve, 9,189; B. R. Farmer, 14,047; W. F. Fitzgerald, 9,759; K. E. Fournier, 16,588; R. N. Fournier, 27,228; D. G. Fraser, 12,746; D. L. Fuller, 15,653; J. M. Gammell, 8,711; M. J. Gauyreau, 12,648; L. S. Geiger, 7,746; P. S. Glowacki, 15,967; B. J. Gover, 10,170; R. R. Griffis, 8,976; A. L. Guay, 15,732; T. Hall, 17,696; A. M. Hamilton, 7,523; A. Hardiejowski, 8,075; C. R. Harris, 10,240; G. A. Harron, 11,301; J. D. Hay, 13,354; F. C. Hayes, 11,919; S. C. Hill, 8,261; M. Hogan, 8,182; P. H. Howden, 13,159; D. C. Hunt, 8,678; R. G. E. Hunter, 19,856; P. W. Hurrell, 12,200; D. R. Inch, 11,907; R. A. Ingram, 9,472; M. E. Johnson, 10,241; W. S. Johnson, 12,293; J. B. Johnston, 17,906; N. M. Katary, 11,640; G. F. Keay, 11,917; G. A. Keefer, 12,601; S. E. Kingstone, 9,506; D. K. Kirkland, 14,058; G. R. Kunnas, 10,569; R. Lajoie, 11,900; R. Lalande, 16,375; Var Lampkin, 8,235; H. H. Lancaster, 18,210; G. S. Lapkin, 13,749; R. M. Le Sarge, 8,047; W. Lee, 9,393; N. Lewsey, 28,366; M. T. Linhares de Sousa, 8,850; J. Little, 14,916; B. W. Long, 12,636; R. S. Mackenzie, 21,688; W. G. Mahaffy, 11,392; R. G. Masse, 13,688; A. A. Mazurski, 19,413; J. McAdam, 9,264; D. E. McGarry, 7,503; L. J. McGuigan, 11,748; B. W. McLoughlin, 10,034; G. E. Michel, 17,473; H. M. Mick, 10,800; J. Mills, 15,878; D. Mitchell, 15,054; R. B. Mitchell, 8,968; C. L. Mocha, 12,969; L. T. Montgomery, 7,678; W. R. Morency, 12,630; R. N. Morris, 13,100; H. F. Morton, 16,977; M. W. Newell, 10,467; L. A. Nicol, 11,877; L. M. Ottley, 10,611; L. H. Owen, 9,001; R. D. Owen, 13,270; H. S. Paisley, 11,126; C. H. Paris, 13,453; J. C. Pearson, 8,916; C. E. Perkins, 7,925; G. J. Petmanis, 9,738; J. H. Reynolds, 9,801; L. M. Rochester, 10,971; R. W. Rodman, 13,949; M. A. Rosenberg, 14,508; R. A. Ross, 10,844; L. D. Rossi, 13,847; M. Rupic, 12,744;

D. L. Santo, 8,017; W. M. Saranchuk, 13,208; J. H. Searle, 10,550; M. D. Segal, 11,899; A. D. Sheffield, 12,650; H. W. Silverman, 8,589; S. M. Spiegel, 7,616; D. Stanton, 7,915; R. E. Stauth, 8,049; J. Stein, 9,280; S. Stewart, 8,249; P. D. Stunt, 8,335; G. W. Swayze, 9,619; D. A. Thomas, 7,929; T. C. Tierney, 14,800; J. R. Tomlinson, 11,087; M. W. Tuck, 9,074; M. B. Walker, 8,965; R. J. Walmsley, 7,708; R. J. Walneck, 18,072; F. W. Watty, 8,247; A. R. Webster, 17,939; B. R. Whetham, 12,979; F. D. White, 8,838; P. G. Wilkes, 10,591; T. M. Wood, 8,002; T. Yao, 9,294; R. A. Young, 9,735; H. E. Zimmerman, 8,099; Accounts under \$7,500 — 3,905,918.

### Other Payments (\$223,174,935)

Materials, Supplies, etc. (\$101,547,277):

AB Dick Co., of Canada Ltd., 76,560; AVO Systems, 52,476; P. Abinakle, 50,588; ABS Group Inc., 52,907; Accuforms, 136,864; Air Canada, 85,538; Ampere-Edko Limited, 112,333; F. J. Amyotte, 48,426; Andrea Starr Reporting, 56,429; D. Angelidis, 46,158; R. R. Anger, 65,920; Arrow Electronics Canada Ltd., 79,607; The Arthur Press (1978) Ltd., 44,268; Artistic Stationery Company Ltd., 162,368; Associates in Psychiatry, 63,596; Aston Berg Kennedy and Morri, 42,106; AT and T Canada Inc., 89,446; Atchison and Denman Court Reporting Services Ltd., 60,469; Babbco Office Services Ltd., 171,426; G. J. Barker, 44,376; Barry Office Services Ltd., 79,803; Bay Consulting Group Inc., 52,339; M. Belanger, 47,178; R. M. Belcastro, 54,182; Bell Canada, 2,601,216; Bell Information Systems, 379,546; Bell Technical Services, 68,166; J. C. Benson, 48,109; T. Bera, 43,345; J. M. Bondy, 42,424; A. E. Bonkalo, 48,821; M. E. Boose, 47,352; B. L. Booth, 46,330; Borden and Elliot, 42,625; Bowden's Information Services, 50,433; A. Brandon, 43,710; W. H. Brownell, 42,325; J. K. Brownridge, 40,676; Business Data Processing Ltd., 114,936; Butterworths and Co. (Canada) Ltd., 237,125; Calcan Office Automation, 73,761; Canada Law Book Ltd., 1,155,478; Canada Post Corporation, 2,020,819; Canadian Institute for Advanced Legal Studies, 50,223; Canadian Media Solutions Resources Inc., 644,283; Capri Chair, 55,252; The Carswell Company Ltd., 1,242,298; W. Casey Company, 42,297; Cassels, Brock and Blackwell, 154,218; Canadian Corps of Commissionaires, 2,209,121; Chenier Abell Lebel and Moore, 54,528; Choice Information Systems, 60,000; Churchill LePage and Co., 40,977; City of Ottawa, 60,248; Clarke Institute of Psychiatry, 2,448,031; J. E. Clement, 43,599; Clove Computers Ltd., 77,394; Co-op Cabs Associated Toronto, 43,186; S. Cohen, 41,965; Compugen Services Inc., 572,301; Computer Partners International (1986) Ltd., 111,355; Computerland, 261,256; B. Connolly, 48,928; Cotech Computers Inc., 92,842; E. A. Cowie, 106,858; N. Crisante, 50,983; Crowntek Business Centres, 74,995; Croydon Furniture Systems Ltd., 233,951; P. A. Cumming, 56,461; Dr. J. J. Curtin, 53,794; DMR and Associates, 1,643,013; D. Shuter Robes Ltd., 125,926; D. S. Woodwork Ltd., 68,935; Dasco Data Products Ltd., 43,100; Data Business Forms, 152,384; Datafile Limíted, 230,389; The Delta Chelsea Inn, 44,378; Direct Software Services Inc., 106,925; Diversified Business Communications Ltd., 54,251; W. B. Donaldson, 47,595; J. P. Dow, 43,660; Durham Regional Police Force, 49,875; Dye and Durham Co. Ltd., 79,259; M. P. Eberhard, 82,304; Enterprise Ford Sales, 45,553; Epson Canada Ltd., 98,732; Equal Opportunity Consulting Ltd., 157,750; Fasken Campbell Godfrey, 88,974; J. P. Ford, 52,646; Formcor Inc., 48,717; Frontier Air Services Ltd., 40,328; E. E. Futher, 41,325; Global Upholstery Co. Ltd., 269,281; Grand and Toy Ltd., 209,662; P. F. Gray, 51,784; Group Four Furniture Inc., 45,589; H and R Developments, 353,751; Hager Telecommunications Inc., 150,716; L. A. Haller, 71,393; Hamilton-Wentworth Regional Police Force, 40,321; Hanover Typocraft Ltd., 81,353; N. C. Harkness, 46,259; Helson Walkling and Sherman, 47,188; C. E. Hickling, 44,591; T. M. Hill, 55,489; A. Hollinrake, 48,284; P. K. Hrastovec, 45,725; Hutchinson Smiley Limited, 100,731; I.S.T.S., 69,650; International Business Machines Canada Ltd., 282,199; Idea Courier (Canada) Ltd., 1,484,238; Impact Business Forms Limited, 122,831; Indal Furniture Systems, 48,466; Informco Inc., 62,604; Innotech Inc., 157,019; Inter City Papers Ltd., 294,613; International Simultaneous Office Devices, 69,846; Interphase Copy Systems Ltd., 1,345,865; The Jane Gallagher Consulting Company Inc., 48,773; M. J. Janzen, 43,020; N. B. Jensen, 89,352; F. W. Jewell, 46,829; JG Transportation, 60,857; P. L. Jordan, 48,714; Joyce Cole Furniture Inc., 155,203; M. E. King, 57,563; Kodak Canada Inc., 514,283; Lancaster Business Forms Canada, 41,252; S. Landell, 46,360; Langmuir Mangialardo Advertising Inc., 1,379,964; Lanier Canada, Inc., 219,901; A. J. Lavender, 59,906; Learning Communications Inc., 54,600; E. F. Leavers, 40,421; O. F. Lent, 59,646; J. I. Levitt, 47,675; P. K. Libman, 42,962; Linkage Office Information Solutions Inc., 41,865; London Police Force, 42,351; D. Lowry, 49,531; Mackey Bailey and Korb, 87,128; Magill Business Forms, 109,379; Magnatronics, 225,073; E. A. Maguire, 84,733; Management Science America Inc., 152,230; B. Martin, 70,808; L. J. Mascotto, 47,062; Maxima Computer Task Group Ltd., 98,260; S. M. McBride, 49,821; McCutcheon Business Forms Ltd., 87,380; McGibbon Bastedo Armstrong and Armstrong, 45,731; L. J. McInerney, 43,189; McMillan Binch, 75,166; Memorex Canada Inc., 71,188; Merit Investigations Ltd., 56,746; Metro Envelope Ltd., 147,847; Metropolitan Toronto Police, 1,548,565; J. H. Millar, 45,530; M. W. Miller, 45,125; D. J. Millstone, 62,851; Ministries: Correctional Services, 279,021; Education, 76,405; Government Services, 13,284,873; Management Board of Cabinet, 440,510; Office of the Ombudsman, 54,554; Revenue, 149,927; Treasury and Economics, 64,299; Modular

Telephone Interface Ltd., 54,122; D. Morand, 52,487; H. L. Morphy, 42,117; MX Keyboard Equipment Corp., 55,882; NCR Canada Ltd., 135,981; NTN Communications Co., 93,221; Nashua Canada Limited/Limitee, 440,136; Network Court Reporting Ltd., 48,630; Norex Leasing Inc., 42,979; Norfield Business Systems, 50,506; Noroc Business Systems Ltd., 68,082; Northern Telephone Ltd., 65,044; NTI Business Equipment Limited, 48,558; Office Equipment Company of Canada, 124,898; Olivetti Systems and Networks Canada Ltd., 2,941,113; Ontario District Court, 41,214; Palmieri Furniture Limited, 121,727; L. M. Paradis, 50,386; A. Pazaratz, 51,624; Peat Marwick, 324,163; Peat Marwick Lindquist Holmes, 971,117; The Regional Municipality of Peel, 132,898; Phoenix Information System, 108,069; Pitney Bowes Ltd., 73,219; Polaris Computer Systems Ltd., 96,254; The Printing House Ltd., 53,193; Prisim Data Services Ltd., 78.626; PROCOM, 224.460; Professional Court Reporters, 51,269; Purolator Courier Ltd., 194,921; Queen City Bedding Company Ltd., 65,772; Queen Street Mental Health Centre, 191,755; RL Crain Ltd., 332,967; B. J. Reade, 45,495; R. K. Robes, 40,147; Receiver General for Canada, 44,220; Recycle Systems Office Products, 47,531; Reed Stenhouse Ltd., 65,655; D. J. Reeve, 52,538; REFF Incorporated, 456,779; Remtron Office Systems Ltd., 105,864; M. A. Robb, 47,822; R. Romain, 48,658; Rosedale Livery Limited, 290,329; SRI Strategic Resources, 45,000; Saturn Office Furniture, 94,030; M. D. Segal In Trust, 63,345; Sensyst Inc., 120,013; Sentry Envelopes Ltd., 53,958; Sheridan College of Applied Arts and Technology, 62,860; Snyder Furniture Limited, 217,719; SRG Information Consultant, 109,780; R. Stafford and Associates Ltd., 160,325; Stiles Office Systems, 49,511; STM Systems Corp., 47,055; L. Storey, 40,112; Sure Shred Limited, 45,463; TDF Typographics Limited, 47,789; Tella Inc., 142,447; Thorn Press Limited, 129,031; Thorne Ernst and Whinney, 69,782; Total Office Systems Ltd., 327,445; R. A. Trachy, 40,456; Triform Business Systems Ltd., 208,871; TV Ontario, 300,000; Type Aesthetics, 45,306; UNISYS Canada Inc., 217,082; University of Ottawa, 307,933; The University of Western Ontario, 86,125; D. V. Usher, 44,250; G. F. Valcour, 46,327; L. Vechter, 56,693; VGL Consulting, 95,500; Victor Pierobon Consultants Ltd., 64,680; Video Communication Specialists, 58,134; Z. L. Vigod, 55,425; Walsten Air Service, 199,482; Waterloo Regional Police Force, 56,480; Westbridge Systems Corporation, 1,188,280; J. Yip, 41,798; M. J. Zaitzeff, 50,434; L. J. Zidar, 61,860; Accounts under \$40,000 — 40,330,268.

### Royal Commissions (\$5,913,427):

Administration (\$33,227):

Assist with the administration and support of Royal Commissions and Judicial Inquiries.

Salaries and Wages (\$12,663):

Accounts under \$40,000 — 12,663.

Employee Benefits (\$4,389):

Payments to the Attorney General of Ontario, 4,389 (re Canada Pension Plan, Group Life Insurance, Unemployment Insurance).

Other Payments (\$16,175):

Accounts under \$40,000 — 16,175.

Role of Independent Paralegals (\$133,759):

To review and make recommendations as to which legal services if any, paralegals should be permitted to deliver. Should they be allowed to deliver any services, the report will also include recommendations on which approach, if any, should be utilized in regulating paralegals.

Salaries and Wages (\$10,375):

Accounts under \$40,000 — 10,375.

Employee Benefits (\$575):

Payments to the Attorney General of Ontario (re: Canada Pension Plan, Group Life Insurance, Unemployment Insurance). Accounts under \$40,000 — 575.

Travelling Expenses (\$15,718):

University of Windsor, 15,264; Accounts under \$7,500 — 454.

Other Payments (\$107,091):

Accounts under \$40,000 - 107,091.

### Holden Inquiry (\$2,638,042):

Commission of Inquiry into the relationship between certain corporations/individuals and elected/non-elected Public Officials.

# Salaries and Wages (\$92,215):

Attorney General of Ontario, 74,181; Accounts under \$40,000 — 18,034.

Temporary Help Services (\$18,034):
Accounts under \$40,000 — 18,034.

## Travelling Expenses (\$12,929):

Accounts under \$7,500 — 12,929.

# Other Payments (\$2,532,898):

Blake Cassels and Graydon, 527,411; Grant Brown National Leasing I, 55,404; Metropolitan Toronto Police, 1,149,025; Price Waterhouse Management, 474,482; Accounts under \$40,000 — 326,576.

### Motor Vehicle Accident Compensation in Ontario (\$135):

To inquire into the procedures relating to a new system of compensation for personal injury from automobile accidents in Ontario; elimination of resort to the law of tort and to the litigation process with respect to personal injury.

### Other Payments (\$135):

Accounts under \$40,000 — 135.

### Niagara Regional Police Force (\$3,108,264):

To inquire into, report upon, and make recommendations with respect to the operation and administration of the Niagara Regional Police Force since its inception in 1971.

#### Salaries and Wages (\$325,605):

Attorney General of Ontario, 278,821; Accounts under \$40,000 — 46,784.

# Temporary Help Services (\$46,784):

Accounts under \$40,000 — 46,784.

# Employee Benefits (\$14,777):

Payments to the Attorney General of Ontario — 14,777 (re: Canada Pension Plan, Group Life Insurance, Unemployment Insurance).

### Travelling Expenses (\$53,662):

Accounts under \$7,500 - 53,662.

# Other Payments (\$2,714,220):

Atchinson and Denman Court Reporting Services Ltd., 283,044; K. Bench, 48,072; K. L. Dunlop, 86,827; Fasken Campbell Godfrey, 803,606; Grant Brown National Leasing I, 55,510; F. E. McWatt, 62,368; Metropolitan Toronto Police, 638,768; McNaughton Reid, 196,844; F. Rowell, 47,052; The Law Service Bureau Ltd., 62,790; Accounts under \$40,000 — 429,339.

### Grants, Subsidies, Etc. (\$137,208,837):

Contribution to Legal Aid Fund, Law Society of Upper Canada (\$125,686,800): Legal Aid Fund, Law Society of Upper Canada, 125,836,800.

Less: Recoveries from other Ministries (\$150,000):

Ontario Women's Directorate, 150,000.

# Compensation to Victims of Crime (\$8,979,928):

Sundry Persons in accordance with the Law Enforcement Compensation Act, 8,979,928.

### Native Court Worker Program (\$951,969):

Native Canadian Centre of Toronto, 111,485; Ontario Federation of Indian Friendship, 748,184; Accounts under \$100,000 — 92,300.

Community/Citizen Groups Support, 429,833.

Frontenac Family Referral Service, 111,405.

Women's Legal Education and Action Fund, 100,000.

The Network For Conflict Resolution, 500,000.

Sandy Lake First Nation, 100,000.

Attawapskat First Nation, 100,000.

Accounts under \$100,000 - 248,902.

Less: Recoveries from other Ministries re: Seconded Common Legal Services (\$21,494,606):

Agriculture and Food, 579,513; Attorney General, 754,457; Citizenship, 131,087; Colleges and University, 83,594; Community and Social Services, 1,497,436; Consumer and Commercial Relations, 1,875,844; Correctional Services, 253,145; Culture and Communication, 446,005; Education, 439,582; Energy, 416,915; Environment, 1,791,710; Financial Institutions, 1,151,035; Francophone Affairs, 91,642; Government Services, 1,278,053; Health, 1,322,609; Housing, 1,437,924; Human Resources Secretariat, 132,086; Management Board of Cabinet, 89,657; Industry, Trade and Technology, 729,041; Labour, 1,534,651; Municipal Affairs, 920,144; Natural Resources, 1,227,747; Northern Development and Mines, 295,055; Rent Review Hearing Board, 288,465; Revenue, 926,280; Skills Development, 66,930; Solicitor General, 506,853; Tourism and Recreation, 118,076; Transportation, 766,910; Treasury and Economics, 342,160.

# Statutory (\$3,502,322)

## Minister's Salary (\$31,749)

#### Parliamentary Assistant's Salary (\$8,357)

 C. Polsinelli
 September 25, 1989 to March 31, 1990
 5,052

 S. Offer
 April 1, 1989 to August 1, 1989
 3,305

#### The Proceedings Against the Crown Act (\$2,091,657)

Adam, Joseph and Magda, 51,599; Aslanford, Dickson, 55,066; Barkhouse, Eugene and June, 55,218; DeSantos, Michael and Elizabeth, 67,229; Dowdall, Michael and Lynn, 64,280; Espada, Paquito and Encarnita, 67,042; Genest, Murray, DesBrisay, Lamek, 85,000; Ing, Ken and Wai-Kheng, 66,292; Jina, Ganpat and Sushilabel, 64,198; Johnson, Reece and Brenda, 58,837; Konanur, Chandra and Uma, 55,663; Kwan, Yuk-Ming and Nancy, 42,049; Lam, Wilson and Rosanna, 66,950; MacNeil, Lawrence and Maureen, 65,535; Myatt, Clifford and Gabrielle, 49,504; Poots, William and Alice, 58,954; Skeete, Hammond and Meniza, 40,680; Stickle, Larry Clarke and Debra, 75,224; Watkins, Prince and Shirley, 62,006; Weigand, Roland and Lorna, 68,501; Wilson, Robert and Joan, 64,674; Wong, Albert and Alice, 69,843; Accounts under \$40,000 — 737,313.

#### Payment under the Ministry of Treasury and Economics Act (\$641,163)

Allowances to Supreme Court Judges (\$222,887)

Allowances under \$40,000 - 222,887.

Allowances to District Court Judges (\$506,509)

Allowances under \$40,000 - 506,509.

### Summary of Expenditure

Voted		
Salaries and Wages	7,119,930	
	2,816,885	
	5,964,893	
	3,174,935	
Statutory		489,076,643 3,502,322
Total Expenditure, Ministry of the Attorney General		\$492,578,965

# CABINET OFFICE

### DETAILS OF EXPENDITURE

#### Voted

## Salaries and Wages (\$4,659,049)

Temporary Help Services (\$175,634):

Management Board of Cabinet, 111,553; Accounts under \$40,000 - 64,081.

# Employee Benefits (\$829,659)

Payments for: Canada Pension Plan, 56,508; Public Service Pension Fund, 338,433; Unemployment Insurance, 80.198; Accounts under \$40.000 — 144,079.

Other Benefits: Severance Pay, 145,070; Accounts under \$40,000 - 59,666.

Payments to Other Ministries (\$55,321):

Accounts under \$40,000 — 55,321.

Less: Recoveries from Other Ministries (\$49,616): Accounts under \$40,000 — 49,616.

### Travelling Expenses (\$56,927)

P. Barnes, 3,809; R. D. Carman, 846; Accounts under \$7,500 — 52,272.

### Other Payments (\$3,504,155)

Materials, Supplies, etc. (\$2,539,545):

Angus Reid Group, Inc., 125,000; Artistic Stationery Co. Ltd. 46,574; Entré Computer Centre, 132,424; Ministries: Attorney General, 91,642; Government Services, 184,130; Legislative Assembly, 238,717; Management Board of Cabinet, 77,041; Office of the Premier, 104,859; Revenue, 342,148; Treasury and Economics, 66,292; TV Ontario, 97,225; Xerox Canada Inc, 95,564; 50 Carleton and Associates, 352,005; Accounts under \$40,000 — 812,065.

Less: Recoveries from Other Ministries (\$226,141):

Accounts under \$40,000 — 226,141.

Grants, Subsidies, etc. (\$964,610):


Assemblée Centres Culturelle Ontario, 128,700; Association Canadienne Français Ontario, 155,000; Canadian Parents for French, 104,000; Accounts under \$40,000 — 1,015,300.

Less: Recoveries from Other Ministries (\$438,390): Government Services, 438,390.

#### **Summary of Expenditure**

#### Voted

stal Evnenditure Cabinet Office	\$0.040.700
Other Payments	3,504,155
Travelling Expenses	56,927
Employee Benefits	829,659
Salaries and Wages	4,659,049



# OFFICE OF THE CHIEF ELECTION OFFICER

W. R. Bailie, Chief Election Officer

## DETAILS OF EXPENDITURE

Voted

Salaries and Wages (\$479,405)

Employee Benefits (\$59,013)

Employee Benefits under \$40,000 - 59,013.

Statutory (\$2,241,402)

The Election Act (\$2,241,402)

Temporary Help Services (\$507,178):

Management Board of Cabinet, 297,291; Accounts under \$40,000 - 209,887.

Travelling Expenses (\$21,919):

W. R. Bailie, 9,719; Accounts under \$7,500 — 12,200.

Other Payments (\$1,605,995)

Materials, Supplies, etc. (\$1,605,995):

Bradcon Incorporated, 48,127; B T Lift Canada Limited, 49,885; CGI Information Systems and Management Consultants Incorporated, 214,802; Delta Printing Limited, 52,734; Desmarais Forever, 52,513; Domtar Fine Papers, 97,169; Ericatel Limited, 53,834; Hamilton Computer Sales and Rentals, 230,414; Innova Envelope, 47,333; MacMillan Bathurst Incorporated, 104,640; Ministry of Government Services, 41,828; Reff Incorporated, 65,238; Accounts under \$40,000 — 547,478.

# **Electoral District Payments (\$106,310)**

Algoma, 1,221; Algoma-Manitoulin, 1,499; Beaches-Woodbine, 1,156; Brampton North, 473; Brampton South, 747; Brantford, 1,195; Brant-Haldimand, 2,874; Bruce, 2,599; Burlington South, 874; Cambridge, 957; Carleton, 950; Carleton East, 1,282; Chatham-Kent, 1,075; Cochrane North, 1,727; Cochrane South, 1,699; Cornwall, 1,243; Don Mills, 284; Dovercourt, 1,012; Downsview, 1,826; Dufferin-Peel, 855; Durham Centre, 647; Durham East, 2,408; Durham West, 693; Durham-York, 1,865; Eglinton, 864; Elgin, 643; Essex-Kent, 1,829; Essex South, 851; Etobicoke-Humber, 1,180; Etobicoke-Rexdale, 1,350; Etobicoke West, 1,219; Frontenac-Addington, 1,473; Halton Centre, 930; Halton North, 375; Hamilton East, 550; Hamilton Mountain, 60; Hamilton West, 925; Hastings-Peterborough, 870; High Park-Swansea, 145; Huron, 1,339; Kenora, 2,085; Kitchener, 613; Kitchener-Wilmot, 1,198; Lambton, 1,317; Lawrence, 303; Leeds-Grenville, 1,050; Lincoln, 980; London North, 1,008; London South, 663; Markham, 300; Middlesex, 1,031; Mississauga East, 1,055; Mississauga North, 866; Mississauga South, 485; Mississauga West, 1,354; Muskoka-Georgian Bay, 1,160; Nepean, 1,267; Niagara Falls, 933; Niagara South, 97; Nickel Belt, 1,299; Nipissing, 1,076; Norfolk, 91; Oakville South, 1,513; Oakwood, 630; Oriole, 1,135; Oshawa, 3,176; Ottawa Centre, 1,376; Ottawa East, 385; Ottawa-Rideau, 537; Ottawa West, 1,239; Oxford, 650; Parkdale, 916; Parry Sound, 1,736; Perth, 1,103; Peterborough, 852; Port Arthur, 1,724; Prescott and Russell, 1,031; Prince Edward-Lennox, 719; Quinte, 1,012; Renfrew North, 963; St. Catharines, 937; St. Catharines-Brock, 509; St. George-St. David, 949; Sarnia, 1,047; Sault Ste. Marie, 2,350; Scarborough-Agincourt, 37; Scarborough-Ellesmere, 311; Scarborough North, 303; Scarborough West, 653; Simcoe East, 583; Simcoe West, 636; Timiskaming, 1,573; Victoria-Haliburton, 898; Waterloo North, 914; Welland-Thorold, 922; Wellington, 1,012; Wentworth East, 588; Wentworth North, 518; Windsor-Sandwich, 1,075; York Centre, 1,897; York East, 296; York Mills, 301; York North, 646; Yorkview, 663.

### OFFICE OF THE CHIEF ELECTION OFFICER - Concluded

### **Summary of Expenditure**

Voted         Salaries and Wages         479,405           Employee Benefits         59,013	
Statutory	538,418 2,241,402
Total Expenditure, Office of the Chief Election Officer	\$2,779,820

# MINISTRY OF CITIZENSHIP

Hon. Robert C. Wong, Minister Hon. G. Phillips, Minister

#### DETAILS OF EXPENDITURE

Voted

#### Salaries and Wages (\$15,459,072)

Temporary Help Services (\$946,624):

Kelly Temporary Services Ltd., 164,774; Management Board of Cabinet, 223,187; Manpower Services Ltd., 123,843; The People Bank, 54,770; Temporary Office Services Inc., 64,315; Accounts under \$40,000 — 315,735.

Payments to Other Ministries (\$264,219):

Community and Social Services, 68,430; Culture and Communications, 40,929; Solicitor General, 48,496; Accounts under \$40,000 — 106,364.

Less: Recoveries from Other Ministries (\$10,546):
Accounts under \$40.000 — 10.546.

#### Employee Benefits (\$2,168,762)

Payments for: Canada Pension Plan, 189,134; Group Life Insurance, 23,338; Long Term Income Protection, 116,951; Ontario Health Insurance Plan, 103,266; Employer Health Tax, 63,716; Supplementary Health and Hospital Plan, 85,134; Dental Plan, 63,981; Public Service Pension Fund, 757,625; Unfunded Liability — Public Service Superannuation Fund, 77,751; Unemployment Insurance, 283,433.

Other Benefits: Maternity Leave Allowances 24,028; Attendance Gratuities, 16,009; Severance Pay, 234,745; Voluntary Exit Options, 95,364.

Payments to Other Ministries (\$41,599): Accounts under \$40,000 — 41,599.

Less: Recoveries from Other Ministries (\$7,312): Accounts under \$40,000 — 7,312.

### Travelling Expenses (\$1,101,641)

Hon. Robert C. Wong, 4,033; Hon. G. Phillips, 1,924; M. Velshi, 2,746; R. Norberg, 3,904; G. Besharah, 16,580; M. Branch, 13,160; M. Buffington, 12,200; W. Burns, 12,742; J. Cochrane, 15,989; R. Dickson, 25,969; A. Farraway, 16,345; C. Frazee, 63,167; P. Henry, 8,104; I. Hilton, 8,712; G. Huebner, 8,765; C. Joakim, 11,027; B. Justason, 8,632; R. Kahgee, 9,547; E. Kishkon, 14,356; V. Lakhani, 10,138; T. Legault, 9,875; G. Morrison, 7,944; L. Orr, 14,113; R. Paris, 7,736; J. Porter, 11,581; R. Potvin, 11,243; N. Recollet, 10,387; M. Schreiter, 8,053; F. Serpell, 7,901; D. Skwarok, 9,507; J. St. Onge, 8,759; D. Welch, 14,218; S. Yacoub, 12,569; U. Zaidi, 7,712; Accounts under \$7,500—692,003.

### Other Payments (\$27,806,437)

Materials, Supplies, etc. (\$6,227,146):

Apple Canada Inc., 43,792; Architect Microsystems Inc., 116,195; Avebury Research and Consulting, 88,700; Browne of Toronto Inc., 41,903; Bryant Press Ltd., 143,168; Compugen Systems Ltd., 154,128; Cornish and Associates, 116,180; Crowntek Business Centres Inc., 259,773; East York Board of Education, 43,672; Employers Overload, 45,516; Graham Verbatim Reporting Ltd., 44,339; Dr. Shiu Loon Kong, 53,325; Lockwood Bellmore and Moore, 46,765; Lockwood Films (London) Inc., 60,071; Ministries: Attorney General, 368,169; Culture and Communications, 382,420; Government Services, 1,163,954; Management Board of Cabinet, 113,773; Native Affairs, 50,000; Office of the Ombudsman, 52,355; Treasury and Economics, 41,696; Osgoode Technical Translations, 229,558; Osler, Hoskins and Harcourt, 46,454; Patrick Office Products Inc., 61,461; Receiver General for Canada, 98,399; Reff Inc., 112,237; Sonja Greckol Research and Consulting, 44,850; Tory Tory Deslauriers Binnington, 178,644; Toshiba of Canada Ltd., 77,286; University of Toronto, 62,857; Xerox of Canada Inc., 47,035; Zoomit, 45,000; Accounts under \$40,000 — 2,662,538.

### MINISTRY OF CITIZENSHIP - Concluded

Less: Recoveries from Other Ministries (\$869,067):

Native Affairs, 295,581; Northern Development and Mines, 269,805; Skills Development, 98,197; Accounts under \$40,000 - 205,484.

Grants, Subsidies, etc. (\$21,579,291):

Algonquins of Golden Lake, 224,614; Armenian Community Centre of St. Catharines, 211,963; Barbra Schlifer Commemorative Clinic, 157,000; Beausoleil Band Council, 246,750; Big Grassy River First Nation, 226,196; Caribbean Cultural Committee, 122,000; Centre for Spanish Speaking Peoples, 129,945; Chinese Information and Community Services, 197,471; Chippewas of Kettle and Stony Point, 111,330; Club Castropignano (Niagara) Inc., 164,662; Community Outreach Education Foundation, 115,866; Costi-Iias Immigrant Services, 194,206; Cross Cultural Communication Centre, 111,556; Curve Lake First Nation. 235,579; Garden River First Nation 264,572; Holy Apostolic Catholic Assyrian Church of the East, 133,898; Information Niagara, 103,427; Islington First Nation, 226,196; Kingfisher Lake Socio-Economic Development Corporation, 226,157; London Cultural Interpretation Service, 103,180; London Cross Cultural Learner Centre, 180,746; Malton Community Council, 100,100; Ministries: Attorney General, 128.467; Citizenship, 1,742,489; Colleges and Universities, 279,004; Community and Social Services, 394,798; Consumer and Commercial Relations, 401,160; Correctional Services, 195,814; Culture and Communications, 2,644,815; Education, 218,321; Labour, 777,166; Management Board of Cabinet, 356,180; Native Affairs, 295,166; Nipissing Band of Ojibways, 180,725; Northern Packers, 100,000; Northwest Angle Band #37A, 226,457; Ontario Council of Agencies Serving Immigrants, 179,055; New Osnaburgh Band #203, 119,175; Ottawa Carleton Immigrant Services Organization, 140,981; Portuguese Social Services Centre of Toronto, 188,096; Sachigo Lake Band, 225,000; Sandy Lake Band, 228,857; Christopher House, 109,918; St. Stephen's Community House, 147,771; Sudbury Multicultural Folk Arts Association, 106,575; Thunder Bay Multicultural Association, 209,249; T.E.S.L. Ottawa, 125,606; United Native Friendship Centre, 225,000; University Settlement Recreation Centre, 119,552; Wikwemikong Unceded First Nation, 265,303; Accounts under \$100,000 — 11,069,339.

Less: Recoveries from other Ministries (\$3.608.162):

Citizenship, 1,276,910; Native Affairs, 665,514; Northern Development and Mines, 1,393,701; Skills Development, 256,537; Accounts under \$100,000 — 15,500.

Development, 250,557, Accounts u	nder \$100,000 — 15,500.	
Total Other Payments		,806,437
s	Statutory (\$41,557)	
Mini	ster's Salary (\$31,749)	
· ·	August 2, 1989 to March 31, 1990	21,050 10,699
Parliamenta	ary Assistant's Salary (\$9,808)	
D. R. Cooke	September 25, 1989 to March 31, 1990	5,052 4,756

### Summary of Expenditure

Statutory		46,535,9 41,5
Other Payments	27,806,437	16 525 (
Travelling Expenses	1,101,641	
Employee Benefits	2,168,762	
Salaries and Wages	15,459,072	

912 557

\$46,577,469

## MINISTRY OF COLLEGES AND UNIVERSITIES

Hon. Sean Conway, Minister Hon. Lyn McLeod, Minister

#### **DETAILS OF EXPENDITURE**

#### Voted

### Salaries and Wages (\$14,820,282)

Temporary Help Services (\$358,576):

Alba Personnel, 46,167; Management Board of Cabinet, 143,958; Accounts under \$40,000 — 168,451.

Less: Recoveries from Other Ministries (\$44,522): Northern Development and Mines, 44,522.

## Employee Benefits (\$2,273,275)

Payments for: Canada Pension Plan, 201,514; Group Life Insurance, 26,921; Long Term Income Protection, 109,870; Ontario Health Insurance Plan, 127,598; Employer Health Tax, 61,229; Supplementary Health and Hospital Plan, 87,687; Dental Plan, 69,675; Public Service Pension Fund, 882,694; Unfunded Liability — Public Service Superannuation Fund, 86,346; Uemployment Insurance, 282,778; Accounts under \$40,000 — 19,937.

Other Benefits: Maternity Leave Allowances, 30,415; Severance Pay, 161,566; Voluntary Exit Options, 126,471.

Less: Recoveries from Other Ministries (\$1,426): Northern Development and Mines, 1,426.

# Travelling Expenses (\$581,809)

Hon. L. McLeod, 6,142; N. Stoner, 292; G. Morin, 471; T. A. Brzustowski, 8,343; P. Arbouw, 10,471; R. Besta, 13,715; I. J. Catalano, 7,665; G. Christian, 9,000; J. Donio, 18,331; E. J. Faulkner, 9,580; R. Jackson, 10,294; J. Kuznier, 11,124; I. L. Mcardle, 8,470; L. J. Poirier, 9,420; B. Swift, 8,721; N. Vigeant, 11,379; W. Walsh, 20,218; Accounts under \$7,500 — 418,173.

### Other Payments (\$2,713,279,070)

Materials, Supplies, etc. (\$8,225,251):

AT and T Canada Inc., 47,846; Acord, 84,525; B.D.H. Computer Systems Incorporated, 119,529; Bell Canada, 82,115; Canada Post Corporation, 48,005; Charlez Translation Limited, 49,151; City of Thunder Bay, 409,527; Compugen Systems Ltd., 43,257; Continental Golin Harris Communications, 50,000; Flynn McNeil Raheb, 47,435; Hewlett Packard Canada Limited, 43,796; Hicks Morley Hamilton Steward Storie, 327,115; IBM Canada Ltd., 67,114; J. F. Moore Lithographers Incorporated, 53,720; James F. Hickling Management Consultants, 114,300; Lancaster Business Forms Canada Limited, 57,395; Loyalist College of Applied Arts and Technology, 70,263; Ontario Institute for Studies in Education, 153,974; Peat Marwick Stevenson and Kellogg, 102,493; Pitney Bowes, 43,904; Reff Incorporated, 54,088; Seneca College of Applied Arts and Technology, 55,820; St. Joseph Printing Limited, 208,405; Thunder Bay Micrographics, 77,477; York University, 155,442; Young's Data Centre Limited, 265,735.

Payments to Other Ministries (\$5,571,406):

Attorney General, 78,642; Education, 1,473,085; Government Services, 836,272; Management Board of Cabinet, 91,756; Accounts under \$40,000 — 3,091,651.

Less: Recoveries from Other Ministries (\$178,586):

Citizenship, 58,504; Northern Development and Mines, 120,082.

Grants, Subsidies, etc. (\$2,705,053,819):

Named Grants (\$206,884):

Council of Ministers of Education Canada, 206,884.

Association des universités partiellement ou entièrement de langue française, 30,000.

Canadian Institute for Advanced Research, 1,250,000.

## MINISTRY OF COLLEGES AND UNIVERSITIES — Continued

Centres of Entrepreneurship (\$900,000):

Canadore College, 150,000; Centennial College, 150,000; Confederation College, 150,000; Ryerson Polytechnical Institute, 150,000; St. Lawrence College, 150,000; York University, 150,000.

Less: Recoveries from Other Ministries (\$900,000):

Ministry of Industry, Trade and Technology, 900,000.

Centre for Large Scale Computation — University of Toronto, 1,500,000.

Centre for International Business — York University, 1,350,000.

Centre for International Studies — University of Toronto, 520,000.

Ontario Jiangsu Agreement — York University, 295,835.

Grants to Native Organizations, 45,000.

University Research Incentive Fund (\$8,000,000):

Brock University, 21,620; Carleton University, 15,000; Lakehead University, 12,897; Laurentian University, 44,995; McMaster University, 304,330; Ontario Institute for Studies in Education, 23,512; Queen's University, 1,086,042; Ryerson Polytechnical Institute, 71,165; Trent University, 16,078; University of Western Ontario, 243,545; University of Guelph, 100,310; University of Ottawa, 1,257,209; University of Toronto, 3,322,133; University of Waterloo, 905,923; University of Windsor, 526,188; York University, 49,053.

Less: Recoveries from Other Ministries (\$8,000,000): Industry, Trade and Technology, 8,000,000.

Experience '89 Program, 223,921.

Less: Recoveries from Other Ministries (\$223,921): Skills Development, 223,921.

Grants for University and Related Organizations Operating Costs (\$1,676,864,479):

Algoma University College, 3,154,036; Brock University, 35,552,082; Canadian Hearing Society, 54,700; Carleton University, 80,961,419; College de Hearst, 1,119,105; Council of Ontario Universities, 40,000; Dominicain College, 163,132; Lakehead University, 32,000,936; Laurentian University, 40,519,064; Law Society of Upper Canada, 897,520; McMaster University, 107,767,118; Nipissing University College, 6,555,905; Ontario College of Art, 9,865,786; Ontario Educational Communications Authority, 999,400; Ontario Institute for Studies in Education, 21,835,780; Quebec Government, 122,718; Queen's University, 112,894,435; Ryerson Polytechnical Institute, 67,445,615; Trent University, 20,196,447; University of Guelph, 97,329,599; University of Ottawa, 141,841,060; University of Toronto, 353,124,163; University of Waterloo, 122,270,862; University of Western Ontario, 165,625,778; University of Windsor, 65,415,304; Wilfrid Laurier University, 34,392,972; York University, 157,719,186; Accounts under \$100,000 — 3,500.

Less: Recoveries from Other Ministries (\$3,003,143):

Citizenship, 220,500; Culture and Communications, 25,000; Education, 50,000; Intergovernmental Affairs, 20,000; Northern Development and Mines, 2,296,443; Office Responsible for Women's Issues, 391,200.

Grants to Universities and Related Organizations to Compensate for Municipal Taxation (\$15,068,550):

Algoma University College, 16,200; Brock University, 382,125; Carleton University, 975,450; College De Hearst, 1,650; Dominicain College, 4,425; Lakehead University, 279,450; Laurentian University, 319,500; McMaster University, 901,050; Nipissing University College, 34,500; Ontario College of Art, 96,150; Ontario Institute for Studies in Education, 57,900; Queen's University, 925,200; Ryerson Polytechnical Institute, 656,250; Trent University, 261,825; University of Guelph, 850,425; University of Ottawa, 1,081,500; University of Toronto, 2,721,225; University of Waterloo, 1,237,425; University of Western Ontario, 1,620,150; University of Windsor, 677,250; Wilfrid Laurier University, 391,800; York University, 1,577,100.

### MINISTRY OF COLLEGES AND UNIVERSITIES — Continued

Grants to Universities and Related Organizations for Capital Projects (\$77,700,000):

Algoma University College, 612,200; Brock University, 2,070,700; Carleton University, 6,282,200; College De Hearst, 267,400; Lakehead University, 3,396,500; Laurentian University, 3,658,600; McMaster University, 7,389,500; Nipissing University College, 1,204,000; Ontario College of Art, 118,900; Queen's University, 2,098,800; Ryerson Polytechnical Institute, 6,751,000; Trent University, 2,578,100; University of Guelph, 4,859,700; University of Ottawa, 5,482,800; University of Toronto, 8,525,600; University of Waterloo, 1,446,800; University of Western Ontario, 9,423,300; University of Windsor, 5,062,900; Wilfrid Laurier University, 755,500; York University, 7,615,500.

Less: Recoveries from Other Ministries (\$1,900,000): Natural Resources, 1,900,000.

Grants to Colleges of Applied Arts and Technology and Other Organizations for Operating Costs (\$700.365,000):

Algonquin College, 65,945,560; Cambrian College, 27,319,964; Canadian Hearing Society, 109,455; Canadore College, 17,124,335; Centennial College, 41,282,202; Conestoga College, 25,580,811; Confederation College, 24,325,103; Durham College, 17,247,411; Fanshawe College, 42,930,325; George Brown College, 54,717,521; Georgian College, 25,799,918; Humber College, 53,577,972; La Cité Collegiale, 3,729,145; Lambton College, 10,251,136; Loyalist College, 15,118,764; Mohawk College, 47,194,921; Niagara College, 21,480,892; Northern College, 14,268,226; Ontario Educational Communications Authority, 377,520; Ontario Municipal Employees Retirement Board, 548,700; Sault College, 14,175,545; Seneca College, 62,266,945; Sheridan College, 42,615,589; Sir Sandford Fleming College, 22,197,766; St. Clair College, 25,167,447; St. Lawrence College, 30,099,647.

Less: Recoveries from Other Ministries (\$5,087,820):

Education, 500,000; Northern Development and Mines, 3,880,620; Office Responsible for Women's Issues, 707,200.

Grant to Colleges of Applied Arts and Technology to Compensate for Municipal Taxation (\$6,832,200):

Algonquin College, 611,325; Cambrian College, 239,025; Canadore College, 171,600; Centennial College, 408,450; Conestoga College, 240,225; Confederation College, 185,550; Durham College, 190,575; Fanshawe College, 407,250; George Brown, 441,150; Georgian College, 283,200; Humber College, 619,425; Lambton College, 118,800; Loyalist College, 162,450; Mohawk College, 344,550; Niagara College, 234,750; Northern College, 95,025; Sault College, 107,175; Seneca College, 650,400; Sheridan College, 480,900; Sir Sandford Fleming College, 261,000; St. Clair College, 274,800; St. Lawrence College, 304,575.

Grants to Colleges of Applied Arts and Technology for Capital Projects (\$32,300,000):

Algonquin College, 3,051,599; Cambrian College, 333,605; Canadore College, 274,609; Centennial College, 567,482; Conestoga College, 1,002,124; Confederation College, 815,744; Durham College, 2,840,351; Fanshawe College, 4,868,811; George Brown College, 795,197; Georgian College, 1,875,435; Humber College, 3,227,769; La Cité Collegiale, 2,234,465; Lambton College, 1,989,383; Loyalist College, 269,156; Mohawk College, 2,644,697; Niagara College, 339,956; Northern College, 225,859; Sault College, 1,761,344; Seneca College, 1,243,530; Sheridan College, 1,552,156; Sir Sandford Fleming College, 345,605; St. Clair College, 395,404; St. Lawrence College, 427,719.

Less: Recoveries from Other Ministries (\$500,000): Northern Development and Mines, 500,000.

Student Support (\$190,725,871):

Ontario Graduate Scholarships, 11,235,980; Ontario/Quebec Exchange Fellowship, 88,000; International Graduate Awards, 58,000; Ontario Student Assistance Program, 177,437,995.

Second Language Programs, (\$1,905,896):

Algonquin College, 115,702; Cambrian College, 39,412; Canadore College, 5,580; George Brown College, 50,830; Georgian College, 1,576; La Cité Collegiale, 91,394; Mohawk College, 1,066; Niagara College, 3,882; Northern College, 30,383; Seneca College, 590; Sheridan College, 2,061; St. Lawrence College, 5,764; Accounts under \$100,000 — 1,557,656.

### MINISTRY OF COLLEGES AND UNIVERSITIES - Concluded

### Statutory (\$19,056)

## Minister's Salary (\$10,699)

, , , , , , , , , , , , , , , , , , ,	
Hon. Lyn McLeod April 1, 1989 to August 1, 1989	10,699
Parliamentary Assistant's Salary (\$8,357)	
N. Stoner September 25, 1989 to March 31, 1990	
Summary of Expenditure	
Voted	
Salaries and Wages	
Employee Benefits	
Travelling Expenses	
Other Payments	
Statutory	2,730,954,436 19,056

# MINISTRY OF COMMUNITY AND SOCIAL SERVICES

Hon. Charles Beer, Minister Hon. John Sweeney, Minister

### **DETAILS OF EXPENDITURE**

#### Voted

## Salaries and Wages (\$364,549,270)

Temporary Help Services (\$3,744,957):

Bradson Personnel Services, 67,137; CDI Temporary Services Ltd., 79,693; DGS Group, 91,491; Linda Kaye and Associates Inc., 297,325; Kelly Services Limited, 43,126; Management Board of Cabinet, 1,361,798; Manpower Temporary Services, 226,182; Office Automation, 54,131; Office Force, 55,909; Olsten Services, 153,726; P D Bureau (England), 80,239; The People Bank, 134,022; Toronto Hospital's Postgraduate Payroll, 83,797; T.O.S.I., 217,868; University of Toronto, 73,691; Accounts under \$40,000 — 724,822.

### **Employee Benefits (\$64,120,768)**

Payments for: Canada Pension Plan, 5,724,053; Group Life Insurance, 658,778; Long Term Income Protection, 3,285,715; Ontario Health Insurance Plan, 3,793,630; Employer Health Tax, 1,557,461; Supplementary Health and Hospital Plan, 3,084,098; Dental Plan, 2,232,568; Public Service Pension Fund, 20,685,498; Unfunded Liability - Public Service Superannuation Fund, 2,252,727; Unemployment Insurance, 7,897,103; Employee Benefits under \$40,000 — 23,428.

Other Benefits: Maternity Leave Allowances, 1,469,319; Attendance Gratuities, 511,842; Severance Pay, 3,083,882; Death Benefits, 64,951; Voluntary Exit Options, 3,934,322.

Workers' Compensation Board, 3,861,764.

Less: Recoveries from Other Ministries (\$371): Accounts under \$40,000 — 371.

# Travelling Expenses (\$8,612,285)

Hon. C. Beer, 7,076; Hon. J. Sweeney, 2,026; T. Ruprecht, 3,977; V. Gibbons, 3,207; P. Barnes, 1,622; F. Alexander, 8,636; H.L. Alfano, 10,951; B. Allen, 7,855; D.G. Aquin, 7,876; D. Bale, 9,095; D.E. Bent, 9,448; L.L. Bertolini, 10,133; M.R. Bettiol-Young, 8,091; S. Bihun, 8,304; A.J. Bosak, 17,805; B.D. Bose, 8,066; R. Bourgeois, 8,462; S. Braun, 17,597; C. Brouillard, 11,198; E.J. Brown, 7,540; T.G. Bryson, 10,807; M.E. Burnett, 8,124; S.J. Calder, 8,991; E. Cameron, 14,574; F.J. Capitano, 8,407; J.L. Carter, 11,595; V.S. Cashaback, 9,721; G.R. Champagne, 11,185; P. Christensen, 12,079; S.D. Clarke, 7,941; R. Cormier, 7,981; D.J. Cornish, 9,595; D.R. Cornwell, 8,806; L.J. Cote, 12,748; L.G. Couture, 11,627; R.H. Cunningham, 7,870; K. Delgaty, 15,190; D.J. Derkatch, 12,738; R.C. Dickens, 8,490; P. Dickman, 16,968; M.A. Di Pinto, 23,679; E. Douey, 7,878; G.B. Drake, 21,896; B. Drummond, 7,563; D.K. Durkot, 18,972; D.W. Earle, 14,564; M.C. Faggioni, 9,788; M.J. Farkas, 16,845; J.K. Farrell, 11,495; J.D. Fecht, 7,703; M. Fesnak, 13,774; J.J. Fitzpatrick, 16,874; R.G.Fleming, 7,994; M.E. Fotheringham, 15,336; M. Gallow, 23,381; J.B. Gilmour, 7,537; L.M. Girard, 7,756; J.E. Glover, 12,009; J.A Goch, 11,096; J.A. Gordon, 11,159; E. Goss, 14,471; M.L. Graver, 7,774; D.N. Habermehl, 8,460; J.M. Hamilton, 12,658; F. Hamu, 9,898; J. Harmer, 8,802; S. Harpell, 8,615; D.M. Hayman, 22,919; Rev. R.G. Hebert, 9,774; K. Hooles, 7,700; L.B. Horne, 12,485; S. Hoyle-Howieson, 8,031; W.L. Hutchings, 8,047; G.S. Jackson, 16,700; B. James, 7,926; B.L. Johnson, 8,373; P. Kanagaratnam, 12,602; J.E. Kelloway-Tarrant, 15,141; M. A. Kelly, 7,591; T.A.Kennedy, 10,341; C.P. Kenny-Scherber, 8,022; C. Kerr, 9,204; C. Joy King, 7,751; F. P. Koch, 12,442; Z. Kovacs, 7,817; D.J. Lafranier, 14,725; P. Lalonde, 16,758; R. Lanouette, 12,535; C.D. Lees, 9,839; S.D. Lesauvage, 8,148; J. Loft, 8,345; G. Lomazzo, 11,262; G. Louis, 7,651; D.B. Low, 17,073; D. Lozier, 10,335; P. Luening, 10,621; J.T. Lynch, 8,660; J.K. MacDonald, 17,901; B.G. MacKinnon, 8,905; F. Malvaso, 7,874; J.G. Manarin, 10,451; S.D. Mann, 8,640; G. F. Marks, 16,733; T. Marston, 13,057; D.J. McCann, 11,961; G. McCombs, 15,421; W.J. McGeagh, 8,580; M. McGinn, 7,758; F. McGoey, 9,896; A.B. McIsaac-Ouellet, 9,635; R. McIver, 16,121; M.A. McMillan, 11,545; M. Mendelson, 10,282; B.A. Miller, 9,273; E. Morin, 11,142; K.P. Morris, 12,781; S. Muir, 8,738; R.C. Murray, 12,129; K.A. Nash, 14,575; S.H. Newroth, 9,166; E.A. Nicolas, 10,773; P. Noble, 8,977; M.J.M. Nolan, 11,547; R.A. Nye, 20,342; B.J. Owens, 9,513; J. Packer, 17,007; C. Pando, 9,369; R.J. Patrick, 11,224; D. Petiquan, 10,727; A. Pinos, 15,411; B. Polhill, 12,781; A.K. Prasuhn, 9,416; J.H. Pride, 14,515; D.I. Pringle, 15,354; J.L. Quequish, 20,994; J. Quintela, 10,967; J.F. Rabeau, 29,731; C.J. Renner, 19,042; Father J.A. Rice, 10,403; L.A. Richie, 12,037; R.A. Rivard, 14,360; B. Roberts, 11,729; M. Romano, 19,250; E. Roy, 9,284; A.P.

#### MINISTRY OF COMMUNITY AND SOCIAL SERVICES — Continued

Russell, 7,835; D. Salhani, 27,500; D. Salter, 9,678; S. Scarth, 8,600; S. Schroeder, 8,996; M. R. Seymour, 8,160; J. Shaw, 10,347; M. A. Shaw, 11,962; E. A. Sheffield, 8,617; M F Shelepuk, 8,443; G.L. Smith, 9,627; M. Snowden, 14,820; S.R. Speck, 8,093; D.W. Staples, 7,787; R.M. Steeves, 12,475; D.C. Stone, 8,749; R.I. Sykes, 18,171; A.W. Thomas, 15,034; J.D. Toms, 7,756; D. G. Ure, 8,902; J. VanVliet, 12,004; B. Vermette, 9,076; D.A. Vice, 7,762; K.A. Wakeford, 10,675; D. Waters, 8,860; R.H. Watts, 10,984; R.A. Wells, 21,972; T.W. White, 34,805; R.S. Wyborn, 10,469; J. Yahn, 18,172; P. Zacharias, 8,311; L.A. Zaffino, 8,924; D. Zuccato, 9,419; Accounts under \$7,500 — 6,570,786.

### Other Payments, (\$4,624,985,517)

Materials, Supplies, etc. (\$96,690,455):

- Access Technology Inc., 210,671; Acme Systems Inc., 205,318; A I C Computers Inc., 179,699; Antares Electronics Inc., 216,175; Ara Consultants, 142,928; Ault Dairies, 535,052;
- Beatrice Foods (Ontario) Ltd., 597,402; Beaver Foods Limited, 171,798; Bell Canada, 3,692,437; Bell Technical Services, 855,909; Bramview Ford Sales Ltd., 154,806; Brighton Laundry Limited, 272,342; Burgess Wholesale Ltd., 107,618; Business Computer Centre Inc., 245,538; Business World, 185,509;
- Cambridge Towel Corporation, 157,446; Canada Packers Inc., 839,054; Canada Post, 1,199,547; Castle/Black Paper Group Inc., 100,862; Canadian Corps Commissionaires, 512,168; CNCP Telecommunications, 228,310; Compugen Systems, 312,875; Computer Aid Accessories, 110,911; Computerland, 779,271; Consumers Gas Company, 681,254; Corporate Foods Limited, 159,476; Corporate Micro Business Systems, 231,353; George Courey Inc., 105,771; Crowntek Inc., 760,907;
- Dale and Company Limited, 524,371; Digital Equipment of Canada Ltd., 2,641,624; Dilog Computer Products Group, 152,716; R.A. Doran Clothing Stores Ltd., 398,671; Drug Trading Company Ltd, 226,365; Jeff Dupre and Associates, 142,806;
- Bruce Edmeades Sales Ltd., 120,589; Entre Computer Centre, 356,628; Esso Petroleum Canada, 132,061;
- H. Fine and Sons Ltd., 269,450; Joan Fournier, 105,313;
- G. B. Catering Service Limited, 285,841; Georgian College of Applied Arts and Technology, 144,917; Global Upholstery Company Ltd., 182,589;
- S Haennel, 190,307; Hamilton Computer Sales/Rentals, 889,086; Health Care Systems, Inc., 144,544; Hickeson-Langs Supply Company, 1,290,576; Hillier Group Home, 144,226; Holiday Inn, 111,172; Hospital Food Services Ontario, Inc., 457,817;
- ICG Liquid Gas Ltd., 762,074; Inter-City Papers Ltd., 152,951;
- Kodak Canada Inc., 148,380;
- Lancaster Business Forms Canada, 119,198; Laycocks Dry Cleaners, 113,011; Lipson's Stores Ltd., 147,285; Lloyds Bank, 100,958;
- Manufacturer Finance Programs Ltd., 2,000,000; Meatland Noack and Hanmer Ltd., 155,154; Microage Computer Stores, 188,258. Ministries: Attorney General, 1,467,193; Correctional Services, 170,395; Government Services, 11,499,843; Health, 10,241,953; Management Board of Cabinet, 510,459; J.F. Moore Lithographers Inc., 181,022;
- Norpark Computer Design Inc., 102,758; Northern Telephone Ltd., 124,611;
- Oakville Hydro-Electric Commission, 129,395; Office Equipment Company of Canada, 360,918; Ontario Hydro, 1,063,043; City of Orillia, 194,081; Orillia Water Light Power Commission, 347,798;
- Petro-Canada, 199,800; Phillips Group of Companies, 130,500; Pitney Bowes, 201,506; Price Waterhouse, 112,180; Procter and Gamble Company of Canada Ltd., 248,280; Professional Computer Consultants Group Ltd., 551,311; Public Utilities Commission of London, 109,550; Purolator Courier Corporation, 243,703;
- Quiet Touch Computer Products, 148,460; Quinte Meat Products Ltd., 206,510;

#### MINISTRY OF COMMUNITY AND SOCIAL SERVICES - Continued

Reed Stenhouse Companies Ltd., 103,878; Reff Incorporated, 937,953; Pamela Robinson, 101,325;

St. Lawrence Foods, 156,083; Savin Canada Inc., 306,047; Saxony Sales, 100,932; Shell Canada Products Ltd., 182,934; Sidus Systems Canada Inc., 479,387; Stevenson Kellogg Ernst and Whinney, 221,191; Strano Foods Ltd., 155,130; Syrograph International Corporation, 110,029;

Thaw Computer Technology Inc., 172,120; Thistletown Hull Psychiatric Associates, 311,976; Transamerica / Entré, 301,021;

University of Guelph, 147,067; Union Gas Limited, 940,234; University of Western Ontario, 224,219;

Victoria Hospital Corporation, 103,951;

Xerox Canada Inc., 670,471;

Zed Data Systems Corporation, 144,331; Zentronics, 226,683; Accounts under \$100,000 — 35,296,879.

Grants, Subsidies, etc. (\$4,528,295,062):

Ministry Administration (\$205,500):

Named Grants (\$205,500):

Accounts under \$100,000 - 205,500.

Experience '89 (\$0):

Canadian Deaf-Blind and Rubella Association, 219,805.

Less: Recoveries from Other Ministries (\$219.805).

Adults' and Children's Service (\$4,528,089,562):

Policy and Development (\$1,511,653):

Ontario Mental Health Foundation, 1,309,640; Accounts under \$100,000 — 202,013.

Income Maintenance (\$2,538,711,703):

Provincial Allowances and Benefits (\$1,630,723,745):

Hakim Optical, 601,504; Imperial Optical Company, 169,934; Ministry of Health, 106,228; The Ontario Dental Association, 23,755,952; Optical Factory, 230,475; Public Optical, 157,597; The Public Trustee, 6,514,884; Shorney's Opticians, 210,196; City of Thunder Bay, 110,000; Accounts under \$100,000 — 1,598,866,975.

Municipal Allowances and Benefits (\$783,895,798):

District of Algoma Social and Family Service, 3,902,046; Town of Arnprior, 199,340; Township of Asphodel, 137,055; Attawapiskat Band, 1,505,075;

City of Barrie, 2,530,408; Batchewana Indian Band, 172,103; Bearskin Lake Band, 262,938; Beausoleil Band Council, 395,511; Big Grassy Band Reserve, 195,412; County of Brant, 6,981,584; City of Brockville, 1,915,131; Bruce County, 2,095,755;

Cat Lake Band 63, 428,782; City of Chatham, 2,314,623; Chippewas of The Thames, 458,981; District of Cochrane, 1,366,521; Constance Lake Band 92, 493,977; City of Cornwall, 4,794,134; Ojibways of The Couchiching Band, 105,651; Curve Lake First Nation, 239,406;

Town of Deep River, 105,978; Deer Lake Band, 959,300; Town of Dryden, 329,798; County of Dufferin, 988,509; Regional Municipality of Durham, 26,010,242;

Eagle Lake Band 27, 114,914; County of Elgin, 569,087; County of Essex, 5,158,946.

Fort Albany Indian Band, 545,930; Fort Hope Indian Band, 972,766; Fort Severn Indian Band, 282,713; Ojibways of the Fort William, 269,535;

Separated Town of Gananoque, 139,568; Ojibways of Garden River Band 14, 154,016; Town of Geraldton, 300,502; Ginoogaming Indian Band, 126,410; Grassy Narrows Band, 351,314; Grey-Owen Sound Social and Family Services, 3,489,609; Gull Bay Indian Band, 214,081;

### MINISTRY OF COMMUNITY AND SOCIAL SERVICES — Continued

Town of Haileybury, 221,674; Regional Municipality of Haldimand/Norfolk, 2,617,675; County of Haliburton, 608,835; Regional Municipality of Halton, 6,569,276; Regional Municipality of Hamilton/Wentworth, 41,175,939; Township of Harvey, 113,866; County of Hastings, 7,210,337; County of Huron, 682,852;

Islington Band #29, 603,564;

Township of Jaffray & Melick, 106,037;

- Kasabonika Lake Indian Band, 435,721; Kashechewan Band, 1,269,404; Unorganized District of Kenora, 2,853,294; Town of Kenora, 619,762; County of Kent, 3,615,059; Chippewas of Kettle and Stoney Point, 240,796; Kingfisher Lake Band, 183,355; City of Kingston, 5,239,599; Township of Kingston, 633,834; Unorganized District of Kirkland Lake, 336,866; Town of Kirkland Lake, 748,293;
- Lac Seul Band, 385,950; County of Lambton, 1,776,532; County of Lanark, 3,247,723; United Counties of Leeds and Grenville, 1,512,085; County of Lennox and Addington, 1,356,741; City of London, 26,252,761; Longlac 58 Indian Band, 290,159;
- Marten Falls Indian Reserve 65, 153,338; Township of McNab, 101,142; Municipality of Metropolitan Toronto, 287,076,683; County of Middlesex, 1,081,537; Ministry of Health, 302,519; Ojibways of The Mississauga, 211,242; Mississaugas of The New Credit Reserve, 109,676; Moose Band, 607,097; Moravians of The Thames, 198,476; Munsee Delaware Nation, 145,405; District Municipality of Muskoka, 2,169,544; Muskrat Dam Band, 122,218;
- Naicatchewenin Band, 145,956; Chippewas of Nawash Band, 186,708; Unorganized District of North Bay, 533,382; Regional Municipality of Niagara, 20,366,294; Ojibways of The Nipissing, 434,164; District of Nipissing, 1,161,197; City of North Bay, 3,310,191; North Caribou Lake Indian Band, 355,469; North Spirit Band, 381,531; County of Northumberland, 1,346,216; Village of Norwood, 117,752;
- Ojibways of Onegaming, 121,743; Oneida of The Thames, 721,689; Osnaburgh Band, 511,621; Regional Municipality of Ottawa-Carleton, 97,308,356; County of Oxford, 3,343,790;
- Parry Island Indian Band, 134,686; District of Parry Sound, 1,675,510; Regional Municipality of Peel, 21,822,381; City of Pembroke, 715,344; County of Perth, 336,823; Village of Petawawa, 109,239; City of Peterborough, 7,497,282; Pic Mobert Indian Band, 134,955; Ojibways of The Pic River, 110,651; Pikangikum Indian Band, 1,665,758; Township of Pittsburgh, 124,415; Poplar Hill Band, 418,279; United Counties of Prescott and Russell, 6,234,143; Town of Prescott, 217,179; County of Prince Edward, 401,735;

Mohawks of The Bay of Quinte, 213,465;

- District of Rainy River, 801,576; Chippewas of The Rama, 237,700; Rat Portage Band, 177,696; Township of Red Lake, 115,128; Town of Renfrew, 290,696; Rocky Bay Band, 179,279;
- Sachigo Lake Band, 243,692; City of St Thomas, 1,315,659; Sandy Lake Indian Band, 2,433,132; Chippewas of The Sarnia, 537,822; City of Sarnia, 3,116,197; Chippewas of Saugeen, 264,266; City of Sault Ste Marie, 8,823,832; Unorganized District of Sault Ste Marie, 1,745,635; Township of Schreiber, 111,192; Seine River Indian Band, 122,533; Ojibways of The Serpent River, 165,055; Ojibways of The Shoal Lake Band #39, 220,997; Ojibways of The Shoal Lake Band #40, 111,725; County of Simcoe, 5,944,941; Town of Sioux Lookout, 607,769; Six Nations Indian Reserve, 1,217,395; Township of Smith, 123,330; Spanish River Band, 432,535; City of Stratford, 547,214; Unorganized District of Sudbury, 958,844; District of Sudbury, 18,139,097;
- City of Thunder Bay, 10,060,250; Unorganized District of Thunder Bay, 1,159,965; City of Timmins, 2,950,319; Unorganized District of Timmins, 1,322,970;

United Counties of Stormont Dundas and Glengarry 1,819,498;

County of Victoria, 1,392,032;

#### MINISTRY OF COMMUNITY AND SOCIAL SERVICES - Continued

Walpole Island First Nation, 584,514; Wapekeka Band, 252,777; Washagamis Bay Band, 157,261; Regional Municipality of Waterloo, 24,388,629; County of Wellington, 6,140,399; West Bay Band of Manitoulin Island, 332,769; Whitefish Bay Band #32a, 275,004; Wikwemikong Unceded Indian Reserve, 694,729; City of Winsdor, 20,046,788; Wunnumin Lake Band, 224,397;

Regional Municipality of York, 10,927,179;

Accounts under \$100,000 - 5,258,960.

Ontario Drug Benefit Payment Plan (\$124,082,760):

Payments to Ministry of Health in respect of:

Provincial Allowances and Benefits, 95,045,734; Municipal Allowances and Benefits, 28,650,537; Public Trustee, 386,489;

Named Grants (\$9,400).

Accounts under \$100,000 — 9,400.

Adults' Social Services (\$691,698,643):

Capital Grants (\$31,927,173):

Association for Handicapped Adults, 112,858;

Bethany Lodge, 450,340; Blue Water Rest Home, 750,000; City of Brantford, 100,000;

Centre D'Accueil Roger Seguin, 501,362; City of Chatham, 500,000; Crisis Centre North Bay, 300,000;

Davenport-Perth Neighborhood Centre, 1,200,000; Regional Municipality of Durham, 851,000;

East York Transition Home for Youth, 100,000; Ecuhome Corporation, 3,103,420;

The Glebe Centre Inc., 455,000;

Regional Municipality of Hamilton/Wentworth, 297,792; Homes First Society, 655,846;

Islington Band #29, 1,080,000;

County of Kent, 131,920;

County of Lambton, 400,000; County of Lanark, 100,000;

The Mennonite Home Association, 1,687,678; Municipality of Metropolitan Toronto, 2,025,335; Ministries: Health, 200,000; Housing (3,490,000); Mission Services of Hamilton Inc., 298,158;

Regional Municipality of Niagara, 900,000; District of Nipissing West, 133,395; District of Nipissing East, 4,400,000;

Town of Oakville, 360,000; Ontario Conference of Mennonite Churches, 550,000; Ontario March of Dimes, 507,150; Our Place (Peel), 100,000;

Ritz Lutheran Villa, 953,724;

St. Christopher House, 310,000; St. Joseph's Health Centre of London, 102,301; City of Sarnia, 147,670; Sedna Womens Shelter and Support Services, 240,000; County of Simcoe, 384,671; Sisters of Providence of St. Vincent De Paul, 150,000; Spruce Lodge Nonprofit Housing Corporation, 300,000; Sunrise Seniors Place (Oshawa-Durham) Inc., 300,000;

Toronto Aged Men's and Women's Home, 5,017,889;

County of Victoria, 841,000;

Women and Children's Crisis Centre, 500,000; Women's Centre (Grey and Bruce) Inc., 362,100;

Y.W.C.A. of Canada, 150,329;

# MINISTRY OF COMMUNITY AND SOCIAL SERVICES — Continued

Accounts under \$100,000 — 3,406,235.

- Senior Citizens Operating (\$422,373,891):
  - Albright Garden Homes Inc, 1,805,700; Algoma District Home for The Aged, 6,151,508; Alzheimer Association of Ontario, 1,625,495; Anglican Houses Cana Place, 433,988;
  - Baycrest Centre for Geriatric Care, 12,429,571; Baycrest Centre Charitable Home, 1,204,388; Belvedere Heights District Parry Sound, 1,581,250; Bernard Betel Centre for Creative Living, 187,133; Bethany Lodge, 1,011,262; Bluewater Rest Home Inc., 557,814; Bonnechere Manor, 8,699,351; Branch 133 Legion Village Inc., 203,433; Broadview Foundation Chester Village, 971,372; The Bronson Home, 179,269; Bruce County Social Services, 1,771,914;
  - Call A Service, 125,236; Canadian Centre for Philanthropy, 100,000; Canadian Hearing Society, 565,686; The Canadian Red Cross Society, 1,261,427; Cedar Grove Lodge, 140,000; Central Neighborhood House, 121,064; Central and Northern Etobicoke Home Support Service 286,231; Centre D'Accueil Roger Seguin, 1,207,315; Centre de Jour Polyvalent, 212,613; City of Chatham, 1,107,051; Chatham-Kent Community and Family Services, 146,945; Classis Hamilton Home for The Aged, 406,525; Canadian National Institute for the Blind, 2,788,194; District of Cochrane, 3,159,110; Community Care Belleville Inc., 135,000; Community Care East York Inc., 527,667; Copernicus Lodge Inc., 1,078,798;
  - Dixon Hall, 148,152; Don Mills Foundation for Senior Citizens Inc., 1,673,750; Downsview Services to Seniors, 426,612; Dufferin Oaks, 1,951,414; Regional Municipality of Durham, 13,460,043; Durham Regional Community Care Association, 572,105;
  - East York Meals On Wheels Inc., 122,876; County of Elgin, 2,368,034; Elliott Charitable Home for the Aged, 670,759; County of Essex, 3,777,634; Etobicoke Meals On Wheels, 173,957;
  - Fairview Mennonite Home, 847,343; Family Counselling Services of Peterborough, 112,286; Family Services Association of Metropolitan Toronto 151,248; Foyer Richeliew Welland Inc., 400,000; Friuli Benevolent Corporation, 134,765; County of Frontenac, 1,695,847;
  - The Glebe Centre Inc., 715,621; Good Companions Seniors Centre, 376,328; The Good Neighbours Club, 130,813; Ina Grafton Gage Home Toronto, 1,121,985; Greater Windsor Senior Citizens Centres, 140,365; Grey Owen Sound Joint Homes, 302,304; Grey/Owen Sound Social and Family Services, 646,271; Grey Sisters of Immaculate Conception, 1,499,883; Grove Park Home for Senior Citizens, 922,052;
  - Regional Municipality of Haldimand/Norfolk, 5,667,132; Haldimand Norfolk Community Support, 144,197; County of Haliburton, 1,241,998; Haliburton County Home Support Services, 126,219; Regional Municipalities of Halton, 5,747,133; Halton Helping Hands, 380,500; Hamilton Jewish Home for The Aged, 112,045; Regional Municipality of Hamilton-Wentworth, 9,364,277; County of Hastings, 4,417,116; Heidehof Home for The Aged, 739,124; Helping Hands Orillia, 229,632; Home Support Services for York Region, 629,407; Humbervale Day Centre for Seniors and Disabled, 216,227; County of Huron, 3,251,719;
  - Idlewyld Manor, 158,000; Information London, 129,017; I O O F Home, 1,286,904; Italian Canadian Benovelent Corporation, 4,274,226;
  - Jewish Social Service Agency, 102,344;
  - Kenora District Home for Aged, 3,002,808; County of Kent, 2,387,070; The King's Daughters Meal Services, 129,555; City of Kingston, 5,223,199; Town of Kirkland Lake, 1,123,719; City of Kitchener, 195,430; Knollcrest Lodge Limited, 995,531; Kristus Darzs Home for The Aged, 956,161;
  - County of Lambton, 3,776,604; Lambton Elderly Outreach Association, 308,655; County of Lanark, 3,366,048; Learnington United Mennonite Home and Apartments, 840,303; United Counties Leeds and Grenville, 3,386,822; County of Lennox and Addington, 1,660,871; Les Centres des Pionniers, 222,889; City of London, 5,012,976; Loyal Orange Benevolent Association, 325,289;
  - District of Manitoulin, 1,324,000; Markhaven Inc., 622,103; Maxville Manor, 1,602,742; Meals Here

and There, 111,969; Meals on Wheels of Kitchener-Waterloo, 140,896; Meals On Wheels London, 157,331; United Mennonite Home for the Aged, 686,043; The Mennonite Home Association, 1,014,917; Municipality of Metropolitan Toronto, 70,310,988; Metro Toronto Legion Village, 317,708; Middlesex County, 2,783,828; Mid Toronto Community Services, 592,379; City of Mississauga, 105,773; Momiji Health Care Society Inc., 154,436; Mon Sheong Foundation, 792,381; District Municipality of Muskoka, 1,719,275;

- Nepean Seniors Home Support, 135,482; Regional Municipality of Niagara, 14,621,081; Nipissing District East, 3,805,743; District of Nipissing West, 2,307,639; Nisbet Lodge, 384,965; John Noble Home, 5,817,870; Northdale Manor, 136,029; Northern Ontario Community Support System, 129,500; North Hastings Volunteer Community Services, 147,998; Northumberland County, 341,480; County of Northumberland, 2,731,419; North York (Central) Meals On Wheels, 105,569; North York Senior Citizens Centre, 243,060;
- Oakville Senior Citizens Residence, 286,871; Ontario Association of Non Profit Homes and Services for Seniors, 340,031; Ontario Conference of Mennonite Churches, 633,583; Ontario Municipal Social Services Association, 208,145; Regional Municipality of Ottawa-Carleton, 13,424,217; Ottawa Jewish Home for The Aged, 737,125; Ottawa West Senior Citizen Home Support, 181,085; City of Owen Sound, 1,172,914; Oxford County, 2,227,276;
- Parkdale Golden Age Foundation, 163,570; Parkwood Manor, 378,965; District of Parry Sound (East), 1,377,300; Patricia Gardens Minimal Care Home, 382,787; Peel Non-Profit Housing Corporation, 151,800; Regional Municipality of Peel, 8,533,432; Pentecostal Benevolent Association of Ontario, 1,063,573; Peterborough County Community Care, 197,952; City of Peterborough, 3,212,605; United Counties of Prescott and Russell, 1,530,584; Prince Edward County Community Care for Seniors Association, 138,293; County of Prince Edward, 904,879;
- District of Rainy River, 2,819,667; R A I S E Home Support Services for the Elderly, 106,759; Religious Hospitallers of St. Joseph's, 2,963,868; Retirement Plus, 132,784; Ritz Lutheran Villa, 632,151; Rotary Laughlen Centre, 702,998; Bob Rumball Centre for The Deaf, 424,643;
- St. Christopher House, 455,033; St. Clair O'Connor Community Inc., 136,950; St. Clair West Meals-On-Wheels Inc., 274,428; St. John's Retirement Home Inc., 133,194; St. Joseph's Health Centre of London, 3,033,879; St. Joseph's Heritage Playschool, 138,389; The Sisters of St. Joseph, 5,402,354; St. Luke's Place, 1,042,430; St. Patrick's Daycare, 2,199,768; St. Paul's L'Amoreaux Centre, 542,761; St. Stephen's Community House, 106,480; City of St. Thomas, 2,346,060; Salvation Army, Canada East, 1,668,252; City of Sarnia, 1,692,936; Scarborough Support Services for the Elderly Inc., 411,416; Second Mile Club of Toronto, 143,375; Senior Activation Maintenance Program of Hamilton 114,953; Senior Care, 1,090,415; Senior Citizens Centre, 205,864; Senior Citizen Council of Ottawa/Carleton, 100,026; Senior People's Resources in North Toronto, 592,339; Seniors' Volunteer Program, 188,868; Service D'Entraide Communautaire, 183,347; County of Simcoe, 4,692,542; Town of Sioux Lookout, 117,837; Sisters of Charity at Ottawa, 1,986,974; Sisters of Providence of St. Vincent De Paul, 3,200,004; Sisters of St. Joseph Diocese of Peterborough, 1,904,337; Sisters of St. Joseph Diocese of Toronto, 5,400,009; Six Nations Indian Reserve, 114,400; Social Planning Council of Ottawa-Carleton, 164,507; Society of The Sacred Heart of Jesus, 550,511; South Essex Community Council, 149,867; Stephenson Senior Link Homes, 116,162; Storefront/Humber Inc., 263,321; City of Stratford, 1,606,276; Regional Municipality of Sudbury, 3,121,600;
- City of Thunder Bay, 11,407,722; District of Thunder Bay, 1,893,629; City of Timmins, 2,741,681; Toronto Aged Men's and Women's Home, 939,866; Town and Country Homemakers, 120,576; Tri-County Mennonite Home Association, 646,485;
- Ukranian Home for The Aged, 914,058; Unionville Home Society, 1,797,453; United Church of Canada In Ontario, 141,450; United Counties of Stormont, Dundas and Glengarry, 2,653,429; United Way of Greater Toronto, 340,057;
- County of Victoria, 2,890,881; Victorian Order of Nurses for Canada, 2,147,065;
- Warden Woods Church and Community Centre, 216,235; Ward Nine Senior Link, 622,893; City of Waterloo, 159,839; Regional Municipality of Waterloo, 5,277,996; County of Wellington, 2,085,496; West Hill Community Services, 120,240; West Toronto Support Services, 237,750; City

of Winsdor, 3,633,081; Wingham Day Centre for The Homebound, 131,920; The Womens Christian Association of London, 1,362,433; Woodgreen Community Centre, 729,046; Woolwich Home Support Services, 100,587;

Y.M.C.A. Canada, 200,690; Regional Municipality of York, 3,704,740; York West Meals On Wheels Inc., 280,224;

Accounts under \$100,000 — 13,054,140;

Residential Counselling and Support Services (\$200,735,638):

Access Apartments for Physically Disabled Adults in Toronto, 423,284; Community Resource and Action Centre, 119,284; Aim for Change, 111,337; District of Algoma Social and Family Services, 137,432; All Saints Church Community Centre, 274,300; A L P H A, 379,836; Alpha House Inc., 197,749; Anduhyaun Inc., 216,800; Anselma House, 272,482; Arts With The Handicapped Foundation of Canada, 169,732; Assaulted Women's Helpline, 266,747; Atikokan Crisis Centre, 415,181; Avoca Foundation, 359,367;

Baldwin House, 247,773; Barrie and District Association for the Physically Disabled, 776,491; Beausoleil Band Council, 154,984; Beendigen Inc., 298,531; Big Brother Association of Ontario, 144,783; Big Sisters Association of Ontario, 542,138; Billy's House of Transition, 135,714; Township of Black River, 204,060; Boys' and Girls' Club of Downtown Toronto, 119,203; County of Brant, 164,739; Brant Youth Services, 164,155; Bridge House Kingston Incorporated, 100,351; The Brock Cottage, 202,099; George Brown College, 378,048; Buena Vista On The Rideau, 196,112; Burlington Counselling and Human Relations Institute, 136,330;

Cambridge and District Unemployed Help Centre, 916,029; Canadore College of Applied Arts and Technology, 650,000; Cardinal and District Community Resource Centre, 137,965; Carleton University, 101,733; Carlington Community Resource Centre, 138,751; C.A.S. of Brant, 226,776; C.A.S. of Ottawa-Carleton, 180,756; Prescott and Russell C.A.S., 143,709; C.A.S. of County of Simcoe, 170,089; Catholic Family Development Centre, 140,115; Catholic Family Services of Hamilton, 304,836; Catholic Family Services of Toronto, 318,700; Catholic Family Services of Ottawa-Carleton, 183,068; Catholic Family Counselling Centre, 125,503; Catulpa-Tamarac (Orillia) Child and Family Services 228,354; Catholic C.A.S., 175,185; Canadian Hearing Society, 1,192,651; Canadian Mental Health Association, 384,749; Canadian Paraplegic Association, 323,834; The Canadian Red Cross Society, 4,294,903; Central Neighborhood House, 108,263; The Centre for Advancement in Work and Living, 134,456; Centre Hastings Safe Family Environment, 112,926; Centre Medico Social Communautaire, 658,300; Adult Cerebral Palsy Institute of Metropolitan Toronto, 1,879,176; Cerebral Palsy Association Windsor and Essex County 349,371; Changing Ways Inc., 107,481; Charity House (Windsor) Brentwood, 229,478; Chatham-Kent Community and Family Services, 133,766; Chatham-Kent and District A.M.R., 117,894; Chatham-Kent Women's Centre Inc., 440,118; Cheshire Homes Foundation of Canada Inc., 4,757,961; Chiefs of Ontario Inc., 275,300; Children's Mental Health Service of Haldimand-Norfolk, 165,640; Child and Youth Services of Temiskaming, 122,809; Chippewas of The Thames, 274,167; Christian Horizons Inc., 114,970; Citizens Against Sexual Child Abuse, 293,823; Canadian National Institute for the Blind, 972,855; Columbus House (Pembroke) Inc., 115,487; Community Counselling Centre of Nipissing, 247,653; Community Head Injury Rehabilitation Services, 494,773; Community Justice Initiatives - Waterloo, 147,347; Community Occupational Therapy Associates, 150,332; Community Resource Centre of Goulbourn, 157,847; Kanata and West Carleton Confederation College of Applied Arts and Technology, 1,184,647; Cordi II Carleton/Ottawa Residence for Disabled, 285,856; Cornwall and Area Substance Abuse Treatment Centre 183,258; The Council On Continuing Education for Brant District, 672,689; Credit Counselling Service of Metropolitan Toronto 616,968; Credit Counselling Service of Metropolitan Windsor 105,625; Credit Counselling Service of Kingston, 190,571; Crisis Centre North Bay, 587,693; Crisis Housing Liaison Sudbury, 105,679; Crossroads Centre Incorporated, 153,800;

The Dale Home, 873,327; Daly Support Services Corporation, 487,723; Davenport-Perth Neighborhood Centre, 112,930; Destiny Manor Incorporated, 107,900; Disabled Persons Community Resources, 673,423; Dryden and District A.C.L., 103,165; Regional Municipality of Durham, 783,121;

Ecuhome Corporation, 421,563; Education Wife Assault, 112,364; Elliot Lake Women's Group Inc.,

272,370; Elliot Lake Family Life Centre, 104,115; Empathy House of Recovery, 119,485; Ernestine's Women's Shelter, 252,098; The County of Essex, 367,712;

- Fairhaven, 207,814; Family and Children's Services of Oxford County, 159,071; Family Counselling and Support Services for Guelph-Wellington, 211,025; Family Counselling Centre of Brant Inc., 111,136; Family Counselling Centre of Cornwall and United Counties, 123,488; Family Counselling Services of Peterborough, 217,743; Family Crisis Shelter, 188,936; Family Focus/Leeds and Grenville, 241,598; Family Service Bureau of South Waterloo, 147,037; Family Services Association of Metropolitan Toronto 234,412; Family Services Hamilton-Wentworth, 445,649; Family Services Centre of Sault Ste. Marie, 281,415; Family Services of Peel, 261,832; Family Transition Place, 509,190; Fort Erie Native Cultural Centre Inc., 146,484; Friendship House Centre D'Acceuil, 176,135; Friends of Physically Handicapped Muskoka, 309,017; Frontier College, 516,067; Elizabeth Fry Society of Kingston, 135,820;
- Ojibways of Garden River Band #14, 106,066; Georgina Community Resource Centre, 123,331; Town of Geraldton, 179,188; Gloucester Centre for Community Resources, 200,810; Grace House Inc., 110,209; Greek Orthodox Diocese of Toronto (Canada), 133,525; Grimsby Lincoln District A.C.L., 152,429; Group Home for Deaf-Blind Persons Brantford Inc., 528,720; Guelph Services for The Physically Disabled, 430,060;
- Hagi's Independent Living Services of Thunder Bay 1,608,208; Haldimand-Norfolk Women's Shelter, 337,830; Regional Municipality of Haldimand-Norfolk, 230,604; The Halfway House, 262,521; Halton Adolescent Support Services, 344,455; Regional Municipality of Halton, 483,882; Halton Women's Place, 222,202; Hamilton Integrated Living Project, 150,000; Hamilton Native Women Centre, 155,116; Hamilton Wentworth Head Injury Association, 439,201; Regional Municipality of Hamilton/Wentworth, 2,584,684; Harambee Centres Canada, 797,550; Hardy Geddes House Inc., 129,518; The County of Hastings, 175,101; Hastings/Prince Edward County House Inc., 173,192; Hiatus House, 567,825; Homes First Society, 290,546; Hope Haven Homes Inc., 136,738; Hoshizaki House, 280,294; House of Friendship Kitchener, 307,828; The Housing Help Center for Hamilton-Wentworth, 159,470; John Howard Society of Peterborough, 260,241; John Howard Society of Sault Ste. Marie, 133,750; John Howard Society of Sudbury, 115,115; John Howard Society of Durham Region, 373,266; Huronia Transition Homes Inc., 412,335;
- Incorporated Synod of The Diocese of Ottawa, 239,711; Independent Living Centre, 759,686; Ingamo Family Home Inc., 106,138; Ingles House, 917,592; The Inn of Windsor, 115,004; Interim Place, 218,391; Interlude House, 300,690; Interval House of Hamilton-Wentworth, 246,012; Interval House of Toronto, 260,637; Interval House of Ottawa-Carleton, 341,524; Interval House of Leeds-Grenville, 249,165;

James Street Recovery Program, 149,402; George Jeffrey Children's Treatment Centre, 128,773;

- Town of Kapuskaping, 205,300; Kawartha Participation Projects, 780,164; Kenora Assembly of Resources, 261,611; Kenora District Del-Art Manor, 144,432; Kenora Family Resource Centre Inc., 363,552; Chippewas of Kettle and Stoney Point, 345,476; Kinark Child and Family Services, 158,713; City of Kingston, 237,062; Kingston General Hospital, 375,916; Kingston Home Base Nonprofit Housing Inc., 118,434; Kingston Home for Handicapped Inc., 312,029; Kingston Interval House, 468,079;
- Lakehead Regional Family Centre, 146,222; Lakeshore Area Multi-Service Project Inc., 264,117; Lake Superior Northshore Family Resource Centre, 219,520; Lake of The Woods Child Development Centre, 243,399; Lanark County Interval House, 316,909; Land O'Lakes Community Services Corporation, 133,584; Law Society of Upper Canada, 384,233; Le Service Familial de Sudbury, 223,166; London Battered Women's Advocacy Clinic Inc., 274,818; London Community Resource Centre, 130,600; The London Family Court Clinic Inc., 115,036; Low Income People Involvement of Nipissing Inc., 114,824; Lutheran Community Care Centre, 132,873; Lutherwood, 119,607;
- Mackay Manor, 118,309; Maggie's Resource Centre for Women, 162,976; Maison D'Amitie, 237,099;
   Maison Fraternité, 323,177; Malton Social Planning Centre, 105,005; Manitoulin Haven House
   Inc., 277,484; Manitoulin-Sudbury District Health Council, 140,000; Marriage and Family
   Services of Haldimand Norfolk 214,249; Maryvale Adolescent and Family Service, 331,715; Town of Mattawa, 193,616; Maycourt Convalescent Home, 246,900; Bernadette McCann House for

Women, 271,035; Men's Support Services of York Region, 129,505; Mercury Youth Services, 334,217; Municipality of Metropolitan Toronto, 9,115,791; Township of Michipicoten, 184,893; Ministries: Health, 31,404,342; Solicitor General, 330,000; Mission Services of Hamilton Inc., 251,092; Mission Services of London, 148,102; Ojibways Mississauga Indian Band, 279,737; Moosonee Development Area Board, 313,900; Munsee Delaware Nation, 119,017; Muskoka Women's Advocacy Group, 225,000; My Brother's Place, 196,442;

- Naomi's Family Resource Centre, 222,980; National Council of Jewish Women of Canada, 541,986; Native Canadian Centre of Toronto, 103,397; Ne-Chee Friendship Centre, 160,579; Nexus Youth Services, 162,453; Niagara Association of Physically Challenged Persons, 102,959; Niagara Child Development Centre, 119,464; Niagara District Home Committee for Physically Disabled, 767,424; Regional Municipality of Niagara, 629,720; Niagara Regional Youth Home, 174,107; Niagara Women In Crisis, 200,946; Nipissing Band of Ojibways #10, 238,337; Nipissing Transition House North Bay, 232,418; City of North Bay, 134,886; North Caribou Lake Indian Band, 133,521; Northern College of Applied Arts and Technology, 146,077; North Frontenac Community Services, 164,871; North Kingston Community Development Project, 167,968; North Yorkers for Disabled Persons Inc., 395,750; North York Women's Shelter, 250,106; Nova Vita Women's Shelter Inc., 321,003; N'Swakamok Native Friendship Centre, 137,772; Nucleus Housing Inc., 425,505;
- Oneida of The Thames Indian Band, 170,626; Ontario Association of Credit Counselling Services 137,425; Ontario Association of Visiting Homemakers Services 2,204,100; Ontario March of Dimes, 4,941,536; Ontario Municipal Social Services Association, 160,075; Oolagen Community Services, 170,446; Operation Springboard, 451,051; Opportunity for Advancement, 172,171; Options Bytown Non-Profit Housing Corporation, 255,840; Regional Municipality of Ottawa-Carleton, 3,576,104; Our Place (Peel), 106,666;
- Parry Sound Friends of the Physically Handicapped 365,300; District of Parry Sound, 247,934; Participation House Hamilton, 115,891; Participation House Brantford, 465,099; Participation House Apartment Program, 1,207,816; Participation Projects, 1,166,355; Participation Lodge Grey-Bruce, 606,048; Pavillion Family Resource Center, 273,536; Pedahbun Lodge, 165,117; Peel Dufferin Catholic Services, 143,470; Peel Multicultural Council, 260,229; Regional Municipality of Peel, 1,470,847; People In Transition (Alliston) Inc., 283,033; Perth County Transition Home for Women Inc., 311,792; Peterborough and District A.C.L., 143,106; Faye Peterson Transition House, 283,882; Physically Handicapped Adult Residence of Nipissing and Parry Sound, 452,927; Pic Mobert Indian Band, 101,979; The Pinecrest Queensway Community Services Centre 336,938; United Counties of Prescott and Russell, 231,698; Provisors of Comprehensive Services to Victims of Circumstance In Peel, 217,896;
- Richmond Resources Centre, 109,779; The Rideauwood Institute, 110,000; Riverdale Housing Action Group, 108,891; Rockhaven Halfway House, 139,700; Royal Ontario Museum, 141,309; Bob Rumball Centre for The Deaf, 278,515;
- Alice Saddy Association, 132,155; St. Christopher House, 192,313; St. Leonard's Society of Brant, 344,716; St. Matthew's House, 219,579; St. Michael's Halfway House, 335,152; Salvation Army, Canada East, 1,966,600; Shirley Samaroo House of the City of York, 308,142; Chippewas of Sarnia Indian Band, 400,334; City of Sault Ste. Marie, 135,917; Sault Ste. Marie Alcohol Recovery Home Inc., 158,200; Barbra Schlifer Commemorative Clinic, 198,713; Sedna Women's Shelter and Support Services Inc., 471,660; Senior Care Independence for the Elderly, 128,671; Serenity House, 258,092; County of Simcoe, 143,190; Simcoe/Muskoka/Parry Sound District Halfway House 148,904; Town of Sioux Lookout, 285,968; Sisters of Providence of St. Vincent De Paul, 249,226; Six Nations Indian Reserve, 118,085; Social Development Council of Ajax Pickering, 104,068; Social Service Bureau Sarnia/Lambton Inc., 116,770; Soldiers' Aid Commission of Ontario, 145,124; Emily Stowe Shelter for Women, 285,736; Stratford Family Counselling Service, 158,086; Street Haven At The Crossroads, 307,919; Town of Sturgeon Falls, 178,600; Sudbury and District A.C.L., 119,210; Sudbury Community Service Centre, 136,375; District of Sudbury, 620,500; Survival Through Friendship House of Huron County Inc., 296,172;
- Therapeutic and Educational Living Centre Inc., 367,978; Three Oaks Foundation, 292,488; Three Trilliums Community Place Inc., 716,848; Thunder Bay Physical and Sexual Assault Crisis Centre, 211,136; City of Thunder Bay, 442,203; Thunder Bay Family and Credit Counselling Agency, 216,280; Tillsonburg and District Multi-Service Centre, 167,426; Timmins Handicapped

Residence Action Group Inc., 317,390; Timmins Native Friendship Centre, 117,793; Metropolitan Toronto A.C.L., 149,451; The Toronto Boys' Home, 306,518; Toronto Christian Resource Centre, 117,824; The Toronto United Church Council, 171,901; Transition House, 226,555; Turning Point Inc., 143,901;

University of Windsor, 158,100;

Vaughan Neighbourhood Support Centre, 116,572; Visiting Homemakers Association of Toronto, 214,147; Visiting Homemakers Association, 1,057,018; Vista Centre, 169,481; Vita Way Farm Inc., 267,734; Victorian Order of Nurses for Canada, 379,785;

Walpole Island Indian Council, 100,604; Warden Woods Church and Community Centre, 119,573; Regional Municipality of Waterloo, 585,456; Wayside House of St. Catharines, 158,563; Wayside House of Hamilton, 166,500; County of Wellington, 417,151; Wesley Urban Ministries, 228,590; West Scarborough Neighborhood Community Centre, 175,661; Wikwemikong Unceded Indian Reserve, 174,671; City of Winsdor, 396,702; Women and Children's Crisis Centre, 352,967; Women In Crisis, 604,036; Women In Crisis (Algoma) Inc., 406,300; Women In Transition Inc., 173,729; Women's Centre (Grey-Bruce) Inc., 451,864; Women's Community House (Semja) Inc., 298,790; Women's Emergency Centre (Woodstock), 292,168; Women's Habitat, 348,383; Women's Hostels Inc (Nellie's), 287,486; Women's House of Bruce County, 219,395; Women's Interval Home of Sarnia Lambton Inc., 413,053; Women's Place (St. Catharines and District) Inc., 574,294; Women's Place-Welland District, 174,514; Woodgreen Community Centre, 298,496; Woodgreen Red Door Family Shelter, 184,797;

The Yellow Brick House, 254,755; Y.M.C.A. Canada, 427,080; York Community Services, 294,711; Regional Municipality of York, 401,125; Youthdale Treatment Centres, 105,276; Youth Employment Service Nipissing, 186,136; Youth Habilitation (Quinte) Inc., 453,115; Youth Housing (Markham) Inc., 268,189; Youth Service Bureau, 436,234; Y.W.C.A. of Canada, 2,750,273;

3 C's Reintroduction Centre, 158,753;

Accounts under \$100,000 - 31,301,480.

Workshops, Training Expenses and Rehabilitation Services for the Disabled (\$39,084,441):

A C T, 171,013; Adapt-Able Design Inc., 134,478; Amity Association of Hamilton, 760,300; Association for Handicapped Adults, 418,179;

Bahn Mobility Corporation, 121,137; B.A.L.A.N.C.E., 307,846; Betacom Rhespec Technical Services, 226,715; George Brown College, 282,930;

Canadian Hearing Society, 2,010,615; Canadian Mental Health Association, 223,905; Canadian Paraplegic Association, 305,588; Central Marketing Consulting Services, 223,800; Cerebral Palsy Association Windsor and Essex County 305,782; Chedoke/McMaster Hospitals, 145,332; Canadian National Institute for the Blind, 4,095,889; Community Sheltered Workshops, 242,618; Confederation College of Applied Arts and Technology, 130,882; Corbrook Sheltered Workshop, 1,035,376; Costi-Iias Immigrant Services, 220,916; Craig Reading and Educational Services Inc., 429,881;

Diamond Contracting, 100,073; Doncaster Medical, 173,286;

EZ Access Inc., 273,593;

Frontier Computing, 273,952;

Gallaudet College, 561,191; Goodwill Industries of Windsor Inc., 303,136; Goodwill Industries of Toronto, 2,515,739;

Harmony Centre Skills, 130,270;

Jewish Vocational Service of Metropolitan Toronto 936,460;

Kingston General Hospital, 129,032; Kino Mobility System Inc., 199,388;

London Goodwill Industries Association, 1,048,512;

Madonna College, 210,944; Mission Services of Hamilton Inc., 341,700; Motion Specialties, 124,073;

Northern Lights, 145,877;

Ontario Dental Association, 179,560; Ontario March of Dimes, 4,455,012;

Peel Career Assessment Services, 269,414;

Reading Education Assessment, 111,360; Royal Ottawa Hospital, 126,771; Bob Rumball Centre for The Deaf, 267,806;

St. Joseph's General Hospital, 106,214; Salvation Army, Canada East, 643,038; Sarnia Goodwill Industries Inc., 273,308; South Waterloo Vocational Centre, 149,542;

Torchlight Industries, 176,928; Metropolitan Toronto A.C.L., 270,599; Toronto Transit Commission, 196,854;

University of Waterloo, 134,111;

Vocational Rehabilitation, 604,983; VTEK, 107,917;

Xerox Imaging Systems Inc., 147,149;

792490 Ontario Ltd, 282,405;

Accounts under \$100,000 — 11,321,062.

Named Grants (\$77,500):

Accounts under \$100,000 — 77,500;

Less: Recoveries from Other Ministries (\$2,500,000): Skills Development (\$2,500,000).

Children's Services (\$861,975,512):

Capital Grants (\$45,357,134):

Association Canadianne - Française de l'Ontario Rive-Nord - Elliot Lake, 250,000; Aisling Centre, 580,600; The Alderbuds Child Care Centre of Etobicoke, 288,800; Algoma Child and Youth Services, 250,000; Anglican Houses, 174,858; Amprior District Child Care Service, 489,000;

Beehive Day Care and Community Centre, 280,000; Bethany Children's Centre Inc., 214,000; Boys' and Girls' Club of Brantford, 119,000; The Boys' Home, 100,000; George Brown College, 745,000; Buckhorn Nursery School, 139,280;

C.A.S. of Kenora-Patricia, 2,555,162; C.A.S. of Metropolitan Toronto, 376,240; Family and Children's Services of Waterloo Region 2,840,814; CDC Child Daycare Centres Inc., 260,000; Centennial College of Applied Arts and Technology 660,000; Centre for Educative Growth, 225,000; Children's Service Region of Peel, 500,000; Child and Youth Services of Timiskaming, 150,000; Cobourg Day Care Inc., 500,000; Community Connection, 903,954; Conestoga College of Applied Arts and Technology, 458,720; Craigwood Youth Services, 1,599,999; William W. Creighton Centre, 3,007,272;

The Dellcrest Children's Centre, 336,902; Don Valley Bible Chapel, 121,645;

East London Day Care Centre Inc., 399,200; Eden Daycare Inc., 216,738;

Family and Child Services of Thunder Bay, 119,432; Fanshawe College of Applied Arts and Technology, 833,280; First United Church, 204,263;

Georgian College of Applied Arts and Technology, 500,876; Town of Geraldton, 290,700; Glebe Parents' Day Care, 980,616; Town of Goderich, 220,000; Good Beginnings Day Nurseries Inc., 500,000; Great Beginnings Child Centered Co-operative Inc., 250,000;

County of Haliburton Agency for Child Enrichment Incorporated, 260,940; Town of Hearst, 772,600; C.M. Hincks Treatment Centre, 131,482;

Just 4 Moms and Kids Cooperative Corporation, 193,500;

Kids' Stuff, 300,000;

Lakeshore Community Childcare Centre, 331,000; Loyalist College of Applied Arts and Technology, 275,000;

Macauley Tree House Day Nursery, 700,000; McMaster Children's Centre Inc., 150,000; Moose Band Day Care, 335,350; Muskoka Family Focus and Children's Place, 640,000;

Niagara Institute for Human Development, 1,280,000; North Frontenac Community Service Corporation, 524,847;

Oak Park Preschool Centre, 300,000; Ontario Blue Cross, 200,000;

Paris Child Care Inc., 275,000; Payukotayno James and Hudson Bay Family Services, 101,488;

Roberts Smart Centre, 339,129;

St. John's Training School for Boys, 380,000; St. Pauls On-The-Hill Anglican Church, 250,000; Salvation Army - Canada East, 605,098; Scarborough College Child Care, 600,000; School House Playcare Centre of Durham, 180,280; Pat Schulz Child Care Centre, 183,757; Sudbury Youth Services Incorporated, 500,000; Sutton District High School Child Care Centre, 205,000;

Tikinagan Child and Family Services, 180,000; The Toronto Boys' Home, 120,800;

Umbrella Family and Child Centre, 111,025; University of Guelph, 1,136,000;

Ward Nine Day Care Connection, 350,000; Regional Municipality of Waterloo, 500,000; Wee Wonder Day Care, 214,163; West End Creche Child and Family Clinic, 227,079; Wikwemikong Unceded Indian Reserve, 718,845;

Y.M.C.A. of Canada, 1,920,103; Youth Services Bureau of Ottawa, 182,853; Y.W.C.A. of Canada, 483,101;

Accounts under \$100.000 — 6.557.343.

Community Support Services (\$13,884,400): Adventure Place, 160,057;

Blue Hills Academy, 115,397;

C.A.S. of District of Rainy River, 140,700; C.A.S. District of Sudbury/Manitoulin, 755,574; Central Toronto Youth Services, 434,105; Chiefs of Ontario Inc., 180,000; Children's and Youth Services Council, 111,597; The Child, Youth and Family Policy Research Centre 237,000; Community Services Co-ordinating and Advisory Group 188,665;

Dellcrest Children's Centre, 584,280;

Family and Children's Services of Haldimand, 109,215; Family Counselling Centre, 152,568; Family Service Bureau of Windsor and Essex County 162,022;

Geneva Centre for Autism Communication and Language Disorders, 190,244;

Regional Municipality of Halton, 144,377; Harbour Youth Services, 218,800; C M Hincks Treatment Centre, 340,999; George Hull Centre for Children and Families, 423,032;

Jamaican Canadian Association, 110,181; Jessie's Centre for Teenagers Inc., 281,852;

Kawartha Family Court Assessment Service, 106,080;

Lakehead Regional Family Centre, 285,800; London Co-Ordinating Committee for Children and Youth, 117,112; The London Family Court Clinic Inc., 147,300; Lutheran Community Care Centre, 103,263; Lutherwood, 150,805;

Native Canadian Centre of Toronto, 192,314; Network North, 620,082; Niagara Children's Services Committee, 152,900; North Shore Tribal Council, 125,422; North of Superior Community Mental Health Program Corporation, 421,965; North York Inter Agency Council, 212,120;

Patricia Centre for Children and Youth, 231,249; Payukotayno James and Hudson Bay Family Services, 193,155; Peterborough Children's Service Group, 277,114;

Residential Placement Advisory Committee-Belleville 100,144; Residential Placement Advisory Committee-Mississauga, 135,202;

Salvation Army, Canada East, 112,900; Social Planning Council of Ottawa-Carleton, 107,752; Social Service Research and Advisory, 237,428; South Cochrane Child/Youth Service, 123,446;

Vermilion Bay Area S P C, 104,038;

Walpole Island Indian Council, 128,852; Regional Municipality of Waterloo, 219,183; Children's Services Council of Windsor-Essex County, 160,082;

Accounts under \$100,000 — 4,078,027.

Child Welfare Services (\$277,587,221):

Awkwesasne Child and Family Services, 244,052;

C.A.S. of City of Belleville/County of Hastings/City of Trenton, 3,932,962; C.A.S. of Brant, 3,298,841; C.A.S. of City of Brockville and United Counties of Leeds and Grenville, 2,807,190; Bruce C.A.S., 1,526,991; The C.A.S. of County of Dufferin, 930,069; C.A.S. of Regional Municipality of Durham, 9,866,855; C.A.S. County of Elgin and St. Thomas, 1,481,559; C.A.S. of County of Essex, 3,931,937; C.A.S. of County of Grey and the City of Owen Sound 1,715,652; C.A.S. City of Guelph and County of Wellington, 2,900,108; Halton C.A.S., 4,771,323; C.A.S. of Hamilton - Wentworth, 6,924,900; C.A.S. County of Huron, 1,477,381; Kapuskasing and District C.A.S., 1,986,860; Kawartha - Haliburton C.A.S., 4,009,827; C.A.S. of County of Kent, 2,205,171; C.A.S. City of Kingston and County of Frontenac 3,042,933; C.A.S. of County of Lanark and Town of Smith Falls 1,376,077; C.A.S. City London/County Middlesex, 10,130,710; C.A.S. of Metropolitan Toronto, 45,841,187; District of Muskoka C.A.S., 1,374,737; C.A.S. District of Nipissing, 2,127,912; C.A.S. of Norfolk, 1,276,114; Northumberland C.A.S., 1,783,606; Ontario Association of Children's Aid Societies, 609,600; C.A.S. of Ottawa-Carleton, 21,966,236; C.A.S. of Oxford County, 1,625,166; C.A.S. District of Parry Sound, 1,303,660; C.A.S. of Region of Peel, 8,784,652; C.A.S. of County of Perth, 1,667,373; Porcupine and District C.A.S., 2,080,201; Prescott/Russell C.A.S., 2,135,867; County Prince Edward C.A.S., 699,073; C.A.S. of District of Rainy River, 1,130,347; C.A.S. of City of Sarnia and the County of Lambton Inc., 2,535,927; C.A.S. of Sault Ste. Marie and District of Algoma 3,283,858; C.A.S. County of Simcoe, 4,627,464; C.A.S. of Stormont-Dundas-Glengarry, 4,312,888; C.A.S. District of Sudbury/Manitoulin, 6,356,795; C.A.S. District of Temiskaming, 1,512,632; C.A.S. of Regional Municipality of Waterloo, 8,356,316; C.A.S. of Regional Municipality of York, 6,021,920; Roman Catholic C.A.S. of County Essex, 3,619,603; Catholic C.A.S. of Hamilton-Wentworth, 4,508,102; Catholic C.A.S. of Metropolitan Toronto, 29,828,940; Chippewas of Sarnia Indian Band, 102,600;

Dilico Ojibway Child and Family Services, 1,612,395;

Family and Children Services of Renfrew County, 2,459,962; Family and Children's Services of Haldimand, 687,610; Family and Childrens Services of Thunder Bay, 6,159,556;

Institute for The Prevention of Child Abuse, 2,292,585;

Kenora-Patricia Child and Family Services, 7,588,444; Chippewas Kettle and Stoney Point, 105,331;

Lennox and Addington F C S, 833,617;

Metropolitan Toronto Special Committee on Child Abuse, 219,820;

Niagara Family and Children's Services, 7,838,190;

Ontario Federation of Indian Friendship Centres, 127,270;

Payukotayno James and Hudson Bay Family Services, 996,138;

Six Nations Indian Reserve, 358,420;

Tikinagan Child and Family Services, 4,943,400;

Walpole Island Indian Council, 105,346; Weechi-It-Te-Win Family Services Inc., 2,405,900; Woodview Children's Centre, 144,900;

Accounts under \$100,000 -- 674,163.

Child and Family Intervention (\$158,716,777):

Abuse Program of York Region, 179,164; Adventure Place, 1,019,316; The Airy and Sabine District School Area Board, 130,800; Aisling Centre, 2,632,814; Algoma Child and Youth Services, 3,121,756; Anglican Houses, 656,354; Arrabon House Inc., 278,493; Association of Agencies for Treatment and Development, 322,154;

Beechgrove Childrens Centre, 4,928,267; Beendigen Inc., 287,500; Belton House, 437,598; Big Sisters Association of Ontario, 1,863,179; Blue Hills Academy, 2,217,131; Bruce-Grey Children's Services, 1,275,674;

C.A.S. of City of Belleville/County of Hastings/City of Trenton, 181,756; C.A.S. of County of Dufferin, 375,390; C.A.S. of Region of Halton, 109,848; Kawartha - Haliburton C.A.S., 144,443; C.A.S. of Metropolitan Toronto, 340,546; C.A.S. of Region of Peel, 626,195; C.A.S. of District of Rainy River, 632,871; C.A.S. County of Simcoe, 198,341; C.A.S. of Stormont-Dundas-Glengarry, 180,308; C.A.S. District of Thunder Bay, 105,126; C.A.S. of Regional Municipality of Waterloo, 186,820; Catholic Family Services, 210,514; Catulpa-Tamarac (Orillia) Child and Family Services 1,050,937; Central Toronto Youth Services, 990,117; Centre de Services Familles Prescott and Russell, 823,620; Centre for Educative Growth, 484,186; Centre Psycho Social pour Enfant Et Familles D'Ottawa/Carleton, 562,875; Chedoke/McMaster Hospitals, 471,889; Child and Family Assessment Treatment Centre of Brant, 478,192; Children's Assessment and Treatment Centre, 980,371; Children's Achievement Association, 652,341; Children's Mental Health Service of Haldimand-Norfolk, 438,533; Child Study Centre, 1,237,802; Child and Youth Services of Temiskaming, 726,537; Chimo Youth Services Inc., 1,258,514; Clifton Youth Services, 746,087; Community Girls Home, 325,940; Community Mental Health Clinic, 618,679; Community Youth Programs, 306,122; Cornwall General Hospital, 249,676; Counselling Services of Belleville and District, 174,467; Craigwood Youth Services, 1,390,233;

Delisle House Association, 607,857; Dellcrest Children's Centre, 3,303,236; Durham House Child and Family Centre, 571,460;

Earlscourt Child and Family Centre, 1,571,684; East Metro Youth Services, 2,231,738; Etobicoke Centre for Children and Families, 601,217;

- Family Counselling Services of Peterborough, 104,191; Family Focus/Leeds and Grenville, 323,800; Family Services Hamilton-Wentworth, 614,981; Fernie House Inc., 295,713; Frontenac Youth Services .852.311;
- Geneva Centre for Autism Communication and Language Disorders, 588,860; Glengarda Residential and Day School for Exceptional Children, 679,062; Gogama Roman Catholic Separate School Board, 294,600; J D Griffin Adolescent Centre, 782,711;
- Halton Adolescent Support Services, 822,313; Hamilton/Wentworth Health Unit, 1,390,200; Hamilton Wesley House, 635,713; Hardy Geddes House Inc., 457,638; Hastings and Prince Edward Counties Health Unit, 425,257; C.M. Hincks Treatment Centre, 1,308,522; George Hull Centre for Children and Families, 2,417,023; Humber Area Residential Placement House, 412,063; Humewood House Association, 650,573; Huron Perth Centres for Children and Youth, 639,479;

The Inn of Windsor, 382,843; Integra Foundation, 967,153;

Jewish Family and Child Services of Metropolitan Toronto, 741,676;

- Kennedy House Youth Services Inc., 512,815; Kerry's Place, 801,686; Kinark Child and Family Services, 13,653,406; Kingston Preschool Centre, 369,770;
- Lakehead Regional Family Centre, 4,269,516; Lake of The Woods Child Development Centre, 803,397;
  La Maison Liberte Inc., 238,963;
  Leeds Grenville and Lanark District Health Unit, 208,146;
  Lennox and Addington County General Hospital, 111,083;
  The Leone Residence for Women, 268,541;
  L'Equipe D'Hygiene Mentale pour Francophones de S.D.G. Inc., 335,379;
  Lutherwood, 1,668,958;
  Lynwood Hall Children's Centre, 1,326,061;
- Madame Vanier Children's Services, 2,865,729; Markham-Stouffville Family Life Centre, 164,526; Maryvale Adolescent and Family Service, 2,402,531; McMaster University Medical Centre, 103,719; Meno Bimahdizewin Child and Family Services, 2,383,600; Mercury Youth Services, 865,000; Merrymount Children's Centre, 237,156; Ministry of Health, 946,446; Mission Services of London, 444,994; Muskoka Youth Counselling Center, 585,023;
- Native Child and Family Services of Toronto, 375,152; Network North, 2,810,543; Niagara Centre for Youth Care, 1,908,865; Niagara Child Development Centre, 989,276; Niagara Regional Youth Home, 337,875; Nipissing Childrens Mental Health Centre, 1,419,890; North of Superior Community Mental Health Program Corporation, 382,038; Notre Dame of St. Agatha Inc Children's Village, 1,994,900;
- Oakville Children's Home Ltd, 102,004; Ontario Mental Health Foundation, 300,000; Ontario Prevention Clearinghouse, 257,100; Oolagen Community Services, 1,097,596; Otherways Incorporated, 247,730; Oxford Child and Youth Centre (Inc.), 512,052;
- Parkhill Group Homes Inc., 802,721; Parry Sound District Children's Mental Health Services Inc., 604,489; Patricia Centre for Children and Youth, 903,691; Payukotayno James and Hudson Bay Family Services, 255,309; Lester B Pearson Centre for Children and Youth, 1,037,356; Peel Children's Centre, 4,706,781; Pentecostal Association Ontario, 875,144; Peterborough Youth Services, 295,561; Phoenix Centre for Children and Families, 947,494; Pinecrest Queenway Community Service Centre, 107,830; Pioneer Youth Services Ltd., 228,569; Preschool Discoveries of Metro Toronto Child and Family Centre, 707,556;
- Rapport House Inc., 115,026; Richmond Resource Centre, 182,545; Roberts Smart Centre, 2,208,337; Rosalie Hall (Misericordia Sisters), 933,508;
- St. Joseph's General Hospital, 179,800; St. Mary's Home, 322,655; St. Monica House, 556,600; Salvation Army, Canada East, 1,691,686; The Sampson House, 266,168; Sancta Maria House Toronto, 276,325; Sarnia Lambton Centre for Children and Youth, 1,043,131; Jeanne Sauve Centre, 1,476,504; South Cochrane Child/Youth Service, 1,654,558; Stothers Centre for Children and Families, 592,217; Sunnyside Children's Centre, 1,350,491;

The Robert Thompson Youth and Family Centre, 1,067,329; Timmins Separate School Board, 190,000; The Toronto Boys' Home, 563,810; The Toronto United Church Council, 509,874;

Umfreville District School Area Board, 384,600; United Way of Sudbury, 137,000; University of Western Ontario, 177,716;

Vanier Community Services Centre, 147,753;

West End Creche Child and Family Clinic, 1,461,876; Windsor Child's Place, 662,643; Windsor Group Therapy Project, 384,622; Windsor Western Hospital, 4,310,046; Woodview Children's Centre, 2,090,081;

York Centre for Children Youth and Families, 950,245; City of York Child Guidance Clinic, 415,000; Youthdale Treatment Centres Ltd., 5,443,961; Youth Services Bureau of Ottawa, 1,707,984; Youth Services of Lambton County, 567,327;

Accounts under \$100,000 - 3,638,042.

# Child Care (\$291,985,421):

ABC Day Nursery and Kindergarten, 207,747; Aisling Centre, 104,948; Algoma District Social and Family Services, 102,980; Algonkian Band Daycare Centre, 113,582; Alpha Day Care and Nursery School Inc., 102,203; Association of Parent Participating Schools for London and District, 115,158;

Bancroft Children's Centre Inc., 109,708; City of Barrie, 618,870; Barrie and District Association for People with Special Needs, 529,285; Batchewana Indian Band Junior School, 252,715; Beausoleil Band Council, 143,405; Belleville and District Childrens Service Committee Inc., 253,521; B'Nai Shalom North Congregation Inc., 106,983; Boys and Girls Club of Ontario, 114,525; Bradford Play and Learn Support Group, 111,208; Brampton-Caledon A.M.R., 136,855; City of Brantford, 1,562,340; Brantford and District A.M.R., 230,615; George Brown College, 317,473; Bruce County Social Services, 720,576; Burlington Parent Child Centre, 101,142; Burlington A.C.L., 129,154;

Cambrian College of Applied Arts and Technology 1,162,902; Cambridge District A.M.R., 150,742; Town of Carleton Place, 175,376; C.A.S. of Brockville, United Counties of Leeds and Grenville, 150,000; Kapuskasing and District C.A.S., 100,450; C.A.S. of Niagara Region, 378,505; Catulpa-Tamarac (Orillia) Child and Family Services Inc, 443,969; Canadian Mothercraft Society, 122,230; Canadian Mothercraft Society of Ottawa-Carleton, 218,521; Centennial Infant and Child Centre, 208,550; City of Chatham, 650,937; Chatham-Kent and District A.M.R., 467,448; Chedoke Child and Family Centre, 868,058; Childhood Community Resource Centre, 214,417; Child Reach Centre, 180,524; Children At Risk, 105,599; Children's Assessmant and Treatment Centre, 156,363; The Children's Centre Inc., 118,403; Childrens Hospital/Eastern Ontario, 231,540; Children's Mental Health Service of Haldimand-Norfolk, 210,106; Children's Nursery Centre Marmora/Bancroft, 156,421; Children's Rehabilitation Centre of Essex County, 247,630; Children's Village of Ottawa-Carleton, 176,906; The Child's Place, 151,691; Chippewas of The Thames, 112,497; Church of The Nazarene of Brampton, 101,434; Church of St. Thomas Children's Day Care Centre, 113,170; City View Day Care Centre Inc., 115,070; Town of Cochrane, 278,963; College Montrose Children's Place, 105,815; Collingwood and District A.M.R., 183,501; Community Living Association South Simcoe, 187,817; Community Living Mississauga, 624,772; Community Living Niagara Falls, 191,896; Community Living Owen Sound and District, 125,861; Conestoga College of Applied Arts and Technology, 428,820; Confederation College of Applied Arts and Technology, 643,551; Cook's School Day Care Inc., 131,861; City of Cornwall, 555,021; Curve Lake First Nation, 153,037;

Damascus Day Care Centre Inc., 114,893; Delta Child Care Network of Ontario, 140,042; Direction 2000, 270,902; Dovercourt International Day Care Services, 243,732; Town of Dryden, 375,650; Dufferin A.C.L., 211,975; The County of Dufferin, 154,724; Dufferin County Farm Child Care, 107,282; Durham College Early Learning Centre, 435,070; Durham Professional Private Home Daycare, 101,656; Regional Municipality of Durham, 5,142,643; Dutton Co-Operative Child Care Centre Inc., 141,361;

- Township of Ear Falls, 103,087; Association for Early Childhood Education, 303,456; The Easter Seal Society, 418,594; East Scarborough Boys and Girls Club, 154,270; Town of Elliot Lake, 206,521; Erinoak Serving Young People with Physical Disabilities, 442,579; County of Essex, 1,211,220;
- Family Day Care Services, 779,791; Family Focus/Leeds and Grenville, 105,680; Family Resources for Victoria County, 152,448; Family Space Quinte Incorporated, 240,810; Fanshawe College of Applied Arts and Technology, 358,266; First Stage Child Care Centre, 111,398; Five Counties Children's Centre Corporation, 335,828; Town of Fort Frances, 313,348; Frontenac County Child Care Centre, 186,587;
- Georgina Community Resource Centre, 110,565; Town of Geraldton, 251,401; Glebe Parents' Day Care, 100,952; Gledhill Avenue Child Care Centre, 125,529; Gloucester Child Care Services, 443,541; Township of Golden, 139,167; Good Beginnings Day Nursery, 272,982; Grace Church Day Care Centre, 222,127; Grandview Rehabilitation and Treatment Centre of Durham Region, 222,700; Grassy Narrows Band, 165,749; Graydon Hall Nursery Schools Limited, 141,852; Great Beginnings Child Centered Co-operative Inc., 546,902; Grey-Owen Sound Social and Family Services, 1,937,536; Guelph Wellington A.C.L., 515,357;
- Regional Municipality of Haldimand/Norfolk, 175,770; County of Haliburton Agency for Child Enrichment Incorporated, 350,621; Regional Municipality of Halton, 4,980,640; Hamilton and District A.M.R., 469,098; Hamilton and District Council of Co-operative Preschools 133,714; Regional Municipality of Hamilton/Wentworth, 7,780,487; County of Hastings, 340,128; Town of Hawkesbury, 176,834; Town of Hearst, 197,443; Humber College of Applied Arts and Technology, 452,536; Huronia A.M.R., 164,336;
- Infant and Family Program In Essex County Inc., 108,820; Islington Band # 29, 182,482; Italian Canadian Benovelent Corporation, 113,687;
- Jane-Finch Community and Family Centre, 186,182; George Jeffrey Children's Treatment Centre, 290,913; Jewish Community Centre, 108,473; J and F Home Day Care Services Inc., 128,786;
- Kawartha Family Home Daycare Service, 326,084; Town of Kenora, 272,224; County of Kent, 128,441; Kent County Childrens Treatment Centre, 297,949; Chippewas of Kettle and Stoney Point, 257,246; City of Kingston, 1,768,584; Kingston Day Care Incorporated, 246,751; Kingston and District A.C.L., 149,449; Town of Kirkland Lake, 177,655; K.R.T. Christian Schools, 103,588; K-W Habilitation Services, 569,521;
- Lakehead A.C.L., 446,512; Lakehead University, 125,100; County of Lambton, 161,304; Lambton Rural Child Care Resource Centre, 118,817; L'Association Canadienne Francaise De L'Ontario, 153,000; Laurentian Hospital, 124,818; Lawrence Heights Community Day Care Centre, 102,927; Learning Enrichment Foundation, 391,302; Le Carrefour Francophone Ltée, 200,000; Lennox and Addington Family and Children's Services, 230,892; Limestone Advisory Centre for Community Projects, 430,430; Little People's Day Care Centre, 108,864; London Adults Learners' Children's Centre Inc., 296,860; London Children's Connection Inc., 1,198,859; City of London, 2,751,232; London and District A.M.R., 574,475; London Private Day Care Inc., 121,659; Town of Longlac, 135,422; Longlac 58 Indian Band, 103,736; Linda Lowe Day Care Centre Inc., 115,509; Loyal True Blue and Orange Home, 198,902;
- Macaulay Child Development Centre, 409,608; Hugh Macmillan Medical Centre, 236,198; Manitoulin Child Care Co-operative Inc., 247,652; Marathon Daycare Centre, 167,859; Town of Mattawa, 148,210; M B C Day Care Centre, 135,428; Merrymount Children's Centre, 692,660; Municipality of Metropolitan Toronto, 83,779,098; Milton Community and Information Centre Sevices Inc, 114,803; Mini Skools Ltd, 368,013; Mississaugas of The New Credit, 125,131; Robert P Mitchell Enterprises Ltd, 159,137; Moose Band, 215,730; Moravians of The Thames, 114,307; Mount Hamilton Baptist Daycare Centre, 111,340; District Municipality of Muskoka, 220,200; Muskoka Family Focus and Childrens Place, 348,575;
- N'Amerind (London) Friendship Centre Inc., 153,558; Chippewas of Nawash Band, 263,751; Network North, 267,182; Niagara Peninsula Crippled Children's Centre, 104,442; Regional Municipality of Niagara, 3,376,611; North Bay A.M.R., 417,288; City of North Bay, 1,060,000; Northern College of Applied Arts and Technology, 544,210; North Halton A.M.R., 181,305; Northumberland Rural Child Care Corporation, 104,357; Northumberland Childrens Centre Inc., 331,608; County

- of Northumberland, 191,559; City of North York, 152,000; Notre Dame of St. Agatha Inc Children's Village, 434,710; N Y A D (Community) Inc., 135,357;
- Oakville A.M.R., 215,913; Oakville Parent/Child Centre, 106,115; Ojibways of Onegaming, 126,437; Ontario Foundation for Visually Impaired Children Inc., 346,198; City of Orillia, 333,833; Regional Municipality of Ottawa-Carleton, 21,739,365; Ottawa Children's Treatment Centre, 149,407; Ottawa and District A.M.R., 930,438; Ottawa Day Nursery Inc., 646,888; Oxford Community Childcare Inc., 114,529; County of Oxford Municipal Council, 496,266;
- Parent-Child Support and Resource Centres of Northumberland, 140,239; District of Parry Sound, 728,174; Regional Municipality of Peel, 8,579,292; Pembroke and District A.C.L., 342,313; City of Peterborough, 1,389,614; Peterborough Family Enrichment Centre, 199,550; Peterborough and District A.C.L., 128,500; Pic 50 Heron Bay Band, 130,952; Pluto Day Care Centres Ltd., 103,193; United Counties of Prescott and Russell, 427,946; Prince Edward Child Care Services, 119,362; Prince Edward A.M.R., 256,629; Princess Nursery Schools Ltd, 102,280; P R Y D E Learning Centre, 124,911; Pumpkins Child Care Service, 361,660;
- Queensboro Children's Centre, 137,142; Queen's Day Care Centre Inc., 357,713; Mohawks of The Bay of Quinte, 124,725;
- Raggedy Ann Daycare Centre Co-operative Inc., 621,629; Rama Day Nursery, 191,235; Township of Red Lake, 152,274; Town of Renfrew, 179,237; Resources for Exceptional Children, 1,043,588; River Oak Parent-Child Centre Inc., 122,943; River Parkway Pre-School Centre, 131,065; Town of Rockland, 161,484; Bob Rumball Centre for The Deaf, 182,984; Ryerson Polytechnical Institute, 448,785;
- St. Catharines A.C.L., 208,788; St. Lawrence College of Applied Arts and Technology, 221,638; St. Mary's Family Learning Centre of Windsor Inc., 155,320; Town of St. Mary's, 180,915; St. Matthew's House, 756,597; St. Michael and All Angels Day Care Centre, 121,445; St. Stephen's Community House, 106,554; St. Thomas/Elgin A.C.L., 272,911; Salvation Army - Canada East, 652,472; Chippewas of Sarnia Indian Band, 112,299; City of Sarnia, 640,766; Sarnia and District Children's Treatment Centre, 206.012; Sarnia Lambton Centre for Children and Youth, 308.958; Chippewas of Saugeen, 167,832; Sault College of Applied Arts and Technology, 227,431; City of Sault Ste. Marie, 752,012; Sault Ste. Marie District A.M.R., 288,149; Sault Ste. Marie Daycare Services Co-operative Inc., 844,772; School House Playcare Centre of Lakehead, 162,261; School House Playcare Centre of Durham, 238,147; Seven Towers Nonprofit Day Care Inc., 104,620; Ojibways of The Shoal Lake, 150,745; Silver Creek Association for Children with Handicaps, 227,229; County of Simcoe, 903,452; Town of Sioux Lookout, 201,588; Six Nations Indian Reserve, 220,952; Snowcrest Day Nursery Schools Inc., 108,864; Social Planning Council of Ottawa-Carleton, 192,309; Southeast Grey Community Outreach Inc., 411,287; South Riverdale Child Parent Centre, 110,392; Spanish River Indian Band, 113,150; City of Stratford, 338,701; Town of Strathroy, 108,291; Sudbury and District A.C.L., 195,928; Regional Municipality of Sudbury, 1,325,165; Sudbury Women's Centre, 103,961; Sundowner's Day Care and Resource Centre, 143,771;
- Temiskaming Rural Child Care for the North, 156,165; Terry Tan Child Centre Inc., 115,936; Thames Valley Children's Centre, 377,712; City of Thunder Bay, 1,923,590; Tillsonburg and District A.C.L., 219,453; City of Timmins, 489,559; Metropolitan Toronto A.C.L., 1,310,573; Trent Day Care Centre Incorporated, 127,190; Trenton Brighton District A.M.R., 102,497; Township of Tuckersmith, 148,252;
- University of Guelph, 133,840; United Counties of Stormont, Dundas and Glengarry, 398,820; United Way of Peterborough and District, 143,785;
- Town of Vankleek Hill, 116,654; County of Victoria, 161,200; Victoria Day Nursery, 116,663; Volunteer Information Group for Community and Social Development in North Wellington, 300,519;
- Town of Wallaceburg, 226,572; Walpole Island Indian Council, 259,385; Ward 9 Day Care Connection Inc., 234,226; Regional Municipality of Waterloo, 5,814,844; The Treatment Centre of Waterloo Region, 170,802; Wawa Parent/Child Play Centre, 300,496; Welland District A.C.L., 162,814; County of Wellington, 1,570,784; Ojibways of West Bay, 193,020; West End Creche Child and

Family Clinic, 100,743; Western Day Care Centre Inc., 629,126; West Nipissing A.C.L., 257,840; Whitefish Bay Band 32A, 334,953; Whitehills Pre-School Association, 172,214; Wikwemikong Unceded Indian Reserve, 392,971; Windsor Child's Place, 671,065; City of Winsdor, 4,000,804; Town of Wingham, 277,736; Wise Owl Day Care Centre, 418,097; Woodgreen Community Centre, 200,122;

Y.M.C.A. of Canada, 3,858,253; Guelph Y.M.C.A.-Y.W.C.A., 138,318; Regional Municipality of York, 6,414,426; York Toy Library and Parent Resource Centre, 170,524; York University, 178,172; Y.W.C.A. Canada, 331,700;

463388 Ontario Ltd., 193,694; 86637 Canada Inc., 162,922;

Accounts under \$100,000 — 44,639,409.

Child Treatment Services (\$20,148,433):

Chedoke Child and Family Centre, 2,965,640; C.M. Hincks Treatment Centre, 2,946,709; George Hull Centre for Children and Families, 1,033,146; Madame Vanier Children's Services, 108,881; Network North, 3,924,751; Ottawa Carleton Regional Residential Treatment (Robert Smart) Centre, 688,394; Royal Ottawa Hospital, 6,411,912; Youthdale Treatment Centres Ltd, 1,888,618; Accounts under \$100,000 — 180,382.

Young Offenders Services (\$53,868,090):

Anderson House, 170,831; Associated Youth Services of Peel, 456,365;

Bayfield Homes Ltd., 407,887; Blue Hills Academy, 235,679;

Casatta Ltd., 3,002,003; C.A.S. District of Nipissing, 301,044; Catholic Family Services, 100,105; C.D.
Farm, 266,333; Central Toronto Youth Services, 282,076; Cerminara Boys' Residence, 465,216;
Chimo Youth Services, 125,000; Community Homes Limited, 1,275,576; Corbyville Children's Homes Inc., 531,056; Cornwall Youth Residence Inc., 547,475; Craigwood Youth Services, 777,893; William W. Creighton, 1,675,969; Crisis Centre North Bay, 270,925;

Dawn Patrol Group Homes Inc., 550,809; Dellcrest Children's Centre, 464,489;

Eastern Ontario Young Offenders Services, 489,526; Eastview Boys and Girls Club, 138,911; Essex County Diversion Program Inc., 191,412;

Fairhome Youth Centre, 218,549; Family Services Centre of Sault Ste. Marie and District, 231,920; Fernie House Inc., 480,850; The George R. Force Group Homes Inc., 305,573;

Community Resource Services of Halton, 1,149,554; Hamilton East Community Services Foundation, 430,426; Hamilton/Wentworth Health Unit, 102,700; House of The Risen Son, 221,936; John Howard Society of London, 163,379; John Howard Society of Waterloo, 572,662;

Juvenile Detention Niagara, 549,974;

Kawartha Family Court, 123,310; Kennedy House Youth Services Inc., 2,058,381; Kenora Assembly of Resources, 637,067; Kenora-Patricia Child and Family Services, 310,878;

Lakehead Regional Family Centre, 281,400; Laronde Group Home, 463,890; Le Service Familial de La Sudbury, 375,428; Lighthouse, 138,870; London Family Court Clinic Inc., 517,198; Lutherwood, 629,913;

Maryvale Adolescent and Family Service, 1,252,326; Murray McKinnon Foundation, 1,424,453; Mertineit Group Home, 313,529; Mr. and Mrs. Morrissette, 118,002; Morton Youth Services, 586,651;

Neeginan Group Home for Boys Inc., 327,558; Norec Independent Child Care Services Inc., 138,042; Norkapp Place, 216,509; Northern Ontario Group Homes, 270,421;

Ontario Federation of Indian Friendship Centres, 155,400; Oshawa and District Family Court Clinic Inc., 648,057;

Parkhill Group Homes Inc., 533,729; Payukotayno James and Hudson Bay Family Services, 954,033; Peel Children's Centre, 234,794; Peterborough Youth Services, 117,096; Phoenix Centre for Children and Families, 217,497; Pine Hill Youth Residence, 674,644;

Ray of Hope Home, 1,776,293; Renaissance Homes Inc., 764,657; Roberts Smart Centre, 955,163;

St. John's Training School for Boys, 5,962,958; St. Lawrence Youth Association, 1,374,588; Scott Mission, 162,392; Sonarn Holdings Incorporated, 278,605; South Cochrane Child/Youth Service, 362,133; Sudbury Youth Services Inc., 1,192,465;

Thames Youth Service Association, 137,514; Tikinagan Child and Family Services, 613,200; Timiskaming Child & Youth Services, 145,190; Toronto Boys' Home, 1,315,748; Toronto Group Homes Inc., 926,332;

Ventures, 233,535;

West Scarborough Neighborhood Community Centre, 102,643;

Yorklea Children's Lodges Inc., 663,943; Young Star House, 115,932; Youth Services Bureau of Riverside, 715,471;

Accounts under \$100,000 - 5,196,149.

Anti-Drug Program (\$378,836):

Accounts under \$100,000 — 378,836.

Payments In Lieu of Municipal Taxes (\$22,500): Accounts under \$100,000 — 22,500.

Named Grants (\$26,700):

Accounts under \$100,000 — 26,700.

Developmental Services (\$434,192,051):

Major Capital (\$19,966,970):

Ajax-Pickering and Whitby A.C.L., 256,902; Algoma District Mental Retardation Services, 242,507;

Barrie and District Association for People with Special Needs, 2,139,740; Brantford and District A.M.R., 276,723; Burlington A.C.L., 256,171;

Cambridge District A.M.R., 483,707; Campbellford District A.M.R., 267,049; Central Seven Association for the Developmentally Handicapped, 103,403; Christian Horizons Inc., 538,750; Community Living Association for South Simcoe, 212,753; Community Living Huronia, 313,900; Community Living - Stormont County, 171,325;

Elmira District A.M.R., 207,520; Essex A.C.L., 137,132;

Grimsby/Lincoln and District A.C.L. Inc., 397,863; Guelph and Wellington A.M.R., 298,733;

Hogarth Wesmount Hospital, 325,000; Home Again Residential Programs for the Handicapped 695,296;

Kenora A.C.L., 119,600; Kingston and District A.C.L., 198,689; Kirkland Lake District A.M.R., 806,315;

Lambton County Association for Mentally Handicapped 654,594; Lindsay A.C.L., 238,384;

Mains Ouvertes, 131,413; Meaford District A.M.R., 140,069;

North Bay and District A.M.R., 353,268;

Orillia and District Association for the Handicapped, 307,900; Ottawa Carleton Life Skills Inc., 831,085; Ottawa and District A.M.R., 354,724;

Peterborough and District A.C.L., 172,900;

Rygiel Home, 254,549;

St. Catharines A.C.L., 257,052; St. Thomas/Elgin A.C.L., 307,614; Salvation Army, Canada East, 181,960; Sault Ste. Marie District A.M.R., 409,619; Sioux Lookout - Hudson A.M.R., 291,430; South Muskoka District A.M.R., 155,049; Stormont-Dundas-Glengarry Developmental Services Centre, 121,236; Sudbury and District A.C.L., 281,300; Sunbeam Residential Development Centre, 319,920; Surex Community Services, 216,772;

Tayside Community Residential and Support Options 137,000; Community Living for Timmins, 350,000; Metropolitan Toronto A.C.L., 226,285;

Valley A.C.L., 264,000; Vita, 773,081;

Wallaceburg and Sydenham District A.C.L., 125,700; Windsor A.M.R., 130,797; Woodstock and District Development Service, 155,973;

York South A.C.L., 392,785; York Support Services Network, 808,000; Y.W.C.A. of Canada, 278,489;

Accounts under \$100,000 — 1,894,944.

Residential Services and Community Resource Centres (\$191,563,011):

Access Community Services, 1,226,962; Ajax-Pickering and Whitby A.C.L., 1,280,649; Algoma District Mental Retardation Services, 1,022,728; Almaguin Highlands A.M.R., 186,400; Almonte Community Development Corporation, 328,911; Atikokan and District A.M.R., 191,040;

Barrie and District Association for People with Special Needs, 3,491,563; Bethesda Home for Mentally Handicapped, 4,419,172; Brampton-Caledon A.M.R., 953,634; Brantford and District A.M.R., 1,735,873; Brantwood Residence Development Centre, 4,800,228; Brockville and Area Centre for Developmentally Handicapped Persons, 298,668; Brockville and Area Community Living Association 1,173,949; Burlington A.C.L., 1,219,607;

Cambridge and District A.M.R., 1,222,150; Campbellford and District A.M.R., 353,137; C.A.S. of Brant, 155,164; C.A.S. of Regional Municipality of Halton, 221,799; C.A.S. of Hamilton/Wentworth, 178,469; C.A.S. of Metropolitan Toronto, 220,800; C.A.S. of Ottawa-Carleton, 208,150; C.A.S. District of Sudbury/Manitoulin, 636,300; C.A.S. District of Thunder Bay, 268,600; Catholic Charities of the Archdiocese of Toronto, 212,567; Central Seven Group Home Program, 299,466; Centre Psycho Social pour Enfants et Familles D'Ottawa-Carleton, 410,644; Chatham-Kent and District A.M.R., 548,367; Christian Horizons Inc., 8,838,451; Cochrane A.M.R., 139,300; Cochrane Temiskaming Resource Centre, 4,950,716; Collingwood and District A.M.R., 814,730; Community Living - Central Huron, 351,415; Community Living Fort Erie, 713,841; Community Living Huntsville, 448,305; Community Living Mississauga, 2,617,323; Community Living Niagara Falls, 1,027,559; Community Living Owen Sound and District, 579,571; Community Living Renfrew and District, 108,184; Community Living Stormont County, 516,148; Community Living - South Huron, 548,751; Community Living Wiarton and District, 280,019;

Dryden and District A.C.L., 210,900; Dufferin A.C.L., 330,953; Dundas County A.M.R., 935,462;

Elmira District A.M.R., 418,554; Espanola and District A.M.R., 296,318; Essex A.C.L., 829,094;

Family Home Operators, 116,380; Fort Frances and District A.M.R., 349,800; Forward House of London, 294,908; Friends of L'Arche Daybreak, 1,167,078;

Georgina A.C.L., 517,637; Glengarry A.M.R., 630,028; J. D. Griffin Adolescent Centre, 1,150,005; Grimsby/Lincoln and District A.C.L. Inc., 1,333,179; Guelph and Wellington A.M.R., 849,334;

- Haldimand A.M.R., 216,786; Hamilton and District A.M.R., 1,115,499; H A R C Inc., 206,836; Hearst and District A.M.R., 131,842; Hogarth Westmount Hospital, 4,337,580; Home Again Residential Programs for the Handicapped 2,098,157; Home Integration Program, 212,962; Huronia A.M.R., 1,297,934;
- Independent Living Residences for the Deaf and Blind in Ontario, 371,472; Ingersoll Centre for Developmentally Handicapped Adults, 201,274; Integrative Housing Incorporated, 199,780; Iroquois Falls Calvert A.M.R., 139,800;
- George Jeffrey Children's Treatment Centre, 459,336;
- Kapuskasing A.C.L., 332,300; Kara Foyer Incorporated, 303,124; Kenora-Patricia Child and Family Services, 124,533; Kerry's Place, 2,814,504; Kincardine District A.M.R., 213,322; Kingston and District A.C.L., 445,434; Kinsmen Community Residence, 117,913; Kirkland Lake and District A.M.R., 733,406; K-W Habilitation Services, 1,479,718;
- Lakehead A.C.L., 1,883,874; Lambton County Association for Mentally Handicapped 1,067,929;
  A.C.L. (Lanark), 675,820; L'Arche Arnprior, 226,095; L'Arche Hamilton, 242,233; L'Arche Ottawa, 360,340; L'Arche Stratford, 396,035; L'Arche Sudbury Inc., 244,496; Lennox and Addington A.M.R., 128,810; Lindsay A.C.L., 601,291; Listowel and District A.C.L., 237,579; London and District A.M.R., 1,763,485;
- Madawaska Valley A.C.L., 182,300; Mains Ouvertes, 639,687; Manitoulin and District A.M.R., 167,915; Maryfarm Inc., 172,623; Mattawa and District A.M.R., 270,000; Meadowcrest Residence Inc., 296,421; Meaford District A.M.R., 186,598;
- Network North, 521,648; New Leaf Living and Learning, 1,462,412; Newmarket and District A.C.L., 2,034,023; New Visions Homes for Children and Adolescents (Toronto) Inc., 1,556,947; Norfolk A.M.R., 572,523; North Bay A.M.R., 1,236,725; North Frontenac A.M.R., 204,118; North Grenville A.C.L., 258,730; North Halton Association for the Developmentally Handicapped, 756,766; North Hastings Community Integration Association, 199,769;
- Oaklands Regional Centre, 6,672,317; Oakville A.M.R., 952,503; Ongwanada Hospital, 12,943,741; Operation Springboard, 774,200; Orillia Association for the Handicapped, 613,858; Oshawa and District A.C.L., 3,405,883; Ottawa Carleton Life Skills Inc., 828,382; Ottawa and District A.M.R., 1,999,676; Ottawa Foyers Partage Inc., 268,220; Ottawa Valley Autistic Homes, 936,791;
- Parkhill Group Homes Inc., 951,744; Parkway House, 353,990; Participation House Hamilton, 1,449,600; Participation House Brantford, 654,185; Participation House London, 113,142; Participation House Barrie, 1,306,089; Participation House London, 641,647; Participation House Waterloo, 386,858; Pembroke and District A.C.L., 340,220; Peterborough and District A.C.L., 1,355,389; Peterborough Hearing Handicapped Group Home Society, 319,218; Plainfield Children's Home, 2,711,068; Port Colborne and District A.M.R., 1,163,496; Prescott and Russell A.M.R., 881,859; Prince Edward A.M.R., 123,864;
- Quinte Hearing Handicapped Community Services Association, 288,348;
- The Reena Foundation, 1,955,827; Christopher Robin Home for Children, 1,932,310; Bob Rumball Centre for The Deaf, 377,028; Rygiel Home, 4,829,826;
- Alice Saddy Association, 145,073; St. Catharines A.C.L., 1,390,863; St. Mary's and District A.M.R., 377,812; St. Thomas/Elgin A.C.L., 703,619; Salvation Army, Canada East, 3,713,200; Sarnia and District A.M.R., 104,870; Sault Ste. Marie District A.M.R., 1,260,709; Sioux Lookout Hudson A.M.R., 248,532; Society of St. Vincent de Paul, 226,720; South Muskoka and District A.M.R., 667,946; Community Living Association South Simcoe, 727,879; Stormont-Dundas-Glengarry Developmental Services Centre, 170,616; Stratford and District A.M.R., 1,010,567; Sudbury and District A.C.L., 879,018; Sunbeam Residential Development Centre, 4,877,585; Surex Community Services, 1,928,805;
- Tayside Community Residential and Support Options 106,967; Tillsonburg and District A.C.L., 925,472; Timmins A.M.R., 295,240; Metropolitan Toronto A.C.L., 13,811,018; Total

Communication Environment Inc., 455,865; Trenton and District A.C.L., 157,796; Tri-County Mennonite Homes, 381,437; Tri-Town and District A.M.R., 512,500;

Valley A.C.L., 598,585; Vita, 788,059;

Walkerton District Community Support Services, 290,662; Welland District A.C.L., 1,714,210; West Nipissing A.C.L., 891,693; West Parry Sound A.C.L., 462,103; Windsor A.M.R., 1,600,538; Wingham and District A.C.L., 210,784;

York South A.C.L., 1,888,217; Y.W.C.A. of Canada, 606,987;

Accounts under \$100,000 — 1,170,141.

Sheltered Workshop-Protective and Other Support Services (\$219,185,439):

Access Community Services, 192,392; Adult Resource Centre (Quinte) Inc., 322,554; Ajax-Pickering and Whitby A.C.L., 1,070,581; Algoma District Mental Retardation Service, 2,398,289; Algoma Health Unit, 367,856; Algonquin College, 129,023; Almaguin Highlands A.M.R., 339,661; Almonte Community Development Corporation, 133,264; Arnprior and District A.C.L., 473,657; Atikokan and District A.M.R., 240,383; Avenue II Community Program, 503,133;

Barrie and District Association for People with Special Needs, 3,445,818; Bethesda Home, 1,364,730; Big Sisters Association of Ontario, 126,585; Brampton Caledon A.M.R., 1,254,910; Brantford and District A.M.R., 1,015,147; Brockville General Hospital, 357,803; Brockville and Area Centre for Developmentally Handicapped Persons, 1,262,560; Brockville and District Association for Community Involvement, 455,238; Brockville Community Workshop Inc., 352,573; Brockville and Area Community Living Association, 196,567; Bruce C.A.S., 168,064; Burlington A.C.L., 852,060;

Cambridge District A.M.R., 1,543,911; Campbellford and District A.M.R., 776,421; Campbill Village Ontario Inc., 178,766; Carleton Place and District Memorial Hospital, 770,846; C.A.S. of Niagara Region, 171,845; C.A.S. District Nipissing, 270,871; Northumberland C.A.S., 177,661; C.A.S. of Ottawa-Carleton, 400,954; C.A.S. of District of Rainy River, 475,100; Catholic Family Services, 239,374; Catholic Family Service Centre of Ottawa-Carleton 267,405; Catulpa-Tamarac (Orillia) Child and Family Services 1,000,003; Canadian Deaf-Blind and Rubella Association, 204,055; Canadian Mothercraft Society, 170,506; Central Park Lodge, 113,763; Central Seven Lifeskills, 570,101; Centretown Community Health Centre, 261,410; Cerebral Palsy Association Windsor and Essex County 363,633; Chatham-Kent Community and Family Services, 101,898; Chatham Kent and District A.M.R., 2,224,054; Chedoke/McMaster Hospitals, 3,506,486; Cheshire Homes Foundation of Canada Inc., 224,879; Children At Risk, 232,925; Children's Hospital of Eastern Ontario, 989,036; Children's Mental Health Service of Haldimand-Norfolk, 420,078; Children's Rehabilitation Centre of Essex County, 367,433; Christian Horizons, 3,674,107; Cochrane A.M.R., 169,396; Cochrane Temiskaming Resource Centre, 1,126,172; Collingwood and District A.M.R., 1,254,534; Community Counselling Centre of Nipissing, 194,789; Comcare - Homeward Bound, 105,993; Community Lifecare Inc., 141,038; Community Living Central Huron, 1,363,455; Community Living Huntsville, 374,820; Community Living Mississauga, 2,878,634; Community Living Niagara Falls, 777,452; Community Living Owen Sound and District, 1,345,273; Community Living Renfrew and District, 465,118; Community Living Stormont County, 1,138,324; Community Living South Huron, 603,648; Community Living Wiarton and District, 228,907; Community Occupational Therapy Associates, 134,439; Cornwall General Hospital, 145,451; Counselling Services of Belleville and District, 421,688;

Dalhousie Health and Community Service, 135,503; Dryden and District A.C.L., 440,675; Dufferin A.C.L., 1,296,114; Dundas County A.M.R., 574,588; Diane Dunleavy Residence Inc., 496,231; Durham Association for Family Respite Relief, 724,250; Regional Municipality of Durham, 1,081,094;

East York Residental Services, 354,686; Elliot Lake A.M.R., 222,972; Elmira District A.M.R., 687,291; Espanola and District A.M.R., 414,628; Essex A.C.L., 2,594,449; County of Essex, 102,971; Ethnic Organization for the Handicapped, 599,853; Extend-A-Family (Kitchener-Waterloo), 224,341; Extend-A-Family (Scarborough), 101,800; Guelph and District Extend-A-Family, 162,900; Extend-A-Family (Windsor and Essex County), 170,160; Extendicare York, 106,522; Extendicare Kirkland Lake, 214,401;

- Family Counselling and Support Service of Guelph-Wellington;, 351,742; Family Counselling Centre Sarnia, 146,275; Family Counselling Centre Brant, 274,522; Family Service London, 167,789; Family Service Bureau of Windsor and Essex County 112,157; Family Services Centre of Sault Ste. Marie and District, 104,116; Family Services of Peel, 162,522; Sir Sandford Fleming College, 215,468; Community Living Fort Erie, 478,639; Fort Frances and District A.M.R., 983,300; Forward House of London, 711,105; Friends of L'Arche Daybreak, 345,629;
- Gananoque and District A.M.R., 156,664; General Hospital, 125,677; Georgina A.C.L., 936,535; Geraldton and District A.M.R., 613,444; Town of Geraldton, 139,544; Glengarry A.M.R., 435,058; Great War Memorial Hospital, 388,557; J.D. Griffin Adolescent Centre, 1,028,415; Grimsby/Lincoln and District A.C.L., 1,294,051; Guelph and Wellington A.C.L., 2,368,111;
- Haldimand A.M.R., 516,732; Haliburton District A.M.R., 401,648; David M. Hall and Sons Limited, 111,205; Region of Halton, 325,569; Hamilton and District A.M.R., 2,520,737; H A R C Inc., 148,649; Hastings and Prince Edward Counties Health Unit, 632,848; Hearst and District A.M.R., 225,504; Home Again Residential Programs for the Handicapped 333,054; Hotel Dieu Hospital, 318,656; Huronia A.M.R., 1,358,659;
- Independent Living Residences for Deaf-Blind, 421,991; Infant and Family Program in Essex County Inc., 583,867; Integrative Housing Incorporated, 521,788; Italian Canadian Benovelent Corporation, 905,394;
- Kapuskasing A.C.L., 481,433; Kenora A.C.L., 1,748,181; Kent-Chatham Health Unit, 202,560;
  Kerry's Place Corporation, 1,086,068; Kincardine District A.M.R., 307,138; Kingston and District A.C.L., 1,966,750; Kirkland Lake and District A.M.R., 464,498; K-W Counselling Services, 134,688; K-W Habilitation Services, 2,284,316;
- L'Agence des Services Communautaire De Prescott Russel, 187,953; Lakehead A.C.L., 988,889; Lakehead Regional Family Centre, 466,480; Lakewood Nursing Home, 183,332; Lake of The Woods Child Development Centre, 245,362; Lambton County Association for Mentally Handicapped 1,797,151; A.C.L. (Lanark), 717,330; County of Lanark, 296,860; Family and Children's Service of Lanark County and the Town of Smiths Falls, 111,559; Lansdowne Children's Centre, 567,321; L'Arche Ottawa, 542,013; Laurentian Hospital, 491,358; Leads Employment Services, 430,431; Leeds Grenville and Lanark District Health Unit, 286,818; Le Groupe Action pour L'Enfant La Famille et La Communaute, 443,880; Lennox and Addington A.M.R., 244,358; Lennox and Addington F C S, 130,985; L' Equipe D'Hygiene Mentale pour Francophones de S-D-G, 147,667; Lions Home for Deaf Children, 120,811; Listowel and District A.C.L., 413,518; London and District A.M.R., 2,211,025; Lutheran Community Care Centre, 221,345;
- Madawaska Valley A.C.L., 201,019; Madoc C O P E Corporation, 231,289; Mainstream, 207,968;
  Mallorytown Residence Incorporated, 314,341; Manitoulin and District A.M.R., 142,508;
  Marathon A.M.R., 219,130; Mattawa and District A.M.R., 189,048; Meaford District A.M.R., 357,611; Mississauga Hospital, 819,537; Moosonee/Moose Factory A.M.R., 110,040; Mount Forest Nursing Home Ltd., 113,493; Muki Baum Association for Rehabilitation of Multi-Handicapped Inc., 1,171,853; Muskoka/Parry Sound Health Unit, 239,029;
- Network North, 321,583; New Leaf Living and Learning, 172,300; Newmarket and District A.C.L., 1,056,306; New Visions Homes for Children and Adolescents (Toronto) Inc., 119,652; Niagara Regional Health Unit, 263,251; Niagara Training and Employment Agency, 561,462; Nipigon-Red Rock A.M.R., 115,300; Norfolk A.M.R., 811,714; North Bay A.M.R., 1,349,172; Northern Business Support Systems, 277,147; Northern College of Applied Arts and Technology, 883,487; North Frontenac Association for the Mentally Handicapped, 190,555; North Grenville A.C.L., 503,881; North Halton Association for the Developmentally Handicapped, 530,978; North Hastings Community Integration Association, 163,693; North Wentworth A.M.R., 153,688;

Oakdale Child and Family Service Ltd., 370,735; Oaklands Regional Centre, 326,147; Oakville A.M.R., 982,887; Oakville Children's Home Ltd., 107,712; Ongwanada Hospital, 2,173,368; Ontario A.C.L., 103,500; Orillia and District Association for the Handicapped, 981,456; Orillia Soldiers' Memorial Hospital, 128,698; Oshawa and District A.C.L., 2,987,283; Oshawa General Hospital, 162,660; Ottawa-Carleton Life Skills Inc., 1,692,960; Ottawa and District A.M.R., 4,078,683; Ottawa Rotary Home for Crippled Children Inc., 363,997; Ottawa Valley Autistic Homes, 137,167;

Para-Med Health Services, 315,869; Parent Program In Early Language Intervention, 231,395; Parents Helping Parents, 525,329; Parkhill Group Homes Inc., 183,865; Parry Sound District Children's Mental Health Service, 343,253; Participation House - Hamilton, 217,373; Participation House - Brantford, 224,870; Participation House - London, 983,301; Participation Projects - Sudbury, 459,694; Participation House Apartment Projects - Markham, 122,466; Participation Lodge - Grey/Bruce, 170,890; Participation House Project - Durham, 185,002; Patricia Centre for Children and Youth, 447,989; Region of Peel Health Unit, 146,813; Pembroke and District A.C.L., 1,142,866; Peterborough County/City Health Unit, 155,257; Peterborough and District A.C.L., 1,249,563; Peterborough Hearing Handicapped Group Home Society, 223,423; Pioneer Youth Services Ltd., 304,018; Plainfield Children's Home, 188,006; Port Colborne and District A.M.R., 1,037,547; Port Hope/Cobourg and District A.M.R., 610,438; Prescott and Russell A.M.R., 1,034,563; Prince Edward A.M.R., 402,991;

Quad County A.M.R., 590,858; Queen's University, 928,900; Quinte Living Centre, 209,323;

Rainbow Residential Services, 195,792; Reena Foundation, 2,936,456; Religious Hospitallers of St. Joseph, 184,800; Renfrew County and District Health Unit, 341,023; Royal Victoria Hospital of Barrie, 168,189; Bob Rumball Centre for The Deaf, 119,222; Rygiel Home, 785,509;

Alice Saddy Association, 503,588; St. Catharines A.C.L., 1,340,972; St. Francis Advocates Sarnia (Inc.), 366,433; St. Lawrence College of Applied Arts and Technology 203,558; St. Mary's and District A.M.R., 560,422; St. Thomas/Elgin A.C.L., 2,241,599; Salvation Army, Canada East, 261,445; Sarnia and District A.M.R., 1,482,997; Sarnia Lambton Family Counselling Centre, 312,149; Sarnia Lambton Centre for Children and Youth, 115,000; Sault College of Applied Arts and Technology, 144,721; Sault Ste. Marie District A.M.R., 1,627,790; Simcoe Habilitation Services, 870,363; Sioux Lookout - Hudson A.M.R., 312,386; South East Grey A.M.R., 565,147; South Muskoka District A.M.R., 648,944; Community Living Association South Simcoe, 901,607; Southwest Services Inc., 130,982; S.R.T. Med Staff Toronto, 140,902; Stewart Homes Inc., 138,597; Stormont-Dundas-Glengarry Developmental Services Centre, 1,184,749; Stratford Family Counselling Service, 379,512; Stratford and District A.M.R., 741,989; Strathroy and Area A.C.L., 1,381,836; Sudbury and District A.C.L., 2,784,715; Sudbury Community Service Centre, 399,608; Sunbeam Residential Development Centre, 487,114; Surex Community Services, 622,006; Surrey Place Centre, 7,694,906;

Tayside Community Residential and Support Options 160,220; Tillsonburg and District A.C.L., 1,086,024; Timmins A.M.R., 467,475; Metropolitan Toronto A.C.L., 11,715,420; Total Communication Environment Inc., 458,393; Trenton District A.C.L., 304,563; Trent University, 405,330; Tri-Town and District A.M.R., 390,889;

University of Western Ontario, 331,756;

Valley A.C.L., 325,450; Victoria County A.C.L., 1,200,941;

Waldheim Nursing Home Ltd., 323,935; Walkerton District Community Support Services, 942,258; Wallaceburg and Sydenham District A.M.R., 762,527; Regional Municipality of Waterloo, 295,736; Welland District A.C.L., 1,255,266; Wellington/Dufferin/Guelph Health Unit, 241,607; West Nipissing A.C.L., 689,347; West Parry Sound A.C.L., 461,258; Wesway Inc., 646,722; Windsor A.C.L., 2,854,498; Windsor Western Hospital - Regional, 168,788; Wingham and District A.C.L., 415,795; Woodgreen Community Centre, 138,413; Woodstock and District Development Service, 1,884,267;

Y.M.-Y.W.C.A. of Woodstock, 139,913; York Central Hospital, 603,006; York Community Services, 153,345; Regional Municipality of York, 566,866; York South A.C.L., 1,629,000; York Support Network Support Services, 1,084,157; Y's Owl Manufacturing Co-operative Inc., 576,228; Y.W.C.A. of Canada, 381,939;

477106 Ontario Ltd., 215,050;

Accounts under \$100,000 — 12,525,251.

Payment In Lieu of Municipal Taxes (\$376,800): Accounts under \$100,000 — 376,800.


Acquisitions/Construction of Physical Assets (\$3,196,759): Ministry of Government Services, 2,853,115;

Accounts under \$100,000 - 343,644.

Less: Recoveries from Other Ministries (\$96,928): Ministry of Health (96,928).

5,517		
1,050 0,699		
9,808		
Summary of Expenditure		
7,840 1,557		
21		

Total Expenditure, Ministry of Community and Social Services



# MINISTRY OF CONSUMER AND COMMERCIAL RELATIONS

Hon. Gregory Sorbara, Minister Hon. William Wrye, Minister

## **Details of Expenditure**

### Voted

## Salaries and Wages (\$80,559,558)

Temporary Help Services (\$2,574,429):

ADIA Canada Ltd., 52,709; D.G.S. Group, 202,446; Drake International Inc., 197,491; Information Systems Network, 43,445; Linda Kaye and Associates Inc., 238,138; Management Board of Cabinet, 841,713; The People Bank, 165,362; Pinstripe Personnel Inc., 55,895; Quantum Information Resources Ltd., 71,405; Staffing Consultants Ltd., 65,047; Temporary Office Services Inc., 126,592; Young's Personnel (Division of Young's Data Centre Ltd.), 118,069; Accounts under \$40,000 — 396,117.

Less: Recoveries from Other Ministries (\$53,089): Skills Development, 53,089.

## **Employee Benefits (\$13,011,994)**

Payments for: Canada Pension Plan, 1,197,675; Group Life Insurance, 172,814; Long Term Income Protection, 738,807; Ontario Health Insurance Plan, 845,584; Employer Health Tax, 360,437; Supplementary Health and Hospital Plan, 627,720; Dental Plan, 474,438; Public Service Pension Fund, 4,364,902; Unfunded Liability — Public Service Superannuation Fund, 497,785; Unemployment Insurance, 1,688,420.

Other Benefits: Maternity Leave Allowances, 193,632; Attendance Gratuities, 254,747; Severance Pay, 619,759; Death Benefits, 9,350; Voluntary Exit Options, 635,981; Accounts under \$40,000 — 5,911.

Workers' Compensation Board, 334,155.

Less: Amounts of payments received from Other Ministries re: various benefit accounts: Accounts under \$40,000 — (7,288).

Less: Recoveries from Other Ministries (\$2,835): Skills Development, 2,835.

# Travelling Expenses (\$2,931,226)

Hon. G. Sorbara, 5,512; Hon. W. Wrye, 902; G. Carr, 2,876; V. Gibbons, 1,153; D. Aird, 7,852; F. P. Amo, 11,455; D. Andrew, 9,362; J. W. Armstrong, 14,514; P. Armillotta, 20,533; D. Barrette, 12,627; G. Belore, 15,425; A. Berry, 10,495; G. J. Bold, 16,280; J. H. Brown, 10,438; J. Brown, 9,552; M. E. Brooke, 11,884; G. Cahill, 14,351; J. H. Campbell, 8,155; B. Campbell, 13,601; P. J. Cass, 15,039, A. Caughy, 23,950; C. Chudak, 8,363; A. R. Cordery, 8,592; C. J. Crawford, 11,482; R. E. Croteau, 11,163; A. Daniels, 8,931; S. David, 8,427; O. De Souza, 7,782; J. Des Launais, 14,213; A. Diner, 9,995; F. Drea, 27,271; P. W. Dyson, 12,005; J. Farrell, 8,434; J. Fisher, 8,803; J. T. Forsyth, 8,134; H. Forbes, 9,137; A. Frank, 9,303; S. Friedrich, 8,870; A. G. Gardner, 20,311; L. Geisel, 15,884; W. E. Giles, 9,232; K. A. Goodfellow, 9,367; V. M. Gould, 11,042; W. J. Greyling, 9,275; P. W. Grignon, 11,633; G. Grodecki, 11,755; R. Grubb, 9,384; J. H. Hale, 19,585; L. A. Hamill, 12,462; P. Harrison, 19,920; W. Harris, 12,937; A. Heaton, 9,947; W. Hicks, 11,622; G. Horder, 11,181; J. A. Ingram, 9,489; A. Karakatsanis, 10,412; R. Kent, 11,066; S. Kettridge, 9,618; F. Khushrooshahi, 9,852; M. Krone, 8,676; R. E. Kulis, 8,583; D. T. Kumamoto, 7,687; M. Lalonde, 18,468; J. Larmand, 7,877; W. H. Lawrence, 14,961; G. Lebel, 11,149; R. A. Logan, 8,292; T. D. Macleod, 12,070; T. Macrae, 10,662; D. Matthews, 8,397; R. McCoubrey, 11,279; W. R. McDonnell, 8,918; J. McEachern, 18,261; R. D. McGee, 23,390; W. A. McLardy, 8,807; A. McManus, 15,881; R. Minler, 15,797; D. H. Molineux, 7,607; R. G. Moses, 7,666; J. L. O'Brien 8,992; R. C. Parr, 8,239; W. Pennington, 9,139; R. L. Purdy, 9,922; D. Purvis, 12,360; B. Quesnelle, 17,268; G. J. Randall, 9,297; R. Reisky, 8,910; L. Renzdni, 7,833; J. J. Richard, 12,072; J. M. Rishaur, 7,616; C. Ritchie, 8,315; W. N. Robertson, 7,583; J. Roberts, 10,640; J. Rodak, 9,778; R. F. Roelofson, 10,919; H. W. Rutledge, 14,562; A. Sabharwal, 10,122; R. R. Scott, 8,641; B. V. Shouldice, 14,630; T. G. Smith, 9,317; B. Smith, 9,882; R. W. Smith, 14,329; P. L. Smith, 23,804; E. G. Stewart, 7,985; G. Stead, 14,452; J. C. Steele, 14,482; B. Stoddart, 9,989; J. Thatcher, 16,277; E. G. Unsworth, 16,200; J. G. Van Noggeren, 13,853; W. Vizniowski, 7,840; J. Wallage, 9,398; R. Wall, 8,503; A. A. Warner, 11,532; D. J. Way, 12,707; F. G. Webb, 12,803; B. F. Webber, 13,040; R. Woehl, 7,940; C. E. Wood, 11,856; Accounts under \$7,500 — 1,570,936.

## MINISTRY OF CONSUMER AND COMMERCIAL RELATIONS — Continued

Other Payments (\$61,078,627)

Materials, Supplies, etc. (\$29,784,053):

Abso Blue Prints Ltd., 281,071; The American Society Of Mechanical Engineers, 95,842; Anacomp Canada Inc., 59,035; Apple Canada Inc., 49,349; Babbco Office Services Ltd., 91,364; Baka Communications Inc., 71.638; Bell Canada. 630,026; Bell and Howell Ltd., 129,683; Bennett and Norgrove Ltd., 75,000; Blake, Cassells and Graydon, 74,011; Bouchereau International Language Centre Ltd., 105,619; J. R. Breithaupt, 74.362; The Cabot Group Inc., 50,028; Canada Post Corporation, 1,227,854; Canadian Bank Note Company, Ltd., 75,671; Canadian Trotting Association, 62,871; Compugen Systems 320,745; Computerland, 70,047; Comterm Inc., 43,966; Crowntek Business Centres, 253,668; Decision Data Canada Inc., 73,288; Ethnic Ad Inc., 395,375; Fletcher-Davis Inc., 78,362; Global Upholstery Company Ltd., 110,196; Goodwill Industries of Toronto, 160,673; Grand and Toy Ltd., 68,771; Hutchinson Smiley Ltd., 143,338; International Business Machines Canada Ltd., 3,478,097; IDEA Courier, 59,488; Inter-City Papers Ltd., 215,168; Intergraph Canada Ltd., 137,650; Kaifosh and Associates Ltd., 48,596; Kodak Canada Inc. 395,087; R. E. Kulis, 60,677; Lancaster Business Forms Canada Ltd., 159,562; Land and Resource Information Systems Inc., 41,170; Lee Data Canada Inc., 198,402; Liquor Control Board of Ontario, 400,807; 3M Canada Inc., 377,507; Dun and Bradstreet Software Services (Canada) No. 2 Ltd., (formerly Management Science America (Canada) Ltd.,) 158,410; Marshall Macklin Monaghan Ltd., 137,822; A. T. McLaren Ltd., 71,940; Meti Telecommunication Installations Inc., 67,264; Metropolitan Toronto Police, 69,591; Mark Michaels, 53,171; Ministries; Attorney General, 2,144,004; Government Services 7,542,831; Management Board of Cabinet, 226,016; Solicitor General, 110,773; Transportation, 5.976; Mohawk Equine Service, 46,195; Motorola Ltd., 149,173; Modular Telephone Interface Ltd., 68,445; Olympia and York Developments Ltd., 47,201; Peat Marwick Stevenson Kellogg, 78,514; H. Piller Corporation Ltd., 74,680; Pitney Bowes, 48,281; Precision Manufacturing Inc., 60,096; Price Waterhouse, 196,251; Professional Computer Products Inc., 117,243; Purolator Courier Ltd., 169,207; Reff Inc., 120,586; Savin Canada, 173,666; Technology Transfer, 78,090; Thorn (Division of Thorn Press Ltd.,), 76,188; TKM Inc., 65,886; Too Many Impressions Ltd., 59,880; Transamerica (formerly Entré Computer Centre), 708,427; Triathlon Vehicle Leasing, 102,645; Triex Computer Solutions, 63,855; Wang Laboratories (Canada) Ltd., 95,149; Westbridge Computer Corporation 54,515; Withers Data Systems Ltd., 73,636; Xerox Canada Inc., 470,976; J. K. Young Company Ltd., 47,200; Young's Data Centre Ltd., 99,035; Accounts under \$40,000 — 5,861,513.

Less: Recoveries from Other Ministries (\$454,342): Citizenship, 401,160; Revenue, 47,950; Transportation, 5,232.

Grants, Subsidies, etc. (\$31,294,574):

Horse Racing and Breeding Improvement Program (\$31,218,574):

Tax Sharing Arrangement (\$25,648,405):

Barrie Raceway Holdings Ltd., 311,600; Belleville Agricultural Society, 65,425; Clinton Raceway, 38,300; Dresden Agricultural Society, 153,100; Flamboro Downs Holdings Ltd., 828,700; Goderich Trotting and Agricultural Association, 26,553; Hanover Bentinck and Brant Agricultural Society, 81,300; Hiawatha Horse Park Inc., 158,850; Kawartha Downs Ltd., 137,350; Kingston Park Raceway, 203,050; Leamington District Agricultural Society, 53,500; Ontario Jockey Club — Standardbred, 4,294,300; Ontario Jockey Club — Thoroughbred, 7,266,325; Orangeville Raceway Association (Ontario) Inc., 315,250; Ontario Sire Stakes Publicity and Promotion Program, 430,000; Ontario Standardbred Sire Stakes and Filly Stakes Program, 5,694,204; Quarter Horse Improvement Program, 2,822; Rideau Carlton Raceway, 360,000; Sudbury Downs Holdings Ltd., 169,600; Thoroughbred Racing and Breeding Incentives, 3,114,140; University of Guelph, 317,760; Western Fair Association, 451,500; Windsor Raceway Inc., 979,500; Woodstock Agricultural Society, 49,925; Woolwich Agricultural Society, 135,075; Unsupervised (Fairs) Tracks, 10,276.

Racetrack Assistance Program (\$5,570,169):

Kawartha Downs Ltd., 7,539; Hanover, Bentinck and Brant Agricultural Society, 10,985; Leamington District Agricultural Society, 17,875; Ontario Jockey Club, 5,513,810; Sudbury Downs Holdings Ltd., 18,940; Windsor Raceway Inc., 1,020.

Other Grants, Subsidies, etc. (\$76,000):

Consumer Association of Canada, 70,000; Rembrandt Homes Compensation, 6,000.


\$157,622,962

# MINISTRY OF CONSUMER AND COMMERCIAL RELATIONS — Concluded

# **Statutory (\$41,557)**

# Minister's Salary (\$31,749)

Hon. Gregory Sorbara		
Parliamentary Assistant's Salary (\$9,808)		
R. Haggerty		9,808
Summary of Expenditure		
Voted		
Salaries and Wages	80,559,558	
Employee Benefits	13,011,994	
Travelling Expenses	2,931,226	
Other Payments	61,078,627	
Statutory		157,581,405 41,557



# MINISTRY OF CORRECTIONAL SERVICES

Hon. Richard Patten, Minister Hon. David Ramsay, Minister

## DETAILS OF EXPENDITURE

#### Voted

# Salaries and Wages (\$291,084,385)

Temporary Help Services (\$1,887,346):

Caps Nursing Service, 134,305; Comcare Limited, 42,002; Courtney Personnel Inc., 74,254; Drake Office Overload, 141,561; Employers Overload, 97,704; Insta Care Nursing Services Inc., 76,316; Kelly Temporary Services Limited, 160,205; Linda Kaye and Associates Inc., 57,129; Manpower Temporary Services, 161,915; Professional Nursing Services, 327,878; Shannon Personnel, 118,679; Temporarily Yours, 123,596; Accounts under \$40,000 — 371,802.

# **Employee Benefits (\$46,947,642)**

Payments for: Canada Pension Plan, 4,285,742; Group Life Insurance, 516,656; Long Term Income Protection, 2,617,030; Ontario Health Insurance Plan, 2,988,608; Employer Health Tax, 1,262,803; Supplementary Health and Hospital Plan, 2,203,326; Dental Plan, 1,592,496; Public Service Pension Plan, 15,639,847; Ontario Teachers' Pension Fund, 159,859; Unemployment Insurance, 5,954,703; Unfunded Liability — Public Service Superannuation Fund, 1,680,902.

Other Benefits: Maternity Leave Allowances, 458,107; Attendance Gratuities, 649,818; Severance Pay, 2,100,396; Death Benefits, 60,014; Voluntary Exit Options, 2,079,959.

Workers' Compensation Board, 2,789,276.

Less: Recoveries from Other Ministries (\$91,900): Accounts under \$40,000 — 91,900.

## Travelling Expenses (\$4,301,913)

Hon. R. Patten, 16,627; Hon. D. Ramsay, 11,913; R. M. McDonald, 7,315; T. R. Adamo, 7,911; C. D. Allen, 8,275; G. Arnold, 14,717; G. A. Bate, 11,703; J. A. Baxter, 9,975; A. M. Bentley, 11,272; D. F. Berry, 7,911; C. L. Berthiaume, 8,143; C. J. Bourgeois, 8,406; G. Brierley, 9,176; M. Briks, 13,241; G. A. Calverly, 9,989; M. Campbell, 8,920; M. A. Campigotto, 7,997; J. A. Cassidy, 9,194; J. M. Chalke, 8,310; L. Chevrier, 10,334; M. W. Chitra, 8,719; D. W. Clayton, 8,466; G. E. S. Cressall, 8,640; E. V. Dalton, 10,162; R. Dawson, 18,005; P. Eriksen, 9,101; P. J. Fleury, 17,713; B. A. Francis, 10,209; J. E. Fraser, 9,075; G. Gavrell, 10,482; W. J. Gibson, 13,630; D. Gingras, 10,674; R. Gordon, 8,509; D. W. Gorman, 7,606; K. Graham, 8,321; W. D. Gray, 10,807; R. T. Hancey, 21,128; H. R. Hawkins, 10,456; S. P. Henriksen, 8,428; E. Hrynyshyn, 13,200; C. Humphries, 18,059; P. W. Humphries, 8,167; K. Jensen, 8,873; B. A. Johnston, 10,661; M. C. Julian, 16,326; C. Kakegamic, 24,951; B. N. Kendall, 9,842; C. E. Laapotti, 10,867; G. Lee, 12,474; K. Lee, 17,876; I. Lendvay, 24,331; J. O. Lockhart, 9,396; W. Ma, 15,929; P. J. MacDonald, 11,847; R. Mageau, 7,793; J. L. Main, 7,655; C. D. Marcotte, 14,982; J. May, 10,986; N. T. McKerrell, 11,334; J. T. O'Brien, 7,659; K. F. Okell, 11,277; D. M. Page, 12,397; K. Proch, 12,596; P. A. Radley, 25,726; P. C. Rhiness, 7,651; I. Richter, 9,527; E. S. Robert, 7,867; A. J. Roberts, 10,966; W. Roy, 11,696; I. E. Sack, 10,969; W. F. Schneider, 15,275; M. H. Scott, 7,648; K. Sherred, 13,120; D. E. Shoebottom, 8,217; M. A. Sial, 8,485; D. R. Spencer, 9,855; I. D. Starkie, 8,378; L. M. Szorady, 13,944; G. A. Tayles, 7,873; W. J. Taylor, 9,766; R. Thibaudeau, 7,966; D. Vachon, 7,661; J. M. Wass, 8,742; T. H. Watson, 12,671; L. V. White, 19,167; J. S. Wormith, 11,026; Accounts under \$7.500 — 3.326.779.

# Other Payments (\$130,622,326)

Materials, Supplies, etc. (\$132,021,586):

Admiral Sanitation Ltd., 154,140; Advance Excavating, 52,383; Aequitas Inc.-Kitchener House, 376,242; Ainsworth Electric Co. Ltd., 57,315; Alcohol and Drug Concerns Inc., 87,874; Alternatives-Cadaow, 48,672; Anchor Textiles Ltd., 70,400; Anderson Consulting, 314,188; ANSCO System Consultants Inc., 60,589; Arenburg Consultants Ltd., 49,434; Arnie Small and Sons Ltd., 200,936; Arnold Brothers Ltd., 86,273; AT and T Canada Ltd., 505,499; Ault Foods Limited, 492,453;

# MINISTRY OF CORRECTIONAL SERVICES — Continued

- Ball Packaging Products Canada, 182,465; B and J Electric Limited, 137,803; B R A D, 68,835; Dr. Joseph S. Bakty, 44,156; Bayfield Homes, 121,764; Beatrice Foods Ontario Ltd., 435,011; Beaver Foods Limited, 197,628; Bectar Corporation, 159,528; Dr. D. Belicki, 42,629; Bell Canada, 2,036,108; Belleville Youth House, 360,060; Binajchnuk Endahjik, 74,100; Black Creek Venture Group, 70,117; Brama Manufacturing Inc., 227,154; Brampton Hydro, 205,993; Brantford Hydro, 116,466; Brock and Buell House Inc., 300,936; Brown Boggs Foundry and Machine, 57,684; Bruce Edmeades Sales Ltd., 60,784; Bull Moose Tube, 43,111; Burgess Computer Services Inc., 420,057; Burgess Wholesale 1978 Ltd., 363,133; Sandra Burles, 40,038; Business Computer Centre Inc., 66,288; Dr. Maurice R. Butchey, 83,077;
- Cambridge Towel Corporation, 283,661; Campbell Ford Sales Ltd., 56,097; Canada Catering, 79,440; Canada Packers Ltd., 1,002,158; Canada Post, 414,337; Canada Sportswear Co., 52,866; Canadian Tire Acceptance Ltd., 98,598; Canteen of Canada Limited, 143,249; Carter Holt Harvey Roffing Interiors, 46,377; Castle/Black Paper Group Inc., 60,921; Catholic Family Service of Ottawa, 50,000; Canadian Corps of Commissionaires, 73,672; Changing Ways, 66,484; Chartwell IRM Inc., 202,682; Chemise Empire Ltée., 96,378; Christian Bros., 44,363; Chubb Security Safes, 48,210; Dr. H. R. Ciesler, 46,679; Cincom Systems of Canada Ltd., 240,434; Clarke Institute of Psychiatry, 284,502; Clegg Glass Limited, 93,375; C M Inc., 58,411; Cobourg Public Utilities Commission, 72,792; Cole Business Furniture, 148,091; Community Alternatives of Durham, 47,837; Community Justice Initiatives, 98,716; Community Liaison Services, 71,267; Community Oriented Sentencing, 61,125; Community Resource Services-Halton, 499,174; Computer Partners International (1986), 86,645; Dr. Wayne Connelly, 82,828; Consumer's Gas, 655,128; Corcan, 66,417; Coreslab Limited, 56,573; Corporate Foods Limited, 630,830; Country Foods Canada Inc., 648,619; Crowntek Business Centres Inc., 654,972; CP Express, 60,963; C S Brooks (Canada) Inc., 115,865; Community Service Order Program of Barrie, 40,314; Cygnet Information Systems, 42,520;
- Dale and Co. Ltd., 392,512; Dalmar Foods, 1,054,960; Danhart Sheet Metal Contractor, 43,025; Dashtech Inc., 113,421; Data General Canada Ltd., 84,117; Datamex Ltd., 119,214; Dave's Wholesale and Jobbers Ltd., 116,543; Dawn Patrol Group Homes Inc., 963,833; Day and Campbell Ltd., 93,422; Deister Electronics Inc., 55,279; Dellcrest Children's Centre, 1,179,622; Derry Foods Limited, 75,716; Dr. S. M. Dennis, 99,156; DEX, 134,446; DI Associates Inc., 46,057; Diversey-Wyandotte Inc., 142,940; Dofasco Inc., 971,207; Dominion Textile Co. Ltd., 142,758; Douwe Egberts, 55,951; Dr. P. A. Dubelsten, 130,699; Dr R Group Inc., 92,043; Dunsdon Food Products Ltd., 231,474; Durham Region, 46,107; Durham Region Family Y.M.C.A., 128,066; Durham Telephones Ltd., 40,626; Durhamcrest Community Resource Centre, 412,604; Durhamdale Incorporated, 523,225;
- Egerton-Community, 310,745; Elizabeth Fry Society, 286,906; Elizabeth Fry Society Hamilton, 268,704; Elizabeth Fry Society Marjorie Amos, 417,091; Elizabeth Fry Society McPhail House, 346,669; Elizabeth Fry Society Toronto, 236,359; Engineer Plastic Sales, 199,444; Entré Computer Centre, 872,878; Esso Petroleum Canada, 78,285; City of Etobicoke, 84,103; Etobicoke Hydro, 314,304;
- Fairs Janitorial Service, 40,126; Family Service Association of Metro Toronto, 124,830; Family Services Richmond Hill, 139,909; Fergusson House, 278,622; Fern Resort Limited, 50,075; Final Coat Inc., 46,564; Findlay Foods Kingston Ltd., 49,517; First Choice Building Maintenance, 53,365; Dr. Robin Fishburn, 86,561; Dr. G. Fisher, 44,265; Fortune Society of Canada, 53,800; Frapes Foods Products Ltd., 127,482; Freda's, 106,241;
- G and B Halfway House, 75,549; G H Wood and Company Ltd., 40,788; G. K. Chemical Specialties Co. Ltd., 43,568; G. M. Services, 150,831; Gainers Inc., 123,622; Galbraith Bail Residence, 314,252; General Electric Canada, 46,912; General Maintenance Contractors, 56,276; George Courey (Canada) Inc., 64,893; Gifford Contract Homes Ltd., 1,229,378; Ginn Mclean Hardward Co. Ltd., 49,610; Glenford Paper, 41,518; Glengarry-Prescott-Russell Community Corrections, 50,700; Global Upholstery Company Limited, 112,057; Golden Bay Sportswear Ltd., 59,499; Golden Horseshoe Beverages Ltd., 47,166; Golden Opportunity Youth Residence, 463,207; Grand and Toy Ltd., 58,019; Grand National Trouser Inc., 229,854; Gray Coach Lines Ltd., 150,578; Groman's Foods, 53,654; City of Guelph, 138,964; Guelph Hydro, 287,890; Guillevin International, 57,944; Gus Amodeos Produce Ltd., 103,897;
- H Fine and Sons Ltd., 311,449; H R M Daignault, 44,818; Hamilton Baking Company (1988) Ltd., 171,702; Hamilton Hydro, 178,475; Hamilton-Wentworth Association of Volunteers, 40,124; City of Hamilton, 63,806; Harper's Wholesale, 68,080; Harvest King Produce, 41,172; Hendler's Enterprises Inc., 55,247; Henwood Group Homes, 392,863; Hewitt's Dairy Ltd., 49,894; Hickson-Langs Supply Co., 1,452,183; Dr. R. Wood Hill, 41,323; Hostess Food Products Ltd., 72,560; Dr. S. W. Hrab, 74,055; Humpty Dumpty Foods Ltd., 45,024; Hutchinson Smiley Limited, 80,309;

### MINISTRY OF CORRECTIONAL SERVICES — Continued

- IBM Canada Ltd., 844,326; ICG Liquid Gas Ltd., 416,989; Ideal Food Service Equipment, 106,471; Imperial Tobacco Products Ltd., 537,585; Indian Friendship Centre, 56,041; Industrial Textiles Limited, 69,729; Information Technology Management, 40,467; Ininew Friendship Centre, 581,597; Insta Care Nursing Service Inc., 102,816; Inter City Papers Limited, 64,684;
- J and D Flanagan Sales and Distribution, 148,099; J. M. Schneider Inc., 138,963; J. P. Express Ltd., 43,489; Jack Watson Sports Inc., 77,830; Jako Fish Inc., 147,002; Johnson and Johnson Inc., 46,139; John Howard Societies, 102,616; John Howard Societies: Hamilton, 66,610; Kingston, 61,068; Ottawa, 79,395; Peel, 101,008; St. Catharines, 314,732; Sault Ste. Marie, 112,700; Victoria/Haliburton, 54,227; County of Waterloo, 138,333;
- Kairos Community Resource Centre, 725,234; Ke-Shi-Ia-Ing Resource Centre, 154,900; Keefe Brothers Carpet Ltd, 104,623; Kent Volunteers in Corrections, 87,490; Dr. R. Keogh, 53,401; Key-Tech Data Centres Ltd., 42,760; City of Kingston, 56,790; Kingston Drop-In Centre, 760,794; Kingston General Hospital, 52,035; Kodak Canada Ltd., 42,831;
- La Fraternité, 287,369; Luis Landivar, 45,149; Heather Langley, 49,928; Leeds Grenville Community Corrections, 65,200; Leeds Grenville Youth Custody, 293,179; Lesters Foods Ltd., 41,821; Lewis Bakeries Ltd., 55,727; Frank Lewis Consulting Service, 60,040; Lilo Products, 228,134; Lipson's Stores Ltd., 105,286; London Public Utilities, 178,314; Luxton-Community Corrections London, 410,193;
- MacDonald-Westburne Electric Ltd., 52,305; MacIver and Lines Ltd., 100,873; MacMillan House, 399,201; Madeira House, 890,767; Maher Shoes Ltd., 429,270; Maison-Decision-House, 263,031; Maison P C Bergeron House, 334,042; Maison de Mon Père, 310,877; Managerial Design Corporation, 43,595; Margaret Dress, 162,495; Marathon Equipment Ltd., 42,828; Marathon/Heron Bay Wichi.Service, 43,782; Dr. W. Marshall, 60,000; Maxima Computer Task Group Ltd., 93,800; Maxon Computer Systems Inc., 244,699; Mayne Architects, 110,058; McColl-Frontenac Inc., 51,327; M C Technical Services, 41,988; Medivest Services Ltd., 44,028; Men's Support Services, 464,583; Mennen Canada Inc., 139,166; Mertineet Group Homes Ltd., 87,564; Metro Textile Inc., 129,385; Middle Way Management Ltd., 531,126; Milton Hydro, 378,209; Ministries: Attorney General, 220,829; Government Services, 8,396,010; Health, 996,248; Management Board of Cabinet, 448,426; Solicitor General, 291,193; Mitsubishi Canada Ltd., 42,857; Moe's Mechanical Systems Inc., 74,581; Mooring Lodge, 551,146; Morton Youth Services, 448,936; Mother Parkers Foods Ltd., 93,155; Motor Coach Industries Limited, 264,830; Motorola Ltd., 153,713; Munro Meats, 59,396;
- Native Canadian Centre of Toronto, 88,323; Dr. D. W. Neale, 79,707; Nee-Chee Friendship Centre, 141,691;
  Nelco Mechanical Limited, 188,752; New Beginnings Essex County, 1,020,562; Nickel Centre Residence for Girls, 142,985; Nipissing Food Services, 142,987; North Frontenac Community Services, 44,652; Northern College of Applied Arts and Technology, 54,250; Northern Communication Service, 40,104; Northern Miner Press Ltd., 42,434; Northern Telephone Ltd., 79,526; Northern Youth Centre, 652,527; Northshore Contracting, 46,574; Nottawasaga Inn, 72,293; Nutritional Management Services, 190,317;
- Onesimus Community Resource Centre, 314,563; Ontario Family Guidance Centre, 365,965; Ontario Hosiery Mfg. Co., Inc., 42,160; Ontario Hydro, 441,333; Operation Springboard, 3,536,951; Ottawa Carleton Community, 149,000; City of Ottawa, 91,318; Oxford Association of Volunteers in Corrections, 50,222;
- Palm Dairies Ltd., 40,606; Dr. D. Paitich, 70,809; Parnell Foods Limited, 1,069,019; Peel Region, 89,318; Pembroke and Area Community Corrections Council, 67,550; Peter Gorman and Sons Wholesale Ltd., 66,618; Peterborough Information and Volunteer Services, 58,007; Petro Canada Products, 165,608; P H A Industries Limited, 100,297; Phoenix For Young Offenders, 434,800; Pine Hill Youth Residence, 567,179; Pines Community Resource Centre, 80,625; Pitney Bowes, 60,705; Polaris Consulting Service Ltd., 520,272; Polytarp Products, 92,317; Portage Ontario, 1,954,121; Porter Place Inc., 58,126; Price Daxion, 205,281; Dr. D. A. Prince, 57,068; Prism, 75,185; Procom Professional Computer, 80,628; Dr. G. G. Prowse, 74,911; Purolator Courier Ltd., 186,876;
- Quadrants Office Concepts Inc., 41,449; Quality Tea and Coffee Canada, 40,295; Quinte Meat Products Ltd., 445,680;
- R A Doran Clothing Stores Ltd., 826,254; Dr. Len Ralley, 130,265; Randy Dowling Produce Company Ltd., 74,238; Raoul Wallenberg Centres, 486,448; Ray of Hope Incorporated, 629,361; Reaching Out Inc., 102,310; Receiver General for Canada, 92,137; Red Lake Indian Friendship Centre, 350,905; Redpath Sugar, 51,459; Reed Stenhouse Ltd., 119,507; Restauronics Services Inc., 107,478; Revelations Group

# MINISTRY OF CORRECTIONAL SERVICES - Continued

Homes Inc., 322,187; Ricoh Corporation (Canada) Ltd., 205,366; Riverdale Hospital, 166,245; Riverside Cheese and Butter Inc., 70,888; Riverview House, 387,774; R. J. R. MacDonald Inc., 1,283,352; Robichaud House, 154,942; Robinson House Inc., 312,942; Rocamora Brothers Ltd., 49,733; Roebuck Home, 377,152; Rothman's Benson and Hedges Inc., 390,195; Rowe Farms Meats, 80,075; Royal Coffee and Tea Company Ltd., 45,127; Royal Ottawa Hospital, 65,400;

Sachter, Robert L., 150,000; Safety Supply Co., 59,018; Sainthill Levine Uniforms Canada, 42,947; Salvation Army, 660,238; Salvation Army-Barrie, 56,001; Salvation Army-Calvert House, 323,331; Salvation Army-Canada East, 281,166; Salvation Army-Chaudier House, 384,967; Salvation Army-Cuthbert House, 600,143; Salvation Army-Ellen Osler, 340,972; Salvation Army-Kawartha House, 306,450; Salvation Army-Riverside House, 334,336; Salvation Army-Sherbourne, 728,551; Salvation Army-Victoria House, 293,415; Savin Canada Inc., 133,945; Saxony Sales, 78,024; Scarborough Public Utilities, 204,851; Schreiber-Terrace Bay Community Corrections, 42,328; Scott Paper Ltd., 179,346; Scott Lumber Limited, 70,142; Selenia Food Equipment Ltd., 147,079; Sesco Limited, 58,459; Shell Canada Ltd., 116,274; Dr. Abe Shedletzky, 42,590; Simcoe Hydro, 77,782; Six Nations of the Grand River, 75,400; Dr. J. Skillman, 47,410; Sleepmaster Limited, 763,236; Smith Home, 162,760; Song Systems Inc., 217,559; St. Lawrence Foods, 116,178; St. Leonard's House-Trenton Inc., 324,750; St. Leonard's House-Peel, 57,344; St. Leonard's Society-Brant, 75,000; St. Leonard's Society-Brantford, 580,985; St. Mary's General Hospital, 57,378; St. Phillips Community Resource Centre, 120,935; St. Vincent DePaul Home, 368,457; Stacey Brothers, 130,859; Stan Cohn Produce Distributors, 119,935; Stanford House Community Resource Centre, 339,095; Dr. E. A. Stasiak, 48,762; Steen's Dairy Ltd., 129,105; Stewarts Drug Store, 51,330; Stonehenge Therapeutic Community, 349,874; Strano Foods Ltd., 44,639; Street Haven At The Crossroads, 105,120; Streetlink, 82,244; Strolis Strictly Kosher Foods, 76,475; Strongbar Industries Inc., 105,241; Sudbury Hydro, 64,396; Sudbury Youth Residential Centre, 579,722; Summit Food Distributors Inc., 62,459; Superb Keypunch Service, 76,498; Superior Propane Inc., 97,627; Sutherland-Schultz Limited, 110,633;

T A Patterson and Associates, 126,851; Thomas Everton Exclusive Production, 46,429; Thorold Hydro, 68,858; City of Thunder Bay, 47,152; Thunder Bay Hydro, 136,546; Thunderbird Friendship Centre, 40,820; Toronto Bail Program, 756,084; Toronto Camera, 58,070; City of Toronto, 48,134; Toronto Hydro, 88,755; Toshiba of Canada Ltd., 74,389; Trafalgar Medical Clinic, 86,925; Tricific Enterprises Inc., 50,642; Tricil Limited, 60,902; Trillium Footwear Company Ltd., 752,002;

Union Gas Limited, 1,053,601; University Hospital, 52,135;

Vanallen, Dr. G. B., 61,866; Dr. Victor P. Juskey, 63,355; VOICCS, 40,341;

Ward and Patch Sports Ltd., 87,522; P J Ward and Associates, 43,036; Wayside Community Resource Centre, 430,877; Wesco, 59,060; Western Grocers Ltd., 41,639; Weston Bakeries Ltd., 75,051; Westor Plumbing and Heating Ltd., 42,153; WGM Associates, 82,767; William Neilson Dairy, 65,033; William Proudfoot House, 351,221; Windy Field Farms, 52,797; Winners Communications and Concepts, 46,761; Dr. Bill Winogron, 50,000; Wong's Camera Wholesale, 139,202; Wycliffe Booth House, 917,241; Wycliffe Booth Rebekah House, 305,504;

Xerox of Canada Ltd., 552,189;

Young, Dr. D. H., 45,058; Youth in Conflict with the Law, 115,250;

Zucker, I., 103,202;

Accounts under \$40,000 — 30,449,315.

Grants, Subsidies, etc. (\$1,234,484):

Grants to Persons (\$97.877):

Accounts under \$100,000 — 97,877.

Grants to Non-Commercial Institutions (\$510,848):

John Howard Society of Ontario, 105,500; Salvation Army, 125,000; Accounts under \$100,000 - 280,348.

Grants to Compensate for Municipal Taxation (\$625,759): Accounts under \$100,000 — 625,759.

472,956,266

\$472,997,823

41,557

# MINISTRY OF CORRECTIONAL SERVICES - Concluded

Less: Recoveries from Other Ministries (\$2,633,744):	
Community and Social Services, 173,465; Government Services, 108,625; Health 401,590; Transportation, 1,665,279; Accounts under \$40,000 — 188,891.	th, 95,894; Natural Resources,
Total Other Payments	130,622,326
Statutory (\$41,557)	
Minister's Salary (\$31,749)	
Hon. Richard Patten       August 2, 1989 to March 31, 1990         Hon. David Ramsay       April 1, 1989 to August 1, 1989	
Parliamentary Assistant's Salary (\$9,808)	
David Smith	9,808
Summary of Expenditure	
Voted	
Salaries and Wages	291,084,385
Employee Benefits	46,947,642
Travelling Expenses	4,301,913
Other Payments	130,622,326

Statutory .....

Total Expenditure, Ministry of Correctional Services .....



# MINISTRY OF CULTURE AND COMMUNICATIONS

Hon. Christine E. Hart, Minister Hon. L. Oddie-Munro, Minister

## DETAILS OF EXPENDITURE

#### Voted

# Salaries and Wages (\$29,892,878)

Temporary Help Services (\$774,042):

Employers Overload Company, 40,279; Linda Kaye and Associates Ltd., 191,240; Management Board of Cabinet, 144,902; Manpower Services Ltd., 55,015; Personnel Resources, 45,009; Accounts under \$40,000 — 297.597.

Payments to Other Ministries (\$65,270): Accounts under \$40.000 — 65.270.

Less: Recoveries from other Ministries (\$213,664):

Citizenship, 40,929; Transportation, 66,663; Accounts under \$40,000 — 106,072.

# Employee Benefits (\$4,459,382)

Payments for: Canada Pension Plan, 413,973; Group Life Insurance, 49,415; Long Term Income Protection, 232,006; Ontario Health Insurance Plan, 239,142; Employer Health Tax, 132,580; Supplementary Health and Hospital Plan, 178,875; Dental Plan, 135,780; Public Service Pension Fund, 1,514,421; Unfunded Liability-Public Service Superannuation Fund, 165,057; Unemployment Insurance, 589,211.

Other Benefits: Maternity Leave Allowances, 74,801; Attendance Gratuities, 31,403; Severance Pay, 404,900; Voluntary Exit Options, 256,221.

Workers' Compensation Board, 77,548.

Less: Recoveries from Other Ministries (\$35,951): Accounts under \$40,000 — 35,951.

# Travelling Expenses (\$1,071,786)

Hon. Christine E. Hart, 4,009; Hon. L. Oddie-Munro, 2,885; L. Leone, 1,674; D. P. Silcox, 30,470; M. Abbott, 18,900; D. A. Barr, 8,001; J. Bond, 13,827; R. P. Bulger, 14,038; F. W. Cane, 10,095; G. Chaput, 9,489; S. W. Clarkson, 12,200; B. Gordon, 8,299; S. Kinnear, 15,019; D. Labelle Davey, 22,201; R. Laforest, 9,127; K. E. Lilley, 9,576; L. Loving, 7,793; N. McCallum, 10,320; E. V. Price, 8,188; W. A. Ross, 8,630; O. Sawchuk, 9,005; L. Stevens, 12,139; G. Thomson, 16,128; I. Wilson, 8,204; P. J. Wright, 9,541; M. Zbar, 12,927; Accounts under \$7,500 — 779,101.

### Other Payments (\$278,829,339)

Materials, Supplies, etc. (\$17,186,324):

ACME Moving Systems, 49,992; Apple Canada Inc., 246,337; Architech Microsystems Inc., 130,194; Bell Canada, 258,760; BIA, 71,652; Cadillac Fairview, 56,258; Canada Corps of Commissionaires, 42,523; Canada Post Corporation, 392,262; Canadian Astronautics Ltd., 65,938; Canadian Media Solutions, 122,104; Compugen Systems Ltd., 480,975; Computer Connection Inc., 49,689; Contractors Network Corporation, 42,427; Cooksville Interiors Ltd., 108,500; CRESAP, 59,500; Crowntek Business Centres Inc., 98,134; Dale and Company Ltd., 99,934; Digital Equipment of Canada Ltd., 215,717; Edwards Kirsh Inc., 89,339; Electro Sonic Inc., 43,266; Employers Overload Company, 53,687; Ernst and Young, 50,150; G. H. Communications Ontario Ltd., 83,789; Global Upholstery Company Ltd., 106,857; Grand and Toy Ltd., 45,963; Colleen Halverson, 66,082; Hamilton Computer Sales and Rentals, 54,041; Haughton Graphics Ltd., 48,514; Horizon Management Construction Services, 333,169; Hughes, Amys in Trust, 85,673; Hutchinson Smiley Ltd., 208,999; Industrial Disposal Ltd., 48,803; Inter-City Papers Ltd., 149,657; Intertec Security and Investigation Ltd., 73,374; IPS, 40,295; John Vainstein and Associates, 61,236; Keefe Brothers Carpet Ltd., 118,990; Keewatin Electric and Diesels Ltd., 40,989; Lawrence Zaldin in Trust, 45,413; Limelight, 45,516; Magna Informatics, 117,336; Marbury Advertising Communications, 99,015; McLaren Morris and Todd Ltd., 56,982; Media Buying Services Ltd., 222,741; Microbest Computers Inc.,

## MINISTRY OF CULTURE AND COMMUNICATIONS — Continued

66,726; Midem Organization, 72,576; Ministries: Attorney General, 580,294; Community and Social Services, 43,577; Government Services, 1,990,265; Industry, Trade and Technology, 161,725; Management Board of Cabinet, 152,317; Northern Development and Mines, 115,467; Modern Building Cleaning, 603,076; Montreal Museum of Fine Arts, 201,290; ND Graphic Products Ltd., 77,743; Network Engineering Ltd., 167,298; NGL Consulting Ltd., 139,800; Ontario Arts Council, 57,708; Office Equipment Inc., 54,313; Ogilvie, Ogilvie and Company, 64,886; Precision Cut Lettering Corporation, 82,960; Price Waterhouse Associates, 66,085; Purolator Courier Ltd., 125,572; Queen's Courier Inc., 118,114; Reactor Art and Design Ltd., 59,344; Reed Stenhouse Ltd., 60,220; Reff Inc., 774,742; Sidus Systems Canada, 55,649; Skyline Displays, 41,543; SMW Advertising Ltd., 46,020; State Contractors, 152,598; Toshiba of Canada Ltd., 56,894; Trojan Business Systems Inc., 43,533; University of Waterloo, 45,102; Versatile Computer Products, 132,644; Xerox Canada Inc., 350,399; Accounts under \$40,000 — 7,446,854.

Less: Recoveries from other Ministries (\$2,001,782):

Citizenship, 846,562; Legislative Assembly, 162,411; Northern Development and Mines, 333,274; Skills Development, 123,621; Tourism and Recreation, 509,842; Accounts under \$40,000 — 26,072.

Grants, Subsidies, etc. (\$261,643,015):

Ajax Library, 121,235; Ancaster Old Mill Inn, 100,000; Art Gallery of Windsor, 119,212; Art Gallery of Ontario, 10,166,000; Aurora Public Library, 128,019; Barrie Public Library, 157,445; City of Hamilton Board of Education, 147,200; Belleville Public Library, 114,409; Black Creek Pioneer Village, 131,925; Blyth Centre For the Arts, 165,468; Brampton Public Library, 465,917; Brampton Public Library and Art Gallery, 240,543; City of Brantford, 158,071; Brantford Public Library, 209,209; Bruce County Public Library, 295,849; City of Burlington, 455,714; Burlington Public Library, 321,373; Cabbagetown Community Arts Centre, 194,733; Caledon Public Library, 219,765; Cambridge Public Library And Gallery 223,694; Chatham Public Library, 122,749; Church of St. James the Apostle, 160,000; CJRT-FM Inc., 3,377,300; Clear Crest Cable TV Ltd., 163,364; Canadian Book Information Centre, 108,433; Canadian Centre For Advanced Film Studies, 260,000; Canadian Independent Record Production, 154,440; Canadian Music Centre, 137,442; Canadian Warplane Heritage Museum, 151,161; Collingwood Public Library, 109,484; Community Information Centre of Metropolitan Toronto, 231,086; Confederation Centre of The Arts, 191,618; Bibliothèque publique de Cornwall, 156,027; Township of Cumberland, 178,413; Bibliothèque Canton de Cumberland, 105,965; Dictionary of Canadian Biography, 200,000; Dundas Public Library, 207,698; Dunnville Public Library, 102,023; Elgin County Library, 159,565; Essex County Library, 368,725; Etobicoke Public Library, 824,623; City of Etobicoke, 215,105; East York Public Library, 318,499; Festival of Festivals, 105,000; Fort Erie Public Library, 157,008; Frontenac County Library, 399,498; Georgina Township Public Library, 150,348; Glengarry Sports Hall of Fame Inc., 149,293; Gloucester Public Library, 264,436; Gravenhurst Public Library, 121,423; Guelph Public Library, 223,217; Haliburton County Library, 170,615; Halton Hills Public Library, 169,482; City of Hamilton, 114,753; Hamilton Public Library, 1,301,334; Bibliothèque publique de Hawkesbury, 141,344; Town of Hearst, 199,297; Heritage Canada Foundation, 251,000; Huntsville Public Library, 121,333; Huron County Library, 215,873; International Telecom's Discovery Centre, 3,200,000; Kent County Public Library, 226,679; Kingston Public Library, 186,927; Kitchener Public Library, 733,968; Lambton County Library, 267,671; Lennox and Addington County Library, 124,695; Lindsay Public Library, 103,622; City of London Public Utilities Commission, 191,246; London Public Library, 1,240,202; Markham Public Library, 456,688; McMichael Canadian Art Collection, 4,835,785; Metropolitan Toronto and Region Conservation Authority, 162,544; Metropolitan Toronto Reference Library, 1,787,561; Metropolitan Toronto Library, 300,000; County of Middlesex, 146,720; Middlesex County Library, 185,038; Milton Public Library, 164,574; City of Mississauga, 265,628; Mississauga Public Library, 965,924; Multicultural History Society of Ontario, 626,228; Museum For Textiles, 128,522; City of Nanticoke, 101,191; North Bay Public Library, 156,825; Northern Cable Holdings Limited, 951,065; Nepean Public Library, 340,878; Newmarket Public Library, 164,746; Niagara Falls Public Library, 209,321; Norcom Telecommunications Ltd., 193,984; Northumberland County Public Library, 125,689; National Ballet School, 853,229; National Theatre School of Canada, 289,812; North York Public Library, 1,545,463; Town of Oakville, 142,666; Oakville Public Library, 675,284; Ontario Arts Council, 36,766,100; Ontario Choral Federation, 164,203; Ontario Crafts Council, 623,685; TV Ontario, 61,528,450; Ontario Federation of Symphony Orchestras, 127,937; Ontario Film Development Corporation, 26,720,500; Ontario Film Institute, 125,000; Ontario Heritage Foundation, 9,282,200; Ontario Historical Studies Series, 174,600; Ontario Historical Society, 304,841; 669303 Ontario Ltd.; 100,000; 786917 Ontario Inc., 140,965; Ontario Library Service-Escarpment, 1,085,609; Ontario Library Service-James Bay, 693,442; Ontario Library Service-Nipigon, 744,803; Ontario Library Service-Rideau, 987,830; Ontario Library Service-Saugeen, 938,300; Southern Ontario Library Service, 123,489; Ontario Library Service-Thames, 1,061,318; Ontario Library Service-Trent, 1,428,678; Ontario Library Service-Voyageur, 1,566,072; Ontario Museum Association, 236,618; Opera Hamilton, 100,000; Orchestra London Canada Inc., 126,000; Oshawa Public Library, 441,878; City of Ottawa, 347,000; Ottawa Arts

314,253,385

### MINISTRY OF CULTURE AND COMMUNICATIONS — Concluded

Centre Foundation, 136,000; Ottawa Public Library, 1,187,811; Regional Municipality of Ottawa-Carleton, 587,000; Oxford County Library, 181,620; Peterborough Public Library, 203,256; Town of Pickering, 857,086; Pickering Public Library, 201,480; Radio and TV Distribution Limited, 283,897; Richmond Hill Public Library, 160,252; Rideau Canal Museum Corporation, 865,000; Royal Botanical Gardens, 2,661,400; Royal Ontario Museum, 27,364,800; Royal Conservatory of Music, 130,997; Sarnia Public Library, 152,762; Sault Ste. Marie Public Library, 259,379; Save Ontario Shipwrecks, 104,176; Scarborough Public Library, 1,208,469; Science North, 4,831,356; Shaw Festival Theatre, 606,854; St. Catharines Public Library, 354,525; St. Catharines Historical Museum, 630,140; Stirling Public Library, 183,657; Stormont-Dundas-Glengarry County Library, 191,941; Town of Strathroy, 172,108; City of St. Thomas, 600,000; Sudbury Public Library, 300,197; Tafelmusik Baroque Orchestra, 162,300; Thunder Bay Public Library, 398,650; Township of Temagami, 251,561; Theatre Ontario, 286,238; Theatre Aquarius Inc., 895,146; Theatre-Action, 102,030; Thorold Public Library, 118,133; Town of Tillsonburg, 229,428; Timmins Public Library, 165,276; Toronto Historical Board, 585,139; Toronto Public Library, 2,343,548; City of Toronto, 236,300; The Toronto Symphony, 321,559; Trinity United Church Heritage Restoration Committee, 110,770; University of Toronto Press, 126,416; Uxbridge Public Library, 110,374; Town of Vaughan, 100,212; Vaughan Public Library, 629,076; Victoria County Public Library, 179,155; Visual Arts Ontario, 220,116; Waterloo Public Library, 175,988; Waterloo Regional Library, 151,239; City of Welland, 300,000; Welland Public Library, 143,489; Wellington County Library, 160,586; Wentworth Public Library, 324,090; Whitby Public Library, 122,218; White Pines Auditorium, 600,000; Windsor Public Library, 570,746; York Public Library, 401,837; Young Naturalist Foundation, 433,000; Accounts under \$100,000 - 22,896,747.

Less: Recoveries from Other Ministries (\$11,009,163):

Citizenship, 2,123,500; Legislative Assembly, 905,402; Northern Development and Mines, 1,530,405; Skills Development, 586,056; Treasury and Economics, 5,863,800.

Total Other Payments	278,829,339
----------------------	-------------

# Statutory (\$41,557)

## Minister's Salary (\$31,749)

Hon. Christine E. Hart	August 2, 1989 to March 31, 1990	21,050
Hon. L. Oddie-Munro	April 1, 1989 to August 1, 1989	10,699


### Parliamentary Assistant's Salary (\$9,808)

L. Leone	April 1, 1989 to March 31, 1990	9,808

# Summary of Expenditure

	 29,892,8
Employee Benefits	 4,459,3
	 1,071,7
Other Payments	 278,829,3

Statutory	41,557
Total Expenditure, Ministry of Culture and Communications	\$314,294,942



# OFFICE FOR DISABLED PERSONS

Hon. S. Collins, Minister Hon. R. Mancini, Minister

#### DETAILS OF EXPENDITURE

#### Voted

**Salaries and Wages (\$1,820,201)** 

Temporary Help Services (\$32,759): Accounts under \$40.000 — 32,759.

#### Employee Benefits (\$220,059)

Payments for: Canada Pension Plan, 25,408; Group Life Insurance, 2,546; Long Term Income Protection, 7,736; Ontario Health Insurance Plan, 11,153; Employer Health Tax, 9,003; Supplementary Health and Hospital Plan, 7,954; Dental Plan, 7,358; Public Service Pension Fund, 89,906; Unfunded Liability — Public Service Superannuation Fund, 9,635; Unemployment Insurance, 35,165.

Other Benefits: Maternity Leave Allowances 8,738.

Payments to Other Ministries (\$5,457): Accounts under \$40,000 — 5,457.

#### Travelling Expenses (\$53,679)

Hon. S. Collins, 3,146; Hon. R. Mancini, 7,631; Accounts under \$7,500 — 42,902.

## Other Payments (\$5,509,578)

Materials, Supplies, etc. (\$1,543,635):

Apple Computer, 41,200; Canadian Media Solutions Ltd., 303,787; Media Buying Services Ltd., 43,196; Vickers and Benson Co., 117,104; Ministry of Government Services, 514,826; Accounts under \$40,000 — 523,522.

Grants, Subsidies, etc. (\$3,965,943):

Barrier Free Design Centre, 210,000; The Ontario Awareness Association, 365,000; Royal Canadian Legions, 193,242; Accounts under \$100,000 — 3,197,701.

#### Statutory (\$20,994)

# Minister's Salary (\$15,942)

Hon. S. Collins	August 2, 1989 to March 31, 1990	10,570
Hon. Remo Mancini	April 1, 1989 to August 1, 1989	5,372

# Parliamentary Assistant's Salary (\$5,052)

M. Bossy	September 25, 1989 to March 31, 1990	5,052
2000)	deplement 25, 1909 to march 51, 1990	5,052

# OFFICE FOR DISABLED PERSONS — Concluded

## **Summary of Expenditure**

Voted	
Salaries and Wages	
Employee Benefits	
Travelling Expenses	
Other Payments	
Statutory	7,603,517 20,994
Total Expenditure, Office for Disabled Persons	\$7,624,511

# MINISTRY OF EDUCATION

Hon. Sean Conway, Minister Hon. Chris Ward, Minister

#### DETAILS OF EXPENDITURE

#### Voted

#### Salaries and Wages (\$82,117,798)

Temporary Help Services (\$2,387,757):

Chantelle Group Ltd., 89,738; Employers Overload Company, 62,631; Management Board of Cabinet, 1,294,122; The People Bank, 240,325; Templus, 194,049; Victor Interim, 54,079; Accounts under \$40,000 — 452,813.

Less: Recoveries from Other Ministries (\$182,692):

Office Responsible For Women's Issues, 110,363; Skills Development, 72,329.

## Employee Benefits (\$14,099,541)

Payments for: Canada Pension Plan, 1,093,646; Group Life Insurance, 153,224; Long Term Income Protection, 674,287; Ontario Health Insurance Plan, 745,007; Employer Health Tax, 363,470; Supplementary Health and Hospital Plan, 577,818; Dental Plan, 452,901; Public Service Pension Fund, 3,891,833; Unfunded Liability-Public Service Superannuation Fund, 534,592; Ontario Teachers' Pension Fund, 879,149; Unemployment Insurance, 1,580,218; Accounts under \$40,000 — 1,537.

Other Benefits: Maternity Leave Allowances, 107,612; Attendance Gratuities, 437,943; Severance Pay, 1,267,426; Death Benefits, 9,361; Voluntary Exit Options, 1,198,507.

Workers' Compensation Board, 142,430.

Less: Recoveries from Other Ministries (\$11,420): Accounts under \$40,000 — 11,420.

#### Travelling Expenses (\$3,419,849)

Hon. Sean Conway, 4,573; Hon. C. Ward, 3,795; K. Keyes, 1,145; C. Beer, 3,912; R. Mitton, 2,783; B. J. Shapiro, 11,578; R. Arseneault, 23,417; H. A. Augustine, 12,077; P. Bartley, 10,470; W. G. Beevor, 18,643; R. H. Blake, 17,704; A. Blum, 10,540; W. J. Boivin, 14,233; E. Boudreau, 8,463; R. J. Brule, 15,657; T. K. Bumstead, 7,777; C. Burdett, 9,156; A. J. Campbell, 10,224; G. Carr, 9,598; M. Carrier-Fraser, 21,801; J. W. Carrique, 9,366; B. Cayen, 12,351; M. Chartrand, 8,019; H. Chayer, 10,072; J. F. Clifford, 10,134; J. J. Comtois, 18,148; G. A. M. Connelly, 8,379; J. Cook, 7,561; C. Corsetti, 8,458; M. Couchie, 16,670; R. Courchesne, 14,563; A. C. Cunningham, 7,501; M. F. Cyze, 14,010; E. L. Davies, 8,022; J. Debnam, 15,077; D. Dottori, 8,913; R. Dow, 14,949; T. Friesen, 7,928; R. Fund, 7,768; E. Gagne, 11,041; R. M. Gagnon, 8,892; R. Gauthier, 7,665; R. L. Gauthier, 7,512; G. A. George, 8,237; M. Godbout, 16,492; R. B. Godfrey, 13,279; J. C. Gothard, 11,750; E. A. Gouthro, 13,288; G. J. Hamden, 13,348; T. Hanrahan, 9,990; P. Hill, 16,614; S. Hogan, 8,048; R. Houghton, 10,648; G. Hurtubise, 7,884; W. D. Jack, 13,808; L. Janveau, 12,016; J. Joly, 16,247; C. Junas, 8,116; G. King, 17,546; V. Kovacs, 12,679; M. C. Lacey, 7,619; P. Laforest-Norman, 7,854; M. G. Lamontagne, 21,771; J. Larochelle, 17,988; R. Lavoie, 10,408; M. Levac, 10,041; N. K. Lickers, 11,483; M. Liebovitz, 9,487; W. P. Lipischak, 11,054; W. G. Lowery, 9,874; M. Macmaster, 9,692; J. Malcolm, 16,558; A. Malette, 9,858; L. A. Mamer, 12,412; J. McAdam, 11,106; D. V. McKinnon, 10,632; D. P. McLeod, 8,389; W. L. McMaster, 8,189; J. Meilleur-Lamoureaux, 8,580; G. Michael, 7,566; C. Miron, 22,528; W. J. Moffatt, 14,163; C. Monaco, 10,481; P. Nadeau, 11,690; W. J. Oatway, 10,780; D. Pace, 12,575; B. R. Paul, 7,846; K. Pawlasek, 8,846; R. Pearce, 10,450; M. J. Perry, 10,442; R. G. Perry, 8,357; M. G. Piovesan, 11,277; F. Porter, 23,615; A. Potvin, 10,150; M. Proulx, 10,709; R. Quick, 22,047; J. Reynolds, 16,751; E. Richardson, 7,528; R. Riley, 11,834; M. Robineau, 14,156; H. Rocque, 19,518; G. Roulet, 11,516; C. Roussy, 11,342; P. J. Sauve, 13,775; J. Scott, 9,044; C. B. Searle, 17,473; J. Sebastian, 10,433; R. H. Shulman, 9,241; G. Simard, 11,434; L. M. Skube, 13,440; S. Slaght, 11,305; S. Sloan, 8,923; A. G. Smith, 11,102; J. M. Smith, 8,307; S. Smith, 15,302; A. Southcott, 8,053; C. St. Amand, 16,353; R. Taber, 11,890; A. Tellier, 12,052; W. R. Thompson, 12,911; M. A. Thomson, 12,319; T. Tidey, 8,104; C. Todd, 14,873; J. Trachuk, 9,506; R. G. Trbovich, 12,468; R. Trottier, 10,807; E. Tully, 9,281; A. E. Vachon, 13,047; R. R. Vallee, 12,982; D. Van Wart, 10,802; J. P. Varpio, 13,121; A. D. Venugopal, 8,113; L. Vigneault, 11,115; B. Vivian, 7,970; C. Wales, 10,627; M. L. Watkins, 12,185; M. Webb, 11,739; D. Wheeler, 12,982; W. A. Whissell, 21,080; K. Whittaker, 7,704; D. Willoughby, 20,982; P. E.

#### MINISTRY OF EDUCATION — Continued

Workman, 16,010; D. Yelle, 22,898; Accounts under \$7,500 - 1,738,399.

### Other Payments (\$4,523,100,181)

Materials, Supplies, etc. (\$45,410,329):

- A. B. Dick Company of Canada Limited, 42,754; ABS System Consultants Limited, 50,213; Ambassador Building Maintenance Limited, The, 127,170; Apple Canada Incorporated, 177,550; Archer Henderson and Associates, 40,000;
- B. B. S. Electrical Limited, 47,720; BDH Computer Systems Incorporated, 1,447,021; Bank of Montreal Receivables Management, 158,565; Barber-Ellis of Canada Limited, 62,868; Barnes Security Service, 82,681; Beaver Foods Limited, 146,960; Bell Canada, 569,982; Belleville Utilities Commission, 212,490; Brant County Board of Education, 103,150; Brant Dairy Company Limited, 40,591; Brantford Public Utilities, 142,136; Burgess Wholesale Limited, 49,790; Byte Craft Limited, 42,000;
- Camcom Software Services, 47,250; Canada Catering Company Limited, 326,044; Canada Post Corporation, 1,433,391; Canadian Corps of Commissionaires, 82,936; Canadian National Institute for the Blind, 331,143; Capital Business Sales, 52,898; Carleton Board of Education, 223,815; Centre franco-ontarien de ressources pedagogiques, 633,440; Charterways Transportation Limited, 40,533; Clearlight Incorporated, 106,984; Compugen Systems Limited, 375,282; Computer Associates Canada Limited, 394,101; The Computer Media Group, 126,560; Computerland, 409,007; Compu-Redi, 105,309; Consumer Graphics Incorporated, 285,033; Cook Printing Limited, 52,065; Copp Clark Pitman Limited, 50,406; Corporate Computer Systems Incorporated, 349,492; Courseware Solutions Incorporated, 65,900; Crowntek Business Centres Incorporated, 60,796;
- Dale and Company Limited, 69,122; Darome Canada, 46,980; Data Integrity Incorporated, 100,302; Digital Equipment of Canada Limited, 433,442; Diversified Business Communications Limited, 57,719; Dufferin-Peel Roman Catholic Separate School Board, 43,434; Richard Dufour, 48,856; Durham Board of Education, 40,578; Dynapak Music Services Limited, 135,693; Dynasty Computer and Supplies, 124,807;
- EHB Group, 44,900; ESP Educational Software Products Incorporated, 41,670; East York Board of Education, 42,245; Editions FM, 150,500; Entré Computer Centre, 507,187; Fitzhenry and Whiteside Limited, 40,558; Four Star Printing Services, 664,482; French Language Services, 67,457; Functional Language Materials Incorporated, 61,183;
- G. B. Catering Limited, 174,466; Ginron Manufacturing, 74,227; Global Upholstery Company Limited, 121,582; Goldfarb Consultants, 99,000; Groupware Corporation, 100,000; Guerin Editeur Publishers, 143,500;
- H. R. Wolfe Associates Incorporated, 75,000; Halcyon Products Incorporated, 66,480; Haldimand Board of Education, 56,926; Halton Board of Education, 314,703; Halton Roman Catholic Separate School Board, 60,517; Hamilton Board of Education, 163,071; Hamilton-Wentworth Roman Catholic Separate School Board, 53,521; Hastings County Board of Education, 60,771; Hickeson-Langs Supply Company, 71,782; Holt Rinehart and Winston of Canada Limited, 46,849; The Hunt Brothers Limited, 198,762;
- IBM Canada Limited, 276,073; Impact Business Forms Limited, 83,197; The Impact Group, 103,642; Imperial Press Limited, 42,534; Infostream Cables and Systems Limited, 70,506; Innova Envelope, 58,260; Innovations Foundation, 68,888; Inter City Papers Limited, 368,093; Interactive Image Technologies Incorporated, 638,143; Interaxis Visual Systems Incorporated, 51,975; Interleaf Canada Incorporated, 89,831; Inter-City Gas Utilities (Ontario) Limited, 288,878; J.B. Marketing, 88,910; J. F. Moore Lithographers Incorporated, 514,657;
- Klaus Uhlig Designgroup Incorporated, 41,926; Kodak Canada Incorporated, 243,329; LK Software, 81,052; LM Communications Incorporated, 48,370; Laidlaw Transit Limited, 534,125; Lakehead Board of Education, 42,847; Les éditions de la Chenelière inc., 78,650; Les editions du trecarre, 78,150; Les editions l'interligne, 138,552; Lidec Incorporated, 117,000; Logicus Incorporated, 94,553; London Board of Education, 152,429; London Floor Service Limited, 42,446; London Public Utilities Commission, 83,372; Lynx Technical Services Limited, 87,217;
- Management Science America-Canada Limited, 172,510; Maracle Press, 45,803; Marlin Travel, 47,729; McGraw-Hill Ryerson Limited, 60,203; Mead Educational Limited, 85,244; Metropolitan Separate School Board, 96,858; Milton Hydro-Electric Commission, 260,521; Mindfarers Incorporated, 122,115; Mohawk Data Sciences Canada Limited, 88,161; Moore Business Forms and Systems Division, 44,488; Motorola

#### MINISTRY OF EDUCATION -- Continued

Information Systems, 194,793; Gisele Myre, 90,984;

- Neucom Management Systems Incorporated, 153,469; Nipissing District Roman Catholic Separate School Board, 60,823; Norpark Computer Design Incorporated, 86,000; North York Board of Education, 238,268; Northwest Digital Limited, 95,871; Nutritional Management Services Limited, 46,696; Office Equipment Company of Canada, 70,231; Olivetti Canada Limited, 40,864; Ontario Audio Library Service, 220,141; Ontario Education Communications Authority, 80,250; Ontario Institute for Studies in Education, 514,115; Ontario Science Centre, 75,600; Oracle Corporation Canada, 42,059; Ottawa Board of Education, 110,900; Ottawa Carleton French Language School Board, 230,125; Oxford County Board of Education, 40,654;
- Paul Feist Enterprises Limited, 78,043; Peel Board of Education, 77,163; People Helping People Incorporated, 43,050; Phoenix Information Systems Limited, 86,000; Phonic Ear Limited, 127,063; Pitney Bowes, 158,739; Precitexte, 218,646; Prescott and Russell County Board of Education, 67,853; Prescott and Russell Roman Catholic Separate School Board, 141,772; Prise De Parole, 136,327; Prism Data Services Limited, 67,499; Purolator Courier Limited, 210,190;
- RBA Limited, 61,843; Reff Incorporated, 118,727; Remtron Systems, 41,790; Re:Action Marketing Services Limited, 70,026; Sakamoto, Evannah J. and Rebecca Ullmann, 54,874; Scarborough Board of Education, 77,416; Science Co-Ordinators and Consultants Association Ontario, 158,368; Shantz Coach Lines Limited, 186,479; Sheridan College of Applied Arts and Technology, 63,115; Sidus Systems Incorporated, 47,158; Simcoe County Board of Education, 55,953; Snowbird Software Incorporated, 139,250; Stormont Dundas and Glengarry County Board, 89,148; St. Joseph Printing Limited, 62,252; Sudbury Board of Education, 199,344:
- Tando Corporation, 68,103; Telecom Computer Products, 158,036; Telecompute Business Centre, 43,223; Telecompute Integrated Systems Incorporated, 85,149; Timiskaming Board of Education, 57,373; Toronto Board of Education, 69,920; Toshiba Canada Limited, 103,888; Trentway-Wagar Incorporated, 71,964; Trojan Business Systems, 82,002;
- Union Gas Limited, 421,934; UNISYS Canada Ltd., 250,033; University of Ottawa, 1,949,683; University of Toronto, 298,444; University of Western Ontario, 262,002; Utlas International Canada, 43,081; VF Consulting, 78,000; Versa Management System Limited, 115,344; Versatile Computer Products, 41,645; Vertical Software Systems Limited, 119,263; Voyageur Limousine and Van Service, 138,477;
- Waterloo County Board of Education, 80,720; Glenn A. Watson, 81,787; Webcom Limited, 216,507; Wellington County Board of Education, 45,584; The Westbury Hotel, 48,563; William M. Mercer Limited, 71,000; Xerox Canada Limited, 576,005; York Board of Education, 56,728; York Region Board of Education, 63,325; York Town Printing, 377,855; Zentronics, 78,296; Accounts under \$40,000 16,870,611.
- Payments to Other Ministries (\$6,884,444):

Attorney General, 411,201; Government Services, 5,938,135; Management Board of Cabinet, 455,667; Tourism and Recreation, 79,441.

Less: Recoveries from Other Ministries and Agencies (\$8,943,450):

Brant County Board of Education, 102,017; Carleton Board of Education, 302,678; Carleton Roman Catholic Separate School Board, 89,101; Dufferin-Peel Roman Catholic Separate School Board, 310,355; Essex County Board of Education, 98,360; Essex County Roman Catholic Separate School Board, 72,904; Frontenac County Board of Education, 116,885; Grey County Board of Education, 89,728; Halton Roman Catholic Separate School Board, 85,831; Hamilton-Wentworth Roman Catholic Separate School Board, 153,701; Lakehead Board of Education, 124,459; Lakehead District Roman Catholic Separate School Board, 48,847; Lambton County Board of Education, 113,293; Lambton County Roman Catholic Separate School Board, 42,664; Lanark County Board of Education, 52,550; Leeds and Grenville County Board of Education, 89,728; Lennox and Addington County Board of Education, 42,161; London Board of Eudcation, 267,331; Ministries: Citizenship, 233,135; Colleges and Universities, 1,163,081; Northern Development and Mines, 187,615; Office Responsible for Women's Issues, 234,520; Skills Development, 786,586; Muskoka Board of Education, 51,086; Nipissing Board of Education, 60,171; Nipissing District Roman Catholic Separate School Board, 56,391; Northumberland and Newcastle Board of Education, 119,819; Ottawa Carleton French Language School Board, 115,207; Ottawa Roman Catholic Separate School Board, 113,034; Peterborough County Board of Education, 103,860; Renfrew County Board of Education, 72,253; Sault Ste. Marie Board of Education, 85,503; Sault Ste. Marie District Roman Catholic Separate School Board, 50,103; Simcoe County Board of Education, 256,724; Sudbury Board of Education,

#### MINISTRY OF EDUCATION — Continued

123,574; Sudbury District Roman Catholic Separate School Board, 58,929; Waterloo County Board of Education, 341,793; Waterloo County Roman Catholic Separate School Board, 109,592; Welland County Roman Catholic Separate School Board, 77,603; Wellington County Board of Education, 144,396; Wentworth County Board of Education, 111,434; Windsor Board of Education, 154,108; Windsor Roman Catholic Separate School Board, 117,499; York Region Board of Education, 66,156; York Region Roman Catholic Separate School Board, 45,937; Accounts under \$100,000 — 1,700,748.

Less: Recoveries from Other Activities within the Ministry (\$114,676): Education — Data Processing, 114,676.

Grants, Sudsidies, etc. (\$4,477,689,852):

Named Grants (\$4,159,925):

Canadian Education Association, 204,300; Centre franco-ontarien de ressources pédagogiques, 742,600; Council of Ministers of Education, 310,325; Ontario Institute for Studies in Education, 2,430,000; Society for Educational Visits and Exchanges in Canada, 200,000; United World Colleges, 146,300; Accounts under \$100,000 — 126,400.

Miscellaneous Grants, 270,975.

Grants in Lieu of Municipal Taxation, 60,975.

Teachers in Training Bursaries, 15,108.

Ontario Scholarships, 1,784,300.

Programs of Educational Exchange, 4,544.

Ontario Young Travellers Program, 616,423.

Experience '89 Program, 314,459.

Less: Recoveries from Other Ministries and Agencies (\$314,459): Skills Development, 314,459.

General Legislative Grants (\$4,136,166,980):

Public and Secondary Schools (\$2,226,873,074):

D. S. A. Boards

Airy and Sabine, 139,978; Asquith-Garvey, 443,096; Canfield, 188,778; Caramat, 452,000;
Collins, 369,903; Connell and Ponsford, 764,300; Foleyet, 347,050; Gogama, 167,991;
Kashabowie, 104,000; Mine Centre, 135,166; Missarenda, 430,648; Moose Factory Island, 917,700; Moosonee, 2,597,031; Murchison and Lyell, 230,069; Nakina, 958,835; Northern, 4,024,703; Slate Falls, 638,881; Sturgeon Lake, 103,805; Summer Beaver, 224,455; Upsala, 692,624.

#### Boards of Education

Atikokan, 2,874,200; Brant County, 38,736,825; Bruce County, 29,275,174; CFB Borden, 2,982,181; CFB Kingston, 351,512; CFB North Bay, 202,601; CFB Ottawa, 261,828; CFB Petawana, 3,299,017; CFB Trenton, 607,346; Carleton, 103,177,895; Central Algoma, 8,603,158; Chapleau, 2,464,921; Cochrane-Iroquois Falls, 7,911,832; Dryden, 12,839,024; Dufferin County, 18,215,508; Durham, 103,780,666; East Parry Sound, 16,675,841; Elgin County, 32,564,482; Espanola, 6,768,079; Essex County, 33,933,378; Essex County Children's Rehabilitation Centre, 447,425; Fort Frances-Rainy River, 11,581,940; Frontenac County, 39,976,788; Geraldton, 4,597,483; Grey County, 36,718,316; Haldimand, 14,762,390; Haliburton County, 4,012,909; Halton, 68,493,545; Hamilton, 63,137,411; Hastings County, 48,800,059; Hearst, 3,106,772; Hornepayne, 1,721,775; Huron County, 28,625,459; Kapuskasing, 1,872,876; Kenora, 7,836,308; Kent County, 33,789,144; Kirkland Lake, 7,925,973; Lake Superior, 6,795,259; Lakehead, 47,615,265; Lambton County, 33,090,215; Lanark County, 24,577,497; Leeds and Grenville County, 34,982,352; Lennox and Addington County, 21,633,374; Lincoln County, 55,586,389; London, 97,464,749; Manitoulin, 5,223,189; Metropolitan Toronto, 14,199,000; Michipicoten, 3,546,980; Middlesex County, 27,738,802; Muskoka, 14,097,542; Niagara Peninsula Cripple Children, 836,270; Niagara South, 54,532,060; Nipigon-Red Rock, 3,325,980; Nipissing, 28,699,700;

#### MINISTRY OF EDUCATION — Continued

Norfolk, 24,921,903; North Shore, 15,196,014; Northumberland and Newcastle, 53,412,850; Ontario Crippled Children's Centre, 1,548,773; Ottawa, 7,723,948; Ottawa Carleton French Language, 21,565,186; Ottawa Children's Treatment Centre, 453,456; Oxford County, 31,577,612; Peel, 92,482,561; Perth County, 27,304,774; Peterborough County, 38,290,525; Prescott and Russell County, 13,856,195; Prince Edward County, 10,961,738; Red Lake, 5,316,846; Renfrew County, 32,896,615; Sault Ste. Marie, 30,169,742; Simcoe County, 89,695,557; Simcoe Hall Children's School, 169,486; Stormont Dundas and Glengarry County, 31,334,813; Sudbury, 52,240,660; Thames Valley Children's Centre, 192,221; Timiskaming, 13,274,667; Timmins, 12,322,268; Victoria County, 26,697,054; Waterloo County, 105,906,159; Waterloo North Children's, 434,752; Wellington County, 50,099,161; Wentworth County, 38,424,988; West Parry Sound, 7,900,267; Windsor, 35,588,856; York Region, 56,801,999.

Accounts under \$100,000 -- 78,841.

James Bay Lowlands Secondary School Board, 6,609,123.

Protestant Separate School Board for the Town of Penetanguishene, 615,787.

Separate Schools (\$1,909,293,906):

Roman Catholic Separate School Boards

Atikokan, 1,495,705; Brant County, 14,715,659; Bruce-Grey County, 16,649,485; Cardiff-Bicroft, 134,955; Carleton, 65,258,708; Chapleau District, 1,607,128; Cochrane-Iroquois Falls District, 10,255,768; Dryden District, 2,361,751; Dubreuilville, 1,124,900; Dufferin-Peel, 181,683,838; Durham Region, 57,010,100; Elgin County, 7,802,735; Essex County, 48.576.361; Foleyet, 616.041; Fort Frances-Rainy River District, 2.391,157; Frontenac-Lennox and Addington, 24,818,824; Geraldton District, 1,969,598; Gogama, 732,039; Haldimand-Norfolk, 8,733,307; Halton, 47,774,894; Hamilton-Wentworth, 82,201,121; Hastings-Prince Edward County, 18,000,949; Hearst District, 5,403,045; Hornepayne, 605,122; Huron-Perth County, 14,162,747; Ignace, 420,662; Kapuskasing District, 14,383,920; Kenora District, 5,157,250; Kent County, 23,931,195; Kirkland Lake District, 5,576,623; Lakehead District, 29,500,773; Lambton County, 26,668,611; Lanark Leeds and Grenville County, 18,619,441; Lincoln County, 28,836,412; London and Middlesex County, 46,903,618; Metropolitan, 310,750,896; Michipicoten District, 2,165,868; Moosonee, 1,338,153; Nipissing District, 40,686,676; North of Superior District, 4,875,092; North Shore District, 12,100,705; Ottawa, 28,415,419; Ottawa Carleton French Language, 66,863,184; Oxford County, 8,765,059; Parry Sound, 969,239; Peterborough-Victoria-Northumberland-Newcastle, 34,989,549; Prescott and Russell County, 40,100,197; Red Lake Area Combined, 2,095,935; Renfrew County, 23,820,609; Sault Ste. Marie District, 29,325,750; Simcoe County, 40,367,146; Stormont Dundas and Glengarry County, 43,979,848; Sudbury District, 92,270,116; Timiskaming District, 11,062,120; Timmins District, 24,294,130; Waterloo County, 61,312,307; Welland County, 43,800,540; Wellington County, 20,651,710; Windsor, 56,804,367; York Region, 91,404,849.

Education Programs — Other (\$24,610,622):

Public and Secondary Schools (\$17,072,859):

**Boards of Education** 

Brant County, 183,872; Bruce County, 111,757; Carleton, 503,416; Dryden, 158,962; Durham, 285,544; East Parry Sound, 197,798; Elgin County, 106,974; Essex County, 190,903; Etobicoke, 162,188; Frontenac County, 457,679; Grey County, 198,936; Halton, 444,169; Hamilton, 378,024; Hastings County, 159,113; Kenora, 133,437; Kent County, 109,856; Lake Superior, 333,538; Lakehead, 253,834; Lambton County, 241,133; Lanark County, 112,200; Leeds and Grenville County, 189,316; Lennox and Addington County, 112,335; Lincoln County, 177,625; London, 761,810; Middlesex County, 334,845; Niagara South, 300,309; Nipissing, 158,791; North York, 339,969; Northumberland and Newcastle, 296,005, Ontario Institute for Studies in Education, 364,000; Ottawa, 400,498; Ottawa Carleton French Language, 532,628; Oxford County, 112,902; Peel, 603,421; Peterborough County, 238,722; Renfrew County, 174,950; Sault Ste. Marie, 412,285; Scarborough, 341,521; Simcoe County, 488,457; Stormont Dundas and Glengarry County, 236,126; Sudbury, 564,054; Toronto, 286,072; Waterloo County, 519,759; Wellington County, 263,001; Wentworth County, 199,010; Windsor, 276,200; Workers' Compensation Board, 188,751; York, 118,188; York Region, 282,984; Accounts under \$100,000 — 3,074,992.

#### MINISTRY OF EDUCATION -- Continued

Separate Schools (\$8,484,312):

Roman Catholic Separate School Boards

Carleton, 230,267; Dufferin-Peel, 518,334; Durham Region, 128,068; Essex County, 344,980; Frontenac-Lennox and Addington, 127,801; Halton, 190,928; Hamilton-Wentworth, 258,163; Hearst District, 118,149; Kapuskasing District, 191,834; Lakehead District, 296,106; Lambton County, 142,222; Lincoln County, 136,081; London and Middlesex County, 189,451; Metropolitan Separate, 516,773; Nipissing District, 467,326; North Shore District, 101,016; Ottawa, 440,309; Prescott and Russell County, 341,764; Sault Ste. Marie District, 114,685; Stormont Dundas and Glengarry County, 204,415; Sudbury District, 485,938; Timmins District, 455,368; Waterloo County, 306,078; Welland County, 153,214; Wellington County, 116,375; Windsor, 260,862; York Region, 163,298; Accounts under \$100,000 — 1,484,507.

Less: Recoveries from Other Ministries and Agencies (\$946,549): Office Responsible for Women's Issues, 946,549.

Capital Grants (\$310,000,000):

Public and Secondary Schools (\$85,124,043):

Boards of Education

Brant County, 1,457,859; Bruce County, 1,014,525; Carleton, 3,665,433; Central Algoma, 1,244,793; Dufferin County, 606,289; Durham, 6,507,360; East Parry Sound, 309,187; Elgin County, 2,645,811; Espanola, 959,235; Fort Frances-Rainy River, 864,749; Frontenac County, 1,365,417; Halton, 1,060,144; Hamilton, 2,725,664; Huron County, 108,216; Kapuskasing, 2,137,092; Kent County, 974,949; Lake Superior, 120,868; Lakehead, 884,733; Lambton County, 599,840; Lanark County, 147,367; Lennox and Addington County, 226,813; London, 3,695,646; Metropolitan Toronto, 1,760,075; Middlesex County, 762,755; Muskoka, 534,680; Niagara South, 1,480,489; Nipissing, 1,016,924; Northumberland and Newcastle, 329,728; Ottawa, 522,527; Peel, 11,303,089; Peterborough County, 156,162; Prescott and Russell County, 537,261; Prince Edward County, 1,446,417; Red Lake, 666,697; Sault Ste. Marie, 3,244,571; Simcoe County, 1,499,666; Stormont Dundas and Glengarry County, 139,715; Sudbury, 690,746; Timiskaming, 1,358,187; Victoria County, 1,851,117; Waterloo County, 3,641,225; Wellington County, 1,304,232; Wentworth County, 918,169; West Parry Sound, 181,624; Windsor, 356,538; York Region, 15,473,081; Accounts under \$100,000 — 626,378.

Separate Schools (\$224,875,957):

Roman Catholic Separate School Boards


Brant County, 2,433,313; Carleton, 9,630,787; Cochrane-Iroquois Falls District, 503,836; Dufferin-Peel, 60,749,901; Durham Region, 15,240,831; Elgin County, 115,000; Essex County, 2,599,628; Fort Frances-Rainy River District, 1,302,846; Frontenac-Lennox and Addington, 4,545,982; Halton, 5,765,648; Hamilton-Wentworth, 13,191,864; Kenora District, 156,400; Lakehead District, 680,695; Lambton County, 493,078; Lanark Leeds and Grenville County, 120,816; Lincoln County, 2,575,935; London and Middlesex County, 4,246,527; Metropolitan, 30,169,966; Nipissing District, 5,209,032; North of Superior District, 1,172,857; North Shore District, 191,983; Ottawa, 1,574,298; Ottawa Carleton 437,131; Oxford County, 592,680; Language, Peterborough-Victoria-Northumberland-Newcastle, 5,676,917; Prescott and Russell County, 262,966; Renfrew County, 278,444; Sault Ste. Marie District, 2,020,609; Simcoe County, 837,097; Sudbury District, 2,188,134; Timmins District, 504,796; Waterloo County, 6,664,291; Welland County, 8,441,219; Wellington County, 4,875,915; Windsor, 403,878; York Region, 28,814,898; Accounts under \$100,000 - 205,759.

## MINISTRY OF EDUCATION - Concluded

## Statutory (\$698,167,511)

## Minister's Salary (\$31,749)

Manager of Summy (4014, 10)		
Hon. Sean Conway        August 2, 1989 to March 31, 1990         Hon. Chris Ward        April 1, 1989 to August 1, 1989		
Parliamentary Assistant's Salary (\$8,357)		
K. Keyes          September 25, 1989 to March 31, 1990          C. Beer          April 1, 1989 to August 2, 1989		
Ontario Teachers' Pension Fund (\$649,955,196)		
Government Contributions, the Teachers' Pension Act Less: Recoveries from Other Ministries Payments augmenting allowances and annuities under the Teachers' Pension Act Provision to increase annual allowances under the Teachers' Pension Act Interim payments of Unfunded Liability, the Teachers' Pension Act, 1989  Superannuation Adjustment Fund — Teachers' Account (\$48, Government Contributions, the Superannuation Adjustment Benefits Act Less: Recoveries from Other Ministries	.172,209)	
Summary of Expenditure		
Voted Salaries and Wages Employee Benefits Travelling Expenses Other Payments  Statutory	82,117,798 14,099,541 3,419,849 4,523,100,181	4,622,737,369 698,167,511
Total Expenditure, Ministry of Education		\$5,320,904,880



# MINISTRY OF ENERGY

Hon. Lyn McLeod, Minister Hon. Robert Wong, Minister

#### DETAILS OF EXPENDITURE

#### Voted

## Salaries and Wages (\$10,657,905)

Temporary Help Services (\$518,618):

DGS Group, 250,993; Peggy Dean Temporaries Ltd., 41,277; Accounts under \$40,000 — 226,348.

## Employee Benefits (\$1,612,560)

Payments for: Canada Pension Plan, 123,436; Long Term Income Protection, 80,059; Ontario Health Insurance Plan, 84,960; Employer Health Tax, 43,805; Supplementary Health and Hospital Plan, 60,838; Dental Plan, 47,464; Public Service Pension Fund, 679,800; Unfunded Liability - Public Service Superannuation Fund, 66,209; Unemployment Insurance, 176,154; Accounts under \$40,000 — 19,906.

Other Benefits: Severance Pay, 110,496; Voluntary Exit Options, 59,696; Accounts under \$40,000 — 16,353.

Workers' Compensation Board, 43,634.

Payments to Other Ministries (\$24,584): Accounts under \$40,000 — 24,584.

Less: Recoveries from Other Ministries (\$24,834): Accounts under \$40,000 — 24,834.

## Travelling Expenses (\$418,932)

Hon. L. McLeod, 4,381; Hon. R.C. Wong, 4,153; F.R. Lipsett, 812; L. South, 1,717; M. Elieson, 1,011; T.G. Sosa, 8,699; H.F. Bakker, 10,071; B. Beale, 9,230; V.J. Black, 14,337; W. Chick, 10,154; G.R. Davies, 10,166; R. Fry 9,033; R. Greven, 14,561; J.D. Hutchison, 9,328; J. Lam, 7,990; J. Savage, 8,005; R.P. Shervill, 15,380; E.W. Stobart, 7,713; C.A. Wolf, 12,239; Accounts under \$7,500 — 259,952.

#### Other Payments (\$21,952,551)

Materials, Supplies, etc. (\$9,373,598):

Alan W. Levy, Consulting, 58,408; Archex Display Ltd./ Ltée., 297,135; Atlantis Development Ltd., 55,920; C.E. Young Graphic Ltd., 61,002; Canadian Media Solutions Ltd., 71,683; Canatara Engineering Ltd., 58,556; Canebsco Subscription Services Ltd., 82,851; Cassels, Brock and Blackwell, 127,304; Computerland, 274,000; Coopers and Lybrand Consulting Group, 212,483; Electricité de France International, 44,417; Entré Computer Centre, 56,664; EPCM Services Ltd., 65,698; Ethnic-Ad Inc., 87,731; Farr and Associates Reporting Inc., 66,977; Fasken Campbell Godfrey, 83,993; First City Trust Equipment Financing, 42,655; FRS Instrumentation and Controls Inc., 40,030; Gabor Communications Inc., 72,998; Globe Graphic Communications Inc., 161,315; Hamilton Computer Business Centre, 151,324; Hatch Associates Ltd., 49,736; Informetrica Ltd., 42,000; J.B. McCorkell and Associates Ltd., 44,105; J.L. Richards and Associates Ltd., 51,711; Jouko A. Parviainen And Associates, 54,457; Kent Marketing Services Ltd., 232,090; Kilborn Ltd., 65,942; Kodak Canada Inc., 48,582; Maunder and Britnell Engineering Ltd., 68,073; McNally and Sutherland Inc, 133,841; Media Buying Services Ltd., 225,338; Ministries: Attorney General, 436,258; Government Services, 858,525; Management Board of Cabinet, 101,575; Transportation, 132,427; Treasury and Economics, 96,626; Monenco Consultants Ltd., 67,423; Osgoode Technical Translations, 43,711; Osler, Hoskin and Harcourt, 59,321; Pluri Design Inc., 56,360; Price Waterhouse, 64,723; Proctor and Redfern Group, 42,388; Quality Exhibits Inc., 78,628; Reff Incorporated, 100,560; St. Clair Videotex Design Ltd., 79,250; Stone and Webster Canada Ltd., 69,874; Swiss Print and Graphics Ltd., 51,959; Synergistics, Consulting Ltd., 41,675; United Messengers, 82,099; W.P. London and Associates Ltd., 46,020; Walter Dow Associates Ltd., 58,122; William T. Cannon, 46,515; Wright and Barker Company Ltd., 71,378; Xerox Canada Inc., 115,909; Yorkville Press Company Ltd., 44,587; Accounts under \$40,000 — 3,413,703.

#### MINISTRY OF ENERGY - Concluded

Less: Recoveries from Other Ministries (\$75,037):

Management Board of Cabinet, 65,920; Accounts under \$40,000 — 9,117.

Grants, Subsidies, etc. (\$11,078,953):

Association of Municipalities of Ontario, 200,000; Atomic Energy of Canada Ltd., 153,761; Canadian Gas Association, 348,412; Canadian Standards Association, 265,000; Carlton University, 113,336; City of Sarnia, 212,918; Dow Chemical Canada Inc., 150,000; Energy Educators of Ontario, 224,500; Ferrous Industry Energy Research Association, 150,000; Inverpower Controls Ltd., 215,400; M.B.M. Ceramics (1983), 117,000; Malette Inc., 885,000; Ontario Hydro, 3,154,700; Propane Gas Association of Canada Inc., 175,000; Province of Alberta, 134,407; University of Toronto, 121,000; Accounts under \$100,000 — 4,473,519.

Less: Recoveries from Other Ministries (\$15,000): Accounts under \$100,000 — 15,000.

Loans and Investments (\$1,500,000):

Northern Ontario Development Corporation, 1,500,000.

## **Statutory (\$20,507)**

## Minister's Salary (\$10,699)

Hon. L. McLeod	August 2, 1989 to March 31, 1990	NIL
Hon. R. C. Wong		10,699

# Parliamentary Assistant's Salary (\$9,808)

R. Lipsett	September 25, 1989 to March 31, 1990	5,052
L. South .		

# **Summary of Expenditure**

Voted	
Salaries and Wages	10,657,905
Employee Benefits	1,612,560
Travelling Expenses	418,932
Other Payments	21,952,551

Statutory	20,507
77 4 1 T 14 3 A 1 4 6 T	624 ((2 455

34,641,948

# MINISTRY OF THE ENVIRONMENT

Hon. Jim Bradley, Minister

## DETAILS OF EXPENDITURE

#### Voted

## Salaries and Wages (\$117,192,765)

Temporary Help Services (\$978,672):

DGS Personnel, 105,162; Gulliver-Rivers Personnel Inc., 42,261; Linda Kaye and Associates Inc., 46,672; Management Board of Cabinet, 390,027; Marberg Temporary and Permanent Office Help, 46,701; Wordcom Centres Ltd., 90,812; Accounts under \$40,000 — 257,037.

Less: Recoveries from Other Ministries (\$77,819): Ministry of the Attorney General, 77,819.

## **Employee Benefits (\$18,280,515)**

Payments for: Canada Pension Plan, 1,587,994; Group Life Insurance, 253,101; Long Term Income Protection, 993,933; Ontario Health Insurance Plan, 1,126,635; Employer Health Tax, 581,473; Supplementary Health and Hospital Plan, 841,425; Dental Plan, 636,191; Public Service Pension Fund, 6,745,281; Unfunded Liability-Public Service Superannuation Fund, 730,998; Unemployment Insurance, 2,376,998.

Other Benefits: Maternity Leave Allowances, 175,933; Attendance Gratuities, 239,806; Severance Pay, 878,724; Death Benefits, 11,215; Voluntary Exit Options, 969,807.

Workers' Compensation Board, 268,334.

Less: Recoveries from Other Ministries (\$137,333): Accounts under \$40,000 — 137,333.

#### Travelling Expenses (\$4,724,822)

Hon. J. Bradley, 6,612; P. Adams, 1,123; C. McClelland, 2,075; G. S. Posen, 7,606; J. G. Bagshaw, 8,213; D. Balsillie, 9,116; N. S. Baranyk, 9,073; J. T. Bassett, 14,447; M. A. Bird, 8,295; J. N. Bishop, 8,163; J. Blair, 8,017; J. L. Bourque, 7,600; B. I. Boyko, 7,694; R. E. Brown, 7,693; R. K. Brown, 11,953; S. M. Burns, 7,837; A. G. Carpentier, 14,137; J. S. Carter, 8,505; W. H. Chan, 7,958; D. G. Chapman, 13,969; N. I. Congroy, 18,240; W. A. Creighton, 13,537; D. I. Crocker, 13,913; R. A. Dunn, 11,251; P. A. Elliott, 8,281; R. A. Findlay, 9,966; L. W. Fitz, 8,637; P. E. Fox, 9,355; J. G. Fry, 12,357; G. Gallon, 9,235; J. Gehrels, 7,934; J. W. Giles, 12,892; P. J. Gillespie, 17,875; S. I. Grey, 7,669; H. D. Griffin, 9,058; K. Haniff, 15,950; J. R. Harmar, 14,419; J. G. Herlihy, 18,168; K. Hinrichsen, 13,174; G. M. Hobson, 9,291; R. C. Hore, 19,703; D. J. Hosfield, 11,624; P. A. Inch, 10,583; J. F. Janse, 12,499; C. G. Jardine, 8,010; G. Johnson, 9,030; W. Keller, 7,655; G. Kempenaar, 11,142; M. F. Khoorshed, 22,165; A. K. Koven, 9,016; G. La Haye, 11,002; R. V. Lacoste, 8,512; C. J. Lafrance, 8,504; P. C. Leung, 20,078; T. E. Little, 15,325; M. A. Looby, 13,792; M. A. Lusis, 8,041; J. D. Luyt, 9,323; M. G. McKenney, 10,420; R. F. McMullen, 9,315; D. A. McTavish, 15,454; G. F. Merchant, 10,201; D. W. Mertes, 8,123; W. J. Michalowicz, 9,391; G. B. Mongrain, 21,180; H. Mooij, 23,479; P. J. Moran, 7,654; H. A. Mortfield, 7,999; R. D. Mundy, 10,686; J. A. Murphy, 7,834; W. D. Murray, 9,040; W. M. Page, 8,087; J. E. Pagel, 12,911; E. W. Piche, 9,244; J. O. Pomerleau, 9,559; R. R. Potvin, 10,021; G. S. Rees, 8,790; B. G. Reynolds, 9,265; K. J. Richards, 9,847; A. C. Roy, 7,640; G. W. Sauriol, 8,997; G. W. Scott, 26,771; W. C. Seitz, 9,476; D. Shatil, 13,874; R. K. Sherman, 8,266; J. Stasiuk, 9,547; M. Sutterfield, 16,007; A. E. Symmonds, 10,137; J. W. Tooley, 8,236; M. H. Toza, 11,682; J. C. Turchin, 8,569; G. L. Van Fleet, 19,931; J. Wesno, 16,388; K. B. Wheaton, 11,876; H. M. Wong, 9,088; H. F. Wright, 7,857; M. T. Zakrewski, 12,876; Accounts under \$7,500 — 3,651,812.

#### Other Payments (\$380,262,089)

Materials, Supplies, etc. (\$166,514,082):

A. M. Multigraphics, 65,046; Acme Building and Construction Ltd., 127,507; Acres International Limited, 49,869; Adga, 42,755; Adnet Information System, 423,842; AHS Canada Inc., 151,049; AHS/CANLAB, 117,408; Ainley and Associates Ltd., 181,956; A. J. Robinson and Associates Inc., 81,757; Alcan Chemicals, 584,031; The Alliance Communications, 144,558; Allied Colloids (Canada) Inc., 159,614; Allis-Chalmers Canada Inc., 200,471; Almaguin Electric, 40,657; ALPS Welding Limited, 79,996; Amico

Contracting and Engineering Inc., 312,149; AMJ Campbell Van Lines, 61,240; AMKO Systems Inc., 50,724; The AMS Group Ltd., 132,710; Analygas Systems Ltd., 51,330; R. V. Anderson Associates Ltd., 170,695; C. H. Ange Inc., 75,300; Antares Electronics Inc., 330,028; Apogee Research International, 40,895; Aquatic Sciences Inc., 77,380; Area Construction, 1,395,636; Armitage Pontiac Buick GMC Ltd., 57,726; Arnott Construction Ltd., 133,363; Asdor Limited, 2,591,269; Associated Engineering (Ont.) Ltd., 268,902; The Atikokan Hydro Electric Commission, 106,338; Atkinson, Tremblay and Associates Inc., 151,171; Atomic Energy of Canada Ltd., 52,524; Ausable-Bayfield Conservation Authority, 149,455;

- B. A. R. Environmental, 329,112; Babbco Office Services Ltd., 95,988; Bach-Simpson Ltd., 51,607; BAKA Communications Inc., 96,344; Banyan Chains and Sprockets Inc., 139,570; Barker Terp Gibson Ltd., 163,455; Basic Chemicals Ltd., 209,065; BAY-PM-3 Group, 51,000; BDH Inc., 192,470; Beak Consultants Ltd., 942,972; Belisle Automobiles 69 Ltd., 53,863; Bell Canada, 1,386,918; Bell Data Systems Inc., 500,128; Belleville Public Utilities Commission, 203,076; Bennett Mechanical Installations Ltd., 111,207; Big Bear Service Inc., 64,950; Bio-Tox Research, 89,954; Bluewater Sanitation, 50,385; BMB Compuscience Canada Ltd., 73,116; Bobcaygeon Hydro, 61,585; Bomen Inc., 49,343; Bondar-Clegg and Company Ltd., 496,088; N. C. Bonsor, 114,167; Bowdens Information Services Ltd., 72,821; Bradbury Service, 59,366; Bradford Public Utilities Commission, 100,935; Brampton Hydro Electric Commission, 632,452; Bramview Ford Sales Ltd., 106,044; Brantford Public Utilities Commission, 351,618; Brian Controls, 130,203; Brock University, 71,627; Burns International Security Services Ltd., 70,095; Business World, 816,670;
- C. C. and C. Computer System Inc., 58,159; C-I-L Inc., 791,748; Caledon Laboratories Ltd., 99,945; Cambridge and North Dumfries Hydro Electric Commission, 282,051; Campbell Ford Sales Ltd., 47,596; The Canada Consulting Group, 44,761; Canada News-Wire Limited, 43,652; Canada Post Corporation, 136,368; Canada Valve, 70,764; Can-Ag Enterprises Ltd., 172,139; Can-Am Instruments Ltd., 192,188; Canshare Cabling Inc., 81,076; Canviro Consultants Ltd., 419,710; Carleton Place Hydro Electric Commission, 97,155; Cayuga Materials and Construction Ltd., 71,530; Canadian Centre for Toxicology, 155,955; Canadian Council of Ministers of the Environment, 203,663; Canadian Environmental Technology, 84,924; Canadian Media Solutions Ltd., 84,434; Canadian Printco Limited, 147,657; Canadian Tire Acceptance Ltd., 66,415; Chapleau Hydro Electric Commission, 62,623; Chromatographic Specialities Inc., 141,149; CH2M Hill Engineering Ltd., 62,526; City Insurance Offices, Limited; 51,119; CKCU FM Radio Carleton Inc., 46,516; Clascom Computers, 43,815; Clayton Environmental Consultants, Ltd., 195,204; Clubsoft, 77,335; J. D. Coad Construction Company Ltd., 643,701; Town of Cobourg, 73,830; Town of Collingwood, 66,390; Compugen Systems Ltd., 76,109; Computronix Data Centres, 92,620; Computing Solutions, 91,587; Computerland, 580,016; Concord Scientific Corporation, 168,101; Conestoga-Rovers and Associates Ltd., 90,043; Confederation College of Applied Arts and Technology, 91,266; Congress Canada, 89,415; Connectivity Plus, 65,803; The Consortium Group Ltd., 49,229; Consumers' Gas System, 125,343; Continental Press, 53,646; Cooksville Interiors, 41,460; The Coopers and Lybrand Consulting Group, 44,840; The Courseware Factory, 102,849; C. Portt and Associates, 44,562; Eugene Craig Septic Service Ltd., 41,853; Cross Cultural Consulting Inc., 49,271; Crowntek Business Centres Inc., 330,968; Cumming Cockburn Ltd., 80,698; Curran Contractors Ltd., 159,440; Currier and Smith Ltd., 77,265; Curry Jefferson Environmental Services, 255,815;
- Dale and Company, 69,612; Dan Kane Chevrolet Oldsmobile Cadillac Ltd., 41,896; Datafile, 149,198; Dean Construction Ltd., 1,823,170; Dell Computer Corporation, 97,869; Delmar Contracting, 311,658; Deloitte Haskins and Sells, 73,022; Delta Engineering, 100,642; Demtek Training Systems, 57,655; Department of National Defence, 70,115; Deseronto Public Utilities Commission, 49,513; Designtech, 110,918; Devgroup Limited, 54,525; Digital Equipment of Canada Ltd., 134,079; Diversey Wyandotte Inc., 53,980; Dominion Motors Thunder Bay Ltd., 61,335; Dresden Public Utilities Commission, 57,432; Dresser Pump Division, 44,388; Dufferin Construction Co., 173,117; Dunnville Hydro Electric Commission, 78,678; Regional Municipality of Durham, 64,111; Town of Durham, 45,685;
- EAC Graphics, 40,172; Eaglebrook Environmental Corporation, 1,493,201; Earle, Dr. Chris, 42,157; Eastway Tank Pump and Meter Ltd., 90,600; Ecologistics Ltd., 127,205; Ecoplastics Limited, 99,137; Ed Learn Ford Sales Ltd., 46,721; Edwards Ford Sales (Kingston) Ltd., 112,085; Electro Marine Communications Inc., 62,688; Electro Sonic Inc., 53,127; Emsco Ltd., 55,179; Ensco Environmental Services Ltd., 49,082; ENSR Corporation, 138,027; Entre Computers, 458,094; Environmental Applications Group Limited, 72,213; Environment Management Corporation, 93,474; Environorth Associates Inc., 137,161; Enviroclean, 110,971; Envirotech, 49,200; Ernst and Young Consulting, 64,665; Essex Region Conservation Authority, 123,626; Esso Petroleum Canada, 227,495; The Exhibit Store, 61,501;

and Associates Reporting Inc., 408,603; Federal Pioneer Limited, 55,214; Finnigan Mat Institute, 68,876; F. H. Schaedlich Consulting Ltd., 329,220; Fisher Scientific Company Ltd., 440,328; Flow-Kleen Technology Ltd., 382,391; Flygt Canada Ltd., 221,341; 449088 Ontario Ltd., 48,918; Friends of the Wye Marsh Inc., 96,725;

- G and H Graphics, 115,509; The Gabinet Group Inc., 48,781; Town of Gananoque, 84,060; Gartner Lee Ltd., 59,684; Garvey, Schubert and Barer, 144,990; General Chemical Canada Ltd., 1,557,899; Genest Murray Desbrisay Lamek, 247,429; Genest Murray Desbrisay O'Donnell Murray, 233,294; Gillett Sheet Metal Inc., 42,424; Global Upholstery Company Ltd., 205,394; GM Machine Shop, 69,251; G. M. Wickware and Associates Inc., 60,583; Gore and Storrie Ltd., 2,403,375; Graham, Conliffe and Associates, 71,944; Graham, Rowan and Associates, 76,070; Grand and Toy Ltd., 83,437; Grand River Conservation Authority, 168,031; Greer Galloway and Associates Ltd., 102,407; Town of Grimsby, 54,014; Guillevin International Inc., 76,632;
- H and M Trucking, 93,536; H and R Developments, 46,087; Haldimand Hydro Electric Commission, 54,668; Regional Municipality of Haldimand-Norfolk, 40,751; Regional Municipality of Halton, 112,741; Regional Municipality of Hamilton-Wentworth, 449,000; Harbour Marine Services, 52,184; Harrington Plumbing and Heating Ltd., 57,600; Harrisons and Crosfield (Canada) Ltd., 485,289; Hawkesbury Hydro, 123,136; The Hearn Kelly Printing Company Ltd., 93,874; Hearst Public Utilities Commission, 64,409; Heath Consultants Ltd., 66,329; Hewlett-Packard Canada Ltd., 897,680; Hike Metal Products Ltd., 124,707; Holland Chevrolet Oldsmobile Inc., 41,793; Honeywell Ltd., 63,286; Hotrum Motor Cars Ltd., 63,942; Township of Huntingdon, 81,670; County of Huron Waste Management Master Plan, 51,529; H. Wellwood and Sons Ltd., 65,595; Hydro Dynamics, 398,652;
- I. B. I. Group, 70,050; I. D. Systems Ltd., 115,800; International Business Machines Canada Ltd., 42,484; ICG Utilities (Ontario) Ltd., 191,634; IDH Engineering Products Inc., 102,617; Indachem Supply Ltd., 160,420; Informix Software Inc., 57,525; Ingersoll Public Utilities Commission, 60,772; Town of Ingersoll, 44,000; Integrated Explorations, 79,495; Inter-City Papers Ltd., 129,197;
- J. B. Sprague Associates Ltd., 96,409; J. L. Richards and Associates Ltd., 78,923; J. W. Environmental Data Inc., 53,562; Jack A. Frost Ltd., 42,876; James F. Hickling Management Consultants Ltd., 102,301; Jandersam Enterprises Ltd., 61,667; Jankins Computers, 152,744; Jim Martin, Consultant, 46,247; Jim Mattice Company Ltd., 140,141; Johns Scientific, 74,412; Johnson and Higgins Willis Faber Ltd., 143,792; Johnston Motor Sales Company Ltd., 67,445; Judy Simon, 42,050;
- Kantola Motors Ltd., 53,430; Kapuskasing Public Utilities Commission, 63,907; Town of Kapuskasing, 79,326;
  Kel Research Corporation, 134,847; Kenaiden Contracting Ltd., 6,790,140; Township of Kingston, 89,662;
  Kitchener-Wilmot Hydro Electric Commission, 384,508; Knox Martin Kretch Ltd., 311,624; Kodak Canada Inc., 122,341; Komline-Sanderson Ltd., 123,103; Kon-Mag Trucking Ltd., 47,190; KWI Construction, 381,107;
- LaFontaine, Cowie, Buratto and Associates Ltd., 792,767; Laidlaw Waste Systems Ltd., 61,657; Lake Simcoe and Region Conservation Authority, 259,117; Lakehead University, 334,858; The Lan Shoppe, 104,026; Lan Start Inc., 167,950; Letham, Jarvela Ltd., 444,097; Levitt-Safety Ltd., 167,121; Limnoservices, 48,339; City of London, 120,000; Love Printing Services Ltd., 43,668; Lower Thames Valley Conservation Authority, 54,192; Lupynec Steel Industries Inc., 40,000;
- MacLaren Engineers Inc., 91,625; MacLaren Plansearch Inc., 299,575; MacLean Hunter Communications Inc., 41,349; MacVird Consultants Inc., 46,951; Mandel Scientific Company Ltd., 226,929; Mann Testing Laboratories Ltd., 579,487; Maple Engineering and Construction Company Ltd., 918,759; Marbek Resource Consultants Ltd., 113,110; Marcel Marquis and Andre Reid, 175,000; Marshall Macklin Monaghan, 243,979; Matheson Gas Products Canada Inc., 166,889; Matthews Contracting Inc., 1,010,105; MBS Bearing Service Inc., 49,925; McColl Frontenac Inc., 156,645; Meaford Public Utilities Commission, 44,437; Media Profile, 41,786; Medigas Limited, 126,081; Megatronix Corporation, 41,822; Mel Murdoch Ltd., 52,094; Merley Chains Ltd., 116,429; The Metropolitan Toronto and Region Conservation Authority, 292,405; Metropolitan Office Electronics Ltd., 65,763; Michael Fuller, 65,958; Michael Michalski Associates, 64,800; Micro Mart, 825,264; Millipore Ltd., 104,208; Milltronics Ltd., 77,964; Min-Chem Canada Ltd., 52,970; Ministries: Agriculture and Food, 298,379; Attorney General, 1,880,768; Government Services, 60,034,638; Housing, 127,109; Management Board of Cabinet, 414,206; Municipal Affairs, 2,365,555; Natural Resources, 176,317; Transportation, 143,325; Treasury and Economics, 177,631; Mississauga Hydro, 6,375,211; M. M. Dillon, 723,098; Monenco Consultants Ltd., 83,664, Moniteq Limited, 66,027; Monteith Ingram Graham Ltd., 127,686; Motion Lincoln Mercury Sales

Ltd., 132,552; Mr. Pick-Up Waste Disposal, 88,112; Municipal Engineers Association, 40,792;

- Nadeco Limited, 1,374,176; Nanticoke Hydro Electric Commission, 40,493; Napier-Reid Ltd., 52,275; Nethercut and Company Ltd., 64,385; Niagara Pennisula Conservation Authority, 56,925; Regional Municipality of Niargara; 90,564; Nicholson's Waste Haulage, 186,866; Nickel District Conservation Authority; 46,719; Nikon Canada Inc., 63,021; N. McCubbin Consultants Inc., 89,317; North Bay Hydro Electric Commission, 154,224; North York Chevrolet Oldsmobile Ltd., 42,259; Nord-Aski Frontier Development, 146,085; Norex Leasing Inc., 42,411; Nortech Control Equipment Inc., 162,787; Northwest Digital Ltd., 174,585; Nottingham Management Limited, 41,044;
- Office Equipment Inc., 94,553; O. E. MacDougall Liquid Waste Service and Systems Ltd., 79,291; Ocean Chem Labs Ltd., 49,992; O. H. Materials of Canada Ltd., 584,347; Oliver, Mangione, McCalla and Associates Ltd., 226,903; Olivetti Canada Ltd., 132,039; Omega Contractors, 3,663,843; Ontario Environment Network, 50,910; Ontario Hydro, 6,451,606; Ontario Public Interest Research Group, 142,517; Orangeville Hydro, 117,208; Town of Orangeville, 103,864; Ortech International, 746,813; Owen Sound Public Utilities Commission, 54,120; Oxford Scientific Products Inc., 120,305;
- P. C. B. Consultants, 175,850; Palro Environmental Management Systems, 237,330; Paracel Laboratories Ltd., 92,000; Park Place Systems Inc., 55,931; Parkside Ford Truck Sales Ltd., 122,053; Parry Sound Public Utilities Commission, 67,577; Town of Parry Sound, 51,935; Paul Theil Associates Ltd., 83,796; Peacock Incorporated, 120,199; Peat Marwick and Partners, 73,405; Regional Municipality of Peel, 90,610; City of Pembroke, 52,809; Perkin-Elmer (Canada) Ltd., 98,572; County of Peterborough, 66,518; Petro-Canada, 311,517; Petrolia Public Utilities Commission, 152,099; Phyto-Tec Group, 127,050; Piccioni Brothers Construction Ltd., 526,252; Town of Pickering, 1,460,852; Pipeline Cleaning Hydrant Services, 47,940; Pitney Bowes, 40,452; Pneuveyor Systems Ltd., 100,614; Port-A-Room Manufacturing Ltd., 48,538; Power Plant Supply Company, 61,061; Prince Edward Region Conservation Authority, 43,423; Prior and Prior Associates Ltd., 107,562; The Proctor and Redfern Group, 5,466,585; Promac Controls Inc., 81,984; Protec Technical Services, 49,748; Pulse Instrumentation Ltd., 57,359; Purolator Courier Ltd., 116,391;
- Q. E. W. Dodge Chrysler Inc., 46,279; Quality Fabricating and Machining Ltd., 62,610; Quebec and Ontario Paper Company Ltd., 1,028,033;
- R. M. R. S. Systems, 220,216; Ragno Excavations Ltd., 719,492; Ramada Inn, 48,360; Raydel Agri Services, 341,585; Raymar Haulage Inc., 823,579; Rayonics Scientific Inc., 42,613; RD Instruments, 76,356; Receiver General for Canada, 1,599,963; Recycling Development Corporation of Canada, 86,190; Reed Stenhouse Ltd., 509,933; Reff Incorporated, 1,336,172; Renfrew Hydro Electric Commission, 46,694; Resource Integration Systems Ltd., 74,550; Reynolds Hunter, in Trust, 304,263; R. E. Winter and Associates Ltd., 48,393; Richards Packaging Inc., 43,248; Riser Dataconnect Inc., 46,906; Robert Gee Construction, 85,874; Rondar Inc., 66,037; Rose City Ford Sales Ltd., 40,020; Rowan Williams Davies and Irwin Inc., 97,200; Royal Commission of the Future of the Toronto Waterfront, 50,000; Roy F. Weston, Inc., 76,687; Roy Nichols Motors, 63,153; Ryan Analytical Services, 73,849;
- Safety Supply Canada, 101,186; Salcin Haulage, 194,747; Township of Sandwich West, 82,317; Sarnia Hydro, 781,287; Saugeen Valley Conservation Authority, 44,004; Sault Ste. Marie Public Utilities Commission, 261,753; Savin Canada Inc., 80,515; Schwing Canada, Inc., 348,247; Sciex Inc., 486,068; SCP Science, 79,453; Selog Contracting Ltd., 112,616; Senes Consultants Limited, 297,851; Sevenson Environmental Ltd., 87,476; Shell Canada Products Ltd., 265,553; Sherway Contracting (Windsor) Ltd., 505,901; Sidus Systems, 208,712; Siemens Electric Ltd., 145,100; Simcoe Engineering Group Ltd., 74,194; Simcoe Hydro Electric Commission, 125,262; 617963 Ontario Inc., 2,397,917; S. McNally and Sons Limited, 300,214; Smith's Pumping Service, 430,489; Town of Smiths Falls, 84,219; Solarfective Products Inc., 134,597; The South Nation Co-Operation Authority, 55,206; Squaw Bay Anishnawbequek, 47,113; St. Clair Region Conservation Authority, 125,286; St. Marys Public Utilities Commission, 55,648; Village of Stayner, 43,300; Sternson Limited, 49,498; Stratford Public Utilities Commission, 70,643; Summa Engineering Ltd., 88,802; Sunoco Incorporated, 69,663; Suntract Rentals Ltd., 51,742; Supelco Incorporated, 47,374; Sutherland and Schultz, 7,000,520; Swish Maintenance Ltd., 70,965; Systems Plus, 260,831;
- Tia Stan Construction (717401 Ontario Ltd.), 121,515; Talisman Software Inc., 68,567; Tekran Inc., 48,108; Temagami Wilderness Society, 56,619; Terrafix Geosynthetics Inc., 195,473; Terratec, 168,212; Terris, Edgecombe, Hecker and Wayne, 222,437; Thermo Jarrell Ash (Canada) Limited, 154,788; Thomas Waste Management Limited, 327,894; Thorn Press Ltd., 84,101; Thornbury Public Utilities Commission, 152,149; Thunder Bay Chemicals Ltd., 250,728; Thunder Bay Computers, 55,658; City of Thunder Bay, 247,376; Tillsonburg Public Utilities Commission, 57,910; Municipality of Metropolitan Toronto, 593,594; City of

Toronto, 400,000; Toronto Environmental Alliance, 41,359; Tracs Construction Ltd., 48,422; Trent University, 69,363; Trenton Public Utilities Commission, 184,322; Tricil Ltd., 6,020,270; Trow Dames and Moore, 259,739; Turkstra, Mazza, 54,843;

Ungermann-Bass Ltd., 44,048; University of Guelph, 84,223; University of Toronto, 369,608; University of Waterloo, 333,322; University of Western Ontario, 57,243; University of Windsor, 285,219; Union Gas Ltd., 114,255; Unisys Canada Inc., 49,436; Upper Thames River Conservation Authority, 471,804;

V. H. B. Research and Consulting Inc., 117,563; Valmet-Sentrol Ltd., 271,442; Van Bree Drainage and Bulldozing Ltd., 767,085; Van Waters and Rogers Ltd., 49,928; Vanbots Construction Company Ltd., 6,735,592; Varamae Construction Limited, 683,564; Varian Canada Inc., 186,912; VG Instruments, 223,900; Victor Pieroban Consultants Ltd., 167,586; Victoria Hospital, 144,491; County of Victoria, 46,647; Vipra Laboratories Inc., 130,856; Volsci Construction Company Ltd., 1,181,411;

Wackenhut of Canada Ltd., 175,036; Wajax Industries Limited, 113,471; Wallaceburg Hydro Electric Commission, 70,502; Wallaceburg Ford Mercury Sales Inc., 80,353; Wallace and Tiernan, 114,256; Wasaga Beach Hydro Electric Commission, 65,591; Waterloo North Hydro Electric Commission, 334,112; Regional Municipality of Waterloo, 117,765; Wellington Environmental Consultants Inc., 88,092; County of Wellington, 199,177; Township of West Lincoln, 58,412; Westburne Electric Supply Ltd., 53,396; Westinghouse Canada Inc., 207,755; Wheatley Public Utilities Commission, 72,595; Wildwood Ford Sales Ltd., 118,296; Township of Wilmot, 54,491; Windermere Basin Rehabilitation, 594,458; City of Windsor, 1,768,278;

Xerox of Canada Ltd., 485,126; Xios Systems, 81,800;

Y. M. C. A. Geneva Park Conference Centre, 45,329; York University, 54,675;

Zenon Environmental Enterprises Ltd., 288,892;

Accounts under \$40,000 — 28,491,906.

Less: Recoveries from Other Ministries (\$156,414): Skills Development, re: Salaries, 146,606; Benefits, 9,808.

Less: Recoveries from Activities within the Ministry (\$823,919): Environmental Youth Corps, 823,919.

Less: Provincial subsidies to Municipalities Qualifying for Assistance on 1989/90 disbursements (\$20,413,094): Provincial Subsidies on 1989/90 disbursements, 20,413,094.

Grants, Subsidies, etc. (\$213,748,007):

Payments to Health Units under The Environmental Protection Act Part VII (\$6,299,999):

Algoma, 130,104; Bruce-Grey-Owen Sound, 464,079; Durham, 251,858; Eastern Ontario, 387,497;
Haldimand-Norfolk, 236,732; Haliburton-Kawartha-Pine Ridge, 587,043; Halton, 8,698; Hamilton-Wentworth, 211,389; Hastings and Prince Edward, 381,409; Huron, 103,195; Kingston, Frontenac and Lennox-Addington, 274,985; Middlesex-London, 117,832; Northwestern, 199,564; Peterborough, 346,984; Porcupine, 129,982; Renfrew, 228,658; Simcoe, 602,866; Sudbury, 230,942; Waterloo, 109,230; Wellington-Dufferin-Guelph, 236,590; Metro Windsor-Essex, 110,375; York, 208,816; Thunder Bay, 219,185; Accounts under \$100,000 — 521,986.

Payments to Municipalities Qualifying for Assistance — Municipal Projects (\$101,262,621):

Metropolitan, Regional and District Municipalities (\$38,723,314):

Durham, 2,924,431; Haldimand-Norfolk, 650,627; Halton, 2,120,438; Hamilton-Wentworth, 574,094;
 Muskoka, 1,849,569; Niagara, 1,833,419; Ottawa-Carleton, 11,881,705; Peel, 729,987; Sudbury, 472,340; Toronto, 7,889,003; Waterloo, 7,443,712; York, 353,989.

Cities (\$3,810,255):

Barrie, 377,229; Brockville, 4,683; Cambridge, 58,427; London, 85,395; North Bay, 237,497; Orillia, 152,840; Sarnia, 561,907; Scarborough, 12,935; Thunder Bay, 101,914; Windsor, 2,217,428.

Counties (\$220,853): Oxford, 220,853.

Towns (\$12,679,497):

Bruce Mines, 116,424; Charlton, 456,512; Cobalt, 1,177,032; Dryden, 4,671; Goderich, 428,720; Hanover, 1,232,600; Ingersoll, 219,788; Kirkland Lake, 136,789; Lindsay, 433,148; Longlae, 81,125; Meaford, 45,042; Newmarket, 169,165; Paris, 111,581; Petrolia, 339,836; Pickering, 176,608; Port Elgin, 150,824; Sioux Lookout, 47,802; Southampton, 2,256,251; St. Marys, 1,941,574; Stayner, 204,708; Sturgeon Falls, 2,538,440; Wiarton, 410,857.

Townships (\$24,550,317):

Ameliasburgh, 172,766; Armstrong, 177,007; Assiginack, 189,593; Atikokan, 689,537; Bexley, 230,780; Black River-Matheson, 992,405; Charlottenburgh, 729,886; Clarence, 163,806; Cornwall, 1,090,111; Edwardsburgh, 201,503; Enniskillen, 105,378; Euphrasia, 899,363; Field, 385,445; Golden, 70,676; Hagarty and Richard, 117,035; Jaffray and Melick, 345,090; Johnson, 409,419; King, 971,978; Kingston, 354,568; Lancaster, 163,768; Larder Lake, 602,536; McDougall, 1,130,582; Montague, 446,168; North Plantagenet, 2,274,107; Orillia, 24,078; Osnabruck, 347,112; Petawawa, 311,387; Radcliffe, 121,532; Red Rock, 631,511; Richmond, 1,206,995; Roxborough, 129,387; Russell, 2,976,346; Schrieber, 207,445; Shedden, 474,758; Sidney, 382,114; Southwold, 164,475; Springer, 215,729; St. Joseph, 150,247; Stafford, 288,262; Thurlow, 2,008,983; Tilbury West, 295,315; Tosorontio, 244,745; Vespra, 118,202; Warwick, 596,931; White River, 457,470; Wilmot, 283,786.

Villages (\$9,874,195):

Arthur, 1,139,195; Beeton, 400,947; Cardinal, 1,882,631; Chesterville, 1,465,623; Cobden, 283,476;
Cookstown, 153,167; Eganville, 356,931; Erin, 436,135; Frankford, 97,883; Lucknow, 172,473;
Madoc, 393,370; Maxville, 638,532; Rodney, 181,063; Wheatley, 197,792; Winchester, 2,074,977.

Local Service Boards (\$4,058,736):

Argyle, 1,045,936; Gogama, 1,669,433; Moosonee, 432,133; Thorne, 911,234.

Public Utility Commissions (\$1,878,635):

Brantford, 111,191; Cochrane, 79,671; Gananoque, 60,456; Owen Sound, 880,246; Zorra, 747,071.

Corporations (\$169,988):

Belanger Construction Ltd., 169,988.

Ministries (\$634,793):

Northern Development and Mines, 243,290; Transportation, 391,503.

Accounts under \$100,000 - 4,662,038.

Payments to Municipalities Qualifying for Assistance — Provincial Projects (\$20,567,900):

Regional Municipalities (\$4,086,819):

Peel, 1,559,940; York, 2,526,879.

Cities (\$81,302):

London, 81,302.

Towns (\$5,183,315):

Alliston, 3,535,290; Fort Erie, 1,104,181; Longlac, 1,627; Thornbury, 542,217.

Townships (\$3,979,754):

Clarence, 4,344; Sandwich West, 3,114,723; Tilbury West, 860,687.

Counties (\$6,089,912):

Essex, 387,879; Lambton, 5,702,033.

Villages (\$743,298):

Frankford, 743,298.

Accounts under \$100,000 — 403,500.

Infrastructure Planning Studies (\$4,707,657):

Regional and District Municipalities (\$623,848):

Durham, 84,103; Muskoka, 43,848; Niagara, 459,223; Peel, 36,674.

Cities (\$1,276,164):

Barrie, 44,251; Brantford, 147,912; Cambridge, 104,992; Cornwall, 39,876; Etobicoke, 54,000; London, 61,013; North York, 40,732; Peterborough, 60,750; Scarborough, 278,325; Stratford, 57,387; Thunder Bay, 93,794; Windsor, 261,253; York, 31,879.

Towns (\$549,685):

Cobourg, 27,675; Dryden, 125,968; Kenora, 53,370; Lindsay, 14,280, Markham, 69,699; Meaford, 48,991; Newmarket, 8,100; Parry Sound, 25,990; Petrolia, 1,532; Port Elgin, 39,141; Richmond Hill, 67,257, Sioux Lookout, 67,682.

Townships (\$27,696):

Euphrasia, 27,696.

Public Utilities Commissions (\$273,363):

Brantford, 18,260; Cochrane, 45,619; Gananoque, 17,756; Owen Sound, 108,216; Scarborough, 83,512.

Villages (\$207,857):

Cardinal, 15,196; Chesterville, 31,210; Madoc, 63,801; Wheatley, 38,756; Winchester, 58,894.

Accounts under \$100,000 --- 1,749,044.

Infrastructure Rehabilitation (\$3,665,221):

Regional Municipalities (\$608,034):

Ottawa Carleton, 292,853; Peel, 219,578; Sudbury, 95,603.

Cities (\$1,811,731):

Brockville, 14,847; Cambridge, 218,662; Cornwall, 135,094; Etobicoke, 295,414; London, 293,971; North York, 195,258; Ottawa, 81,918; St. Catharines, 97,932; Stratford, 16,788; Toronto, 331,467; Windsor, 67,699; York, 62,681.

Towns (\$738,494):

Fort Erie, 43,792; Hanover, 14,112; Leamington, 199,220; Lincoln, 179,883; Newmarket, 5,212; Niagara-on-the-Lake, 181,844; Richmond Hill, 98,280; Sioux Lookout, 16,151.

Townships (\$31,487):

Wilmot, 31,487.

Public Utilities Commissions (\$182,444):

Gananoque, 43,061; Sault Ste. Marie, 117,070; Scarborough, 22,313.

Accounts under \$100,000 — 293,031.

Beaches Restoration (\$22,575,138):

Regional and District Municipalities (\$12,408,779):

Haldimand-Norfolk, 3,840,426; Muskoka, 53,930; Niagara, 2,482,301; Ottawa-Carleton, 2,714,093; Toronto, 3,318,029.

Cities (\$3,267,585):

Toronto, 326,512; Windsor, 2,040,883; York, 900,190.

Towns (\$4,854,295):

Almonte, 126,437; Campbellford, 117,391; Cobourg, 1,953,199; Fort Erie, 55,450; Port Elgin, 1,389,069; Richmond Hill, 1,212,749.

Townships (\$1,594,030):

Charlottenburg, 704,905; Himsworth North, 648,174; Rutherford and George Island, 240,951.

Boroughs (\$212,194): East York, 212,194.

Public Utilities Commissions (\$70,363): Gananoque, 70,363.

Accounts under \$100,000 — 167,892.

Regional Priorities (\$2,105,650):

Towns (\$1,350,611):

Bruce Mines, 10,000; Charlton, 32,295; Cobalt, 333,716; Kirkland Lake, 230,978; Longlac, 50,000; Parry Sound, 95,935; Sioux Lookout, 30,000; Sturgeon Falls, 567,687.

Townships (\$421,782):

Black River Matheson, 19,125; Golden, 30,000; Himsworth North, 107,965; Johnson, 49,224; McDougall, 83,055; Red Rock, 80,000; St. Joseph, 5,800; Sheddon, 46,613.

Local Services Boards (\$243,455):

Gogama, 124,500; Moosonee, 25,765; Thorne, 93,190.

Accounts under \$100,000 — 89,802.

Less: Recoveries from Other Ministries (\$2,105,650):

Ministry of Northern Development and Mines, 2,105,650.

Transfer Payments Health Related Environmental Research Projects (\$3,832,823):

Ostech International, 2,001; Receiver General for Canada, 100,000; Universities: Brock, 126,400; Guelph, 515,678; McGill, 103,500; McMaster, 327,163; Queen's, 112,800; Toronto, 598,498; Waterloo, 760,158; Western Ontario, 127,050; York, 290,700; Accounts under \$100,000 — 768,875.

Grants to Universities for Post Doctoral Fellowships (\$45,000): University of Waterloo, 45,000.

Grant for Excellence in Research Awards (\$6,000):

Universities: Guelph, 1,000; McGill, 1,000; Queen's, 1,000; Waterloo, 1,000; Western Ontario, 2,000.

Grant to the Ontario Federation of Anglers and Hunters (\$50,000): Account under \$100,000 — 50,000.

Grants for Environmental Conferences (\$160,925):

Universities: Queen's, 3,000; Toronto, 2,500; Accounts under \$100,000 — 155,425.

Grants for Public Environmental Education Projects (\$278,223): University of Toronto, 1,500; Accounts under \$100,000 — 276,723.

Grants for Development of Applied Environmental Technology (\$249,500): Receiver General for Canada, 249,500.

Grant to the Ontario Municipal Engineers Association (\$60,000): Acounts under \$100,000 — 60,000.

Grant to the Dorset Laboratory Daycare and Learning Centre (\$5,000): Accounts under \$100,000 — 5,000.

Grants for Beach Studies (\$497,500):

Municipality of Metropolitan Toronto, 449,000; Accounts under \$100,000 — 48,500.

Grants for Pollution Control Studies (\$564,410):

Regional Municipalities (\$176,767):

Hamilton-Wentworth, 40,050; Niagara, 121,448; Sudbury, 15,269.

Cities (\$387,144): Kingston, 112,094; London, 99,900; North Bay, 53,025; Sarnia, 8,500; Windsor, 113,625. Accounts under \$100,000 — 499. Grants for Waste Management Improvement (\$205,390): Cities (\$63,789): North Bay, 63,789. Towns (\$1,791): Cobalt, 1,791. Townships (\$1,530): Black River-Matheson, 1,041; Red Rock, 489. Villages (\$12,457): Eganville, 12,457. Accounts under \$100,000 -- 125,823. Municipal Reduction/Reuse Grants (\$130,429): Metropolitan and Regional Municipalities (\$74,528): Haldimand-Norfolk, 852; Peel, 23,903; Toronto, 49,773. Towns (\$7,171): Richmond Hill, 7,171. Townships (\$16,415): King, 16,415. Conservation Authorities (\$6,885): Essen. 6,885.

Corporations (\$2,669):
The North Simcoe Waste Management, 2,669.

Accounts under \$100,000 — 22,761.

Capital Grants for Waste Treatment/Disposal and 3R's — Reduction, Reuse and Recycling (\$21,039,915): Corporations (\$5,584,820):

Atlantic Packaging Products Ltd., 2,026,094; Bluewater Recycling Association, 132,797; Canam Plastics (N. A.) Ltd., 473,679; Gore's Sanitation Service Ltd., 103,000; Grow-Rich Inc., 283,796; Mid-Huron Landfill Board, 173,632; Muskoka Recycling Association, 94,555; Niagara Employment Agency Inc., 111,609; The North Simcoe Waste Management, 762,553; Ontario Northwest Recycle Association, 254,622; Polymer Developments Corporation, 418,998; Redipac Recycling Inc., 103,984; Scott's Plains Recycling Inc., 3,708; South Simcoe Waste Management, 45,773; Tonolli Canada Ltd., 315,000; WCI Waste Conversion Inc., 245,700; Wellington Recycling Group, 35,320.

Metropolitan and Regional Municipalities (\$4,124,525):

Durham, 320,738; Haldimand-Norfolk, 200,160; Halton, 580,404; Hamilton-Wentworth, 117,275; Sudbury, 35,500; Toronto, 1,561,664; Waterloo, 1,308,784.

Cities (\$3,123,485):

Brampton, 4,040; Brockville, 175,673; Cambridge, 9,493; Guelph, 563,659; Mississauga, 29,925; North Bay, 601,684; North York, 156,881; Sarnia, 13,976; Sault Ste. Marie, 591,019; Stratford, 8,395; St. Catharines, 178,917; Toronto, 749,795; Waterloo, 39,608; York, 420.

Towns (\$1,243,972):

Cobalt, 6,259; Cobourg, 211,286; Dryden, 215,516; Georgina, 100,282; Goderich, 219,022; Hanover, 16,040; Kenora, 166,429; Lindsay, 38,061; Markham, 9,225; Meaford, 13,200; Newmarket,

113,625; Niagara-on-the-Lake, 1,088; Paris, 10,404; Port Elgin, 10,875; Richmond Hill, 78,091; Sioux Lookout, 16,819; Stayner, 17,750.

#### Villages (\$89,947):

Eganville, 43,530; Maxville, 45,000; Rodney, 1,417.

## Townships (\$802,670):

Black River-Matheson, 36,180; Charlottenburgh, 25,181; Cornwall, 14,760; Edwardsburgh, 32,439;
 Goderich, 417,635; Golden, 4,974; McDougall, 30,000; North Easthope, 112,500; Orillia, 51,969;
 Osnabruck, 22,050; Radcliffe, 6,190; Red Rock, 1,708; Roxborough, 14,280; St. Joseph, 17,169;
 Thurlow, 15,635.

#### Counties (\$1,304,770):

Essex, 753,025; Peterborough, 551,745.

## Conservation Authorities (\$684,410): Essex Region, 684,410.

Public Utility Commission (\$4,287):

# Boards (\$12,000):

Moosonee Development Area Board, 12,000.

# Boroughs (\$132,300):

East York, 132,300.

Owen Sound, 4,287.

Accounts under \$100,000 — \$3,932,729.

## Grants for Municipal Recycling Support (\$9,727,631):

## Corporations (\$1,670,188):

Bluewater Recycling Association, 73,791; Muskoka Recycling Association, 176,762; Niagara Employment Agency, 121,136; Northumberland Recycling, 155,278; Ontario Northwest Recycle Association, 20,378; Scott's Plains Recycling Inc., 176,841; South Simcoe Waste Management Steering Committee, 104,101; The North Simcoe Waste Management, 95,324; Third Sector Recycling, 628,902; Wellington Recycling Group Association, 117,675.

#### Metropolitan and Regional Municipalities (\$1,823,982):

Toronto, 1,063,287; Durham, 627,666; Waterloo, 133,029.

### Cities (\$3,507,151):

Brampton, 113,283; Brockville, 101,885; Cambridge, 138,109; Etobicoke, 1,500; Guelph, 270,810;
London, 249,177; Mississauga, 461,704; North York, 1,500; Orillia, 43,346; Ottawa, 799,383;
Sarnia, 5,000; Sault Ste. Marie, 1,128; St. Catharines, 156,250; Stratford, 23,380; Toronto, 1,047,510; Waterloo, 93,186.

#### Towns (\$776,651):

Fort Erie, 6,140; Georgina, 57,465; Goderich, 7,420; Lindsay, 36,411; Markham, 299,514; Newmarket, 88,513; Paris, 21,595; Richmond Hill, 240,959; St. Marys, 8,249; Stayner, 10,385.

## Townships (\$35,047):

Orillia, 31,047; Wilmot, 4,000.

## Villages (\$3,658):

Rodney, 3,658.

## Counties (\$4,260):

Peterborough, 4,260.

#### Public Utilities Commissions (\$26,995):

Owen Sound, 26,995.

Conservation Authorities (\$1,065,209): Essex Region, 1,065,209. Accounts under \$100,000 — 814,490. Grant to the Ontario Waste Materials Exchange (\$78,500): Ortech International, 78,500. Grant to the Recycling Council of Ontario (\$72,000): Accounts under \$100,000 - 72,000. Grant to the Canadian Waste Exchange (\$25,000): Accounts under \$100,000 - 25,000. Grant to the Conservation Council of Ontario (\$21,000): Accounts under \$100,000 - 21,000. Grants to the Citizens Network Clearinghouse (\$25,000): Accounts under \$100,000 - 25,000. Grants for Industrial 3R's — Reduction, Reuse and Recycling (\$326,760): McMaster University, 3,000; Accounts under \$100,000 — 323,760. Grant to Pollution Probe (\$25,000): Accounts under \$100,000 - 25,000. Household Hazardous Waste Collection Grants (\$341,846): Regional Municipalities (\$62,793): Haldimand-Norfolk, 15,000; Halton, 3,000; Peel, 10,000; Sudbury, 18,592; Waterloo, 16,201. Cities (\$100,782): Brockville, 15,000; Cornwall, 10,825; Guelph, 10,000; Kingston, 15,000; London, 8,457; Mississauga, 15,000; Orillia, 11,500; Peterborough, 15,000. Towns (\$20,750): Lindsay, 10,000; Niagara-on-the-Lake, 10,750. Conservation Authorities (\$19,318): Essex, 19,318. Corporations (\$11,305): The North Simcoe Waste Management, 11,305. Accounts under \$100,000 — 126,898. Municipal Recovery Grants (\$148,918): Cities (\$141,887): Guelph, 75,530; North York, 66,357. Town (\$4,781): Cobourg, 4,781.

Grant to the American Water Works Association (\$7,500): Accounts under \$100,000 — 7,500.

Grants for Coal Tar Site Investigations (\$65,729): City of Peterborough, 65,729.

Conservation Authorities (\$2,250):

Essex, 2,250.


# MINISTRY OF THE ENVIRONMENT — Continued

Grants for Compensation Payments under Part IX, Environmental Protection Act (\$91,572): City of Brampton, 23,793; Accounts under \$100,000 — 67,779.
Grants for Intervenor Funding (\$333,750):  Timber Management Environmental Assessment (\$487,500):  Forests for Tomorrow, 164,322; Nishnawbe-Aski Nation, 136,000; Accounts under \$100,000 — 187,178.
Derry Road Extention (Regional Municipality of Peel) (\$30,000): Accounts under \$100,000 — 30,000.
Meaford/St. Vincent (Landfill) (\$30,000): Accounts under \$100,000 — 30,000.
North Simcoe Waste Management Association (Landfill) (\$30,000): Accounts under \$100,000 — 30,000.
Less: Recoveries from Other Ministries (\$243,750): Natural Resources, 243,750.
Grant to the Canadian Coalition on Acid Rain (\$50,000): Accounts under \$100,000 — 50,000.
Grants for Pesticides Research (\$399,150):  Receiver General for Canada, 18,000; Universities: Guelph, 209,500; McMaster, 7,700; Toronto, 59,350;  Waterloo, 13,000; Western Ontario, 18,700; Accounts under \$100,000 — 72,900.
Grants for Termite Control (\$500,000):  Cities (\$453,000):  Etobicoke, 4,000; Scarborough, 28,000; Toronto, 403,000; York, 18,000.
Boroughs (\$23,000): East York, 23,000;
Accounts under \$100,000 — 24,000.
Grants to the Ninety-Nines Operation Skywatch (\$5,000): Accounts under \$100,000 — 5,000.
Transfer Payments — Ontario Waste Management Corporation (\$15,300,000): Ontario Waste Management Corporation, 15,300,000.
Total Other Payments
Statutory (\$41,557)
Minister's Salary (\$31,749)
Hon. J. Bradley
Parliamentary Assistant's Salary (\$9,808)
P. Adams       September 25, 1989 to March 31, 1990       5,052         C. McClelland       April 1, 1989 to September 24, 1989       4,756

# MINISTRY OF THE ENVIRONMENT — Concluded

## Summary of Expenditure

Statutory		520,460,191 41.557
Other Payments	380,262,089	
Travelling Expenses	4,724,822	
Employee Benefits	18,280,515	
Salaries and Wages	117,192,765	



## MINISTRY OF FINANCIAL INSTITUTIONS

Hon. Murray J. Elston, Minister

#### DETAILS OF EXPENDITURE

#### Voted

## Salaries and Wages (\$21,599,684)

Temporary Help Services (\$1,413,621):

DGS Group, 120,171; Drake International, 47,386; Linda Kaye and Associates Inc., 220,182; L and T Services, 61,178; Management Board of Cabinet, 276,063; Manpower Services Ltd., 168,965; The People Bank, 43,954; Pinstripe Personnel Inc., 55,462; Tanchris Services, 66,707; Templus, 114,466; Temporarily Yours, 85,164; Accounts under \$40,000 — 153,923.

Less: Recoveries from Other Ministries (\$1,049,245):

Motor Vehicle Accident Claim Fund, 1,042,031; Accounts under \$40,000 — 7,214.

## Employee Benefits (\$3,065,650)

Payments for: Canada Pension Plan, 276,666; Group Life Insurance, 39,854; Long Term Income Protection, 166,769; Ontario Health Insurance Plan, 176,578; Employer Health Tax, 195,541; Supplementary Health and Hospital Plan, 119,659; Dental Plan, 92,856; Public Service Pension Fund, 1,169,105; Unfunded Liability — Public Service Superannuation Fund, 151,654; Unemployment Insurance, 383,318.

Other Benefits: Maternity Leave Allowances, 63,346; Attendance Gratuities, 32,043; Severance Pay, 142,296; Voluntary Exit Options, 85,855; Miscellaneous Benefits, 91,953.

Workers' Compensation Board, 1,217.

Net amount of payments to and from other Ministries re: various benefit accounts: Accounts under \$40,000 - 22,763.

Less: Recoveries from Other Ministries (\$145,823):

Motor Vehicle Accident Claim Fund, 145,438; Accounts under \$40,000 — 385.

### Travelling Expenses (\$543,934)

Hon. M. J. Elston, 1,513; R. Ferraro, 5,800; R. A. Simpson, 3,545; R. C. Andrews, 10,002; H. F. Arcand, 11,309;
S. M. Beck, 7,558; N. Campbell, 7,894; B. Cass, 9,217; N. Finucane, 7,910; H. Glower, 9,965; P. Hughes, 14,187; E. A. Lewis, 7,611; W. R. Lymburger, 12,926; B. McKay, 9,422; M. Meagher, 10,034; P. Seguin, 8,458;
D. St. Onge, 9,834; R. J. Wright, 10,052; Accounts under \$7,500 — 386,697.

# Other Payments (\$16,174,262)

Materials, Supplies, etc. (\$15,112,054):

ABT Associates of Canada, 80,000; Philip Anisman, 50,769; Ansco Systems Consultants Inc., 117,314; M.E. Atcheson, 82,216; Babbco Office Services Ltd., 58,360; Bassel, Sullivan and Leake, 105,234; S.M. Beck, 58,950; Bell Canada, 114,525; Benson, Percival, Brown and Walsh, 93,983; Blake, Cassels and Graydon, 106,291; Bowdens Information Services Ltd., 43,379; Borden and Elliot, 142,426; Canadian Media Solutions, 55,779; Compugen Systems, 141,411; Computerland, 77,510; Coopers and Lybrand, 678,350; Crowntek Business Centres, 288,298; DMR Group Inc., 40,510; Dory Electric Ltd., 102,915; John J. Drury, 95,733; Eckler Partner Ltd., 164,498; Econanalysis and Associates, 40,327; Entré Computer Centre, 316,044; Evans Philip, 64,425; Ernst and Young, 309,900; Farr and Associates Reporting Inc., 55,190; Genest, Murray, Desbrisay, O'Donnell, Murray, 41,679; Gowling and Henderson, 77,758; Hale MacEwen and Associates, 41,434; International Business Machines Canada Ltd., 393,136; John Deyell Company, 41,780; Lockwood, Bellmore and Moore, 474,847; The Long Group Of Marketing and Communication Companies Inc., 449,345; Martin Lenardon Scrimshaw, 66,109; McCarthy and McCarthy, 95,877; David A. McIntosh Associates Inc., 47,428; McKeown, Poss, Heather, Halfnight, 54,149; McMillan Binch, 131,525; C.H.H. McNairn, 107,790; William M. Mercer Ltd., 413,448; Ministries: Attorney General, 1,263,721; Citizenship, 47,805; Consumer and Commercial Relations, 200,958; Government Services, 1,617,143; Management Board of Cabinet, 330,327; O'Neill Consulting Services, 109,249; Osler, Hoskin, Harcourt, 289,342; Peat Marwick, 309,249; Polaris Computer Systems Ltd., 97,308; Price Waterhouse, 149,927; Reff Incorporated, 246,694; Savin Canada, 64,850; Smith Lyons Torrance Stevenson and Mayer, 444,754;

#### MINISTRY OF FINANCIAL INSTITUTIONS — Concluded

Sobeco Group Inc., 67,153; Stikeman, Elliot, 50,058; Thorne Ernst and Whitney, 888,192; Tillinghast (Division of Towers Perrin), 93,488; Tory Tory DesLauriers and Binnington, 55,423; Touche Ross, 467,309; Triex Computer Solutions, 61,920; Versatile Computer Products (Division of CRT Computer Systems Inc.,), 53,396; Walker Ellis and Pezzack, 85,536; H.J. Wilton-Siegel, 68,323; Woods Gordon Management Consultants, 42,428; R.J. Wright, 70,821; Xerox Canada Inc., 41,986; Accounts under \$40,000 — 3,205,227.

Less: Recoveries from Other Ministries and Agencies (\$1,231,175): Motor Vehicle Accident Claim Fund, 1,231,175.

Grants, S	Subsidies,	etc. (	\$1,062,208):
-----------	------------	--------	---------------

The Conference Board of Canada, 35,000; Consumer's Association of Canada, 35,000; Ontario Share and Deposit Insurance Corporation, 992,208.

# Statutory (\$25,009,808)

## Parliamentary Assistant's Salary (\$9,808)

## Loans and Investments (\$25,000,000)

#### Loan (\$25,000,000):

## Summary of Expenditure

V	0	t	ρ	d	
м	v	ш	~	u	

Salaries and Wages	21,599,684
Employee Benefits	3,065,650
Travelling Expenses	543,934
Other Payments	16,174,262

 41,383,530

 Statutory
 25,009,808

## MINISTRY OF GOVERNMENT SERVICES

Hon. Chris Ward, Minister Hon. Richard Patten, Minister

#### DETAILS OF EXPENDITURE

#### Voted

#### Salaries and Wages (\$112,858,096)

Temporary Help Services (\$3,715,796):

Ayteess, 52,151; Keith Bagg Temporary Services, 45,331; Driving For You, 66,167; Linda Kaye and Associates Inc., 164,918; Kelly Services Ltd., 118,154; Management Board of Cabinet, 1,584,522; Marberg and Associates Ltd., 46,633; Office Automation Word Processing Personnel and Consultants, 191,566; P.D. Bureau (England), 55,108; Quantum Electronic Data Processing Recruiting, 296,801; Quantum Management Services, 42,738; Temporary Office Service Inc. 191,915; Accounts under \$40,000 — 859,792.

## **Employee Benefits (\$19,695,560)**

Payments for: Canada Pension Plan, 1,589,224; Group Life Insurance, 211,871; Long Term Income Protection, 1,025,393; Ontario Health Insurance Plan, 1,175,813; Employer Health Tax, 638,291; Supplementary Health and Hospital Plan, 904,236; Dental Plan, 661,877; Public Service Pension Fund, 6,548,598; Unfunded Liability — Public Service Superannuation Fund, 681,830; Unemployment Insurance, 2,261,683.

Other Benefits: Maternity Leave Allowances, 195,806; Attendance Gratuities, 356,001; Severance Pay, 1,094,659; Death Benefits, 20,038; Voluntary Exit Options, 1,350,417.

Workers' Compensation Board, 820,850.

Add: Payments to Other Ministries (\$158,973): Accounts under \$40,000 — 158,973.

#### Travelling Expenses (\$2,676,861)

Hon. C. Ward, 2,687; Hon. R. Patten, 1,656; D. P. Caplice, 4,876; G. Barry-Fowler, 9,253; B. Bellinger, 8,292; T. Bilton, 8,786; G. W. Brennan, 8,000; D. J. Brown, 16,019; D. Campbell, 9,310; W. Campbell, 9,751; C. J. Cannon, 11,367; J. A. Chappell, 7,949; W. D. Cormack, 12,964; R. M. Cruikshank, 7,930; R. W. Davis, 10,619; J. C. Disher, 22,167; J. Dwyre, 7,574; M. Dykstra, 10,097; R. Fabbro, 7,667; R. Faulkner, 10,103; A. J. Fingernagel, 8,058; C. A. Gallagher, 8,954; A. Gibson, 11,421; J. Gisborn, 11,142; T. G. Gray, 20,918; D. Hibbert, 7,889; J. P. Iannone, 10,428; D. Kobelka, 12,668; L. Kornas, 11,053; H. Krantz, 13,241; L. Kuismin, 7,887; R. Lafrance, 7,596; G. Laivenieks, 9,776; N. E. Langdon, 11,052; B. Lawrence, 17,751; G. Lohasz, 15,906; L. S. Loop, 11,534; W. MacNeil, 13,483; D. I. Maddocks, 17,097; J. Mair, 7,680; J. Mallar, 9,992; J. Martinek, 11,169; B. K. McGrath, 8,006; K. E. Milsom, 11,041; S. Morris, 9,016; W. F. Nicholson, 12,030; G. M. Root, 9,878; S. Roy, 9,357; J. Samson-Gauthier, 16,100; B. Schaab, 8,136; P. D. Smithson, 8,191; W. Sobiski, 8,942; G. R. Spring, 7,826; C. H. Westerback, 11,505; Accounts under \$7,500 — 2,113,071.

#### Other Payments (\$532,604,165)

Materials, Supplies, etc. (\$642,975,015):

A.A.F. Limited, 144,247; Aalcor Corporation, 353,022; A. and A. Painters, 40,508; Aarmic Investments Ltd., 105,058; Abelson Windows Inc., 42,680; A and B Ford Sales Ltd., 44,933; Abso Blue Prints Ltd., 123,745; Ace Contracting of Sudbury Ltd., 109,310; Acme Building and Construction, 26,753,133; A/C Mechanical Refrigeration, 41,722; Action Air Conditioning, 111,613; Active Building Maintenance, 649,658; Adler Moving Systems, 149,719; A.F.H. Mechanical Services, 82,394; A. J. Electrical Contractors Ltd., 41,012; Aknor Construction Company Ltd., 174,690; Ala-Kantti Woodman Architects, 143,186; Leo Alarie and Sons Ltd., 175,999; Joseph Albanese Ltd., 150,483; Alede Interiors, 49,992; Algoma Central Properties Inc., 235,182; Algoma Telephone Systems, 54,876; Al-Jen Construction Ltd., 1,589,408; Alkol Mechanical and Fabricating, 168,446; Allaire Electrical, 47,552; All Bright Painting, 354,448; Allen and Sheriff Architects Inc., 113,812; All-North Plumbing and Heating, 44,750; Alma Hurst Holdings Ltd., 207,649; The Almcar Group, 43,787; Alon Electric Ltd., 54,374; Alpine Janitorial, 98,247; Altoba Development Ltd., 1,472,935; Altone Investments Limited, 108,802; Richard Altvater and Sons Ltd., 160,219; Alwind Industries Ltd., 71,892; Ambassador Building, 206,402; Amberland Electric Inc., 55,539; Amdahl Ltd., 2,552,680; Amherst Roofing and Sheetmetal, 115,079; AMJ Campbell Van Lines, 128,359; The A M S

Group Sudbury, 44,356; Andotte Investments, Ltd., 1,534,933; Andrews Backhoe Service Inc., 73,063; H.H. Angus and Association, Ltd., 41,667; Annmor Building Maintenance, 440,753; Anrep Associates Ltd., 49,211; Ansco Systems Consultants Inc., 130,666; Anson Limited Partnership, 90,790; Antares Electronics Inc., 158,834; Anthes Universal Limited, 636,297; Antim Mechanical Ltd., 75,360; A-1 General Construction, 90,416; A-1 Hydrant Services Ltd., 45,705; Aon Inc., 359,285; Apex Investigation, 55,182; Apple Computer Inc., 41,926; APV Canada Inc., 58,253; Archon Construction, 70,230; Arenburg Consultants Ltd., 49,036; Argue and Associates, 51,034; W. Argue, J. F. O'Brien, P. J. Wright, 349,520; Argyle Mechanical, 106,530; Arnott Building Systems, 1,362,496; Artell Developments Ltd., 75,895; Artistic Stationery Company Ltd., 53,111; Garth Aselford Ltd., 47,087; Asgo Management Limited, 221,172; Ashburnham Holdings, Ltd., 58,626; Ashton-Tate, 88,712; Astipol Security Services Inc., 1,008,186; Ateliers Roofing, 429,024; Atlantic Packaging Company, 117,920; Atlantis-Bowgada Holdings Ltd., 318,110; Atlas Aluminum Window, 46,107; Atlas Janitorial Services Company, 269,541; Town of Aurora, 45,448; Aurora Hydro Electric, 52,446; Howard Avery, 74,102; Avery Label Systems Inc., 125,783; Avila Investments Ltd., 159,776; Axion Development Corporation, 431,065;

Babbco Office Services Ltd., 108,982; Bach-McDougall Engineers, 2,520,850; Badenhurst Properties Ltd., 86,837; Baka Communications Inc., 123,974; Balaji Apartments Ltd., 132,785; Bancroft Public Utilities Commission, 47,667; Barber-Colman of Canada Ltd., 470,012; Bardis Enterprises Ltd., 94,130; J. D. Barnes Ltd., 72,869; Baron Looseleaf and Office Products, 127,524; City of Barrie Public Utilities Commission, 204,482; Barrie Welding and Machine Ltd., 72,063; Barway General Contracting, 202,252; Tony Battista Paving, 42,636; Bay City Contractors, 146,610; Baycor Development, 112,500; Baycourt Investments, 168,640; Bay Holdings, 45,592; Bay Street Atria Ltd, 3,726,989; Bay Walsh Ltd., 56,698; B and B Projects Ltd., 40,972; Beagle Construction Inc., 65,876; Bearss Grounds Maintenance, 87,660; Beaver Engineering Ltd., 48,684; Beaver Foods Ltd., 104,041; Robert W. Becksted Architect, 44,640; Beinhaker/Irwin Association, 74,118; Belair Restoration Inc., 51,577; G. R. Belanger Enterprises Ltd., 713,052; Jean-Pierre Belanger, 173,542; Bell Canada, 44,633,303; Bell Cellular, 217,377; Belle Bridge Developments Ltd., 133,104; Bell Information Systems, 368,028; Belmont Property Management, 2,908,526; Bentorswell Construction, 995,211; Berken Construction, 65,037; Bertram Brothers Construction Ltd., 396,793; Les Bertram and Sons (1985) Ltd., 43,849; Best Cleaning, 77,573; Best Controls Service Company, 111,713; Better and Brighter Cleaning, 119,210; Ben-ins Construction and Paving, 89,650; B.G. Realty, 69,805; B and H Paper Products Inc., 77,167; Big "H" Construction Inc., 502,640; Black and McDonald Limited, 334,411; Blackshaw and Clarke Mechanical, 71,562; Blastco Corporation, 45,683; Bled Construction Limited, 99,906; Blue File Investments Ltd., 76,433; Bluewater Industrial and Commercial Roofing Ltd., 311,571; B M C Software Inc., 72,846; B-M Utility Contractors. 110,544; BNG Management Ltd., 169,517; Boire and Verch Construction Ltd., 244,120; Bond Towers Management, 258,454; Bono General Construction Ltd., 47,198; Lino Bonucchi and Sylvana, 45,924; Boole and Babbage, 69,432; Boring and Associates Property, 183,106; Borisko Brothers Moving Inc., 55,377; Bothwell-Accurate Company, 108,472; Bowgada Holdings Ltd., 2,083,853; Atlantis Real Estate Corporation, 2,503,324; Boyd Group of Companies, 116,088; Bradsil Ltd., 2,119,491; Bramalea Ltd., 51,338; Brampton Hydro, 324,882; Brant Computer Services Ltd., 81,738; City of Brantford, 139,030; Britnor Construction Ltd., 50,589; Bronnenco Ltd., 260,380; Brown and Collett, Ltd., 217,483; H. Brown Electrical Services, 59,008; George Brown Plumbing and Heating Ltd., 106,515; Brown and Huston Ltd., 42,720; County of Bruce, 615,740; Bruno's Contracting, 101,764; Bryant Engineering Inc., 256,218; Builtron Ltd., 238,792; Mrs. Grant Burkholder, 85,025; Bur-met Contracting Ltd., 57,992; Burns International Security, 207,155; Burtex Industries, 99,185; Business Stationers, 540,519; Business Worldcomputer Centre, 116,651; R. Byford Construction, 58,738; Bywayer Cumming and Associates Inc., 119,500;

Cadillac Fairview Corporation Ltd., 10,481,150; John and Lenora Calhoun, 1,601,356; Camanor Holdings Ltd., 316,450; City of Cambridge, 83,591; Camco Redboine (1979) Ltd., 64,881; Campbell/Abbott District Services, 41,856; Wayne Campbell, 55,810; Campeau Corporation, 613,556; Campsall Electric Company, Ltd., 48,724; Camrost Property Management, 48,300; Camston Life Insurance, 10,613,528; Canada's Capital Building, 51,917; Cancam Co-ownership, 171,443; Canderel Ltd., 63,237; Candle Corporation, 137,317; Canfab Containers, 115,909; Canada Health Monitor, 40,000; Canpark Services Limited, 213,118; Canada Post Corporation, 14,010,890; Canada Square Management Ltd., 2,344,209; Canadian Corps of Commissionaires, 513,121; Canadian Exhaust Maintenance, 91,422; Canadian Floor Coverings Ltd., 49,721; Canadian General Electric Company, 578,486; Canadian Health Monitor, 40,000; Canadian Industrial, 56,591; Canadian Janitor Service, 44,084; Canadian Media Solutions Ltd., 172,027; Canadian National Railways, 426,258; Canadian Pacific Express and Transport Ltd., 224,761; Canadian Pacific Ltd., 570,995; Canadian Pacific Telecommunications, 5,801,817; Canadian Premier Property Investments, 682,317; Canadian Protection Services, 351,300; Canadian Tech Air Systems, 505,945; Canadian Technical Tape Ltd., 50,573; Cantel Inc., 158,995; Capital Court Development Inc., 67,101; Carlton Tower Ltd.,

121,728; Car Park Management Services, 192,295; Carrier Canada Limited, 1,213,484; Cartareal Corporation N V, 965,580; Glenn Carter and Son Electrical Ltd., 252,204; Castlerigg Investment Ltd., 110.278; Catherine Holdings Ltd., 119.385; C and C Plumbing and Excavating, 93.148; Cencourse Project Inc., 142,358; Central Hospital Foundation, 61,642; Century 21 Realties Inc., 52,003; C E R Home Renovators, 73,128; T. Glen Chambers In Trust, 85,775; A. and C. Chan and V. and T. Hui, 335,781; Chas. Contracting, 77,848; Chatham Hydro, 67,875; Shiu Kee Cheng, 47,450; Cherrigold Ltd., 336,595; Chidkadee Investments, Ltd., 103,789; P. Chumak, W. G. Danyhiwo, 191,124; CIBC Leasing Limited, 106,079; Antonia Ciccone Enterprises, 70,011; Cil House Inc., 232,025; C-I-L Inc., 392,479; Cimech General Contractors, 147,441; Cinema Stage Installations, 45,609; Cipolla's Services Ltd., 118,488; Cities Heating Company Ltd., 179,539; Citipark, 287,410; City Centre Management Inc., 202,543; City Centre Complex (Welland), 44,541; City Centre Development Corporation, 91,050; City Cleaning Service, 617,255; C. and J. Maintenance, 50,118; Claridge Executive Centre, 60,839; Howard S. Clark General Construction, 175,738; John Clark Building, 1,193,121; Clark-West Drive Business, 46,340; Claude Masonry and Renovation, 48,372; Clayborn Contracting Group Inc., 267,126; Cliffside Utility Contractors, 72,040; Cloke Construction Ltd., 181,590; R.G.T. Clouthier Construction Ltd., 46,164; Clow-Darling Ltd., 48,926; A. W. Cluff and P. J. Cluff, 44,000; Cobblecrete Construction, 41,687; Town of Cobourg, 103,797; Cochrane Temiskaming Resource, 56,779; Cochren Brothers Ltd., 600,703; Code Properties Ltd., 172,166; Cole Sherman and Associates, 59,952; The College of Physicians and Surgeons, 596,132; College Park, 11,711,429; Colonnade Development, 202,798; Command Records Services Ltd., 145,410; Commercial Property and Investments Ltd., 278,871; Compu-Redi, 1,217,967; Computer Associates Canada Ltd., 83,394; Computerland Support Centre, 86,448; Computer Corporation, 53,314; Conco Construction Ltd., 56,560; Concorde Maintenance Ltd., 1,071,685; Conestoga Roofing and Sheet Metal, 79,943; Consider Us Personnel Inc., 79,817; Consolidated Canadian, 120,643; The Consortium Group Ltd., 438,592; Consumers Gas, 2,627,712; Allan and Marion Cook, 63,597; Cooksville Interiors, 1,097,692; Co-operators General Insurance, 246,116; Coopers and Lybrand, 225,385; Copeland's Cleaning Service, 54,257; Copy Pro, 47,176; Cornerstone Construction, 104,904; The Cornwall Colombus Club, 40,091; City of Cornwall, 56,524; Cornwall Professional Centre, 76,927; Corporation Developments Inc., 48,865; Corporate Consultants, 79,080; Corporate Events Management Inc., 117,400; Corporate National, 507,675; Corporate Properties Ltd., 224,721; Corporate Response, 52,807; Corporation Square Management, 115,167; Cougar Electric Ltd., 410,184; Counsel Management Inc., 687,212; The Court House Block Inc., 343,254; Critchley Delean Trussler and Evans, 83,375; Crown Life Insurance Company, 832,125; Crown Security Services, 108,836; Crowntek Business Centres Inc., 1,616,555; Croydon Furniture Systems Inc., 98,476; CTG Inc., 50,843; F.L. Cullen Plumbing, 81,439; Culligan Water Conditioning, 75,439; Culliton Brothers Ltd., 69,252; Cutler and Associates, 81,788; Cutting Ltd., 101,109; Cyanne Contracting Inc., 88,599;

Dacon Corporation Ltd., 68,981; Daily Commercial News, Ltd., 95,389; Dalacoustic Contractors, Ltd., 42,498; Dale and Company Ltd., 419,492; Dalex Company Ltd., 47,930; Dancor Design Contractors, 185,029; Danhart Mechanical Contractors Inc., 560,186; Dareff Developments, Ltd., 926,529; Darling Court Development Inc., 312,639; Datafile Wrightline, 67,033; Data Integrity Inc., 140,355; Datapoint Canada Inc., 40,641; Datasphere, Ltd., 72,087; G. Davidson Plumbing and Heating, 49,325; John G. Davies, 51,219; Owen R. Davis and Company Ltd. and Danske Industries Ltd., 108,447; Simon Davis Architect Ltd., 274,764; Davlaur Holdings Ltd., 242,248; DCR Realty Investments Ltd., 83,673; D and D Buildings Ltd., 77,000; De-Ba Investments Ltd., 42,181; De Ba Kanada Ltd., 43,174; Decima Research Limited, 82,500; Deeb-Wallans Corporation, 56,018; Dekay Construction 1987 Ltd., 99,176; Delgordon Construction and Materials, 331,425; Dellaire's General Contracting, 69,616; Del Office Products, 708,713; Deloitte and Touche, 44,391; Delta Trust Ltd., 130,932; Deluxe Moving and Storage, 55,669; Delvan Construction Ltd., 153,679; Den-Ko Painting, 824,768; Denvin Contracting Company, 101,862; Des-Build Development Ltd., 162,755; Designer's Edge, 116,773; Devere Holdings Ltd., 337,044; Devgroup Electrical, 47,641; Ernest J. Devine, 53,925; Devlan Construction Ltd., 404,288; Devlin Property Management Ltd., 144,770; Dewit and Castellan Architects, 59,709; John Deyell, Ltd., 94,240; D and G General Contractors, 74,779; Joe Dicarmine, 109,604; Digital Equipment of Canada, 775,894; Dirt Busters Carpet Cleaning, 71,815; Dixon Van Lines, 43,800; D M and M Realty Ltd., and 3M Construction, 66,866; DMR Group Inc., 56,234; DND Enterprises, 110,025; John B. Dodd Ltd., 117,951; Dodge Developments Ltd., 64,712; John E. Dodge Holdings Ltd., 126,436; Dominion Soil Investigation, 71,799; Dominion Trustco Corporation, 51,435; Donway Holdings Ltd., in Trust, 230,021; H. R. Doornekamp Construction Ltd., 339,369; Dorline Construction Ltd., 40,442; Double "MM", 246,764; Douro Roofing and Sheet Metal, 421,188; Dover Corporation (Canada), Ltd., 558,053; Dover Mechanical, 97,141; Downtown Plumbing and Heating, 57,593; D R D Service Company, 101,274; D. R. G. Casson, 76,694; Drake Office Overload, 69,075; Drivers Jonas 415 Yonge St., 267,759; Town of Dryden, 110,147; Victor Dubois, 46,036; Dufferin Construction Company, 528,803; County of Dufferin, 1,300,124; Muffay Duff Enterprises, Ltd., 50,137; The Dundas/Edward Centre Inc., 3,065,724; Dundee Restorations, 620,175; Duplex Electrical Ltd., 55,295; Durell Control Systems Inc., 54,291; Municipality of Durham, 773,317; Duro-test Electric, Ltd.,

42,766; Dursco Inc., 109,274; Dyna-Build Construction Inc., 53,920; Dynamic Data Ltd. Computer Systems, 261,850;

East Hill Construction, 57,062; East York Hydro, 484,457; The Eaton Company Ltd., 47,066; Edelbrock Brothers Ltd., 46,888; Edifax Development Company Ltd., 380,153; Edwards General Signal, 437,835; Edwards Ford Sales (Kingston), 91,317; Ed-Way Contractors, Ltd., 232,159; The Effort Trust Company, 96,216; 890 Yonge Street Ltd., 93,039; 837690 Ontario Ltd., 108,110; 820689 Ontario Inc., 100,249; Eldomar Investments, Ltd., 556,898; Electrical Maintenance, 56,263; County of Elgin, 138,246; R.M. Elliott Construction Ltd., 564,840; Ellis-Don Ltd., 7,718,677; Elstrong Management Ltd., 387,500; E M Electrical Services Ltd., 527,236; Empire Paving Ltd., 441,274; EMS Engraving Metal and Sign. 216.058: Energy Kingston Insulation Ltd., 51,103; Ensign Security Services Ltd., 59,474; Enterprise Property Group, 1,488,019; Entire Reproductions, 117,613; Entre Computer Centre, 281,719; John Entwistle Construction, 555,629; Environics Research Group Ltd., 166,145; Equicon Engineering Ltd., 57,550; Equity Management, 164,777; Arthur Erickson Reginald, 755,886; Erika Cleaning Service Company Ltd., 107,725; Erno Manufacturing Company Ltd., 61,340; Ernst and Young, 152,910; Erskine Building Corporation, 201,024; Esandar Industries, 68,304; Essette Pendaflex Canada, 382,502; Esso Petroleum Canada, 147,352; Borough of Etobicoke, 293,179; Etohill Investments Ltd., 150,230; Everest Computer System Inc. 184,908; Evron Computer Systems Corporation, 61,222; Executive Air Conditioning Inc., 128,960; Executive Court Building, 45,726; Exeter Masonic Hall, 42,458; Exeter Roofing and Sheet Metal, 151,941;

Facilities Planning Associates, 98,375; Fairlie Investments Corporation, 65,800; Falom Incorporated, 113,361; Family and Children's Services, 61,957; Fan Dynamics Ltd., 73,462; Federated Construction Ltd., 49,920; FEL Consultants Ltd., 106,036; Ferdom Construction, 106,202; Ethel Ferguson, 60,303; Nick Ferrante Modern, 44,660; Field Aviation East Ltd., 134,317; Elvi Fielding, 48,851; Lewis E. Field., 74,233; Holding Inc., 42.912; Filbro Landscape Construction, 53,322; Fin-Par Enterprises Inc., 482,036; Finspan Construction Ltd., 3,296,057; First Base Computer, 153,041; First Choice Building Maintenance, 49,150; First City Trust, 79,511; First Phase Civic Square Ltd., 87,303; Fisher and Glaister Architects. 126,355: 585199 Ontario Limited, 68,214; 5 Fairview Mall Drive Ltd., 113,216; 545 Ouellette Avenue Inc., 76,446; 542986 Ontario Ltd., 148,920; 592423 Ontario Inc., 234,864; 567302 Ontario Ltd., 311,862; 521971 Ontario Ltd., 518,922; 50 Carleton and Associates, 285,464; 509186 Ontario Ltd., 71,017; Fleming and Smith Ltd. In Trust, 238,721; Flynn McNeil Raheb and Associates Ltd., 80,295; The Fort Frances and District Association, 49,938; Town of Fort Frances Public Utilities Commission, 43,849; Forum Construction Services, 189,771; Mr. Clayton E. Foster, 274,000; Four Seasons Landscaping, 42,611; 477772 Ontario Ltd. and Claude, 50,478; 470 Hensall Circle Inc., 148,380; Fourth Phase Civic Square Ltd., 147,934; 400 University Prospect Company, 6,053,062; E. S. Fox Ltd., 47,616; Michael Frances Painting, 78,596; C. A. Fraser Ltd., 47,865; R. A Free and Associates Inc., 138,684; Frid Construction Company Ltd., 103,666; Frisco Bay Industries Canada, 186,069; County of Frontenac, 253,935; Frost Products Ltd., 172,129; Carmen Fruci Equipment Leasing, 48,362; Furfari Paving Company Ltd., 59,050; Future-Tec Electrical Contractors Inc., 54,514;

P. Gabriele and Sons Ltd., 55,695; Gagro Construction, 43,331; Gallagher's Data Supplies, 92,397; Nicolo Gallo, 42,800; Greer Galloway and Associates, 101,666; GAL Power Systems Inc., 60,061; Erik Ganos and Nick Kladis, 79,061; Garaventa (Canada) Ltd., 65,555; Garden City Properties, 46,442; Garritano Brothers Ltd., 89,850; Dante Gasparotto, 111,434; Gateway Building Supply Ltd., 370,309; Dave Gatherum Stationers Ltd., 127,886; GC Data Inc., 70,072; General Leaseholds Ltd., 2,092,493; General National Professional, 121,641; Georgian Heavy Equipment, 57,850; G.H. Communications Ontario Ltd., 135,369; Giffels Associates Ltd., 79,509; F. Girard General Construction, 60,761; Glass Brothers Ltd., 87,044; Glazier Electric, 41,430; Glebe Electric, 90,693; Glenview Corporation, 78,116; Global Upholstery Company Ltd., 296,014; Globe Graphic Communications, 44,740; Globe Realty Management Ltd., 78,337; Gloucester Hydro, 111,597; Township of Gloucester, 52,718; Goetz Properties (Guelph) Ltd., 54,759; Gogama Local Services, 100,300; Golden Gate Holdings, 269,400; Golfside Construction, 324,130; Goodman and Carr, 61,249; Gregg Gordon, 46,223; Gore Landscaping Enterprises, 92,536; Gowan Plumbing and Heating, 54,790; Grand River Conservation, 48,065; Grand and Toy Ltd., 88,169; Grant Development Corporation, 133,703; D. Grant and Sons Ltd., 79,112; Graper Holdings Ltd., 41,203; Graphic Controls Canada Ltd., 72,658; Great Equity Corporation Ltd., 1,699,761; Great Lakes Fire Protection, 46,489; Green Forest Investments Ltd., 74,632; Greer Galloway Architects, 167,344; County of Grey, 198,062; Grey Friars Development Ltd., 3,009,793; Grey Friars Property Management Inc., 231,478; H. Griffiths Company Ltd., 568,999; Group Four, 62,353; G and R Renovation, 127,779; Guardian Protection Services, 61,294; Gugula Smedley Mezzomo, 1,022,759; Guillevin International Inc., 64,149;

Hamilton Computer Sales and Rentals, 70,567; City of Hamilton, 397,061; Hamilton Glen Homes (1971) Ltd., 74,697; Hamilton Hydro Electric System, 105,829; Municipality of Hamilton Wentworth, 1,724,516; Hammerson Mississauga Inc., 610,696; Thomas N. Hammond and Associates, 257,416; Hanard Investments Ltd., 751,741; Hantec Controls, 53,991; Harbridge and Cross Ltd., 536,044; Harbs Investment Company, 103,620; Harjo Management Services, 84,099; G. W. Harkness Contracting Ltd., 846,489; The Harlow Service, 146,263; Harnox Holdings Ltd., 233,596; Harris Systems Ltd., 41,436; Harvest Builders, 51,831; County of Hastings, 207,811; Hay Management Consultants Ltd., 67,500; Hearn Plumbing and Heating, 75,251; Heco Ltd., 58,214; Hector Holdings Inc., 40,090; Hembruff and Dambrowitz Ltd., 993.176; Hermiston Properties Ltd., 277,870; Hewlett Packard (Canada) Ltd., 355,243; Arthur Hibberd Cut Stone, 58,148; Highview Motors (1965) Ltd., 43,118; E.P. Hillard Consultants, 163,675; Hilre Investments Ltd., 45,747; Hilroy Ltd., 112,465; Benjamin A. Himmel and Charles Ltd., 121,306; H. I. R. A. Ltd., 652,325; Hitachi Data Systems, 220,022; H N Construction Ltd., 5,838,258; Holdaway Roofing Company Ltd., 61,550; G. M. and H. O. Holmes, 43,044; Honeywell Ltd., 1,481,849; H. and R. Developments, 2,803,148; H. and S. Services, 41,206; County of Huron, 247,669; Hutchinson Smiley Ltd., 121,769; Etobicoke Hydro, 1,101,266; North Bay Hydro, 253,656; St. Catherines Hydro, 102,648; Kitchener-Wilmot Hydro, 76,907; Hyndman Contracting, 63,412;

- IBI Group, 595,700; I C G Utilities (Ontario) Ltd., 1,274,078; I.D. Development, 67,998; I and I Construction Services, 393,577; Imbank Realty Company Ltd., 1,062,930; Imperial Oil Ltd., 233,400; Industrial Disposal Toronto C., 61,720; Industrial Electrical Contractors Ltd., 350,085; Industries Machine Inc., 161,482; Inentech Associates, 338,916; Innova Envelope, 439,525; Integral Systems Inc., 2,598,503; Integrated Protection Inc., 212,626; Internation Business Forms, 639,556; International Business Machines Ltd., 7,127,071; Intercede Facility Management, 42,365; Inter-City Papers, Ltd., 6,308,960; Interior Office Installations, 61,434; International Media Analysis, 319,950; I.P.C.F. Properties Inc., 190,800;
- Jacobs Greenhouse Manufacturing Ltd., 88,307; J. A. Electric, 161,325; James Bay Frontier Sheet Metal, 115,039; Jaypark Properties Inc., 71,520; J.A. Sales Ltd., 120,512; J D S Investments Ltd., 1,070,166; JDS (Sudbury) Ltd. and Canapen (Sudbury) Ltd., 161,155; J and D Systems Inc., 73,521; The J.E.B. Company, 240,360; Jemcad Ltd., 101,124; Kenneth E. Jenkins, 53,141; Jensen Buildings Ltd., 205,055; Jesco Inc., 981,092; Jesuit Fathers of Upper Canada, 263,898; J.G. Cleaning Ltd., 57,159; J. G. Landscaping and Snow Removal, 64,422; J.G. Transportation, 374,606; J and J Contracting Ltd., 73,386; J.J.K. and S.G.O. Ltd. Actuaries, 54,598; JLR Construction Enterprises, 315,311; J N M Maintenance Ltd., 56,091; Johanson Graphics Ltd., 105,946; Johnson Controls, Ltd., 2,378,129; Johnson and Higgins Willis, 141,423; Roy Edward Johnson, 115,480; Johnson's Painting, 41,445; Paul Robert Jones, 41,723; Tom Jones Construction Inc., 6,487,695; Tom Jones and Sons Ltd., 334,046; Jordan Construction Management, 1,743,490; Joyce Furniture Inc., 333,218; J.S.M. Corporation (Ontario), 538,910;
- Kap's Acoustical Services Ltd., 42,921; Kara Consultants Inc., 350,566; Karena Contracting Company, 50,947; Katchin Property Ltd., 127,066; Kawartha Construction Company Ltd., 73,444; Kayenell Enterprises Inc., 70,827; Keefe Brothers Carpet Ltd., 160,649; Keen Lawn Maintenance, 54,333; Keith's Plumbing and Heating Inc., 60,262; Kellough Pestl Associates Inc., 42,269; Brendan Kelly Construction Inc., 46,070; Kemp Bay Development Ltd., 98,939; Kemp Holdings Ltd., 84,105; James Kemp Construction Ltd., 3,360,667; Kemptville Hydro, 167,871; George A. Kennedy and Son, 59,962; Town of Kenora, 239,782; County of Kent, 198,982; Kerena Contracting Company, 48,960; Kerr-Progress Printing, Ltd., 96,033; Kerry Contractors, 99,617; Key-Tech Data Services Ltd., 156,349; Kilmarnock Enterprise, 46,441; City of Kingston, 97,729; Township of Kingston, 134,400; City of Kitchener, 79,219; K. and K. Janitorial Services, 40,000; Klimack Construction, 120,127; Knights of Columbus 1916, 43,390; Konvey Development Corporation, 207,589; Kool-Temp Air Conditioning, 90,391; Hyman and Rose Kopytowski, 41,144; Kraft Construction Company (1978), 2,545,534; Walter E. Kralik and Edward Holek, 68,316; Krugarand Corporation, 216,633; K and Son Maintenance Company Inc., 56,478; Kubassek Plumbing Ltd., 169,033; Walter Kuch and John K., 365,018; Kudlak-Baird, Ltd., 1,077,771; KWS Energy Services, 376,055;
- Lacelle Renovation Center, 53,817; La Danna Insulation, 59,589; Laing Property Corporation, 113,745; Lakehead Roofing and Sheet Metal, 230,940; Lake Vernon Realty Ltd., 65,588; Lalonde Real Estate Ltd., 82,589; Lancaster Business Park, 41,752; Lancaster Business Forms Canada, 129,321; Landis and Gyr Powers Ltd., 260,853; Sun Life Assurance Company of Canada, 156,205; Ben Langlois and Sons Ltd., 75,920; J P Lariviere Construction Ltd., 298,563; Lavis Agriculture, 68,025; Law Society of Upper Canada, 91,469; Leasametric Inc., 68,222; Louis Leblanc Excavating Ltd., 80,408; Counties of Leeds and Grenville, 204,041; Lee Mar Developments Ltd., 95,092; Lehndorff Property Management Ltd., 1,997,746; Lemmerz Magna Industries, 91,614; Counties of Lennox and Addington, 157,529; Lenvick Investments Ltd., 73,343; Leslie and Palmer Company Ltd., 256,352; Lessor Ltd., 60,000; The Lettershop Company Inc., 40,635; Lewis Contracting, 55,390; Lew's Generator Services, 59,982; Debbie Liappas, 136,221; Lidda Yonge

Holdings Ltd., 873,759; Lighting Service and Maintenance, 126,614; W.K. Lim Architect Inc., 60,539; Lindsay Hydro, 58,398; Lindstrom and Nilson, Ltd., 183,303; Lingua Inc., 142,510; Linmac Inc., 97,466; Linmar Investments Corporation Ltd., 270,021; Liquor Control Board of Ontario, 75,295; Lites Design Inc., 100,551; L.M.D. Contracting, 122,136; Evans Phillip in Trust, 130,078; L.N.P. Construction, 43,780; Lombardo Janitorial, 129,551; London Life Insurance Company, 84,247; London Public Utilities Commission, 494,410; Lorne Investments, 80,892; Lorne Properties, 223,976; F. Losani Developments Ltd., 747,391; Lucliff Company, 2,568,228; Lundy Fence Division, 94,583; Lyndon Security Guard Service, 85,567;

Macanric Ltd., 89,454; Gordon A. Macearchern, 124,702; MacKinnon Courier Service, 106,670; CEC Mac's Electric, 44,568; MacKlaim Housing, 40,313; MacLarentech Inc., 108,437; Macton Electrical Construction, 611,842; Madison Development Inc., 395,418; Magnolia Builders Ltd., 362,056; Mailcrafters Canada Inc., 113,105; M A Independent Building, 186,828; Majestic Janitorial Services, 86,987; Edward Makaukas Architect, 57,362; Barbara Malcolmson, 195,842; Mallette-Goring and Associates Ltd., 75,560; Malvern Consultants, 293,729; Manager Software Products Ltd., 46,317; Mancar Builders Inc., 61,411; Manninger Management Inc., 138,738; Manpower Temporary Services, 76,457; The Manufacturers Life Insurance Company, 213,246; Maple Engineering, 334,153; Maplegrove Building, 200,638; Marathon Realty Company Ltd., 2,369,414; Markborough Properties, Ltd., 84,811; Markham General Maintenance, 1,532,712; Corporation of the Town of Markham, 444,883; Marksall Signs Ltd., 47,208; Jim Marmino, 44,005; Maron Land Development Inc., 497,016; Marowen Realty Ltd, 128,277; Marshall, Macklin, Monaghan Ltd., 154,239; C L Martin and Company Ltd, 111,300; Reg Martin and Sar-gin Developments Ltd., 127,701; V.K. Mason Construction Ltd., 285,501; Massicotte Brothers Construction Ltd., 67,436; Matthews Contracting Inc., 11,572,884; Maxon Computer Systems Inc., 143,361; Robert McAlpine "In Trust", 436,503; McArthur and Reilly Ltd, 41,975; Helen McCormack, 120,000; J.H. McCormick Ltd., 85,389; McCrory-Printz Construction, 485,106; Earl C. McDermid Ltd., 43,848; M. and C. Developments, 104.647; H.J. McFarland Construction Company, 49.862; Andrew McKenzie Contracting, 48.643; J.E. McKinney and J.R. Walmsley, 41,625; Media Buying Services Ltd., 301,736; Mediplex Corporation, 73,738; Meeting Expectations Inc., 136,030; Memorex Telex, 279,110; William M. Mercer, 161,130; Eugene Marikallio, 149,641; Merit Holdings Corporation, 164,680; Merit Property Management Ltd., 137,855; Merrill Plumbing and Heating, 128,009; Metcalfe Realty Company Ltd., 331,633; Meti Telecommunication, 273,571; Metro Gold Structures Ltd., 3,162,746; Metropolitan Maintenance, 227,674; Metro Steel Company Ltd., 41,556; The Metropolitan Toronto, 11,529,007; Metzey and Company Ltd., 82,370; M-G Construction (Fergus) Ltd., 235,438; Micro Age Computer Stores, 65,867; County of Middlesex, 91,345; Mikadon Computer Engineering, 42,261; Milne and Nicholls Ltd., 2,386,702; Milton Hydro, 84,678; Minaki and Vermillion, 102,638; Minnesota Mining and Manufacturing, 830,207; Leo and Lucille Miron, 45,393; Mission Press, 135,974; City of Mississauga, 541,323; Mississippi General Company, 212,656; Mitamar Financial Ltd., 61,056; Mitel Corporation, 123,319; M.J. Contracting, 43,515; M and M Building Restorations, 66,690; M.M. Cleaning, 42,745; M.N.T. Builders Ltd., 1,107,399; Modern Building Cleaning Inc., 238,503; Modular Telephone Interface, 53,909; Moffatt and White Construction, 63,458; Monarch Investments Ltd., 389,753; Monopoly Properties, 67,295; Monroe Systems for Business, 65,022; Montgomery Kone Elevator Company, 747,317; Bank of Montreal Leasing, 499,217; Moore Corporation Ltd., 51,825; Moore Data Management Services, 60,109; Mike Moore and Sons Construction Ltd., 256,821; Moore's Cleaning Service Ltd., 122,332; Mopal Construction Ltd., 60,618; Morino Associates Inc., 72,964; Moriyama and Teshima Architects, 122,996; R.E. Morrow Electric Inc., 184,060; Mortlock Construction, 1,108,063; William J. Morton, 46,386; Motorola Information Systems, 65,242; Motorola Ltd., 69,803; Mount-Batten Properties Ltd., 209,392; MSA Canada, 636,812; MSO Construction Ltd., 86,990; M.T.I., 753,436; Multicolor Printing Ltd., 56,974; Multisource Systems, 244,148; J. Leo Murray Investments Ltd., 71,465; Murray's Janitorial, 48,000; Mutual Life of Canada, 406,952; Mutual of Omaha Insurance Company, 43,197;

Nadine International Inc., 131,300; City of Nanticoke, 216,243; Nash and Nash, 59,330; N.A.S. Canada Inc., 5,090,559; National Bank Leasing Inc., 1,642,344; National Cash Register Company, 62,324; National Luggage Inc., 154,580; National Mobile Radio, 40,810; National Paper Goods Ltd., 56,781; Natural Resource Gas Ltd., 349,251; NCR Canada Ltd., 67,058; Nedco, Ontario Division of Westburne Industrial Enterprises, 129,324; Nedra Investments, 62,072; K.C. Nelson Holdings Ltd., 86,292; Neocrete Construction Ltd., 211,837; Nepean Protective Service, 53,904; Newcarl Company Ltd., 2,070,156; Town of Newcastle, 70,588; New Dimension Contracting, 105,649; Newman Brothers Ltd., 93,901; Stan Newmarch Mechanical Ltd., 90,972; Newmarket Hydro, 141,842; City of Niagara Falls, 87,294; R.J. Nicol Construction (1975), 1,215,164; 1988 Canadian Risk Management, 98,146; 90 Eglinton Ltd., 674,347; Noble Scott Company Ltd., 1,649,640; Norpro Company, 90,806; North Bay Plaza Ltd., 274,088; North Construction, 142,354; Northern and Central Gas Corporation, 139,578; Northern Communication, 81,707; Northern Elevator Service Ltd., 116,034; Northern Maintenance, 53,471; Northern Telephone Ltd., 85,148;

Northland Construction, 61,418; North Pro Mechanical, 87,492; Northshore Contracting, 261,134; County of Northumberland, 157,716; United Counties of Northumberland/Durham, 41,100; Northwest Petroleum Equipment, 150,433; City of North York, 310,397; North York Hydro, 2,074,320; North York Maintenance, Ltd., 176,405; Northwest HVAC, 47,979; Norwon Electric Sault Company Ltd., 78,679; Bank of Nova Scotia, 50,995; N.P.S. Contractors, 130,049; NU Style Construction Company, 2,345,213; Nutemp Mechanical Systems Ltd., 72,485; Nu-Wood Construction, 121,756; NWD Diesel Power Ltd., 47,050;

Oakport Developments Ltd., 209,146; Town of Oakville, 131,131; OBUS Forme Ltd., 61,979; Office Equipment Company of Canada, 176,894; Offsite Records Systems Inc., 336,035; Ogilvie and Hogg Architects, 197,266; Ogma Consulting Group, 174,207; Old Colony Properties Inc., 496,535; Olympia and York Developments, 3,579,445; 153599 Canada Inc., 140,864; Tillyard and Partners Inc., 513,946; 111 Avenue Road Partners Ltd., 132,312; 116 Spring Street Management, 52,042; 132 Second Street East Ltd., 81,803; The 101 Mall, Ltd., 203,136; Ongold Ltd., 3,274,064; Ontario Data Services Ltd., 215,660; Ontario Development, 664,141; Ontario Duct Cleaning Ltd., 97,200; Ontario Electrical, 145,618; Ontario Hospital Association, 175,020; Ontario Hydro, 7,890,159; Ordex Developments Ltd., 848,548; Ortech International, 46,398; Osburn Cotnam Associates, 429,592; City of Oshawa, 595,593; Oshawa Public Utilities Commission, 400,640; Otis Canada Inc., 189,300; Ottavia Properties Ltd., 162,997; City of Ottawa, 64,250; Municipality of Ottawa-Carleton, 126,561; Ottawa Hydro, 409,702; Owen Sound Professional Centre, 69,948; County of Oxford, 317,457;

Pacific Building Maintenance, 537,577; Pacific Security Guard, 612,251; Packaged Maintenance Ltd., 111,850; Palaco Inc., 50,938; Pansophic Systems of Canada, 47,224; Panther Security, 92,737; Paragon Engineering Ltd., 294,196; Paragon Homes Ltd., 42,416; Paramet Corporation Ltd., 1,172,890; Paramount Property Management, 47,097; C.C. Parker Consultants Ltd., 145,508; Parking Authority of City of Hamilton, 227,400; Parry Sound Public Utilities Commission, 50,329; Partak Ltd., 174,100; F.R. Paterson Ltd., 75,165; Peat Marwick Stevenson and Kellog, 105,483; Peel Engine Service Company Ltd., 169,361; Municipality of Peel, 41,446 Peerless Enterprises, 43,531; Pembroke Hydro, 67,044; Penguin Building Maintenance, 50,978; Penn Elevator, 42,651; Pentel Stationery of Canada Ltd., 152,822; Pentex Pen Company, 58,697; Penton Construction Ltd., 10,116,938; Percon Excavating Inc., 61,926; Perez Bramalea Ltd., 82,892; Perkins Realty Ltd., 87,420; County of Perth, 227,159; The Treasurer of Peterborough, 53,774; County of Peterborough, 197,624; Peterborough Paper Converters, 72,526; Peterson Electric Company Ltd., 238,912; Peter the Plumber, 127,560; Petomaccallum Ltd., 43,037; Petro-Canada Inc., 182,911; Petrosar Ltd., 66,029; Pfaff Electric Ltd., 155,835; P.H.A. Industries Ltd., 53,787; Phasor Electric, 42,257; PHH Homequity Inc., 4,391,208; Philwal Mechanical, 103,994; Drivers Jonas (Canada) Ltd., 362,662; Moise and Mary Piche, 92,670; Town of Pickering, 941,199; Picton Public Utilities Commission, 182,739; Pinchin and Associates Ltd., 95,385; Zainab Pirbhai Phyllis Marks, 40,886; Pitney Bowes, 158,945; P.J. Electric, 408,177; Pkaff Electric, 118,530; Plaingrove Construction Ltd., 75,527; Plan Electric Company, 145,606; Playfair Developments Ltd., 124,328; Polar Select Holdings Ltd., 65,010; Pollard Industrial Roofing Ltd., 117,180; Polysar Ltd., 46,134; Barbara A. Pope, 44,498; Popo's Cleaning Services, 76,950; Porcupine Janitorial, 58,498; Potvin-Scott Contractors Ltd., 123,309; Pre-Eng Contracting Ltd., 225,084; Counties of Prescott and Russell, 196,592; Princeton Ross Intern Corporation, 63,600; Prior and Prior Associates Ltd., 54,608; Proctor Redfern Group Ltd., 1,797,345; Production Coolant and Cleaning, 50,386; Professional Computer, 72,946; Provincial Industrial Roofing, 61,138; Provincial Paper and Packaging, 71,207; P.S. Painting, 43,795; City of Kingston, Public Utilities Commission, 890,640; Sault Ste. Marie, Public Utilities Commission, 64,379; City of Scarborough, Public Utilities Commission, 102,910; Purolator Courier Ltd., 320,802; Purvis Chalmers, Ltd., 68,128;

Quality Construction, 96,965; Quality Homes, 77,045; Quanza Roofing Ltd., 49,846; Quiller and Blake Advertising, 53,811; Quincon Ltd., 172,907; Quo Vadis International, 102,794;

Ramar Contractors, 278,144; Range Plastics Ltd., 216,712; Rapid-Grafic, 53,117; R.B.M. Janitorial Service, 64,425; Royal Canadian Legion, 63,839; Receiver General for Canada, 99,031; Reed Stenhouse Ltd., 189,190; Reff Inc., 2,343,050; Regional Envelope Ltd., 83,899; Reichhold Ltd., 101,843; Reich and Petch Architects Inc., 114,963; Reid and Deleye Contractors Ltd., 342,741; Reisgeorge Management Limited, 66,547; Reliable Window Cleaners Company, 114,304; Reli Construction Ltd., 41,973; Rer Construction Ltd., 1,959,504; Rexco Ltd., 278,712; Rex Renovation Construction, 55,020; J.F. Reynen Construction, 79,831; Rhodos General Contractors Ltd., 40,820; David K. Richardson Construction Ltd., 180,679; Richard Wilcox, 43,651; Richgreen Realty Corporation, 72,345; Richlore Construction Ltd., 2,512,367; Richmond Court Inc., 240,817; O. Richter, W. Richter, 108,084; Rideau Centre, 108,350; Ridgetown Public Utilities Commission, 178,035; Right Associates, 57,500; River Realty Development, 96,093; Riverside Acres Ltd., 197,080; R and K Investments Ltd., 415,809; R M S Leaseholds Ltd., 360,000; Rob-

Geof Properties Ltd., 356,605; Ron Robin and Son Ltd., 148,699; Aline Robinson, 60,413; Robinson Contractors, 74,409; Rockwell Building Services, 50,183; Rolando Rofani and Assunta, 49,000; Rogowsky's Cleaning, 83,813; Roman Roofing Company, 79,118; Ronalbin Inc., 200,529; Rondar Inc., 112,383; Ross-Clair Ltd., 2,541,861; Roy Cleaner Company, 40,116; Roxton Contracting Company, 64,961; Royal Lepage Real Estate Service, 1,093,584; Royal Trust Corporation of Canada, 622,726; Rozcom Investments Ltd., 54,094; Rumsey Construction (Orillia), 378,087; Messrs. Rysavy and Rysavy, 42,341;

Saab Leasing Inc., 109,415; Saber Contracting, 62,716; Sab Realty Ltd., 66,712; Sagonaska Builders Ltd., 329.358; Salpam Investments Ltd., 1,006,968; Sanitary Maintenance System, 96,399; Sanmal Investments Ltd., 43,258; Samuel Sarick Ltd., 2,049,175; Sarnia Hydro, 110,780; SAS Institute (Canada) Inc., 144,131; City of Sault Ste. Marie, 338,190; Sault Ste. Marie Public Utilities Commission, 111,132; Savin Canada Inc., 194,001; S. B. I. Management Ltd., 40,771; City of Scarborough, 993,372; Schindler Elevator Corporation, 267,047; Sciecom Systems Inc., 58,447; Scotpage Corporation Ltd., 73,572; James N. Scott Cut Stone, Ltd., 224,607; Scythes Inc., 63,844; Seabrook Brothers Mechanical, 40,141; Seaforth Building Group Ltd., 87,930; Sears Canada Inc., 126,165; Don Sears Construction, 48,535; Seaway Water Supply, 176,645; Select Properties Ltd., 609,167; Sentry Envelopes Ltd., 51,613; Serv-Alarm, 44,355; Servicemaster of Chatham, 138,633; 787652 Ontario Ltd., 42,999; 786210 Ontario Ltd., 113,939; 747 Queen Street Development Inc., 179,679; 799970 Ontario Inc., 46,700; 791672 Ontario Inc., 81,143; 713114 Ontario Ltd., 233,156; 731549 Ontario Ltd., 1,573,800; 733135 Ontario Inc., 1,801,735; 722688 Ontario Ltd., 80,442; Ontario Ltd. Truscan, 44,275; 702312 Ontario Inc., 256,481; Sexton's Mechanical Ltd., 40,350; Stanley Mike, 63,100; S and H Construction, 698,571; Sheard Construction Ltd., 465,406; Shell Canada Products Ltd., 319,117; Cole Sherman and Associates Ltd., 41,622; Sherwood Windows Ltd., 131,845; Shipp Corporation Ltd., 1,957,854; SHL Systemhouse Inc., 577,886; The Short Ellis Partnership, 1,805,826; Mr. and Mrs. Siebler, 49,248; Siemens Electric Ltd., 193,410; Sifton Properties Ltd., 1,090,511; Gerald Simard, 50,951; Simcoe Public Utilities Commission, 70,433; Simluc Contractors Ltd., 237,213; Sinclair and Meddick General, 42,990; 65 St. Clair Investments Ltd., 289,704; Sixty-One Queen Ltd., 94,734; 60 Hunter St. Development Corporation, 207,369; Robert D. Skelly, 65,539; P. M. Skinner and W. Walker, 93,181; Skyline Elevator Inc., 168,906; Slough Estates Canada Ltd., 58,618; Wayne and Harold Smith, 47,821; Snyder Furniture, 52,480; Samuel Sokoloff, 231,412; Sona Construction Ltd., 201,399; The Sons of Italy, 70,562; Soo Centre Ltd., 139,078; Source Four Construction Ltd., 221,375; Southam Communications Ltd., 116,871; Southam Paragon Graphics Ltd., 185,061; Southern Roofing and Sheet Metal, 62,075; Speciality Chemicals, 142,282; Spoljarnich Construction, 356,979; M. Jerry Springer and Norman C., 656,137; Springer and Rosen, 110,401; Springfield Developments, 60,331; M. Sprissler and W. A. Smith, 45,119; S.S. Empire Management Inc., 677,856; S and S Security, 173,941; Staff 2000 Inc. Building, 112,773; Standard Electric; 94,637; St. Andrew's Place Sudbury, 137,292; State Contractors Inc., 175,067; State Electric Services Ltd., 51,819; Steds Ltd., 120,712; Steele Electric Ltd., 427,697; Steelgate Security Products, 593,206; Steen Contractors Ltd., 516,126; Stensca/Procon Ltd., 190,054; Stevens Aluminium, 44,100; Stevens Kroetsch Architects, 46,144; STF Construction Ltd., 41,622; Stile Construction, 422,143; George Stone and Sons Ltd., 13,207,336; Stonhard Ltd., 54,607; City of Stoney Creek, 198,808; Stoney Creek Hydro Electric Commission, 63,705; Storage Technology of Canada, 257,436; Counties of Stormont, Dundas and Glengarry, 151,343; J.D. Strachan Construction Ltd., 733,261; Stradwick Kingston (1981) Ltd., 77,742; City of Stratford, 104,547; Strongbar Industries Inc., 376,934; City of St. Thomas, 536,725; Municipality of St. Thomas, 40,326; St. Thomas Plymouth Chrysler, 42,331; City of Sudbury, 60,329; Sudbury Hydro Electric, 383,179; Municipality of Sudbury, 184,228; Sun Life of Canada, 189,961; Superior Mechanical Systems, 90,877; Stephen Sura (Canada) Ltd., 519,700; Sutherland-Schultz Ltd., 721,763; Sutton and Veska Inc., 266,413; S V Promotion Consultants Inc., 205,474; Canada Square Management Ltd., 2,195,839; Systems Centre Inc., 155,937;

Tambeau Construction, 100,767; Tartu Inc., 385,846; Team Effort Services Ltd., 141,256; Technology Service Corporation, 42,490; T E C Leaseholds Ltd., 1,243,588; Joe Tegano Roofing Ltd., 104,810; Telecommunications Terminal, 295,098; Eliseo Temprano Architect Inc., 68,475; Tenex Data Corporation, 1,593,704; Terman Constructors, 90,361; Terra-Deco Enterprises, 74,099; P Thibault Construction, 49,163; Frederick Thompson, 40,442; Leslie Thompson and Elma, 299,836; J P Thomson Association, 45,849; Thornton Centre Inc., 239,227; 356240 Ontario Ltd., 55,160; 377521 Ontario Ltd., 190,126; The Corporation of the City of Thunder Bay, 833,780; Thunder Bay Hydro, 479,165; Tillyard Scientific Services, 55,682; Tiltran Services, 374,321; Timplex Canada Inc., 122,746; Timestone Corporation, 82,221; Time Trek Communications Inc., 364,731; Tippet-Richardson Ltd., 103,829; T J Construction Ltd., 67,972; T K Contracting, 147,166; T M D Investments, 50,733; Toivonen Construction Company Ltd., 78,290; Top Guards, 571,500; Top-Line Roofing and Sheet, 374,085; Robert Topping Architect, 123,746; Top Roofing and Sheet Metal, 41,872; Stanley Top, 68,367; Topsail Island Developments, 144,524; Torfra Investments Ltd., 41,590; Torkon Group, 60,523; Tormay Properties, 169,545; City of Toronto, 756,308; Toronto District Heating, 2,653,977; Toronto General Hospital, 402,430; Toronto Hydro, 8,166,223; Municipality of

### MINISTRY OF GOVERNMENT SERVICES — Continued

Metropolitan Toronto, 4,787,258; Toronto Mutual Life Insurance Company, 94,702; Toronto Stamp Ltd, 62,255; Michael Torsney Architects Inc., 91,468; Attillo and Laura Tosello, 800,000; Toshiba of Canada Ltd., 58,973; Temporary Office Service Inc., 42,122; Totten Sims Hubicki Associates, 163,593; Townend Stefura Baleshta and Nicholls, 2,593,199; Trane D'Arcy Sweeney Ltd., 236,641; Trane Service Agency (Toronto), 155,177; Translex Toronto Inc., 142,086; Transmetro Properties Ltd, 73,827; Travcan Ltd., 66,458; Triathlon Computer Leasing Inc., 3,034,994; Tribury Construction Ltd., 177,764; Tricil Ltd., 42,725; Tricom Business Equipment Ltd., 65,935; Tricount Investments Ltd., 147,083; Tri-Graphic Printing Ltd., 41,389; Trio Roofing Ltd., 48,650; Triplan Inc., 64,588; Triple "C" Exhaust Maintenance, 65,020; Throw Ontario Ltd., 93,227; Truscan Property Management, 118,388; T and S Electric Ltd., 40,499; Tuckahoe Leasing, 470,165; Turn-Key Installations Inc., 127,805; TV Ontario, 100,039; Village of Tweed, 115,831; Mallette-Goring and Associates Ltd., 59,121; Twin City Investments Company, 142,859; 286716 Ontario Ltd., 181,443; 256392 Developments Ltd., 143,019; 243 Hemlock Investments, 240,598; 2001 Printing, 46,320; Tycho Electrical Ltd., 227,719;

- Union Gas Ltd., 555,348; Unique Envelope Inc., 171,736; United Co-operatives of Ontario 77,609; United Counties of Stormont, 57,357; Universal Granite System Inc., 140,000; Victoria University, 127,500; Upper Canada Janitorial Contractors, 57,609; Uptown Window Cleaners Ltd., 78,321; Urbanetics Ltd., 96,811; Ur-Ben Property Management Inc., 48,631; National Trust Company, 743,653;
- Van-Con General Contractor Ltd., 796,927; Vandor Realty Group, 138,734; V.B.N. Construction Ltd., 47,726;
  Veldare Investments Ltd., 280,945; D. J. Venasse Construction Ltd., 101,276; Venpower Ltd., 88,856;
  Ross Verner Wholesale Ltd., 71,403 Versys, 43,355; Vie-Bilt General Contractors Inc., 661,917; Viking Rideau Corporation, 1,150,897; Vorelco Ltd., 74,606;
- Walden Roofing and Sheet Metal, 76,595; D.A. Walker Service Ltd., 42,501; W.V. Wallans Contractors Ltd., 310,996; Wallomatic Ltd., 142,352; Wang Canada Ltd., 190,927; P.J. Ward Associates, 45,259; Warlyn Construction, 156,599; Wasteco Sanitation, 72,300; Municipality of Waterloo, 713,243; J.S. Watson Association Ltd., 62,100; Weatherwise Canada Ltd., 111,830; Webcom Ltd., 359,407; Weir and Foulds in Trust, 163,662; Welbanks Construction, 82,088; Weldo Plastics Ltd., 90,701; City of Welland, 183,168; County of Wellington, 456,976; Wesco, 125,612; West Arthur Place Ltd., 87,750; Westbram Holdings Ltd., 78,780; Westbridge Systems Corporation, 204,597; Westburne Electrical Supply, 89,528; Western Management Consultants, 45,726; Western Mechanical, 63,621; Westinghouse Canada Inc., 348,439; Westminster Mechanical, 115,245; Westminster Alarm and Signal, 117,141; Westminster Electrical Ltd., 77,089; Wheels in Motion Inc., 117,097; Town of Whitby, 50,126; Whitby Property Maintenance, 40,180; Whitehall Construction Ltd., 178,106; Whiteplace Painting, 51,808; Whitestar Cleaning Services, 44,429; Wilcox Architects Inc., 118,600; Wildar International Development 2,076,504; Willems Brothers Construction Ltd., 60,905; Willjim Contractors and Mechanical Corporation Ltd., 51,987; Wilson-Century Theatre, 2,526,848; George Wimpey Canada Ltd., 1,069,838; City of Windsor, 275,450; Windsor Public Utilities Commission, 241,489; Winkler Lighting Ltd., 63,342; Winway Inc., 68,266; Don Woods Fuels Ltd., 67,023; Woodview Cleaners Ltd., 52,777; Wright and Barker Company Ltd., 65,577;

Xerox Canada Inc., 264,518;

- L. Yanchishyn Contracting Ltd., 378,934; Yongecaster Holdings Inc., 207,948; Yonge-Eglinton Centre, 1,496,375; Yonge-Sheppard Holdings Ltd., 83,844; Yonge-Wellington Property; 54,000; York Air Conditioning Ltd., 43,879; Allam M. Young, Architect, 80,426; D.K. Young Construction, 171,585; Donald K. Young Construction, 81,781; Michael Young Construction, 50,318; Young and Wright Architects, 99,785;
- Thomas J. Zakos, 140,997; Zaroukian Holdings Ltd., 214,315; P and G Zegouris Realty, 99,000; Zentronics, 84,583; Zurich Insurance Company, 722,498;

Accounts under \$40,000 — 31,021,731.

Less: Recoveries from Ministries, Agencies and Others (\$171,807,171):

Law Society of Upper Canada, 22,004; Ministries: Agriculture and Food, 7,658,645; Attorney General, 11,868,585; Citizenship, 597,651; Colleges and Universities, 665,267; Community and Social Services, 13,991,331; Consumer and Commercial Relations, 7,253,033; Correctional Services, 8,825,573; Culture and Communications, 1,573,980; Education, 5,320,385; Energy, 825,563; Environment, 5,795,310; Financial Institutions, 1,093,915; Health, 16,456,303; Housing, 10,247,461; Industry, Trade and Technology, 1,638,511; Intergovernmental Affairs, 293,966; Labour, 4,283,922; Legislative Assembly, 3,436,268; Management Board of Cabinet 1,424,622; Municipal Affairs, 635,048; Natural Resources, 6,889,327;

#### MINISTRY OF GOVERNMENT SERVICES — Continued

Northern Development and Mines, 1,648,407; Revenue, 8,016,372; Skills Development, 994,540; Solicitor General, 6,753,911; Tourism and Recreation, 1,378,436; Transportation, 39,031,944; Treasury and Economics, 1,555,016; Northern Ontario Development Corporation, 2,653; Cabinet Office, 143,203; Office of the Lieutenant Governor, 28,280; Office of the Ombudsman, 13,002; Office of the Premier, 245,622; Office of the Provincial Auditor, 58,804; Office for Disabled Persons, 268,570; Office Responsible for Native Affairs, 35,578; Office Responsible for Senior Citizens, 293,503; Office Responsible for Women's Issues, 276,381; Ontario Development Corporation, 60,726; Office of the Chief Election Officer, 14,391; Ontario Housing Corporation, 2,247; Ontario Lottery Corporation, 42,009; Ontario Place Corporation, 38,241; Surrev Place Centre, 44,652; Workers' Compensation Board, 64,013.

Supplementary Retirement Benefits, Allowances, etc. (\$61,503,024):

Insurance premiums for retired employees and/or their dependents and employer's contributions for agencies where recoveries are credited to Revenue, 18,176,197; Payments augmenting allowances and annuities as authorized by the Lieutenant Governor in Council under Section 43, of the Public Service Supperannuation Act as amended, 5,430,613; Payments augmenting allowances and annuities under Section 11(2) of the Superannuation Adjustment Benefits Act, 1975 to certain recipients under the Public Service Superannuation Act, 37,749,800; The Travel Accident Insurance providing insurance coverage for accidental death or injury to employees who are travelling on Government of Ontario business, 146,414.

Less: Employee Benefits (Government Contributions) (\$66,703):

Expenditures (\$550,832,995):

Confederation Life Insurance Company, 52,857,920; Great-West Life Assurance Company, 59,294,507; Ministries: Health, 25,546,768; Revenue, 19,396,219; Ontario Provincial Police Supplementary Benefit Fund, 5,470,644; Deputy Ministers Superannuation Fund, 1,500,000; Provincial Judges Benefit Fund, 3,947,797; Public Service Superannuation Fund, 152,399,115; Receiver General for Canada, 206,953,729; Superannuation Adjustment Fund, 23,466,296.

Less: Expenditure Refunds (\$86,175,039):

Employee Payroll Deductions, 67,852,428; Retired Employee Benefits, Revenue Items and Travel Accidental Insurance Premiums, 18,322,611.

Less: Recoveries from Other Ministries and Agencies (\$464,724,659):

Algonquin Forestry Authority, 10,645; Education Relations Commission, 88,741; Liquor Control Board of Ontario, 8,705,107; Ministries: Agriculture and Food, 10,629,488; Attorney General, 28,196,784; Citizenship, 1,706,936; Colleges and Universities, 1,862,119; Community and Social Services, 52,098,052; Consumer and Commercial Relations, 10,032,880; Correctional Services, 39,463,499; Culture and Communications, 3,581,636; Education, 9,821,775; Energy, 1,299,525; Environment, 15,528,500; Financial Institutions, 2,641,716; Government Services, 18,081,398; Health, 59,561,239; Housing, 6,461,687; Industry, Trade and Technology, 3,039,267; Intergovernmental Affairs, 414,705; Labour, 9,915,338; Legislative Assembly, 2,710,621; Management Board of Cabinet, 3,867,735; Municipal Affairs, 2,700,103; Natural Resources, 29,022,035; Northern Development and Mines, 3,439,877; Revenue, 21,296,134; Skills Development, 2,992,632; Solicitor General, 46,759,099; Tourism and Recreation, 4,182,102; Transportation, 49,813,713; Treasury and Economics, 2,333,515; The Niagara Parks Commission, 98,882; Cabinet Office, 509,882; Office of the Lieutenant Governor, 35,194; Office of the Ombudsman, 62,804; Office of the Premier, 162,471; Office of the Provincial Auditor, 520,380; Office for Disabled Persons, 218,438; Office Responsible for Native Affairs, 154,516; Office Responsible for Senior Citizens Affairs, 176,515; Office Responsible for Women's Issues, 417,262; Ontario Arts Council, 1,072; Ontario Development Corporation, 1,040,469; Office of the Chief Election Officer, 66,657; Ontario Housing Corporation, 3,832,819; Ontario Lottery Corporation, 1,489,880; Ontario Place Corporation, 135,937; Ontario Waste Management Corporation, 18,417; Pension Plan Fund for the Deputy Ministers, 1,500,000; Science North, 26,667; Teachers' Superannuation Commission, 7,866; Toronto Area Transit Operation Authority, 1,775,448; Workers' Compensation Board, 214,480;

### **Statutory (\$235,818)**

## Minister's Salary (\$31,749)

Hon. Chris Ward	August 2, 1989 to March 31, 1990	21,050
Hon. Richard Patten	April 1, 1989 to August 1, 1989	10,699

#### MINISTRY OF GOVERNMENT SERVICES — Concluded

## Parliamentary Assistant's Salary (\$9,808)

## Government Stationery Account — Printing (\$194,261)


Advance Business Forms, 88,246; Artistic Stationery Company Ltd., 41,660; A's Litho Printing Ltd., 50,829; Avery Label Systems Inc., 48,994; Baker Gurney and McLaren Press Ltd., 74,053; Beauregard Press Ltd., 53,391; T. H. Best Printing Company Ltd., 83,164; Bowne of Canada Ltd., 243,468; The Bryant Press Ltd., 81,701; Cambrian Business Products Ltd., 77,064; Canadian Bank Note Company Ltd, 42,080; Canadian Printco Ltd., 105,854; Commerce Press Inc., 88,144; Coventry Associates, 52,243; R. L. Crain Ltd., 44,496; Data Business Forms, 672,775; Davis Printing (1981) Ltd., 78,095; John Deyell Ltd., 261,931; Domtar Fine Papers, 158,458; D. R. G. Globe Envelopes Ltd., 105,085; Drummond Business Forms Ltd., 122.091; Firestone Printing Services Company, 71,569; 1st Forms Inc., 65,381; GJW Graphics Services Ltd, 46,335; The Hanover Typocraft, 47,402; Haughton Graphics Inc., 307,344; The Ideal Printing Company, 54,991; Impact Business Forms, Ltd., 203,888; Innova Envelope, 288,056; Kimball Systems, 117,040; Labelcraft Products Ltd., 49,723; Lancaster Business Forms Canada Ltd., 447,194; Love Printing Service Ltd., 61,082; Lowe-Martin Company Inc., 125,773; Maracle Press Ltd., 505,944; McCutcheon Business Forms Ltd., 185,100; McLaren Morris and Todd Ltd., 69,608; Metro Envelope Ltd., 66,502; Moore Corporation Ltd., 198,223; Noble Scott Company Ltd., 236,522; Partners Label Ltd., 56,902; Perma-Printing, 119,498; Print All, 78,207; Printing Unlimited Inc., 48,190; Pronto Reproductions, 41,037; Purvis Chalmers Ltd., 52,444; Regal Envelope, 192,884; Similas Graphics Ltd., 56,267; Southam Paragon Graphics Ltd., 315,235; St. Joseph Printing, 303,634; Superior Printery (Hamilton), 60,481; Swiss Print and Graphics Ltd., 41,191; Target Printing Corporation, 57,872; Tri-Graphic Printing Ltd., 137,357; 2001 Printing, 43,539; Unique Envelope Inc., 301,220; Velox Printing Company Ltd, 102,771; Webcom Ltd., 66,447; Weller Publishing Company Ltd., 49,994; Accounts under \$40,000 — 1,444,393.

Less: Recoveries from Other Ministries and Agencies (\$9,096,801):

Management Board of Cabinet, 39,480; Ministries: Agriculture and Food, 274,362; Attorney General, 137,308;
Citizenship, 284,666; Colleges and Universities, 217,747; Community and Social Services, 237,634;
Consumer and Commercial Relations, 1,151,033; Correctional Services, 276,160; Education, 769,439;
Environment, 227,425; Financial Institutions, 23,451; Health, 602,236; Housing, 54,548; Intergovernmental Affairs, 23,541; Labour, 125,842; Municipal Affairs, 34,693; Natural Resources, 1,015,413; Culture and Communications, 43,180; Northern Development and Mines, 155,696; Revenue, 12,007; Skills Development, 7,397; Solicitor General, 9,799; Transportation, 3,101,657; Treasury and Economics, 268,042; Cabinet Office, 4,045.

# **Summary of Expenditure**

Voted Salaries and Wages Employee Benefits	112,858,096 19,695,560	
Travelling Expenses	2,676,861 532,604,165	667,834,682
Statutory	• • • • • • • • •	235,818
Total Expenditure, Ministry of Government Services		\$668,070,500



# MINISTRY OF HEALTH

Hon. Elinor Caplan, Minister

## DETAILS OF EXPENDITURE

Voted

## Salaries and Wages (\$422,512,646)

Temporary Help Services (\$14,427,768):

Account Ability, 163,183; Adelaide Bilingual Personnel Services Ltd., 52,232; Alert Personnel Svc. Ltd., 52,296; Angela Piazza Temporary Word Processing Services, 65,191; Appleone Services Ltd., 42,302; Boston Staffing Consultants Inc., 64,512; CDI Temporary Services Ltd., 96,001; Constant Care Health Services, 145,075; DGS Personnel, 309,449; Linda Kaye and Associates Inc., 404,584; Kelly Temporary Services Ltd., 133,272; Kimberley Quality Care Inc., 83,831; Management Board of Cabinet, 8,411,306; Manjoven Services Inc., 126,850; Manpower London, 48,335; Manpower Services Ltd., 343,986; Med and Experts, 56,781; Medical Personnel Pool, 186,667; M S Employment Consultants Ltd., 199,461; Multicon, 201,920; Office Automation, 57,458; Olsten Personnel, 211,993; Rehabilitation Foundation for the Disabled, 44,994; Darlene Padlesky, 57,973; The People Bank, 167,992; Personicare, 64,411; Placements Plus (1988) Ltd., 127,399; Profile Consultants, 231,148; Professional Temporary Services, 151,813; Quantum E.D.P. Recruiting, 58,295; Staffplus, 121,441; Templus, 65,654; Temporarily Yours, 43,296; Temporary Office Services Inc., 153,986; Angelique Wagener, 41,523; Accounts under \$40,000 — 1,641,158.

Less: Recoveries from Other Ministries and Agencies (\$6,676,573):
Community and Social Services, 6,496,417; Ongwanada Hospital, 97,435; Accounts under \$40,000 — 82,721.

### **Employee Benefits (\$75,389,804)**

Payments for: Canada Pension Plan, 6,430,552; Group Life Insurance, 730,537; Long Term Income Protection, 3,959,414; Ontario Health Insurance Plan, 4,298,829; Employer Health Tax, 1,829,776; Supplementary Health and Hospital Plan, 3,613,829; Dental Plan, 2,602,889; Public Service Pension Fund, 24,234,295; Unfunded Liability - Public Service Superannuation Fund, 2,585,365; Unemployment Insurance, 8,903,153; Ontario Teachers' Pension Fund, 4,536; O.H.I.P. Termination Assistance, 203,462; Deputy Minister's Supplementary Benefits Fund, 117,927.

Other Benefits: Maternity Leave Allowances, 1,402,414; Attendance Gratuities, 816,754; Severance Pay, 3,692,722; Death Benefits, 67,688; Voluntary Exit Options, 4,731,382.

Workers' Compensation Board, 6,262,866.

Payments to Other Ministries (\$8,395): Accounts under \$40,000 — 8,395.

Less: Recoveries from Other Ministries and Agencies (\$1,106,981): Community and Social Services, 1,077,044; Accounts under \$40,000 — 29,937.

## Travelling Expenses (\$5,365,753)

Hon. Elinor Caplan, 3,007; K. A. Keyes, 3,788; B. C. Grandmaître, 667; M. Barkin, 10,127; C. L. Aho, 9,778; P. R. Armstrong, 8,992; R. Armstrong, 8,517; S. B. Asselstine, 9,235; M. Barnes, 11,118; W. A. Barnett, 12,985; M. A. Bartlett, 10,168; T. P. Beadman, 8,307; C. A. Bell, 10,900; L. Bell, 9,932; J. M. Bellaire, 11,485; B. R. Bildfell, 17,779; W. F. Black, 8,142; J. E. Blackburn, 8,024; H. E. Brown, 10,533; P. F. Brown, 15,024; P. W. Burgess, 16,746; P. Cadieux-Klimpel, 12,683; F. E. Cahoon, 11,414; G. Catlin, 7,783; F. A. Chang, 11,466; D. Charette, 13,266; M. A. Cordick, 8,602; R. E. Cunningham, 8,255; J. A. Currie, 8,264; J. H. Danson, 11,012; J. D. Dowdell, 14,444; L. Doyle, 8,239; M. C. Ducharme, 12,154; W. S. Elford, 8,415; G. L. Ell, 16,132; J. L. Emond, 14,689; M. Ethier, 23,877; D. G. Fielding, 8,831; F. J. Fitzgerald, 7,575; J. A. Fleck, 9,015; D. N. Fortin, 21,082; M. O. Francis, 9,367; D. W. Fyffe, 8,293; D. Galbraith, 9,803; M. M. Gerrie, 10,151; R. D. Gibson, 12,713; M. L. Gignac, 8,670; J. M. Holloway, 11,222; J. H. Hough, 34,636; D. J. Houghton, 10,058; M. T. Irvine, 9,445; J. M. Jennings, 23,980; F. L. Johnson, 11,207; L. Joseph, 9,592; V. Kehyayan, 8,808; M. J. Kennedy, 31,648; B. A. Kimberley, 10,134; P. Lachance, 11,440; B. J. Laing, 7,737; R. E. Landry, 20,718; L. K. Leblanc, 9,556; P. A. Lee, 12,187; M. C. Lindberg, 8,816; A. Loconte, 7,530; F. D. Loucks, 17,367; M. Lyver, 11,287; A. MacDonald, 14,532; R. MacMillan, 11,723; J. A. MacPherson, 8,656; E. Mahood, 23,812; P. E. Malcolmson, 7,531; M. Marhaba, 12,457; J. Marriott, 17,568; D. F. Mauro, 12,813; B. McCloskey, 10,198; J. B. Malcolmson, 7,531; M. Marhaba, 12,457; J. Marriott, 17,568; D. F. Mauro, 12,813; B. McCloskey, 10,198; J. B.

McEwen, 18,892; M. C. McEwen, 24,798; G. A. McGhee, 7,669; C. A. McIntyre, 11,894; C. Mee, 10,169; J. Menzies, 8,145; J. T. Mercer, 10,940; G. Monaghan, 7,770; A. A. Moses, 21,442; K. A. O'Reilly, 10,077; P. G. Palmer, 18,871; B. Patchett, 8,030; N. B. Pippin, 8,485; A. Premi, 8,620; C. Renaud, 20,427; M. E. Rieder, 10,138; A. P. Rivera, 8,709; W. K. Rowe, 8,203; D. R. Roy, 14,152; F. C. Rusk, 10,562; S. Russell, 7,894; L. Sands, 9,340; A. G. Schirtti, 12,125; C. L. Seguin, 8,252; A. Sehgal, 12,978; J. P. Shea, 16,315; M. E. Sinclair, 15,416; C. H. Spence, 18,515; D. T. Stuart, 20,859; M. Tanguay, 10,754; L. Tennant, 13,198; T. S. Turner, 8,243; M. B. Valentine, 8,477; E. J. Vandewall, 33,946; W. L. Wells, 12,008; Accounts under \$7,500 — 4,021,333.

## Other Payments (\$13,624,655,270)

Materials, Supplies, etc. (\$184,523,691)

Abbott Laboratories Ltd., 1,838,085; ABT Associates of Canada, 60,000; The Achieve Enterprises Ltd., 92,223; Adams Computer Graphics, 41,576; Aerodev Consultants Ltd, 82,836; AHS/Canlab, 267,649; Aladdin Synergetics Inc., 301,044; Albian Computer Systems Ltd, 115,882; Allen Corporate Consulting Services, 48,325; Alpkem Corporation, 107,590; Amanda Graphics, 395,171; Gus Amodeo Produce Ltd., 43,593; AMSCO Canada, 153,598; Anson General Hospital, 48,177; Antares Electronics Inc., 123,403; Applied Electronics Ltd, 54,920; Applied Learning (Canada), 184,745; Ardel Medical Inc., 54,415; ASA Consulting, 140,279; J. D. Atcheson, 61,494; AT and T Canada Inc, 73,753; Ault Foods Limited, 687,536; Avery Label Systems Inc., 101,641;

- Babbco Office Supplies Ltd., 58,410; W. Babiak, 54,832; Bach and McDougal 441,586; J. Bacon, 72,894; A. Bagheri, 57,074; G. Balkansky, 58,806; Bank of Montreal, 75,559; G. Bartolucci, 47,056; Baxter Corporation, 220,870; M. Bay, 91,673; BDH Computer Systems Inc., 79,013; BDH Inc., 101,383; Bear Spots, 199,016; Beatrice Foods (Ontario) Ltd., 399,330; J. Beattie, 64,980; Beaver Foods Ltd., 118,768; Becton, Dickinson Canada Inc., 182,707; J. P. Belanger, 50,707; Bell Canada, 5,122,655; Bell and Howell Canada Ltd., 108,555; Belmont Meat Products Ltd., 43,583; B. Benda, 52,974; Bernardo Marble and Tile Ltd., 79,339; R. F. Billings, 49,017; Blue Spruce Residence, 160,759; Boehringer Mannheim Canada Ltd., 82,585; L. S. Bohnen, 89,379; Borsa Wholesale, 54,129; Brant Computer Services Limited, 369,746; I. M. Brasher, 52,326; Bridgeford Dunn Associates, 65,553; Brisson Business Products, 50,413; Broadway Graphics, 47,873; Brockville Medical Associates, 58,010; S. Brook, 45,966; D. C. Brown, 67,935; George Brown College of Applied Arts and Technology, 243,947; Browning-Ferris Industries Ltd., 54,507; Bull HN Information Systems Ltd., 40,973; Burgess Wholesale Ltd., 190,980; Burns International Security Services Ltd., 65,278; Businessland Canada, 54,124; Businessworld Computer Centre, 66,361;
- C. A. Paradis Company Ltd., 97,616; The Cambridge Towel Corporation, 61,156; Canada Packers Inc., 675,649; Canada Post Corporation, 4,797,803; Canadian Corps Commissionaires, 364,637; The Canadian Council on Health Facilities, 55,400; Canadian Helicopters, 5,085,467; Canadian Media Solutions, 1,287,420; Canadian Monaghan Ltd., 51,532; Canadian Tech Air Systems Inc., 216,124; Canadian Tire Acceptance Ltd., 45,333; Canebsco Subscription Services Ltd., 211,676; Capital Beef Corporation, 146,287; Cardinal Couriers Ltd., 42,234; Carsen Medical and Scientific Company Ltd., 79,193; The Castle/Black Paper Group Inc., 128,142; Centari Computer Solutions, 88,782; Centennial Hospital Linen Services, 327,459; G. Chaimowitz, 52,320; R. D. Chandrasena, 69,686; Chartwell IRM Inc., 126,734; D. M. Chavis, 46,311; Chef Foods Ltd., 68,817; Children's Hospital of Eastern Ontario, 71,198; Chiropractic Review Committee, 120,750; J. Chmara, 67,392; Clarke Institute of Psychiatry, 353,457; M. M. Coady, 165,333; Cole Business Furniture, 40,545; College of Nurses of Ontario, 141,594; College of Physicians and Surgeons of Ontario, 803,122; Colour Prints Inc., 248,483; Compu-Redi, 101,539; Compugen Systems Ltd., 2,532,331; Computer Aid Accessories, 40,105; Computerland, 195,123; Connaught Laboratories Ltd., 115,532; Consumers Gas System, 1,422,823; J. P. Cooper, 43,068; Corporate Foods Ltd., 2l2,031; Correctional Service Canada, 75,422; Country Foods Canada, 41,920; Courtesy Dodge Chrysler Ltd., 60,342; CP Express and Transport, 56,324; Crane Supply, 44,948; I. Crawford, 76,582; Creative Special-Ties Manufacturing Company, 48,376; Crestline Coach Ltd., 3,045,316; Crown Paper, 87,676; Crowntek Business Centres Inc., 61,812; Croydon Furniture Systems Inc., 45,250; CSS Corporate Systems Strategies Ltd., 130,778; Currier and Smith Ltd, 53,082; Custom Decor, 50,930; C. Y. Projects Computer Services, 72,039; Cycom Services Inc., 259,355;
- Dagenais Gareri Consulting Group Inc., 44,329; I. Dain, 66,054; Dale and Company Ltd., 670,392; Data Business Forms, 751,952; Data Graphik (Canada) Inc., 83,562; Datapunch, 171,922; Simon De Groot's Meat Products Company Ltd., 40,440; Daville Produce Ltd., 45,494; J. Deyell Company, 158,950; DGS Personnel, 322,170; Dictaphone Canada Ltd., 270,240; Digital Equipment of Canada Ltd., 891,091; Diversey Wyandotte Inc., 128,171; Diversified Business Communications Ltd., 100,099; DMR Group Inc., 433,278; Dominion Metalware Industries Ltd., 50,985; Dominion-Pegasus Helicopters Inc., 1,261,896; R. A. Doran Clothing Stores Ltd., 65,361; Douwe Egberts Foodservice Ltd., 45,747; D and R Electronics

- Company Ltd., 55,052; Drug Trading Company Ltd., 430,744; Drummond Business Forms, 1,224,119; Du Pont Canada Inc., 80,352; Dyment Ltd., 202,175;
- Edifax Development Company, Ltd., 133,369; Edwards Ford Sales (Kingston) Ltd., 90,086; Eli Lilly and Company, (Canada) Ltd., 55,116; Entre Computer Centre, 451,286; Epic Systems Corporation, 78,902; Eplett Dairies, 40,205; Ericsson G. E. Mobile, 94,384; Ernst and Young Case Technologies Inc., 528,801; ESRI Canada Limited, 383,970; Esso Petroleum Canada, 457,712; Ethnic Ad Inc., 245,056; Everfresh Inc., 134,400; Exton Software Inc., 59,016;
- Facilitech Systems International, 100,866; J. Falletta, 49,734; FFP Office Environments Ltd, 58,456; Findlay Foods (Kingston) Ltd., 43,557; H. Fine and Sons Ltd., 229,269; Finn Port Imports, 60,417; Fisher Scientific Ltd., 364,365; Fitting Words Inc., 45,045; Fitzsimmons Food Service Ltd., 70,438; Flanagan Sales and Distribution Ltd., 62,975; Fleximation Systems Inc., 382,326; Flynn McNeil Raheb and Associates Ltd., 84,016; Food Services Canada, 57,191; Forma Scientific, 40,566; Four-O-One Security, 86,340; Frank's Locker Service 1984 Inc., 51,857; Fraser Kelly Corpworld Group Inc., 43,460; Frontenac Aggregate, 92,857; L.H. Frost, 41,016;
- Gaudet Fabric Sales Ltd, 45,545; GE Canada Inc. 296,935; Gellman Hayward and Partners Ltd., 104,100; Genicom Canada Inc., 55,313; G. Gharakhanian, 61,900; GK Chemical Specialities Company Ltd., 67,271; Global Rebuilders Ltd., 70,500; Global Upholstery Company Ltd., 253,988; Globe Graphic Communications Inc., 219,818; J. Goldstein, 41,938; Governing Board of Denture Therapists, 43,309; Government Pharmacy Account, 5,102,164; Granbio Inc., 66,240; Grand and Toy Ltd., 251,224; Grant Emblems Ltd., 55,548; T. Greenwood, 53,055; C. Griffin, 52,353; Guillevin International Inc., 59,354; Gull Laboratories, 46,264;
- D. A. Hain, 48,742; Hamilton/Avnet International (Canada) Ltd., 69,120; Hamilton Computer Sales Rentals, 313,809; Hamilton Hydro Electric Systems, 301,821; Regional Municipality of Hamilton, 69,064; G. A. Hardie and Company Ltd., 45,662; D. R. Harley Consultants Ltd., 82,330; R. R. Harris, 41,445; Harris Systems Ltd., 110,499; Health Care Research Unit, 42,150; Healthcare Dietary Service Ltd., 68,593; Healthco Canada Ltd., 125,711; Heidrick Struggles, 87,230; Richard Heinzl, 40,381; Hewlett Packard (Canada) Ltd., 351,961; Hickeson-Langs Supply Company, 1,333,998; Hicks Morley Hamilton Stewart Storie, 60,144; The Hitch House Ltd., 165,600; HKL and Associates Ltd., 88,412; Hoechst Canada Inc., 87,000; Holiday Ford Sales (1980) Ltd., 78,048; Angus M. Hood, 45,780; Hospitals In-Common Laboratory Inc., 48,469; S. G. Houtman, 50,140; Huronia District Hospital, 190,494; Hutchinson Smiley Limited, 86,280;
- IBM Canada Ltd., 56,272; I C G Utilities Ontario Ltd., 608,892; ICN Biomedicals Canada Ltd., 58,481; Ideal Food Service Equipment, 44,409; IMS America Ltd., 47,175; Industrial Supply House, 53,631; Ingram and Bell Inc., 159,788; Innova Envelope, 46,858; Inter City Papers Ltd., 316,236; Interleaf Canada Inc., 101,307; Interpaving Ltd., 46,800; I. T. Consulting, 42,300;
- James Bay General Hospital, 50,051; Jayden Products Ltd., 48,099; Johns Scientific, 341,285; W. M. Johnson, 57,968; Johnstone and Adams Graphics, 1,239,101; C. Jones, 54,172; Joyce Furniture Inc., 56,434; Juricom, 45,457;
- Karpet King, 49,493; J. Kaufman, 50,974; J. J. Kaufman, 44,629; KCL Data Entry Professionals, 60,002;
  Kendall Canada, 108,438; L. J. Kennedy, 77,849; W. A. Kennedy, 63,388; Kerzner Papazian MacDermid
  Tremayne Lloyd, 78,816; V. Keung, 68,139; Key-Tech Data Centres Ltd., 336,824; K-Flex Systems, 69,211;
  Kingston General Hospital, 480,185; Kodak Canada Inc., 193,630; D. Krstich, 43,730; Krug Furniture Inc., 85,392; Kwik-Kopy Printing, 46,319;
- Laidlaw Waste Systems Ltd., 122,406; Lancaster Business Forms Canada Ltd, 168,635; Landis and Gyr Powers
  Ltd., 117,705; Lease Corporation Limited, 42,989; Leblanc and Royle Telcom Inc., 403,617; Lectron Radio
  Sales Ltd., 201,189; N. Lee, 57,038; L. Lepage, 154,749; Lilo Products, 93,451; London Hospital Linen
  Service Inc., 631,170; F. W. Lowery, 49,072; F. Lowy, 56,283;
- M. J. MacCulloch, 45,314; B. MacDonald, 44,908; MacDonald Conversion Industries Inc., 469,672; MacLaren Advertising, 193,630; MacLaren Lintas Inc., 351,964; Marlin Travel Group Ltd., 106,360; Martech Systems Inc., 89,995; Marbury Advertising Communications Inc., 1,486,670; Matthews Ingham and Lake Inc., 603,625; Maxon Computers Systems Inc., 560,656; McColl-Frontenac Inc., 110,410; McCutcheon Business Forms Ltd., 80,637; McDonald Phillips Lettering Services Inc., 40,451; McMaster University, 1,191,539; McMillan Binch Barristers and Solicitors, 47,751; Media Buying Services Ltd., 1,890,155; The Medical

Group, 358,574; Medical Mart Supplies Ltd., 140,756 Medigas Limited, 82,624; Memorex Telex Inc., 763,990; G. Mersereau, 48,832; H. Merskey, 58,272; Metro Tachograph Ltd., 52,888; The Michener Institute, 50,500; Micom Computer Systems Ltd., 44,664; Microbest Computers Inc., 402,617; Microbix Biosystems Inc., 254,402; Microfilm Equipment Services Ltd., 108,728; Mid-Canada Medical, 42,632; Middleton and Double Inc., 168,641; Midhurst Design Ltd., 67,157; Mikadon Computer Engineering Inc., 96,628; Milburn Interior Supplies, 142,002; A. Miller, 51,506; Millipore (Canada) Ltd., 201,732; Ministries: Attorney General, 1,432,386; Correctional Services, 54,071; Culture and Communications, 42,482; Government Services, 17,193,488; Management Board of Cabinet, 1,239,179; Natural Resources, 171,175; Transportation, 62,052; Mirola Plastics Ltd., 240,245; Mister Chemical, 41,226; Moccomat Beverage Systems Ltd., 58,317; Modern Cleaners and Launderers Toronto Ltd., 132,220; Modular Telephone Interface Ltd., 76,085; Monserco Ltd., 54,205; L. Monti, 57,278; D. R. Morand, 68,104; Motorola Ltd., 1,005,026; Multicultural Health Coalition, 68,551; B. H. Murphy, 40,284; Muttart Builder's Supplies, 49,234;

- Nasco Plastics, 78,752; National Business Systems Inc., 61,197; Nedco Ontario, 102,456; Network Court Reporting Ltd., 61,625; Nipissing Area Joint Hospitals Laundry Inc., 263,790; Noack and Hanmer Ltd., 75,888; North Associates Canada Ltd., 47,843; North Bay Civic Hospital, 83,487; North Bay Hydro, 137,824; North York Car and Truck Repairs Ltd., 47,953; Northern Meat Packers and Abattoir, 68,678; Northern Telephone Ltd., 42,712; Northwest Digital Ltd., 127,086; Nu-Mark, 49,657;
- O-Two Systems International Inc., 1,142,173; Oak Tree Management Consultants Toronto Ltd., 82,223; James J O'Doherty, 67,485; Office Equipment Company, of Canada Ltd., 45,875; Oetker Ltd., 56,367; OGMA Consulting Corporation, 56,000; Ohmeda, 69,794; Olympic Foods, 74,764; Omnifax Telautograph Corporation, 128,888; Ontario Cancer Treatment and Research Foundation, 111,718; Ontario Hospital Association, 250,564; Ontario Hydro, 530,156; 830325 Ontario Inc., 158,037; Ontario Medical Association, 74,818; Optometry Review Committee, 87,003; Oracle Corporation of Canada, 135,092; Orapro Consulting Inc., 427,183; Organon Teknika, 69,653; Osler Hoskin and Harcourt, 77,888; Regional Municipality of Ottawa, 146,682; University of Ottawa, 284,900; E. A. Overton, 59,243; Oxoid Canada Ltd., 97,075;
- Palm Dairies Ltd., 130,112; D. Pape, 41,991; Paragon Protection Ltd., 252,362; Parkview Emergency Services Ltd., 310,287; Parkwood Central Ltd., 197,021; Partners and Edward Floor Fashions, 51,425; Paterson MacDougall, 65,134; Peartree House Productions Inc., 48,645; Peat Marwick Stevenson and Kellogg, 89,631; Peat Marwick Thorne, 296,829; Penetanguishene Water and Light, 241,969; C. Pepin, 76,582; Personal Alarm and Signal Systems Inc., 51,053; Personal Systems, 53,280; Petro Canada Products Inc., 268,451; P. H. A. Industries Ltd., 153,554; Pharmacia (Canada) Inc. 146,411; Phercon Computer Systems Inc., 428,197; Philips Electronics Scientific Industry Div., 55,693; Phillips Group of Companies, 100,975; Physio Control, 72,615; Pitney-Bowes of Canada Ltd., 56,938; Phillips Group of Companies, 100,975; Physio Control, 72,615; Pitney-Bowes of Canada Ltd., 56,938; Plan Tel Inc., 51,726; E. R. Pohlman, 40,427; Polytarp Products, 140,906; Port Arthur Clinic, 44,750; H. Potter, 89,014; R. G. Potter Consulting Services, 68,204; E. Powell, 40,764; Price Daxton, 69,856; Price Waterhouse, 96,243; Price of Paris Fabrics Ltd., 52,427; Prior and Prior Associates Ltd., 160,649; Prism Data Services Ltd., 264,428; Procter and Gamble Inc., 123,142; David Reid Proctor, 55,159; Professional Computer Consultants Group Ltd., 227,752; Psychiatry On-Call Group, 210,000; Kingston Public Utilities Commission, 1,294,392; Purolator Courier Ltd., 365,386;
- J. Quattrocchi and Company Ltd., 46,305; Queen's University, 651,880; Quinte Meat Products Ltd., 68,257; R. A. Quirk, 68,009;
- R. V. Painting and Decorating, 42,105; Rainbow Carpentry and Renovations Ltd., 66,360; C. Randle, 57,895; RBJ Health Management Associates, 82,524; Receiver General of Canada, 1,765,786; Reed Stenhouse Tower, 793,541; Reff Incorporated, 1,156,390; R. J. Reguly, 59,455; Respicare Inc., 132,358; Roland Translations Inc., 67,446; Mary Martin Rowe and Associates, 76,671; Rowland Auto Electric, 50,658; Dean Russell Ltd., 58,930;
- Sab Nife Corporation, 44,495; Safety Supply Canada, 609,936; Salpam Development Group, 43,138; Sancella Inc., 75,282; Sandoz Canada Inc., 84,976; Scott Paper Limited, 101,704; D. G. Scroggie, 42,462; Sealy Canada Ltd., 49,680; Sentinel Vehicles Ltd., 5,339,825; Serials Management Systems Canada Ltd., 54,070; Shell Canada Products Ltd., 1,226,082; R. R. Sheppard, 48,255; Carolyn Sherk Consultants, 70,373; G. S. Sidhu, 88,223; Sidus Systems Canada Inc., 129,976; Smyth Fisher Limited, 62,831; O. Snajdr, 54,270; Soma Office Systems Inc., 326,034; Somapro Limited, 75,683; Joseph Sommerfreund, 72,969; Southam Paragon, 70,506; Springbok Preventative Maintenance, 41,031; A. Spudas, 48,438; Squibb Canada Inc., 117,889; St. Joseph Printing Ltd., 513,351; St. Joseph's Hospital, 523,765; St. Lawrence Foods Corporation, 175,602; St. Vincent De Paul Hospital, 80,742; B. Starkman, 91,091; Starkman Surgical Supply Ltd., 52,457; Strano

Foods Ltd., 106,207; Summit Food Distributors Inc., 108,344; Sun Pac Food Ltd., 62,920; Sunnybrook Hospital, 132,072; Sunoco Inc., 65,328; Sunspun Food Services, 69,307; Swail Group Inc., 103,252; Swish Maintenance Ltd., 52,498; Synerlogic Inc., 40,121;

S. Tanaka, 55,686; Task Force on use of Provision of Medical Services, 56,811; Technicon Canada Inc., 60,706; Texaco Canada Ltd., 100,266; Thompson Contract Supply Company Ltd., 120,936; Thorne Ernst and Whinney, 105,670; City of Thunder Bay, 159,363; Thunder Bay Communications, 40,103; Thunder Bay Hydro, 142,423; Timmins District Roman Catholic Separate School Board, 63,152; Tomlin Packaging Inc., 50,154; Tormay Properties, 217,608; Toronto Airways Ltd., 91,430; City of Toronto, 708,709; Toronto Helicopters Ltd., 2,195,275; Toronto Hospitals' Postgraduate Payroll Association, 607,904; Toronto Hydro, 632,291; Toronto Institute of Medical Technology, 40,186; Toronto Transit Commission, 359,804; University of Toronto, 257,881; Toshiba of Canada Limited,43,153; Tower Manitoba, 62,544; T. R. Services Ltd., 54,134; Translex Toronto, 71,946; Z. S. Tretina, 62,130; Tri Heat Service Ltd., 50,771; Trottier Communication Marketing, 47,012; True Copy Data Systems Ltd., 484,171; Truetech Medical of North America Inc., 106,442; Tunley Maynard Design Associates, 44,228; K. Turner, 44,583; Twin Hills Mercury Sale Ltd., 88,129;

Union Gas Company of Canada Ltd., 840,734; Unique Envelope Inc., 123,110; Unisys Canada Inc., 371,142; University Hospital, 249,933;

Versatile Computer Products, 87,102; Vision Systems Inc., 43,802; Vogageur Airways, 2,959,323;

Walker Interactive Systems, 202,173; Wanson Lumber Company Ltd., 52,856; P. J. Ward Associates Ltd., 249,486; Regional Municipality of Waterloo, 139,343; Waterwood Productions Inc., 271,106; D. M. Webster, 64,528; D. Weisstub, 103,352; WESCO, 56,230; Westburne Central Supply Limited, 52,142; Westburne Electric Supply Ltd., 72,845; University of Western Ontario, 2,134,158; Weston Road Wholesale Lumber Ltd., 44,726; Whitby Hydro Electric Commission, 212,639; D. M. Wickware, 50,949; Williams Communication Services Ltd., 52,957; Alexander Wilson Architect, 54,948; G. H. Wood and Company Ltd., 61,128; Wood and Wood Communications, 42,683; Woodlyn Laboratories Ltd., 63,972; Wood Wear Corporation of Canada Ltd., 59,814;

Xerox of Canada Ltd., 1,127,121;

E. Zeman, 46,656; Zentronics Division of Westburne Industrial Enterprises Ltd., 192,696; Accounts under \$40,000 — 37,959,453.

Less: Recoveries from Other Ministries and Agencies (\$2,149,463):

Beechgrove Regional Children's Centre, 68,444; Metro Toronto Forensic Services, 159,710; Ongwanada Hospital, 160,613; Ministries: Community and Social Services, 1,292,778; Northern Development and Mines, 322,062; Skills Development, 68,567; Accounts under \$40,000 — 77,289.

Grants, Subsidies, etc. (\$13,440,131,579):

Clinical, Applied, Operational and other Health Research (\$11,334,514):

Addiction Research Foundation, 3,179,900; Heart and Stroke Foundation of Ontario, 150,000; McMaster University, 156,750; Ontario Cancer Treatment and Research Foundation, 4,382,800; Ontario Mental Health Foundation, 2,651,200; University of Toronto, 250,000; University of Waterloo, 499,911; Accounts under \$100,000 — 63,953.

Health Resources Development Plan (\$16,588,635):

Hospital for Sick Children, 135,449; McMaster University, 3,531,315; Mount Sinai Hospital, 950,937; Ontario Cancer Institute, 713,940; Ontario Head Injury Association, 125,000; University of Ottawa, 1,165,417; Princess Margaret Hospital, 150,318; Queen's University, 606,622; Sunnybrook Medical Centre, 170,971; Toronto General Hospital, 267,241; The Toronto Hospital, 286,891; University of Toronto, 3,969,210; Wellesley Hospital, 117,326; West Park Hospital, 168,559; University of Western Ontario, 2,745,818; Accounts under \$100,000 — 1,483,621.

Grants to Health Facilities - Capital (\$245,000,000):

General Hospitals (\$240,388,809):

Arnprior, Arnprior District Memorial, 212,000; Atikokan, Atikokan General, 266,053; Blind River, St. Joseph's General, 427,085; Bowmanville, Memorial, 3,746,628; Brockville, Brockville General, 155,000; Cornwall, Cornwall General, 196,555; Hotel Dieu, 2,705,610; Espanola, Espanola General, 157,654; Fergus, Groves Memorial, 294,405; Geraldton, Geraldton District,

375,000; Guelph, Homewood Sanitarium, 8,641,491; Haliburton, St. Joseph's, 103,305; Hamilton, Hamilton Civic, 14,465,369; St. Joseph's, 13,000,409; Hornepayne, Community Hospital, 983,596; Ingersoll, Alexandra, 2,638,122; Iroquois Falls, Anson General, 713,751; Kemptville, Kemptville District, 136,312; Kenora, Lake of the Woods, 650,000; Kingston General, 15,141,638; London, St. Joseph's, 470,000; University, 293,849; Victoria, 1,784,042; Markham, Markham-Stouffville, 12,361,213; Matheson, Bingham Memorial, 194,381; Mississauga, Mississauga Hospital, 241,388; Niagara Falls, Greater Niagara General, 316,607; Nipigon, District Memorial, 776,213; North Bay, North Bay District Health Centre, 464,718; Oakville, Oakville-Trafalgar, 145,318; Orangeville, Dufferin Area, 312,009; Ottawa, East End Ambulatory Care, 317,675; Montfort, 267,176; Ottawa Civic, 1,308,676; Riverside, 2,126,623; Parry Sound, Parry Sound District General, 850,595; Peterborough, Civic, 10,832,621; St. Joseph's, 108,712; Sarnia, St. Joseph's, 7,433,493; Sault Ste. Marie, Plummer Memorial, 284,224; Seaforth, Seaforth Community, 1,115,935; Sioux Lookout, General, 200,000; Smooth Rock Falls, Smooth Rock Falls, 375,000; St. Thomas, St. Thomas Elgin, 7,340,148; Stratford, General, 4,185,983; Strathroy, Strathroy Middlesex General, 348,464; Sudbury, Laurentian, 14,494,848; Timmins, Timmins District Hospital, 1,375,158; Toronto, Etobicoke General, 279,916; Hospital for Sick Children, 51,616,294; Mount Sinai, 8,023,003; North York Branson, 200,000; North York General, 1,280,175; Ontario Cancer Institute, 968,000; St. Joseph's Health Centre, 200,000; St. Michael's, 10,330,029; Sunnybrook Cancer Clinic, 1,600,000; Sunnybrook Medical Centre, 13.611,217; Toronto East General Orthopaedic, 1,080,574; Toronto General, 406,067; Toronto Western, 13,028,710; Wellesley, 103,626; Trenton, Trenton Memorial, 109,543; Walkerton, County of Bruce General, 104,799; Wawa, Lady Dunn General, 164,721; Wiarton, Bruce Peninsula and District, 151,508; Windsor, Windsor Western Hospital, 196,975; Accounts under \$100,000 -- 1,598,600.

## Convalescent and Rehabilitation Hospitals (\$3,662,953):

Kitchener, Freeport, 2,813,000; London, Thames Valley Children's Centre, 250,000; St. Catharines, Niagara Peninsula Rehabilitation Centre, 502,818; Accounts under \$100,000 — 97,135.

## Chronic Hospitals (\$1,039,738):

Hamilton, St. Peter's Hospital, 165,839; Toronto, Queen Elizabeth, 698,838; Riverdale, 106,910. Accounts under \$100,000 — 68,151.

### Community Health Centres (\$1,530,100):

Brampton, Chinquacousy Community Health Centre Board, 255,100; St. Jacobs, Woolwich Community Health Centre, 120,000; Toronto, Davenport-Perth Neighbourhood Centre, 764,000; Windsor, Teen Health Centre, 316,000. Accounts under \$100,00 — 75,000.

Less: Recoveries from Other Ministries and Agencies (\$1,621,600): Northern Development and Mines, 1,621,600.

## Operations of Hospitals (\$6,354,140,078):

Ajax, Ajax and Pickering General, 18,871,175; Alexandria, Glengarry Memorial, 4,402,175; Alliston, Stevenson Memorial, 7,560,582; Almonte, Almonte General, 4,724,632; Arnprior, Arnprior and District Memorial, 7,028,149; Atikokan, Atikokan General, 2,680,902; Barrie, Royal Victoria, 38,904,023; Barry's Bay, St. Francis Memorial, 3,892,528; Belleville, Belleville General, 44,708,386; Blind River, St. Joseph's General, 4,882,831; Bracebridge, South Muskoka Memorial, 11,146,543; Brampton, Peel Memorial, 73,335,827; Brantford, Brantford General, 39,565,393; St. Joseph's Hospital, 14,644,068; Brockville, Brockville General, 16,292,286; St. Vincent De Paul Hospital, 8,894,347; Burlington, Joseph Brant Memorial, 43,659,780; Cambridge, Cambridge Memorial, 35,823,423; Campbellford, Campbellford Memorial, 6,816,960; Carleton Place, Carleton Place and District Memorial, 3,794,692; Chapleau, Chapleau General, 2,953,716; Chatham, Public General Hospital, 28,156,552; St. Joseph's Hospital, 18,110,965; Chesley, Chesley and District Memorial, 1,650,937; Clinton, Clinton Public Hospital, 5,005,160; Cobourg, Cobourg District General, 10,641,131; Cochrane, Lady Minto Hospital, 6,549,198; Collingwood, General and Marine Hospital, 11,570,220; Cornwall, Cornwall General, 18,330,399; Hotel Dieu Hospital, 22,238,331; MacDonell Memorial, 2,814,244; Deep River, Deep River Hospital, 3,058,282; Dryden, Dryden District General, 6,934,640; Dunnville, Haldimand War Memorial, 6,049,576; Durham, Durham Memorial, 2,751,609; Elliot Lake, St. Joseph's General, 10,112,409; Englehart, Englehart and District, 2,792,792; Espanola, Espanola General, 4,479,470; Exeter, South Huron Hospital, 3,200,387; Fergus, Groves Memorial Community, 7,847,148; Fort Erie, Douglas Memorial, 7,141,798; Fort Frances, Riverside Health Care Facility, 12,997,805; Geraldton, Geraldton District, 5,005,543; Goderich, Alexandra Marine and

General, 9,723,148; Grimsby, West Lincoln Memorial, 9,377,221; Guelph, Guelph General, 25,964,869; St. Joseph's, 24,087,953; Hagersville, West Haldimand General, 5,919,966; Halton Hills, Georgetown and District Memorial, 11,021,555; Hamilton, Chedoke-McMaster Hospitals, 134.517.884; Hamilton Civic Hospital, 177,729.278; St. Joseph's Hospital, 116.857,872; St. Peter's Hospital, 17,383,860; Hanover, Hanover and District Hospital, 7,832,832; Hawkesbury, Hawkesbury and District General, 10,977,759; Hearst, Notre Dame Hospital, 7,237,048; Hornepayne, Hornepayne Community, 2,283,782; Huntsville, Huntsville District Memorial, 11,496,109; Ingersoll, Alexandra Hospital, 6,899,765; Iroquois Falls, Anson General Hospital, 4,230,058; Kapuskasing, Sensenbrenner Hospital, 8.672,126; Kemptville, Kemptville District Hospital, 4,535,198; Kenora, Lake-of-the-Woods Hospital, 14,048,379; Kincardine, Kincardine and District General, 5,461,493; Kingston, Hotel Dieu Hospital, 45,274,491; Kingston General, 90,217,216; Ongwanada Hospital, 2,463,577; St. Mary's-ofthe-Lake, 13,688,177; Kirkland Lake, Kirkland Lake and District, 12,227,543; Kitchener, Freeport Hospital, 22,973,924; Kitchener-Waterloo Hospital, 75,732,891; St. Mary's General, 38,174,880; Learnington, Learnington District Memorial, 12,746,676; Lindsay, Ross Memorial, 22,514,264; Listowel, Listowel Memorial, 6,477,999; Little Current, Manitoulin Health Centre, 6,898,075; London, Parkwood Hospital, 26,755,794; St. Joseph's Health Centre, 100,360,188; St. Mary's Hospital, 10,866,629; University Hospital, 100,791,966; Victoria Hospital, 176.148.726; Manitouwadge, Manitouwadge General, 2,205,248; Marathon, Wilson Memorial General, 2,485,049; Markdale, Centre Grey General, 3,446,838; Markham, Markham Stouffville Hospital, 10,944,500; Matheson, Bingham Memorial, 2,875,120; Mattawa, Mattawa General, 2,937,200; Meaford, Meaford General, 5,181,737; Midland, Huronia District Hospital, 12,981,415; Milton, Milton District Hospital, 11,677,375; Mississauga, Credit Valley Hospital, 70,408,545; Mississauga Hospital, 78,965,138; Moosonee, James Bay General, 5,469,193; Mount Forest, Louise Marshall Hospital, 3,826,227; Napanee, Lennox and Addington County, 7,675,743; New Liskeard, Temiskaming Hospital, 11,325,988; Newbury, Four Counties General, 4,184,515; Newcastle, Bowmanville Memorial Hospital, 12,085,914; Newmarket, York County, 46,879,828; Niagara Falls, Greater Niagara General, 36,432,311; Niagara-on-the-Lake, Niagara Hospital, 2,692,593; Nipigon, Nipigon District Memorial, 2,746,965; North Bay, North Bay Civic Hospital, 22,395,531; North Bay and District Health Centre, 109,100; St. Joseph's General Hospital, 20,068,897; Oakville, Oakville-Trafalgar Memorial, 41,770,050; Orangeville, Dufferin Area Hospital, 11,063,881; Orillia, Orillia Soldiers' Memorial, 27,836,737; Oshawa, Oshawa General, 79,010,887; Ottawa, Children's Hospital of Eastern Ontario, 56,053,658; Elisabeth Bruyere Health Centre, 18,836,608; Hospital Montfort, 27,867,315; Ottawa Civic, 167,387,881; Ottawa General, 89,343,748; Perley Hospital, 11,345,988; Queensway-Carleton Hospital, 31,268,936; Riverside Hospital, 30,769,920; Royal Ottawa Rehabilitation Unit, 15,643,648; Salvation Army Grace, 21,957,074; St. Vincent, 31,228,904; Owen Sound, Grey Bruce Regional Health Unit, 45,973,764; Palmerston, Palmerston General, 3,489,159; Paris, Willett Hospital, 6,460,504; Parry Sound, Parry Sound General, 9,898,899; St. Joseph's, 4,260,642; Pembroke, Pembroke Civic, 10,773,998; Pembroke General, 13,577,621; Penetanguishene, Penetanguishene General, 7,095,903; Perth, Great War Memorial, 7,367,910; Peterborough, Peterborough Civic, 45,061,658; St. Joseph's General, 29,261,747; Petrolia, Charlotte E. Englehart Hospital, 6,940,909; Picton, Prince Edward County Memorial, 6,367,948; Port Colborne, Port Colborne General, 9,175,226; Port Hope, Port Hope and District, 4,859,304; Red Lake, Margaret Cochenour Memorial, 3,373,992; Renfrew, Renfrew Victoria Hospital, 7,925,271; Richmond Hill, York Central, 39,260,502; Sarnia, Sarnia General, 34,681,631; St. Joseph's, 28,195,797; Sault Ste. Marie, Plummer Memorial Public, 34,548,705; Sault Ste. Marie General Hospital, 29,708,981; Scugog, Community Memorial, 5,095,520; Seaforth, Seaforth Community, 4,063,355; Shelburne, Shelburne District, 2,538,042; Simcoe, Norfolk General, 17,967,703; Sioux Lookout, Sioux Lookout General, 3,760,682; Smiths Falls, Smiths Falls Community, 12,890,648; Smooth Rock Falls, Smooth Rock Falls Hospital, 2,642,289; Southampton, Saugeen Memorial, 3,720,771; St. Catharines, Hotel Dieu Hospital, 36,561,635; St. Catharines General, 45,646,155; St. Mary's, St. Mary's Hospital, 4,098,748; St. Thomas, St. Thomas Elgin General, 33,798,386; St. Catharines, Shaver Hospital Chest Disease, 7,675,821; Stratford, Stratford General, 28,568,924; Strathroy, Strathroy Middlesex General, 12,025,576; Sturgeon Falls, West Nipissing General, 9,406,859; Sudbury, Laurentian Hospital, 39,698,061; Sudbury General, 41,240,152; Sudbury Memorial, 32,202,346; Sudbury Memorial Hospital, Copper Cliffe, 383,438; Terrace Bay, McCausland Hospital, 2,872,001; Thornhill, Vaughan Glen, 6,320,638; Thunder Bay, General Hospital of Port Arthur, 27,284,869; Hogarth-Westmount Hospital, 11,487,377; McKellar General, 40,635,086; St. Joseph's General, 22,279,719; Tillsonburg, Tillsonburg District Memorial, 12,943,049; Timmins, Porcupine General, 5,437,321; St. Mary's General, 23,850,140; Timmins District, 370,257; Toronto, Baycrest, 31,216,290; Bloorview Children's Hospital, 9,762,655; Casey House c/o St. Michael's, 2,538,000; Central Hospital, 16,435,343; Clarke Institute, 25,143,456; Doctor's Hospital, 32,051,398; Donwood Institute, 4,836,831; Etobicoke General, 53,640,885; Hillcrest, 5,454,048; Hospital for Sick Children, 173,733,549; Hugh MacMillan

Medical Centre, 12,268,966; Humber Memorial, 39,098,797; Lyndhurst, 8,339,943; Mount Sinai, 103,141,423; North York Branson, 50,251,618; North York General, 65,160,353; Northwestern General, 33,762,325; Orthopaedic and Arthritic Hospital, 14,120,293; Princess Margaret, 54,257,346; Providence Hospital, 18,987,497; Queen Elizabeth, 39,193,705; Queensway General, 39,651,409; Riverdale, 41,269,913; Runnymede, 7,103,526; Salvation Army Grace, 9,487,332; Scarborough Centenary, 85,633,656; Scarborough General, 81,086,212; Scarborough Grace General, 43,255,135; St. Bernard's Convalescent, 2,046,077; St. John's, 10,889,621; St. Joseph's Health Centre, 88,781,756; St. Michael's Hospital, 132,771,093; Sunnybrook Medical Centre, 161,906,155; Toronto East General, 91.658.395; Toronto General, 197.185.615; Toronto Western, 136.712.137; Wellesley, 101.077.106; West Park Hospital, 29,891,959; Women's College, 62,556,115; York Finch General, 38,912,807; Trenton, Trenton Memorial, 14,574,654; Uxbridge, Cottage Hospital, 4,562,226; Walkerton, County of Bruce General, 7,634,198; Wallaceburg, Sydenham District, 9,220,088; Wawa, Lady Dunn, 3,056,587; Welland, Welland County General, 31,777,097; Whitby, Whitby General, 9,963,882; Wiarton, Bruce Peninsula Health Service, 4,072,470; Winchester, Winchester District Memorial, 10,522,431; Windsor, Hotel Dieu of St. Joseph, 48,237,416; Metropolitan General, 43,559,918; Salvation Army Grace, 35,945,469; Western (I.O.D.E. Unit), 37,430,202; Western Riverside, 9,313,348; Wingham, Wingham and District, 7,599,482; Woodstock, Woodstock General, 21,695,841;

Operation of Related Facilities (\$274,078,176):

Belleville, Belleville General Hospital, 427,300; Brampton, Peel Memorial Hospital, 341,000; Brantford, Lansdowne Children's Centre, 540,200; Cambridge, Cambridge Memorial Hospital, 168,500; Chatham, Kent County Children's Treatment Centre, 844,930; St. Joseph's Hospital, 120,606; Cobourg, Sidbrook Private Hospital, 1,155,222; Cornwall, Cornwall General Hospital, 476,114; Guelph, Homewood Sanitarium (9020) 20,274,161; Hamilton, Chedoke-McMaster Hospitals, 435,369; Kingston, Institute of Psychotherapy, 599,313; Kingston General Hospital, 330,000; Kitchener, Kitchener-Waterloo Hospital, 239,500; Rotary Children's Centre, 1,534,000; Lakefield, Lakefield Private Hospital, 278,965; London, Grace Villa, 2,287,488; Thames Valley Children's Centre, 2,858,681; The Dale Home, 210,300; Victoria Hospital, 842,000; Mississauga, Erinoak Children's Treatment Centre, 1,880,705; Moonsonee, Moose Factory General Hospital, 3,576,605; Newmarket, York County Hospital, 193,400; Niagara Falls, Greater Niagara General Hospital, 179,600; North Bay, North Bay Civic Hospital, 175,363; Oshawa, Grandview Children's Treatment Centre, 1,188,800; Oshawa General Hospital, 208,200; Ottawa, Canadian Hospital Association, 161,757; Canadian Red Cross Society, 47,786,950; Children's Hospital of Eastern Ontario, 995,595; Canadian Red Cross Society, 19,009,000; M.I.S. Project, 244,001; National Defence Medical Centre, 7,922,038; Ottawa Children's Treatment Centre, 1,541,907; Ottawa General Hospital, 407,020; Ottawa Royal (Psychiatric) Hospital, 20,399,380; Penetanguishene, Beechwood Private Hospital, 472,927; Perth, Wisemans Private Hospital, 930,705; Peterborough, Five Counties Children's Treatment Centre, 1,299,889; Peterborough Civic Hospital, 245,200; Richmond Hill, York Central Hospital, 152,900; Sarnia, Sarnia and District Children's Centre, 955,395; Sault Ste. Marie, Plummer Memorial Public Hospital, 239,200; Rotary Children's Centre, 557,726; Sioux Lookout, Nursing Stations, 955,552; Sioux Lookout Federal Hospital, 3,139,667; St. Catharines, Niagara Peninsula Children's Centre, 1,128,200; Niagara Peninsula Rehabilitation, 2,464,106; Sudbury, Laurentian Hospital, 131,110; Sudbury Algoma Hospital, 5,708,301; Thornhill, Shouldice Hospital, 2,318,730; Thorold, Maplehurst Hospital, 835,762; Thunder Bay, Association Des Francophones, 110,162; George Jeffrey Children's Treatment Centre, 791,791; McKellar General Hospital, 205,314; Timmins, Cochrane Temiskaming Association, 537,681; Toronto, Bellwood Health Services Inc., 1,196,311; Canadian Standards Association, 122,400; Clarke Institute of Psychiatry, 151,908; Dewson Private Hospital, 802,007; Don Mills Surgical Unit Limited, 957,289; Hospital for Sick Children, 909,393; Hugh MacMillan Medical Centre, 520,168; M.O.R.E., 1,452,068; North York General Hospital, 923,600; Ontario Cancer Treatment Operations, 23,976,088; Ontario Cancer Control, 65,930,110; Ontario Hospital Association, 3,792,193; Princess Margaret Hospital, 110,800; Scarborough Centenary Hospital, 166,100; Scarborough General Hospital, 161,900; St. Joseph's Infirmary, 1,114,811; Sunnybrook Medical Centre, 270,400; Toronto Rehabilitation Centre, 4,053,900; University of Toronto-Eye Bank, 284,600; 570081 Ontario Ltd., (Institute of Traumatic Restorative Surgery), 308,794; Welland, Welland County General Hospital, 258,841; Windsor, Children's Rehabilitation Centre of Essex, 814,319; Metropolitan General Hospital, 152,661; Remedial Speech Children's Treatment Centre, 204,499; Western Hospital Centre (IODE), 112,100; Woodstock, Woodstock General Hospital, 225,300; Woodstock Private Hospital, 602,306; Accounts under \$100,000 — 1,813,822.

Less: Recoveries from Other Ministries and Agencies (\$324,800): Workers' Compensation Board, 324,800.

Grants to Compensate for Municipal Taxation (\$4,045,650): Accounts under \$100,000 — 4,045,650.

Clinical Education (\$175,417,198):

Collingwood, General and Marine Hospital, 107,328; Cornwall, Cornwall General Hospital, 133,465; Fort Frances, Riverside Health Care, 110,336; Hamilton, Chedoke-McMaster Hospitals, 17.617.024; Hamilton Civic, 1,235,452; McMaster University, 1,575,466; St. Joseph's Hospital, 957,373; Kenora, Lake-of-the-Woods Hospital, 168,448; Kingston, Hotel Dieu Hospital, 2,408,925; Kingston General Hospital, 11,949,111; Queen's University, 566,254; London, Parkwood Hospital, 111,008; St. Joseph's Health Centre, 5,346,303; University of Western Ontario, 1,037,604; University Hospital, 6,145,654; Victoria Hospital, 10,853,034; Mount Brydges, Southwest Middlesex Health Centre, 509,159; Ottawa, Children's Hospital of Eastern Ontario, 15,623,458; Elisabeth Bruyere Health Centre, 918,131; Ottawa Civic Hospital, 2,136,818; Ottawa General Hospital, 1,901,314; Royal Ottawa Rehabilitation Unit, 492,917; University of Ottawa, 1,241,303; Sturgeon Falls, West Nipissing General, 116,726; Thunder Bay, McKellar General Hospital, 246,720; Toronto, Clarke Institute of Psychiatry, 821,462; Doctors Hospital, 494,357; Hospital for Sick Children, 2,020,587; Mount Sinai Hospital, 1,675,431; North York Branson Hospital, 369,688; North York General Hospital, 827,627; Post Graduate Payroll Toronto General, 49,916,756; Princess Margaret Hospital, 520,203; Scarborough General Hospital, 523,212; St. Michael's Hospital, 2,434,741; Sunnybrook Medical Centre, 2,673,121; Toronto General Hospital, 6,929,100; Toronto Institute of Medical Technology, 9,702,678; Toronto Western Hospital, 2,285,913; University of Toronto, 3,931,780; Wellesley Hospital, 1,848,069; Women's College Hospital, 1,039,996; Women's Directorate, 3,130,083; Wingham, Wingham and District Hospital, 103,365; Accounts under \$100,000 — 659,698.

Grants to Compensate for Municipal Taxation - Psychiatric Hospitals (\$362,325).

Extended Care Program (\$424,193,917).

Payments made for care provided by physicians and practitioners under the Ontario Health Insurance Plan (\$4,243,998,789):

Ontario Drug Benefit Plan (\$642,077,665).

Health Promotion Program (\$2,500,074):

Ontario Prevention Clearing House, 471,561; Accounts under \$100,000 — 2,028,513.

Home Care Assistance (\$305,254,392):

Hastings and Prince Edward, 8,752,890; Peel Regional, 10,045,473; Brant County, 5,289,029; Leeds, Grenville, 5,664,184; Halton Region, 8,064,875; Kent-Chatham, 3,943,123; Huron County, 1,529,982; Eastern Ontario, 10,473,196; Wellington-Dufferin, 7,888,774; Hamilton-Wentworth, 18,761,137; Muskoka-East Parry Sound, 2,794,239; Northwestern, 2,735,228; Kingston, Frontenac, 7,850,403; Timiskaming, 1,255,677; Haliburton, Kawartha, Pine Ridge District, 7,599,469; Middlesex-London, 11,547,048; Simcoe County, 9,155,966; York Regional, 6,728,324; North Bay and District, 3,441,159; Durham Region, 7,193,424; Ottawa Carleton, 32,583,363; Grey-Bruce, 5,653,318; Parry Sound, 1,374,021; Renfrew County, 5,519,430; Peterborough, 4,281,530; Sarnia Lambton, 3,491,554; Algoma, 3,406,286; Haldimand-Norfolk, 5,670,248; Niagara Region, 7,952,962; Elgin-St. Thomas, 1,883,904; Perth County, 1,652,976; Sudbury and District, 6,796,633; Thunder Bay, 4,233,037; Porcupine, 2,663,225; Metropolitan Toronto, 58,975,506; Waterloo Regional, 6,269,372; Windsor-Essex, 9,540,798; Oxford County, 2,592,629.

Arthritis Society - Ontario Division (\$3,108,178).

Placement Coordination Services (\$4,317,718):

Brampton, Peel Regional, 353,766; Brantford, Victorian Order of Nurses, 113,569; Brockville, Leeds, Lanark and Grenville, 108,566; Chatham, Victorian Order of Nurses, 200,577; Cornwall, Eastern Counties, 126,552; Guelph, St. Joseph's Hospital, 195,456; Hamilton, Victorian Order of Nurses, 281,959; Kitchener, St. Mary's General Hospital, 302,966; London, Victorian Order of Nurses, 497,997; Niagara Falls, Niagara Placement Coordination, 234,651; Oakville, Placement Coordination Service, 121,576; Oshawa, Durham Region Placement Coordination, 139,266; Ottawa, Ottawa-Carleton Placement Coordination, 396,866; Sarnia, Victorian Order of Nurses, 190,472; Sault Ste. Marie, Victorian Order of Nurses, Algoma, 173,580; Simcoe, Norfolk General Hospital, 145,739; Thunder Bay, Thunder Bay District Placement, 210,117; Toronto, Placement Coordination Service

Program, 162,650; Windsor, Victorian Order of Nurses, 129,677; Accounts under \$100,000 — 231,716.

Underserviced Area Plan (\$8,308,849):

Canadian National Institute for the Blind, 104,590; Nipigon District Memorial Hospital, 135,678; Northern Outreach Program, 699,400; Northwestern Health Unit, 136,401; Parry Sound District General Hospital, 173,358; Sudbury General Hospital, 104,576; J. E. H. Von Herbing, 105,896; University of Western Ontario, 105,193; The Wright Clinic, 112,886; Accounts under \$100,000 — 6,630,871.

Northern Travel Program (\$9,564,225).

Provincial Aid re Homes for Special Care (\$82,535,023).

Community Mental Health Facilities (\$106,657,977):

Alliston, Stevenson Memorial Hospital, 243,215; Atikokan, Atikokan General Hospital, 191,992;

- Barrie, Barrie Housing Program, 114,453; Co-operative Housing Program, 151,636; Royal Victoria Hospital, 660,457; Belleville, Belleville General Hospital, 660,205; Community Mental Health Program, 374,164; Youth Habilitation (Quinte),170,020; Bracebridge, Community Mental Health Services, 1,007,750; Brampton, Friends and Advocates-Peel, 197,229; Peel Memorial Hospital, 676,842; Brantford, Alternatives, 133,143; Brantford General Hospital, 126,542; Brantford Psychiatric Day Therapy, 258,937; Ethnic Counselling Network, 135,877; Brockville, Brockville Friendship Centre, 294,203; Leeds and Grenville Community Mental Health, 197,204; Leeds Grenville Phased Housing, 388,659; Burlington, Joseph Brant Memorial Hospital, 603,338; Summit Halfway House Inc., 510,211;
- Cambridge, Cambridge Memorial Hospital, 556,523; Chatham, Mental Health Kent Co-Operative, 260,857; Post Hospital Assertive Community Program, 139,247; Public General Hospital, 492,559; William House, 415,809; Cobourg, Cobourg District General Hospital, 428,310; Cochrane, Minto Counselling Expansion, 526,747; Collingwood, General and Marine Hospital, 321,391; Cornwall, Chez Soi Residence, 261,814; Cornwall General Hospital, 1,055,468;
- Downsview, Community Occupational Therapy Association, 1,748,280; Youth Clinical Service, 383,928; Dryden, Dryden District General, 275,321; Dunnville, True Experience Cayuga, 140,314; True Experience Housing, 294,071;
- Etobicoke, Mental Health Centre, 524,420; Friends and Advocates Centre, 215,713;
- Fort Frances, Anishinabeg Intervention Service, 182,646; Canadian Mental Health Association Clubhouse, 187,630; Riverside Health Care Facility, 545,183;
- Geraldton, North of Superior Community Mental Health, 459,932; Goderich, Alexandra Marine and General, 344,256; Guelph, Community Mental Health Council, 2,069,948; Guelph/Wellington Group Home, 127,520; Homes for Psychiatric Rehabilitation, 231,144; One to One Support Program, 142,812;
- Hamilton Program for Schizophrenia, 1,295,916; Mental Health Promotion, 254,914; Regional Medical
   Association, 633,451; St. Joseph's Hospital, 1,550,263; Supportive Housing Program, 204,306;
   Wellington Psychiatric Outreach, 359,325; Hawkesbury, Hawkesbury and District General, 658,290;

Inglewood, Peace Ranch, 285,288;

Kapuskasing, Hearst/Kapuskasing/Smooth Rock Counselling Service, 566,361; Supportive Independent Living, 366,228; Kenora, Kenora Community Residential Resources, 322,006; Lake-of-the-Woods Hospital, 815,391; Kingston, Community Activity Centre, 207,283; Kingston Friendhsip Homes Inc., 249,723; Mental Health Home Services, 549,503; Kirkland Lake, Community Contact/Community Mental Health Association, 155,891; Timiskaming Mental Health Program, 528,027; Kitchener, Cambridge Club, 115,837; Kitchener-Waterloo Hospital, 744,677; Waterloo Regional Homes, 523,987;

- Lindsay, Lindsay L1 Support Housing, 298,871; Ross Memorial Hospital, 370,364; London, Extended Campus Programs University of Western Ontario, 413,903; University Hospital, 633,598; Victoria Hospital, 307,021; Western Ontario Therapeutic, 1,079,303; Wotch Exeter Centre, 200,850; Wotch Activity Learning Centre, 138,655; Wotch Housing Program, 162,388; Wotch Permanent House, 151,407; Lucan, Crest Centre, 647,535;
- Midland, Wendat Committee Support Program, 171,876; Milton, North Halton Mental Health Program, 436,293; Mississauga, Credit Valley Hospital, 252,699; Mississauga Hospital, 1,026,211; Supportive Housing In Peel, 1,626,192; Moosonee, James Bay General Hospital, 305,432;
- Napanee, Lennox and Addington County, 167,365; Newmarket, Anglican Houses, 109,852; Co-ordinating Advisory Committee, 164,403; New Directions, 182,150; York County Hospital, 141,290; York Regional Mental Health, 232,269; York Support Services, 290,186; Niagara Falls, Greater Niagara General, 260,970; North Bay, Case Management Program, 261,202; Crisis Centre, 292,097; Drop In Social Centre Program, 543,068; Drop-In Centre, 166,256; North Bay Housing Community Mental Health Association, 200,618; North York, Friends and Advocates of North York, 216,298;
- Oakville, Halton Work Programme, 403,247; Oakville Re-entry Homes, 193,608; Oakville-Trafalgar Memorial, 457,878; Oasis, 182,338; Orillia, Orillia Soldiers' Memorial, 450,305; Oshawa, Community Involvement and Volunteer Program, 148,932; Housing Program Co-operative Residence, 1,004,836; Oshawa General Hospital, 978,311; Whitby Clubhouse, 267,875; Ottawa, Causway Work Centre II, 328,180; Children's Hospital of Eastern Ontario, 116,707; Community Progress, 321,726; Family Service Centre Social, 185,818; Hebergement Renaissance, 128,043; Hopital Montfort, 513,316; Northern Ontario Francophone, 524,918; Ottawa Civic Hospital, 104,438; Ottawa General Hospital, 1,015,788; Queensway-Carleton Hospital, 116,708; Salus Corporation Residential Care, 851,418; Owen Sound, Bruce Primary Counselling, 245,354; Community Network Support Team, 158,769; Grey Bruce Community Housing, 141,348; Grey Bruce Housing Project, 164,289; Grey Primary Counselling, 157,398; Grey-Bruce Community Health, 202,678; Grey-Bruce Mental Health System, 111,949; Union Place, 254,273;
- Pembroke, Pembroke General Hospital, 466,548; Renfrew County and District Health, 142,112; South Renfrew Mental Health, 155,781; Peterborough, Peterborough Civic Hospital, 896,555; Supervised Housing Level I, 238,831;
- Red Lake, Margaret Cochenour Memorial, 244,218; Renfrew, Renfrew Victoria Hospital, 192,956; Richmond Hill, York Central Hospital, 444,303;
- Sarnia, Community Integration Program, 266,270; Lambton Health Unit Community Mental Health, 126,299; Mental Health Sarnia Lambton, 120,101; Sarnia General Hospital, 454,961; Sault Ste. Marie, Algoma Community Psychiatric Case Management, 202,814; Canadian Mental Health (Sault Ste. Marie), 147,930; Club 84, 217,501; Plummer Memorial Public, 1,093,198; Scarborough, Mental Health Coordinating Group, 176,000; Simcoe, Abel Enterprises, 164,179; Adult Mental Services Haldimand, 515,787; Sioux Lookout, Sioux Lookout General Hospital, 225,946; Smiths Falls, Community Mental Health Service, 485,435; Southampton, Bruce Shoreline Family, 249,373; St. Catharines, Niagara Community Mental Health, 374,326; St. Catharines General Hospital, 265,832; St. Thomas, Community Mental Health Elgin Activity, 192,380; Mental Health Elgin Cooperative, 146,951; Stratford, Stratford General Hospital, 255,466; Strathroy, S.E.A.R.C.H. Community Services, 212,192; Sturgeon Falls, West Nipissing General Hospital, 318,899; Sudbury, Sudbury Algoma Hospital, 1,634,903; Sudbury General Hospital, 1,748,187; Sudbury Housing Program, 213,674; 3-C Centre, 205,526;
- Thunder Bay, Alpha Court Non-Profit Housing Corporation, 232,128; Alpha Court Non-Profit Housing, 273,790; Lakehead Psychiatric New Direction, 219,588; McKellar General Hospital, 208,643; Mental Health Cooperative Housing, 163,602; Rehabilitation Action Program, 155,799; Wequedong Lodge, 108,355; Timmins, C.M.H.A. Housing Program, 354,482; St. Mary's General Hospital, 393,155; Timmins Lifeline Program, 185,271; Toronto, Adjustment Into Society Inc., 227,935; Anglican House Transitional M12, 203,190; Anglican Houses York Region, 131,067; Baycrest Hospital, 714,457; Bayview Community Services, 247,264; Boundless Adventures Inc., 287,015; Case Management Hostels, 1,766,163; Co-ordinator Mental Health, 185,950; Community Housing Alternatives, 512,773; Connect Housing Service, 470,462; Drop-in-Centre, 187,000; East York Mental Health, 176,892; Eden House Program, 287,870; Etobicoke General Hospital, 382,332; Evac, Toronto, 269,873; George Brown College For Youth, 201,445; George Brown College Rehabilitation, 227,752; Gerstein Centre,

1,754,257; Getting In Touch, 122,410; Homeward Mental Health Project, 215,135; Hong Fook Mental Health Service, 596,767; Hospital for Sick Children, 748,241; Hostel Outreach Program, 143,761; Houselink Community Homes Inc., 1,148,226; Housing Etobicoke, 268,906; Humber House, Toronto, 229.522: Humber Memorial Hospital, 695,069; Incest Survivor Group, 147,274; Madison Avenue Residence, 1,056,084; Margaret Fraser House, 302,250; Mental Health Ontario Community Development, 2,098,244; Mental Health Program Placement, 746,034; Mount Sinai Hospital, 186,493; New Outlook Central Toronto, 547,982; North York Branson Hospital, 101,392; North York General Hospital, 399,607; Northwestern General Hospital, 564,317; Ontario Association Distress Centre, 217,058; Ontario Friends of Schizophrenia, 152,169; Opportunity for Advancement, 133,086; Parkdale Activity and Recreation, 644,510; Progress Place Club House, 890,146; Progress Place Co-operative Living, 301,250; Progress Place Co-operative, 388,303; Reena Foundation - Chai Tikva, 264,203; Regeneration House, 616,247; Rehabilitation Action Program, 269,884; Salvation Army Day Care, 354,591; Salvation Army Transition Employment Program, 140,231; Scarborough Apartments, 404,302; Scarborough CentenaryHospital, 455,025; Scarborough General Hospital, 402,667; Scarborough Grace General Hospital, 232,701; Self Help, 140,134; Seneca - Redirections, 167,193; Sistering, 401,038; St. Joseph's Health Centre, 429,816; St. Jude Homes for the Homeless, 279,157; Street Health Inc., 153,376; Sunnybrook Medical Centre, 371,697; Supportive Housing, 322,243; Supportive Housing Coalition, 280,260; Toronto East General Hospital, 1,231,772; Toronto General Hospital, 1,210,896; Trinity Square Cafe, 229,615; West Park Hospital, 207,926; Women's College Hospital, 665,419; Womens Counselling Referral, 249,180; Woodgreen Community Centre, 111,003; Work Adjustment Program - Clarke Institute, 302,412; York Finch General Hospital, 100,160;

Wallaceburg, Sydenham District, 122,916; Waterloo, Aftercare Service Co-ordination, 216,608; Victoria House - Social and Recreation, 132,391; Welland, Community Mental Health Association Welland Branch Region, 199,452; Gateway Residence of Niagara, 225,092; Niagara Housing Program, 284,866; Welland County General, 365,008; Weston, Etobicoke Mental Health, 272,369; Wiarton, Bruce Peninsula Co-operative Residence, 359,954; Willowdale, Bayview Apartments, 121,245; Windsor, Canadian Mental Health Cooperation, 260,729; Community Affirmative Management Program, 792,770; Psychiatric Support Services, 212,446; Western (I.O.D.E. Unit), 707,029; Windsor Y.M.-Y.W.C.A., 298,833; 24 Hour Support Program, 291,487. Accounts under \$100,000 — 4,437,797.

Ontario Mental Health Foundation (\$474,300).

Alcohol and Drug Dependency (\$45,243,877):

Aurora, Addiction Services for York, 210,816; Addiction Treatment Service, 263,587; Barrie, Royal Victoria Hospital, 531,445; Simcoe Outreach Services, 186,483; Simcoe Outreach Services, 180,027; Belleville, Addictions Training Assessment, 164,749; Bracebridge, Addiction Outreach for Muskoka, 168,480; Brampton, Assessment Referral Case Management 284,518; Peel Memorial Hospital, 229,724; Brantford, Alcohol/Drug Abuse Assessment Referral Centre 159,371; Brant Alcove Rehabilitation, 190,945; Brant County Youth Addiction, 134,972; Brockville, Brockville General Hospital, 109,041; Burlington, Halton Adapt Youth Program, 141,985; Halton Alcohol and Drug Addiction, 286,130; Carleton Place, Carleton Place Alwood Recreation, 490,690; Chatham, Kent City Alcohol Day Care, 297,936; Clinton, Huron Addiction Assessment, 154,595; Cornwall General Hospital, 509,043; Eastern Ontario Addictions, 176,503; Elliot Lake, Addiction Counselling, Family, 102,972; St. Joseph's General Hospital, 587,233; Geraldton, North of Superior Assessment, 208,429; Guelph, Alcohol Day Treatment Program, 637,695; Homewood Sanitarium (9020), 291,166; Stonehenge Therapeutic 571,832; Hamilton, Assessment and Referral Centre, 357,730; Alternatives For Youth, 265,648; Hamilton Civic Hospital, 950,531; Hamilton Detoxification Drop-in, 150,016; St. Joseph's Hospital, 429,251; Hearst, La Maison Renaissance Inc., 594,152; Kapuskasing, North Cochrane Addiction Service, 394,095; Kenora, Lake-of-the-Woods Hospital, 703,379; Sacred Circle-People Spirit, 315,639; Kingston, Alcohol Referral Centre, 245,604; Hotel Dieu Hospital, 543,917; Kirkland Lake, Harmony House Inc., 143,817; Kitchener, Alcontrol Homes, 325,132; Kitchener-Waterloo Hospital, 488,045; St. Mary's General Hospital, 262,380; London, St. Joseph's Health Centre, 480,415; Milton, Hope Place for Women, 410,161; Napanee, Lennox and Addington County, 223,628; North Bay, Nipissing Detox Centre; 476,380; Nipissing District Drug Alcohol, 209,176; St. Joseph's Centre Alcohol, 1,348,640; Opasatika, Maison Arc-en-ciel, 389,315; Ottawa, Amethyst Womens Addictions 316,613; Centretown Community Health, 272,452; Elisabeth Bruyere Health Centre, 708,382; Ottawa Royal (Psychiatric) Hospital, 739,179; Ottawa-Carleton Addiction Assessment, 259,138; Rideauwood Institute, 473,717; Youth Addiction Afterschool Program, 184,698; Owen Sound, Alcohol Assessment and Referral, 198,708; Grey Bruce Regional Health 510,375; Youth Addictions Services, 158,600; Pembroke, Alcohol and Drug Assessment, 131,408; Pathways Alcohol and Drug Counselling Service, 195,890; Perth, Tri-County Addictions, 232,331; Peterborough,

Fourcast Incorporated Substance Abuse, 134,863; Port Colborne, Port Colborne General, 662,002; Sarnia, Sarnia General, 150,067; Sault Ste. Marie, Alcohol Substance Abuse Rehabilitation, 190,706; Plummer Memorial Public, 612,672; Assessment and Referral, 317,075; Youth Addiction Treatment Centre, 315,837; Simcoe, Addiction Assessment, 179,786; Haldimand-Norfolk Youth Alcohol Program, 126.655; Norfolk General, 471.315; Sioux Lookout, Sioux Lookout General, 169.055; Smooth Rock Falls, Smooth Rock Falls, 460.677; St. Catharines, Community Alcohol/Drug Program, 216,652; Hotel Dieu Hospital, 996,476; Niagara Alcohol and Drug Assessment, 117,421; Niagara Alcohol and Drug Association, 215,508; St. Thomas, Thames Valley Addiction Referral, 198,812; Stratford, Perth Addiction Assessment, 261,877; Sturgeon Falls, West Nipissing General, 114,818; Sudbury, Northern Residential Treatment, 452,762; Robins Hill Aftercare Service, 170,135; Salvation Army Alcohol Service, 186,623; Sudbury Algoma Hospital, 1,148,435; Sudbury General Hospital, 150,000; Thamesville, Westover Treatment Centre, 686,667; Thunder Bay, St. Joseph's General Hospital, 2,021,794; Weendahmagen Alcohol/Drug Abuse, 312,000; Timmins, Jubilee Centre, 542,960; South Cochrane Addiction Service, 190,263; Toronto, Addiction Research Foundation, 642,840; Community Addictions Outreach Program, 201,503; Community Old Persons Alcohol, 142,711; Humber Memorial Hospital, 462,313; Jean Tweed Treatment Centre, 779,042; Renascent Fellowship, 2.443,722; St. Vincent De Paul Ozanam, 129,657; St. Joseph's Health Centre, 454,461; St. Michael's Hospital, 529,902; Toronto East General, 503,310; Toronto Western Hospital, 747,812; Y.M.C.A. Alcohol and Substance Abuse, 342,304; Vanier, Fraternity House Inc., 723,609; Maison Fraternité-Adolescent, 158,140; Welland, Homes for Reflection, 250,862; Williamstown, Mount Carmel House Treatment Centre, 406,239; Windsor, Brentwood Recovery Home, 824,969; Western Hospital Centre, 736,817; Woodstock, Maplewood Counselling, 175,836; Accounts under \$100,000 -1.455,006.

Addiction Research Foundation (\$32,382,465).

Official Local Health Agencies - Operating Grants under the Public Health Act (\$146,254,276):

Hastings and Prince Edward Counties Health Unit, 2.670.918; Muskoka-Parry Sound Health Unit, 2,035,363; Peel Regional Health Unit, 7,220,153; Brant County Health Unit, 2,267,984; Leeds, Grenville and Lanark District Health Unit, 2,671,582; Kent-Chatham Health Unit, 1,968,494; Huron County Health Unit, 1,192,652; Haliburton, Kawartha, Pine Ridge Health Unit, 2,936,081; Eastern Ontario Health Unit, 2,946,120; City of Etobicoke Health Unit, 2,561,207; Wellington-Dufferin-Guelph Health Unit, 2,096,069; Hamilton-Wentworth Health Unit, 6,738,366; Northwestern Health Unit, 2,509,006; Kingston, Frontenac, Lennox Health Unit, 2,771,194; Kingston Teaching Health Unit, 273,611; Timiskaming Health Unit, 1,469,779; Waterloo Regional Health Unit, 4,593,905; Middlesex-London Health Unit, 5,966,296; Simcoe County Health Unit, 4,751,859; York Regional Health Unit, 5,196,248; North Bay and District Health Unit, 2,194,409; Halton Regional Health Unit, 4,153,529; Durham Regional Health Unit, 3,993,101; Ottawa-Carleton Regional Health Unit, 10,422,298; Grey-Owen Sound Health Unit, 2,287,317; Renfrew County Health Unit, 2,324,663; Peterborough County Health Unit, 1,614,524; Lambton Health Unit, 2,209,576; Algoma Health Unit, 2,208,355; City of Scarborough Health Unit, 3,669,990; Haldimand-Norfolk Health Unit, 2,018,045; Elgin-St. Thomas Health Unit, 1,751,317; Niagara Region Health Unit, 4,901,456; Perth District Health Unit, 1,333,064; Sudbury and District Health Unit, 3,611,720; Sudbury Teaching Health Unit, 157,110; Thunder Bay District Health Unit, 2,639,807; Porcupine Health Unit, 3,074,605; Borough of East York Health Unit, 1,780,596; City of York Health Dept., 1,444,633; Toronto City Health Dept., 11,961,418; Bruce County Health Unit, 238,014; North York Health Unit, 5,648,270; Metro Windsor-Essex Health Unit, 4,131,361; Oxford County Health Unit, 1,575,648; Accounts under \$100,000 -72,563.

Family Planning (\$13,079,645):

Hastings and Prince Edward Counties Health Unit, 198,097; Muskoka-Parry Sound Health Unit, 133,523; Peel Regional Health Unit, 758,450; Brant County District Health Unit, 174,821; Leeds, Grenville and Lanark District Health Unit, 226,037; Kent-Chatham Health Unit, 196,666; Haliburton, Kawartha, Pine Ridge Health Unit, 161,312; Eastern Ontario Health Unit, 207,583; City of Etobicoke Health Unit, 311,386; Wellington-Dufferin-Guelph Health Unit, 208,269; Hamilton-Wentworth Health Unit, 611,360; Northwestern Health Unit, 268,096; Kingston, Frontenac and Lennox Health Unit, 222,813; Timiskaming Health Unit, 120,681; Waterloo Regional Health Unit, 372,508; Middlesex-London Health Unit, 481,661; Simcoe County Health Unit, 428,444; York Regional Health Unit, 441,464; North Bay and District Health Unit, 239,882; Halton Regional Health Unit, 294,972; Durham Regional Health Unit, 353,218; Ottawa-Carleton Regional Health Unit, 627,256; Grey-Owen Sound Health Unit, 133,319; Renfrew County Health Unit, 111,412; Peterborough County Health Unit, 170,705; Lambton Health Unit, 199,989; Algoma Health Unit, 168,967; City of Scarborough Health

Unit, 506,624; Haldimand-Norfolk Health Unit, 132,425; Elgin-St. Thomas Health Unit, 105,621; Niagara Regional Health Unit, 583,566; Sudbury and District Health Unit, 196,045; Thunder Bay District Health Unit, 247,684; Porcupine Health Unit, 222,512; Borough of East York Health Unit, 279,675; City of York Health Dept., 253,498; Toronto City Health Dept., 1,632,422; North York Health Dept., 516,231; Metro Windsor-Essex Health Unit, 349,060; Accounts under \$100,000 — 231,391.

Speech and Audiology Programs (\$3,621,625):

Barrie, Royal Victoria Hospital, 140,797; Bracebridge, Muskoka Spa, 203,263; Cornwall, Eastern Ontario Spa, 118,106; Guelph, St. Joseph's Hospital, 115,955; Kenora, Northwestern Spa, 335,401; Kirkland Lake, Timiskaming Spa, 158,883; Sault Ste. Marie, Algoma Spa, 161,528; Sudbury, Laurentian Hospital, 132,903; Thunder Bay, Thunder Bay Spa, 100,276; Timmins, Porcupine Spa, 228,137; Toronto, Canadian Hearing Society, 524,944; Speech Foundation of Ontario, 476,705; Speech and Stroke Centre, 296,175; Accounts under \$100,000 — 628,552.

Outbreaks of Diseases - costs and expenses (\$20,875,800):

Government Pharmacy Account, 20,399,668; Hospital for Sick Children, 163,773; National Food Distribution Centre for the treatment of Hereditary Metabolic Diseases Inc., 256,304; Accounts under \$100,000 — 56,055.

AIDS Prevention and Control (\$9,219,488):

Brampton, Peel Regional Health Unit, 488,501; Etobicoke, City of Etobicoke Health Unit, 130,544; Guelph, AIDS Committee of Guelph, 105,084; Hamilton, Hamilton AIDS Network 229,479; Hamilton-Wentworth Health Unit, 231,226; Kingston, Kingston AIDS Project, 105,776; Kitchener, AIDS Committee Cambridge, 114,388; Waterloo Regional Health Unit, 166,949; London, AIDS Committee of London, 196,441; Midllesex-London Health Unit, 158,851; Midhurst, Simcoe County Health Unit, 142,054; Newmarket, York Region Health Unit, 111,760; Oakville, Halton Region Health Unit, 157,053; Oshawa, Durham Regional Health Unit, 110,576; Ottawa, AIDS Committee of Ottawa, 263,031; Ottawa-Carleton Regional Health Unit, 186,265; Peterborough, Peterborough County Health Unit, 123,099; Scarborough, City of Scarborough, 246,505; St. Catharines, Niagara Regional Health Unit, 218,316; Sudbury, AIDS Committee of Sudbury, 145,129; Thunder Bay, AIDS Committee of Thunder Bay, 176,943; Thunder Bay District Health Unit, 106,464; Toronto, Addiction Research Foundation, 244,465; AIDS Committee of Toronto, 294,594; Borough of East York Health Unit, 133,126; Toronto City Health Department, 1,127,174; Toronto People With Aids Foundation, 193,714; Willowdale, North York Health Unit, 356,034; Windsor, AIDS Committee of Windsor, 173,000; Accounts under \$100,000 — 2,682,947.

Tuberculosis Prevention - costs and expenses (\$1,019,866):

Government Pharmacy Account, 920,429; Accounts under \$100,000 — 99,437.

Venereal Disease Control (\$391,094):

City of Toronto Health Unit, 100,720; Accounts under \$100,000 — 290,374.

Association of Local Official Health Agencies (\$182,252).

Ontario Council on Community Health Accreditation (\$53,570).

Ontario Public Health Association (\$78,000).

Miscellaneous Grants (\$8,000).

Laboratory Proficiency Testing - costs and expenses (\$2,053,775):
Ontario Medical Association, 2.053,775.

Payments to Ambulance Service Local Government (\$36,377,464):

Ancaster, Township of Ancaster, 176,742; Haliburton, Haliburton County Ambulance, 106,009; Longlac, Longlac Volunteer Ambulance, 318,389; Massey, Municipality of Massey Ambulance, 219,501; Minden, Haliburton County Ambulance, 596,688; Nakina, Nakina Volunteer Ambulance, 284,337; South River, South River Ambulance, 324,801; Toronto, Municipality of Metro Toronto Ambulance, 33,223,146; Wasaga Beach, Town of Wasaga Beach,427,235; White River, White River Ambulance, 144,054; Accounts under \$100,000 — 556,562.

Payments for Ambulance and Related Emergency Services (\$122,867,974): Public Hospitals and Private Operators:

> Aiax, Aiax and Pickering General, 925,486; Alexandria, Alexandria and District, 228,483; Alfred, Alfred and District Ambulance, 181,178; Alliston, Stevenson Memorial Hospital, 446,499; Almonte, Almonte General, 301,953; Amherstburg, Amherstburg Anderson, 246,947; Ancaster, Township of Ancaster, 121,899; Atikokan, Atikokan General, 125,557; Bancroft, 674109 Ontario Inc. (Ambulance), 424,167; Barrie, Royal Victoria, 2,016,312; Barry's Bay, St. Francis Memorial, 333,922; Beaverton, Beaverton Ambulance, 1,515,873; Belleville, Belleville General, 254,926; City Ambulance of Quinte Ltd., 1,268,357; Lasalle Ambulance Service, 374,620; Blind River, St. Joseph's General, 666,101; Bobcaygeon, Bobcaygeon Ambulance, 303,017; Bolton, Bolton and District, 202,371; Bracebridge, Muskoka Ambulance, 1,117,016; Bradford, Lewis Ambulance, 340,841; Brantford, Brant County Ambulance, 1,473,257; Brigden, Steadman Bros., 208,044; Brockville, Brockville General, 582,486; Burlington, Joseph Brant Memorial, 229,000; Cambridge, Cambridge Memorial, 1,027,750; Campbellford, Campbellford Memorial, 598,205; Carleton Place, Alan Barker Ambulance, 548,149; Chapleau, Chapleau General, 144,007; Chatham, Chatham and District, 2,056,063; Cobourg, Cobourg Ambulance Service, 167,851; Lakeshore Emergency Service, 696,671; Cochrane, Lady Minto Hospital, 299,465; Colborne, Rutherford's Ambulance, 221,151; Collingwood, McKechnie Ambulance Service, 748,321; Dashwood, Hoffmans Ambulance, 263,134; Deep River, Deep River Hospital, 192,073; Delhi, Murphy Ambulance, 162,422; Dryden, Dryden District General, 429,775; Dunnville, Haldimand War Memorial, 240,442; Durham, Durham Memorial, 285,191; Elliot Lake, St. Joseph's General, 223,879; Englehart, Englehart and District, 191,139; Espanola, Espanola General, 157,874; Forest, Forest District Ambulance, 315,180; Fort Frances, Riverside Health Care Facility, 812,964; Gananoque, Gananoque Provincial Ambulance, 366,683; Georgetown, Georgetown Volunteer Ambulance, 193,560; Geraldton, Fawcett Ambulance, 252,006; Glencoe, Lambton Middlesex/Glencoe, 439,549; Goderich, Alexandra Marine and General, 469,651; Grimsby, West Lincoln Ambulance, 419,926; Guelph, Royal City Ambulance, 1,377,053; Hagersville, West Haldimand General, 431,836; Haileybury, Buffam Ambulance, 522,388; Hamilton, Chedoke-McMaster Hospitals, 375,881; Flamborough District Ambulance, 395,335; Fleetwood Ambulance, 2,274,483; Hamilton Civic, 970,891; Superior Ambulance Service, 2,918,498; 501781 Ontario Ltd., 119,088; Hanover, Hanover and District, 246,932; Harrow, G. A. Smith and Sons Ambulance, 239,059; Hawkesbury, Noel Ambulance, 569,617; Hearst, Notre Dame, 285,966; Hornepayne, Hornepayne Community, 186,113; Huntsville, Huntsville District Memorial, 720,931; Ignace, Township of Ignace Ambulance, 146,388; Iroquois Falls, Anson General, 177,775; Kanata, Arnprior and Kanata Ambulance, 681,040; Kapuskasing, Sensenbrenner, 371,427; Kenora, Lake-of-the-Woods, 798,566; Kingston, Hotel Dieu, 2,302,959; Kirkland Lake, Kirkland Lake and District, 624,998; Kitchener, Kitchener-Waterloo Regional Ambulance, 1,923,297; Langton, Verhoeve Ambulance, 133,688; Leamington, Sunparlour Ambulance, 2,123,613; Lindsay, Lindsay and District Ambulance, 1,087,349; Listowel, Listowel Memorial, 440,209; Little Current, Manitoulin Ambulance, 680,454; London, Thames Valley Ambulance, 2,851,754; Thames Valley Medic-Aid Ltd., 119,088; Victoria Hospital, 551,862; Lucan, Lucan Ambulance, 194,644; Lyndhurst, North Leeds Ambulance, 143,425; Mactier, Jordan's Ambulance, 181,569; Manitouwadge, Manitouwadge General, 184,308; Marathon, Wilson Memorial General, 161,683; Markdale, Centre Grey General, 369,078; Matheson, Bingham Memorial, 180,474; Meaford, Meaford General, 459,402; Midland, Midland and District Ambulance, 812,440; Moosonee, James Bay General, 419,197; Mount Forest, Mount Forest District Ambulance, 308,691; Newmarket, York County, 847,439; Niagara Falls, Greater Niagara General, 178,169; Niagara-on-the-Lake, Niagara Hospital, 169,197; Nipigon, Nipigon District Memorial, 693,669; Nobleton, Nobleton Ambulance, 377,005; North Bay, North Bay Civic, 1,410,036; Northbrook, Northbrook Area Volunteer, 100,484; Oakville, District of Halton and Mississauga, 4,297,413; Orangeville, Dufferin Area, 652,904; Oshawa, Oshawa General, 228,860; Ottawa, Elisabeth Bruyere Health Centre, 1,077,632; Ottawa General, 397,948; Parham Ambulance, 254,505; Owen Sound, Owen Sound Emergency Service, 1,545,651; Palmerston, Palmerston General, 374,023; Parkhill, North Middlesex Ambulance Ltd., 192,178; Parry Sound, Parry Sound General, 709,070; Pembroke, Pembroke General, 1,475,316; Upper Ottawa Valley Ambulance, 288,137; Perth, Great War Memorial, 415,967; Peterborough, Peterborough Civic, 2,200,865; Petrolia, Petrolia District Ambulance, 154,010; Pickle Lake, Pickle Lake Volunteer Ambulance Service, 225,099; Port Colborne, Port Colborne Ambulance, 539,185; Port Rowan, Medical Centre Management Board Ambulance, 144,717; Prescott, Osgoode and District Ambulance, 342,330; St. Lawrence and District Ambulance, 3,460,945; Red Lake, Margaret Cochenour, 263,160; Rockland, Rockland and Orleans Ambulance, 911,261; Rodney, Rodney Ambulance, 358,689; Sarnia, Sarnia General, 960,698; Sault Ste. Marie, Plummer Memorial

Public, 1,452,887; Seaforth, Seaforth District Ambulance, 376,206; Shelburne, Shelburne District, 472.762; Simcoe, Green's Ambulance, 863,861; Sioux Lookout, Sioux Lookout General, 378,911; Smithville, Books Ambulance, 139,674; Smooth Rock Falls, Smooth Rock Falls Hospital, 123.460; St. Catharines, Hotel Dieu, 1,359,449; St. Mary's, St. Mary's Hospital, 209,144; St. Thomas, St. Thomas Elgin General, 753,496; Stratford, Stratford Ambulance, 273,357; Stratford General, 307,694; Strathroy, Denning Brothers Ambulance, 472,262; Streetsville, Lee Ambulance Service, 572,313; Sturgeon Falls, West Nipissing General, 310,106; Sudbury, Sudbury and District Ambulance, 2,829,590; Sudbury General, 121,558; 474181 Ontario Ltd., 135,163; Terrace Bay, McCausland Hospital, 129,648; Thedford-Gilpin, A696233 Ontario Ltd., 168,209; Thunder Bay, McKellar General, 295,967; Thunder Bay Ambulance Service, 1,946,221; Tillsonburg, Tillsonburg District Memorial, 938,868; Timmins, Porcupine Area Ambulance, 1,003,421; Toronto, Air and Out of Province Ambulance, 15,823,069; St. John's Ambulance, 332,435; Sunnybrook Medical Centre, 583,039; Trenton, Rushnell Ambulance, 585,885; Uxbridge, Cottage Hospital, 300,000; Uxbridge/Stouffville Ambulance, 865,090; Walkerton, County of Bruce General, 483,044; Wallaceburg, Sydenham District Hospital, 330,184; Wawa, Lady Dunn Hospital, 173,350; Whitby, Whitby Ambulance, 997,247; 528089 Ontario Inc., 108,730; Wiarton, Bruce Peninsula Health Service, 262,539; Wingham, Wingham and District Hospital, 361,405; Woodstock, Woodstock Ambulance Operating, 1,182,171; Zurich, Zurich Ambulance, 207,226; Accounts under \$100,000 — 3,516,929.

# Assistive Devices (\$78,086,280):

A V Medical Sales and Service Inc., 171,145; Aerocare Ltd., 175,930; Amherst Health Care Centre, 509,852; Artificial Eye Centre, 107,217; Audiology Centre, 151,830; Audiology Clinic, 131,420; A. G. Neale Ltd., 169,757; Bamford-Regis Ltd., 451,364; Beltone Hearing Aid Service, 315,787; Big V Drug Store, 134,553; Branston Hearing Aid Services Ltd., 528,482; Burrows Medical Oxygen Ltd., 530,967; Calmar Orthopaedics, 176,903; Canada Care Home Health Inc., 613,268; Canadian Centre For Prosthetics Inc., 138,328; Canadian Hearing Society, 1,705,441; Canadian Home Therapy Ltd., 186,656; Canadian Medical Gases Inc., 363,518; Capital Ostomy Corner, 174,073; Cardio-Pulmonary Services Inc., 392,406; Care-Plus, 777,529; Chedoke-McMaster Hospital, 1,045,480; Children's Hospital of Eastern Ontario, 253,626; City Hearing Aid Centre, 315,130; Clark Ostomy, 123,191; Continuing Care Medical Supplies, 133,381; Convalescent Supplies Inc., 344,082; Conval-Aid Inc., 765,463; Cowell Home Health Care and Fitness Supplies Inc., 694,368; Custom Orthotics of London, 211,505; Dales Pharmacy Ltd., 188,003; Dell Pharmacy, 223,994; Design Prosthetic Appliance Company, 150,765; Dominion Hearing Aid Clinic, 147,523; Don Mills Hearing Aids, 203,604; Doncaster Home Health Care Centre, 4,702,721; Durham Medical Ltd., 362,324; Erinoak Serving Young People With Physical Disability, 216,577; Futuremed Hospital Products Inc., 139,433; Gene Morell, 167,356; Gordner's Pharmacy Ltd., 116,982; Guardian Drug Mart, 117,034; G. A. Ingram Company Ltd., 685,079; Hamilton Prosthetics and Orthotics of London, 190,798; Handicaps Mobile Supplies and Repair, 593,529; Harwill Mobility Products, 405,614; Headley Medical Supplies, 402,271; Hearing Aid Dispensary of Burlington, 238,116; Hearing Clinic, 458,606; Hewitt Therapy Services Inc., 336,755; Home Health and Medical Supplies, 103,700; Hospital for Sick Children, 772,520; House of Kraft-Orthopaedic Institute Ltd., 218,828; Hugh Macmillan Medical Centre, 2,014,758; Hunt's Convalescent Equipment Ltd., 489,118; Inter-City Medigas Inc., 579,021; I.D.A. Pharmacy, 238,163; Jobst Service Centre, 114,552; Kawartha Orthopaedic Services, 255,105; Kingston General Hospital, 281,966; Kingston Oxygen and Medical Supply, 409,366; Lakeside Homecare Services Ltd., 121,727; Leamington Medical Supplies and Services, 104,626; Leckie Hearing Services, 200,280; London Audiology Consultants, 134,454; London Ear Clinic, 336,625; London Ostomy Centre, 419,286; London Prosthetics Company Ltd., 454,140; Major Medical Supplies Ltd., 1,128,555; Mark Sterling Medical Inc., 332,818; Master Medical Supply, 200,870; Meniece Home Health Care, 1,608,799; Medical Arts Pharmacy, 156,294; Medical Mart Supplies Ltd., 408,283; Medigas Ltd., 1,336,975; Metropolitan Toronto-Home Care Program, 353,699; Mississauga Hearing Aid Centre, 298,667; Mobility One Corporation, 324,193; Motion Specialties, 2,843,972; Multi-Medic, 936,649; Niagara Prosthetics and Orthotics, 452,011; North Bay Audiology Clinic, 143,106; North Eastern Amputee and Orthopaedic Supply Centre, 166,489; Ontario Orthopaedic Laboratories, 215,939; Ontario Ostomy Supply, 243,362; Orthopaedic Services, 855,705; Ottawa Carleton Regional Area Health Unit, 165,024; Oxy-Med Ltd., 206,891; Parker Pharmacy, 178,958; Paul Dunlop Hearing Aid Services, 103,608; Pharmashield Dispensary Ltd., 150,441; Princess Margaret Hospital, 103,424; Professional Hearing Services, 271,930; Professional Oxygen Care Inc., 173,384; Professional Respiratory Home Care Service Corporation, 413,459; Prosthetics Arts, 461,434; Prosthetics/Orthotics Ltd., 276,956; Protechnique Orthopaedic Appliance Laboratory, 362,436; Regional Hearing Consultants Inc., 354,984; Regional Municipality of Peel-Home Care Program, 131,159; Regional Municipality of Waterloo-Home Care Program, 112,455; Reid's Respiratory Services Company Ltd.,

274,924; Respircare Inc., 656,349; Robillard Hearing Aid Centres Ltd., 522,747; Royal Ottawa Rehabilitation Centre, 437,710; Sault Ste. Marie Audiology Doctors Building, 129,554; School of Optometry-Centre For Sight Enhancement, 301,155; Sheridan Hearing Aid Centre, 119,131; Shoppers Drug Mart, 1,050,725; Shopper's Home Health Care Centre, 640,155; Sound Communication, 258,719; Specialty Food Shop, 146,185; Spectrum Orthopaedic Services Inc., 170,765; Starkman Surgical Supply Ltd., 429,583; Stephen L. Grundy Company, 110,153; Sunnybrook Centre for Independent Living, 845,795; S. Stevens Home Care Products Ltd., 239,583; Thames Valley Children's Centre, 228,819; Therapy Supplies and Rental Ltd., 2,400,453; Thunder Bay Orthopaedic Inc., 429,675; Toronto Orthopaedic Appliance Services, 279,079; Truppe Health Care Products And Service Ltd., 396,384; T. Eaton Company Ltd., 154,514; Ultramatic Medical Mobility Inc., 652,446; Union Hearing Aid Centre Ltd., 369,304; Upper Canada Hearing and Speech Centre, 204,384; Ventor Inc., 274,715; Webb Ocular Prosthetics, 274,153; West Park Prosthetic Manufacturing Ltd., 681,540; Wilder Medical Supply Ltd., 223,723; W. Ross Macdonald School, 212,112; Accounts under \$100,000 — 20,410,846.

Canadian Diabetes Association (\$1,087,700).

## District Health Councils (\$10,896,193):

Barrie, County of Simcoe, 356,852; Brampton, Peel, 479,915; Brantford, Brant County, 280,494; Chatham, Kent County, 255,666; Cornwall, Eastern Ontario, 339,725; Fonthill, Niagara, 339,999; Guelph, Wellington-Dufferin, 457,617; Hamilton, Hamilton Wentworth, 468,389; Keewatin, Kenora Rainy River, 319,722; Kingston, Kingston Frontenac Lennox, 432,526; London, Thames Valley, 473,641; Oakville, Halton, 333,200; Oshawa, Durham Regional, 294,993; Ottawa, Ottawa-Carleton, 722,291; Owen Sound, Grey Bruce, 297,771; Parry Sound, West Muskoka-Parry Sound, 347,882; Peterborough, Haliburton-Kawartha, 313,660; Sarnia, Lambton, 282,865; Sault Ste. Marie, Algoma, 384,679; Smiths Falls, Rideau Valley, 275,540; Sudbury, Manitoulin-Sudbury, 392,460; Thunder Bay, Thunder Bay, 293,565; Timmins, Cochrane, 374,130; Toronto, Metro Toronto, 1,152,998; Townsend, Haldimand-Norfolk, 231,520; Waterloo, Waterloo, 297,185; Windsor, Essex County, 480,209; Accounts under \$100,000 — 216,699.

## Health Innovation Fund (\$2,394,552):

Lakeshore Area Multi-Services Project Inc., 168,325; McMaster University, 314,299; Ontario Mental Health Foundation, 500,000; Science North, 108,440; Sunnybrook Hospital, 103,417; The Toronto Hospital, 145,000; Accounts under \$100,000 — 1,055,071.

Total Other Payments	 
Total o moi i aj moi io	 

# Statutory (\$41,557)

## Minister's Salary (\$31,749)

Hon. E. Caplan	April 1, 1989 to March 31, 1990	31,749
----------------	---------------------------------	--------

## Parliamentary Assistant's Salary (\$9,808)

K. Keyes	April 1, 1989 to September 24, 1989	4,756
B. C. Grandmaitre	September 25, 1989 to March 31, 1990	5,052

## **Government Pharmacy Account**

## Purchases:

Abbott Laboratories Ltd., 474,422; Aberdeen Surgical Products, 63,349; Alcon Canada Inc., 93,294; Allied Medical Instruments Inc., 105,656; Apotex Inc., 467,630; Becton Dickinson Canada Inc., 78,611; Bio Nuclear Diagnostics Inc., 52,033; Bradcan Inc., 95,758; Bristol Laboratories of Canada, 47,864; Canadian Exim Corporation Ltd., 469,339; Canlab, 186,743; Ciba-Geigy Canada Ltd., 269,347; Colgate-Palmolive Canada, 238,815; Connaught Laboratories Ltd., 19,592,685; Cosmos Products Ltd., 53,108; Cyanamid Canada Inc., 301,455; Druggists' Corporation Ltd., 78,852; Eli Lilly and Company (Canada) Ltd., 41,737; Fisher Scientific Ltd., 58,710; Glaxo Canada Ltd., 379,653; Hoffman-La Roche Ltd., 126,541; Institut Armand-Frappier, 473,526; ICN Biomedicals Canada Ltd., 129,514; Ingram and Bell Inc., 154,783; Johns Scientific, 74,519; Kendall Canada, 87,991; Lander Company Canada Ltd., 401,216; Leeming-Pacquin, 79,812; Lilo Products, 41,099; McNeil Pharmaceutical (Canada) Ltd., 341,761; Medical Mart Supplies Ltd., 184,655; Medical Textiles Marketing Inc., 84,190; Medigas Limited, 51,880; Meditron (Ontario)

## MINISTRY OF HEALTH - Concluded

Corporation, 42,331; Merck Frosst Canada Inc., 1,273,252; Merrell Dow Pharmaceuticals (Canada) Inc., 690,996; Miles Laboratories Ltd., 41,997; Mirola Plastics Ltd., 40,316; Novopharm Ltd., 232,738; Odonto Corporation Ltd., 269,746; Parke-Davis Canada Inc., 304,472; Pfizer Canada Inc., 68,518; Pharmascience Inc., 386,626; Phoenix Biomedical, 43,399; Protector Canada Inc., 152,603; Purdue Frederick Inc., 88,150; Reckitt and Collman Canada Inc., 56,603; Rhone-Poulenc Pharma Inc., 663,901; Richards Packaging Inc., 52,941; A H Robins Canada Inc., 228,863; Rorer Canada Inc., 82,382; Rougier Inc., 61,842; Sancella Inc., 121,949; Sandoz Canada Inc., 135,792; Schering Canada Inc., 71,423; Searle Canada Inc., 175,644; Smith and Nephew Inc., 67,538; Squibb Canada Inc., 388,204; Starkman Surgical Supply Ltd., 85,860; J. Stevens and Son Company Ltd., 47,424; Taro Pharmaceuticals Inc., 180,101; Technilab Inc., 104,800; Upjohn Company of Canada, 99,464; Winthrop Laboratories, 73,343; Wyeth Ltd., 92,547; 3M Canada Ltd., 94,804; Accounts under \$40,000 — 1,149,294.

Government Pharmacy Account	33,050,411
Transferred to Revenue, re: Excess distribution and cash sales over purchases	494,285
Less: Distribution and cash sales	33,544,696

Summary of Expenditures		
Voted		
Salaries and Wages	422,512,646	
Employee Benefits	75,389,804	
Travelling Expenses	5,365,753	
Other Payments	13,624,655,270	
	1	14,127,923,473
Statutory		41,557
Total Expenditure, Ministry of Health		\$14,127,965,030

# MINISTRY OF HOUSING

Hon. John Sweeney, Minister Hon. Chaviva Hošek, Minister

#### DETAILS OF EXPENDITURE

#### Voted

## Salaries and Wages (\$55,525,132)

Temporary Help Services (\$2,697,825):

C. A. Direct Service, 42,593; DGS Group, 82,046; Information Systems Network, 55,682; Linda Kaye and Associates Inc., 204,929; Management Board of Cabinet, 1,131,536; Manpower Temporary Services, 62,307; Office Automation, 84,644; Office Overload, 102,985; P. D. Bureau (England), 110,633; Temporarily Yours, 58,756; Temporary Office Services Inc., 128,955; Victor Temporaries, 48,983; Profile Consultants, 45,246; Accounts under \$40,000 — 538,530.

## Employee Benefits (\$7,857,158)

Payments for: Canada Pension Plan, 742,799; Group Life Insurance, 88,263; Long Term Income Protection, 543,714; Ontario Health Insurance Plan, 440,847; Employer Health Tax, 235,384; Supplementary Health and Hospital Plan, 348,070; Dental Plan, 249,747; Public Service Pension Fund, 2,805,237; Unfunded Liability-Public Service Superannuation Fund, 283,342; Unemployment Insurance, 966,837; Accounts under \$40,000 — 15,728.

Other Benefits: Maternity Leave Allowances, 137,343; Attendance Gratuities, 67,177; Severance Pay, 637,918; Death Benefits, 21,125; Voluntary Exit Options, 302,474.

Workers' Compensation Board, 23,054.

Less: Recoveries From Other Ministries (\$51,901):
Accounts under \$40,000 — 51,901.

### Travelling Expenses (\$2,201,947)

Hon. J. Sweeney, 1,583; Hon. C. Hošek, 290; B. Nixon, 1,750; B. Davies, 5,679; G. Thompson, 1,520; R. Abbot, 8,756; T. Anderson, 7,689; D. Aziz, 7,722; J. Babineau, 10,366; V. Banton, 7,730; R. Beaupre, 15,062; S. Bodnar, 8,028; K. Bradica, 7,783; D. Carlson, 7,593; T. Casey, 9,437; S. Charlebois, 13,730; J. Childs, 11,962; A. Cox, 16,653; D. Davis, 14,423; D. Desmeules, 13,381; C. Doherty, 7,620; P. Donnelly, 21,182; A. Durbacz, 15,397; J. Dyl, 8,337; D. Forester, 15,544; S. Gillespie, 7,951; J. Girouard, 9,786; R. Hennessy, 9,142; B. Hill, 10,109; D. Hodgson, 8,833; S. Humphrey, 8,075; H. Kamphof, 12,889; D. Keil, 8,289; E. King, 11,525; M. Komendat, 9,570; P. Kuntz, 7,757; R. Lefebvre, 7,632; N. Leitch, 8,767; R. Marsden, 12,755; C. Martin, 30,583; G. McDerott, 8,508; H. Mcewen, 17,983; R. McKenzie, 7,824; R. Metzger, 8,294; J. Middaugh, 10,144; D. Prosia, 9,126; R. Purser, 16,175; M. Riopelle, 22,277; J. Roininen, 8,418; P. Schafft, 9,877; H. Snyder, 19,614; H. Speck, 8,540; V. St. Pierre, 11,806; A. Stein, 7,928; N. Stewart; 14,284; T. Studden, 16,954; T. Sunnasy, 8,663; B. Sutherland, 20,484; G. Tait, 15,720; M. Tate, 9,054; K. Tilden, 12,257; N. Trudel, 10,947; J. Uherec, 11,841; S. Upton, 9,805; S. Vickers, 12,235; R. Warner, 14,335; A. Wheeler, 7,917; M. Wilson, 14,662; Accounts under \$7,500—1,453,395.

## Other Payments (\$460,893,909)

Materials, Supplies, etc. (\$36,618,501):

ABS System Consultants Ltd., 67,597; Amanda Graphics Ltd., 243,063; Anderson Advertising, 62,627; Ansco Systems Consultants Inc., 61,306; Anthony A. Zoutman, 57,710; Anvon Sales Technology Inc., 89,911; Apple Canada Inc., 122,863; Associated Planning Consultants Ltd., 62,011; Avator Communications, 114,206; Bell Canada, 818,225; CM Inc., 75,065; Cadworks, 75,543; Café Coco, 50,430; Canada Mortgage and Housing Corporation, 86,108; Canada Post Corporation, 818,495; Canadian Media Solutions Ltd., 192,412; Candle Corporation, 42,700; Chartwell IRM Inc., 72,067; Churchill LePage and Company, 79,983; City of Toronto, 40,025; Clayton Research Associate Ltd., 108,515; Cole Division of Joyce Furniture, 53,691; College Park Management Office, 77,902; Comay Planning Consultants, 82,179; Compugen Systems Ltd., 1,111,745; Computer Assist, 85,775; Concord Graphics Inc., 59,214; Coopers and Lybrand, 61,920; Cottingham Place Properties Inc., 334,867; Crowntek Business Centre Inc., 44,584; Croydon, Furniture Systems, 48,589; DBT Consulting, 72,000; DH Consulting, 74,550; Dino Chiesa Consulting, 101,016; Ekos Research Associates Inc., 69,370; Electralert Ltd. 40,587; Ethnic Ad Inc., 184,650;

### MINISTRY OF HOUSING — Continued

Federation of Metro Tenant's Association, 81,881; Finspan Construction Ltd., 199,800; Firmware Inc., 71,558; Fliess Gates McGowan Easton, 40,792; Geller, Shedletsky and Weiss Inc., 52,200; Glen Appin Associates, 98,725; Global Upholstery Company Ltd., 58,501; Golden Sunsets Consulting, 69,600; Grand and Toy Ltd., 42,143; Hamilton Computer Sales and Rentals, 198,844; Hinds Brian Associates Ltd., 808.654; Information Technology Management, 45,442; Inter-City Paper Ltd., 272,169; International Business Forms, 46,313; International System Consultants, 87,313; James Mantle Consulting, 41,541; Kodak Canada Ltd., 41,572; L'Ecole de Langues de La Cité Inc., 208,053; Larden Muniak Consulting Inc., 43.971; Last Word Translations, 85,925; Leber and Rubes Inc., 44,800; Lincoln Graphics Inc., 61,526; Lingua Traductions/Gilles Tremblay, 92,967; Lintex Computer Group Inc., 84,000; MJF Computer Consulting, 41,454; Magna Informatics, 42,500; Maracle Press Ltd., 85,661; Maxima Computer Task Group Ltd., 72,080; McCann Computer Systems Ltd., 108,008; McNeely Tunnock Ltd., 51,480; Media Buying Services Ltd., 115,074; Mestech Consulting, 59,315; Metro Tenants Legal Services, 54,848; Ministries: Attorney General, 1,895,454; Government Services, 8,831,599; Management Board of Cabinet, 334,520; Moore Data Management Services, 199,250; Muirhead Stationers Inc., 94,488; National Computer Professionals Inc., 93,633; National Research Council of Canada, 95,028; Neucom Management Systems Inc., 46,768; Northern Communications Services, 48,207; Office Equipment Company of Canada Ltd., 54,924; Omnilan Division of Goldcrest Computer Systems, 101,507; Ontario Housing Corporation, 41,544; Ontario New Home Warranty Program, 50,000; Optimal Computer Services Ltd., 131,517; Perfect Printing Company Ltd., 116,573; Peter Hoaen Consulting, 72,504; Polaris Consulting Services, 82,180; Postage By Phone, 224,900; Precision Manufacturing Inc., 41,753; Professional Computer Consulting, 75,225; Program Elite Inc., 75,381; Purolator Courier Ltd., 134,136; Reff Inc., 608,126; Reic Ltd., 60,813; Remarkable Communications, 58,820; Rick Chard, 63,617; Robert Caplan, 55,725; Royal LePage Consulting Service, 88,000; S. Fowler Computer Consultant, 76,258; STM Systems Corporation, 3,805,380; Savin Canada Inc., 134,634; Sensyst Inc., 44,497; Standard Electric (Toronto) Ltd. 126,871; Stel Red Oak Inn, 56,443; Suter Keller Inc., 44,240; Swansea Computer Specialists, 73,160; Target Printing Corporation, 87,258; Telecompute Integrated Systems, 262,067; The Printing House, 88,914; The Regional Municipality of Peel, 82,782; The Trow Ltd., 94,006; Temporary Office Services Inc., 163,380; Touche Ross, 44,961; Vince The Mover, 81,065; W. P. Oliver and Associates, 113,000; Waldor Consulting Services, 86,813; Xerox Canada Inc., 665,260; York University, 78,980; Accounts under \$40,000 - 8,296,114.

Less: Recoveries from Other Ministries (\$99,319): Skills Development, 99,319.

Less: Recoveries from Other Activities within the Ministry, 916,666.

Grants, Subsidies, etc. (\$147,521,488):

Adult Cerebral Palsy Institute of Metro Toronto, 168,652; Ajax Municipal Housing Corporation, 409,169; Alexandria Non-Profit Housing Corporation, 141,651; Algoma Residential Co-operative Inc., 154,078; All Saints Homes For Tomorrows Society, 538,982; Almonte Community Development Corporation, 244,842; Amherstburg Co-operative Homes Inc., 205,816; Anglican Houses, 189,016; Anselma House, 225,979; Arbor Village Co-operative Homes Inc., 525,118; Arkona Lions Non-Profit Housing Inc., 104,483; Ashner Christian Seniors Inc., 402,201; Ashwood Co-operative Homes Inc., 372,984; Aylmer Mennonite Community, 126,393;

Banbury Cross Housing Co-operative, 255,232; Bancroft Bible Chaple Non-Profit Housing Corporation, 255,007; Barrie Municipal Non-Profit Housing Corporation, 728,369; Bastard and South Burgess Non-Profit Housing Corporation, 135,751; Beek Lindsay Seniors Residences, 371,345; Beendigan Inc., 236,419; Belle River Co-operative Homes Inc., 101,808; Belleville and District Association For The Mentally Retarded, 216,907; Belleville Non-Profit Housing Corporation, 89,652; Belmore Seniors Housing, 128,650; Bethany Co-operative Homes Inc., 753,422; Bethel Seniors Apartment Sarnia Inc., 223,884; Bethlehem Housing Project, 301,486; Better Canada Homes Non-Profit Corporation, 402,531; Better Living Residential Co-operative, 381,143; Blind River Town Non-Profit Housing Corporation, 211,219; Bogart Creek Co-operative, 123,282; Bonaventure Place Housing Co-operative, 147,828; Borilia Co-operative Homes Inc., 473,714; Bracebridge Municipal Non-Profit Housing Corporation, 230,228; Branch 133 Legion Village, 173,913; Briar Rose Co-operative Homes Inc., 163,253; Bruce County Non-Profit Housing Corporation, 158,223;

CRC Self Help Inc., 62,720; Calabro Canadian Homes Inc., 113,500; Cambridge Non-Profit Housing Corporation, 189,681; Canada Mortgage and Housing Corporation, 2,120,125; Canadian Mental Health Association, 508,217; Canadian Wood Energy Institute, 100,000; Cardinus Housing Co-operative, 505,615; Casa Bella Senior Citizens Apartment Inc., 401,769; Castle Arms Non-Profit Apartment, 456,816; Centre For Equality Rights Inc., 130,112; Centre Ste.-Thérèse, 142,181; Centre Town Citizens Corporation,

### MINISTRY OF HOUSING - Continued

1,266,874; Chatham Hope Non-Profit Housing Inc., 832,649; Chelsea Green Home Society, 355,322; Cheshire Homes Foundation, 100,000; City of Hamilton Municipal Non-Profit Housing Corporation, 1,054,072; City of Ottawa Non-Profit Housing Corporation, 6,483,392; City of Thunder Bay Non-Profit Housing Corporation, 2,110,991, City of Toronto Non-Profit Housing Corporation, 6,569,297; Clairvue Housing Co-poerative, 344,195; Clifford Housing Corporation, 135,262; Cobourg Non-Profit Housing Corporation, 387,461; College Green Co-operative Homes, 673,481; Columbus Club of Sault Ste. Marie, 453,973; Columbus Estates of Chatham Inc., 916,516; Community Living, 216,332; Community Works Non-Profit Housing Corporation, 585,376; Copernicus Lodge and Canada Mortgage and Housing Corporation, 128,113; Corktown Co-operative Homes Inc., 428,811; Cornwall Municipal Non-Profit Housing Corporation, 626,296; Cornwall Non-Profit Housing Corporation, 280,573;

- Dalhousie Non-Profit Housing Co-operative, 216,338; Delaware Lions Non-Profit Apartment Corporation, 125,166; Dereham Forge Housing Co-operative, 370,901; Dorothy Klein Seniors Housing, 601,200; Dryden Municipal Non-Profit Housing Corporation, 284,864; Dufferin Gardens Co-operative Homes, 234,216; Duffin's Creek Co-operative Homes, 1,030,657; Durham Christian Homes, 723,024; Durham Region Non-Profit Housing Corporation, 1,876,248;
- EFBC Non-Profit Housing Corporation, 517,132; East Region Co-operative Homes, 147,067; Ellwood House Inc., 232,167; Embro Seniors Housing Corporation, 248,688; Emmanuel Lutheran Manor, 817,954; Empringham Towers, 988,015; Espanola Non-Profit Housing Corporation, 240,168;
- Faith Non-Profit Housing Corporation, 313,946; Family Transition Place, 120,353; Frontier's Foundation, 499,878; Fort Erie Municipal Non-Profit, 149,532; Fort William Legion Branch #6 Housing, 312,484; Foyer Richelieu, 264,462; Fred Victor Mission, 303,490; Friends of L'Arche, 105,355; Friuli Benevolent Corporation, 1,303,734;
- Gerousia Inc., 101,944; Gilzean's Creek Housing Co-operative, 229,639; Glen Gardens Housing Co-operative Inc., 992,398; Glencoe District Lions Non-Profit Housing, 141,758; Glengarry Non-Profit Housing Corporation, 660,743; Golden Sunshine Municipal Non-Profit Housing Corporation, 203,028; Goodlad J Senior Citizens Residence, 1,008,077; Gore Bay Non-Profit Housing Corporation, 252,224; Grace Hartman Housing Corporation, 397,008; Gravenhurst Non-Profit Housing Corporation, 111,394;
- Habitat Boreal Inc., 138,622; Haldimand Non-Profit Housing Corporation, 206,088; Haliburton Community Housing Corporation, 213,414; Halton Development and Non Profit Housing Corporation, 115,497; Hamilton Baptist Non-Profit Homes, 521,550; Hamilton East Kiwanis Non-Profit Housing Corporation, 295,595; Hamilton Portuguese Community Homes, 438,702; Harbour Channel Housing Co-operative, 932,723; Hawkesbury Non-Profit Housing Corporation, 382,993; Hearst Kapuskasing and Smooth Rock, 130,679; Hearst Non-Profit Housing Corporation, 229,479; Heathercross Charitable Foundation, 104,375; Heimathof Retirement Home Inc., 210,132; Hellenic Home For The Aged Inc., 294,206; Hiatus House, 216,632; Holy Cross Villa Non-Profit Housing Corporation, 229,085; Homes First Society, 323,388; Homes Unlimited London Inc., 508,108; Hope Seniors Centre-Danforth, 389,181; Hostel Services (Durham Region) Inc., 385,462; Houselink Community Homes, 1,201,326; Houses Opening Today Toronto Inc., 284,739; Huntsville Legion Seniors Manor Inc., 750,808;
- ITCA Community Involvement Inc., 266,266; IYSH Working Group, 125,316; Ingamo Family Homes, 269,732; Inter-Presbytery Affordable Housing, 160,600;

Jaycees Brantford Non-Profit Homes, 217,227;

- K-W Habilitation Services, 196,272; Kapuskasing Municipal Non-Profit Housing Corporation, 132,791; Kay Bee Seniors Non-Profit Housing Corporation, 137,176; Kenogramisis Non-Profit Housing Corporation, 127,147; Kenora Municipal Non-Profit Housing Corporation, 976,336; Kingston Friendship, 129,534; Kingston Homebase Non-Profit Housing Corporation, 135,337; Kingston Municipal Housing Corporation, 341,106; Kitchener Alliance Community Homes, 882,775; Kitchener Housing Inc., 554,582; Kitchener-Waterloo Y. W. C. A., 301,643; Kristus-Darzs Home For The Aged, 103,968;
- LIUNA (Hamilton) Association, 687,665; La Co-opérative D'habitation, 197,544; La Place Saint-Laurent, 222,499; La Résidence La Joie à but non-lucratif de St. Albert Inc., 165,009; La Vérendrye Non-Profit Housing Corporation, 200,568; Lakehead Christian Senior Citizens Residence, 356,670; Lancaster and District Non-Profit Housing Corporation, 195,622; Leamington Municipal Non-Profit Housing Corporation, 190,998; Leeds and Grenville Phased Housing Corporation, 113,673; Legion Village-96 Seniors Residence, 313,800; Leta Brownscombe Co-operative Homes, 666,743; Lindsay Non-Profit

### MINISTRY OF HOUSING - Continued

Housing Corporation, 441,763; Lions' Club of Sault Ste. Marie Housing, 429,990; Logement à but Non-Lucratif de la Corporation du Village d'Alfred, 170,032; London Multicultural Housing Corporation, 171,040; London Polonia Towers Inc., 433,161; London Second Stage Housing, 336,827; Longueil/L'Original Municipal Non-Profit Housing Corporation, 104,184; Los Andes Housing Co-operative, 729,321; Lucan Community Non-Profit Apartment Corporation, 192,764; Lutheran Social Services (Owen Sound), 599,700;

- Machin Municipal Non-Profit Housing Corporation, 153,486; Main Stream, 129,993; Maisons Co-operative St. Jacques Inc., 204,036; Manitouwadge Municipal Non-Profit, 420,394; Maple Glen Housing Co-operative Inc., 251,716; Maple Heights Non-Profit Housing Corporation, 148,188; Marathon Municipal Non-Profit Housing Corporation, 254,890; Marconi Non-Profit Housing Corporation, 443,589; Marmora District Non-Profit Housing Corporation, 165,976; Maurice Coulter Housing Corporation, 583,770; Men's Support Services of York, 202,151; Metro Toronto Housing Company Ltd., 9,967,729; Millbrook Non-Profit Housing Corporation, 158,420; Mimico Co-operative Homes, 2,186,383; Mission Services, 111,565; Moonstone Co-operative Homes, 434,617; Moosonee Non-Profit Housing Corporation, 540,446; Mount Forest Non-Profit Housing Corporation, 206,374; Municipality of Metro Toronto, 240,000; Mutually Assisting Residential, 141,424;
- Nainstay Group Home, 230,082; National Council of Jewish Women, 252,662; Nepean Housing Corporation, 1,318,897; New Haven Manor-Peel Non-Profit Housing Corporation, 168,497; New Liskeard Non-Profit Housing Corporation, 168,497; Niagara Falls City, 332,731; Nipigon Non-Profit Housing Corporation, 104,313; North Bay Municipal Non-Profit Housing Corporation, 576,528; North York Women's Shelter, 105,533; Northtown Co-operative Homes Inc., 204,711;
- Oakville Non-Profit Homes Corporation, 126,828; Odell-Jalna Residences of London, 373,488; Ontario Association of Non-Profit Homes and Services for Seniors, 182,000; Ontario Non-Profit Housing Association, 286,350; Opeongo Non-Profit Community, 373,589; Optimism Place-Phase II, 284,340; Oshawa Y. W. C. A. 153,462; Otonabee Municipal Non-Profit Housing Corporation, 108,337; Ottawa Vietnamese Non-Profit Housing Corporation, 454,214; Ottawaska Housing Corporation, 202,159; Owen Sound Municipal Non-Profit Housing Corporation, 376,500;
- Pam Gardens Non-Profit Housing Inc., 416,429; Parkview Village Retirement, 171,438; Participation Lodge-Holland Centre, 175,582; Peel Non-Profit Housing Corporation, 5,247,853; Percy Township Non-Profit Housing Corporation, 235,996; Physically Handicapped Adult Residents Association, 500,998; Port Burwell Non-Profit Housing Corporation, 143,321; Port Hope Municipal Non-Profit Housing Corporation, 294,313; Porto Village Non-Profit Housing Corporation, 329,398; Prism Co-operative Homes Inc., 440,304; Project 441 Non-Profit Homes Corporation, 322,401;
- Rakoczi Villa Non-Profit Housing Corporation, 1,545,488; Red Lake Housing, 299,489; Red Rock Municipal Non-Profit Housing Corporation, 140,319; Reena Foundation, 454,144; Region of York Housing Corporation, 204,957; Residences Mutuelles (Legion 225) I, 139,325; River Park Non-Profit Housing Corporation, 145,473; Riverdale Housing Action Group, 145,384; Rosetown Municipal Non-Profit Housing Corporation, 751,391; Roxborough Township, 165,315;
- Saint Luke's Dixie Senior Residence, 116,605; Salvation Army, 164,823; Sampaguita Filipino Village, 181,392; Saorsie Co-operative Homes Inc., 644,832; Scarborough Heights Co-operative, 696,220; Sioux Lookout Non-Profit Housing Corporation, 622,306; Seven Maples Housing Co-operative Inc., 151,147; Sons of Italy (Hamilton), 328,884; South Niagara Gateway Family Homes, 155,985; Spirit of 1919 Housing Co-operative, 685,395; St. Andrew Thomas Senior Citizens Residence, 352,874; St. Catherine Senior Citizens Residence, 342,499; St. Clair O'Connor Community Inc., 185,857; St. Demitrius Ukranian Catholic Church, 187,062; St. Isidore Non-Profit Housing Corporation, 179,388; St. John's Retirement Homes, 647,138; St. John's Senior Citizen's Home, 186,841; St. Joseph's Non-Profit Housing Corporation, 663,912; St. Leonard's Society, 103,181; St. Matthew's Bracondale House, 200,600; St. Michael's Halfway Homes, 105,845; St. Thomas-Elgin Association For Community Living, 114,585; St. Vladimir's Russian Residence Inc., 561,817; Staanworth Non-Profit Housing Corporation, 231,619; Stamford Kiwanis Non-Profit Homes, 214,499; Stoney Creek Municipal Non-Profit Housing Corporation, 333,874; Strathroy and District Christian Retirement Association, 152,198; Street Haven at The Crossroads, 154,629; Sts. Peter and Paul Ukrainian Community Homes, 301,104; Sturgeon Falls Municipal Non-Profit Housing Corporation, 980,022; Sunshine Homes Non-Profit Inc., 848,084; Suomi Koti of Thunder Bay Inc., 450,763; Supportive Housing Coalition, 3,287,639;

### MINISTRY OF HOUSING - Continued

operative Homes, 458,503; Tay Valley Housing Corporation, 148,234; Temagami Non-Profit Housing Corporation, 120,684; Thorne View Co-operative Homes Inc., 252,486; Thornhill St. Luke's Senior Home Inc., 891,740; Thorold Municipal Non-Profit Housing Corporation, 591,323; Tillsonburg Non-Profit Housing Corporation, 340,287; Toronto Christian Residence, 356,846; Toronto-City of, 288,800; Toronto Lithuanian Senior Citizens Inc., 196,486; Trenton Memorial Lodge, 540,996; Trenton Non-Profit Housing Corporation, 584,872; Trillium Place Housing Co-operative, 217,179; Triple Link Housing, 146,385; Township of Hearst Non-Profit Edward Street, 270,924;

Ukranian Senier Citizens Complex, 327,969; Upper Canada Lodge, 187,452;

Victoria Park Community Homes Inc., 2,150,317; Villa Luso Non-Profit Housing Corporation, 242,543; Village Lifestyles Non-Profit Housing Corporation, 409,486;

Wallaceburg Municipal Non-Profit Housing Corporation, 781,208; Waterloo Region Non-Profit Housing Corporation, 420,788; Waterloo Regional Homes for the Mentally Retarded, 157,880; Wawa Villa Inc., 201,490; West Carleton Non-Profit Housing Corporation, 168,060; Westglenn Co-operative Homes, 149,677; Weston Manor, 276,173; Westwood Place Co-operative Home, 624,116; Whiteoak Heritage Housing Co-operative, 422,035; Whitney Home Society, 558,470; Widworthy Charitable Foundation, 135,559; Wilcox Creek Co-operative, 395,640; Williamsburg Non-Profit Housing Corporation, 121,161; Windsor-City of, 100,000; Windsor Muncipal Non-Profit Housing Corporation, 2,647,496; Windsor-Essex County, 236,000; Winona Housing Co-operative, 114,586; Women's Centre Grey-Bruce Inc., 145,260; Women's Community Co-operative Inc., 479,488; Wonderland Non-Profit Housing Corporation, 100,661; Woodgreen Community, 392,406; Woodrose Co-operative Homes, 451,358; Woodstock and District Developmental, 113,781; Woodstock Non-Profit Housing Corporation, 217,791; Wotch, 132,722;

Y. M. C. A. Metropolitan Toronto, 1,067,970; Y. M. C. A. of St. Thomas Woman's Place, 121,789; Youth Habilitation Quinte Inc., 261,978; Yule Manor Co-operative Homes Inc., 643,513;

Zahev Charitable Foundation, 442,573;

442534 Ontario Inc., 126,492.

Others (\$69,853,067):

Ontario Home Renewal Program, 4,818,169; Ontario Rental Conversion Loans, 9,529,234; Ontario Rental Supply Program, 1,011,271; Ontario Low Rise Rehabilitation Program, 19,536,000; Housing Acquisition and Renovation, 6,213,130; Development Assistance-Social Housing Loans, 28,745,263.

Accounts under \$100,000 — 14,750,412.

Less: Recoveries from Ontario Housing Corporation (\$22,279,559):

Financial and Administrative Services, 12,226,359; Social Housing Programs Administrative Services, 10,053,200.

Ontario Housing Corporation (\$214,430,000):

Subsidies in the form of contributions to Ontario Housing Corporation to finance its operations, 214,430,000.

# **Statutory (\$41,154)**

## Minister's Salary (\$31,749)

Hon. J. Sweeney	August 2, 1989 to March 31, 1990
Hon, C. Hošek	

## Parliamentary Assistant's Salary (\$9,405)

W. R. Elliot	October 10, 1989 to March 31, 1990	
B. J. Nixon		4.756

## MINISTRY OF HOUSING -- Concluded

## **Summary of Expenditure**

Voted		
Salaries and Wages	55,525,132	
Employee Benefits	7,857,158	
Travelling Expenses	2,201,947	
Other Payments	460,893,909	
Statutory		526,478,146 41,154
Total Expenditure, Ministry of Housing		\$526,519,300

# MINISTRY OF INDUSTRY, TRADE AND TECHNOLOGY

Hon, M. Kwinter, Minister

## DETAILS OF EXPENDITURE

### Voted

# Salaries and Wages (\$25,607,970)

Temporary Help Services (\$1,017,620):

Information Systems Network, 65,809; Management Board of Cabinet, 426,459; Manpower Services Ltd., 42,694; Pinstripe Personnel Inc., 56,503; The People Bank, 104,677; Accounts under \$40,000 — 321,478.

## Employee Benefits (\$4,127,428)

Payments for: Canada Pension Plan, 297,823; Group Life Insurance, 40,676; Long Term Income Protection, 202,914; Ontario Health Insurance Plan, 221,246; Employer Health Tax, 107,025; Supplementary Health and Hospital Plan, 142,730; Dental Plan, 109,399; Public Service Pension Fund, 1,476,355; Unfunded Liability - Public Service Superannuation Fund, 150,385; Unemployment Insurance, 427,451.

Other Benefits: Maternity Leave Allowances, 45,528; Attendance Gratuities, 164,078; Severance Pay, 418,707; Death Benefits, 4,772; Voluntary Exit Options, 299,276; Accounts under \$40,000 — 16,073.

Workers' Compensation Board, 2,990.

# Travelling Expenses (\$2,869,759)

Hon. M. Kwinter, 60,742; D. Carrothers, 5,372; S. Mahoney, 4,905; L. Pitura, 10,142; P. Barnes, 1,774; H. E. Alexander, 11,089; G. Angst, 9,541; T. Armstrong, 45,856; W. Ballantyne, 8,350; D. S. Barrows, 8,666; H. Baumann, 8,132; F. Bayer, 15,927; R. Beaulieu, 8,648; S. Bene, 10,947; D. Benfield, 15,757; J. Blanchard, 19,442; D. Bond, 20,987; S. E. Bruce, 26,479; E. Calisi, 31,703; W. Carradine, 35,146; M. Chang, 18,518; D. Cooke, 13,517; D. Cooper, 39,088; D. Counsell, 24,665; W. A. Dauphinee, 9,978; M. Deacon, 18,215; R. L. Decent, 15,865; L. Delagran, 16,291; G. Desjardins, 8,583; C. Dickson, 9,795; B. Donoghue, 8,240; G. Doucet, 47,677; J. Downing, 8,991; H. L. Duerr, 19,308; J. Emslie, 13,559; V. Fountain, 13,264; P. Frank, 22,941; R. Garcia, 7,879; G. R. Gibson, 9,830; J. Gies, 7,888; W. G. Gow, 19,277; D. M. Grant, 28,806; G. Hanus, 15,887; K. Harris, 40,752; P. W. Homer, 9,047; R. C. Howard, 36,374; G. Hutchison, 13,843; H. Idler, 36,674; S. Ing, 11,531; W. R. Jamieson, 13,945; R. Khawly, 8,505; P. Klopchic, 11,760; J. G. Kurys, 7,693; W. Long, 15,993; S. MacDonald, 24,696; C. J. MacFarlane, 10,922; F. Maher, 9,066; H. Martinsen, 15,323; B. C. Marvel, 9,672; J. D. McClure, 32,623; P. McDonald, 10,158; S. McGrory, 22,173; K. W. McLellan, 9,187; P. G. Milley, 14,818; B. Ng, 27,869; M. J. Northcott, 13,559; J. R. Oakley, 11,151; D. O'Rourke, 13,036; C. K. Pan, 29,404; D. Patterson, 51,893; D. R. Peebles, 19,718; S. Ramsay, 8,059; M. Rigby, 10,277; N. T. Rolfe, 9,745; M. Rowan, 9,043; R. C. Sawchuk, 22,248; F. A. Sheehy, 21,761; S. Singh, 54,996; B. Siskind, 10,441; R. Smart, 19,322; W. Stothers, 16,858; P. Tessier, 15,661; J. D. Thompson, 24,086; F. Traficante, 9,154; B. Valois, 9,621; B. Villeneuve, 10,199; R. Wagner, 9,645; A. Wahba, 42,364; D. Walker, 8,090; M. F. Walmsley, 14,523; T. Wells, 29,642; P. Wilkinson, 8,124; B. Williams, 19,077; A. H. Williamson, 11,612; A. B. Wilson, 16,243; P. W. Wilson, 23,995; P. Wong, 66,785; Accounts under \$7,500 — 1,079,136.

# Other Payments (\$200,432,655)

Materials, Supplies, etc. (\$33,039,295):

Anderson Advertising, 40,766; Cathy Arnston, 62,476; Automotive Parts Manufacturers, 80,766; Ayer Direct, 106,740; Beaver Foods Ltd., 46,495; Bell Canada, 400,489; Bennecon Ltd., 77,777; Robert Benton, 64,181; Peter Charles Birnbaum, 68,160; Bizcon Inc., 51,104; Booz, Allen and Hamilton Inc., 102,567; Dal Braham, 55,941; British Telecom, 105,640; R. E. Burks, 63,868; John Campbell, 59,204; Canada Consulting Group Inc., 418,179; Canada Post Corporation, 224,207; Canadian Embassy - Washington, 88,747; Canadian Foundation for Economic Education, 47,700; Canadian Media Solutions Ltd., 72,034; Canebsco Subscription Services Ltd., 103,808; Chan-Ziegler Consulting Inc., 58,834; Charlez Translation Ltd., 45,184; Chg Communications, 42,983; Chi Wo Management Ltd., 42,944; Churchill LePage and Co., 90,905; Computerland, 109,401; Concord Graphics Inc., 129,391; Jerry Conner, 55,523; J. H. Cook, 65,918; G. T. Cooke, 65,709; Coopers and Lybrand Consulting Group, 271,376; Cliff Coward, 59,786; Cross and Brown Construction, 623,606; Crown Pacific (China) Ltd., 42,616; Crowntek Business Centres Inc., 571,040; Dar Enterprises, 45,000; Deloitte and Touche, 41,186; Dodwell Travel Ltd., 58,217; D.Z.B. (Dazibao), 65,200; Electrocomponents (UK) Ltd., 409,662; Empire Blue Cross/Blue Shield, 63,856; En

## MINISTRY OF INDUSTRY, TRADE AND TECHNOLOGY - Continued

Route, 228,114; Entre Computer Centre, 145,172; Ernst and Young Consulting, 59,475; Michael Fells, 53.141; Financial Systems, 175,590; First Pacific Davies Property Management Ltd., 89,006; France Telecom, 45,725; Four Seasons Hotel, 43,173; Howard Fox, 49,022; Franklin Property Co., 54,760; Galer and MacMillan, 124,053; General Printers, 79,312; Robert Giles, 49,223; Globe Graphic Communications, 205.278; James Grav. 68,705; Brigid Greene, 63,985; Grenville, 57,545; The Herald Press, 57,320; Hogan and Hartson, 77,921; Hope and Flower BP Partnership, 77,888; John Hopkinson, 65,280; Steve Howe, 42.526; Hutchinson Estate Agents Ltd., 131,418; International Business Machines Canada Ltd., 313,671; International Garden and Greenery Exposition Osaka '90, 43,554; International Systems Consultants Ltd., 50,471; Anderson Jacques Ltd., 45,450; Japan Travel Bureau, 109,281; Robin Jepsen, 55,651; JLW Estate Management Services, 97,680; N. Kabayama, 48,000; Warren Kenefick, 53,276; Key Publishers Co. Ltd., 81,999; Gurpal Khaira, 64,662; King West Communications, 421,368; C. Klein, 62,953; Kokusai Denshin Denwa Kabushiki Kaisha, 85,820; Kowa Real Estate Investment Co. Ltd., 133,488; K.Y.M. Estate Corporation, 146,880; The Lurie Co., 89,878; Magnum Public Relations Corp., 49,137; A. Mansdorf, 66,368; Martech Systems Inc., 96,207; McAllister and Co., 172,833; E. J. McCluskey, 64,759; Media Buying Services, 84,305; Media Concepts Communications, 61,881; M. F. Lease Co. Ltd., 82,294; Frank S. Miller, 48.853; Ministries: Attorney General, 727,950; Government Services, 1,744,191; Intergovernmental Affairs, 49,430; Management Board of Cabinet, 206,641; Skills Development, 77,540; Transportation, 52.641; Treasury and Economics, 76,662; M.L.H. Income Realty Partnership, 73,827; Movers International, 50,615; Neucom Management Systems Inc., 69,988; Northern Research Associates, 52,456; Office Equipment Co. of Canada, 70,810; Ontario Development Corporation, 90,577; Oversea Courier Service, 54,422; Paribas Ltd., 66,600; Promanad Communications Inc., 648,309; Prospectus Investment and Trade Partnerships Incorporated, 91,588; Purolator Courier Ltd., 42,988; Geroge Radwanski, 49,057; RBW Graphics, 54,613; Receiver General for Canada, 375,153; REFF Inc., 91,348; Rheal Leroux and Assoc. Inc., 42,870; Don Richards, 41,824; R. M. Bradley and Co. Inc., 105,514; RMRS System, 120,000; Sage Realty Corporation, 304,770; Sanki Corporation, 54,376; Harold Scholten, 68,694; Kathy Seebert, 65,564; Benjamin Seera, 64,688; M. R. Slough, 59,461; Somerset Graphics Co. Ltd., 106,510; Spencer Francey Group Inc., 89,889; Joyce Stephens, 68,295; Summit Data Systems, 108,754; Melinda Sumurdy, 63.859: Sutton Place Hotel, 44,261; Taylor Manufacturing Industries Inc., 59,751; I. Taylor, 55,727; Telecompute Integrated Systems, 47,947; Thorn Press Ltd., 53,666; Toyota Motor Corporation, 48,000; Travel Journal, Inc., 56,710; Unilink, 155,169; University of Waterloo, 44,397; University of Western Ontario, 55,400; Vernon Computer Leasing, 183,679; Vickers and Benson Companies Ltd., 2,607,797; Wayne B. Trusty and Assoc. Ltd., 78,665; World Trade Center Building, 225,885; W. T. Dampier and Association Ltd., 41,054; Xerox Canada Inc., 244,523; Accounts under \$40,000 — 13,073,750.

Less: Recoveries from Other Activities (\$163,109): Accounts under \$40,000 — 163,109.

Less: Recoveries from Other Ministries (\$29,988): Skills Development, 25,000; Northern Development and Mines, 4,988.

Foreign Service Allowances (\$1,809,605):

Armstrong, T., 100,911; J. Bass, 11,673; D. Benfield, 71,501; J. B. Blanchard, 73,316; D. Bond, 62,165; J. Brady, 61,684; D. Brooks, 9,022; W. Carradine, 74,509; D. E. Cooper, 95,770; D. R. Counsell, 38,435; M. Deacon, 27,553; C. Dickson, 30,241; J. B. Donoghue, 43,895; G. Doucet, 108,956; J. M. Eastwood, 43,506; J. Emslie, 57,861; P. Frank, 43,745; T. Gain, 45,317; D. M. Grant, 90; R. J. Halfnight, 1,258; G. Hutchinson, 76,212; H. Idler, 100,835; W. G. Long, 8,103; S. MacDonald, 82,707; R. McCague, 27,032; P. R. McDonald, 38,272; L. Mitchell, 36,236; B. Ng, 58,458; C. K. Pan, 1,544; K. Richter, 3,252; F. Simpkins, 76,515; S. Singh, 340; R. H. Smart, 109,643; W. Stothers, 128,010; J. Straus, 6,309; T. Wells, 36,173; P. Wilkinson, 1,110; B. Wilson, 16,886; P. Wong, 560.

Grants, Subsidies, etc. (\$165,583,755):

Special Grants in Support of Technology (\$2,000).

Ortech Corporation (\$4,376,000): Capital Equipment (\$676,000): Ortech International, 676,000.

> General (\$3,700,000): Ortech International, 3,700,000.

### MINISTRY OF INDUSTRY, TRADE AND TECHNOLOGY — Continued

Ontario Technology Centres, Operating (\$1,099,979): Ontario Centre for Advanced Manufacturing, 1,099,979.

Centre for Manufacturing Studies, Operating (\$1,285,900): Sir Sanford Fleming College, 1,285,900.

Innovation Centres (\$22,167).

Technology Fund Grants (\$71,836,772):

Centres of Excellence (\$41,787,818):

Centre for Groundwater Research, 283,920; Information Technology Research Centre, 7,115,429; Institute for Space and Terrestial Science, 8,232,788; Manufacturing Research Corporation, 6,024,000; Ontario Center for Materials Research, 8,373,000; Ontario Laser and Lightwave Research Centre, 4,386,697; Telecommunications Research Institute, 5,958,528; Waterloo Centre for Groundwater Research, 1,413,456.

Industry Research Program (\$20,708,776):

Adcom Electronics Ltd., 204,504; Calmos Systems Inc., 147,920; Canadian Astronautics Ltd., 667,845;
Cancarb Ltd., 541,547; Cognos Inc., 2,385,236; CIBA-Geigy Canada Ltd., 123,485; Formtech Inc., 187,812; Gennum Corporation, 425,351; I.S.G. Technologies Inc., 741,925; Mitel Corporation, 2,036,339; Mosaid Technologies Inc., 734,413; Newbridge Networks Corporation, 183,878; Ontario Hydro, 2,067,386; Prylon Electronic Development Co. Ltd., 311,541; Sciex, Division of MDS Health Group Inc., 3,672,505; Telesat Mobile Inc., 2,708,327; Toronto Hospital (THE), 1,772,426; Ultra Lasertech Inc., 101,647; Unitron Industries Ltd., 249,240; University of Ottawa, 326,974; Urylon Canada Inc., 712,543; Waterloo Scientific Inc., 242,143; Accounts under \$100,000 — 163,789.

University Research Incentive Fund (\$8,000,000):
Ministry of Colleges and Universities, 8,000,000.

Centres of Entrepreneurship (\$900,000): Ministry of Colleges and Universities, 900,000.

Technology Personnel Program (\$324,978).

Baden Wurttemberg Agreement (\$115,200).

Grants in Support of Industry Development (\$30,000).

Hamilton Business Advisory Centre (\$60,000).

Community Small Business Centres (\$199,318).

Grants in Support of Small Business (\$18,100).

Grant to Toronto Business Development Centre (\$198,000).

University Small Business Network (\$502,191).

Grants to Sector Associations (\$90,000).

Grant to Jiangsu Centre (\$32,564).

Pacific Rim Business Exchange Program (\$295,762).

Eastern Ontario Economic Development Program (\$930,267):

Capital Grants (\$587,793):

Town of Coburg, 165,532; Town of Port Hope, 209,013; Accounts under \$100,000 — 213,248.

Program Grants (\$342,474).

Ontario International Marketing Intern Grants (\$1,748,842).

## MINISTRY OF INDUSTRY, TRADE AND TECHNOLOGY - Continued

Less: Recoveries from Other Ministries (\$1,742,050): Skills Development, 1,742,050.

Trade Expansion Fund (\$2,179,983).

Pacific Rim Business Exchange Program - Capital Ambassadors (\$48,235).

Ontario Development Corporation (\$28,019,238):

Contribution to Ontario Development Corporation to finance its operations, 11,556,541; Biotechnology Assistance, 1,860,000; Guarantees Honoured, 14,070,697; Interest Incentive, 532,000.

Northern Ontario Development Corporation (\$4,962,017):

Contribution to Northern Ontario Development Corporation to finance its operations, 1,282,536; Guarantees Honoured, 2,451,481; Interest Incentive, 1,228,000.

Eastern Ontario Development Corporation (\$3,889,803):

Contribution to Eastern Ontario Development Corporation to finance its operations, 1,692,374; Guarantees Honoured, 202,429; Interest Incentive, 1,995,000.

Innovation Ontario Corporation (\$7,763,193):

Contribution to Innovation Ontario Corporation to finance its operations, 1,710,121; Pre-Venture Technology Assistance, 6,053,072.

Other Transactions (\$3,691,151):

Special Industrial Assistance Repayable Grants (\$2,143,831):
Ontario Development Corporation, 2,143,831.

Automotive Parts Investment Fund Repayable Grants (\$87,305): Ontario Development Corporation, 87,305.

Trade Expansion Fund Repayable Grants (\$1,460,015): Agrodev Canada Inc., 105,359; Accounts under \$100,000 — 1,354,656.

Loans and Advances (\$34,044,323):

Loans for Automotive Parts Investment Fund, 494,726; Loans for Special Industrial Assistance, 33,549,597.

Statutory (\$38,185,214)

Minister's Salary (\$31,749)

Parliamentary Assistant's Salary (\$9,405)

 S. Mahoney
 April 1, 1989 to September 24, 1989
 4,756

 D. Carrothers
 October 10, 1989 to March 31, 1990
 4,649

Advances to the Ontario Development Program (\$18,309,453)

 Loan Program
 12,291,588

 Losses on Loans
 6,017,865

Advances to the Northern Ontario Development Program (\$9,980,921)

 Loan Program
 8,157,190

 Losses on Loans
 1,823,731

Advances to the Eastern Ontario Development Program (\$9,853,686)


 Loan Program
 9,051,222

 Losses on Loans
 802,464

# MINISTRY OF INDUSTRY, TRADE AND TECHNOLOGY — Concluded

# **Summary of Expenditure**

Voted	
Salaries and Wages	7,970
Employee Benefits	7,428
Travelling Expenses	7,759
Other Payments	2,655
Statutory	233,037,812 38,185,214
Total Expenditure, Ministry of Industry, Trade and Technology	\$271,223,026



# MINISTRY OF INTERGOVERNMENTAL AFFAIRS

Hon. David Peterson, Minister

## DETAILS OF EXPENDITURE

### Voted

# Salaries and Wages (\$3,692,111)

Temporary Help Services (\$236,951):

Management Board of Cabinet, 116,768; Accounts under \$40,000 — 120,183.

## Employee Benefits (\$605,820)

Payments for: Canada Pension Plan, 42,788; Public Service Pension Fund, 238,217; Unemployment Insurance, 60,286; Accounts under \$40,000—114,979.

Other Benefits: Severance Pay, 78,049; Voluntary Exit Options, 66,161; Accounts under \$40,000 — 40,216.

Payments to Other Ministries (\$42,375): Accounts under \$40,000 — 42,375.

Less: Recoveries from Other Ministries (\$77,251): Accounts under \$40,000 — 77,251.

## Travelling Expenses (\$206,775)

Hon. D. Peterson, 1,511; A. Curling, 2,440; L. LeBourdais, 429; D. Gagnier, 4,369; D. Obonsawin, 12,820; D. Cameron, 27,748; H. Intscher, 10,651; M. Piattelli, 8,271; K. Ritchie, 13,523; U. Schweneke, 26,407; Accounts under \$7.500 — 98,606.

## Other Payments (\$3,644,917)

Materials, Supplies, etc. (\$2,519,685):

Beaver Foods Ltds., 70,930; Computron Systems, 47,693; Metro Toronto Convention Centre, 41,726; Microlink Solutions Inc., 52,600; Ministries: Government Services, 378,260; Industry, Trade and Technology, 286,243; Treasury and Economics, 41,048; Overseas Corporation, 93,363; Sightlines Productions Ltd., 51,764; Sutton Place Hotel, 117,677; Accounts under \$40,000 — 1,469,248.

Less: Recoveries from Other Ministries (\$130,867):
Accounts under \$40,000 — 130,867.

Hospitality (\$349,919):

A Search for a Paradigm of Efficient Social Action Conference Dinner, 721; American Forage and Grassland Council Annual Meeting Banquet, 2,500; Association of American Warehouse Control Officials Conference, Dinner 2,500; Association of Canadian College and University Ombudsmen's Conference, Dinner, 2,500; Association of Major Symphony Orchestra Volunteers, Biennial Conference, Dinner, 3,000; Association of Students in Economics and Business Management Congress, Luncheon, 2,700;

BEI and Expo 2000 Delegates, Luncheon, 278; Beyond Employment Equity Compliance Conference, Banquet, 2.605:

"Canada to the World" The World to Canada Conference, Reception, 2,500; Canadian/U. S. Men's Tennis Championships, Reception/Banquet, 1,500; Canadian Amateur Hockey Association Annual Meeting Dinner, 2,500; Canadian Amateur Swimming Association-Swim Ontario, Dinner, 810; Canadian-American Swine Improvement Board, National Advisory Meeting, Banquet, 1,500; Canadian Association of Optometrists, Luncheon, 2,500; Canadian Association for Pastoral Education, National Convention Banquet, 1,000; Canadian Association of Principals Conference, Banquet, 5,000; Canadian Association of Speech-Language Pathologists Conference, Reception, 1,500; Canadian Association for Women Executive and Entrepreneurs, 37th World Congress, Reception, 1,393; Canadian Association for Young Children, National Conference, Luncheon, 2,000; Canadian Authors Association Awards, Dinner, 2,750; Canadian Cancer Society Volunteers Meeting, Dinner, 2,500; Canadian College of Teachers' Annual Meeting, Banquet, 850; Canadian Community Newspapers 70th Annual Convention, Banquet, 3,500; Canadian

### MINISTRY OF INTERGOVERNMENTAL AFFAIRS — Continued

Council on Homemakers Services, National Conference, Reception, 916; Canadian Farm Writers' Association Annual Convention Banquet, 1,500; Canadian Interuniversity Athletic Union National Women's Basketball Championships, Dinner, 2,000; Canadian Parks and Recreation Association, Annual Conference, Banquet, 5,000; Canadian Poultry and Egg Processors Annual Meeting, Dinner, 2,000; Canadian National Dressage Championships, Reception, 1,076; Canadian National Retriever Trial Championships, Dinner, 1,500; Canadian Long Distance Riding Association Championship Ride, Reception, 2,500; Canadian Trotting Association World Conference, Dinner, 2,500; Canadian Women's and Men's Ball Hockey Tournament, Banquet, 2,500; Canorient Christian Association Senior's Conference, Banquet, 5,000; CCES Annual Conference, Banquet, 1,600; Church Army in Canada Diamond Jubilee Celebration, Dinner, 3,000; Combaltas Ceoltoiro Eireann-North American Conference, Dinner, 3,500; CUTA 1989 Fall Meeting and Trade Show, Luncheon, 2,700;

- Divisional Artillery Brigade Opening Ceremonies, Reception, 1,023; Dynamics of Critical Care '89 Conference, Luncheon, 2,000;
- "Editing into the Nineties" Conference, Dinner, 4,000; Ethical Choices in the Age of Pervasive Technology Conference, Reception, 3,000; Equity Rights for Ethnic and Visible Minorities Conference, Luncheon, 2,000;
- Federal Superannuation National Association, 8th Triennial Convention, Banquet, 1,800; First International Educational Conference of the National Association for Hospital Development, Banquet, 3,000; "FOKUS" German Festival, Reception, 2,500; Friends of Schizophrenics of Ontario Annual Conference, Reception, 2,000:
- Gideons International in Canada, Annual Convention, Banquet, 3,750;
- H. M. C. S. "Cataraqui" 50th Anniversary Reunion, Dinner, 1,250; H. M. C. S. "NENE" 1989 Reunion Banquet, 1,300; H. M. C. S. "Hunter" 50th Anniversary Reunion, Reception, 1,500;
- Indigenous Survival International Annual Assembly in Moose Factory, 1,000; Inter-American Organization for Higher Education Conference, Dinner, 2,500; International Council of Fine Arts Deans, Annual Meeting, Banquet, 5,000; International Dance Therapy Conference, Breakfast, 2,000; International Federation of Free Teacher's Union World Congress, Reception, 2,478; International Network for Global Education Conference, Luncheon, 1,225;
- Jamaican Minister of Labour, Luncheon, 240; Juvenile Diabetes Foundation's 1989 Raffle and Gala Evening, Dinner, 3,500;
- Kinsmen Club National Convention, Dinner, 3,000;
- Lakehead University 4th National Conference on Research at Small Universities, Banquet, 1,500; Leger Cup, the Central Canadian Regional Debating Championship Dinner, 1,475;
- Middle East Studies Association of America Conference, Reception, 3,000; Mohawk College 6th World's Conference on Co-operative Education, Banquet, 4,000; Municipal Program on the 1988 Toronto Economic Summit, Reception, 2,000;
- National Conference of the Canadian Mental Health Association, Dinner, 3,500; National Council of Jewish Women of Canada, National Convention, Luncheon, 1,000; National Defence College, Dinner, 10,205; National Middle School Association, Annual Conference, 3,500; National Research Council of Canada's American Water Jet Conference, Reception, 2,000; National Senior Women's Softball Championships, Banquet, 2,500; National Telecare Teleministries of Canada Conference, Hamilton Banquet, 3,000; North American Model United Nations Conference, Gala Dinner, 1,000; Northern Nut Growers Association, 80th Annual Meeting, Reception, 800;
- Ontario Chapter Percussion Arts Society, 10th Anniversary, Reception, 478; Ontario Community Newspaper Association Annual Convention, Breakfast, 1,378; Ontario Medal for Good Citizenship Awards, Dinner, 8,523; Ontario Society for Education Through Art "Access Art '89", Brunch, 2,010; Ontario Ski Council Canadian Junior Ski Championships, Banquet, 2,000; Ontario Women's Field Hockey Association, Reception, 1,886; Order of Ontario Investiture and Dinner, 17,368;

#### MINISTRY OF INTERGOVERNMENTAL AFFAIRS — Continued

- Police Bravery and Firefighters Bravery Awards, Dinner, 12,433; Premier's Reception for Delegates to Italy, 982:
- Role of Circumpolar Universities in Northern Development Conference, Reception, 1,217; Royal Canadian Legion 60th Anniversary, Opening Dinner, 1,400; Royal Canadian Naval Association Thunder Bay Branch, 1989 Reunion Banquet, 3,000;
- School Safety Patrol Jamboree, 30th Anniversary, Luncheon, 5,000; Scott Tournament of Hearts, National Ladies Curling Championship, Reception, 1,500; Sir Arthur Pearson Association of War Blinded, Reunion Dinner, 3,139; Sovereign Great Priory of Canada, 106th Annual Assembly, Banquet, 2,500; State University of New York, Plattsburg/Ontario Summer Seminar, 3,645; Swedish Delegation, Luncheon, 264;
- T. V. Ontario's 51st Conference de la Communaute des Televisions Francophones, Reception, 2,000; Trent University Durham Conference, Opening Reception and Dinner, 1,500; The Annual "Fiesta" of St. Michael the Archangel, Dinner, 3,500; The Barrie Jaycees National Convention, President's Banquet and Ball, 3,000; The Canadian Airborne Forces Association, 45th National Reunion, 3,000; The Kidney Foundation of Canada, 25th Anniversary Annual Meeting, Luncheon, 2,500; The Salvation Army, National Conference Banquet, 3,500; The Tour Du Canada Awards, Banquet, 2,125; The Hon. F. Woods Callaghan, Chief Justice Swearing-In Ceremony, 2,786;
- United Way Centraide Canada Biennial Conference, Reception, 3,000; Unity Service Cooperation Conference"People Make The Difference" Banquet, 1,000; University of Guelph, American Meat Science Association
  Meeting Reception, 1,000; University of Toronto Centre for Medieval Studies, Reception, 1,200;
  University of Toronto's Division of Social Sciences Organized and Public Policy Conference, Luncheon,
  300; University of Toronto, Scarborough Campus, Soil Erosion Conference, Reception, 700; University of
  Toronto Joint Congress of the Association for Literacy and Linguistic Computing and the Association for
  Computing in the Humanities, Reception, 2,100;

VNIS International Conference, Reception, 2,000;

- Welsh Rugby Union Banquet, 2,000; World Association of Veterinary Laboratory Diagnosticians Fifth International Symposium, Reception, 3,400; World Cup '89 White Water Slalom, Reception, 1,250; World Jr. Men's and Ladies' Curling Championships, Welcome Reception, 1,000; World Members' Conference on the English-Speaking Union of Canada, Dinner, 4,000;
- 4th Canadian Congress on Rehabilitation, Reception, 5,000; 7th A/T R.C.A.'s 24th Reunion, Dinner, 1,000; 7th Canadian Interdisciplinary Conference on the Visually Impaired Child, Reception, 3,000; 10th International Conference on Chemical Education, Banquet, 5,000; 20th Anniversary of Ontario/Quebec Commission for Cooperation Design Exhibition and Reception, 2,655; 25th Canadian Undergraduate Physics Conference, Banquet, 1,800; 41st Royal Canadian Air Force Association National Convention, Dinner, 2,750; 350th Anniversary of Sainte-Marie Among the Hurons, Dinner, 4,000; '89 National Racquetball Championship Banquet, 3,500; 1989 Congress of the International Association of Foundations-Hospital for Sick Children, Reception, 5,000; 1990 Canadian Amateur Boxing Championships, Dinner, 750; 1990 Labatt Brier Canadian Curling Championship, Opening Banquet, 3,000; 1990 World Cup Paraski Competition, Banquet, 1,500; VIII Congress of the International Pediatric Nephrology Association, Banquet, 5,000; XIIIth General Assembly of the International Sport Organization for the Disabled, Final Banquet, 3,000; Miscellaneous supplies and Printing for Hospitality Functions, 11,935.

Grants, Subsidies, etc. (\$775,313):

Asia Pacific Foundation of Canada, 200,000; Receiver General for Canada, 432,361; Accounts under \$100,000 — 142,952.

# MINISTRY OF INTERGOVERNMENTAL AFFAIRS — Concluded

## **Statutory (\$9,808)**

## Minister's Salary (\$ Nil)

Hon. David Peterson	April 1, 1989 to March 31, 1990		Nil
Parliamentar	ry Assistant's Salary (\$9,808)		
Alvin Curling			
Sum	mary of Expenditure		
Voted			
Salaries and Wages		3,692,111	
Employee Benefits		605,820	
Travelling Expenses		206,775	
Other Payments		3,644,917	
Statutory			8,149,623 9,808
Total Expenditure, Ministry of Intergovernmental A	Affairs		\$8,159,431

# MINISTRY OF LABOUR

Hon. Gerry Phillips, Minister Hon. Gregory Sorbara, Minister

#### DETAILS OF EXPENDITURE

#### VOTED

## Salaries and Wages (\$77,273,584)

Temporary Help Services (\$2,829,158):

Creative Personnel Inc., 365,191; Information Systems Network, 399,542; Kelly Services Ltd., 129,722; Leading Temporary Services, 40,576; Management Board of Cabinet 381,484; Manpower Services Ltd., 122,135; Marberg and Associates Ltd., 84,886; Olsten Personnel, 91,575; PD Bureau England, 103,430; Pinstripe Personnel, 122,701; Temporary Office Services Inc., 815,220; Accounts under \$40,000 — 172,696.

Payments to Other Ministries (\$56,546): Accounts under \$40,000 — 56,546.

Less: Recoveries from Other Ministries and Agencies (\$503,673):

Attorney General, 120,631; Cabinet Office, 61,707; Citizenship, 43,396; Government Services, 45,566; Management Board of Cabinet, 190,384; Accounts under \$40,000 — 41,989.

## **Employee Benefits (\$11,849,203)**

Payments for: Canada Pension Plan, 968,191; Group Life Insurance, 142,961; Long Term Income Protection, 638,562; Ontario Health Insurance Plan, 681,272; Employer Health Tax, 336,713; Supplementary Health and Hospital Plan, 516,640; Dental Plan, 393,519; Public Service Superannuation Fund, 4,428,102; Unfunded Liability — Public Service Superannuation Fund, 486,474; Unemployment Insurance, 1,394,713.

Other Benefits: Maternity Leave Allowances, 234,945; Attendance Gratuities, 125,910; Severance Pay, 694,386; Death Benefits, 12,676; Voluntary Exit Options, 695,639.

Workers' Compensation Board, 144,516.

Payments to Other Ministries (\$14,690): Accounts under \$40,000 — 14,690.

Less: Recoveries from Other Ministries and Agencies (\$60,706): Accounts under \$40,000 — 60,706.

## Travelling Expenses (\$4,882,767)

Hon. G. Phillips, 2,881; Hon. G. Sorbara, 3,153; M. Dietsch, 388; B. Sullivan, 1,022; G. M. Thomson, 4,621; G. R. Thompson, 9,051; L. Addario, 18,185; T. Aki, 9,558; M. Alchuk, 11,163; G. Allan, 13,412; I. W. Andre 8,613; M. Archambault, 7,990; R. Armstrong, 16,780; J. Arthur, 12,479; L. Avedon, 19,754; F. Badin, 9,122; M. Baker, 8,421; C. E. Basken, 11,730; J. I. Bauch, 13,864; I. Beales, 7,630; K. Beall, 7,975; R. Beaulieu, 14,644; D. D. Bechard, 15,474; W. Belyea, 18,301; J. Benard, 9,461; M. Bendal 10,051; M. Bennett, 10,501; J. H. Berger, 11,673; R. G. Bertrand, 11,891; D. Blackman, 12,290; C. C. Bleich, 10,776; B. Bowen, 9,808; G. H. Boyce, 11.043; A. M. Brady, 21.967; D. Burke, 7.917; M. J. Caron 16.846; D. Chambers, 10.194; O. Chester, 12,099; D. W. Cochrane, 7,951; J. G. Collinson, 9,773; H. Conroy 7,635; J. W. Cormier, 20,533; S. G. Craig, 19,462; G. Crossman, 13,767; J. Davenport, 13,503; W. Davis, 18,311; W. K. Davis, 22,168; I. A. Dawson, 18,005; K. E. Deveaux, 8,627; M. M. Djivre, 16,898; P. W. Doherty, 8,261; B. Donaldson, 10,104; M. Douglas, 10,601; D. Farraway, 9,806; A. Ferguson, 7,811; F. Fleming, 11,178; J. C. Fleming, 11,332; R. Fox, 9,817; J. M. Frank, 8,195; G. E. Giasson, 7,632; R. W. Goddard, 8,271; L. K. Gogna, 12,198; V. D. Gordon, 9,070; C. W. Greenaway, 11,908; J. J. Greenberg, 18,865; J. T. Gregor, 9,831; M. Grossman, 11,132; R. Grzela, 8,985; R. Gurevitch, 15,775; D. C. Hall, 13,495; W. S. Hall, 7,876; J. Halonen, 22,034; F. A. Harte, 24,174; T. Haukioja, 10,665; J. Heller, 7,858; A. J. Heritage, 17,788; W. E. Hitchman, 10,723; C. M. Hooper, 17,973; D. Howe, 16,499; E. Hudson, 12,360; E. Hunt, 17,248; P. Husistein, 11,242; G. R. Hussey, 17,400; M. G. Hutt, 7,603; W. H. Jackson, 43,044; B. B. Janisse, 17,041; C. Jones, 8,826; D. J. Jones, 8,051; H. G. Jurchuk, 15,483; R. L. Kaushal, 8,276; F. D. Kean, 8,987; M. B. Keller, 9,916; J. Kellett, 9,213; P. V. Kivisto, 17,626; H. Kowalewski, 8,341; R. Laflamme, 9,108; R. Laframboise, 14,708; B. Landon, 18,103; H. K. Laverdiere, 21,127; D. R. Leach, 12,896; G. Lee, 12,167; S. Lemay, 8,301; B. Lemire, 9,068; J. E. Leonard, 18,349; R. Leray, 9,419; A. A.

## MINISTRY OF LABOUR - Continued

Leroux, 8,621; A. L. Leslie, 7,544; I. K. Levack, 11,166; F. R. Long, 23,890; S. Longboat, 10,012; D. L. Maclean 11,156; K. Malcolmson, 8,539; B. W. Martin, 10,230; N. M. Masika, 9,781; B. Mather, 7,974; J. L. Mather, 16,079; S. McCartney, 8,135; A. M. McCuaig, 10,174; T. A. McGowan, 9,528; D. McGowan, 7,794; W. McMurray, 13,651; T. Merla, 14,961; M. P. Metcalf, 21,552; J. D. Miller, 14,121; J. Mitchell, 15,704; W. Mittelstaedt, 9.945; L. P. Mylemans, 9.860; G. Nadeau, 8,824; M. Nagalingam, 10,524; A. Naples, 19,453; D. W. Nelson, 8,906; S. V. Netherton, 7,781; C. Nichols 7,927; S. Nicholson, 10,959; B. A. Nurse, 12,386; C. Nixon, 11,403; B. O'Brien, 9,388; R. K. Onyschuk, 8,861; P. F. Osborne, 9,570; T. Owens, 7,936; W. Owens, 9,493; M. H. Paczynski, 7,730; V. Pakalnis, 9,959; G. Paquette, 15,029; T. R. Parker, 11,664; L. V. Pathe. 8,149; R. Pearson, 12,621; A. Peers, 10,872; G. T. Phillips, 15,313; T. J. Phillips, 18,967; I. M. Plummer, 10,496; B. P. Powers, 12,175; R. F. Pryor, 18,639; G. Reeds, 14,797; F. Reilly, 14,549; J. Ritter, 7,943; S. Robbins, 10,953; M. Ryan, 20,006; M. F. Sayers, 12,004; W. Schilke, 11,077; D. B. Sheppard, 20,038; M. A. Simon, 19,270; W. Sinjakewitscu, 11,642; D. A. Skogstad, 8,783; G. Smith, 8,716; D. Spina, 8,823; I. Stamp, 8,398; A. L. Steers, 8,038; D. T. Stevenson, 15,016 L. Stickland, 24,815; D. Swearengen, 9,425; D. Sweezey, 10,813; D, Talbot, 20,293; G. Y. Tanner, 22,820; B. C. Thomson, 17,871; J. Tonellato, 18,714; G. Udasco, 14,437; A. Vigar, 12,474; J. H. Vogt, 10,067; D. P. Walli 14,522; F. M. Westerlaken, 11,837; M. Whitson, 7,687; P. Whyte, 11,157; J. Wilkinson, 9,873; D. Wilson, 13,385; P. Wolters, 10,066; W. L. Woolnough, 15,035; W. Woychuk, 9,416; R. Wright, 20,186; M. Zucker, 8,442; Accounts under \$7,500 — 2,540,816.

## Other Payments (\$37,289,448)

Materials, Supplies, etc. (\$30,566,974):

Adjudication Services Ltd., 70,100; Ainsworth Press Ltd., 54,290; AMS Management Systems Canada Inc., 342,834; Baka Communications Inc., 65,474; Barry B. Fisher Arbitrations, 55,763; Belinda Kirkwood, 40,127; Bell Canada, 1,268,039; Bramview Ford Sales Ltd., 59,106; BTE Consulting Group, 44,000; Canada Post Corporation, 425,167; Canadian Liquid Air Ltd. 54,509; Canadian Media Solutions, 81,002; Canberra Packard Canada Ltd., 55,718; Canebsco Subscription Services Ltd., 100,075; Churchill Lepage and Company, 47,125; CNCP Telecommunications, 240,949; Compugen Systems Ltd., 397,007; Computer Aid Accessories, 91,407; Crowntek Business Centres Inc., 156,511; D. Sinclair, 73,389; Data Management Consultants Inc., 88,305; Di Associates Inc., 116,941; Digital Equipment of Canada Ltd., 771,000; Dispute Services 65,000; E. J. Orsini, 42,684; Entre Computer Centre, 300,483; Esso Petroleum Canada, 76,329; First City Trust Equipment Financing, 57,964; Global Upholstery Company Ltd., 131,040; Gorsky Arbitration Services Ltd., 79,588; Gowling Strathy and Henderson, 87,089; H. J. Waisglass, 53,724; Hamilton Computer Sales and Rentals, 126,448; Hamilton/Avnet Computer Ltd., 43,562; Hewlett Packard Ltd., 56,257; Holiday Inn, 79,110; Horizon Construction Services, 451,913; Hutchinson Smiley Ltd., 94,660; I. J. Thomson, 51,801; Ian Springate Arbitrations Ltd., 58,096; IBM Canada Ltd., 47,133; Imperial Press Ltd., 111,352; Info Build Inc., 80,549; Information Systems Engineering Inc., 113,350; Inter City Papers Ltd., 216,316; Interleaf Canada Inc., 44,783; International Business Forms Company, 57,786; Jennifer Penny, 58,474; John D. McManus Consultant Inc., 83,676; Learning Communications Inc., 76,683; Lowtech Enterprises, 40,395; Maclean Hunter Communications Inc., 44,555; Manufacturer Finance Programs, 873,851; Markid Business Products, 74,402; M. B. Keller Associates, 47,864; Media Buying Services Ltd., 264,367; Metropolitan Toronto Police, 52,932; Michael Bendel, 40,786; Michael F. O'Toole, 56,037; Michael Vincent Watters, 69,522; Ministries: Attorney General, 1,548,720; Government Services 4,429,762; Management Board of Cabinet, 437,604; Mutual Life Assurance Company of Canada, 850,254; Nimal Dissanayake, 107,909; Northern Telephone Ltd., 59,966; Office Equipment Company of Canada Ltd., 47,789; Ontario Hydro, 103,376; Oracle Corporation Canada Inc., 403,859; Orapro Consulting Inc., 165,768; P. J. Ward Associates Ltd., 101,990; Paul Haefling, 50,272; Perkin Elmer Canada Ltd., 68,854; Petro Canada Products, 135,051; Price Waterhouse, 172,322; Pro Stall Enterprises, 55,943; Purolator Courier Ltd., 64,321; R. J. Roberts Inc., 45,175; Reed Stenhouse Ltd., 57,611; Reff Inc., 423,988; Richard H. McLaren Ltd., 49,496; Richard L. Verity, 78,771; Safety Supply Canada, 130,092; Samuels Arbitration Services Ltd., 95,033; Savin Canada Inc., 190,566; Shell Canada Products Ltd., 68,952; Sidus Systems Canada Inc., 56,858; Solarcomp Services, 52,935; Temiskaming Joint Human Resources Assessment and Planning Committee, 94,500; Texaco Canada Inc., 69,383; The Coopers and Lybrand Consulting Group, 45,000; The Creative Advantage, 121,687; The Magnetic Fax Corporation, 40,355; Thomas H. Wilson Arbitration Inc., 74,225; To The Point Office Consultants Inc., 175,481; Waldie Brennan and Associates, 52,967; Workers' Compensation Board, 104,893; Xerox Canada Inc. 286,746; York University, 151,668; Zentronics Division of Westburne Industrial Enterprises Ltd., 444,067; Accounts under \$40,000 -9,843,366.

Less: Recoveries from Other Ministries (\$824,053):

Ministries: Citizenship, 270,709; Management Board of Cabinet, 111,025; Natural Resources, 192,962; Skills Development, 246,382; Accounts under \$40,000 — 2,975.

#### MINISTRY OF LABOUR - Continued

Grants, Subsidies, etc. (\$8,233,136):

Grants for Program for Older Worker Adjustment (\$2,814,154):

Assurance-Vie Desjardins (Administrator), 2,814,154.

Grants for Research, Training and Improved Occupational Health and Safety Practices (\$5,168,487):

Cambrian College of Applied Arts and Technology, 358,000; Lakehead University, 145,000; Laurentian University, 140,000; McMaster University, 580,251; Occupational Health Clinic for Ontario Workers Hamilton Inc., 780,000; Occupational Health Clinic for Ontario Workers Toronto Inc., 820,000; Queen's University, 199,823; St. Michael's Hospital, 153,640; University of Toronto, 294,066; University of Waterloo, 202,797; University of Western Ontario, 281,892; Workers' Health and Safety Centre, 600,000; Accounts under \$100,000 — 613,018.

Grants for improved labour relations practices and employment opportunity (\$111,933): Accounts under \$100,000 — 111,933.

Payments re: Blind Workers' Compensation (\$138,562): Workers' Compensation Board (Administrator), 138,562.

Less: Recoveries from Other Ministries (\$686,609):

Ministry of Citizenship, 600,000; Accounts under \$100,000 — 86,609.

#### Statutory (\$1,559,972)

#### Minister's Salary (\$31,749)

Hon. G. Phillips	August 2, 1989 to March 31, 1990	21,050
Hon. G. Sorbara	April 1, 1989 to August 1,1989	10,699

## Parliamentary Assistant's Salary (\$9,808)

M. M. Dietsch	September 25, 1989 to March 31, 1990	5,052
B. Sullivan	April 1, 1989 to September 24, 1989	4,756

## Mine Rescue Training (\$1,518,415)

Salaries and Wages (\$487,971):

Less: Recoveries from Other Activities from within the Ministry (\$28,023): Accounts under \$40,000 — 28,023.

Employee Benefits (\$61,438):

Payments for: Canada Pension Plan, 6,762; Group Life Insurance, 849; Long Term Income Protection, 5,069; Ontario Health Insurance Plan, 5,355; Employer Health Tax, 2,385; Supplementary Health and Hospital Plan, 4,091; Dental Plan, 2,837; Public Service Superannuation Fund, 26,337; Unfunded Liability-Public Service Superannuation Fund, 3,003; Unemployment Insurance, 9,234.

Less: Recoveries from Other Activities from within the Ministry (\$4,484): Accounts under \$40,000 — 4,484.

Travelling Expenses (\$83,465):

F. C. Burton, 11,344; E. H. Gulliver, 7,773; J. Hagan, 13,160; M. Smith, 14,884; Accounts under \$7,500 — 36.304.

Other Payments (\$885,541):

Materials, Supplies, etc. (\$885,541):

MSA Canada Inc., 132,820; National Mine Service Canada Limited, 123,848; R E G Mining Parts and Equipment Co. Ltd., 47,400; Safety Supply Canada, 249,187; Accounts under \$40,000 — 332,286.

# MINISTRY OF LABOUR — Concluded

## **Summary of Expenditure**

Voted		
Salaries and Wages	77,273,584	
Employee Benefits	11,849,203	
Travelling Expenses	4,882,767	
Other Payments	37,289,448	
Statutory		131,295,002 1,559,972
Total Expenditure, Ministry of Labour		\$132,854,974

## OFFICE OF THE LIEUTENANT GOVERNOR

Hon, Lincoln M. Alexander, Lieutenant Governor

#### DETAILS OF EXPENDITURE

#### Voted

## Salaries and Wages (\$372,915)

Temporary Help Services (\$32,906): Accounts under \$40,000 — 32,906.

## Employee Benefits (\$84,969)

Payments for: Canada Pension Plan, 5,415; Group Life Insurance, 645; Long Term Income Protection, 1,608; Ontario Health Insurance Plan, 3,944; Employer Health Tax, 1,581; Supplementary Health and Hospital Plan, 2,236; Dental Plan, 2,136; Public Service Pension Fund, 17,995; Unfunded Liability — Public Service Superannuation Fund, 945; Unemployment Insurance, 7,144.

Other Benefits: Attendance Gratuities, 2,943; Severance Pay, 13,743; Voluntary Exit Options, 24,634.

## **Other Payments (\$174,476)**


Materials, Supplies, etc, (\$70,011): The Royal York Hotel, 38,553; Accounts under \$40,000 — 31,458.

Expenses (\$104,465):

His Honour Lincoln M. Alexander, discretionary allowance, 104,465.

## **Summary of Expenditure**

Other Payments	174,476
Salaries and Wages	372,915 84,969



# MANAGEMENT BOARD OF CABINET

Hon. Murray Elston, Minister

#### DETAILS OF EXPENDITURE

#### Voted

## Salaries and Wages (\$57,235,769)

Temporary Help Services (\$3,004,331):

Management Board of Cabinet, 2,523,868; Linda Kaye and Associates, 44,090; Netcomp Consulting Services, 42,032; P. D. Bureau, 41,245; Shannon, 120,995; Accounts under \$40,000 — 232,101.

## Employee Benefits (\$5,193,800)

Payments for: Canada Pension Plan, 735,086; Group Life Insurance, 40,133; Long Term Income Protection, 100,917; Ontario Health Insurance Plan, 151,469; Employer Health Tax, 240,487; Supplementary Health and Hospital Plan, 109,394; Dental Plan, 93,038; Public Service Pension Fund, 1,255,959; Unfunded Liability — Public Service Superannuation Fund; 133,797; Unemployment Insurance, 1,097,868; Accounts under \$40,000 — 24,113.

Other Benefits: Maternity Leave Allowances, 65,553; Severance Pay, 341,415; Voluntary Exit Options, 287,265.

Workers' Compensation Board, 215,629.

Payments to Other Ministries (\$549,136):

Natural Resources, 61,241; Northern Development and Mines, 71,042; Accounts under \$40,000 — 416,853.

Less: Recoveries from Other Ministries (\$247,459): Accounts under \$40,000 — 247,459.

## Travelling Expenses (\$336,972)

Hon. M. Elston, 338; C. Hošek, 480; J. Sloan, 2,894; E. Todres, 1,978; M. Addison, 14,706; F. P. Le Scouarnec, 8,712; M. R. Reboul, 9,565; P. Spooner, 10,834; Accounts under \$7,500 — 287,465.

#### Other Payments (\$17,580,467)

Materials, Supplies, etc. (\$17,376,667):

Apple Canada Inc., 48,734; Beaver Foods Ltd, 58,095; Borden and Elliot, 252,741; Budget Press Inc., 49,395; Canadian Media Solutions Ltd., 65,045; Clascom Computers, 61,493; Constellation Hotel, 68,042; Continuous Improvement Services, 154,102; Crowntek Business Centres, 422,297; Day Advertising Group, 207,541; Dyad Technologies Inc., 50,405; Entre Computer Centre, 254,096; Equisys Inc., 72,650; Ethnic Ad Inc., 1,719,270; Fraser and Beatty, 330,460; Globe and Mail, 133,947; Gray O'Rourke Sussman Inc., 771,322; Hicks Morley Hamilton Stewart Storie, 267,666; Horseshoe Valley Resort, 102,871; Infobuild Inc., 52,390; Kepner Tregoe Associates Ltd., 74,197; LMA Inc., 57,421; Manifest Communications Inc., 75,230; Mathews Dinsdale and Clark, 104,986; McLuhan and Davies, 114,750; Media Buying Services Ltd., 335,510; MICA Management Centre, 368,436; Ministries: Attorney General, 300,607; Citizenship, 75,174; Community and Social Services, 107,356; Culture and Communications, 51,978; Energy, 65,920; Government Services, 1,483,455; Health, 188,388; Housing, 57,759; Labour, 108,636; Management Board of Cabinet, 316,206; Transportation, 112,429; Treasury and Economics, 524,091; Municipality of Metropolitan Toronto, 56,988; Ogilvie, Ogilvie and Company, 64,586; Palmer Jarvis Advertising, 2,499,841; Peat, Marwick and Partners, 555,749; Pillar and Post, 65,430; REFF Incorporated, 131,406; Robert T. Brown; 47,769; Spectratone Graphics Ltd., 44,803; Tape, Tab and Binder, 77,375; Target Graphics Ltd., 60,672; Telecompute Business Centre, 115,350; Toronto Star, 117,300; Tower Litho Company Ltd., 219,128; Ultralith Ltd., 130,374; University of Toronto, 43,082; Web Offset Publications Ltd., 388,755; Westbridge Systems Corporation, 47,709; Winkler, Filion and Wakely, 338,848; Xerox Canada Inc., 159,499; Accounts under \$40,000 — 4,739,140.

Less: Recoveries from Other Ministries (\$2,192,228):

Agriculture and Food, 54,453; Community and Social Services, 53,949; Correctional Services, 97,838; Financial Institutions, 147,654; Government Services, 90,549; Health, 232,005; Housing, 63,954; Management Board of Cabinet, 60,537; Natural Resources, 157,656; Northern Development and

#### MANAGEMENT BOARD OF CABINET — Concluded

Mines, 650,893; Revenue, 110,881; Transportation, 103,669; Accounts under \$40,000 — 368,190.

Grants, Subsidies, etc. (\$203,800):

Niagara Institute, 144,500; Accounts under \$100,000 — 59,300.

## Recoveries from other Ministries and Agencies (\$39,806,556)

Agriculture and Food, 356,254; Attorney General, 2,147,982; Cabinet Office, 151,441; Colleges and Universities, 247,407; Community and Social Services, 1,880,472; Citizenship, 444,315; Consumer and Commercial Relations, 1,046,273; Correctional Services, 2,166,909; Culture and Communications, 414,718; Education, 1,743,251; Energy, 129,404; Environment, 769,793; Financial Institutions, 459,157; Government Services, 2,252,919; Health, 8,712,095; Housing, 1,393,852; Intergovernmental Affairs, 145,705; Industry, Trade and Technology, 636,266; Labour, 761,648; Legislative Assembly, 473,160; Management Board of Cabinet, 2,689,191; Metro Toronto Housing Authority, 673,501; Municipal Affairs, 378,533; Natural Resources, 920,414; Northern Development and Mines, 444,585; Office of the Chief Election Officer, 341,479; Ontario Development Corporation, 197,385; Ontario Human Rights Commission, 57,092; Ontario Women's Directorate, 44,192; Revenue, 4,558,909; Skills Development, 448,690; Solicitor General, 614,547; Tourism and Recreation, 717,572; Transportation, 840,336; Treasury and Economics, 261,360; Accounts under \$40,000—285,749.

#### Statutory (\$36,801)

## Minister's Salary (\$31,749)

Hon. Murray Elston	April 1, 1989 to March 31, 1990	31,749
Parliamenta	ry Assistant's Salary (\$5,052)	
Chaviva Hošek	September 25, 1989 to March 31, 1990	5,052

Summary of Expenditure		
Voted		
Salaries and Wages	57,235,769	
Employee Benefits	5,193,800	
Travelling Expenses	336,972	
Other Payments	17,580,467	
Less: Recoveries from Other Ministries		80,347,008 39,806,556
		40,540,452
Statutory		36,801
Total Expenditure, Management Board of Cabinet		\$40,577,253

## MINISTRY OF MUNICIPAL AFFAIRS

Hon. John Sweeney, Minister Hon. John Eakins, Minister

#### **DETAILS OF EXPENDITURE**

#### Voted

## Salaries and Wages (\$21,419,165)

Temporary Help Services (\$713,949):

DGS Group, 78,408; Management Board of Cabinet, 319,452; Temporary Office Services Inc., 91,808; Accounts under \$40,000 — 224,281.

## Employee Benefits (\$3,286,256)

Payments for: Canada Pension Plan, 264,758; Group Life Insurance, 38,729; Long Term Income Protection, 213,041; Ontario Health Insurance Plan, 179,152; Employer Health Tax, 90,573; Supplementary Health and Hospital Plan, 146,263; Dental Plan, 104,029; Public Service Pension Fund, 1,316,832; Unfunded Liability - Public Service Superannuation Fund, 125,108; Unemployment Insurance, 348,610; Accounts under \$40,000 — 1,301.

Other Benefits: Maternity Leave Allowances, 75,377; Attendance Gratuities, 48,795; Severance Pay, 260,415; Death Benefits, 5,384; Voluntary Exit Options, 187,906.

Workers' Compensation Board, 224.

Less: Recoveries from Other Ministries (\$120,241):
Accounts under \$40,000 — 120,241.

## Travelling Expenses (\$1,009,684)

Hon. J. Eakins, 4,452; W. G. Ballinger, 532; C. Polsinelli, 3,070; D. Hobbs, 948; D. Obonsawin, 11,346; C. Abey, 8,713; A. Ahmed, 10,073; R. Bart, 12,965; G. Bayly, 10,316; L. Buckham, 12,836; J. Currie, 8,499; T. D'Souza, 10,831; K. Desrosiers, 7,678; W. Downing, 9,189; G. Farrow, 8,250; S. Hope, 15,685; P. Jackson, 9,628; C. Jarquio, 7,622; T. Kennedy, 13,987; B. Lo, 8,532; R. Maddocks, 23,237; J. Mascarenhas, 10,424; B. McCuaig, 12,819; J. McDiarmid, 8,724; F. Meens, 9,482; J. Newton, 8,111; R. Poulin, 13,566; J. Ramsaran, 10,178; G. Raptopulos, 9,980; I. Smith, 14,949; G. Soyatt, 9,630; R. Stuetz, 7,637; R. Warner, 12,341; Accounts under \$7,500 — 683,454.

#### Other Payments (\$540,347,841)

Materials, Supplies, etc. (\$9,546,975):

Amanda Graphics Limited, 71,066; Bell Canada, 309,967; Bramview Ford Sales, 136,873; Canada Post Corporation, 80,312; C.E.G.E.P. De Jonquiere, 66,570; Compugen Systems Ltd., 927,795; Coopers and Lybrand, 42,011; Crowntek Business Centre Inc., 95,193; General Electric Canada Inc., 60,778; Georgian College of Applied Arts, 51,387; Hemson Consulting Ltd., 48,100; International Business Machines Library, 62,441; Ian M. Rogers, 64,620; Infonet Computer Sciences, 1,707,100; Macaulay Chusid Lipson and Friedman, 65,501; Microductions Ltd., 50,000; Ministries: Attorney General, 836,366; Government Services, 679,906; Housing, 251,988; Management Board of Cabinet, 105,823; Namara Associates, 55,558; Oracle Corporation Canada, 258,076; Perfect Printing Company Ltd., 48,917; Professional Computer Product, 57,720; Reff Inc., 40,542; Standard Electric (Toronto) Ltd., 98,732; Stevenson Kellogg Ernst and Whinney, 60,000; T G Hillis Associates, 119,590; Thorn Press Ltd., 78,944; Webcom Ltd., 44,182; Western Management Consultants, 94,100; Xerox Canada Inc., 50,890; Accounts under \$40,000 — 2,941,927.

Less: Recoveries from Other Ministries (\$116,000): Accounts under \$40,000 — 116,000.

Grants, Subsidies, etc. (\$530,800,866): Borough Of East York, 1,649,830.

Cities (\$210,525,612):

Barrie, 2,492,075; Belleville, 2,523,770; Brampton, 2,351,049; Brantford, 5,056,851; Brockville, 1,323,293; Burlington, 1,739,334; Cambridge, 2,595,680; Chatham, 3,154,760; Cornwall, 3,003,535; Etobicoke,

#### MINISTRY OF MUNICIPAL AFFAIRS — Continued

5,014,204; Gloucester, 2,514,454; Guelph, 3,055,403; Hamilton, 6,665,887; Kanata, 638,322; Kingston, 4,397,236; Kitchener, 3,840,257; London, 14,143,002; Mississauga, 4,389,082; Nanticoke, 264,992; Nepean, 2,082,179; Niagara Falls, 1,509,859; North Bay, 6,218,901; North York, 7,195,268; Orillia, 1,511,572; Oshawa, 3,365,606; Ottawa, 11,180,657; Owen Sound, 1,534,354; Pembroke, 1,073,142; Peterborough, 3,441,460; Port Colborne, 779,784; Sarnia, 2,588,737; Sault Ste. Marie, 8,947,831; Scarborough, 5,987,844; St. Catharines, 3,691,499; St. Thomas, 2,101,290; Stoney Creek, 506,201; Stratford, 1,583,030; Sudbury, 4,745,900; Thorold, 195,149; Thunder Bay, 14,761,642; Timmins, 5,718,752; Toronto, 26,472,319; Trenton, 1,187,112; Vanier, 1,523,813; Waterloo, 1,244,463; Welland, 1,406,464; Windsor, 13,834,192; Woodstock, 1,065,426; York, 3,907,980.

Counties (\$9,113,547):

Brant, 105,132; Bruce, 545,655; Dufferin, 106,490; Elgin, 219,966; Essex, 517,093; Frontenac, 223,578; Grey, 397,080; Haliburton, 154,873; Hastings, 424,573; Huron, 494,609; Kent, 409,859; Lambton, 387,348; Leeds-Grenville, 220,794; Lennox-Addington, 216,580; Middlesex, 288,331; Northumberland, 295,434; Oxford, 1,128,484; Perth, 154,239; Peterborough, 276,573; Prescott-Russell, 526,198; Prince Edward, 261,998; Renfrew, 411,289; Simcoe, 589,127; Victoria, 432,843; Wellington, 325,401.

District Municipality of Muskoka, 1,078,697.

Municipality of Metropolitan Toronto, 68,034,973.

Regional Municipalities (\$100,326,976):

Durham, 8,537,666; Haldimand, 2,366,728; Halton, 6,874,087; Hamilton, 14,671,682; Niagara, 11,525,804; Ottawa, 12,028,238; Peel, 14,395,765; Sudbury, 12,132,289; Waterloo, 9,286,009; York, 8,508,708.

Towns (\$69,761,491):

Ajax, 446,280; Alexandria, 193,438; Alliston, 191,202; Almonte, 237,009; Amherstburgh, 844,976; Ancaster, 173,739; Arnprior, 228,421; Aurora, 247,939; Aylmer, 357,631; Belle River, 490,043; Blenheim, 252,934; Blind River, 350,409; Bracebridge, 506,002; Bradford, 357,693; Brighton, 158,686; Bruce Mines, 110,499; Caledon, 456,719; Campbellford, 381,405; Capreol, 197,117; Carleton Place, 459,155; Chesley, 117,915; Clearwater, 3,333,680; Clinton, 261,136; Cobalt, 210,060; Cobourg, 682,990; Cochrane, 715,496; Collingwood, 603,527; Deep River, 155,183; Deseronto, 222,409; Dresden, 266,042; Dryden, 913,601; Dundas, 468,008; Dunnville, 424,694; Durham, 218,484; East Gwillimbury, 158,140; Elliot Lake, 2,296,187; Englehart, 208,669; Espanola, 512,877; Essex, 318,552; Exeter, 220,407; Fergus, 306,971; Flamborough, 185,082; Forest, 277,208; Fort Erie, 847,720; Georgina, 661,216; Geraldton, 641,207; Goderich, 562,881; Gravenhurst, 194,826; Grimsby, 312,700; Haileybury, 728,013; Haldimand, 384,682; Halton Hills, 482,113; Hanover, 372,097; Harriston, 124,475; Harrow, 1,915,649; Hawkesbury, 504,810; Hearst, 1,456,208; Huntsville, 323,287; Ingersoll, 431,988; Iroquois Falls, 706,853; Jaffray-Melick, 209,626; Kapuskasing, 1,211,234; Keewatin, 310,187; Kemptville, 148,765; Kenora, 1,686,739; Kincardine, 428,492; Kingsville, 287,995; Kirkland Lake, 2,818,789; Leamington, 780,296; Lincoln, 291,703; Lindsay, 958,829; Listowel, 211,681; Little Current, 423,419; Longlac, 322,739; Marathon, 429,689; Markham, 949,621; Massey, 110,008; Mattawa, 294,534; Meaford, 371,105; Midland, 643,004; Milton, 372,330; Mitchell, 249,277; Mount Forest, 196,951; Napanee, 377,172; New Liskeard, 802,181; Newcastle, 411,091; Newmarket, 715,134; Niagara-on-The-Lake, 170,752; Nickel Centre, 528,648; Oakville, 1,619,587; Onaping Falls, 355,361; Orangeville, 625,137; Palmerston, 201,930; Paris, 498,836; Parry Sound, 956,123; Pelham, 192,728; Penetanguishene, 387,559; Perth, 330,934; Petrolia, 391,949; Pickering, 746,052; Picton, 353,003; Port Elgin, 479,345; Port Hope, 742,872; Powassan, 216,636; Prescott, 343,244; Rainy River, 216,124; Rayside-Balfour, 741,610; Renfrew, 840,869; Richmond Hill, 774,112; Ridgetown, 234,689; Rockland, 265,060; Seaforth, 206,326; Shelburne, 185,396; Simcoe, 277,866; Sioux Lookout, 532,870; Smiths Falls, 631,228; Smooth Rock Falls, 210,194; Southampton, 308,019; Stayner, 121,759; Strathroy, 531,735; Sturgeon Falls, 1,022,530; Tecumseh, 290,375; Thessalon, 194,149; Thornbury, 113,090; Tilbury, 236,536; Tillsonburg, 341,977; Valley East, 972,729; Vankleek Hill, 121,827; Vaughan, 1,040,765; Walden, 507,934; Walkerton, 281,347; Wallaceburg, 1,097,805; Wasaga Beach, 585,615; Whitby, 559,913; Whitchurch-Stouffville, 312,607; Wiarton, 177,059; Wingham, 304,749.

Townships (\$34,759,910):

Aldborough, 131,524; Amabel, 161,293; Ameliasburg, 101,072; Anderson, 160,954; Anson-Hindon-Minden, 142,439; Armour, 103,657; Armstrong, 120,677; Ashfield, 314,877; Assiginack, 130,135; Atikokan, 793,238; Bastard and South Burgess, 136,284; Beardmore, 115,031; Beckwith, 104,562; Black River-Matheson, 364,261; Blandford-Blenheim, 133,218; Bonfield, 108,898; Bosanquet, 208,660; Brantford, 114,179; Brock, 332,578; Caldwell, 194,412; Cambridge, 141,011; Carling,

#### MINISTRY OF MUNICIPAL AFFAIRS -- Continued

132.173; Carnaryon, 148.849; Casimir-Jennings-Appleby, 143,543; Chapleau, 464,432; Charlottenburgh, 183,858; Clarence, 272,112; Colborne, 116,147; Colchester South, 293,720; Cornwall, 159,404; Cosby-Mason-Martland, 150,766; Cumberland, 506,766; Delhi, 202,216; Dubreuilville, 112,358; Dunwich, 100,263; Dymond, 129,794; Dysart et al. 338,967; Ear Falls, 360,404; East Ferris, 184,594; East Zorra-Tayistock, 220,190; Edwardsburgh, 131,164; Elizabethtown, 152,619; Emily, 104,968; Emo. 138.764; Enniskillen, 118.860; Ernestown, 222,870; Essa, 208,738; Fenelon, 115,377; Foley, 120,294; Front of Leeds and Lansdowne, 101,462; Front of Yonge, 138,647; Georgian Bay, 110,887; Glanbrook, 125,810; Goderich, 197,441; Golden, 295,612; Gosfield South, 401,870; Goulbourn, 186.504; Grey, 127.954; Hallowell, 181,246; Hamilton, 186,751; Harvey, 102,614; Harwich, 318,623; Hawkesbury East, 156,348; Hay, 156,664; Himsworth North, 173,636; Hornepayne, 311,189; Howick, 110,475; Hullett, 146,135; Humphrey, 125,803; Ignace, 343,235; Innisfil, 894,154; Kincardine, 103,565; King, 101,608; Kingston, 894,587; Lancaster, 135,761; Larder Lake, 146,818; Loughborough, 102,920; Macdonald Et Al, 101,057; Machin, 105,911; Maidstone, 423,173; Malahide, 446,735; Malden, 184,421; Manitouwadge, 464,298; Mara, 125,481; Maraposa, 151,392; Matilda, 120,675; Mattice-Val Cote, 278,866; McDougall, 141,067; McGarry, 580,467; McKillop, 136,186; McNab, 105,600; Mersea, 219.207; Michipicoten, 491.826; Minto, 150.824; Moonbeam, 141.509; Moore, 194.028; Morningside, 177.921: Muskoka Lakes, 146.721: Nakina, 209.204; Nipigon, 235.976; Norfolk, 133.625; North Dorchester, 364,033; North Dumfries, 159,852; North Plantagenet, 109,271; Norwich, 190,325; Oliver, 140,150; Orillia, 160,877; Oro, 139,387; Osgoode, 248,218; Osnabruck, 148,584; Oxford-On-Rideau, 115,384; Paipoonge, 175,847; Perry, 134,981; Petawawa, 114,772; Pickle Lake, 313,447; Pittsburgh, 149,181; Plympton, 101,357; Portland, 207,221; Raleigh, 104,138; Ratter-Dunnet, 106,428; Red Lake, 566,407; Red Rock, 217,151; Rochester, 130,443; Roxborough, 103,053; Rideau, 109,311; Russell, 232,249; Sandwich South, 110,273; Sandwich West, 565,718; Schreiber, 315,990; Scugog, 207,936; Seymour, 104,515; Shedden, 106,985; Sherborne et al, 215,290; Shuniah, 153,167; Sidney, 255,702; Smith, 161,404; Sombra, 228,739; South Dumfries, 149,456; Springer, 167,492; Stanford, 107,775; Stanley, 114,330; Stephen, 350,408; Stormont-Dundas-Glengarry, 506,010; Tay, 221,686; Temagami, 332,477; Terrace Bay, 419,289; The Archipelago, 268,510; The North Shore, 248,163; The Spanish River, 112,710; Thurlow, 109,685; Tilbury East, 118,100; Tilbury West, 133,900; Tiny, 262,047; Tuckersmith, 160,905; Usborne, 112,942; Uxbridge, 257,783; Val Rita-Harty, 130,351; Vespra, 256,532; Wainfleet, 149,035; Wellesley, 292,033; West Carleton, 186,608; West Lincoln, 160,741; White River, 177,747; Wilmot, 210,543; Winchester, 105,299; Woolwich, 301,088; Yarmouth, 176,820.

Villages (\$2,851,381):

Bancroft, 131,115; Bobcaygeon, 122,563; Chesterville, 135,930; Dundalk, 134,963; Eganville, 105,129; Frankford, 109,419; Glencoe, 166,027; Hilton Beach, 171,222; Lakefield, 180,805; Milverton, 105,356; Morrisburg, 294,966; Omemee, 124,264; Petawawa, 178,864; Point Edward, 120,236; Port McNicoll, 107,655; Port Stanley, 149,424; Sterling, 107,205; Tottenham, 105,308; Tweed, 166,260; Wheatley, 134,670.

Others (\$35,779,912):

Association of Municipalities of Ontario, 168,735; Cochrane - Iroquois Falls, 133,886; Conservation Land Program, 1,650,561; Faith Non-Profit Housing Corporation (Fort), 1,640,331; Grand River Conservation Authority, 165,315; Grey Sauble Conservation Authority, 234,471; Hamilton Region Conservation Authority, 207,687; Lake Superior Board of Education, 593,305; Lakehead Board of Education, 105,911; Managed Forest Tax Rebate Program, 4,086,739; Metropolitan Toronto and Region Conservation Authority, 270,219; Ministry of Treasury and Economics, 4,887,042; Moosonee Development Area Board, 1,259,109; Ontario Heritage Foundation, 2,500,000; Ottawaska Housing Corporation, 422,939; Sault Ste. Marie North Planning Board, 245,300; University of Western Ontario, 100,000; Accounts under \$100,000 — 17,108,362.

Less: Recoveries from Other Ministries (\$7,926,806): Natural Resources, 7,485,649; Ontario Women's Directorate, 441,157.

Less: Statutory Payments to Municipalities under the Shoreline Property Assistance Act, 125,972.

Other Transactions - Net Interest (\$4,971,315):

Commercial Area Improvement Program, 910,923; Regional Infrastructure Loans (Ontario Housing Action Program), 3,889,362; Shoreline Property Assistance Act, 171,030.

## MINISTRY OF MUNICIPAL AFFAIRS — Concluded

Statutory (\$146,479)

## Minister's Salary (\$10,699)

Willister's Salary (\$10,055)		
Hon. J. Eakins April 1, 1989 to August 31, 198	39	10,699
Parliamentary Assistant's Salary (\$9,808)		
W. G. Ballinger September 25, 1989 to March 2 C. Polsinelli April 1, 1989 to September 24,	·	- ,
Shoreline Property Assistance Act (\$125,972)		
Loans to Municipalities		125,972
Summary of Expenditure		
Voted		
Salaries and Wages	21,419,165	
Employee Benefits	3,286,256	
Travelling Expenses	1,009,684	
Other Payments	540,347,841	
		566,062,946
Statutory		146,479
•		
Total Expenditure, Ministry of Municipal Affairs		\$566,209,425

# OFFICE RESPONSIBLE FOR NATIVE AFFAIRS

Hon. I. G. Scott, Minister

## DETAILS OF EXPENDITURE

#### Voted

Salaries and Wages (\$1,378,455)

Temporary Help Services (\$24,589):
Management Board of Cabinet, 24,589.

## Employee Benefits (\$155,755)

Payments for: Canada Pension Plan, 14,782; Group Life Insurance, 2,398; Long Term Income Protection, 8,026; Ontario Health Insurance Plan, 10,814; Employer Health Tax, 6,074; Supplementary Health and Hospital Plan, 6,237; Dental Plan, 5,293; Public Service Pension Fund, 70,247; Unfunded Liability — Public Service Superannuation Fund, 7,797; Unemployment Insurance, 23,470.

Other Benefits: Attendance Gratuities, 454.

Payments to other Ministries (\$163): Accounts under \$40,000 — 163.

## Travelling Expenses (\$117,341)

L. C. Hansen, 9,048; M. R. Krasnick, 11,071; V. P. Lytwyn, 11,966; D. Mackey, 8,482; D. T. McNab, 11,920; M. Stevenson, 12,481; Accounts under \$7,500 — 52,373.

#### Other Payments (\$4,423,651)

Materials, Supplies, etc. (\$752,270):

A. Grant, 54,625; Ministries: Attorney General, 41,451; Natural Resources, 165,621; J. P. Nicholson, 50,000; Receiver General for Canada, 97,780; Accounts under \$40,000 — 342,793.

Grants, Subsidies, etc. (\$3,671,381):

Support for Tripartite and Aboriginal negotiations between Governments and Native Groups (\$1,086,183):

Nishnawbe Aski Nation, 265,291; Indian Commission of Ontario, 159,459; Ontario Metis and Aboriginal Association, 151,156; Accounts under \$100,000 — 772,960.

Less: Recoveries from other Ministries (\$262,683):

Attorney General, 46,751; Citizenship, 39,166; Community and Social Services, 20,000; Correctional Services, 20,000; Energy, 22,000; Health, 24,000; Natural Resources, 34,100; Northern Development and Mines, 26,666; Solicitor General, 20,000; Transportation, 10,000.

Ontario Native Council on Justice (\$31,426):

Ontario Native Council on Justice, 229,336.

Less: Recoveries from other Ministries (\$197,910):

Attorney General, 39,582; Community and Social Services, 39,582; Consumer and Commercial Relations, 39,582; Correctional Services, 39,582; Solicitor General, 39,582.

Native Economic Participation (\$372,683):

Ontario Metis and Aboriginal Association, 330,383; Accounts under \$100,000 — 42,300.

Chiefs of Ontario, 254,200.

Ontario Native Women's Association, 386,300.

Ontario Federation of Indian Friendship, 463,700.

Community Agreement, 1,062,000.

## OFFICE RESPONSIBLE FOR NATIVE AFFAIRS — Concluded

Accounts under \$100,000 — 14,889.

Total Expenditure, Office Responsible for Native Affairs . . . . . . . .

1.378.455
1,576,455
117,341

\$6,075,202

## MINISTRY OF NATURAL RESOURCES

Hon. Lyn McLeod, Minister Hon. V. Kerrio, Minister

#### DETAILS OF EXPENDITURE

#### Voted

#### Salaries and Wages (\$242,496,863)

Temporary Help Services (\$1,606,408):

DGS Personnel, 145,102; Haas Chantal, 42,038; Information Systems Network, 80,735; Management Board of Cabinet, 519,396; Manpower Temporary Services, 58,134; The People Bank, 115,964; Pinstripe Personnel, Inc., 111,400; Accounts under \$40,000 — 533,639.

## **Employee Benefits (\$36,515,210)**

- Payments for: Canada Pension Plan, 3,674,277; Group Life Insurance, 343,115; Long Term Income Protection, 1,512,764; Ontario Health Insurance Plan, 2,562,107; Employer Health Tax, 1,398,595; Supplementary Health and Hospital Plan, 1,890,226; Dental Plan, 1,390,000; Public Service Pension Fund, 10,479,506; Unfunded Liability Public Service Superannuation Fund, 1,280,258; Unemployment Insurance, 5,141,491.
- Other Benefits: Maternity Leave Allowances, 214,855; Attendance Gratuities, 1,142,709; Severance Pay, 1,022,994; Voluntary Exit Options, 1,794,103; Accounts under \$40,000 2,836.

Workers' Compensation Board, 2,665,374.

## Travelling Expenses (\$13,101,593)

- Hon. L. McLeod, 2,805; G. Tough, 4,383; Alton, R. P., 16,533; J. S. Anderson, 8,782; J. Andrew, 7,697; I. Appaqag, 8,583; K. Aquino, 15,521; K. C. Argent, 7,752; E. Ashead, 7,924; E. R. Astley, 7,961; N. Ayers, 11,563;
- Barkley, B. A., 8,377; R. W. Beecher, 15,690; G. L. Beggs, 8,188; T. N. Benoit, 11,907; P. Bewick, 8,472; R. M. Biette, 7,514; C. R. Biggar, 12,176; A. Bisschop, 14,862; A. R. Bisset, 12,918; G. A. Black, 12,153; B. R. Blais, 9,039; R. Bonenberg, 10,037; E. L. Borczon, 8,527; J. G. Boufford, 8,276; L. S. Britton, 10,945; W. P. Brook, 7,933; C. S. Brousseau, 15,062; G. Buchert, 7,918; M. Buck, 12,742; V. E. Bursey, 14,587;
- Callaghan, B., 11,922; A. J. Campbell, 7,727; M. Campbell, 8,598; T. E. Campbell, 21,902; R. B. Chang, 8,303; M. Chaumont, 8,301; J. R. Chevalier, 12,501; J. Christian, 18,787; R. M. Christie, 9,298; W. J. Christie, 8,468; J. J. Churcher, 8,730; A. Citro, 14,069; C. D. Clark, 11,563; K. E. Cleary, 8,213; R. J. Cleroux, 8,181; D. Colvin, 8,309; W. J. Cook, 13,128; R. Crowell, 21,245; M. M. Crystal, 10,368;
- Dasti, D. A., 7,900; C. Davies, 8,741; R. W. Davison, 12,542; A. J. Denys, 13,293; R. Deutsch, 8,082; D. Deyoe, 24,063; G. Doan, 12,005; D. P. Dodge, 8,646; G. A. Duckworth, 11,755; F. Dunn, 11,043; P. Dutton, 8,717;
- Emblin, C. E., 11,254; G. English, 12,314; D. Euler, 15,499; R. W. Evers, 9,778; G. W. Evershed, 8,884;
- Ferguson, G. H., 11,993; M. Fitzpatrick, 10,695; R. T. Fleet, 10,169; D. R. Fortner, 10,812; S. Frimeth, 7,973; W. K. Fullerton, 11,036;
- Gagnon, P. R., 12,537; R. Galloway, 28,600; W. D. Gartley, 17,452; S. F. Gesner, 8,851; K. Gibbons, 16,513; J. G.
  Gillham, 8,200; W. C. Gilmore, 12,573; P. Gonsalves, 9,031; G. A. Goodchild, 8,174; J. F. Goodman, 28,084;
  D. Gordon, 10,658; M. Gordon, 10,225; J. R. Grayston, 18,333;
- Hagan, D. A., 11,469; E. S. Hambly, 8,457; R. H. Hanlan, 11,746; A. L. Harris, 17,934; C. D. Harrison, 10,748;
  R. J. Harrison, 10,782; M. J. Healey, 10,086; W. G. Helson, 10,456; P. F. Holder, 12,015; J. V. Hood, 7,966; J. Houweling, 11,486; C. Howard, 13,416; D. Howell, 9,456; R. B. Hunter, 9,587; R. D. Hunter, 7,968;
- Irvine, M., 9,266; T. R. Isherwood, 30,135;
- Johnson, C. M., 9,619; N. E. Johnson, 7,634; D. R. Johnston, 16,731; R. Jones, 17,451; R. A. Jones, 10,224;

#### MINISTRY OF NATURAL RESOURCES -- Continued

- Kantovaara, J. E., 8,018; J. Kapron, 7,943; S. Kassa, 8,802; L. O. Keller, 9,990; J. R. E. Kenrick, 30,986; R. Kervin, 9,615; J. K. Kinsella, 7,674; D. Kit, 8,170; R. Klietsch, 8,452; H. Kling, 7,541; M. A. Klugman, 15,295; J. Kolodziej, 8,231; C. Krishka, 16,491;
- Lacarte, L., 9,475; S. J. Lachowsky, 8,655; R. Landry, 10,810; C. F. Lauer, 11,354; Y. Lavalley, 12,733; K. Leclaire, 20,582; C. Lemon, 10,159; M. G. Lewis, 14,181; H. A. Liljalehto, 11,271; L. H. Lingenfelter, 46,000; M. Litchfield, 24,003; B. Little, 10,356;
- MacDonald, B. M., 12,244; S. MacFeeters, 15,706; S. MacIntyre, 10,128; H. R. MacLean, 8,916; J. A. MacLean, 10,147; J. L. Maffei, 14,485; D. P. Marinigh, 13,581; C. Mason, 13,269; A. G. Mathews, 8,514; T. G. McCarthy, 9,869; G. N. McCauley, 20,018; R. G. McColm, 9,633; D. McDonough, 14,470; G. N. McGeachy, 8,784; D. E. McHale, 29,116; M. McIntyre, 14,833; P. L. McKeen, 11,495; D. J. McLellan, 10,074; E. G. Mersereau, 14,027; H. A. Miles, 8,830; J. Miller, 20,188; W. H. Mills, 9,905; P. Mongraw, 14,985; J. R. Morton, 8,718; G. P. Munro, 25,187; E. E. Murphy, 26,068; L. Myllynen, 9,721;
- Nakamura, N. W., 10,993; J. Neabel, 8,709; M. Novak, 10,271;
- Oldford, G. C., 29,876; J. E. Osborn, 18,092; T. Osesky, 11,833;
- E. Paleczney, 8,871; D. R. Paleczny, 16,318; K. Panco, 11,235; M. Paquette, 9,843; J. Park, 11,901; R. J. Pickering, 31,812; D. L. Porlier, 13,682; G. G. Pyzer, 16,076;
- Renton, D. W., 8,845; N. R. Richards, 11,555; T. M. Richardson, 13,688; R. A. Riley, 31,408; D. Ritchie, 12,060;
  D. Rogers, 11,367; J. A. Rollock, 8,399; A. Ross, 10,614; C. J. Roswalka, 8,980; J. T. Rudolph, 8,260; M. F. Rush, 17,199; K. A. Russell, 12,668; R. A. Ryder, 13,625;
- Sargent, J., 19,326; R. Schroeder, 9,949; D. W. Scott, 11,177; R. D. Scott, 27,344; L. Searle, 8,549; D. Semkiw, 9,430; F. G. Shaw, 13,413; D. E. Shewen, 33,415; L. Skinkle, 9,614; B. W. Smith, 17,284; G. N. Smith, 19,341; H. Smith, 10,949; D. Snedden, 14,711; N. H. Stephenson, 14,066; A. Stewart, 8,317; D. Stillar, 14,724; B. Stivani, 14,649; W. J. Straight, 23,983; F. D. Swant, 20,864;
- Talvila, I., 9,619; J. T. Taylor, 8,283; A. G. Thomas, 7,801; R. A. Thomas, 8,739; R. I. Thompson, 10,566; W. R. Thornton, 16,348; D. L. Till, 8,869; J. T. Townsend, 12,599; M. Treitz, 7,518; T. J. Tworzyanski, 16,187;
- Uhlig, P. W., 10,170;
- Van Bers, H. P., 7,958; G. Vaughan, 18,117; R. D. Vinall, 8,274; R. Vollebekk, 8,695; W. Vonk, 15,550; R. J. Vrancart, 14,044;
- Waldram, J. M., 10,957; J. Walker, 10,144; H. Walsh, 14,427; L. Walton, 11,809; N. Ward, 17,080; P. Ward, 13,239;
  W. D. Wardle, 11,237; P. Waring, 12,839; B. W. Warwick, 11,443; W. R. Watt, 12,483; V. H. Wearn, 13,279; J. Weeks, 12,337; A. L. Wells, 20,752; R. P. Wells, 7,550; R. G. White, 9,180; R. A. White, 11,308; G. R. Whitney, 10,309; M. J. Williams, 15,451; J. C. Williamson, 10,036; M. Willick, 30,644; D. D. Wilson, 9,837; F. Wilson, 15,245; G. K. Winterton, 17,401; G. T. Woods, 7,884; D. O. Wray, 8,404; E. A. Wright, 9,828; L. Wright, 14,530;
- Zarzycki, J. M., 8,430; D. Zemba, 9,975;
- Accounts under \$7,500 9,917,738.

## Other Payments (\$294,806,709)

Materials, Supplies, etc. (\$237,681,460):

A and M Enterprises, 380,053; A and R Greenhouses Limited, 273,256; ASA Consulting, 116,609; Abbott Laboratories, 899,682; Abitibi-Price Incorporated, 7,670,386; Abso Blue Prints Ltd., 50,667; Ace Auto Leasing Ltd., 219,570; Bernie F. Achtman, 53,857; Acklands Limited, 245,952; Aden Camera Ltd., 50,204; Advance Printing, 43,425; Aero-Novation Inc., 566,999; AGA-MA-KI-MI-SA-BAI Greenhouse Ltd., 265,826; Agassiz Forestry and Evironmental Services, 58,973; Agric Air Inc., 350,902; Aidie Creek Gardens, 500,330; Air Canada, 196,507; Air Creebec Inc., 284,653; Air Muskoka Ltd., 432,180; Air-Dale Limited, 41,445; Airlane Motor Hotel, 45,160; Peter Aitken Trucking, 48,730; Leo Alarie and Sons Ltd., 579,074; Provincial Treasurer of Alberta, 230,537; The Algoma Steel Corporation Ltd., 191,979; Algoma Telephone Systems, 65,558; Algonquin Forestry Authority, 840,418; All North Plumbing and Heating

#### MINISTRY OF NATURAL RESOURCES - Continued

Company Ltd., 41,999; Allan's Home Hardware, 47,123; John Richard Allen and Clarence Richard Allen, 71,840; Allied Computer Centres (1986) Ltd., 67,702; Amanda Graphics Ltd., 69,238; American Express Canada Inc., 385,000; Amesco (1967) Ltd., 47,730; Anaphoto Services, 68,289; Ancliffe Timber Ltd., 58,513; John Ross Anderson, 126,155; Apple Canada Inc., 298,278; Aquafarms Canada Ltd., 109,574; Aquanorth Farms Inc., 202,170; Aquarius Flight Inc., 234,746; Arbex Forest Development Company, 173,951; Arbor International Inc., 1,426,965; Arcop Architects Inc., 126,021; Armor Construction, 50,180; P. H. Armstrong Motors Ltd., 271,936; Armstrong Trailers Ltd., 60,754; Armstrong Van and Storage Ltd., 58,599; Armtec Inc., 242,689; Arnone Van and Storage, 155,534; Art's Repair Centre, 58,692; Astrographics Printing, 54,293; Atco Structures, 57,296; Atikaki Motors Ltd., 56,649; Atikokan Aero Service Ltd., 44,894; Atkinson and Huizer Biosurveys, 60,559; Atkinson's Service Garage (Dorion), 110,626; Aviall, 187,270; Avis Rent-A-Car, 241,793; Awood Air Ltd., 222,403;

- B and J Equipment Rentals Limited, 330,427; BGM Colour Laboratories Limited, 77,484; Bach-McDougall Engineers, 663,222; Dennis Bacic, 42,975; Ball Forestry Service, 55,422; Harvey Barker, 42,605; Barker Wilson Butterworth, 110,134; J D Barnes Limited, 2,835,888; Bay-Walsh Ltd., 71,839; Bearskin Lake Air Service Ltd., 771,223; Beaver Lumber Company Limited, 306,655; Belisle Automobiles 69 Ltd., 122,337; Bell Canada, 4,192,157; Robert and Raymond Bell, 70,500; Belleville Tree Service, 123,115; Benchmark Construction, 61,225; Gerald Best Excavating Ltd., 84,006; Biloski Contractors Ltd., 49,699; Binkley Lawn and Garden Care Inc., 366,251; Bisco, 88,501; Bjorkemar Construction and Consulting, 82,832; Black Bay Contracting and Enterprises, 52,530; Black Forest Tree Planting, 111,272; Blazecka's Greenhouses Inc., 491,509; Peter Bodick, 67,196; Boise Cascade Canada Ltd., 6,998,938; Gerald Boivin, 408,234; Amy Jean Bolduc, 123,918; Vic Bolduc, 68,180; Bombardier inc., 317,952; Boreal Reforestation, 44,364; Bouchard Home Centre, 67,746; Brinkman and Associates Reforestation, 53,150; Broland Enterprises Inc., 394,628; Brooks Marketing Resources Inc., 366,362; Buchanan Forest Products Ltd., 502,613; Business World, 86,951; Byrnes Surveys, 47,268;
- CAE Fiberglass Limited, 127,276; Calcomp Canada Inc., 46,855; Cambrian Ford Sales (1975) Limited, 91,630; Campbell Scientific Canada Corp., 60,934; Camroy Construction Limited, 73,255; Can-Arc Helicopters Ltd., 324,128; Canada Culvert and Metal Products Ltd., 92,338; Canada Post Corporation, 722,384; Canadair Ltd., 893,197; Canebsco Subscription Services Ltd., 48,294; H and K Carlson Constructors Inc., 97,203; Carman Construction Inc., 3,401,872; Carrel and Partners, 116,006; Cashway Building Centres, 173,770; Castle and Cooke Techniculture Inc., 144,383; Canadian Airlines International, 61,718; The Canadian Coleman Company Ltd., 44,544; Canadian Corps of Commissionaires, 71,391; Canadian Forestry Equipment Limited, 127,526; Canadian General Electric Company, 126,492; Canadian Helicopters, 1,802,499; Canadian Interagency Forest Fire Centre, 45,482; Canadian Mat Rentals and Janitorial Ontario Ltd., 89,282; Canadian Media Solutions, 93,987; Canadian National Railways, 285,911; Canadian Oxygen Limited, 45,468; Canadian Pacific Forest Products, 12,314,560; Canadian Territorial Helicopters, 116,619; Canadian Tire Associate Store, 341,662; Canadian Wildlife Federation, 78,244; Cedar Snag Silviculture Inc., 60,663; Cedarhurst Quarries and Crushing Ltd., 83,556; Sault Ste. Marie Chamber of Commerce, 69,384; Brenda Chambers, 67,550; Chemagro Limited, 45,406; Cheminis Lumber Ltd., 50,000; Chemier Motors Limited, 104,923; The Chronicle-Journal and the Times-News, 42,805; Ciba-Geigy Canada Ltd., 50,973; City Express, 54,375; City Motors, 147,795; Clarm-Aire Ltd., 153,769; Clascom Computers, 55,410; Clemmer Industries (1964) Limited, 70,659; Coast Range Contracting Ltd., 730,373; Cochrane P.U.C., 135,029; Cochrane-Dunlop Limited, 47,603; Cole Business Furniture, 51,466; Collegiate Planting Services, 67,559; Collins Home Hardware, 87,386; Colour Prints, 109,230; Com-Jet International, 122,000; Compu-Design Group Inc., 124,873; Compugen Systems Ltd., 464,432; Compuserve, 63,175; Computer Aid Accessories, 91,545; Computer Force, 57,405; Computerland, 899,965; Connaught Laboratories Limited, 919,160; Conservation Authorities: Central Lake Ontario, 48,782; Essex Region, 75,963; Grand River, 177,083; Lake Simcoe, 120,155; Lakehead Region, 52,831; Long Point Region, 60,158; Lower Trent Region, 218,859; Metro Toronto and Region, 133,255; Mississippi Valley, 86,680; Niagara Peninsula, 59,101; North Bay Mattawa, 117,693; Rideau Valley, 210,315; Saugeen Valley, 152,474; Sault Ste. Marie Region, 49,641; St. Clair Region, 54,879; The Conservation Council of Ontario, 43,325; Maurice Conway and Sons, 41,552; Cook Lake Nurseries Ltd., 151,444; Wayne Cook, 55,300; Cooper Mill Ltd., 78,770; Copytrox Limited, 50,654; Cox Excavating, 90,461; Creekside Nursery Limited, 334,852; Cresap, 80,000; Critall Construction Ltd., 52,929; Crownpaper, 69,811; Crowntek Business Centres Inc., 92,357; Cumming Cockburn Limited, 71,230;
- D and R Equipment Rentals and Sales Ltd., 86,939; D M R Group Inc., 55,724; D W Management (Fitzroy) Ltd., 55,128; La Caisse Populaire de Kapuskasing, 42,698; C D'Amours Contracting Ltd., 357,833; Dale and Company Ltd., 525,213; Daneff's Food Market, 69,010; Sam Danford and Sons Ltd., 47,040; Dap Electronique Canada Limitée, 115,306; Datafile Wright Line, 76,388; Datamex Ltd., 63,525; Davis and Henderson Ltd., 85,837; Davis Pump Service, 41,443; Deeb-Wallans Corporation, 94,528; Leon Degagne

#### MINISTRY OF NATURAL RESOURCES — Continued

Ltd., 74,632; Delcan, 89,402; Dell Computer Corporation, 97,119; Delta Helicopters Ltd., 884,003; Dendron Resource Surveys Ltd., 135,128; Dennis Consultants Ltd., 401,100; Derose Grocery, 41,459; Ray Derouard, 56,873; Detailed Farm Building Ltd., 76,942; Macdonald Dettwiler Technologies, 85,860; Devlin Timber Company Limited, 454,747; Dial-A-Mix, 47,483; Digital Equipment of Canada Ltd., 1,419,006; Dilog Computer Products Group, 52,787; Dipix Technologies Inc., 181,105; Dominion Chain, 69,780; Dominion Motors (Thunder Bay-1984), 252,603; Domtar Forest Products, 4,290,603; Domtar Packaging Corrugated Containers Division, 214,602; Donnelly and Murphy, 150,000; H. Dool's Trucking, 48,529; Drader Manufacturing Industries Ltd., 75,487; Drain Brothers Excavating Ltd., 41,248; Drake Office Overload, 82,359; Dubreuil Forest Products Limited, 1,803,125; Dufferin Aggregates, 109,023; G. C. Duke Equipment Limited, 54,833; Dennis M. Dumphy, 70,754; Dunwoody and Company, 52,949; Dutch Mill Greenhouses, 44,840;

- Ear Falls Contracting Ltd., 101,749; Ecological Services for Planning, 144,292; Ecologistics Limited, 79,589; E. B. Eddy Forest Products Limited, 4,637,346; Eddy Match Company Ltd., 54,303; Edwards Ford Sales (Kingston) Ltd., 61,880; 837876 Ontario Limited, 151,916; 881895 Ontario Limited, 84,449; Electro Sonic Inc., 48,777; Electrogen Corporation, 94,500; Emco Supply, 63,408; Emo Sales and Service, 226,579; Energreen Enterprises Inc., 1,085,375; Receiver General for Canada, 1,308,629; Enforser, 50,990; Entre Computer Centre, 354,545; Environmental Systems Research, 171,230; Esri Canada Ltd., 105,886; Esso Petroleum Canada, 2,880,968; Estlin Air Services Ltd., 59,982;
- Farmer, C. A., Cartage Ltd., 47,672; Farr and Associates Reporting Inc., 100,244; Federation of Ontario Naturalists, 176,654; Feric, 155,700; Field Aviation Parts Sales Ltd., 332,888; Finlay Resource Management, 128,780; Firestone, 69,447; First City Trust Equipment Financing, 63,434; Fisher Scientific Ltd., 54,193; Fisons Western Corporation, 98,424; J. F. Fitzpatrick Industries Inc., 47,751; Five 31689 Ontario Inc., 388,614; Sir Sandford Fleming College, 92,816; Flightsafety Canada Ltd., 140,735; Blair L. Flowers Construction Company, 101,837; Forbes Timber Ltd., 85,542; Forest Management Surveys, 73,061; Dept. of Forest Resources and Land, 165,000; Forest Service USDA, 410,720; Forest Technology Systems Ltd., 47,400; Forintek Canada Corporation, 53,825; Formac, 85,845; Fort Ignition Ltd., 107,280; Fort William Indian Band, 56,286; Four Seasons Aviation Ltd., 74,687; Francon, 89,093; The Friends of Algonquin Park, 64,514; Frontier Reforestation Inc., 95,877; Future Tron, 41,211;
- G and A Logging Ltd., 1,878,408; GB Food Supply, 62,019; Harry Gamble Shipyard, 166,663; Gartner Lee Ltd., 56,808; Gear Up for Outdoors Ltd., 40,532; Geneq Inc., 191,690; General Airspray Limited, 100,319; General Chemical Canada Ltd., 233,297; Gentian Electronics Ltd., 58,036; Gestetner Inc., 56,256; Gibson Orchards, 72,624; Gilmar Supply, 47,904; Glanford Aviation Ltd., 133,774; Global Upholstery Company Limited, 130,403; Tom Godin, 51,837; Goodyear Go Centre, 84,010; Gordon Trailer Sales and Rentals, 91,917; Goss Gilroy and Associates Ltd., 69,050; Goulard Lumber and Builders Supplies, 237,364; Gould's Nursery, 53,590; Grand and Toy Ltd., 201,751; Grant Forest Products, 70,648; Grant Lumber Building Centres Ltd., 78,450; Grant Lumber Company Ltd., 66,000; The Great Lakes Institute, 107,130; Great Slave Helicopters Ltd., 190,061; Great West Timber Limited, 1,598,510; Green Valley Septic Service, 56,240; Greentek Contracting, 234,284; Greenwood Maintenance, 99,703; Greenwood Paving, 45,508; Gregory Geoscience Ltd., 68,850; Growers Greenhouse Supplies, 42,532; Grundy's Nurseries Limited, 322,201; Guay's Enterprise Ltd., 114,250; Guays' Garage Limited, 48,804; Guillevin International Inc., 68,696;
- Hakmet Ltd., 178,710; Hamilton Computer Sales and Rentals, 1,059,945; Hamilton/Avnet International, 96,485; Hampel-Gibson Forest Products Ltd., 110,000; Harvex Agromart Inc., 66,288; Haveman Brothers Forestry Services Inc., 301,947; Brian Hayton Electric Ltd., 46,965; Healy Motor Sales (1985) Ltd., 53,729; Hearst Forest Management Inc., 5,725,801; Helitac Ltd., 118,270; Hembruff and Dambrowitz Ltd., 115,481; Robert Henderson, 116,787; Henry's, 55,945; Henvey Inlet First Nation, 42,172; Heroux Inc., 88,415; Hewlett-Packard (Canada) Ltd., 59,944; Hicks and Lawrence Ltd., 783,951; High-Line Aviation Ltd., 65,310; Highland Ford Sales Limited, 44,170; Highland Helicopters Ltd., 253,639; George O. Hill Supply Ltd., 66,637; Hill's Greenhouses Limited, 265,351; William Hoch, 42,151; Hodwitz Enterprises Ltd., 246,811; Hogan Office Equipment Limited, 51,388; Holiday Inn Cambridge, 63,439; Hollandia Nursery Sod, 41,912; Horizon Helicopters Inc., 86,993; Hotchkiss Forestry Enterprises, 257,825; Hotrum Motor Cars Ltd., 96,935; Hough Stansbury and Woodland Ltd., 63,286; Houser Henry Loudon and Syron, 966,124; Huckabone's Garage, 51,078; Wm. Huckell and Son Contracting Ltd., 46,808; K and E Hughes-Owens Inc., 45,924; Huisson Aviation Limited, 844,214; The Huntsville Planing Mills, 58,482; Huron Construction Company Ltd., 51,813; Husky Oil Marketing Company, 45,713; Thomas Huston, 72,551; Hutchinson Smiley Limited, 67,540; Earl Hyatt, 72,906; Hysperus Systems, 64,972;

IBI Group, 49,905; ICG Liquid Gas Ltd., 117,312; ICG Propane, 109,215; ICG Utilities (Ontario) Ltd.,

#### MINISTRY OF NATURAL RESOURCES - Continued

66,005; I G A Food Stores, 244,063; IBM Canada Ltd., 86,095; The Ideal Printing Company Ltd., 74,827; Imperial Press Ltd., 53,422; Incon Construction Ltd., 152,469; Infomaster Corporation, 90,499; Inmac Inc., 67,507; Interactive Technology Inc., 134,146; Intercity Ford Sales Limited, 182,195; Intercity Industrial Supply (1980), 41,068; Inter-City Papers Limited, 152,646; Inwood Forest Products Limited, 100,013; William Irving, 67,800; Isabelle Brothers Ltd., 52,460; Islington Band #29, 44,564;

- J and J General Store Ltd., 96,618; James Bay Travel Ltd., 92,872; Jellien Nurseries Armstrong Ltd., 197,902; Jones Direct Mail Services Ltd., 72,524; Journal Printing, 57,537; T. W. Judson and Son Ltd., 100,611;
- KBM Forestry Consultants Inc., 1,438,057; Kanter Yachts, 191,870; Kashechewan, 52,217; Kelgor Forest Products Ltd., 48,970; Kelly Services Ltd., 43,741; V. Kelner Airways Ltd., 181,134; Kenwood Electronics, 152,302; Kiashke River Native Development, 101,007; Kieswetter Sales and Leasing Ltd., 60,252; Kimberly-Clark of Canada Limited, 4,278,992; Klimack Construction Limited, 41,964; Knight Security and Investigation, 59,312; Knowles Building Centre, 76,607; Kodak Canada Inc., 194,037; Kresin Engineering and Planning, 196,377; Kuizenga and Sons Ltd., 107,168; Kusnick Electric Limited, 107,049;
- L and E Contracting (Dryden) Ltd., 96,500; L G S Data Processing Consultants, 165,327; L S Silviculture, 555,224; G. Labelle, 44,645; M. J. Labelle Company Ltd., 313,834; K. T. Lacarte Construction, 59,563; Lafarge Canada Inc., 41,329; Lafleur Gardens Limited, 908,667; Laghina Enterprises, 44,216; Lahaie Lumber Limited, 95,635; Laidlaw Waste Systems Ltd., 95,180; Lake Erie Fish Packers and Processors, 65,594; Lakehead Motors Limited, 54,337; Lamon Motors Ltd., 47,432; A. Lamothe Inc., 365,513; Philip A. Lapp Limited, 52,565; Lava Mountain Ltd., 578,169; Lawrence's Springwater Farms Inc., 165,040; Leavens Aviation Inc., 40,660; Lehto Printers Limited, 40,194; J and P Leveque Brothers Haulage Limited, 333,799; Levesque Lumber (Hearst) Ltd., 348,091; Lightning Location and Protection, 56,328; Lindsley Enterprises Inc., 267,281; Ultramar Canada Inc., 138,810; Liskeard Lumber Ltd., 258,862; Logicsys Technologies Inc., 67,908; Loki Reforestation Ltd., 457,772; Long Point Bird Observatory, 91,501; Longwood Forestry Services, 131,858; Lotek Engineering Inc., 120,565; Lynch Contracting Service, 74,776;
- MBB Helicopter Canada Ltd., 58,902; MSA Canada Inc., 67,691; Maclaren Engineers Inc., 89,697; Macpherson Chevrolet Oldsmobile, 70,283; Makwa Forestry Service, 58,990; Malette Lumber, 3,711,224; Manitoulin Transportation, 48,508; Manufacturer Finance Programs Ltd., 871,022; Maple Ridge Aggregates Limited, 66,993; Mario's Refrigeration and Electrical, 41,525; Marion General Trucking, 159,132; Marlin Travel, 131,194; Marsh and McLennan Group Associates, 54,346; Marshall Macklin Monaghan Limited, 2,098,509; J. E. Martel and Sons Lumber Limited, 628,572; Martin Feed Mills Limited, 274,660; Maxon Computer Systems Inc., 65,200; McCleave Truck Sales Ltd., 41,022; McColl-Frontenac Inc., 760,709; D. McCool Transport Ltd., 57,050; McElhanney Geosurveys Ltd., 151,589; H. J. McFarland Construction Company, 184,742; McKenzie Forest Products Inc., 1,706,402; William McKinstry Limited, 58,500; McLaughlin Brothers, 108,767; McLean Associates Ltd., 64,888; McRae Lumber Company Ltd., 55,863; Meadowside Lumber Ltd., 195,302; Media Buying Services Limited, 80,587; Mercantile United Leasing Limited, 56,480; Mert's Enterprise, 663,380; Meti Telecommunication, 44,265; M. Michaud and Sons Company Ltd., 225,195; Michipicoten Voyageur Trail, 50,644; Micro Data Base Systems Inc., 107,859; Micro Mart Computers Ltd., 51,093; Microage Computer Stores, 78,182; Mid-Canada Radio, 51,669; Midway Lumber Mills Ltd., 126,377; Midwest Helicopters Ltd., 845,596; Miller Paving Ltd., 122,919; D. Mills Contracting Ltd., 79,124; Millson Forestry Services, 89,404; Ministries: Attorney General, 1,227,480; Colleges and Universities, 1,889,403; Correctional Services, 363,925; Environment, 118,934; Government Services, 7,277,805; Management Board of Cabinet, 364,719; Transportation, 175,789; Modus Systems Inc., 42,930; Moose Band, 77,100; Moose Creek Company, 242,760; Monsanto Canada Inc., 2,405,159; Motion Lincoln Mercury Sales Ltd., 68,703; Motorola Limited, 609,263; McGuire McFarlane and Thomas In Trust, 50,000; Mel Murdoch Ltd., 98,930; Murray Brothers Lumber Company Limited, 197,878; Muskoka Containerized Services Ltd., 79,918; Mutual Life Assurance Company, 68,876; Mynic Inc., 49,243;
- Nahanni Helicopters Ltd., 948,556; Nairn Centre Construction Company, 60,781; Nakina Outpost Camps and Airservice, 74,730; National Bank Leasing, 145,164; Nature Conservancy of Canada, 55,177; Navair Limited, 81,982; Nedco, 139,098; Nelson Aggregate Company, 578,147; Nelson Brothers Construction Company Limited, 49,521; The Nelson Paint Company, 65,596; New Forest Contractors Inc., 1,925,251; New North Greenhouses Inc., 662,362; Newcal Aviation Inc., 59,056; R. Nicholls Distributors Inc., 40,400; Nickelsen Grading, 59,308; Nipissing Helicopters (1984) Inc., 522,518; Nipissing Resource Consultants Ltd., 169,713; Norco Industries Ltd., 160,155; Norex Leasing Inc., 82,493; Normick Perron Inc., 155,645; North Bay Forest Renewal Center Inc., 410,096; North East Air Services, 215,800; North Shore Air, 1,001,208; North York Sand and Gravel Limited, 54,855; Northern Airborne Technology Ltd., 107,550; Northern Clonal Forestry Centre, 682,142; Northern Greenhouse Farms Ltd., 921,699; Northern Mountain Helicopters Inc., 119,722; Northern Pinewoods Limited, 46,512; Northern Telephone Limited, 843,632;

#### MINISTRY OF NATURAL RESOURCES - Continued

Northland Air Manitoba, 98,601; Northway Map Technology Limited, 681,931; The Northwest Company Inc., 72,901; Nottawasaga Inn, 41,285; Scott Nuttal, 48,872;

- Oakville Hydro-Electric Commission, 69,832; Office Equipment Company of Canada, 133,443; Glen D. Ogilvie Ltd., 67,670; Ogilvie Ogilvie and Company, 87,836; Ogivar Inc., 54,011; Ojibways of Onegaming, 73,402; Olivetti Canada Limited, 58,097; Oneida Nation of the Thames Council, 64,874; Ontario Forestry Council, 45,000; Ontario Forestry Association, 54,182; Ontario Helicopter Services Limited, 158,528; Ontario Hydro, 1,498,360; Ontario Northland, 267,534; Ontario Tree Improvement Council, 159,535; Oracle Corporation Canada Inc., 207,723; Simon Ouellette Contracting Company Ltd., 53,174; Outboard Marine Corporation of Canada Ltd., 201,344; Outland Reforestation Inc., 317,334;
- PDM National Helicopters Inc., 139,581; Wilfred Paiement Lumber, 266,569; Fred Palson Contracting Ltd., 68,147; Paper Tree Planters, 185,400; Paramount Air Ltd., 402,459; Paramount Construction, 99,790; Paris Playground Equipment Inc., 73,425; Park Bay View Inc., 78,907; Parkwood Central Ltd. #95523, 47,607; Fern Payeur Construction, 69,429; Pender Holdings Ltd., 745,396; Pendulum Contracting, 185,433; A. W. Peters Contracting and Hardware, 40,700; Petro-Canada Enterprises Inc., 1,332,194; Harold Phillips Trucking, 112,330; Phoenix Enterprises, 141,392; Ken Pierman Contracting Inc., 77,604; Pineland Timber Company Limited, 2,825,101; Pinkerton Construction, 43,619; Pinkerton's of Canada Ltd., 51,503; W. Pitfield Distributors, 125,420; Pitney Bowes, 324,778; Plant Products Company Ltd., 116,315; J. P. Poisson, 176,560; Polar Power Line Ltd., 52,650; Pole Air Aviation Inc., 92,311; C. L. Polk Forestry Consulting, 49,842; Alton Pollard Ltd., 267,827; The Pollution Probe Foundation, 67,138; Polytarp Products, 72,241; Port-A-Room Manufacturing Ltd., 175,377; Portelance and Associates Inc., 41,966; Cam Portt and Associates, 41,920; Postage By Phone, 48,200; Gaston H. Poulin Contractor Ltd., 398,352; Powell Contracting Ltd., 77,058; Power Network Systems Inc., 130,500; Pratt and Whitney Canada Inc., 257,800; Del Priest Haulage, 40,717; Printing Unlimited (Barrie), 55,790; Prior and Prior Associates Ltd., 203,465; Franklin Prouse Motors Ltd., 87,439; Purolator Courier Ltd., 249,569;
- Quadson's Construction Ltd., 40,492; Quebec and Ontario Paper Company Ltd., 5,718,713; Querel Enterprises Ltd., 57,849;
- RSM Services, 86,143; Radio Shack, 44,409; Radio Systems Inc., 121,694; Ramada Inn, 253,580; Ratcliff Airways Ltd., 62,671; Reed Stenhouse Limited, 706,505; Refco, 174,063; Reff Incorporated, 236,871; Research and Productivity Council, 43,480; Rideau Travel, 88,818; M. K. Rittenhouse and Sons Ltd., 62,430; Robert D. Robinson Logging Ltd., 226,860; Rolling Lake Holdings Limited, 131,780; Isabella Rombach, 147,277; P. B. Rombough Ltd., 1,746,095; Roots Reforestation (Ontario) Ltd., 400,888; Ropak Can-Am Ltd., 114,401; Rose Drilling Enterprises Inc., 85,481; R. B. Rostek Construction Ltd., 45,212; Gilles Rousseau Lumber Limited, 100,700; Royal Ontario Museum, 61,823; Royel Paving Limited, 75,241; Rugby Lake Cedar Works, 186,159; Ryder Construction Inc., 72,342;
- Sabourin Air, 243,201; Safety Supply Canada, 72,113; Morris Sanftenberg Construction, 198,330; Marcel Sarrazin, 44,000; Saskatchewan Parks, 222,717; Saugeen Indian Reserve, 44,637; The Sault College of Applied Arts, 465,101; Sauze Forestry Services Ltd., 928,641; F. H. Schaedlich Consulting Limited, 41,935; Scott Haulage Ltd., 136,018; Scott Paper Limited, 43,063; Sea Mark Industries (1984) Inc., 50,051; Seed Cone Collection, 1,243,282; E and E Seegmiller Ltd., 124,577; Seeley and Arnill Aggregates Ltd., 93,421; Senator Motor Hotels, 45,397; Sensyst Inc., 70,697; Settlement Surveys Ltd., 69,645; T and K Sharp Construction, 105,601; Shaw Lumber, 96,563; Shel/Don Reproduction Centre Ltd., 94,853; Shell Canada Products Ltd., 3,817,590; Sherwood Forestry, 100,127; Sidac Group Inc., 105,351; Sidus Systems Canada Inc., 463,181; Silva Forest Enterprises, 80,650; Silver Mountain Equipment Inc., 71,820; Silvico Forestry Services, 80,281; William Sinclair and Associates, 66,642; Sir Sanford Fleming College, 141,325; Six Nations Council, 58,452; 680089 Ont. Inc., 65,712; Skycraft Air Transport Inc., 119,944; Skytech Aviation Ltd., 329,522; Slate Falls Airways Limited, 61,810; J. Slyford and Son Trucking, 45,604; Snider Forest Operations, 65,344; Somerville National Leasing and Rentals Ltd., 701,398; Soo Van and Storage, 82,868; Robert Soper Ltd., 66,448; Spectra Aviation Ltd., 43,253; Speedy Auto Glass Limited, 53,797; Spencer-Lemaire Industries Ltd., 191,714; Spruce Falls Power and Paper Company Ltd., 7,338,679; St. John Ambulance-Ontario Council, 61,638; St. Marys Cement Corporation, 40,313; St. Marys Paper Inc., 442,805; Standard Ag Helicopter Inc., 42,336; Standard Aggregates Inc., 56,780; Standard Auto Glass Canada Limited, 66,138; Stratton Equipment Sales and Service, 1,304,945; Sturgeon Falls Brush Spraying and Cutting Ltd., 313,724; Sudbury Aviation Ltd., 51,727; Sunex Aero Engines Ltd., 222,481; Sunoco Inc., 121,350; Superior Forest Management Ltd., 2,791,515; Superior Net and Twine Company, 42,730; Superior Petroleum Maintenance Ltd., 63,169; Superior Propane, 244,077; Superior Safety, 57,671; Superior-Crawford Sand and Gravel, 76,670; Supermarine Aircraft Inc., 168,245; Sure-Way Aerial Applications Ltd., 54,866; H. Sutcliffe Limited, 58,868; Swish Maintenance Limited, 65,379; Swiss Print and Graphics

#### MINISTRY OF NATURAL RESOURCES -- Continued

Limited, 98,064; Synergistics Consulting Limited, 46,943;

TCG Materials Limited, 157,372; T F S Forestry Ltd., 69,266; TV Ontario, 150,206; ...... 100,000 Management, 456,678; Merline Taillon, 471,144; Tamarac Nurseries Ltd., 208,965; T Centre, 105,643; Tapisrido, 46,236; Chas. Taylor and Sons Haulage, 56,245; Tektronix Cana—Telecommunications Terminal, 42,605; Telephone Sundry, 140,037; Temagami Transport Temagami Wilderness Society, 40,487; Tembec Forest Products Ltd., 124,802; Terra Surve 1,881,981; Testpoint Technical Services Inc., 59,282; B.J. Tetlock Constructors Ltd., 278, Computer Technology Inc., 111,278; B. Thomas Bulldozing Inc., 68,802; Jim Thompson Landsca. Spraying, 43,369; Miller Thomson, 60,651; Thorn Press Limited, 75,102; 3M Canada Incorporated, Timberland Motels, 40,395; Timmins Automotive Ltd., 55,990; Timmins Forest Products, 133,496; Tos. of Canada Limited, 60,687; Jon Tost, 75,899; Trabur Painting Ltd., 65,471; Track-Corp Equipment Ltd. 119,757; The Transition Group Inc., 66,355; Trappers Restaurant, 203,011; Trees For Tomorrow Inc., 152,720; A. Tremblay Contracting Ltd., 41,424; Trimension Systems Inc., 42,037; Trojan Business Systems Inc., 423,931; Trout Lake Tourist Operators Association, 40,434; Trow Ontario Ltd., 72,562; Trudeau Motors Limited, 124,545; Tulloch Trucking Limited, 76,975; Twin Offset Limited, 71,828; Tydac Technologies Inc., 40,200;

Uma Engineering Ltd., 78,785; Uniroyal Centres - Brantford, 105,565; United Aggregates, 283,635; United Co-Operatives of Ontario, 229,268; United Van Lines (Canada) Ltd., 49,446; Unitized Manufacturing Ltd., 72,700; Universities of:Guelph, 460,340; Lakehead, 165,846; Laurentian, 72,576; Ottawa, 78,387; Queen's, 273,212; Toronto, 804,272; Windsor, 72,707; Upper Canada Forestry Consulting, 203,532; Uscan Aviation Sales Ltd., 286,601;

Richard Valliere, 43,451; Van-Till Landscaping Ltd., 84,592; Vance Motors Ltd., 63,162; Vancouver Helicopters Inc., 68,787; Vancouver Island Helicopters Ltd., 429,062; Vanden Bussche Irrigation and Equipment Limited, 85,108; Vaughan P.U.C., 123,603; Versatile Computer Products, 64,044; Via Computer, 49,423; Vicdom Sand and Gravel (Ontario) Ltd., 48,110; Victory Cap and Sportswear Ltd., 70,458; Viking Air Limited, 129,859; Viking Helicopters Limited, 92,587; Claude Villeneuve Company Ltd., 653,514; Vineland Quarries and Crushed Stone, 42,714; Voyageur Airmotive Ltd., 72,889;

Norman Wade Company Limited, 79,949; Wajax Industries Limited, 680,478; Walpole Island First Nation, 117,306; Walsh Nursery Ltd., 73,461; Wanson Lumber Company (1957), 55,189; P. J. Ward Associates Ltd., 45,265; John Warren Contracting, 64,395; Water and Earth Science Associates, 43,582; Wawa Municipal Airport, 42,222; Wawang Forest Products Ltd., 58,700; Webb's Greenhouse, 182,433; Wellair Concepts Inc., 487,889; West End Motors (Fort Frances) Inc., 232,213; Westburne, 172,954; Leslie Westerman, 203,414; Western Engineering Service Limited, 41,701; Western Propeller (Atlantic) Ltd., 41,835; White Jenkins Duncan and Ostner, 50,562; Wielgoz Enterprises Ltd., 43,558; Wild Leitz Canada Ltd., 116,852; Wilderness Reforestation, 627,196; Wills Transfer Limited, 207,869; Alex Wilson Coldstream Ltd., 56,743; Wilson Chevrolet Oldsmobile Ltd., 124,341; Wilson's Stationery Office, 94,165; George Wimpey Canada Ltd., 47,239; Winkler Filion and Wakely, 108,205; Wood-Land Tractor Inc., 71,959; Wood-Wind Aero Ltd., 49,118; Woodlot Forestry Service, 40,257; Work Wear Corporation, 145,196; World Wide Aircraft Ferrying Ltd., 90,365; Ed Wunsch Forest Products Ltd., 162,552; Wye Marsh Wildlife Centre, 60,709;

Xerox Canada Inc., 889,255;

Y.M.C.A. Geneva Park Conference Centre, 85,737; Yarzab Brothers Limited, 268,498; Yaskolski Construction Ltd., 67,020; Yellowhead Helicopters Ltd., 309,126;

Zentronics, 596,903; Zimmer Air Services Inc., 134,448;

Municipal Payments (\$1,749,480):

Cities (\$432,673):

London, 169,022; Toronto, 101,525; Thunder Bay, 162,126.

Towns (\$745,394):

Aurora, 139,000; Dresden, 46,374; Dryden, 42,789; Exeter, 59,185; Fort Frances, 100,000; Oakville, 158,162; Walden, 199,884.

Villages (\$157,460):

Oil Springs, 44,860; Sundridge, 48,660; Wyoming, 63,940.

#### MINISTRY OF NATURAL RESOURCES - Continued

Northland (\$413,953): Inc., 72, okan, 65,141; Carnarvon, 76,149; London, 68,580; Temagami, 204,083.

Oakville Hider \$40,000 - 53,787,438.

Ltd.,

Olive 45.0 Sveries from Other Ministries (\$63,898,807):

culture and Food, 107,827; Citizenship, 41,600; Environment, 81,736; Government Services, 475,937; Health, 239,186; Industry, Trade and Technology, 60,407; Management Board of Cabinet, 184,585; Municipal Affairs, 165,725; Northern Development and Mines, 15,344,312; Skills Development, 9.002.398; Solicitor General, 1,290,446; Tourism and Recreation, 47,465; Transportation, 259.875; Treasury and Economics, 36,419,592; Accounts under \$40,000 — 177,716.

cants, Subsidies, etc. (\$57,125,249):

Municipalities (\$1,050,182):

Counties: Hastings, 102,870; Northumberland, 127,366; Peterborough, 112,825; Accounts under \$100,000 **—** 707.121.

Conservation Authorities (\$47,227,215):

Ausable-Bayfield, 992.114; Cataragui Region, 674.884; Catfish Creek, 426.047; Central Lake Ontario, 662,264; Credit Valley, 2,183,301; Crowe Valley, 258,364; Essex Region, 1,450,832; Ganaraska Region, 333,051; Grand River, 5,024,708; Grey Sauble, 676,109; Halton Region, 2,213,268; Hamilton Region, 1,089,489; Kawartha Region, 312,984; Kettle Creek, 302,407; Lake Simcoe Region, 781,382; Lakehead Region, 631,951; Long Point Region, 654,377; Lower Thames Valley, 3,841,629; Lower Trent Region, 542,262; Maitland Valley, 675,829; Mattagami Region, 570,992; Metro Toronto and Region, 7,108,240; Mississippi Valley, 1,083,548; Moira River, 1,329,738; Napanee Region, 250,905; Niagara Peninsula, 971,289; Nickel District, 523,322; North Bay Mattawa, 1,370,471; Nottawasaga Valley, 1,024,575; Otonabee Region, 545,293; Prince Edward Region, 362,310; Raisin Region, 545,646; Rideau Valley, 1,423,842; Saugeen Valley, 1,414,424; Sault Ste. Marie Region, 354,077; South Nation River, 2,214,064; St. Clair Region, 888,199; Upper Thames River, 1,519,028.

Other (\$8,847,852):

Gypsy Moth Management Committee, 147,118.

Managed Forest Tax Reduction Program, 4,090,256.

Nature Conservancy of Canada, 130,235.

Ontario Renewable Resources Research Program (\$755,271):

Universities of: Guelph, 161,765; Lakehead, 106,244; Toronto, 191,200; Waterloo, 124,245; Accounts under \$100,000 — 171,817.

Conservation Authorities Land Tax Rebates, 3,395,392.

Accounts under \$100,000 — 329,580.

294,806,709

## Statutory (\$141,557)

## Ministers' Salary (\$31,749)

Hon. L. McLeod	August 2, 1989 to March 31, 1990	21,050
Hon. V. Kerrio	April 1, 1989 to August 1, 1989	10,699


## Parliamentary Assistant's Salary (\$9,808)

J. Riddell	September 25, 1989 to March 31, 1990	5,052
B. Ballinger	April 1, 1989 to September 24, 1989	4,756

## MINISTRY OF NATURAL RESOURCES - Concluded

## Algonquin Forestry Authority (\$100,000)

Summary of Expenditure		
/oted		
Salaries and Wages	242,496,863	
Employee Benefits	36,515,210	
Travelling Expenses	13,101,593	
Other Payments	294,806,709	



# MINISTRY OF NORTHERN DEVELOPMENT AND MINES

Hon. R. Fontaine, Minister — Northern Development Hon. H. O'Neil, Minister — Mines Hon. S. Conway, Minister — Mines

### **Details of Expenditure**

#### Voted

#### Salaries and Wages (\$27,671,613)

Temporary Help Services (\$481,015):
Management Board of Cabinet, 348,150; DGS Personnel, 46,775; Accounts under \$40,000 — 86,090.

Less: Recoveries from Other Ministries (\$2,305,383): Treasury and Economics, 2,305,383.

## Employee Benefits (\$3,896,064)

Payments for: Canada Pension Plan, 414,727; Group Life Insurance, 45,758; Long Term Income Protection, 201,890; Ontario Health Insurance Plan, 207,746; Employer Health Tax, 87,278; Supplementary Health and Hospital Plan, 178,039; Dental Plan, 127,195; Public Service Pension Fund, 1,367,897; Unfunded Liability — Public Service Superannuation Fund, 151,115; Unemployment Insurance, 586,667.

Other Benefits: Maternity Leave Allowances, 79,284; Attendance Gratuities, 73,138; Voluntary Exit Options, 174,023; Death Benefits, 2,496; Severance Pay, 276,738.

Workers' Compensation Board, 5,548.

Less: Recoveries from Other Ministries (\$83,475): Treasury and Economics, 83,475.

#### Travelling Expenses (\$2,551,773)

Hon. R. Fontaine, 48,510; Hon. H. O'Neil, 10,325; Hon. S. Conway, 1,956; T. Kozyra, 2,719; L. South, 545; M. A. Brown, 4,758; F. MicLash, 2,860; B. Smith, 19,674; H. J. Aiken, 25,171; A. Anderson, 7,795; G. Ansell, 11,788; K. Armstrong, 8,576; D. Ashbee, 8,731; M. Barker, 30,555; J. Barty, 7,876; R. C. Beard, 21,032; E. Belfry, 18,771; L. Binette, 14,269; A. Bloomfield, 7,952; M. Bourassa, 8,756; D. Cameron, 12,305; R. Campbell, 15,650; C. E. Carter, 16,454; D. Clute, 21,291; M. S. Couse, 17,306; W. R. Cowan, 10,113; M. Cuda, 11,434; A. Currie, 12,130; D. Desjardins, 21,431; A. Dimatteo, 10,750; J. P. Donald, 11,693; B. Dressler, 11,497; B. Dussiaume, 17,020; D. A. Edmondson, 9,324; K. Farrell, 13,721; B. Feilders, 16,489; B. Fenoulhet, 9,797; G. E. Fildes, 12,377; J. A. Fortescue, 16,865; J.B. Gammon, 32,429; M. Gravelle, 12,620; R. Grossutti, 9,645; M. O. Hall, 16,038; J. Hambleton, 8,196; E. Harding, 8,257; D. Head, 7,571; K. Heikkinen, 16,514; N. Humphrey, 9,346; M. J. Irvine, 8,389; N. Jaehrling, 12,135; P. N. Kingston, 7,655; B. T. Kite, 33,886; C. O. LaBelle, 10,074; A. LaLonde, 7,662; F. LaLonde, 8,100; E. Lane, 15,103; P. LeCours, 10,912; B. Lees, 56,749; R. Levesque, 9,815; E. Levis, 8,839; P. C. Lightfoot, 7,679; L. Luhta, 7,881; A. Lupton, 21,656; M. MacDonald, 13,829; W. O. MacKasey, 20,366; A. Malo, 8,861; D. S. Mann, 17,883; T. Marcolini, 12,868; J. Mason, 10,458; D. May, 18,919; D. Maynard, 17,957; C. McDonald, 29,291; J. McHugh, 7,591; W. H. McIlwaine, 21,356; J. A. McIntosh, 28,229; D. Mee, 8,448; D. Melville, 8,702; V. C. Milne, 9,199; D. Moorhouse, 23,173; P. Morra, 8,030; D. Murphy, 13,832; D. Myles, 9,625; R. J. Orchard, 8,571; G. K. Ormerod, 34,250; L. Owsiacki, 8,445; B. Parker, 18,730; B. Pollard, 10,584; R. Pong, 18,630; R. Ribout, 17,801; D. Richard, 8,696; C. Riddle, 13,273; R. Rivard, 36,981; G. Robitaille, 26,930; W. P. Russel, 17,250; D. Sinclair, 8,296; J. A. Smith, 11,651; F. Snow, 13,646; A. Sorensen, 40,198; E. Stead, 8,660; S. Stepinac, 8,044; J. Storozuk, 18,585; W. D. Tieman, 12,749; J. A. Thibert, 8,363; D. G. Walters, 24,846; C. Ward, 8,872; G. R. White, 9,001; O. L. White, 8,618; W. A. Weirmeir, 8,477; S. N. Willis, 9,074; J. Wood, 27,698; S. Yakub, 18,059; Accounts under \$7,500 — 920,761.

## Other Payments (\$273,965,369)

Materials, Supplies, etc. (\$147,375,939):

Access Technology Inc., 61,716; Advisory Systems Inc., 94,599; AMS Management Systems, 332,307; Arenburg Consultants Ltd., 56,595; Asgarg Systems Inc., 321,575; Batten Graphics, 48,464; Bell Canada, 209,957; BMB Compuscience, 194,901; Bradbury Tamblyn and Boorne Ltd., 42,885; Cameca Instruments, 209,611;

#### MINISTRY OF NORTHERN DEVELOPMENT AND MINES — Continued

Canada Post Corporation, 53,945; Canadian Helicopters Ltd., 132,762; Chemex Labs Ltd., 59,673; CNCP, 233,756; Cognos Incorporated, 193,092; Computerland, 72,858; Control Data Canada, 76,647; Cooper and Lybrand Consulting Group, 551,465; Dataline Inc., 61,055; Dataplotting Service, 167,625; Digital Equipment of Canada, 435,836; Dilog Computer Products Group, 1,358,368; Dorado Systems Corporation, 134.951: Double SS Construction, 49,466; Energy Mines Resources, 130,679; Enhance Systems Inc., 41,137; Epson Canada Ltd., 47,950; D.A. Ford and Associates, 49,550; Forrest Design Group Ltd., 118,250; Geonics Limited, 101,186; George Pratt and Associates, 499,047; George Radwanski and Associates, 90,412; Geoterrex Ltd., 767,955; GPR Group Ltd., 202,153; Hamilton Computer Systems, 107,942; Hamilton/Avnet Computer, 72,839; Herzig Somerville, 47,682; IBI Group, 352,911; Intercontinental Map, 300,955; Interlead Canada Inc., 86,330; JR Drilling Ltd., 157,974; Kevex Instruments Inc., 61,188; Lakehead University, 200,200; Leco Instruments Ltd., 109,847; Law Sigurdson and Associates, 59,569; Maracle Press Ltd., 48,186; Micon International, 48,694; Mignot Informatique, 96,047; Ministries: Attorney General, 276,084; Colleges and Universities, 1,092,859; Management Board of Cabinet, 180,082; Natural Resources, 11,193,055; Transportation, 112,178,354; Norman Wade Company Ltd., 48,831; Northern Fencing, 69,261; Northern Telephone Ltd., 111,073; Nuinsco Resources, 500,000; Office Equipment Co., 56,557; Ogilvie, Ogilvie and Company, 68,847; Onyx Computers Inc., 42,949; Paragon Industrial, 145,828; Parterson Grant Watson Ltd., 47,551; Pathfinder Software, 55,743, PDM Information, 168,706; Peat Marwick Stevenson and Kellogg, 241,160; Perfect Auto Collision and Repair, 84,266; Perkin-Elmer Canada Ltd., 309,811; Phillips Electronic, 78,194; Pitney Bowes, 65,463; Point Office Consultants, 133,513; Prior and Prior Associates, 41,303; Proctor and Redfern Group, 43,388; Rayonics Scientific, 223,709; Reed Stenhouse Tower, 46,559; Royal Ontario Museum, 181,552; Sak Data Products Ltd., 93,884; Smyth Fisher Ltd., 64,321; Soquelec Ltd., 106,734; St. Clair Videotex Design, 112,093; University of Toronto, 410,957; University of Waterloo, 62,085; University of Western Ontario, 116,475; McMaster University, 58,333; Queen's University, 278,425; V G Instruments Canada, 164,538; Watts Griffis and McQuat Ltd., 83,400; Xerox Canada Inc., 112,771; Zentronics, 83,673; Accounts under \$40,000 **—** 8,990,760.


#### Grants, Subsidies, etc. (\$129,122,328):

Armistice Resources, 500,000; BHP Utah Mines Ltd., 173,535; Bond Gold Canada Inc., 645,500; Cambrian College of Applied Arts, 172,500; Township of Carnarvon, 357,299; Champion Bear Resource Ltd., 103,662; Citadel Gold Mines, 170,382; Cline Development, 168,311; Town of Cobalt, 381,873; Cogema Canada Ltd., 184,989; Town of Dryden, 197,005; Township of Ear Falls, 142,906; EB Eddy Forest Products Ltd., 488,037; EGO Resources Ltd., 235,545; Town of Elliot Lake, 184,000; Esso Minerals Canada, 315,029; Town of Fort Frances, 119,498; Getty Resources Ltd., 247,793; Gold Fields CDM Mines, 500,000; Golden Crescent, 146,599; Golderick Mines Ltd., 461,779; Granges Exploration, 251,113; Town of Haileybury, 285,000; Halex Resource Inc., 108,596; Hardrock Extension, 556,191; Town of Hearst, 495,849; Village of Hilton Beach, 119,863; Township of Hornepayne, 201,197; Township of Ignace, 254,738; James Bay General Hospital, 220,000; Town of Kenora, 736,857; Lake Ponask Gold, 104,634; Lakehead University, 597,491; Laurentian University, 993,323; Lithium Corporation of Canada Ltd., 164,030; Town of Little Current, 713,332; Town of Longlac, 479,955; Town of Marathon, 307,463; Matawa First Nation Management Inc., 446,206; McChip Resources Inc., 121,602; Township of Michipicoten, 516,945; Ministries: Agriculture and Food, 2,455,722; Citizenship, 1,683,423; Colleges and Universities, 5,911,820; Community and Social Services, 268,000; Culture and Communications, 1,980,940; Education, 106,143; Environment, 2,275,617; Government Services, 442,671; Health, 2,936,600; Natural Resources, 6,455,296; Tourism and Recreation, 6,012,426; Transportation, 5,101,968; Treasury and Economics, 1,500,000; Moose Factory Local Services Board, 333,353; Moosonee Development Area Board, 979,000; Township of Nipigon, 234,424; Northeastern Ontario Oncology Program, 150,000; Northern Nishnawbe Education, 380,098; Northern Ontario Development Corporation, 1,606,873; Northern Ontario Heritage Fund Corporation, 30,000,000; Town of Onaping Falls, 169,500; Ontario Medical Mobile, 100,000; Northwestern Ontario Forestry Training Centre, 300,000; Ontario Northland Transportation Commission, 22,392,215; Placer Dome Inc., 202,025; Pure Gold Limited Partnership, 207,060; Town of Rainy River, 124,868; Township of Red Rock, 149,912; City of Sault Ste. Marie, 688,847; Science North, 274,369; Severide Resources, 125,000; Sheridan Platinum, 374,998; Sioux Lookout Family Centre, 100,000; Town of Sioux Lookout, 229,486; Tandem Resources Ltd., 409,070; Township of Temagami, 1,052,161; T and G Resources Ltd., 297,500; Timmins Nickel Inc., 252,758; Twin Gold Mines Ltd., 377,254; Umex Inc. Toronto, 264,727; Van Ollie Exploration Ltd., 150,000; Weendahmagen Alcohol and Drug Centre, 100,000; Township of White River, 100,833; Windigo Tribal Council, 250,416; Winter Cities Association/Sault Ste. Marie, 200,000; Accounts under \$100,000 — 15,844,328.

\$308,167,933

## MINISTRY OF NORTHERN DEVELOPMENT AND MINES — Concluded

Less: Recoveries from Other Ministries and Agencies (\$2,532,898):  Environment, 247,444; Management Board of Cabinet, 579,209; Skills Development, 177,136 Recreation, 144,241; Treasury and Economics, 1,034,406; Women's Directorate, 184,544; A \$40,000 — 165,918.	Accounts under				
Statutory (\$83,114)					
Minister's Salary (\$63,498)					
Hon. R. Fontaine       April 1, 1989 to March 31, 1990         Hon. H. O'Neil       August 2, 1989 to March 31, 1990         Hon. S. Conway       April 1, 1989 to August 1, 1989	21,050				
Parliamentary Assistant's Salary (\$19,616)					
T. Kozyra       September 25, 1989 to March 31, 1990         L. South       August 2, 1989 to March 31, 1990         M. Brown       April 1, 1989 to August 1, 1989         F. MicLash       April 1, 1989 to September 24, 1989	5,052 4,756				
Summary of Expenditure					
Voted         27,671,613           Salaries and Wages         27,671,613           Employee Benefits         3,896,064           Travelling Expenses         2,551,773           Other Payments         273,965,369           Statutory	308,084,819 83,114				



## OFFICE OF THE OMBUDSMAN

Roberta Jamieson, Ombudsman Eleanor Meslin, Temporary Ombudsman

#### DETAILS OF EXPENDITURE

#### Voted

## **Salaries and Wages (\$4,878,583)**

Temporary Help Services (\$90,114): Accounts under \$40,000 — 90,114.

Less: Recoveries from Other Ministries (\$181,649):

Ontario Native Affairs Directorate, 53,933; Housing, 40,857; Citizenship; 45,133; Accounts under \$40,000 — 41,726.

#### Employee Benefits (\$900,473)

Payments for: Group Life Insurance, 9,933; Long Term Income Protection, 22,634; Ontario Health Insurance Plan, 45,101; Employer Health Tax; 33,640, Supplementary Health and Hospital Plan, 32,240; Dental Plan, 28,929; Public Service Pension Fund, 285,548; Unfunded Liability — Public Service Superannuation Fund, 32,930; Legislative Assembly Retirement Allowances Account, 4,105.

Other Payments: Receiver General for Canada re: Canada Pension Plan, 71,125; Unemployment Insurance, 100,798.

Other Benefits: Maternity Leave Allowances, 11,487; Severance Pay, 146,945; Voluntary Exit Options, 102,988.

Less: Recoveries from Other Ministries (\$27,930): Accounts under \$40,000 — 27,930.

## Travelling Expenses (\$153,478)

Roberta Jamieson, 3,133; E. Meslin, 11,344; A. M. Irons, 8,960; I. R. Knudson, 10,523; Accounts under \$7,500 — 119,518.


#### Other Payments (\$1,804,407)

Materials, Supplies, etc. (\$1,804,407):

Bell Canada, 232,572; Borden and Elliott, 78,247; C.A.N.S.Y.S. Office Automation Limited, 73,062; East Humber Sales Ltd., 55,686; Ministry of Government Services, 49,113; Victoria University, 573,553; Wang Canada Limited, 73,468; Accounts under \$40,000 — 668,706.

## **Summary of Expenditure**

# Voted 4,878,583 Salaries and Wages 4,878,583 Employee Benefits 900,473 Travelling Expenses 153,478 Other Payments 1,804,407 Total Expenditure, Office of the Ombudsman \$7,736,941



2,205,892

## OFFICE OF THE PREMIER

Hon. David Peterson, Premier and President of the Council

#### DETAILS OF EXPENDITURE

#### Voted

# Salaries and Wages (\$1,566,970)

Temporary Help Services (\$13,868): Accounts under \$40,000 — 13,868.

## Employee Benefits (\$209,485)

Payments for: Public Service Pension Fund, 138,309; Accounts under \$40,000 — 95,977.

Payments to Other Ministries (\$1,379): Accounts under \$40,000 — 1,379.

Less: Recoveries from Other Ministries (\$26,180):
Accounts under \$40.000 — 26,180.

## **Travelling Expenses (\$73,486)**

Hon. D. Peterson, 9,223; G. Ashworth, 3,165; D. Gagnier, 4,040; D. Kirkpatrick, 15,214; J. M. Mongeon, 9,755; L. Serafini, 20,238; Accounts under \$7,500 — 11,851.

#### Other Payments (\$355,951)

Materials, Supplies, etc. (\$355,951):

Gowling, Strathy and Henderson, 56,402; Ministry of Government Services, 254,529; Accounts under \$40,000—181,386.

Less: Recoveries from Other Ministries (\$136,366):


Cabinet Office, 114,177; Accounts under \$40,000 — 22,189.

# Statutory (\$45,240)

## Minister's Salary (\$45,240)

#### Summary of Expenditure

Salaries and Wages	1,566,970
Employee Benefits	209,485
Travelling Expenses	73,486
Other Payments	355,951



## OFFICE OF THE PROVINCIAL AUDITOR

D. F. Archer, Provincial Auditor

#### DETAILS OF EXPENDITURE

#### Voted

Salaries and Wages (\$4,565,374)

Temporary Help Services (\$14,956): Accounts under \$40,000 — 14,956.

## Employee Benefits (\$583,274)

Payments for: Canada Pension Plan, 57,377; Group Life Insurance, 6,806; Long Term Income Protection, 19,042; Ontario Health Insurance Plan, 35,908; Employer Health Tax, 20,319; Supplementary Health and Hospital Plan, 19,081; Dental Plan, 17,460; Public Service Pension Fund, 277,633; Unfunded Liability -Public Service Superannuation Fund, 27,169; Unemployment Insurance, 79,816.

Other Benefits: Maternity Leave Allowance, 10,442; Severance Pay, 11,447; Voluntary Exit Options, 11,447.

Less: Recoveries from other Ministries and Agencies (\$10,673): Accounts under \$40,000 — 10.673.

## Travelling Expenses (\$209,728)

D. F. Archer, 1,992; D. Endrizzi, 11,771; D. Luk, 8,806; J. McDowell, 12,504; Accounts under \$7,500 — 174,655.

## Other Payments (\$1,432,616)

Materials, Supplies, etc. (\$1,384,616):

Bay Street Atria Limited, 745,224; Bowne of Toronto Inc., 65,414; Collins Barrow - Maheau Noiseux, 55,000; Accounts under \$40.000 — 518.978.

Grants, Subsidies, etc. (\$48,000):

Accounts under \$100,000 — 48,000.


## Statutory (\$117,560)

# Provincial Auditor's Salary (\$117,560)

## Summary of Expenditure

Salaries and Wages	4,565,374
Employee Benefits	583,274
Travelling Expenses	209,728
Other Payments	1,432,616

Total Expenditure, Office of the Provincial Auditor \$6,908,552



## MINISTRY OF REVENUE

Hon. Remo Mancini, Minister Hon. Bernard Grandmaître, Minister

#### DETAILS OF EXPENDITURE

#### Voted

## Salaries and Wages (\$146,390,051)

Temporary Help Services (\$3,619,000):

Management Board of Cabinet, 3,474,088; Accounts under \$40,000 — 144,912.

## **Employee Benefits (\$24,808,126)**

Payments for: Canada Pension Plan, 2,014,304; Group Life Insurance, 290,736; Long Term Income Protection, 1,449,509; Ontario Health Insurance Plan, 1,492,152; Employer Health Tax, 625,324; Supplementary Health and Hospital Plan, 1,210,507; Dental Plan, 889,517; Public Service Pension Fund, 8,857,668; Unfunded Liability - Public Service Superannuation Fund, 1,017,583; Unemployment Insurance, 2,960,270; Accounts under \$40,000

Other Benefits: Maternity Leave Allowances, 269,390; Attendance Gratuities, 497,515; Severance Pay, 1,207,726; Death Benefits, 34,601; Voluntary Exit Options, 1,795,478.

Workers' Compensation Board, 242,619.

Less: Recoveries from Other Ministries (\$46,812): Accounts under \$40,000 — 46,812.

## Travelling Expenses (\$5,399,476)

Hon. Remo Mancini, 18,009; Hon. Bernard Grandmaître, 1,999; H. Daigeler, 544; F. Faubert, 45; T. M. Russell, 5,837; N. Anderson, 7,574; S. Ashton, 9,258; P. Babic, 7,572; J. Barretto, 10,194; P. Bedard, 10,453; A. J. Belanger, 11,930; E. Benedict, 8,177; C. Bott, 7,566; R. Brewe, 8,181; B. S. Bridgwater, 14,237; K. L. Brown, 10,400; G. Cameron, 7,531; B. Carmichael, 7,742; P. Chiong, 11,544; W. E. Covert, 11,706; G. A. Cox, 9,499; D. Dias, 10,567; J. Downie, 8,894; R. Dubis, 13,269; A. Durk, 10,399; B. Edwards, 12,396; G. Edwards, 10,296; M. Ellis, 9,636; P. Ellison, 11,769; J. Evans, 10,414; E. Featherstone, 10,034; H. Fennema, 7,868; T. Flindall, 7,792; D. Gabriel, 9,337; G. Georgei, 9,605; D. E. Graham, 8,824; D. R. Gunter, 13,515; J. Hall, 8,931; L. F. Harding, 8,130; C. G. Harvey, 10,232; K. Helget, 10,839; G. D. Hilson, 9,893; A. O. Hogg, 7,556; A. Hooseinny, 9,102; I. Hubling, 8,469; S. J. Ivanoff, 7,652; J. Kareclas, 9,521; D. Kee, 7,831; S. Kuo, 7,911; G. P. Laframboise, 7,581; J. Langaigne, 8,142; M. A. Laschuk, 10,657; W. L. Lau, 9,563; J. G. Linley, 8,407; J. R. Lucas, 10,171; D. Maguire, 11,615; S. Mahajan, 9,927; M. Mason, 8,393; P. McCracken, 7,920; M. McDonald, 8,165; R. McLaren, 8,316; D. McLeod, 13,494; A. J. Miranda, 9,356; R. J. Muscat, 9,701; W. Narsingh, 7,901; P. Nunes, 9,116; D. Pagett, 16,042; F. Pelingon, 8,969; I. Pevekar, 7,896; M. Pilkington, 8.876: K. Pumphrey, 8,769; J. Randolph, 18,573; L. E. Reid, 8,510; D. Robinson, 8,547; L. K. Roy, 8,410; T. Schoeps, 12,980; L. R. Serre, 11,139; W. Sprague, 7,684; R. Steinbock, 10,269; L. Stubbs, 7,670; S. Toledano, 13,576; R. W. Tooke, 12,348; E. Trapp, 8,855; L. R. Trottier, 10,381; C. Verre, 7,866; T. S. Wang, 18,316; R. J. Waterman, 9,584; T. V. Watson, 8,428; E. Welch, 10,276; I. B. Wyse, 8,740; Accounts under \$7,500 -4,537,667.

#### Other Payments (\$637,341,341)

Materials, Supplies, etc. (\$47,203,763):

American Management Systems Inc., 44,719; Application Enabling Inc., 46,887; BDH Computer Systems Inc., 100,267; BASF Canada Inc., 496,746; Bell Canada, 2,023,935; Bruce Moore Russell, 72,820; C C H Canadian Ltd., 46,442; Cambrian-Parsons, 114,028; Canada Post Corporation, 2,382,491; Canadian Institute of Chartered Accountants, 66,476; Canadian Media Solution Ltd., 230,543; Candle Corporation, 46,340; Champlain Graphics, 115,232; Chartwell I.R.M. Inc., 174,100; Chernos Conway and Hutchinson, 1,250,735; Churchill LePage and Company, 81,748; Compugen Systems Ltd., 889,015; Computer Associates Canada Ltd., 59,693; Compuware Corporation, 46,463; Conpute, 332,757; Coopers and Lybrand, 42,914; CP Express and Transport, 54,597; Crain-Drummond Inc., 126,812; Criterion Computer Consultants, 51,624; Crowntek Business Centres Inc., 51,662; Croydon Furniture Systems Inc., 631,070; Cusi Operation and Maintenance Services, 155,948; DMR Group Inc., 66,240; Dale and Company Limited,

#### MINISTRY OF REVENUE - Continued

122.182; Data Business Forms, 121,341; Data Distribution Services, 44,341; DataFile Limited, 119.666; Davis, Webb and Shulze, 103,115; Davlin Business Products, 100,119; Dex Data Entry Experts Inc., 56.222: Docucorp Systems Inc., 68,880; Don Robertson Chrysler, 63,441; Ethnic Ad Inc., 402,444; Fabco, Division of G. A. Blanco, 89,293; Focus Personnel Inc., 94,254; Fotis Systems Inc., 51,973; Friden Alcatel. 204,096; Global Upholstery Co. Ltd., 348,805; Globe Graphic Communications, 193,071; Greyvest Financial Services Inc., 40,774; Grid Systems Canada Inc., 105,889; Hamilton Sales Service Rentals. 134,147; Hindsbrian Associates Ltd., 239,158; Holmes and Brakel Limited, 436,821; Honeywell Wotherspoon, 194,755; Hutchinson Smiley Ltd., 68,403; Hy-Power Coatings, 57,547; International Business Machines Canada Ltd., 11,116,093; Impact Business Forms Ltd., 47,999; Imperial Oil Ltd., 115,791; Index Group Inc., 289,573; Index Technology Corporation, 47,150; Infobuild Inc., 42,246; Innova Envelope, 171,184; Inter-City Papers Limited, 159,727; International Mailing, 46,254; Iowa Computer Resources Inc., 53,397; J and D Systems Limited, 155,505; Jacklyn Industries, 97,709; Kodak Canada Limited, 162,149; Lancaster Business Forms, 123,714; LGS Data Processing Consultants, 338,185; Lotus Development Canada Ltd., 71,492; Magill Business Forms, 74,835; Maracle Press Ltd., 164,307; Media Buying Services Ltd., 676,275; Ministries: Attorney General, 923,144; Consumer and Commercial Relations, 78.778; Government Services, 6,838,694; Transportation, 42,775; Treasury and Economics, 602.095; Minnesota Mining and Manufacturing, 66.019; Modular Telephone Interface Ltd., 40.879; Moore Business Forms and Systems, 143,836; MTI Services Inc., 65,792; Natco Leasing, 317,825; NCR Canada Ltd., 71,673; NEC Canada Inc., 142,239; Newport Leasing Limited, 515,847; Norman Wade Co. Ltd., 113,856; Office Equipment Company, 71,779; Office Specialty (O E L), 67,936; Pansophic Systems of Canada Ltd., 79,898; Petro Canada Products, 101,358; Pitney Bowes of Canada, 129,059; Postage By Phone, 136,500; Priority Communications, 41,400; Prism Data Services Ltd., 43,041; R L Crain Ltd., 48,058; Rabco Systems, 105,082; Ranfeld Rapid Reproductions Inc., 49,752; Real Time Datapro Ltd., 81,109; Reed Stenhouse, 78,831; Reff Incorporated, 506,941; Sable Computer Inc., 89,984; Savin Canada Incorporated, 77,066; Scan-Optics (Canada) Ltd., 381,089; Seromski's Mailing and Fulfillment Services, 523,395; Shell Canada Limited, 71,536; St. Joseph Printing Ltd., 148,626; Strategic Resources, 40,002; Systematix, 86,822; Telecompute Business Centre, 135,965; Time Software, 69,144; Toshiba of Canada Ltd., 121,161; Transletters Inc., 83,479; Twin Hills Mercury Sales Ltd., 77,830; Unique Envelope Inc., 385,782; Unisys Finance Canada Ltd., 166,063; Versatile Computer Products, 58,115; Walker Interactive Systems, 341,002; Watt Letter Service Ltd., 63,225; Weir and Foulds, Davis Webb, 280,956; Workers' Compensation Board, 45,377; Xerox of Canada Ltd., 157,496; Accounts under \$40,000 — 5,078,826.

Grants, Subsidies, etc. (\$590,240,378):

Small Business Development Corporations (\$8,697,208):

Bram, A., 133,677; G. W. Clarke, 250,000; W. B. Cunningham, 121,200; J. P. Dubreuil, 457,500; N. Durward, 209,250; M. Hess, 413,000; S. L. Hong, 178,125; L. Meloche, 105,000; R. Meloche, 105,000; A. Patel, 291,250; A. Schaffran, 312,500; K. Schaffran, 312,500; Accounts under \$100,000 — 5,808,206.

Employee Share Ownership Plan, 28,718.

Guaranteed Annual Income Payments, 103,891,984.

Institute of Municipal Assessors, 35,000.

Property Tax Grants, 421,923,202.

Sales Tax Grants, 55,664,266.

Less: Recoveries from Other Ministries (\$102,800): Ministry of Skills Development, 102,800.

Statutory (\$11,092,563)

Minister's Salary (\$31,749)

Hon Remo Mancini	August 2, 1989 to March 31, 1990	21,050
TAOM. INCINIO INMINERIM	7 tugust 2, 1707 to Watch 31, 1770	21,030
Hon Remard Grandmaître	April 1, 1989 to August 1, 1989	10,699
Tion: Bernard Grandmattre	April 1, 1909 to August 1, 1909	10,077

#### MINISTRY OF REVENUE - Concluded

# Parliamentary Assistant's Salary (\$9,808)

H. Daigeler	September 25, 1989 to March 31, 1990	5,052
F. Faubert	April 1, 1989 to September 24, 1989	4,756

## Province of Ontario Savings Office (\$11,051,006)

## Salaries and Wages (\$5,918,623):

Temporary Help Services (\$642,379):

Management Board of Cabinet, 642,379.

## Employee Benefits (\$862,012):

Payments for: Canada Pension Plan, 86,525; Group Life Insurance, 9,830; Long Term Income Protection, 49,945; Ontario Health Insurance Plan, 59,292; Employer Health Tax, 24,792; Supplementary Health and Hospital Plan, 48,557; Dental Plan, 35,538; Public Service Pension Fund, 283,296; Unemployment Insurance, 121,452.

Other Benefits: Maternity Leave Allowances, 29,145; Severance Pay, 53,478; Voluntary Exit Options, 54,047.

Workers' Compensation Board, 8,983.

Payments to Other Ministries (\$1,291):

Accounts under \$40,000 — 1.291.

Less: Recoveries from Other Ministries (\$4,159): Accounts under \$40,000 — 4,159.

Travelling Expenses (\$41,626):

G. M. Martin, 7,641; Accounts under \$7,500 — 33,985.


## Other Payments (\$4,228,745):

Materials, Supplies, etc. (\$4,228,745):

Canadian Management Centre, 41,965; Honeywell Amplitrol Inc., 46,850; Johnstone/Adams Graphics Ltd., 42,042; Ministries: Government Services, 1,478,940; Municipal Affairs, 102,053; STM Systems Corporation, 1,246,419; Accounts under \$40,000 — 1,270,476.

## **Summary of Expenditure**

Voted	
Salaries and Wages	
Employee Benefits         24,808,126	•
Travelling Expenses	
Other Payments	
Statutory	813,938,994 11,092,563
Total Expenditure, Ministry of Revenue	\$825,031,557



## OFFICE RESPONSIBLE FOR SENIOR CITIZENS AFFAIRS

Hon. Gilles E. Morin, Minister Hon. Mavis Wilson, Minister

### **DETAILS OF EXPENDITURE**

Voted

**Salaries and Wages (\$2,126,758)** 

Temporary Help Services (\$87,920): Accounts under \$40,000 — 87,920.

## Employee Benefits (\$234,640)

Payments for: Canada Pension Plan, 25,041; Group Life Insurance, 2,714; Long Term Income Protection, 7,143; Ontario Health Insurance Plan, 10,901; Employer Health Tax, 8,336; Supplementary Health and Hospital Plan, 6,639; Dental Plan, 6,018; Public Service Pension Fund, 65,113; Unfunded Liability — Public Service Superannuation Fund, 24,030; Unemployment Insurance, 37,195.

Other Benefits: Severance Pay, 16,567; Voluntary Exit Options, 14,614.

Payments to Other Ministries (\$10,329): Accounts under \$40,000 — 10,329.

### Travelling Expenses (\$76,821)

G. E. Morin, 6,538; Accounts under \$7,500 — 70,283.

## Other Payments (\$4,915,615)

Materials, Supplies, etc. (\$2,846,332):

A. R. A. Consultants, 77,950; Baldwin Associates Inc., 41,109; Bayweb Limited, 112,449; Canada Post Corporation, 443,696; John Deyell Ltd., 298,060; Georgian Industries Inc., 169,435; Ministries: Community and Social Services, 67,944; Government Services, 325,155; The Printing Corporation Inc., 70,466; United Senior Citizens, 85,120; Westbridge Systems Corporation, 60,950; Accounts under \$40,000 — 1,093,998.

Grants, Subsidies, etc. (\$2,145,624):

The Royal Canadian Legion, 184,852; Accounts under \$100,000 — 1,960,772.

Less: Recoveries from Other Ministries (\$76,341): Skills Development, 76,341.

## **Statutory (\$20,591)**

## Minister's Salary (\$15,942)

Hon. Gilles Morin	
Hon, Mavis Wilson	

## Parliamentary Assistant's Salary (\$4,649)

D. Poole	October 10, 1989 to March 31, 1990	4 649

## OFFICE RESPONSIBLE FOR SENIOR CITIZENS AFFAIRS — Concluded

## **Summary of Expenditure**

Voted		
Salaries and Wages	2,126,758	
Employee Benefits	234,640	
Travelling Expenses	76,821	
Other Payments	4,915,615	
Statutory		7,353,834 20,591
Total Expenditure, Office Responsible For Senior Citizens Affairs		\$7,374,425

## MINISTRY OF SKILLS DEVELOPMENT

Hon. Alvin Curling, Minister

### DETAILS OF EXPENDITURE

### Voted

#### Salaries and Wages (\$23,091,726)

Temporary Help Services (\$979,832):

Information Systems Network, 55,200; Kelly Temporary Services, 57,261; Linda Kaye and Associates Inc., 112,738; Management Board of Cabinet, 277,869; Manpower Temporary Services Ltd., 94,113; Office Automation, 62,130; Temporarily Yours, 75,621; Accounts under \$40,000 — 244,900.

## Employee Benefits (\$4,056,268)

Payments for: Canada Pension Plan, 318,793; Group Life Insurance, 43,150; Long Term Income Protection, 211,820; Ontario Health Insurance Plan, 217,036; Employer Health Tax, 96,631; Supplementary Health and Hospital Plan, 162,703; Dental Plan, 119,516; Public Service Pension Fund, 1,297,466; Unfunded Liability — Public Service Superannuation Fund, 140,268; Unemployment Insurance, 451,442.

Other Benefits: Maternity Leave Allowances, 110,774; Attendance Gratuities, 36,163; Severance Pay, 338,649; Death Benefits, 2,456; Voluntary Exit Options, 176,574; Miscellaneous Benefits, 209,391; Accounts under \$40,000 — 149,003.

Payments to Other Ministries (\$25,001): Accounts under \$40,000 — 25,001.

Less: Recoveries from Other Ministries and Agencies (\$50,568): Accounts under \$40,000 — 50,568.

### Travelling Expenses (\$1,024,866)

Hon. A. Curling, 8,449; J. Fawcett, 1,577; D. McGuinty, 714; T. Sosa, 1,695; G. Carr, 5,210; A. W. Abate, 7,873;
R. S. Arnett, 7,680; D. J. Baldock, 8,025; A. Beitler, 12,592; S. J. Blake, 9,021; A. Bull, 7,793; V. A. Christiansen, 18,488; W. E. Collins, 9,817; R. Connors, 15,015; A. Cupido, 13,534; H. J. Demeris, 7,707; W. B. Fields, 9,279; D. Granacki, 12,229; P. Hewitt, 15,815; H. L. Hogard, 11,957; R. R. Hudon, 13,312; S. Kranyak, 9,972; J. J. Labrecque, 8,932; L. Mackevicius, 11,705; R. C. Miller, 7,987; A. Piche, 10,603; G. K. Quirie, 8,382; J. G. Ross, 9,654; L. A. Sauve, 14,414; F. Schiavone, 9,450; G. Walsh, 8,966; H. Zisser, 8,235; Accounts under \$7,500 — 718,784.

## Other Payments (\$386,619,470)

Materials, Supplies, etc. (\$16,154,430):

A R A Consultants Ltd., 67,746; Amanda Graphics, 232,475; Ann Traurig Kohn, 57,600; Antares Electronics Inc., 122,945; Audrey Anderson, 88,979; B. D. H. Computer Systems Inc., 50,080; Bell Canada, 466,313; Best Displays, 46,294; Bowen and Binstock Advertising, 280,672; Canada Post Corporation, 183,978; Canadian Media Solutions Ltd., 81,468; Canadore College, 55,592; Carol Schiavetto, 47,520; Centennial College, 44,802; Charlez Translations Ltd., 48,453; Compugen System Ltd., 404,488; Compusearch Market and Social Research Ltd., 45,200; Computerland, 53,360; Consumer Graphics Inc., 158,994; Copy Pro, 62,726; Crowntek Business Centres Inc., 390,070; Dagenais Gareri Consulting Group, 46,193; Demtek Training Systems Ltd., 76,780; Dominion Press, 80,547; Econo-Rack Storage Equipment Ltd., 47,268; Ekos Research Associates Inc., 57,836; Entré Computer Centre, 54,861; General Leasehold Ltd., 176,351; Global Upholstery Company Ltd., 64,308; Globe Graphic Communications Inc., 186,422; Goldhall Group, 73,745; Grandview, 44,213; Grant's Mailing Services Inc., 344,439; Halton and Peel Industries Training Advisory Committee, 148,391; Hay Management Consultants Ltd., 63,896; Headliners of Canada, 49,980; Humber College, 190,856; International Business Machines Canada Ltd., 52,766; Ideal Printing Company Ltd., 243,782; J. F. Moore Lithographers Inc., 128,261; Jackson Smye Inc., 87,569; James F. Hickling Management Consultant, 50,000; Karn and Garber, 106,766; Laventhol and Horwath, 42,977; Lowe-Martin Company Inc., 124,418; Mabury Advertising Communications Inc., 82,759; Media Buying Services Ltd., 607,333; Merton Circle Ltd., 46,242; Ministries: Attorney General, 66,930; Education, 920,993; Government Services, 1,014,193; Health, 68,591; Management Board of Cabinet, 170,965; Municipal Affairs, 77,488; Modular Telephone Interface Ltd., 47,635; Mohawk College, 59,078; National Computer

## MINISTRY OF SKILLS DEVELOPMENT — Continued

Systems, 45,426; Ottawa Laser Copy, 41,269; Perfect Printing, 68,549; Pixel Productions, 161,000; Polaris Consulting Services Ltd., 69,884; Pro-Stall Enterprises, 48,225; Prosync Division of IntraSyst Inc., 60,792; Reff Incorporated, 227,352; Rheal Leroux and Associates Inc., 76,848; Ronald Capelle and Associates Inc., 64,000; Serees Graphics Ltd., 72,584; Sheridan College, 94,905; Skyline Displays, 198,416; SLM Skills Training Inc., 107,448; St. Clair College, 58,036; Statistics Canada, 187,380; Telecompute Integrated Systems Inc., 235,042; Thorn Press, 325,436; Transition Group Inc., 60,232; W. S. Kubiski and Associates Ltd., 42,527; Xerox Canada Inc., 191,043; Young's Data Centre Ltd., 136,367; Accounts under \$40,000 — 4,909,514.

Less: Recoveries from Other Ministries and Agencies (\$22,432): Accounts under \$40,000 — 22,432.

Grants, Subsidies, etc. (\$370,465,040):

Adult and Apprentice Training (\$126,098,169):

Canada/Ontario Agreement On Training (\$116,099,999):

Algonquin College, 8,736,604; Cambrian College, 2,069,200; Canadore College, 1,564,267; Centennial College, 6,109,009; Conestoga College, 6,664,776; Confederation College, 3,064,736; Durham College, 3,060,149; Fanshawe College, 9,412,471; George Brown College, 18,598,814; Georgian College, 3,057,571; Humber College, 7,438,537; Lambton College, 1,339,572; Loyalist College, 2,232,320; Ministry of Agriculture and Food, 328,338; Mohawk College, 10,745,446; Niagara College, 3,144,071; Northern College, 1,708,742; Ontario Hydro, 89,278; Quetico Conference and Training Centre, 649,218; Sault College, 3,394,131; Seneca College, 4,228,321; Sheridan College, 5,047,357; Sir Sandford Fleming College, 3,576,631; St. Clair College, 5,181,869; St. Lawrence College, 4,047,156; Workers' Compensation Board, 411,415.

Add: Payments to Other Activities within the Ministry, 200,000.

Apprenticeship Training (\$9,998,170):

Algonquin College, 971,190; Cambrian College, 112,915; Canadore College, 22,426; Carpenters Local Apprentice Committee, 109,323; Centennial College, 1,122,458; Conestoga College, 620,815; Confederation College, 155,526; Durham College, 308,728; Fanshawe College, 748,081; George Brown College, 1,890,983; Georgian College, 61,022; Humber College, 455,312; Lambton College, 48,486; Loyalist College, 71,828; Ministry of Agriculture and Food, 17,397; Mohawk College, 1,092,290; Niagara College, 133,891; Northern College, 24,222; Ontario Hydro, 17,580; Sault College, 495,377; Sheridan College, 240,164; Sir Sandford Fleming College, 216,283; St. Clair College, 404,657; St. Lawrence College, 282,343; Stratford Chef School, 193,066; Workers' Compensation Board, 152,854; Accounts under \$100,000 — 28,953.

Employer and Community Support (\$23,053,744):

Algonquin College, 1,491,922; Cambrian College, 529,576; Canadore College, 463,885; Centennial College, 822,890; Conestoga College, 932,515; Confederation College, 692,346; Durham College, 664,972; Fanshawe College, 1,158,991; George Brown College, 1,204,373; Georgian College, 1,057,338; Grey-Bruce Community Industrial Training Advisory Committee, 110,948; Halton and Peel Industrial Training Advisory Committee, 81,926; Humber College, 650,596; Kenora Committee for Skills Development, 113,328; Kent Industrial Training Advisory Committee, 92,000; Lambton College, 385,805; Loyalist College, 398,087; Ministry of Labour, 31,500; Mohawk College, 984,691; Niagara College, 707,020; Niagara Industrial Training Advisory Committee, 109,460; Northem College, 599,365; Renfrew County Industrial Training Committee, 175,029; Sault College, 632,641; Seneca College, 1,423,814; Sheridan College, 1,563,956; Sir Sandford Fleming College, 454,622; St. Clair College, 717,757; St. Lawrence College, 958,556; Windsor Unemployed Help Centre, 90,000; West Metro Skills Training Council Inc., 104,610; Accounts under \$100,000 — 3,899,225.

Less: Payments to Other Activities within the Ministry, 200,000.

Less: Inter Ministry adjustment, 50,000.

Training Incentives (\$49,896,475):

Algonquin College, 2,499,284; Cambrian College, 726,792; Campbell Soup Ontario Training Trust Fund, 100,000; Canada Packers Ontario Training Trust Fund, 100,000; Canadian Airlines International Terminal Training Trust Fund, 100,000; Canadian General Insurance Training Trust Fund, 100,000; Canadore College, 760,364; Centennial College, 2,533,139; Conestoga College, 2,532,501;

#### MINISTRY OF SKILLS DEVELOPMENT — Continued

Confederation College, 1,568,233; Durham College, 1,466,908; Economical Mutual Ontario Training Trust Fund, 100,000; Fanshawe College, 2,087,119; George Brown College, 3,857,343; Georgian College, 1,924,562; Humber College, 1,762,631; International Union of Operating Engineers Local 793 Training Trust Fund, 586,362; J. M. Schneider Ontario Training Trust Fund, 100,000; Labourers' International Union of North America Local 506 Training Trust Fund, 261,180; Lambton College, 674,366; Loyalist College, 632,624; Marks and Spencer Ontario Training Trust Fund, 100,000; Ministry of Industry, Trade and Technology, 1,742,050; Mohawk College, 2,846,129; Nestle Ontario Training Trust Fund, 100,000; Niagara College, 896,873; Northern Auto Scope Ltd., 211,350; Northern College, 1,003,156; Ontario Express Airline Pilot Training Trust Fund, 100,000; Sault College, 915,078; Seneca College, 3,704,395; Sheridan College, 2,935,660; Sir Sandford Fleming College, 784,208; St. Clair College, 1,891,966; St. Lawrence College, 1,816,761; Accounts under \$100,000 — 1,358,741.

Apprentice Tool Fund (\$5,016,700).

Access Programs (\$37,271,663):

Algonquin College, 1,258,110; Burlington Family Y.M.C.A. Youth Employment Services, 69,000; Centre for Youth Counselling Leading to Employment (Eglinton), 65,000; Cambrian College, 1,774,206; Canadore College, 686,438; Centennial College, 691,343; Conestoga College, 1,079,229; Confederation College, 839,713; Durham College, 983,075; Fanshawe College, 1,405,361; George Brown College, 2,593,983; Georgian College, 2,009,713; Halton and Peel Industries Training Advisory Committee, 201,942; Hamilton and District Labour Council, 208,595; Humber College, 1,392,802; Kent Industrial Training Advisory Committee, 88,066; Kingston Literacy, 156,000; Kingston Youth Employment Service, 10,000; Labour Council of Metro Toronto, 778,546; Lambton College, 309,153; Le Centre franco-ontarien de ressources en aplhabetisation, 125,000; Le Regroupement des groupes franco-phone d'alphabetisation populaire de l'Ontario, 132,000; Literacy Link in Eastern Ontario, 123,742; Loyalist College, 334,289; Metro Toronto Movement for Literacy, 198,603; Metro Toronto Reference Library, 19,500; Mohawk College, 1,423,635; Niagara College, 775,585; Northern College, 1,175,279; Ontario Literacy Coalition, 152,700; Ontario Federation of Labour, 1,123,950; Pembroke Youth Employment Counselling Centre, 30,000; Peterborough Employment Planning and Youth Counselling Centre, 15,000; Red Lake Youth Employment Counselling Centre, 15,000; Sault College, 617.951; Seneca College, 1.162.852; Sheridan College, 1.181.434; Sir Sandford Fleming College. 1,010,776; St. Christopher House, 79,400; St. Clair College, 1,272,392; St. Lawrence College, 804,618; Sudbury Youth Employment Service, 46,000; Windsor Unemployed Help Centre, 90,310; Accounts under \$100,000 — 8,761,372.

Ontario Training Corporation (\$6,800,000).

Transitions (\$2,493,947):

Algonquin College, 37,435; Cambrian College, 5,063; Canadore College, 1,695; Centennial College, 16,007; Conestoga College, 3,969; Confederation College, 4,354; Drake Computer Training, 104,863; Durham College, 16,497; Fanshawe College, 2,695; George Brown College, 43,451; Georgian College, 13,189; Humber College, 21,207; Lambton College, 2,385; Loyalist College, 3,487; Mohawk College, 14,211; Niagara College, 1,701; Northern College, 193; Sault College, 2,733; Seneca College, 19,817; Sir Sandford Fleming College, 2,137; St. Clair College, 10,367; St. Lawrence College, 7,391; Toronto School of Business, 351,542; Accounts under \$100,000 — 1,807,558.

Toyota Training Agreement (\$1,605,791): Conestoga College, 1,605,791.

Literacy Language Training Centre (\$500,000): Metro Toronto Reference Library, 500,000.

Environmental Youth Corps (\$8,162,253):

Ministries: Environment, 1,124,413; Natural Resources, 6,537,879; Northern Development and Mines, 173,219; Tourism and Recreation, 326,742.

Summer Experience Program (\$9,526,997):

Action Consultation-Emploi, 20,098; Alternative Youth Centre Employment, 14,579; Belleville Youth Employment Counselling Centre, 20,941; Burlington Family Y.M.C.A. Youth Employment Service, 18,544; Cardinal Youth Employment Services, 18,660; Centre Des Ressources Pour Jeunes, 27,250; Hearst Centre de Consultation, 14,470; Kingston Youth Employment Service, 20,464; Markdale and

#### MINISTRY OF SKILLS DEVELOPMENT — Continued

District Youth Employment Counselling Service, 18,179; Metro Toronto Movement for Literacy, 6,636; Ministries: Agriculture and Food, 905,770; Attorney General, 189,246; Citizenship, 354,735; College and Universities, 223,921; Community and Social Services, 690,290; Correctional Services, 101,450; Culture and Communications, 709,676; Education, 394,521; Environment, 151,524; Health, 264,707; Housing, 214,507; Industry, Trade and Technology, 3,097; Labour, 272,991; Municipal Affairs, 116,000; Natural Resources, 2,464,519; Northern Development and Mines, 142,675; Revenue, 102,800; Solicitor General, 138,483; Tourism and Recreation, 1,171,804; Nipigon-Red Rock District Youth Employment Counselling Service, 18,886; Nipissing District Youth Employment Service, 19,419; Parry Sound Youth Employment Service, 19,758; Pembroke Youth Employment Counselling Centre, 20,261; Red Lake Youth Employment Counselling Centre, 13,058; St. Catharines Youth and Community Employment Service, 30,921; Sudbury Youth Employment Service, 17,810; Youth Employment Assistance Program (Ottawa), 20,029; Youth Employment Teaming Centre, 16,841; Accounts under \$100,000 — 557,477.

## Youth Training and Employment (\$105,056,001):


Action Consultation-Emploi, 295,226; Algonquin College, 6.442,940; Alternative Youth Centre Employment, 351,829; Belleville Youth Employment Counselling Centre, 107,000; Brampton Youth Employment Centre, 268,156; Brantford and Brant County Youth Employment Counselling Centre, 657,167; Burlington Family Y.M.C.A. Youth Employment Service, 381,838; Cambrian College, 4,922,013; Canadore College, 1,919,484; Cardinal Youth Employment Services, 241,405; Centennial College, 1,757,409; Centre de Consultation (Hearst), 440,519; Centre Des Ressources Pour Jeunes, 83,000; Centre for Advancement in Work and Living Youth Employment Counselling Centre, 332,171; Centre for Youth Counselling Leading to Employment (Eglinton), 1,507,505; Centre for Youth Counselling Leading to Employment (Steeles), 342,767; Chatham-Kent Youth Employment Counselling Centre, 110,000; Conestoga College, 1,806,666; Confederation College, 3,385,996; Cornwall Youth Employment Counselling Centre, 1,050,075; Durham College, 1,673,820; Durham Youth Employment Service, 184,920; Employment Planning and Youth Counselling Centre (Peterborough), 674,668; Etobicoke Y.M.C.A. Youth Employment Service, 293,618; Fanshawe College, 2,344,102; George Brown College, 2,186,061; Georgian College, 4,531,268; Grey-Bruce Youth Employment Counselling Service, 1,054,263; Hamilton-Wentworth Youth Employment Centre, 707,691; Humber College, 1,207,608; Job Opportunities For Youth, 1,981,778; John Howard Society Youth Employment Counselling Centre (Oshawa), 724,106; Kingston Youth Employment Service, 940,702; Lambton College, 1,771,928; Loyalist College, 2,935,692; Lutherwood Youth Employment Counselling Centre, 523,736; Markdale and District Youth Employment Counselling Service, 237,747; Metro Toronto John Howard Society, 412,683; Ministries: Community and Social Services, 2,500,000; Education, 310; Mississauga Area Youth Employment Service, 380,334; Mohawk College, 2,880,087; Niagara College, 2,597,395; Nipigon-Red Rock District Youth Employment Counselling Service, 427,673; Nipissing District Youth Employment Service, 668,158; North Halton Y.M.C.A. Youth Employment Service, 225,356; North York Y.M.C.A. Youth Employment Service, 579,470; Northern College, 2,949,644; Ontario Federation of Indian Friendship Centres, 120,000; Operation Springboard Inc., 476,489; Oxford Youth Employment Service, 594,939; Parachute Youth Employment Centre (Toronto), 387,568; Parry Sound Youth Employment Service, 523,878; Pembroke Youth Employment Counselling Centre, 374,901; Red Lake Youth Employment Counselling Centre, 195,899; Regional Municipality of Ottawa Carleton Youth Employment Preparation Program, 190,905; Royal Bank of Canada, 3,299,104; Sault College, 3,158,489; Sault Ste. Marie Y.M.C.A. Youth Employment Service, 495,439; Scarborough Area Youth Employment Service, 353,833; Second Chance Youth Employment Centre (Guelph), 140,476; Seneca College, 1,276,131; Sheridan College, 2,269,748; Simcoe and District Youth Employment Counselling Centre, 176,528; Sir Sandford Fleming College, 3,720,987; St. Catharines Youth and Community Employment Service, 760,908; St. Christopher House (Toronto), 90,000; St. Christopher House Youth Employment Counselling Centre, 878,551; St. Clair College, 3,967,398; St. Lawrence College, 3,882,316; St. Stephen's Youth Employment Program, 674,928; Sudbury Youth Employment Service, 663,114; Thunder Bay Youth Employment Service, 624,963; Track Youth Employment Counselling Centre, 131,409; Tri-County Youth Employment Service (Tillsonburg), 273,302; Windsor Youth Employment Counselling Centre, 130,000; Woodgreen Employment Counselling Centre, 540,288; Workers' Compensation Board, 132,901; York Region Youth Employment Service, 467,473; Youth Employment Counselling Centre (Elgin-St. Thomas), 148,800; Youth Employment Assistance Headquarters (Brockville), 538,223; Youth Employment Assistance Program (Ottawa), 1,098,391; Youth Employment Service (Cambridge), 256,241; Youth Employment Service (Nepean), 507,650; Youth Employment Service (Toronto), 1,195,528; Youth Employment Teaming Centre (Burleigh Falls), 238,061; Youth Opportunities Unlimited (London), 529,786; 1988 Ontario Summer Employment Program, 4,332,001, Accounts under \$100,000 -1.246,346.

\$414,812,837

## MINISTRY OF SKILLS DEVELOPMENT — Concluded

Less: Recoveries from Other Ministries (\$5,875): Accounts under \$100,000 — 5,875.

Total Other Payments		386,619,470
Statutory (\$20,507)		
Minister's Salary (\$10,699)		
Hon. A. Curling		. 10,699
Parliamentary Assistant's Salary (\$9,808)		
J. Fawcett		
Summary of Expenditure		
Employee Benefits	3,091,726 4,056,268 1,024,866	



# MINISTRY OF THE SOLICITOR GENERAL

Hon. Steven Offer, Minister Hon. Ian Scott, Minister Hon. Joan Smith, Minister

#### DETAILS OF EXPENDITURE

#### Voted

### Salaries and Wages (\$308,113,321)

Temporary Help Services (\$1,206,548):

DGS Personnel, 62,997; Management Board of Cabinet, 294,982; The People Bank, 80,800 TOSI, 277,480; Accounts under \$40,000 — 490,289.

Less: Recoveries from Other Ministries (\$432,082):

Correctional Services, 171,244; Legislative Assembly, 127,777; Skills Development, 133,061.

## **Employee Benefits (\$53,856,444)**

Payments for: Canada Pension Plan, 3,824,117; Group Life Insurance, 658,258; Long Term Income Protection, 2,743,736; Ontario Health Insurance Plan, 3,143,875; Employer Health Tax, 1,546,341; Supplementary Health and Hospital Plan, 2,385,657; Dental Plan, 2,102,210; Public Service Pension Fund, 21,706,212; Unfunded Liability — Public Service Superannuation Fund, 1,882,190; Unemployment Insurance, 5,483,330.

Other Benefits: Maternity Leave Allowances, 195,349; Attendance Gratuities, 2,036,729; Severance Pay, 1,631,272; Death Benefits, 52,859; Voluntary Exit Options, 1,614,032.

Workers' Compensation Board, 2,768,916; Accidental Death Insurance, 168,813.

Less: Recoveries from Other Ministries (\$87,452).

#### Travelling Expenses (\$6,813,402)

Hon. S. Offer, 3,922; R. Kanter, 1,426; S. K. Lal, 7,506; R. R. Adams, 9,292; F. B. Ali, 8,945; K. P. Allen, 7,700; W. I. Arbing, 28,726; G. Armstrong, 8,072; P. Balog, 10,440; M. L. Banbury, 12,300; J. W. M. Bell, 9,727; G. D. Bihun, 8,351; D. G. Birrell, 7,679; J. F. Blazo, 14,265; H. J. Brachvogel, 13,507; C. F. Brennan, 9,434; J. A. Brook, 8,352; G. W. Brunton, 10,000; L. J. Burgess, 9,659; E. B. Burkeholder, 7,900; B. R. Burley, 11,500; D. Burton, 10,301; R. R. Burton, 40,550; M. A. Byrne, 8,838; K. Casey, 8,020; B. W. H. Chan, 14,031; P. Charlebois, 10,309; R. Charlebois, 13,346; P. D. Chayton, 9,038; J. G. Cole, 11,409; J. M. Cooper, 7,813; P. S. Cox, 8,854; S. D. Crane, 8,185; T. Croteau, 7,583; J. P. Crozier, 27,476; J. Cyr, 9,536; R. P. D'Antonio, 7,958; A. Dassanayake, 8,790; G. A. Davenport, 8,020; K. C. Deane, 8,955; J. Digiambattista, 7,751; M. Douglas, 10,521; W. D. Drinkwalter, 9,957; A. L. Dupuis, 11,868; O. P. Eddy, 20,463; F. T. Elbers, 10,092; R. G. Forsyth, 11,951; E. Fortin, 13,984; G. Fotia, 8,260; W. C. Frechette, 9,092; R. P. French, 8,062; R. T. Frolic, 11,643; D. C. Galloway, 8,386; F. L. Giffin, 11,482; R. W. Goodfellow, 9,775; K. P. Griffin, 21,840; M. Griffiths, 11,467; R. R. Guillenette, 11,784; R. G. Haines, 33,645; F. C. Hamelink, 13,283; W. B. Harrington, 9,587; D. J. Harrison, 12,556; J. H. Haveron, 9,081; R. H. Hodgson, 14,864; R. Huxter, 7,620; P. J. Jobe, 11,728; R. Jodouin, 10,624; J. Kajganich, 16,059; A. K. Kaknevicius, 8,417; G. A. Langner, 8,799; M. E. Lees, 7,608; R. Lock, 11,555; G. V. Lucas, 8,279; I. MacDiarmid, 15,393; A. F. Maksymchuk, 12,939; W. C. Marks, 15.003; J. E. McCormick, 8,647; S. McDonald, 8,397; R. McEwen, 10,861; M. T. McInerney, 11,481; B. McKinnon, 10,324; M. Mitzak, 7,579; I. Moftah, 12,513; D. O. Munn, 9,978; R. B. Negus, 9,657; T. A. Nicholls, 12,329; P. J. O'Brien, 11,535; J. D. O'Connor, 8,298; T. B. O'Grady, 8,939; L. Okmanas, 7,707; D. J. Olinyk, 12,680; L. Ottema, 8,310; R. R. Philippe, 7,868; R. H. Pilon, 7,901; K. H. Porter, 7,700; K. I. W. Reeves, 12,358; R. Reid, 11,202; D. A. Robbins, 9,491; D. W. Robinson, 14,528; E. W. Rowe, 10,488; J. B. Rupert, 8,083; G. E. Schenk, 7,835; M. Scott, 13,966; A. Shum, 9,390; C. L. Steer, 10,034; A. G. Stewart, 7,839; G. B. Sunstrum, 10,018; B. A. Thompson, 11,585; M. J. Thompson, 11,077; H. Tiernan, 8,546; J. K. Timmons, 7,953; G. E. Titley, 8,022; W. Trimble, 11,747; P. J. Valliere, 8,698; M. R. Vanzant, 9,323; J. E. Vincent, 18,643; R. Viola, 7,721; G. E. Walker, 8,215; H. K. Weir, 10,802; R. Welbourn, 11,755; J. R. Welsch, 13,311; J. Wigmore, 11,508; G. R. Witherell, 7,864; B. S. Yen, 14,003; S. Young, 12,211; E. Yzan, 8,064; Accounts under \$7,500 — 5,431,285.

## MINISTRY OF THE SOLICITOR GENERAL — Continued

## Other Payments (\$125,727,815)

- Materials, Supplies, etc. (\$122,065,813):
  - Aden Camera Ltd., 54,061; Aitken Motors Ltd., 626,123; Leo Alarie and Sons Ltd., 3,796,703; Alcohol Countermeasure Systems Inc., 67,829; Almonte Fire Trucks Ltd., 49,237; Amtelcom Inc., 82,259; B. F. Andrews Motors Ltd., 518,206; Anixter Canada Inc., 138,692; A-Portable Leasing Inc., 55,013; Arrowhead Motors, 369,479; Atlas Van Lines (Canada) Ltd., 41,384;
  - Barber Ellis, 46,313; Barrday, 60,090; Beatrice Foods Inc., 42,052; Belisle Autos Ltd., 322,697; Bell Canada, 2,271,388; Bell Helicopter Textron, 106,382; Bombardier Inc., 144,312; Boston's Ltd., 346,083; Bowdens Information Services Ltd., 118,935; Branview Ford Sales Ltd., 53,416; Breault's Motor Hotel, 87,738; British Auto Supply Company Ltd., 52,643; Bunt, Dr. D. G., 47,438; Business World, 97,825;
  - Cambrian Ford Sales (1975) Ltd., 272,571; Campbell Ford Sales Ltd., 592,549; Campbell Chevrolet Ltd., 83,981; Canaplan Ltd., 155,924; Canebsco Subscription Services, 51,058; Cango Petroleums Limited, 207,145; Canada News-Wire Ltd., 46,697; Canada Packers Inc., 41,662; Canada Post Corporation, 113,472; Canada Corps of Commissionaires, 209,071; Canadian Media Solutions Ltd., 60,865; Canadian Pacific Express Ltd., 82,156; Canadian Professional Munitions Ltd., 58,293; Canadian Tire Acceptance Limited, 264,700; Cass, Dr. E., 73,901; C-I-L Inc., 254,136; City of London Police Force, 119,986; City Motors, 205,842; City of Timmins, 43,935; CNCP Telecommunications, 434,459; Cole Division Joyce Furniture Inc., 98,490; Town of Collingwood, 51,171; Colonial Chev-Olds Ltd., 236,116; Compugen Systems Ltd., 180,401; Compu-Redi, 54,158; Computerland, 178,670; Corporation of the City of Nepean, 48,166; Coventry Associates, 141,054; Crosstown Oldsmobile Chevrolet Ltd., 82,870; Crowntek Business Centres Inc., 705,049; Croydon Furniture Systems Inc., 70,073; Custom Bullets and Ammunition, 42,424;
  - Dale and Company Limited, 250,000; Danco Business Products, 48,777; Decal Industries Incorporated, 53,649; Deck, Dr. John H. N., 46,709; Deloitte Haskins and Sells, 41,149; Dependable Truck and Tank Limited, 43,293; Dickson, Dr. James, 60,409; Dictaphone Canada Limited, 238,448; Dominion Motors (Thunder Bay) Ltd., 44,175; Durham Regional Police Force, 59,976;
  - Eastside Chevrolet Oldsmobile Ltd., 171,437; Electro Sonic Inc., 60,133; Esso Petroleum Canada, 1,882,885; Euler Motors Ltd., 88,852; Exclusive Communications Inc., 55,264; The Executive Program, 55,600;
  - Federated Co-operatives Limited, 67,012; Firestone Canada Inc., 887,303; Flynn, Dr. K., 40,878; Roy Foss Motors Ltd., 207,989; Freeway Ford Sales Ltd., 175,883;
  - G. B. Catering Service Limited, 318,974; Giles Chevrolet Oldsmobile Ltd., 665,529; Glenayre Electronics Ltd., 74,857; Global Upholstery Company Ltd., 162,142; Gloucester, 47,141; Golden Bay Sportswear Ltd., 337,965; Goodyear Canada Inc., 140,239; Grand and Toy, 51,971;
  - Hamilton Civic Hospital, 177,903; Hansler Smith Limited, 54,005; Ronald H. Harrison and Associates Limited, 44,615; Henry's, 61,350; Hewlett Packard, 210,618; Hickeson-Langs Supply Company, 109,052; Holland Chevrolet Oldsmobile Inc., 446,619; Hotrum Motors Cars Ltd., 242,681; Huronia Ford Sales Ltd., 472,318; Husky Oil Marketing, Ltd., 335,381;
  - International Business Machines Canada Ltd., 1,813,931; The Ideal Printing Company Ltd., 57,234; Inter-City Papers Limited, 194,847; International Behavioural Consultants Limited, 44,643; Isaac, Dr. R. 46,182;
  - Jaffe, Dr. F. A., 90,396; J.B. Marketing, 102,465; Jeelick Incorporated, 84,243; Jones, Dr. A. E., 60,762;
  - Kallie, Dr. N. R., 48,989; Kam Motors Limited, 362,191; Dan Kane Chevrolet Oldsmobile Cadillac Ltd., 669,845; Kantola Motors Ltd., 364,014; King, Dr. E. P., 44,109; Kirkpatrick's Leather Products, 41,958; Kitchener Aero Avionics, 103,233; Kopytek, Dr. S., 55,020;
  - Lancaster Business Forms Canada Ltd., 58,532; Leblanc and Royle Telcom Inc., 7,115,391; Lloyd Libke Police Sales, 248,483; Lisle-Kelco Ltd., 48,854; Lovering, Dr. J. D., 51,446;
  - MacEwen Fuels Ltd., 72,267; MacKinnon and Bowes Ltd., 96,394; MacLean Hunter Paging, 79,027; MacPherson Chevrolet Oldsmobile Cadillac Inc., 181,587; McAuliffe, Dr. D., 208,509; Maher Contract Sales, 298,294; Marketing and Promotion Group, 175,964; William McCarthy GM Ltd., 196,243; McColl-Frontenac Inc., 1,070,678; McWilliams Cartage Limited, 43,537; Mechron Energy Ltd., 2,546,209; Mercury Marine Limited, 79,815; Merol Constructors Ltd., 71,935; Metropolitan Toronto Police, 421,432;

#### MINISTRY OF THE SOLICITOR GENERAL - Continued

Microview Canada, 72,073; Miller Maki In Trust, 78,878; Milton, Dr. M. E., 106,191; Ministries: Attorney General, 591,367; Government Services, 6,829,818; Management Board of Cabinet, 322,960; Natural Resources, 1,325,074; Transportation, 175,935; Treasury and Economics, 296,023; Carol V. Montagnes Donald G. Thom In Trust, 150,000; Motorola Limited, 3,200,091; M S A Canada, 72,674; Muir Cap and Regalia Ltd., 78,027; Murray and Courtis In Trust, 125,933; Mustang Industries Inc., 57,627;

- Naiberg, Dr. M. B., 133,811; Town of Nepean, 45,516; Nethercott Chev Olds Ltd., 419,566; Niagara Relocatable Building Ltd., 43,530; Roy Nichols Mtr. Ltd., 415,254; R. Nicholls Distributors Inc., 115,763; Norman Binding Corp., 52,645; Northern Telephone Limited, 111,025; Northern and Central Gas, 47,855; Northern Stores Inc., 62,813; Northern Miner Press Limited, 135,332; North York Chev Olds Ltd., 1,288,512;
- Office Equipment Inc., 55,120; OLCO Petroleum Group Inc., 115,932; Old Mill Pontiac Buick GMC Ltd., 209,276; Olivetti Canada Limited, 2,390,042; Ontario Chrysler Limited, 105,104; Ontario Hydro, 139,125; City of Ottawa, 91,332;
- Pan, Dr. P. D., 53,491; Pantelecom Consortium Association, 4,642,774; Peat Marwick Consulting Group, 72,967; Regional Municipality of Peel, 180,704; Perfect Printing Company Ltd., 286,742; Perfection Shirt Inc., 241,062; Perth Motors 1955 Ltd., 444,190; City of Peterborough, 52,007; Petro-Canada Products, 2,427,611; Pioneer Petroleums, 224,769; Pitney Bowes, 59,792; Plaza Pontiac Buick Ltd., 101,848; Port Arthur Motors Ltd., 146,560; Pro Safety Accessories Inc., 40,882; Purolator Courier Ltd., 58,892;

Ted Ouinn Marine Limited, 72,884:

- Doane Raymond, 148,750; Receiver General for Canada Post, 78,756; Receiver General for Canada, Department of Communications, 260,855; Receiver General for Canada, Supply and Services, 91,178; Reed Stenhouse Limited, 1,855,325; Reff Incorporated, 58,661; Regional Municipality of Sudbury, 59,406; Regional Municipality of Niagara, 42,568; Regional Municipality of Halton, 153,939; Reliance Telecommunication Products Ltd., 76,592; Ritchie, Dr. R. G., 67,479; Richmond Tower Ltd., 145,779; Ricoh Corporation Canada Ltd., 41,526; Robertson Motors (1972) Limited, 531,707;
- Paul Sadlon Motors Inc., 158,362; Safeco Manufacturing Limited, 53,861; Safety Supply Canada Ltd., 208,466; Saffer Advertising Inc., 77,706; Sainthill Levine Uniforms of Canada Ltd., 890,868; Satellite Sewn Products, 49,947; Sault Ste. Marie Police Force, 80,452; Scarborough Utilities, 40,346; William Scully Ltd., 68,900; Sepp, Dr. H., 102,875; Shell Canada Ltd., 1,921,095; Shuriken Distributors Inc., 78,436; Soo Van and Storage, 90,996; Spectra-Physics Inc., 42,404; Standard Auto Glass Limited, 109,730; Standard Aero Limited, 184,903; Steeles Camera, 53,477; St. John Ambulance (Ontario Council), 50,992; George Stockfish Ford Sales, 140,585; Storz Canada, 47,327; Sunoco Inc., 650,553; Sunys Petroleum Inc., 67,733; Swish Maintenance Limited, 226,018;
- Tandem Computers Canada Ltd., 2,531,359; Taylor, Dr. M., 52,991; Tepperman, Dr. P. B., 55,853; Texaco Canada Inc., 799,910; Texcan Cables Ltd., 50,528; Thomas Electronic Security, 57,045; Thorne Ernst and Whinney Associates, 76,098; City of Thunder Bay Police Force, 56,789; Timmins Garage Company Ltd., 56,383; Tippet-Richardson Limited, 47,440; Toronto Central Services, 76,866; Tomlinson Pontiac Buick, 60,350; Top Valu Gasmarts, 55,090; Toshiba of Canada Ltd., 160,559; Total Office Systems Ltd., 42,805; Treck/Hall Photographics, 94,852; Tribar Industries of Radaresearch Inc., 148,595; Trillium Footwear Company Ltd., 105,575;
- Ultramar Canada Inc., 311,398; Uniroyal Goodrich Canada Inc., 107,688; United Co-operatives of Ontario, 110,924; United Van Lines, 78,574;

Varian Canada Inc., 97,143; Vistek Limited, 164,073; VPlus, 57,319;

Walkerton Motor Sales Ltd., 184,969; Walsh, Dr. J. M. and Associates, 85,038; P. J. Ward Associates Ltd., 76,078; Regional Municipality of Waterloo, 60,410; Wildwood Ford Sales, 328,433; Wills Transfer Ltd., 179,596; Wilson Chevrolet Oldsmobile Ltd., 273,846; Winmac Electronics Limited, 52,379; G. H. Wood and Company Ltd., 40,019;

Xerox of Canada Ltd., 436,346;

York Regional Police, 65,737;

## MINISTRY OF THE SOLICITOR GENERAL - Concluded

Carl Zeiss Canada, 181,179; Zeppelin Production Services, 43,708; Accounts under \$40,000 —36,386,733.

Less: Recoveries from Other Ministries (\$2,025,890):

Community and Social Services, 330,000; Consumer and Commercial Relations, 115,192; Correctional Services, 377,158; Culture and Communications, 58,416; Legislative Assembly, 146,603; Management Board of Cabinet, 88,993; Ontario Women's Directorate, 606,320; Skills Development, 138,483; Treasury and Economics, 88,471; Accounts under \$40,000 — 76,254.

Grants, Subsidies, etc. (\$5,687,892):

Grants (\$3,356,528):

Canadian Wood Energy Institute, 151,300; Municipality of Metropolitan Toronto, 485,504; Municipal RIDE Program, 995,089; Ontario Association of Chiefs of Police, 141,349; Ontario Extrication Program, 252,816; Ontario Society for the Prevention of Cruelty to Animals, 125,000; Sexual Assault Centres, 1,205,470.

Emergency Operations (\$2,331,364):

City of Nanticoke, 234,086; Ministry of Natural Resources, 480,000; Regional Municipality of Haldimand Norfolk, 875,130; Accounts under \$100,000 — 742,148.

Total Other Payments		5,727,815
----------------------	--	-----------

## Statutory (\$2,994,588)

## Minister's Salary (\$26,791)

Hon. Steven Offer	August 2, 1989 to March 31, 1990	21,050
Hon. Joan Smith	April 1, 1989 to June 5, 1989	5,741

### Parliamentary Assistant's Salary (\$9,405)

C. Nicholas	October 10, 1989 to March 31, 1990	4,649
R. Kanter	April 1, 1989 to September 24, 1989	4,756

### The Ministry of Treasury and Economics Act (\$2,804,245)

Sundry Payments	5 ,	4,245
-----------------	-----	-------

## Hearings under the Police Act (\$153,697)

Sundry Payments	
-----------------	--

### Payments under the Police Act (\$450)

77' 1 D .: 0 : 7	
Hinkson Reporting Services Inc.	 50

#### Summary of Expenditure

### Voted

Salaries and Wages	308,113,321
Employee Benefits	53,856,444
Travelling Expenses	6,813,402
Other Payments	125,727,815

# MINISTRY OF TOURISM AND RECREATION

Hon. K. Black, Minister Hon. H. P. O'Neil, Minister

## **DETAILS OF EXPENDITURE**

#### Voted

#### Salaries and Wages (\$34,356,149)

Temporary Help Services (\$790,760):

DGS Group, 120,004; Linda Kaye and Associates Inc., 40,722; Management Board of Cabinet, 469,145; Accounts under \$40,000 — 160,889.

Less: Recoveries from Other Ministries (\$668,491):

Northern Development and Mines, 134,814; Skills Development, 447,553; Treasury and Economics, 86,124.

## Employee Benefits (\$4,838,751)

Payments for: Canada Pension Plan, 513,480; Group Life Insurance, 53,516; Long Term Income Protection, 227,677; Ontario Health Insurance Plan, 323,914; Employer Health Tax, 130,975; Supplementary Health and Hospital Plan, 238,463; Dental Plan, 175,691; Public Service Pension Fund, 1,630,383; Unfunded Liability — Public Service Superannuation Fund, 185,125; Unemployment Insurance, 726,958.

Other Benefits: Maternity Leave Allowances, 75,142; Attendance Gratuities, 52,775; Severance Pay, 204,156; Voluntary Exit Options, 176,723; Miscellaneous Employee Benefits, 18,180.

Workers' Compensation Board, 128,426.

Less: Recoveries from Other Ministries (\$22,833):

Northern Development and Mines, 4,834; Skills Development, 14,291; Treasury and Economics, 3,708.

### Travelling Expenses (\$1,531,869)

D. B. Tully, 16,563; R. Antaya, 8,275; L. Arnold, 10,534, G. Bell, 12,387; B. Benn, 8,686; I. Brand, 7,923; D. R. Clarke, 7,808; D. Cook, 7,951; S. C. Courtney, 19,760; J. M. Cruickshank, 19,240; B. Fallen, 7,997; T. Fink, 7,764; M. Furlong, 19,273; M. Gagnon, 10,474; A. Gardner, 8,558; D. Gertler, 9,596; E. Halfpenny, 15,113; G. Holman, 11,205; G. K. Houlahan, 9,457; R. E. Hudson, 9,275; H. J. Hughes, 8,169; P. Jackman, 26,391; J. T. Johnston, 16,106; V. Kameda, 11,071; A. Kinsella, 10,034; S. A. Kell, 15,448; R. Lamarre, 7,646; M. Lawley, 9,049; J. Legal, 11,122; C. V. Malcolm, 8,613; A. E. McCall, 15,253; M. McLaughlin, 11,045; C. Melnike, 9,087; R. Merwin, 10,307; D. Murphy, 7,663; D. Parthenais, 11,987; J. H. Payne, 7,691; J. Pinkey, 10,063; D. B. Pritchard, 9,051; T. Rankin, 9,532; S. Rockel, 7,545; D. Ross, 8,547; M. Ruby, 15,297; J. Shuttleworth, 10,925; G. Smitherman, 8,010; I. Steingaszner, 9,029; A. Sutton, 11,466; T.D. Vanwagoner, 16,485; M. A. Walker, 10,901; G. Warren, 9,204; G. L. Webber, 10,875; A. Weber, 17,855; M. W. Wozny, 8,158; R. Zizman, 12,036; Accounts under \$7,500 — 922,369.

### Other Payments (\$146,624,786)

Materials, Supplies, etc. (\$47,484,420):

Abbott Jenkins Design Group, 51,719; R. J. Adduci, 54,825; Alltour Marketing Support Services, 167,967; AMK Investment Ltd., 243,144; Angus Reid Group of Companies, 255,500; Antistics Ltd., 52,800; Apple Canada Inc., 46,169; Artistic Restaurant Equipment, 106,119; Baron Looseleaf and Office Products Inc., 61,160; Beaver Foods Ltd., 71,166; Bell Canada, 1,189,705; Bookstore Coaching Association Canada, 176,784; Bowne of Toronto Inc. 95,357; Bradford JAJ Productions Ltd., 65,331; T. Britt, 58,369; Burns and Company, 95,438; Canada Market Research Ltd., 100,000; Canada News-Wire Limited, 53,468; Canada Post Corporation Banking and Cash Management, 377,811; Canada's Capital Visitors and Convention Bureau, 60,506; Canadian Media Solutions Ltd., 2,858,087; Canadian Pacific Express and Transport Ltd., 82,796; Canadian Parcel Delivery, 384,232; Centre For High Performance, 43,196; Cliff and Walters Lithographic Company Ltd., 139,940; Coaching Association of Canada Ltd., 44,473; Commercial Impressions Inc., 43,234; Compugen Systems Ltd., 167,481; Computerland, 75,006; Concord Graphics Inc., 56,948; Conference Board of Canada, 83,730; Coopers and Lybrand Consulting Group, 57,000; Creative Stock Photography Agency Ltd., 120,481; Crowntek Business Centres Inc., 441,945; D and S Ad Speciality, 42,381; Dale and Company Ltd., 274,418; Daytech Manufacturing Ltd., 224,253; Del/Charters Litho Inc.,

#### MINISTRY OF TOURISM AND RECREATION — Continued

200,245; DGS Group, 76,965; Digital Equipment of Canada, 549,082; Econometric Research Ltd., 128,684: Economic Planning Group of Canada, 71,573; Edgerton-Baker Fuels, 73,325; Edwards Ford Sales (Kingston) Ltd., 54,327; Entré Computer Centre, 443,463; Environics Research Group Ltd., 169,934; Friends of Sainte-Marie, 48,891; General Audio Visual Inc., 56,594; Gilmore and Associates, 415,997; Globe Graphic Communications Inc., 79,332; Granx Inc., 54,707; Graphic Specialties Ltd., 108,373; Heritage Press Ltd., 81,312; Hyndman Cheese Ltd., 46,660; Imperial Press Ltd., 132,194; Impressions Canada Inc., 80,457; John W. Henderson and Associates Marketing and Advertising, 106,784; Kennedy Park Print and Lithographic Ltd., 46,358; King West Communications, 818,101; Laidlaw Waste Systems, 114,676; Lawrence Finn and Associates Ltd., 90,083; LGL Ltd., 62,036; J. A. Light, 50,268; Lynx Technical Services Ltd., 120,417; MacEwen Fuels Ltd., 48,983; Mallon's Adversiting Agency, 54,541; Manufacturer Finance Programs Ltd., 700,000; Market Facts of Canada Ltd., 86,850; McLaren Morris and Todd Ltd. Lithographers, 315,983; Media Buying Services Ltd., 723,577; Mediaplus Advertising, 258,344; Metropolitan Toronto Convention and Visitors Association, 136,281; Microspec Systems Inc., 64,783; Ministries: Attorney General, 122,464; Culture and Communications, 470,153; Government Services. 1,405,659; Industry, Trade and Technology, 2,139,342; Management Board of Cabinet, 227,114; Natural Resources, 41,295; Transportation, 1,862,497; Neucom Management Systems Inc., 139,007; Northern Ontario Tourist Outfitters Association, 148,964; Office Equipment Company of Canada, 64,495; Old Fort William Volunteer Association, 120,858; Ontario Hydro, 352,721; Ontario Ski Resorts Association, 43,250; P. Lawson, 51,929; Participation, 45,457; A. L. Salmon, 48,486; Pinkertons of Canada, 103,273; Planet Typographic Art, (The), 111,498; Pulsar Printing Ltd., 58,886; RBW Graphics, 492,199; Reactor Art and Design Ltd., 94,353; Receiver General for Canada, 222,553; Records and Information Management Services Inc., 56,018; Reff Inc., 232,798; Resorts Ontario, 364,117; J. Rezny, 54,334; Rolling Thunder Theatre, 55,125; Ruston/Tomany and Associates Ltd., 59,382; S. Patey (London) Ltd., 52,998; Saint Joseph Printing Ltd., 893,856; Sheldon M. Kasman Ltd., 116,956; Schell Electric Vehicles Ltd., 104,242; Sheraton Centre, 46,125; Southam Murray Printing, 53,955; Thompson Ahern and Company Ltd., 71,551; Thompson Lightstone and Company Ltd., 80,000; Thunder Bay Hydro, 99,093; Time Machine Tours Ltd., 42,181; T. Armstrong, 45,810; TPF and C Ltd., 49,078; Upper Valley Dodge Chrysler Ltd., 69,579; Vancouver Trade, 86,770; Vickers and Benson Company Ltd., 10,738,917; Village Treats, 54,250; Wang Canada, 70,754; Westinghouse Canada Inc., 40,162; Westprint, 86,524; James Worrall, 65,000; Xerox Canada Inc., 173,048; Accounts under \$40,000 — 12,085,995.

Less: Recoveries from Other Ministries (\$2,023,770):

Northern Development and Mines, 1,898,965; Skills Development, 18,671; Treasury and Economics, 106,134.

Grants, Subsidies, etc. (\$99,140,366):

Miscellaneous Non-Statutory Grants, 27,500.

Experience Program (\$859,700):

Algoma-Kinninabi Travel Association, 29,252; Almaguin-Nipissing Travel Association, 32,987; Blind River Town, 923; Central Ontario Travel Association, 45,613; Cochrane Timiskaming Travel Association, 31,866; Eastern Ontario Travel Association, 50,146; Hearst Town, 897; Kasabonika Lake Indian Bank, 1,493; Kingfisher Lake Band, 897; Kingston City, 2,732; Nepean City, 5,413; Niagara and Mid-Western Ontario Travel Association, 54,569; Nipigon Town, 1,717; Ontario Group Fitness Office, 2,602; Rainbow Country Travel Association, 35,293; Rainy River Band, 1,990; Sioux Lookout Town, 1,493; Sioux Narrows Township, 1,990; Southwest Ontario Travel Association, 36,385; Sturgeon Fall Town, 2,459; Temagami Township, 2,564; Thunder Bay Ski Jumps, 4,322; Accounts under \$100,000—512,097.

Less: Recoveries from Other Ministries (\$859,700): Skills Development, 859,700.

Grants for Environmental Youth Corps '89 (\$158,829):
Ontario Place Corporation, 2,998; Accounts under \$100,000 — 155,831.

Less: Recoveries from Other Ministries (\$158,829): Skills Development, 158,829.

Tourism Redevelopment Incentive Program (\$4,381,201):

Eastern Ontario Development Corporation, 1,897,526; Northern Ontario Development Corporation, 890,144; Ontario Development Corporation, 1,593,531.

#### MINISTRY OF TOURISM AND RECREATION - Continued

Canada/Ontario Tourism Development Agreement (\$142,548): Accounts under \$100.000 — 142.548.

Less: Recoveries from Other Ministries (\$142,548): Treasury and Economics, 142,548.

Grading Assistance Program (\$177,829):

Eastern Ontario Development Corporation, 22,500; Northern Ontario Development Corporation, 48,400; Ontario Development Corporation, 106,929.

Hamilton Waterfront Development (\$30,918): Accounts under \$100,000 — 30,918.

Executive Committee National Bidsteering Committee Expo 2000, 350,000.

Tourism Ontario (\$170,000):

Tourism Ontario Incorporation, 170,000.

Ontario Place Corporation (\$7,237,100): Ontario Place Corporation, 7,237,100.

Ontario Trillium Foundation (\$17,000,000):
Ontario Trillium Foundation, 17,000,000.

Grants to Ottawa Congress Centre (\$380,000): Ottawa Congress Centre, 380,000.

St. Lawrence Parks Commission (\$21,912): Accounts under \$100,000 — 21,912.

Research Grants (\$77,400):

University of Waterloo, 30,500; Accounts under \$100,000 — 46,900.

Grants for Non-Profit Camps (\$26,495): Accounts under \$100,000 — 26,495.

Recreational Development (\$407,327):

Burlington City, 1,225; Kitchener City, 25,000; Toronto City, 3,000; Sarnia, 352; Theatre Ontario, 105,000; TV Ontario, 100,000; Waterloo City, 1,500; University of Waterloo, 20,000; Accounts under \$100,000 — 151,250.

Provincial Sports Organizations (\$8,397,816):

Boxing Ontario, 132,718; Canadian Figure Skating Association, 265,652; Canoe Ontario, 223,828; Federation of Broomball Association, 107,918; Field Hockey Ontario Association, 190,124; Hockey Development Centre of Ontario, 560,905; Judo Ontario, 112,691; Ontario Amateur Basketball Association, 200,552; Ontario Amateur Football Association, 143,714; Ontario Amateur Wrestling Association, 178,805; Ontario 5pin Bowlers Association, 187,118; Ontario Badminton Association, 165,343; Ontario Curling Federation, 128,743; Ontario Cycling Federation, 106,145; Ontario Equestrian Federation, 174,578; Ontario Gymnastic Federation, 411,698; Ontario Lacrosse Association, 161,678; Ontario Physical and Health Education, 135,000; Ontario Ringette Association, 129,406; Ontario Rowing Association, 145,302; Ontario Rugby Union, 107,472; Ontario Sailing Association, 298,781; Ontario Ski Council, 796,022; Ontario Soccer Association, 277,879; Ontario Speed Skating Association, 112,863; Ontario Synchronized Swimming, 125,019; Ontario Tennis Association, 251,467; Ontario Track and Field Association, 246,944; Ontario Volleyball Association, 188,005; Ontario Water Polo Association, 87,486; Softball Ontario, 115,657; Sport for Disabled-Ontario, 46,089; Squash Ontario, 121,295; Swim Ontario, 477,716; Accounts under \$100,000 — 1,283,203.

Ontario Sports Centre (\$3,304,000): Ontario Sports Centre, 3,304,000.

#### MINISTRY OF TOURISM AND RECREATION — Continued

Sports Services Unit (\$407,810):

Ontario Sports Centre, 400,310; Accounts under \$100,000 — 7,500.

Financial Assistance For Special Sports Activities and Fitness Programs (\$1,794,273):

Barrie City, 225,000; Boxing Ontario, 1,600; Brampton City, 1,024; Canadian Figure Skating Association — Ontario, 2,000; Canoe Ontario, 23,000; Field Hockey Ontario, 11,000; Kitchener City, 225,000; London Public Utilities Commission Recreation Department, 45,000; Nepean City, 20,000; Ontario Spin Bowlers Association, 2,500; Ontario Amateur Football Association, 2,500; Ontario Amateur Wrestling Association, 26,000; Ontario Cycling Association, 2,250; Ontario Equestrian Association, 1,000; Ontario Group Fitness Office, 359,449; Ontario Lacrosse Association, 1,500; Ontario Ringette Association, 450; Ontario Rowing Association, 5,000; Ontario Rugby Union, 230; Ontario Sailing Association, 10,000; Ontario Ski Council, 44,000; Ontario Soccer Association, 45,306; Ontario Sport Centre, 35,000; Ontario Tennis Association, 3,750; Ontario Track and Field Association, 54,000; Sport for Disabled-Ontario, 63,500; Swim Ontario, 24,000; University of Ottawa, 120,000; Accounts under \$100,000 — 440,214.

Sports Safety Grants (\$560,897):

Boxing Ontario, 200; Canoe Ontario, 4,700; Hockey Development Centre of Ontario, 121,711; Ontario Amateur Football Association, 10,000; Ontario Curling Federation, 2,000; Ontario Equestrian Association, 1,300; Ontario Gymnastic Association, 4,000; Ontario Ringette Association, 6,650; Ontario Ski Council, 14,000; Ontario Soccer Association, 1,500; Ontario Speed Skating Association, 8,250; Ontario Sport Centre, 255,000; Ontario Synchronized Swimming, 8,000; Ontario Volleyball Association, 5,700; Softball Ontario, 1,750; Sport for Disabled-Ontario, 2,500; Swim Ontario, 3,000; Accounts under \$100,000 — 110,636.

Grant to Toronto/Ontario Olympic Council, 1,223,000.

Thunder Bay Ski Jumps, 1,286,500.

St. Clair Parkway Commission, 739,051.

Lottery Capital Grants (\$28,000,000):

Aguasabon Golf Club, 184,250; Ajax Town, 546,772; Amherstburg Town, 92,089; Aurora City, 78,203; Barry City, 137,994; Barry's Bay Village, 148,044; Bearskin Lake Band, 174,800; Benfica House of Toronto, 100,000; Brampton City, 412,866; Brampton Rugby Football Club, 118,233; Brantford City, 268,068; Burlington City, 33,977; Chatham City, 516,283; Chevaliers de Colomb, 587,540; Collingwood, 55,000; Cumberland Township, 1,067,700; Davenport-Perth Neighbourhood, 159,422; Elma Township, 466,924; Englehart Town, 106,250; Essex Town, 100,000; Frankford Village, 112,321; Galway-Cavendish Township, 150,000; Gananoque Town, 150,000; Georgina Town, 429,333; Grand Valley Village, 264,000; Havelock Village, 200,000; Hellenic Canadian Commission of Ottawa; 200,000; Hilton Beach Village, 137,350; Kasabonika Lake Indian Band, 152,220; Kenora Town, 128,651; Kingfisher Lake Band, 107,885; Kingston City, 150,000; Kirkfield and Dist Lions Club, 199,575; Kitchener City, 740,105; Lake of The Woods Soccer Association, 466,985; Lavant Dalhousie and North Sherbrooke, 123,614; Little Current Town, 212,617; London Public Utilities Commission Recreation Department, 950,000; Marathon Town, 90,000; McKellar Township, 350,500; Metropolitan Toronto Parks, 100,000; Milton Town, 433,500; Mississauga City, 370,033; Navan Curling Club Incorporated, 250,000; Nepean City, 775,000; Niagara Falls City, 243,333; Nipigon Township, 6,425; North Bay City, 75,000; North York City, 670,652; Oakville Town, 741,274; Ojibway Golf/Curling Club, 150,000; Optimist Club of Niagara Falls, 255,000; Oshawa City, 453,839; Osnaburg Band, 230,500; Pembroke City, 95,000; Peterborough City, 75,000; Pickering Town, 228,333; Pittsburg Town, 209,074; Port Colbourne City, 17,904; Prescott Town, 177,613; Rainy River Band, 189,746; Richmond Hill Town, 398,000; Royal Canadian Airforce Association 438.A, 143,098; Sarnia City, 31,773; Sault Ste. Marie City, 150,000; Scarborough City, 157,384; Shoal Lake Band, 135,500; Sturgeon Falls Town, 117,000; Sudbury City, 139,063; Sudbury Curling Club, 136,761; Teen Ranch, 332,140; Thunder Bay City, 503,352; Thorold City, 71,445; Tiverton Village, 455,066; Toronto City, 1,334,904; Trenton Senior Citizens Club 1, 132,250; Vaughan Town, 142,318; Waterloo City, 100,000; Whitby Town, 434,113; Windsor City, 733,000; Accounts under \$100,000 — 5,936,036.

Eastern Ontario Tourism Grant Program (\$443,120): Pembroke City, 37,500; Accounts under \$100,000 — 405,620.

#### MINISTRY OF TOURISM AND RECREATION - Continued

Northern Ontario Tourism Information Centres Program (\$3,444,439):

North Bay City, 70,000; Timmins Chamber of Commerce, 124,000; Blind River Town, 323,391; Cochrane Town, 154,275; Foley Town, 508,647; Hearst Town, 152,829; Ignace Township, 245,924; Latchford Town, 125,000; Little Curren Town, 266,649; Marathon Corporation, 123,869; Marathon Town, 30,000; Mattawa Town, 123,750; Michipicoten Town, 519,350; Nipigon Town, 200,069; Sioux Lookout Town, 125,000; Sioux Narrows Municipality, 109,150; White River Town, 125,000; South River and Area Chamber, 117,536.

Less: Recoveries from Other Ministries (\$3,444,439): Northern Development and Mines, 3,444,439.

Community Waterfront Development (\$1,942,970):

Cobourg Town, 250,000; Collingwood Town, 48,000; Georgina Town, 2,000; Leamington Town, 151,665; Lindsay Town, 201,247; Longlac Town, 225,000; Port Colborne City, 500,000; Sarnia City, 250,000; Temagami Town, 150,000; Accounts under \$100,000 — 165,058.

Parks Assistance Act (\$403,966):

Amherstburg Town, 37,500; Collingwood Town, 34,955; Pembroke City, 4,750; Peterborough City, 27,618; Temegami Township, 5,625; Windsor City, 6,176; Accounts under \$100,000 — 287,342.

Grants to Municipal Programs of Recreation (\$5,123,689):

Ajax Town, 5,820; Amherstburg Town, 6,300; Blind River Town, 6,000; Brampton City, 5,820; Burlington City, 5,820; Chatham City, 5,820; Cobourg Town, 6,300; Collingwood Town, 6,300; Elma Township, 6,000; Essex Town, 6,300; Frankford Village, 6,000; Galway Cavendish, 6,000; Gananoque Town, 6,000; Georgina Town, 6,300; Grand Valley, 6,000; Havelock Village, 6,000; Hearst Town, 6,300; Hilton Beach Village, 6,000; Kingston City, 5,820; Kitchener City, 5,820; Lavant Dalhousie and Sherbrooke, 6,000; Leamington Town, 6,300; Lindsay Town, 6,300; Longlac Town, 6,000; Marathon Town, 6,300; Ministry of Northern Development and Mines, 131,842; Nepean City, 5,820; Nepean Town, 5,820; Nipigon Town, 6,000; North Bay City, 5,820; North York City, 5,820; Oshawa City, 5,820; Pembroke City, 6,300; Peterborough City, 5,820; Pickering Town, 5,820; Pittsburg Town, 6,300; Port Colborne City, 6,300; Richmond Hill Town, 5,820; Sarnia City, 5,820; Sault Ste. Marie City, 5,820; Scarborough City, 5,820; Sioux Narrows Township, 6,000; Sturgeon Falls Town, 6,300; Sudbury City, 5,820; Temagami Township, 6,000; Thorold City, 6,300; Thunder Bay City, 5,820; Whitby Town, 5,820; Accounts under \$100,000 — 4,679,967.

Lottery Program Grants (\$10,998,500):

Amateur Basketball Association, 18,089; Amateur Wrestling Association, 40,605; Aurora City, 60,000; Badminton Association, 43,738; Boxing Ontario, 6,313; Burlington City, 105,000; Canadian Figure Skating Association, 74,143; Canoe Ontario, 34,268; Chatham City, 82,582; Chevaliers de Colomb-Hearst, 17,735; Cycling Association, 35,063; Equestrian Federation, 82,897; Field Hockey Ontario, 27,051; Georgina Town, 24,000; Gymnastic Federation, 57,934; Hockey Development Centre, 113,589; International Sporting Press Association, 125,000; Judo Ontario, 57,565; Lake of The Woods Soccer Association, 2,660; Metropolitan Toronto Parks, 51,759; Mississauga City, 82,097; Navan Curling Club Incorporated, 28,563; Nepean City, 39,183; Nipigon Town, 18,750; North Bay City, 2,642; North York City, 182,473; Ontario Amateur Football Association, 109,833; Ontario Curling Federation, 127,245; Ontario Federation of Schools, 160,000; Ontario Lacrosse Association, 76,287; Ontario Physical and Health Association, 52,000; Ontario Ringette Association, 70,408; Ontario Ski Council, 266,090; Ontario Tennis Association, 42,713; Ontario Track and Field Association, 92,640; Ontario Water Polo Association, 13,237; Ontario 5pin Bowlers, 90,200; Pembroke City, 37,500; Peterborough City, 30,000; Pickering Town, 79,038; Rowing Association, 17,088; Richmond Hill Town, 40,000; Rugby Union, 25,609; Sailing Association, 73,572; Scarborough City, 65,708; Sioux Narrows Township, 24,375; Soccer Association, 51,800; Softball Ontario, 53,863; Speed Skating Association, 49,572; Sports for Disabled — Ontario, 40,333; Squash Ontario, 34,222; Sudbury City, 37,260; Swim Ontario, 197,211; Synchronized Swimming Association, 44,248; Thorold City, 36,297; Thunder Bay City, 93,750; Toronto City, 25,500; University of Ottawa, 30,000; University of Waterloo, 74,404; Volley Ball Association, 31,905; Waterloo City, 60,000; Accounts under \$100,000 — 7,230,893.

Grants to Regional Travel Associations (\$1,765,000):

Algoma Kiniwabi Travel Association, 145,000; Almaguin Nipissing Travel Association, 145,000; Central Ontario Travel Association, 145,000; Cochrane Timiskaming Travel Association, 145,000; Eastern

## MINISTRY OF TOURISM AND RECREATION — Concluded

Ontario Travel, 145,000; Georgian Lakelands Travel Association, 145,000; Metropolitan Toronto Convention and Visitors Association, 145,000; Niagara and Mid-Western Ontario Travel Association, 145,000; North of Superior Tourism, 145,000; Northwest Ontario Travel Association, 145,000; Rainbow Country Travel Association, 145,000; Southwest Ontario Travel Association, 170,000.

Northern Ontario Regional Development Program (\$513,472): Accounts under \$100,000 — 513,472.

Less: Recoveries from Other Ministries (\$513,472): Northern Development and Mines, 513,472.

Loans and Investments (\$2,462,092):

Northern Ontario Capital Construction Assistance Program (\$647,517): Northern Ontario Development Corporation, 647,517.

Eastern Ontario Tourism Loan Program (\$1,814,575): Eastern Ontario Development Corporation, 1,814,575.

Total Other Payments		16,624,786
s	Statutory (\$46,609)	
Mini	ster's Salary (\$31,749)	
	August 2, 1989 to March 31, 1990	21,050 10,699
Parliamenta	ry Assistant's Salary (\$14,860)	
E. Fulton	September 25, 1989 to March 31, 1990	5,052 5,052 4,756

## **Summary of Expenditure**

Salaries and Wages	34,356,149
Employee Benefits	4,838,751
Travelling Expenses	1,531,869
Other Payments	146,624,786

Total Expenditure, Ministry of Tourism and Recreation \$187,398,164

## MINISTRY OF TRANSPORTATION

Hon. W. Wrye, Minister Hon. E. Fulton, Minister

#### DETAILS OF EXPENDITURE

#### Voted

#### Salaries and Wages (\$331,905,855)

Temporary Help Services (\$1,976,810):

CDI Temporary Services, 57,281; Kelly Services Ltd., 103,054; Management Board of Cabinet, 278,586; Norell Temporary Services, 59,266; North York Personnel, 102,262; Olsten of Kingston, 412,233; Olsten Personnel, 180,957; Phelbs and Associates, 44,413; Placement Plus, 416,751; The People Bank, 53,380; Accounts under \$40,000 — 268,627.

# Employee Benefits (\$66,913,531)

- Payments for: Canada Pension Plan, 5,165,225; Group Life Insurance, 640,672; Long Term Income Protection, 2,985,045; Ontario Health Insurance Plan, 4,115,509; Employer Health Tax, 1,611,202; Supplementary Health and Hospital Plan, 2,997,887; Dental Plan, 2,189,617; Public Service Pension Fund, 19,674,515; Unfunded Liability-Public Service Superannuation Fund, 2,159,653; Unemployment Insurance, 7,298,280.
- Other Benefits: Maternity Leave Allowances, 304,816; Attendance Gratuities, 3,834,620; Severance Pay, 2,889,263; Death Benefits, 58,057; Voluntary Exit Options, 7,609,420.

Workers' Compensation Board, 3,379,750.

## Travelling Expenses (\$15,786,336)

- Hon. W. Wrye, 8,116; Hon. E. Fulton, 4,231; P. Jacobsen, 3,351; D. G. Hobbs, 14,947; W. J. Abbott, 12,298; F. M. Adams, 11,444; E. J. Aide, 12,064; S. A. Anderson, 7,512; A. Anifowose, 15,273; J. J Archer, 10,602; E. J. Armstrong, 8,609; D. H. Arnold, 7,999; P. S. Askie, 8,400; R. H. Avery, 18,565;
- M. Bailey, 9,122; J. C. Bales, 13,518; C. A. Barber, 7,803; D. K. Barkley, 7,770; D. G. Barnard, 11,353; L. Barrett, 7,859; D. L. Barrow, 7,929; D. H. Bartlett, 10,728; J. G. Beatty, 15,084; P. E. Beaucage, 9,849; W. C. Beavis, 13,400; R. G. Beecroft, 9,845; H. H Benford, 11,851; G. L. Berry, 9,645; V. A. Bertolo, 7,605; H. Bertrand, 11,634; J. R. Billing, 13,531; R. N. Black, 10,539; F. R. Blake, 8,554; W. J. Blommaert, 10,373; T. J. Bonaparte, 9,717; N. R. Bonot, 12,198; M. S. Boomhour, 11,384; E. S. Botting, 10,328; R. S. Boulanger, 9,637; P. J. Bound, 9,692; D. R. Boyd, 8,547; R. K. Braithwaite, 8,498; C. A. Brown, 18,631; D. A. Brown, 9,336; J. C. Brown, 13,615; R. C. Brown, 12,558; G. R. Browning, 8,104; P. J. Bryant, 9,317; G. A. Buck, 10,078; D. A. Budgeon, 11,807; J. M. Bullen, 8,860; G. C. Burkhardt, 7,753; R. G. Burley, 8,991; W. C. Busch, 10,142; D. R. Buttle, 11,403;
- D. J. Caldwell, 8,624; W. C. Caldwell, 13,128; D. Cameron, 14,192; A. J. Caputo, 9,873; N. J. Card, 15,150; R. F. Carney, 27,829; E. R. Case, 11,332; W. G. Cassidy, 11,944; M. P. Cautillo, 8,084; I. R. Chadwick, 15,316; P. C. Chambers, 7,993; J. A. Chapman, 14,789; M. S. Charlebois, 7,546; B. J. Chiasson, 8,487; J. W. Chisholm, 9,170; D. W. Clark, 9,546; M. W. Clark, 7,982; A. Clements, 8,893; F. C. Climo, 7,610; N. R. Close, 7,530; O. M. Colavincenzo, 7,944; F. C. Cole, 13,873; D. B. Collom, 10,380; J. B. Connor, 8,192; R. W. Cook, 10,958; W. R. Cooke, 9,246; E. J. Cooney, 9,707; D. W. Cooper, 15,552; R. L. Courchene, 8,396; R. D. Couse, 13,954; M. W. Craig, 12,799; K. Cross, 10,235; M. J. Culhane, 9,304; M. T. Curtin, 9,902; C. A. Curtis, 9,817; H. Cyr, 9,501;
- L. N. Dafoe, 9,799; J. S. Darnforth, 8,439; J. E. Dart, 9,081; K. R. Davidson, 9,208; W. G. Davidson, 12,978; A. L. De Vos, 7,587; P. Deboer, 8,746; N. E. Denis, 8,095; R. D. Denison, 11,620; M. H. Desjardins, 9,475; J. J Desrochers, 13,915; F. Devisser, 8,116; K. T. Devooght, 14,113; E. G. Dickson, 10,088; R. D. Dillabough, 8,447; J. R. Dixon, 8,477; K. A. Donay, 9,343; J. P. Dougherty, 7,663; D. B. Downey, 9,895; D. C. Drinkwalter, 8,814; E. G. Druery, 11,739; R. R Dubois, 10,032; G. J. Dudgeon, 9,175; G. W. Duffy, 12,741; I. L. Dunkley, 15,192; C. C Durand, 10,284;
- R. J. Edwards, 15,542; C. P. Ellis, 9,617; D. J. Emery, 11,460; M. C. English, 9,907; J. R. Ervine, 11,363; B. Etmanski, 9,117; R. W. Evans, 8,317;

- G. Favron, 13,528; R. W. Faykes, 19,556; J. E. Fenelon, 8,450; R. J. Ferguson, 11,286; R. M. Finner, 14,421; D. P. Flegel, 25,656; G. J. Fletcher, 9,367; T. W. Fletcher, 8,016; G. Fontaine, 12,585; J. E. Freeman, 13,150; J. M. Freeman, 11,598; R. J. Frenette, 14,289; R. M. Fulton, 16,064; S. P. Furrow, 12,488;
- W. R. Gadd, 18,134; P. Gagne, 12,505; J. P. Gagnon, 8,334; I. F. Galloway, 20,047; J. W. Galloway, 10,818; W. J. Garrett, 9,308; P. M. Gartshore, 8,252; J. E. Genda, 8,954; D. G. Gene, 7,560; G. Gera, 21,487; A. E. Gerow, 8,253; M. Gibbens, 8,875; R. A. Gibson, 12,873; G. S. Gieg, 9,646; R. J. Gillespie, 9,309; D. J. Gillis, 10,738; P. C. Ginn, 11,572; J. R. Girard, 9,141; P. J. Godwin, 9,449; A. J. Golding, 11,163; G. R. Gombola, 12,110; P. G. Goodridge, 7,810; J. M. Gorys, 8,085; T. R. Graham, 8,235; A. R. Grant, 14,427; D. E. Green, 7,660; H. L. Gregor, 8,751;
- J. P. Hacquoil, 11,311; J. J Hajek, 7,565; P. N. Harasemchuk, 15,521; R. J. Harju, 9,697; M. D. Harmelink, 13,360;
  D. I. Harnden, 9,317; W. C. Harper, 8,568; D. E. Harrington, 11,224; L. R. Harris, 7,807; J. A. Hart, 14,820; J. E. Heffernan, 14,098; R. Heighton, 10,728; E. A. Heilimo, 12,660; H. R. Herbrand, 8,021; E. M. Hickey, 9,952; G. A. Hill, 8,866; K. G. Hodgkinson, 9,317; L. D. Hodgkinson, 9,930; E. G. Hogg, 18,131; R. E. Hood, 8,253; J. C. Hoogenhoud, 12,827; J. W. Hope, 16,058; M. E. Hopper, 13,161; R. T. Hue, 9,259; J. C. Hughes, 10,645; R. A. Hurley, 7,828; D. W. Hutton, 8,091; P. L. Hyde, 21,788;

## J. Iwachewski, 14,759;

- L. A. Jackson, 8,612; J. R. Jagger, 15,750; A. T. Jardine, 9,784; D. A. Jarvis, 8,480; G. W. Jarvis, 11,633; R. W. Jelly, 8,439; J. E. Johansson, 8,319; D. N. Johnson, 9,768; G. Johnston, 22,128; J. D. Johnston, 14,457; R. D. Johnston, 9,898; B. P. Joiner, 10,024; B. A. Jonasson, 8,712; K. F. Jonasson, 19,318; S. Jones, 13,687; B. G. Jones, 7,604; J. J Jubinville, 7,690; P. F. Judson, 9,139; T. H. Julian, 13,277;
- M. M Kalapaca, 8,039; M. Kanate, 8,160; W. H. Kaniecki, 9,886; B. H. Karel, 10,567; D. B. Karpowich, 7,977; T. J. Kazmierowski, 8,565; M. Kelch, 16,768; M. L. Kelly, 11,577; A. E. Kibedi, 12,225; A. L. Killian, 12,391; K. E. Killingbeck, 8,986; T. C. Kim, 8,108; R. B. King, 11,650; R. H. Kittle, 8,160; R. Z. Klodnicki, 10,406; W. M. Kmet, 11,820; B. G. Knight, 11,107; K. J. Knight, 7,641; D. Koolhaas, 9,724; C. Kovacs, 17,613; R. E. Krieg, 8,769; R. J. Krisciunas, 11,235; R. B. Kyes, 14,913; R. D. Kyle, 10,868;
- H. D. Lafave, 15,727; D. D Lambe, 13,225; L. A. Lamoureux, 12,647; J. R. Lancaster, 8,780; R. C. Lane, 8,057; R. J. Larman, 7,922; R. Lauricella, 14,140; R. M. Lauzon, 13,104; P. Y. Lecoarer, 7,520; R. C. Lemax, 8,090; B. E. Letang, 8,898; D. Levanto, 18,670; D. C. Levere, 9,062; M. G. Levigne, 7,697; D. L. Lindensmith, 9,848; A. A Lindquist, 9,252; D. L. Locke, 7,977; D. V. Loney, 9,232; G. Low, 11,722; G. Luyt, 17,523; D. F. Lynch, 8,051;
- M. K. MacCuaig, 10,654; D. I. MacDonald, 14,291; J. B. MacMaster, 9,648; E. R. Madill, 11,167; R. A. Madill, 12,124; R. B. Madill, 8,447; M. M. Majesky, 12,245; M. M. Major, 8,583; S. Maki, 11,659; M. R. Maltais, 11,168; M. J. Mann, 20,384; R. J. Mann, 7,858; D. G. Manning, 9,926; K. M. Martineau, 9,884; J. N. Massey, 12,455; N. H. Mathon, 17,148; W. J. Matyczuk, 11,108; K. Mcdougall, 9,514; R. B. McEwen, 7,540; P. S. McIsaac, 11,424; M. H. McKay, 12,868; R. E. McKay, 10,808; M. M. McKinlay, 10,304; D. H. McLay, 7,668; A. N. McLuckie, 12,920; G. McMillan, 8,094; S. J. McMullen, 10,301; I. A. McRae, 7,535; W. H. McShane, 8,737; N. E. Mealing, 13,354; W. R. Mercer, 7,891; E. P. Merkley, 16,588; M. Michon, 18,977; K. W. Millar, 10,271; J. D. Miller, 7,756; W. W. Miller, 11,254; T. H. Mills, 9,569; D. J. Miln, 12,268; C. A. Mino, 8,827; M. D. Mintz, 8,140; H. Mochizuki, 7,984; A. J. Moll, 7,569; H. Morel, 13,381; B. D. Morris, 7,756; D. Murphy, 14,975; M. M. Muscat, 11,916;
- I. G. Neil, 13,292; I. M. Nethercot, 16,409; G. E. Norman, 13,109; R. P. Northwood, 8,845; T. Nuttall, 18,627;
- H. W. O'Brien, 13,453; M. A. O'Malley, 9,400; T. E. O'Neill, 7,810; P. O'Shaughnessy, 10,883; P. G. O'Shaughnessy, 9,087; J. J O'Brien, 7,956; S. R. Okum, 7,745; I. V. Oliver, 16,325; P. M. Otway, 8,840; W. P. Owens, 11,366;
- G. J. Papineau, 10,258; G. J. Paquette, 15,867; D. Parise, 13,472; K. H. Parker, 13,642; R. E. Parker, 7,809; K. R. Pask, 8,791; F. A. Patterson, 8,364; T. P. Pauluzzo, 7,981; J. E. Payie, 8,308; T. A. Pearson, 8,341; R. L. Perrault, 7,958; L. M. Peters, 9,759; S. B. Peterson, 8,329; J. W. Petrunka, 10,114; V. P. Phillips, 9,398; S. P. Philp, 7,628; B. F. Pinder, 10,126; T. H. Pocock, 20,315; B. A. Porter, 10,688; R. G. Pothier, 12,020; D. W. Prosak, 8,150; R. Puccini, 16,295; P. E. Pyne, 9,675;
- C. G. Quantrill, 8,809;

- S. C. J. Radbone, 9,732; W. F. Raney, 10,366; M. D. Rasetti, 10,784; J. S. Rea, 8,734; M. J. Reddick, 9,731; S. Reid, 8,541; F. L. Reynolds, 10,948; L. P. J. Richard, 12,485; D. W. Richards, 13,288; G. J. Ricker, 7,726; B. D. Riddell, 8,452; V. E. Roach, 14,248; D. J. Robbins, 9,729; J. H. Roberts, 8,792; L. J. Robinson, 7,830; C. A. Rogers, 10,079; J. A. Rogerson, 9,236; K. P. Rosenberg, 12,335; D. R. Roy, 11,882; C. Rust, 7,738; G. P. Ryan, 12,364; G. T. Ryan, 10,660; M. J. Ryan, 11,051;
- P. J. Samis, 11,344; R. J. Sauerzopf, 9,823; D. R. Savage, 8,158; D. L. Schram, 12,110; D. H. Schutte, 8,962; J. Scrimshaw, 11,629; L. M. Sebastien, 7,570; T. W. Sefton, 16,054; W. T. Sharbot, 8,044; B. D. Sharpe, 9,920; C. V. Shaw, 8,274; J. D. Shaw, 12,058; M. J. Sheedy, 11,102; H. A. Sheppard, 9,264; E. Sigus, 8,687; A. W. Smith, 7,528; D. C. Smith, 11,306; J. D. Smith, 14,040; S. A. Snow, 10,765; D. E. Sovereign, 9,080; A. J. Sparks, 8,703; B. J. Speedie, 7,647; J. E. Sprenkle, 22,455; J. D. Steele, 10,961; M. B. Steele, 12,019; W. R. Stephenson, 16,075; D. B. Stone, 7,634; B. C. Stonehouse, 8,634; J. W. Stringer, 13,897; L. J. Sturgeon, 8,686; H. J. Sturm, 7,659; S. C. Swaren, 11,705; S. V. Sweezev, 9,966;
- D. P. Taillefer, 7,825; L. Tay, 22,991; R. Taylor, 10,819; J. E. Taylor, 10,368; J. F. Taylor, 12,043; D. C. Teddy, 12,131; C. F. Thibeault, 10,609; B. E. Tholberg, 9,241; T. A. Thomaes, 8,631; A. R. Thompson, 11,885; R. E. Thompson, 17,845; K. H. Tosberg, 17,315; G. A. Towill, 10,269; W. E. Triskle, 9,515; G. L. Trudel, 27,223; T. Tuinstra, 23,014;
- D. M. Vail, 7,589; M. G. Valade, 8,516; F. Valela, 7,676; M. F. Van Eyck, 8,112; R. Van Veen, 13,947; M. J. Vanderaa, 10,550; S. M. Vanderveer, 7,617; W. C. Vanness, 14,131; P. Vecchio, 9,093; C. Verhulst, 8,395; H. C. Villneff, 8,546; F. M. Vock, 9,071; D. C. Vye, 11,451;
- G. J. Waddington, 11,331; D. E. Walker, 13,773; R. E. Walker, 8,892; O. N. Warnock, 9,095; E. W. Warren, 8,628;
  C. G. Watson, 10,730; R. K. Weafer, 9,206; D. A. Webb, 11,083; W. H. Weitzel, 7,519; H. Welker, 8,064; W.
  C. Wenstrom, 8,572; J. B. West, 8,844; D. W. Wheeldon, 9,989; J. W. Wheeler, 8,310; G. R. White, 9,759; D.
  R. Whitesell, 8,091; W. T. Wickett, 11,787; S. G. Wieler, 7,821; W. H. Wilcox, 11,151; R. J. Willett, 12,137; K.
  L. Williams, 11,844; A. M. Willie, 9,600; B. L. Wills, 9,152; G. A. Wiman, 7,625; R. C. Wink, 12,906; W. D.
  Winkworth, 12,883; T. H. Woischwill, 8,124; M. E. Wolkowicz, 11,222; J. D. Woodrow, 11,547; B. A. Wright, 9,352; J. H. Wyborn, 12,586;
- K. D. Yates, 7,802; J. E. Young, 13,327; S. W. Young, 8,504;
- N. J. Zebruck, 9,502; E. V. Zelinski, 11,817; W. G. Zimmerman, 7,606; Accounts under \$7,500 10,727,373.

## Other Payments (\$1,904,077,991)

### Material, Supplies, etc. (\$332,620,436):

- A. M. International, 150,952; A-One Filter And Supply, 41,545; Ability Builders Corporation, 80,224; Abitibi-Price Inc, 97,642; C. Abraham Trucking, 49,588; Abso Blue Prints Ltd., 125,944; ABT Associates of Canada, 97,972; ACDS Graphic Systems Inc., 67,991; Ace Asphalt and Maintenance Ltd., 813,531; Ace Auto Leasing Ltd., 137,707; Acklands Ltd., 257,792; Ackron Enterprises Ltd., 154,093; Acme Signs Inc., 101,355; Acres International Ltd., 94,551; Acrow (Canada) Ltd., 448,173; Adam's Heritage Consultants, 63,085; AHS/Canlab, 40,378; Air Creebec Inc., 170,898; Airmap Ltd., 58,082; Akzo Salt Ltd., 262,909; Leo Alarie and Sons Ltd., 91,094; Algoma Central Railway, 78,555; G. H. Allan, 54,619; Allen Alcock and Charles Wyder, 43,016; Altec Industries Ltd., 402,163; Altruck Transportation Services, 182,137; Amertek Inc., 239,367; AMSCO Cast Product Inc., 53,996; Anchor Textiles, 85,975; And-Son Contracting and Gravel Enterprises Ltd., 187,614; J. R. Anderson, 236,704; Anderson and Ross Ltd., 204,323; Anderson Advertising, 48,149; R. V. Anderson Associates Ltd., 74,610; Annan and Bird, 191,567; Annis O'Sullivan Vollebekk Ltd., 40,402; Apple Canada Inc., 268,686; Applied Electronics Ltd., 66,962; Archer Truck Services Ltd., 47,601; Armbro Materials and Construction Company Ltd., 144,674; Armbrage (Ontario) Construction Company Ltd., 131,560; Douglas R. Armstrong, 209,304; Armtec Inc., 339,248; Arnett Kennedy Riddell and Jason Surveying Ltd., 47,986; Nelson Arnold Construction, 328,945; Arrowhead Motors Inc., 88,606; Arthur Andersen and Company, 73,510; Ashwarren International Inc., 2,529,876; Asphalt Engineering Company Ltd., 59,193; ASW Holdings Inc., 48,409; Atkinson Tremblay and Associates Inc., 214,976; Atkinson's Service Garage (Dorion) Inc., 163,449; Auto-Trol Technology Canada Ltd., 922,743; Autoland Chrysler 1981 Ltd., 559,181; AVIS, 115,365;
- B. and R. Construction, 52,171;
  B-A Consulting Group Ltd., 97,063;
  Bakelite Thermosets Ltd., 40,369;
  Bangs Brothers Ltd., 49,194;
  Bansley Investments, 45,273;
  Barber-Ellis Fine Papers, 62,893;
  H. Barker, 92,349;
  Ray Barker, 80,684;
  J. D. Barnes Ltd., 173,429;
  Gordon Barr Ltd., 238,682;
  Barwick Service Oltshore Automotive Ltd., 71,617;
  K. J. Beamish Construction Ltd., 1,155,091;
  J. Bean, 40,059;
  Fern Beauparlant,

154,112; François Beauparlant, 82,449; Beaver Foods Ltd., 43,346; Barry Beckett Trucking, 75,900; G. Beger, 86,314; Behavioural Team, 47,000; Beinhaker Irwin Associates Architects Engineering Planners. 88.716: Besisle Automobiles Inc., 89,244; Bell and Howell Ltd., 305,021; Bell Canada, 3,484,155; Bell Technical Services, 151,325; Claude Bellaire, 44,970; John Bennett, 231,199; Berdan Paving Ltd., 93,036; Romeo Bernard, 51,777; Bernier's Welding, 101,356; Bestway Truck Centre, 109,936; Big Trout Lake Band, 187,004; Biloski Contractors Ltd., 137,687; Ken Bissonnette, 52,053; Bitumar Inc., 237,980; Black and Mcdonald Ltd., 42,753; Blackhall and Company Ltd., 138,926; Blackwood Hodge Equipment Ltd., 342,278; R. Blain Trucking Ltd., 46,437; E. and W. Blane Trucking and Excavating Ltd., 117,696; E. Blane Trucking, 80,490; Blue Bird Moving and Storage, 41,717; W. K. Bogie, 74,776; Bon Lot Construction, 206.893; R. Boucher, 42.151; Lloyd Boyce Paving, 73.003; Bramview Ford Sales Ltd., 259.615; A. J. Braun Manufacturing Ltd., 152,980; Bravo Cement Contracting Inc., 73,515; Louis W. Bray Construction Ltd., 76.861; Bre-Haul, 124.824; Bresnahan Contracting, 43,956; Jack Brezinski, 75,323; Brink's Canada Ltd., 57,504; W. G. Brock, 41,494; Brockville Truck Centre, 68,232; Brome Stampings and Alloys Company, 46,287; Dale Brooks, 136,119; H. J. Brooks Contracting Ltd., 601,239; Brousseau Contracting Ltd., 287,691; Clayton Brown Construction Company Ltd., 44,207; David Brown Construction Ltd., 113,176; Dennis M. Brown, 97,262; Don Brown Trucking, 78,832; H. E. Brown Supply Company Ltd., 122,287; Sid Bruinsma Excavating Ltd., 46,129; Bruman Leasing Ltd., 234,775; R. Brunner H. Hofmanne Hirner, 72,685; Bruno's Contracting Ltd., 165,710; Buchanan Forest Products Ltd., 60,973; Buckhorn Sand and Gravel Ltd., 52,457; Murray Buckwalt, 71,827; Bulk-Store Structures Ltd., 2,580,695; H. F. Burger and Sons Haulage, 52,177; Burlington Hydro, 68,590; David Bushell, 60,638; Buset Eryou Firman In Trust, 70,000; E. L. K. Bushell Construction, 64,269; Business Computer Centre Inc., 207,953; Business Data Services Ltd., 185,944;

C. B. Non-Destructive Testing Ltd., 51,926; CAD Microsolutions, 88,213; CAE Fiberglass Ltd., 66,414; Calcomp Canada Inc., 54,456; Bill R. Calderwood, 67,674; N. Calderwood, 109,068; Alvin Caldwell Ltd., 52,212; Caledon Fence Ltd., 103,900; Cambridge and North Dumfries Hydro, 148,620; C. R. L. Campbell Bros Construction Ltd., 60,077; William Campbell Company, 50,639; Campbell Ford Sales Ltd., 56,087; Campbell Trucking Ltd., 50,867; Canada Culvert and Metal Products Ltd., 120,007; Canada Post Corporation, 975,533; Canadian Alcohol Company, 40,058; Canadian Institute of Guilded Ground Transport, 123,600; Canadian Liquid Air Ltd., 87,671; Canadian Metal Rolling Mills, 136,199; Canadian National Railways, 680,023; Canadian Pacific Express and Transport Ltd., 153,754; Canadian Pacific Ltd., 597,694; Canadian Printco Ltd., 44,242; Canadian Salt Company Ltd., 11,645,101; Canadian Scale Company Ltd., 42,762; Canadian Tire Corporation, 146,447; G. Canfield, 55,733; Canfor-Weldwood Distribution Ltd., 71,749; Cansel Survey Equipment (Canada) Ltd., 50,181; Cansult Engineering Ltd., 132,376; Canwest Trust Company, 170,958; Capital Equipment Inc., 1,137,780; Cardon Communications Inc., 63,369; Carleton University, 63,763; Carlson Sports Ltd., 45,474; Robert Case Construction, 179,840; Case Associates Advertising Ltd., 133,365; Case Power and Equipment, 923,358; Cashway Building Centres, 74,120; Castrol Canada Inc., 229,602; Caswell Concrete Products, 105,798; Cat Lake Band, 51,478; Cayuga Materials and Construction Ltd., 104,539; CBS Ltd., 43,185; Centennial Plymouth, 95,536; Central Guaranty Trust Company, 193,991; D. Chabot, 42,270; Chamney Equipment Rentals, 86,602; Champion Road Machinery Sales Ltd., 2,595,273; J. Chapleau, 45,750; Gordon Chapman, 280,062; J. G. Charette, 73,210; Chartwell I. R. M. Inc., 79,800; Jean-Marc Chayer, 46,089; Chega Inc., 122,734; Chevron Chemical Ltd., 155,205; Circle P. Paving Ltd., 71,490; Clemmer Industries, 125,358; Cliftondale Construction Company Ltd., 53,382; Clintar Groundskeeping Services, 221,405; R. G. T. Clouthier Construction Ltd., 89,476; CNCP Telecommunications, 108,970; Town of Cobourg, 228,673; Cochrane-Dunlop Industrial Products, 77,141; Coco Paving Inc., 53,407; Cole Sherman Consulting Engineers, 2,093,007; Leon Collins Trucking, 109,268; Lloyd Collins Construction Ltd., 47,593; Comairco Equipment Ltd., 108,621; Commerce Press Inc., 58,320; Compugen Systems Ltd., 3,417,955; Computer Aid Accessories, 404,948; Computer Assist R. Swanson Associates Inc., 49,673; Computer Connection, 97,690; Computer Utility Management Ltd., 99,200; Computerland, 173,364; Comterm Inc., 50,913; Conlin Engineering, 43,280; Connon Nurseries Ltd., 72,974; Construction Control Ltd., 159,985; Consulting Engineers of Ontario, 44,110; Consumers Gas System, 210,700; Allan G. Cook Ltd., 196,902; Fred J. Cook Construction, 42,100; R. C. Cook, 54,146; Wade D. Cook and Associates Ltd., 95,250; Coopers and Lybrand Consulting Group, 43,454; Corbett and Young Inc., 139,302; Core Rentals Ltd., 286,336; Cornwall Gravel Company, 153,503; Cornwall Regional Airport Commission Inc., 41,200; Corporate Data Solutions, 81,434; Corporate Software, 41,971; Leonard Coughlin, 46,447; Court Galvanizing Ltd., 54,627; L. Coutu, 46,725; B. Cox, 48,445; Jeff Cox, 47,785; Cox Construction Ltd., 240,921; Craig Construction Equipment Ltd., 272,780; Crains Construction Ltd., 229,516; Crea-Mac Contracting (1980) Ltd., 92,827; W. M. Creed, 103,440; Crosstown Oldsmobile Chevrolet Ltd., 146,694; Crowntek Business Centres Inc., 840,941; Croydon Furniture Systems Inc., 47,509; Cruickshank Construction Ltd., 186,552; Cummins Ontario Inc., 207,891; Ken Cunnington Haulage, 88,878;

Gerald D'Arcey, 49,368; J. J. Daignault, 73,486; Dale and Company, Ltd. Insurance, 3,211,128; Dale's Construction, 51,486; W. B. Dalton and Sons, 57,552; Sam Danford and Sons, 51,704; Datafile, 46,758; Datapoint Canada Inc., 190,936; Dave's Trucking and Contracting, 177,225; Tom Dawson and Son Tree Farms Ltd., 91,738; Delcan Corporation, 3,239,945; Dell Computer Corporation, 90,839; Denion Construction Ltd., 840,298; Dennies Drilling and Blasting Ltd., 119,191; Ivan Denning and Sons Enterprises Ltd., 206,059; Dennis Consultants Ltd., 145,215; Derouard Motor Products Ltd., 59,557; Raymond Descoteau, 63,611; Designers Typesetters and Printers International, 86,504; Delvin Timber Company Ltd., 53,479; Diamond Stonebridge Contracting, 220,250; Dibblee Construction Ltd., 158,037; Dickey-John Canada Inc., 81,895; Digital Equipment of Canada Ltd., 415,648; M. M. Dillon Ltd., 2,131,730; G. W. Dingman Trucking Ltd., 68,266; Dingwall Ford Sales Ltd., 51,531; Marcel Dion, 105,290; Dixie Ford Sales Ltd., 95,165; R. M. Dobson Roof and Road Services, 80,183; Dolnet Computer Management Inc., 76,000; Dominion Automotive Industries Inc., 101,704; Dominion Motors (Thunder Bay-1984) Ltd., 296,802; Dominion Soil Investigation Inc., 104,628; Domtar Chemicals Group, 17,521,537; Domtrec Ltd., 81,063; Dave Donaldson Sr, 43,355; Donegan's Haulage Ltd., 83,117; C. Doney Construction, 193,317; Harvey Dool, 43,279; Dow Chemical Canada Inc., 289,328; Drain Bros Excavating Inc., 60,642; DTE Industries Ltd., 43,537; Dudman Construction (1980) Ltd., 171,127; Dudman Ltd., 121,223; G. C. Duke Equipment Ltd., 446,464; Dunning Paving Ltd., 66,184; Dupont Canada Inc., 218.669; Lucien Dupuis and Sons, 81,052; Dynapatch Company Ltd., 401,674;

Eastview Pontiac Buick Ltd., 54,433; Ecologistics Ltd., 91,889; Econolite Canada Inc., 87,522; Ed's Landscaping (Kenora) Ltd., 48,251; E. B. Eddy Forest Products Ltd., 148,123; Editcomm Inc., 52,259; Edwards Ford Sales (Kingston) Ltd., 83,554; D. F. Elliott Consulting Engineers Ltd., 246,468; Gordon Ellis, 53,403; Elston Industries Ltd., 687,225; Emergi-Lite Landmark, 309,273; John Emery Geotechnical Engineering, 120,033; Engel and Townsend, 40,531; Entré Computer Centre, 49,910; Environics Research Group Ltd., 49,179; Equipment Sales and Service (1968) Ltd., 2,291,131; Ernst and Young Consulting, 223,426; Esso Petroleum Canada, 2,195,271; Ethier Sand and Gravel Ltd., 125,983; Etobicoke Hydro, 64,921;

Fahramet Steel Castings, 60,331; G. Falconer Transport Ltd., 60,984; Farris Vaughan Wills and Murphy, 529,279; Federal Technical Surveys Inc., 285,616; Fenco Engineers Inc., 2,507,966; Fermar Paving Ltd., 154,112; Fibramulch, 59,704; Fidale Farms Ltd., 102,800; Findlay Motors Ltd., 113,769; Finn Timber Ltd., 71,941; Fisher Scientific Ltd., 45,751; J. F. Fitzpatrick Industries Inc., 280,314; Five Wheels Auto and Truck Service, 54,266; Neil Flegg Cartage, 111,779; Fletcher Challenge Canada Ltd., 58,934; Fletcher's Welding, 63,231; Flex-O-Lite Ltd., 898,155; Fort Garry Industries Ltd., 59,566; Fort Hope Indian Band, 44,702; Fort Ignition Ltd., 85,187; Fortran Traffic Systems Ltd., 321,989; Roy Foss Motors Ltd., 303,017; Fowler Construction Company Ltd., 643,250; E. Franzese, 81,587; S. Franzese Trucking Ltd., 202,443; Fraser Trucking, 69,121; Fred's Trucking, 53,653; Frink Canada, 1,992,165; Frontenac Aggregates Construction, 48,843; Frontenac County Roads, 86,452; R. Fryer Forest Products Ltd., 252,598; Louis Fulop, 55,222; B. R. Fulton Construction Ltd., 99,348; Future Tron Ltd., 114,858; Allan Fyfe Equipment Ltd., 180,014;

Gallant Architect Inc., 117,582; Gamble Bus and Construction Company Ltd., 294,678; G. W. Gascho Construction Ltd., 77,778; Mervin Gascho, 40,968; Gateway Pumps Ltd., 58,644; Gateway Well Drilling Company Ltd., 85,103; Wesley Geauvreau, 45,741; General Chemical Canada Ltd., 781,412; General Electric Canada Inc., 96,881; General Manufactured Housing, 211,926; General Mobile Radio Service Ltd., 44,614; General Tire Canada Inc., 399,134; GEO Canada, 43,744; Armand Gervais, 42,073; Giffels Associates Ltd., 1,363,113; Norman Gigvere, 49,603; Bernt Gilbertson Enterprises Ltd., 874,546; Glenayre Communications Inc., 328,544; Global Upholstery Company Ltd., 203,758; Go Go Express, 94,299; Golden Bay Sportswear Ltd., 61,472; Golden River Corporation, 47,468; Golder Associates (Eastern Canada) Ltd., 199,960; Goodyear Canada Inc., 149,396; Gordie's Auto Glass, 53,774; Ainley Graham and Associates Ltd., 394,337; Grand and Toy Ltd., 75,158; Roy Grandy, 50,150; J. M. Grant Contractors Ltd., 187,891; N. D. Graphic Products, 41,172; Graydex Ottawa Inc., 62,997; Archy Greco Paving Ltd., 56,796; W. P. Green and Sons Ltd., 46,372; Greer Galloway and Associates Ltd., 602,615; Greer Galloway Group Inc., 86,172; Gregg and Edens Ltd., 93,026; G. W. Grexton, 94,698; Guild Electric Ltd., 71,998; Guillevin International Inc., 193,896; C. Gunter, 71,994;

Hacquoil Construction Ltd., 244,747; Hamilton Computer Sales and Rentals, 52,008; Hamilton Street Railway Company 211,552; Hanna Brothers Ltd., 92,394; P. H. Hansen Construction Ltd., 132,225; Hard Rock Paving Company Ltd., 115,917; R. S. Hardy Road Builders (Eastern) Ltd., 316,688; Harnden and King Construction Ltd., 256,641; Harper Detroit Diesel Ltd., 49,481; Harris Systems Ltd., 64,594; John R. Harrison Haulage, 71,765; G. Hart and Sons Well Drilling Ltd., 113,690; J. Hartviksen, 74,061; Hatch Associates Ltd., 330,264; Willard Hayes, 60,577; E. D. Hazelwood, 54,253; Hearst Central Garage

Company Ltd., 44,908; Hewitts Services, 41,338; Hewlett Packard Canada Ltd., 43,596; Higgins Engineering Ltd., 90,212; Highbury Ford Sales Ltd., 54,932; Highway Products International Inc., 190,214; George O. Hill Supply Ltd., 226,765; Hillsdale Haulage Ltd., 76,465; Andrew Hinshelwood, 61,589; Holiday Ford Sales (1980) Ltd., 261,251; Holiday Inn, 56,950; Holland Chev-Olds Inc., 71,508; Christopher J. Holman, 67,102; J. Holmes, 157,500; Lyman Holmes, 68,050; Holophane Canada Inc., 156,386; Holt Culvert Metal Products Ltd., 134,966; Homelite, 59,979; Hoskin Scientific Ltd., 453,625; Hotrum Motor Cars Ltd., 491,666; C. D. Howe Central Ltd., 55,213; Huck Glove Company Inc., 52,611; Hughes-Owens (1985) Inc., 44,976; Human Factors North, 80,636; Humber College of Applied Arts and Technology, 134,840; Huron Airport Commission, 86,858; Huron Construction Company Ltd., 495,905; Hurum Marine Inc., 62,804; Husky Oil Marketing Company, 97,988; W. R. Hutcheson Sand and Gravel Ltd., 40,150; Hutchinson Smiley Ltd., 171,567; Allan H. Hutchinson Contracting Ltd., 154,022; Hy-Grade Precast Concrete, 44,815; Hydracine Fluid Power Ltd., 40,967; Hypressure Jenny Sales, 118,294;

- IBI Group, 604,525; IBIS Products Ltd., 1,516,298; IBM Canada Ltd., 94,817; ICG Liquid Gas Ltd., 43,166; IDEA Courier Inc., 55,306; Ims Infrastructure Management Service, 160,061; Industrial Diesel Products Inc., 87,747; Inglis and Downey Architects Inc., 47,712; Inmac Inc., 43,428; Innova Envelope, 48,688; Innovative Building Products Inc., 81,737; Inter City Papers Ltd., 252,032; Intercity Industrial Supply Ltd., 57,351; Intergraph Canada Ltd., 46,134; International Barrier Corporation, 75,998; International Road Dynamics Inc., 130,310; Iroquois Salt Products Ltd., 5,284,393;
- J. B. and D. Company Ltd., 53,912; J. C. Trailers and Equipment, 174,790; J. and L. Trucking Ltd., 42,332; J. and S. Construction, 196,397; Jackal Trades Inc., 159,661; H. D. Jacklin, 40,605; G. Jacksic, 88,942; J. Jacksic, 42,940; Jacksic Brothers, 182,015; A. J. Jackson, 74,102; Jagger Hims Ltd., 47,226; Don James and Sons Ltd., 57,900; Charles Jean, 131,034; E. Jessome, 42,450; Glen Johnston and Son Cartage, 54,525; O. Jones, 75,585; Joyce Furniture Inc., 135,320; M. L. Judson, 157,582; T. D. Judson, 98,491; T. W. Judson and Son Ltd., 232,263;
- KAM Aggregates Ltd., 54,447; D. Kane, 43,624; M. Kapush, 76,443; C. Kargus, 63,820; Karhi Contracting, 56,032; E. Karockai, 59,382; A. T. Kearney Inc., 80,486; Keene-Widelite Inc., 46,978; Kelner Airways Ltd., 142,200; Kenabeek Contractors Ltd., 109,418; George Kennedy Cartage, 40,656; R. Keown Haulage, 69,135; Kimball Systems, 1,184,844; Kimberly Clark of Canada Ltd., 177,006; Kincardine Town and Township Airport, 63,035; E. G. King Construction Ltd., 79,740; King Truck Centre, 43,884; Kingfisher Lake Band, 64,377; Kingston Kenworth, 59,503; Kingsway, 43,317; Kirby International Trucks Ltd., 52,951; Koch Materials Company 619,547; Kodak Canada Inc., 386,127; L. Komulainen, 62,929; Koppers International Canada Ltd., 151,880; Kostuch Engineering Ltd., 181,377; Kresin Engineering and Planning Ltd., 134,045; E. Kuehl, 41,953; Kupper Contracting Ltd., 90,293; KVS Services, 49,628;
- M. J. Labelle Company Ltd., 285,846; G. Labrash, 65,719; H. J. Labrash, 78,397; K. T. Lacarte Construction, 401,819; Laemers Trucking Ltd., 67,009; M. Lafond, 54,824; Lafrentz Road Services Ltd., 174,503; L. J. Lahn, 56,442; Laidlaw Waste Systems Ltd., 58,620; Lajoie Brothers Contracting Ltd., 46,208; Lakehead Motors Ltd., 68,939; Lakehead Truck Services Ltd., 378,031; Lakeway Truck Centre Ltd., 66,798; Joe Lance, 45,412; Dalma Landry, 166,885; Landseaair, 120,297; Lansdowne Rural Telephone Company 74,665; James Lathem Excavating Ltd., 154,392; Martin G. Lautaoja Construction Ltd., 70,872; Lauzon Landscaping, 77,036; B. Lavallee, 42,637; Andrew Lavallee, 94,125; Noel Lavoie, 43,301; D. S. Lea Associates Ltd., 461,504; Leach Bros Trucking, 43,154; Lecol Company Ltd., 366,134; Glen Leeson Haulage, 51,996; Lely Agricultural Implements, 51,599; H. R. Lemke Construction, 130,705; George Leng Chrysler Plymouth, 52,923; Leone Fence Company Ltd., 68,842; C. Lepage, 41,197; Leroux and Frères Engineering Ltd., 110,678; Leroy Construction and Equipment Rentals, 215,398; Letco Ltd., 544,188; Leuschners Landscaping and Spraying, 119,478; Darcy Leveille, 75,282; J. and P. Leveque Brothers Haulage Ltd., 54,079; Sid Lewis Motor Sales Ltd., 79,988; Donald B. Lipsit Trucking, 141,656; Logical Design Inc., 68,766; London Machinery Company Ltd., 753,208; London Public Utilities Commission, 63,039; R. J. Lougheed Trucking, 115,901; William Lougheed Trucking Ltd., 69,593; Lovas and Patterson Inc., 137,407; Lowe Case Associates, 272,554; Lunam Drillers Ltd., 106,023; Lundy Fence, 42,363; Lunney Well Drilling, 54,957;
- M. and J. Ditching Ltd., 142,872; M. and L. Testing Equipment Company Ltd., 131,569; M. and P. Trucking 7260 Ontario Ltd., 61,335; Monty MacIntyre, 142,783; MacKlaim Construction Ltd., 418,717; MacLaren Plansearch Ltd., 50,550; MACM Holdings Inc., 88,881; MacPherson Chev Olds Cadillac Ltd., 110,839; Magnetawan Crushing Ltd., 161,992; Maliteare Trucking Ltd., 140,000; Malmberg Truck Trailer Equipment Ltd., 42,997; Manitoulin East Airport Commission Inc., 138,227; Manitoulin Transport Inc., 41,184; Maple Structures Ltd., 73,909; Marathon Drilling Company Ltd., 200,754; Marathon Equipment Ltd., 259,348; Marcom Computer Services Ltd., 54,045; Marmac Hydraulics, 149,154; Marshall Macklin

Monaghan Ltd., 1,065,060; Garry C. Martin Ltd., 81,573; Martin and Sons Enterprises, 117,184; R. Maslach Communications Ltd., 71,984; Robert Mason, 41,632; Master Soil Investigations Ltd., 146,786; Max Auto Supply Inc., 46.725; Maxim Visual Aids Ltd., 84,745; E. Maybee, 77,340; Maystar Contracting Ltd., 44,000; Mazzarini Trucking, 52,038; Doug McArthur Contracting, 55,657; McAsphalt Industries Ltd., 8,484,052; McCleave International Trucks Inc., 2,533,906; McColl-Frontenac Inc., 1,418,032; D. J. McConville, 55,963; McCormick Rankin and Associates Ltd., 3,606,092; McDonnell Douglas Information Systems Canada Inc., 64,907; H. J. McFarland Construction Company Ltd., 277,082; McGinn Construction, 80,049; McInnis MacEwan and Ault, 72,530; W. McKee, 70,785; McKeen Brothers Motors, 78,238; McKeil Marine Ltd., 58,560; McKendry Quarries Ltd., 214,461; McKerlie-Millen (Ontario) Inc., 64.665; Merv McKinnon Construction, 45,104; R. A. McLaren, 69,085; McLaren Brothers Construction Ltd., 61,083; McMaster University, 123,834; L. McMillen, 52,781; McNeely Engineering and Structures Ltd., 213,319; McPherson-Andrews Contracting Ltd., 84,966; Peter McQuaker Trucking, 47,839; Media Buying Services Ltd., 449,709; Mediascan Canada Inc., 50,601; G. B. Meiler Excavating Ltd., 92,757; Memorex Telex Inc., 70,857; Merlex Engineering Ltd., 130,872; C. Methe, 56,694; Municipality of Metropolitan Toronto, 953,232; Michelin, 152,696; Michigan Marine Terminal, 163,747; Microfilm Equipment Services Ltd., 45,332; Mid West Infra-Red Manufacturing Ltd., 79,158; MIE Marine Ltd., 47,284; John Millar, 43,359; Harry Miller Construction Ltd., 306,963; Miller Paving Ltd., 504,781; Miller's Garage (Owen Sound) Ltd., 45,076; Mills Office Suppliers Ltd., 53,494; Ministries: Attorney General, 821,571; Cabinet Office, 46,100; Consumer and Commercial Relations, 85,358; Correctional Services, 1,669,679; Environment, 104,272; Government Services, 25,454,661; Management Board of Cabinet, 664,075; Natural Resources, 598,101; Northern Development and Mines, 55,379; Office for Disabled Persons, 80,000; Transportation, 113,783; City of Mississauga, 45,797; Mississauga Hydro, 277,806; Mitchell Pound and Braddock Ltd., 283,448; Miwel Construction Company Ltd., 310,330; Mohawk Data Sciences Canada Ltd., 1,965,309; J. Moloy, 47,958; Moose Band, 45,061; H. G. Morin, 79,950; Robert Morley Trucking Inc., 77,194; Mac Morris, 65,552; Morrison Construction Company, 72,014; Morrison Hershfield Ltd., 1,335,361; Mac Morrison Forest Products Ltd., 112,598; R. Morrow, 88,129; Motion Lincoln Mercury Sales Ltd., 58,034; Motorola Ltd., 609,401; Mulder Construction and Materials Ltd., 271,366; Michael Mulrooney, 58,419; James Murray Construction Ltd., 53,567; Muskoka Auto Parts Ltd., 57,861; Gary Mussel's Trucking, 87,963; Mutch Contracting, 118,481; Mutual Development Agency, 130,252;

NDE Service Group Inc., 134,731; N. W. D. Diesel Power Ltd., 190,834; Nakogee Service, 84,869; Nascor Ottawa, 148,365; National Capital Commision, 76,452; NBI Canada Inc., 41,008; Randy Nechlput, 45,004; NEDCO, 223,431; NEI Ferranti-Packard Electronics Ltd., 702,455; Nelson Aggregate Company, 134,601; J. Neniska, 104,998; Networking North, 57,134; Niagara Paint and Chemical Company Ltd., 3,094,939; Keith Nicholson, 105,753; Nipissing Manor Ltd., 42,043; F. Nix, 42,347; H. and R. Noble Construction Ltd., 250,371; Nobleton Farm Service Ltd., 66,168; Norcast Corporation, 156,715; Norco Industries Ltd., 109,331; Norjohn Contracting Ltd., 71,800; North Land Enterprises, 144,441; North Shore Sand and Gravel Ltd., 40,025; Northern Communication Services Ltd., 49,276; Northern Sealants and Roofing (Sudbury) Ltd., 85,939; Northern Stores Inc., 73,063; Northern Telephone Ltd., 161,397; Northland Bitulithic Ltd., 377,751; Northland Engineering Ltd., 618,055; Northland Petroleum Ltd., 623,204; Northtown Ford Sales, 130,361; County of Northumberland, 68,710; Northwest Petroleum Equipment Ltd., 140,467; Novax Industries Corporation, 728,366; Joseph Nychuk Trucking Ltd., 147,004;

Harold O'Brien and Sons, 73,069; Harry O'Brien, 47,195; Oak Supply Inc., 134,157; Oakes Garage, 46,398; Oakville Hydro, 331,754; Ogilvie Holder Gossling Inc., 48,229; R. Oksanen, 49,981; Olivetti Canada Ltd., 424,019; Ontario Bus Industries Inc., 255,919; Ontario Glove Manufacturing Company Ltd., 48,803; Ontario Hydro, 2,321,046; Ontario North Engineering Corporation, 70,195; Ontario North Landscaping Inc., 56,797; Ontario Northland Telecommunications, 379,528; Ontario Paving Company Ltd., 69,480; Ontario Safety League, 64,808; Ontario Urban Transit Association, 346,875; Oracle Corporation Canada Inc., 70,434; Ormell Sand and Gravel Ltd., 43,242; Ortech International, 121,012; OSECO Inc., 41,424; Ottawa Hydro, 96,894; Ottawa Truck Centre, 553,002; Ottawa-Carleton Regional Transport Commission, 159,061; H. Otto, 122,893; Overhead Door Company of London, 50,144; Owl-Lite Rentals, 51,840;

P. C. Etcetera, 44,478; P. M. Film Production, 57,200; W. Paiement and Sons, 176,973; E. Pajamaki, 45,043; P. Palo, 58,252; Fred Palson Contracting Ltd., 159,853; C. C. Parker Consultants Ltd., 813,924; Wes Parker, 67,380; Parkwood Central Ltd., 135,807; Pawlech Excavating and Landscaping Ltd., 44,852; C. H. Pearson and Son Excavating and Haulage Ltd., 57,532; Peat Marwick Consulting Group, 289,153; Peat Marwick Stevenson and Kellogg, 57,418; Pecarski Paving Ltd., 154,595; Helmer Pedersen Construction, 95,580; J. B. Pedlar Ltd., 109,458; Penetradar Corporation, 51,413; Perth Motors (1955) Ltd., 54,542; Peto-MacCallum Ltd., 64,234; Petro-Canada Inc., 4,880,218; Petwin Industries Ltd., 78,097; Phercon Computer Systems Inc., 86,354; Philips Planning and Engineering Ltd., 336,998; Photomap Air Surveys Ltd., 59,130; Picard

Industries Inc., 118,870; Otto Pick and Sons Seeds Ltd., 65,404; Victor Pierobin Consultants Ltd., 46,852; E. Pilgrim, 72,941; Pinewood Mercury Sales Ltd., 47,822; Pioneer Construction Inc., 206,659; Pitney Bowes, 174,315; PKL Consulting Inc., 71,735; Planmac Consultants Ltd., 98,700; B. Poland, 61,607; Polaroid Canada Inc., 2,971,749; Pole-Lite Ltd., 642,239; Polefab Inc., 237,483; Polytarp Products, 47,309; Murray Popp, 55,800; James Porcher Consultants Ltd., 114,205; Porta-Mini, 106,035; Possamai Construction, 74,865; Gaston H. Poulin Contractor Ltd., 202,047; Poulin Fencing Company Ltd., 51,972; Pounder Emulsions Ltd., 237,305; Powco Steel Products, 518,419; Powell (Richmond Hill) Contracting, 419,432; Powell Equipment, 188,271; Powerscreen of Canada Ltd., 61,032; Preston's Haulage, 52,427; L. Prevost, 47,498; Price Waterhouse, 139,984; Printing Company Inc., 90,480; Fred E. Prior And Sons Ltd., 296,212; Procomp Services, 180,865; Proctor and Redfern Group, 1,653,780; Professional Computer Consultants Ltd., 353,362; Franklin Prouse Motors Ltd., 246,315; Provincial Traffic Signs, 145,028; N. A. Puckalo, 204,035; Pump House, 52,703; Purolator Courier Ltd., 299,051; E. Pyhtila, 63,443;

- QMS Canada Inc., 44,413; Quadrant Manufacturing Ltd., 66,462; Quaile Engineering Ltd., 61,954; Quantum Inspection And Testing Ltd., 89,722; Queen Elizabeth Hospital Research Institute, 40,549; Queen's University, 120,552; Quinte Airport Commission, 141,854; Quinte Alternator and Starter Ltd., 43,900; Quinte Sanitation Services Ltd., 111,638;
- R. M. R. S. Data Centre, 305,000; R. O. P. Structures Inc., 101,063; R. S. Electric Contracting Ltd., 191,508; R. and W. Timber Ltd., 391,444; RAD Consulting Services, 87,849; Mike Rainone Trucking and Construction Ltd., 272,847; Ralph Tire Shop Ltd., 69,441; Ramada Inns, 75,544; J. W. Ramsay, 40,564; E. Rasinaho, 46,829; Ray's General Repair Shop, 44,635; Receiver General for Canada, 644,850; Recoskie Equipment, 44,776; Redland Consruction, 115,323; Reed Stenhouse Ltd., 852,441; Reff Inc., 626,718; C. E. Reid and Sons (Hensall) Ltd., 56,732; R. Renaud, 43,571; Research And Traffic Group, 146,750; SYL Resmer, 99,306; Reusable Envelope Inc., 152,961; RGP Transtech Inc., 81,304; Rhone-Poulenc Canada Inc., 273,328; Rocco Ricci Trucking, 177,468; J. L. Richards and Associates, 72,910; Rick's Haulage, 171,632; M. Ringuette, 69,373; N. S. Rivington Cartage Ltd., 60,693; Road Savers Ontario Ltd., 358,115; J. A. Robbins Construction, 120,806; Roberts Haulage Ltd., 322,480; Don Robertson Chrysler Dodge Ltd., 114,072; Dennis Robinson Ltd., 44,698; Elwood Robinson Ltd., 98,264; Hald W. Robinson Haulage, 75,737; Robinson Haulage, 258,488; Rochefort Aggregate Supplies Ltd., 351,224; A. Rogers, 44,020; Roma Fence Ltd., 423,101; Rondar Inc., 135,518; R. B. Rostek Construction Ltd., 58,683; Reginald Roy, 81,808; Royal Fence Ltd., 167,832; Royal Moving and Storage (1984) Ltd., 84,997; Royel Paving Ltd., 995,355; R. Rubino, 66,772; Ives Rydall, 48,621;
- H. St. Amant and Sons Construction, 69,102; St. John Ambulance, 59,287; J. Sabourin, 49,186; R. Sabourin Haulage, 60,815; Safety House of Canada Ltd., 43,753; Safety Supply Canada Ltd., 165,808; Sainthill Levine, 67,790; M. Santorelli, 80,704; Sartell Instrumentation Ltd., 68,883; E. Saunders, 137,624; E. Savela and Son Contracting Inc., 441,986; Scaletta Sand and Gravel Ltd., 98,632; Scarborough Public Utilities Commission, 95,868; Seagull Graphics Inc., 78,192; Seal-On Paving Ltd., 261,488; William L. Sears and Associates Ltd., 129,283; E. and E. Seegmiller Ltd., 56,766; Seeley and Arnill Aggregates Ltd., 307,387; R. J. Selle Sand and Gravel Ltd., 76,446; Seneca College of Applied Arts and Technology, 65,659; Sentinel Paving and Construction Ltd., 58,603; Sentinel Pole and Traffic Equipment Ltd., 100,550; Nick Serduletz Construction Company Ltd., 104,622; Serials Managements Systems, 103,704; Ray Sexsmith, 90,509; Shawflex Inc., 89,213; Shell Canada Products Ltd., 2,831,713; B. and F. Shier, 382,140; H. A. Singbeil, 71,638; T. B. Skidmore Forest Products Ltd., 48,686; J. Skipper, 79,739; J. M. Slyford, 72,414; D. Smaglinskie, 40,469; Keith Smith Contracting Ltd., 76,536; Smiths Construction Company Arnprior Ltd., 287,805; SMW Advertising Ltd., 60,793; Software City, 40,679; Software Publishing Corporation, 42,863; Solar Data Services Ltd., 46,599; Sorcon Construction and Equipment Rental, 52,866; Maurice Souriol, 63,761; South Line Hauling and Excavation Ltd., 57,831; South Ward Automotive Centre, 43,762; Speedy Auto Glass, 132,851; Spina's Steel Workers Company Ltd., 161,551; Stacey Electric Company Ltd., 380,413; R. Stafford and Associates Ltd., 112,350; Standard Aggregates Inc., 44,616; Standard Auto Glass, 71,104; Standard Paving Company, 270,634; G. Steele Haulage, 229,105; Steetley Quarry Products Inc., 110,263; Stephens and Rankin Inc., 71,372; Gordon Stewart Trucking, 157,072; Stinson Equipment Ltd., 129,205; George Stockfish Ford Sales Ltd., 282,100; E. Stoger, 40,980; Storage-Plus Systems Ltd., 45,843; Strata Engineering Corporation, 252,989; Stratsys Management Inc., 98,362; W. Strok and Associates Ltd., 63,358; R. C. Stuart, 59,605; Sub-Con Industrial Group, 487,906; Suburban Landscaping, 61,514; Murray Summerfeldt, 44,205; David Sumsion, 51,598; Sunoco Inc., 204,340; Suntract Rentals, 250,476; Super City Truck, 48,970; Superior Mechanical Systems, 43,052; Superior Propane Inc., 67,857; H. Sutcliffe Ltd., 86,126; Harold Sutherland Construction, 50,269; V. W. Swinson, 41,563; Robert Symes, 71,280;
- 3M Canada, 1,236,016; Les Tabobondung Construction, 40,589; Tacel Ltd., 89,754; Tafel and Eggert In Trust, 68,432; Jerome D. Taylor Chev Olds Ltd., 68,338; TCG Materials Ltd., 745,629; Teal Manufacturing

(Windsor) Ltd., 270,749; Telecompute Business Centre, 117,329; Telecompute Integrated Systems, 64,958; Telefix Canada Inc., 49,098; Temfibre Inc., 47,554; Ter-Mar Construction Company Ltd., 64,912; Texaco Canada Inc., 446,043; B. Thomas Bulldozing Inc., 88,097; Thompson Ahern and Company Ltd., 52,298; Thurston Advisory Services Inc., 54,533; Gilford R. Tilson, 116,335; Tippet-Richardson Ltd., 62,325; TMS Western Star Inc. Ltd., 50,688; Todgham and Case Associates Inc., 114,671; Toledo Scale, 47,849; Paul Toohey, 65.484; Topping Electronics Ltd., 299,674; Toronto Harbour Commissioners, 521,628; Toronto Transit Commission, 768,263; University of Toronto, 154,931; Totten Sims Hubicki Associates (1981) Ltd., 1,278,959; Towland-Hewitson Construction Ltd., 443,040; Tracon Engineering Ltd., 41,175; Tranplan Associates, 182,541; Transmode Consultants Inc., 79,074; Travelite Trailers Inc., 226,900; A. Tremblay Contracting Ltd., 45,890; Donat Tremblay, 266,096; Trenton Gravel Products Ltd., 192,302; B. C. Trepanier Welding Ltd., 51,366; Tri Town Parts and Service, 45,793; Triathlon Vehicle Leasing, 230,801; Tricil Ltd., 53,030; Trimac Consulting Services Ltd., 56,193; Triton Engineering Services Ltd., 79,992; Trow Ontario Ltd., 517,970; TRT Sand and Gravel, 43,182; Truck and Tractor Equipment, 98,594; Turf Care Products Ltd., 42,436; Turner's Garage, 108,430; Twin Hills Mercury Sales Ltd., 52,261; Twin-Lock Iron Works Ltd., 40,705; Tyke's Road Preservers of Stevensville, 171,227; Gerry Tysoski, 100,635; Gordon Tysoski and Son Ltd., 140,629; K. Tysoski and Sons Ltd., 151,651; R. Tysoski and Sons Ltd., 150,705;

- U. A. P. London, 62,355; Ultramar Canada Inc., 68,813; UMA Engineering Ltd., 1,237,037; Uniroyal Goodrich Canada Inc., 45,875; United Agri Products, 283,952; United Co-Operatives of Ontario, 105,628; United Van Lines (Canada) Inc., 58,045; UTDC Inc., 2,613,286;
- V. B. Sand and Gravel Ltd., 48,599; F. Vallee, 67,484; Valley Blades Ltd., 224,070; Valley Heights Mobile Ltd., 46,970; A. H. Van Camp Equipment, 60,764; John Van Puyen Brook, 40,436; Vanderweyden Landscaping, 40,320; Varnicolor Chemical Ltd., 44,740; Vaughan Hydro, 96,113; VCH Excavating, 64,535; T. M. Veert, 56,795; Versatile Computer Products, 96,619; VGC of Canada Ltd., 63,673; L. V. Vickery Ltd., 112,765; Video Works London, 56,732; Viking-Cives Ltd., 617,565; Claude Villeneuve Company Ltd., 369,330; Vineland Quarries Ltd., 56,752; Voyageur Ford Mercury Sales Ltd., 295,636; Vquip Inc., 387,574; Vulcan Machinery and Equipment Ltd., 65,340; Vulsay Industries Inc., 94,768;

Norman Wade Company Ltd., 119,097; Wajax Industries Ltd., 246,201; B. P. Walker Associates Ltd., 44,889; Walmsley Brothers Ltd., 216,213; Dennis Walters Trucking, 127,075; Wanson Lumber Company (1957) Ltd., 55,385; Wanup Pit, 64,098; Wardrop Engineering, 80,555; Warren Bitulithic Ltd., 218,760; Waterford Sand and Gravel Ltd., 83,026; Regional Municipality of Waterloo, 66,672; University of Waterloo, 336,975; Waterloo-Guelph Airport Commission, 100,090; Watermaker Inc., 72,941; Jack Watson, 74,076; Watson Bowman Acme Inc., 109,082; Weinmann Electric Ltd., 109,517; Weldwood of Canada Ltd., 52,660; Welland-Port Colborne Airport Commission, 56,080; Wellington Disposal Company, 117,446; Wesco, 49,335; Roderick Wessell, 40,377; West Trucking, 60,428; Westburne Electric Supply Ltd., 125,801; Western Signs and Line Painting Ltd., 90,036; Westminster Public Utilities Commission, 105,099; Wheel and Rim Company of Canada Ltd., 43,436; White's Trucking, 304,495; Whitefish River Development Corporation, 46,620; Jacques Whitford Ltd., 85,734; Whitmell's, 119,718; Wild Leitz Canada, 260,674; Wilkinson and Kompass, 44,933; Williams Equipment Inc., 67,630; Donald H. Wills, 99,822; Ian Wilson, 66,764; Wilson Chevrolet Oldsmobile Ltd., 71,097; Winkler Filion and Wakely, 166,966; Winkler Lighting (Canada) Ltd., 96,744; Winslow-Gerolamy Motors Ltd., 99,497; R. E. Winter Associates Ltd., 585,820; Winter-Summer Maintenance Contracting, 100,475; Ken Winters Construction Ltd., 41,397; John Wlad and Sons Construction Ltd., 141,039; Wood Woltz and Merriman, 160,818; Wood-Land Tractor Inc., 202,344; Woodbine Downs Ltd., 45,000; Don Woods Fuels Ltd., 109,438; Work Wear Corporation of Canada, 55,333; World Weatherwatch, 219,802; Wraymar Construction and Rental Sales Ltd., 68,447; John W. Wren Construction Ltd., 100,751; Wunnumin Lake Band, 64,913; Wyllie and Ufnal Consultants Ltd., 672,471; John Wynen, 78,374;

Xerox Canada Inc., 513,326;

Yarzab Brothers Ltd., 73,864;

Zentronics, 110,659; Dave Zeppa, 43,660; Stan Zurbrigg, 75,974;

297725 Ontario Ltd., 80,594; Accounts under \$40,000 — 40,322,586.

Materials, Supplies—Municipal Payments (\$51,868,549):

Township of Alice and Fraser, 464,647; Town of Alliston, 51,520; Town of Almonte, 327,970; Town of Amherstburg, 98,084; Town of Ancaster, 41,504; Town of Arnprior, 342,654; Village of Athens, 332,083; Township of Atikokan, 86,298; Town of Aurora, 117,021; Town of Aylmer, 581,962;

- Village of Bancroft, 60,769; City of Barrie, 3,199,083; Town of Blind River, 1,234,311; Town of Bradford, 184,732; City of Brampton, 71,321; City of Brantford, 619,187; City of Brockville, 92,417; City of Burlington, 117,793;
- Town of Campbellford, 50,488; Township of Chapleau, 62,806; City of Chatham, 586,634; Town of Clinton, 114,597; Town of Cobalt, 394,109; Town of Cobourg, 251,019; Town of Cochrane, 127,547; Town of Collingwood, 250,337; Village of Cookstown, 95,158; City of Cornwall, 194,287;
- Township of Delhi, 293,006; Town of Dryden, 75,279; Town of Dunnville, 482,948; Regional Municipality of Durham, 1,038,106; Township of Dysart Et Al, 59,918;
- Village of Eganville, 401,918; Town of Elliott Lake, 41,375; Town of Espanola, 651,635; City of Etobicoke, 99.831;
- Town of Flamborough, 46,929; Village of Flesherton, 165,610; Town of Fort Frances, 484,947;
- Town of Gananoque, 163,308; Town of Geraldton, 68,887; Town of Goderich, 331,989; Village of Grand Bend, 345,399; City of Guelph, 374,682;
- Town of Halton Hills, 71,014; Regional Municipality of Hamilton Wentworth, 195,113; Town of Hanover, 432,821; County of Hastings, 48,683; Town of Hawkesbury, 192,895; Town of Hearst, 172,643; Township of Himsworth North, 150,589; Township of Himsworth South, 388,580; Town of Hornepayne, 40,000;
- Town of Iroquois Falls, 251,361;
- Town of Kapuskasing, 1,774,735; Town of Kenora, 252,639; Township of King, 44,290; City of Kingston, 780,731; Township of Kingston, 62,961; Town of Kirkland Lake, 113,091;
- Town of Learnington, 603,122; Town of Lindsay, 75,746; Town of Listowel, 371,523; City of London, 1,153,515;
- Township of Machin, 54,756; Township of Manitouwadge, 390,941; Town of Marathon, 52,314; Town of Markham, 113,448; Township of Michipicoten, 125,981; Town of Milton, 806,102; Village of Milverton, 172,534; City of Mississauga, 562,457;
- Township of Nakina, 635,102; Town of New Liskeard, 590,081; Regional Municipality of Niagara, 92,810; City of North York, 153,514; County of Northumberland, 74,155;
- Town of Oakville, 2,228,903; Town of Orangeville, 69,684; City of Ottawa, 347,462; Regional Municipality of Ottawa-Carleton, 481,796; City of Owen Sound, 150,989; County of Oxford, 178,210;
- Town of Paris, 185,887; Town of Parry Sound, 1,374,614; Regional Municipality of Peel, 572,196; City of Pembroke, 259,195; Town of Perth, 122,701; City of Peterborough, 388,620; Town of Picton, 326,435; Town of Port Elgin, 775,504; Town of Port Hope, 1,634,952; Village of Port Stanley, 150,621; Town of Powassan, 621,481;
- Town of Renfrew, 67,210; Township of Richmond, 308,216;
- City of St. Catharines, 151,808; City of St. Thomas, 93,500; City of Sarnia, 62,681; City of Sault Ste. Marie, 46,915; City of Scarborough, 179,889; Town of Shelburne, 324,419; Township of Shuniah, 171,120; Town of Simcoe, 53,450; Town of Sioux Lookout, 115,745; Town of Smith Falls, 525,089; Town of Smooth Rock Falls, 105,200; Municipality of South Renfrew, 211,215; Village of South River, 60,372; Township of Stanhope, 241,758; Town of Stayner, 127,547; City of Stoney Creek, 56,425; City of Stratford, 456,768; Regional Municipality of Sudbury, 424,967;
- Township of Terrace Bay, 109,592; Village of Thamesville, 182,406; City of Thunder Bay, 1,316,529; Town of Tillsonburg, 100,458; City of Timmins, 218,908; Municipality of Metropolitan Toronto, 962,484; City of Trenton, 3,107,005;
- Town of Wallaceburg, 201,233; Regional Municipality of Waterloo, 152,492; Town of Whitby, 204,623; City of Windsor, 2,537,156; Town of Wingham, 91,571;

Regional Municipality of York, 60,228; Accounts under \$40,000 — 2,693,968.

Materials, Supplies — Utilities (\$7,205,353):

Burlington Hydro, 110,463; Canadian Niagara Power, 43,744; Consumers Gas, 135,189; Esso Petroleum Canada Ltd., 99,486; Etobicoke Hydro, 296,656; Gloucester Hydro, 124,716; Great Lakes Power Ltd., 47,977; Hamilton Hydro, 95,084; ICG Liquid Gas Ltd., 112,165; ICG Propane, 80,860; ICG Utilities (Ontario) Ltd., 436,260; Kingston Public Utilities Commission, 139,314; Kitchener-Wilmot Hydro, 89,496; Mississauga Hydro, 269,340; Niagara Falls Hydro, 75,247; North Bay Hydro, 85,885; North York Hydro, 256,455; Northland Petroleum, 40,530; Oakville Hydro, 72,946; Ontario Hydro, 2,240,866; Ottawa Hydro, 95,786; Petro-Canada Inc., 116,773; Pickering Hydro, 45,356; St. Catharines Hydro, 68,332; Scarborough Public Utilities Commission, 143,716; Shell Canada Products, 57,007; Stoney Creek Hydro, 59,235; Superior Propane Inc., 98,054; Thorold Hydro, 201,945; Thunder Bay Hydro, 41,453; Union Gas Ltd., 177,511; Vaughan Hydro, 129,831; Welland Hydro, 54,133; Windsor Public Utilities Commission, 69,279; Accounts under \$40,000 — 994,263.

## Contracts (\$319,607,161):

- Leo Alarie and Sons Ltd., 183,730; Armbro Materials and Construction Ltd., 31,037,227; Armitage Construction Company Ltd., 345,937; George A. Armstrong Company Ltd., 4,862,256; Arnott Construction Ltd., 469,053;
- K. J. Beamish Construction Company Ltd., 2,015,035; Beaver Asphalt Paving, 802,893; Beaver Road Builders Ltd., 676,135; Belanger Construction (1981) Inc., 2,416,391; Belor Construction Ltd., 416,809; Bot Construction Canada Ltd., 29,048,508; Louis W. Bray Construction Ltd., 301,101; Brennan Paving and Construction Ltd., 2,051,582; Bridgecon Construction Ltd., 2,271,840; Bruell Contracting Ltd., 115,157; Bruno's Contracting Ltd., 3,952,066;
- Camaro Enterprises Ltd., 3,904,513; William Campbell Contractors Ltd., 429,465; Capital Paving Inc., 4,419,765; Cayuga Materials and Construction Ltd., 161,642; Thomas Cavanagh Construction Ltd., 3,715,376; Circle Construction Company Ltd., 559,072; Clara Industrial Services Ltd., 123,249; R. G. T. Clouthier Construction Ltd., 650,016; Coco Paving Inc., 533,487; Allan G. Cook Ltd., 5,931,978; Cornell Construction (1971) Ltd., 319,810; Cornwall Gravel Company Ltd., 399,632; Cox Construction Ltd., 5,254,217; G. E. Crandell Construction Ltd., 642,835; Cruickshank Construction Ltd., 2,182,152;
- Dagmar Construction Ltd., 6,712,154; Denjon Construction Ltd., 6,414,059; Deschenes Structures (Eastern) Inc., 3,518,935; Dibblee Construction Ltd., 6,440,005; James Dick Construction Ltd., 438,863; Donnegan's Haulage Ltd., 227,249; Dufferin Construction Company, 11,017,528;

Evans Contracting Ltd., 1,159,500; Evercrete Ltd., 540,043;

- FACCA Construction Company Ltd., 731,953; Fermar Paving Ltd., 5,726,495; Ferpac Paving Inc., 153,958; Gerald Finlay Construction Ltd., 190,640; Fowler Construction Company Ltd., 5,524,202;
- O. J. Gaffney Ltd., 768,493; Gazzola Paving Ltd., 3,301,084; General Chemical Canada Ltd., 676,271; Gest Network Xpertise Inc., 1,725,889; Bernt Gilbertson Enterprises Ltd., 1,758,499; Goodwood Sand and Gravel, 109,262; Gormley Aggrgates Ltd., 138,276; Graham Brothers Construction Ltd., 10,356,004; J. M. Grant Contractors (1986) Ltd., 8,583,426; Grants Transport Ltd., 192,987; R. T. Grills Construction Ltd., 643,268; Guild Electric Ltd., 705,249;
- Hard Rock Paving Company Ltd., 2,630,085; Harnden and King Construction, 7,502,719; Harrison-Muir Ltd. and H. M. Aquablast Ltd., 1,051,144; C. H. Heist Ltd., 2,364,287; Bob Hendricksen Construction Ltd., 562,697; Huntington Aggregates, 355,259; Huron Construction Company Ltd., 7,322,163;

King Paving and Materials Company, 1,307,866;

- M. J. Labelle Company Ltd., 1,164,180; D. Lamothe Northern Ltd., 3,087,225; Ledcor Industries Ltd., 5,871,389; Looby Construction Ltd., 2,871,188;
- M. S. O. Construction Ltd., 2,529,717; McLaim Construction Ltd., 865,759; Man-Co Construction Ltd., 2,222,831; H. J. McFarland Construction Company, 4,122,111; McLean Construction Ltd., 327,194; McNally and Sons Ltd., 895,198; McPherson-Andrews Contracting Ltd., 125,000; Miller Paving Ltd., 3,605,772; Miwel Construction Ltd., 747,583; Murray Group Ltd., 222,992; Hugh Munro Construction Ltd., 10,112,325;

- National Painting and Decorating (Hamilton) Ltd., 199,156; Niakwa Construction Ltd., 4,060,292; Norjohn Contracting Ltd., 282,212; Northland Bitulithic Ltd., 648,925;
- Pavex Canada Ltd., 391,860; Pitts Engineering Construction, 47,950; G. H. Poulin Contractor Ltd., 1,394,282; Powell (Richmond Hill) Contracting Ltd., 3,039,015;
- George Radford Construction Ltd., 222,864; Ramar Contractors Inc., 465,679; Rochefort Aggregate Supplies Ltd., 129,582; Royel Paving Ltd., 1,236,719;
- Seal-Top Paving and Construction Ltd., 83,629; E. and E. Seegmiller Ltd., 16,132,989; Seeley and Arnill Aggregates Ltd., 770,353; Selton Engineering Construction Inc., 61,278; Sentinel Paving and Construction, 434,234; Sentinel Paving and Construction Ltd., 1,234,191; Smiths Construction Company Arnprior Ltd., 5,643,620; Sonterlan Construction Corporation, 294,430; Stacey Electric Company Ltd., 103,584; Standard Paving Company, 433,290; Steed and Evans Ltd., 2,435,885; Stephens and Rankin Inc., 4,186,282; Russell H. Stewart Construction Company Ltd., 440,976; Harold Sutherland Construction Ltd., 203,105;
- Taggart Construction Ltd., 2,206,512; G. Tari Ltd., 5,244,439; Thunder Bay Harbor Improvements Ltd., 76,770; Towland (London) 1970 Ltd., 2,662,210; Towland-Hewitson Construction Ltd., 5,921,375;
- UCL and Belor Construction Ltd., 138,447;
- VTC Industrial Coatings Ltd., 444,000; D. J. Venasse Construction Ltd., 774,056; Vipco Electronic Industries Inc., 1,116,804;
- Walmsley Brothers Ltd., 570,916; Warren Bitulithic Ltd., 2,727,061; George Wimpey Canada Ltd., 1,514,436;
- 255328 Ontario Ltd., 543,534; 383941 Ontario Ltd., 583,183; 737970 Ontario Ltd., 302,000; Accounts under \$40,000 391,131.

### Property Payments (\$49,490,656):

John David Armstrong, 51,142; Automotive Plaza (Hwy 7 and Bowes Rd.) Ltd., 101,578; Bank of Montreal, 86,075; Barchester Investments Ltd., 8,016,704; Barnes Sammon and Naftel In Trust, 151,477; Ray Bertrand, 100,912; Donald Allan Bierstock, 58,716; Binks Simpson In Trust, 50,141; Bowbrook Investment Ltd., 110,475; Brantford City, 71,590; Rosanne Cadeau, 101,107; Kevin Ross and Mary Jean Carney, 103,339; Cataraqui Region Conservation Authority, 47,525; Cheung Kwong Investment Company Ltd., 71,500; Wilfred Courvoisier, 82,500; Township of Cumberland, 157,375; Danovilla Holdings Ltd., 163,800; Eatons Properties Ltd. and The T. Eaton Realty Company, 390,844; Ann Ellen Elliott, 52,500; Elsett Realty Company Ltd., 258,000; Essnal Investments Ltd., 317,350; First Pioneer Petroleums (Central) Ltd., 70,115; Fisher Mill Estates Ltd., 475,800; Lindsay and Thelma Gotlie, 60,050; Gowling Strathy and Henderson In Trust, 306,057; Estate of George Inglis, 220,561; Ronald A. Javitch, 120,250; City of Kingston, 120,935; Lockhart Colin Trinnell and Marlyne Ann Crosty, 412,793; City of London, 44,555; Sterling Everett and Gloria Ann Lund, 63,754; Nick Matecsa, 239,933; Menkes Pinetree Developement Company Ltd., 1,712,100; Midland Gravel Company (Canada) Ltd., 5,235,200; Ministry of Government Services, 16,215,213; Morningard Developments Ltd., 1,229,700; Mornorland Ltd., 349,827; Ontario Canoe Trip, 50,220; Ontario Hydro, 710,097; Oshawa Properties Ltd., 615,900; Petro Canada Inc., 843,105; Ram-Land Corporation, 3,087,565; Receiver General for Canada, 44,305; Estate of Roger Seguin, 122,409; Paul and Dorothy Snider, 164,940; John Wilfred and Lois Ruth Snyder, 100,085; Trofina Industries Ltd., 212,160; Wainbranch Developments Inc. and Jane-Langstaff Ltd., 203,390; Weir and Foulds, 66,429; City of Windsor, 70,211; George Zobec Milos and Linda Kralik, 115,850; 16-3 Developments Ltd., 2,289,000; 350634 Ontario Ltd., 149,515; 693617 Ontario Ltd., 106,079; 695777 Ontario Inc., 572,500; 732312 Ontario Ltd., 171,400; Accounts under \$40,000 — 2,374,003.

Grants, Subsidies, etc. (\$1,265,579,637):

Grants (\$1,213,314):

Canadian Council of Motor Transportation Administrators, 142,145; Ontario Good Roads Association, 133,088; Roads and Transportation Association of Canada, 507,582; Accounts Under \$100,000 — 430,499.

GO Transit (\$241,284,500).

Subsidies—Counties (\$98,421,578):

Brant, 1,598,300; Bruce, 3,414,600; Dufferin, 1,204,500; Elgin, 5,870,300; Essex, 3,408,900; Frontenac, 2,317,100; Grey, 4,849,800; Haliburton, 2,239,900; Hastings, 3,825,400; Huron, 5,100,300; Kent, 3,271,300; Lambton, 2,485,900; Lanark, 2,949,000; Leeds and Grenville, 3,768,700; Lennox and Addington, 2,678,250; Middlesex, 4,763,000; Muskoka, 5,469,300; Northumberland, 2,009,700; Oxford, 3,446,600; Perth, 3,127,700; Peterborough, 3,396,000; Prescott and Russell, 3,533,500; Prince Edward, 1,751,900; Renfrew, 4,205,400; Simcoe, 3,260,600; Stormont Dundas and Glengarry, 5,913,600; Victoria, 3,561,728; Wellington, 5,000,300;

Subsidies—Township Roads Indian Reserves (\$152,998,258):

- Adelaide, 130,700; Adjala, 393,000; Admaston, 357,800; Albemarle, 290,400; Aldborough, 320,700; Alfred, 352,500; Alice and Fraser, 359,000; Alnwick, 124,600; Amabel, 423,700; Amaranth, 560,100; Ameliasburgh, 201,600; Amherst Island, 1,021,400; Anderdon, 137,400; Anson Hindon and Minden, 238,400; Armour, 156,900; Armstrong, 282,100; Arran, 682,900; Artemesia, 581,000; Arthur, 463,100; Ashfield, 450,700; Asphodel, 223,000; Assiginack, 190,100; Athol, 111,200; Atikokan, 674,000; Atwood, 139,200; Augusta, 352,600;
- Bagot and Blythfield, 320,900; Bangor Wicklow and Mcclure, 382,100; Bastard and Burgess, 265,700; Bathurst, 398,900; Bayham, 458,100; Beckwith, 340,000; Bedford, 278,200; Belmont and Methuen, 243,500; Bentinck, 417,200; Bexley, 105,000; Biddulph, 228,700; Black River Matheson, 1,410,900; Blandford Blenheim, 646,600; Blanshard, 192,100; Bonfield, 393,400; Bosanquet, 386,300; Brant, 426,000; Brantford, 529,800; Brighton, 155,300; Brock, 1,099,000; Bromley, 334,700; Brooke, 445,000; Bruce, 403,700; Brudenell and Lyndoch, 224,200; Burford, 419,600; Burleigh and Anstruther, 152,800;
- Caldwell, 133,400; Caledonia, 336,100; Calvin, 214,100; Cambridge, 360,600; Camden, 331,900; Camden East, 644,500; Cape Croker Indian Reserve, 127,000; Caradoc, 386,100; Caradoc Indian Reserve, 132,400; Carden, 152,500; Cardiff, 107,100; Carling, 337,800; Carlow, 249,300; Carnarvon, 109,900; Carrick, 470,000; Casey, 140,400; Casimir Jennings and Appleby, 213,000; Cavan, 364,800; Chamberlain, 242,100; Chandos, 181,100; Chapleau, 133,300; Chapman, 129,400; Chapple, 443,900; Charlottenburgh, 578,800; Chatham, 386,000; Chisholm, 562,600; Clarence, 539,500; Clarendon and Miller, 234,200; Colborne, 206,100; Colchester North, 214,800; Colchester South, 382,700; Collingwood, 422,800; Conmee, 209,900; Cornwall, 1,582,620; Cosby Mason and Martland, 185,000; Cramahe, 231,200; Culross, 381,100; Cumberland, 1,277,100;
- Dack, 132,900; Darling, 180,900; Dawn, 479,700; Day and Bright Additional, 118,700; Delaware, 177,900;
  Delhi, 962,300; Denbigh Abinger and Ashby, 494,100; Derby, 230,000; Dorion, 141,500; Douro, 195,200; Dover, 357,600; Downie, 258,000; Drummond, 247,300; Dummer, 204,500; Dungannon, 117,900; Dunwich, 283,500; Dymond, 658,061; Dysart Et Al, 861,000;
- East Ferris, 213,400; East Garafraxa, 339,700; East Hawkesbury, 427,500; East Luther, 209,100; East Wawanosh, 225,300; East Williams, 160,000; East Zorra-Tavistock, 456,100; Eastnor, 325,100; Edwardsburgh, 333,000; Egremont, 519,100; Ekfrid, 260,100; Elderslie, 380,900; Eldon, 324,600; Elizabethtown, 498,800; Ellice, 287,800; Elma, 409,700; Elzevir and Grimsthorpe, 188,700; Emily, 374,600; Emo, 236,200; Enniskillen, 559,200; Ennismore, 212,900; Eramosa, 279,900; Erin, 540,700; Ernestown, 495,789; Essa, 617,200; Euphemia, 390,000; Euphrasia, 566,100;
- Faraday, 171,000; Fauquier-Strickland, 319,900; Fenelon, 366,700; Field, 202,900; Finch, 277,800; Flos, 490,400; Foley, 129,700; Front of Escott, 103,600; Front of Leeds and Lansdowne, 238,100; Front of Yonge, 155,900; Fullarton, 187,900;
- Galway and Cavendish, 151,000; Georgian Bay, 182,300; Gillies, 169,400; Glackmeyer, 256,100; Glamorgan, 115,000; Glanbrook, 426,000; Glenelg, 527,200; Goderich, 250,800; Golden, 183,900; Gosfield North, 135,100; Gosfield South, 225,400; Goulbourn, 626,300; Grattan, 190,700; Greenock,

354,800; Grey, 469,300; Griffith and Matawatchan, 108,200; Guelph, 134,500;

Hagar, 818,600; Hagarty and Richards, 286,300; Haldimand, 552,000; Hallowell, 175,800; Hamilton, 761,200; Harley, 205,800; Harvey, 203,400; Harwich, 444,400; Hay, 231,500; Herschel, 277,200; Hibbert, 220,900; Hilliard, 179,000; Hillier, 143,400; Hilton, 165,900; Himsworth North, 174,400; Himsworth South, 166,200; Hinchinbrooke, 305,100; Holland, 578,800; Hope, 384,400; Hornepayne, 120,300; Horton, 241,900; Howard, 328,800; Howe Island, 193,000; Howick, 829,500; Howland, 353,000; Hudson, 145,400; Hullett, 331,400; Humphrey, 140,700; Hungerford, 569,300; Huntingdon, 359,400; Huron, 442,100;

Ignace, 173,400; Innisfil, 807,000;

Johnson, 278,400;

- Kaladar Anglesea and Effingham, 178,100; Kennebec, 255,700; Kenyon, 396,000; Keppel, 496,600; Kerns, 223,200; Kincardine, 480,400; King, 819,000; Kingston, 869,484; Kinloss, 379,700; Kitley, 428,800;
- La Vallee, 155,700; Laird, 191,200; Lake of Bays, 363,200; Lanark, 371,300; Lancaster, 308,202; Lavant Et
   Al, 543,200; Laxton Digby and Longford, 112,900; Lindsay, 282,200; Lobo, 346,500; Lochiel, 473,600;
   Logan, 269,600; London, 534,200; Loughborough, 183,600; Lutterworth, 110,700;
- MacDonald Meredith and Aberdeen Additional, 219,900; Machar, 144,400; Machin, 124,200; Madoc, 339,300; Maidstone, 403,100; Malahide, 548,800; Malden, 135,700; Manitouwadge, 145,300; Manvers, 375,600; Mara, 620,100; Mariposa, 569,200; Marmora and Lake, 341,300; Maryborough, 467,600; Matchedash, 112,800; Matilda, 381,100; Mattice Val Cote, 305,300; Mayo, 128,900; McDougall, 156,200; McGarry, 142,500; McGillivray, 285,100; McKellar, 156,100; McKillop, 259,200; McMurrich, 209,800; McNab, 424,500; Medonte, 578,000; Melancthon, 512,600; Mersea, 312,000; Metcalfe, 125,100; Michipicoten, 206,000; Minto, 317,600; Monmouth, 361,000; Mono, 503,400; Montague, 413,300; Monteagle, 252,300; Moonbeam, 488,600; Moore, 441,000; Moosonee Development Area Board, 124,600; Morley, 178,400; Mornington, 273,700; Morris, 426,500; Mosa, 282,300; Mountain, 296,600; Mulmur, 624,500; Murray, 461,400; Muskoka Lakes, 753,000;
- Nakina, 102,400; Neebing, 505,100; Nichol, 221,400; Nipigon, 232,100; Nipissing, 348,500; Norfolk, 1,148,400; Normanby, 439,400; North Burgess, 126,300; North Crosby, 176,000; North Dorchester, 392,900; North Dumfries, 233,200; North Easthope, 312,000; North Elmsley, 107,700; North Fredricksburgh, 130,900; North Himsworth, 112,900; North Plantagenet, 431,500; Norwich, 537,600; Nottawasaga, 644,700;
- O'Connor, 253,100; Olden, 339,600; Oliver, 329,100; Onondaga, 228,700; Ops, 335,700; Orford, 198,000; Orillia, 647,600; Oro, 651,800; Osgoode, 1,010,100; Osnabruck, 299,800; Oso, 242,300; Osprey, 526,800; Otonabee, 454,400; Oxford on Rideau, 332,100;
- Paipoonge, 323,400; Pakenham, 272,600; Palmerston Et Al, 331,500; Papineau, 105,000; Peel, 370,300;
  Pelee, 898,900; Percy, 405,700; Perry, 203,700; Petawawa, 199,400; Pilkington, 243,300; Pittsburgh, 382,200; Plummer Additional, 315,900; Plympton, 456,800; Portland, 371,200; Proton, 641,200; Puslinch, 252,700;
- Radcliffe, 144,400; Raglan, 148,300; Raleigh, 330,600; Rama, 186,500; Ramsay, 473,300; Ratter and Dunnet, 226,700; Rawdon, 542,600; Rear of Leeds and Lansdowne, 264,300; Rear of Yonge and Escott, 138,700; Red Lake, 307,200; Richmond, 346,200; Rideau, 605,900; Rochester, 192,900; Rolph Buchanan Wylie and McKay, 135,400; Romney, 145,400; Ross, 380,300; Roxborough, 390,300; Russell, 453,400; Ryerson, 301,300;
- St. Edmunds, 154,500; St. Joseph, 250,900; St. Vincent, 323,300; Sandfield, 127,900; Sandwich South, 210,300; Sandwich West, 777,230; Sarawak, 201,700; Saugeen, 314,400; Saugeen Indian Reserve, 106,500; Scugog, 961,173; Sebastopol, 139,800; Seymour, 429,600; Shedden, 216,900; Sheffield, 240,900; Sherwood Jones and Burns, 226,900; Shuniah, 214,900; Sidney, 539,800; Six Nations Indian Reserve, 513,200; Smith, 357,900; Sombra, 533,200; Sommerville, 161,900; Sophiasburgh, 176,800; South Algona, 133,000; South Crosby, 182,500; South Dorchester, 229,100; South Dumfries, 290,000; South Easthope, 115,600; South Elmsley, 126,300; South Marysburgh, 104,600; South Plantagenet, 494,900; South West Oxford, 621,400; Southwold, 506,000; Spanish River Indian Reserve, 133,600; Springer, 947,100; Stafford, 211,700; Stanhope, 153,100; Stanley, 247,900; Stephen, 371,600;

Storrington, 339,400; Strong, 211,400; Sullivan, 536,200; Sunnidale, 479,400; Sydenham, 634,000;

Tay, 590,800; Tecumseth, 496,300; Tehkummah, 265,400; Terrace Bay, 112,200; The Archipelago, 161,000; The Spanish River Indian Reserve, 897,500; Thessalon, 371,800; Thompson, 105,700; Thurlow, 337,600; Tilbury East, 354,500; Tilbury North, 123,300; Tilbury West, 131,700; Tiny, 623,700; Tosorontio, 254,300; Tuckersmith, 289,500; Tudor and Cashel, 180,000; Turnberry, 238,300; Tyendinaga, 491,400; Tyendinaga Indian Reserve, 115,400;

Usborne, 200,600; Uxbridge, 1,028,200;

Val Rita Harty, 244,600; Verulam, 354,000; Vespra, 329,600;

Wainfleet, 442,800; Wallace, 270,400; Walpole Island Indian Reserve, 171,700; Warwick, 324,000; Wellesley, 349,200; West Carleton, 1,427,200; West Garafraxa, 295,600; West Gwillimbury, 502,000; West Hawkesbury, 267,000; West Lincoln, 1,111,800; West Luther, 206,200; West Nissouri, 208,800; West Wawanosh, 218,400; West Williams, 206,900; Westmeath, 440,100; Wikwemikong Indian Reserve, 167,000; Wilberforce, 359,900; Williamsburgh, 285,200; Wilmot, 520,200; Winchester, 302,100; Wolfe Island, 235,100; Wolford, 211,400; Wollaston, 131,500; Woolwich, 728,500;

Yarmouth, 431,100;

Zone, 127,600; Zorra, 883,800; Accounts under \$100,000 — 4,504,999.

Subsidies—Regional Government (\$205,316,602):

Durham, 11,850,900; Haldimand Norfolk, 6,301,800; Halton, 3,089,920; Hamilton-Wentworth, 41,101,366;
 Niagara, 9,797,800; Ottawa-Carleton, 103,884,891; Peel, 4,166,425; Sudbury, 8,047,300; Waterloo, 6,726,200; York, 10,350,000;

Subsidies—Cities, Towns, Villages etc. (\$566,345,385):

Metropolitan Toronto, 222,530,329; Ajax, 4,824,520; Alexandria, 156,700; Alliston, 175,200; Almonte, 200,400; Amherstburg, 206,111; Ancaster, 840,200; Amprior, 290,700; Aurora, 1,066,004; Aylmer, 152,700:

Bancroft, 143,900; Barrie, 2,470,270; Beeton, 109,700; Belle River, 135,200; Belleville, 2,384,364; Blenheim, 164,800; Blind River, 128,500; Bracebridge, 932,025; Bradford, 257,500; Brampton, 9,932,566; Brantford, 4,509,209; Brighton, 127,200; Brockville, 1,002,081; Burlington, 6,340,490;

Caledon, 2,248,000; Cambridge, 3,027,432; Campbellford, 148,000; Capreol, 161,000; Carleton Place, 414,000; Chatham, 2,111,859; Chesley, 114,800; Clearwater, 594,457; Clinton, 126,400; Cobourg, 856,079; Cochrane, 315,300; Colborne, 118,200; Collingwood, 523,696; Cookstown, 107,600; Cornwall, 1,688,441;

Deep River, 141,800; Deseronto, 117,500; Dryden, 850,300; Dundas, 807,500; Dunnville, 527,500; Durham, 115,000;

East Gwillimbury, 926,900; East York, 2,405,600; Elliot Lake, 824,521; Elora, 139,800; Espanola, 308,988; Essex, 198,800; Etobicoke, 8,237,700;

Fenelon Falls, 136,200; Fergus, 244,900; Flamborough, 1,230,100; Forest, 114,800; Fort Erie, 1,554,058; Fort Frances, 509,404;

Gananoque, 491,800; Georgina, 1,310,600; Geraldton, 254,200; Gloucester, 1,215,000; Gloucester, 1,100,000; Goderich, 440,300; Gravenhurst, 628,000; Grimsby, 507,500; Guelph, 3,823,585;

Haileybury, 443,469; Haldimand, 1,024,000; Halton Hills, 1,557,414; Hamilton, 6,150,500; Hanover, 314,619; Hawkesbury, 330,500; Hearst, 733,600; Huntsville, 1,135,400;

Ingersoll, 815,100; Iroquois Falls, 461,600;

Jaffray and Melick, 275,877;

Kanata, 725,600; Kapuskasing, 708,400; Kearney, 164,200; Keewatin, 124,100; Kenora, 424,195;

- Kincardine, 304,500; Kingston, 3,870,379; Kingsville, 210,600; Kirkland Lake, 869,465; Kitchener, 8.297.959;
- Leamington, 464,612; Lincoln, 837,500; Lindsay, 737,256; Listowel, 218,900; Little Current, 281,300; London, 15,375,837;
- Markham, 7,518,949; Mattawa, 109,100; Meaford, 274,000; Midland, 339,000; Milton, 1,643,147; Mississauga, 34,145,122; Mitchell, 134,600; Morrisburg, 127,600; Mount Forest, 185,800;
- Nanticoke, 1,198,500; Napanee, 246,200; Nepean, 2,715,000; New Liskeard, 316,000; Newcastle, 2,310,864; Newmarket, 1,244,508; Niagara Falls, 4,151,431; Niagara On The Lake, 733,300; Nickel Centre, 661,977; North Bay, 4,202,244; North York, 11,247,000;
- Oakville, 6,839,279; Onaping Falls, 268,000; Orangeville, 442,500; Orillia, 1,268,852; Oshawa, 5,570,860; Ottawa, 8,414,700; Owen Sound, 1,293,485;
- Paris, 337,408; Parry Sound, 325,400; Pelham, 522,500; Pembroke, 744,070; Penetanguishene, 360,000; Perth, 272,400; Petawawa, 110,700; Peterborough, 4,066,320; Petrolia, 328,800; Pickering, 2,595,851; Picton, 113,300; Point Edward, 189,231; Port Colborne, 886,800; Port Elgin, 256,700; Port Hope, 543,490; Port McNicoll, 119,000; Port Stanley, 149,000; Prescott, 216,900;
- Rayside Balfour, 593,000; Renfrew, 318,821; Richmond Hill, 4,462,142; Ridgetown, 155,300; Rockcliffe Park, 147,300; Rockland, 242,000;
- St. Catharines, 5,166,281;
  St. Clair Beach, 119,800;
  St. Mary's, 363,000;
  St. Thomas, 1,499,473;
  Sarnia, 2,363,513;
  Sault Ste. Marie, 5,354,962;
  Scarborough, 10,839,506;
  Seaforth, 119,300;
  Simcoe, 644,000;
  Sioux Lookout, 135,700;
  Smiths Falls, 332,200;
  Smooth Rock Falls, 666,600;
  Southampton, 243,000;
  Stayner, 145,200;
  Stoney Creek, 844,000;
  Stratford, 1,802,920;
  Strathroy, 320,500;
  Sturgeon Falls, 261,000;
  Sudbury, 6,393,342;
- Tecumseh, 216,300; Thornbury, 104,000; Thorold, 680,471; Thunder Bay, 6,903,789; Tilbury, 140,000; Tillsonburg, 552,000; Timmins, 3,727,572; Toronto, 13,481,000; Tottenham, 135,500; Trenton, 493,900; Tweed, 103,300;
- Valley East, 789,400; Vanier, 262,600; Vankleek Hill, 126,600; Vaughan, 4,610,638;
- Walden, 900,030; Walkerton, 226,500; Wallaceburg, 411,500; Wasaga Beach, 421,800; Waterloo, 2,514,674; Watford, 103,400; Welland, 1,833,363; Westminster, 319,000; Whitby, 2,324,408; Whitchurch Stouffville, 492,000; Wiarton, 128,000; Winchester, 154,800; Windsor, 12,210,655; Wingham, 125,700; Woodstock, 2,067,416;
- York, 3,120,000; Accounts under \$100,000 5,737,150.

Less: Recoveries from Other Ministries and Agencies (\$122,293,801):

Attorney General 63,038; Community and Social Services, 74,613; Consumer and Commercial Relations, 97,853; Culture and Communications, 49,796; Energy, 135,691; Environment, 512,649; Government Services, 259,163; Health, 87,296; Housing, 40,105; Industry, Trade and Technology, 52,575; Management Board of Cabinet, 405,879; Natural Resources, 638,157; Northern Development and Mines, 117,347,745; Solicitor General, 175,991; Tourism and Recreation, 1,857,059; Treasury and Economics, 78,150; Other recoveries, 418,041.


\$2,318,725,270

## MINISTRY OF TRANSPORTATION — Concluded

## Statutory (\$41,557)

## Minister's Salary (\$31,749)

Hon. W. Wrye			
Parliamenta	ary Assistant's Salary (\$9,808)		
G. Miller			
Sun	nmary of Expenditure		
Voted			
Salaries and Wages		331,905,855	
Employee Benefits		66,913,531	
Travelling Expenses		15,786,336	
Other Payments	1,9	904,077,991	
Statutory			2,318,683,713 41,557



# MINISTRY OF TREASURY AND ECONOMICS

Hon. R. Nixon, Minister

#### DETAILS OF EXPENDITURE

### Voted

## Salaries and Wages (\$19,684,092)

Temporary Help Services (\$466,051):

Management Board of Cabinet, 168,446; Temporary Office Service Inc., 62,548; Accounts under \$40,000 — 235.057.

## Employee Benefits (\$3,384,251)

Payments for: Canada Pension Plan, 231,938; Long Term Income Protection, 124,889; Ontario Health Insurance Plan, 156,872; Employer Health Tax, 82,004; Supplementary Health and Hospital Plan, 108,490; Dental Plan, 93,194; Public Service Pension Fund, 1,111,875; Unfunded Liability — Public Service Superannuation Fund, 123,224; Unemployment Insurance, 332,181; Accounts under \$40,000 — 34,734.

Other Benefits: Maternity Leave Allowances, 60,792; Attendance Gratuities, 73,390; Severance Pay, 406,340; Voluntary Exit Options, 320,128; Accounts under \$40,000 — 11,985.

Payments to Other Ministries (\$180,004):

Housing, 122,435; Accounts under \$40,000 — 57,569.

Less: Recoveries From Other Ministries (\$67,789): Accounts under \$40,000 — 67,789.

#### Travelling Expenses (\$250,059)

Hon. R. Nixon, 8,803; D. Reycraft, 248; C. Hart, 324; B. Davies, 8,704; M. Mogford, 1,523; Accounts under \$7,500 — 230,457.

#### Other Payments (\$59,252,060)

Materials, Supplies, etc. (\$48,281,148):

Brendan Wood, Tutsch and Partners Inc., 72,000; Canada Post Corporation, 150,000; Compatibles Plus Inc., 78,517; Compu-Rite Business Services, 51,352; Computerland, 140,356; Conference Board of Canada, 46,873; Crowntek Business Centres Inc., 91,175; Data Resources Inc., 79,033; Digital Equipment of Canada Ltd., 46,809; Entré Computer Centre, 155,578; Gemesys Limited, 58,910; Goldfarb Consultants, 170,000; Gordon Capital Corporation, 100,000; Hamilton Computer Sales and Rentals, 130,597; Howarth and Smith Limited, 180,781; International Business Machines of Canada Ltd., 210,154; Inter-City Papers Limited, 165,422; Microbest Computers Inc., 45,575; Ministries: Attorney General, 314,439; Government Services, 1,667,501; Housing, 1,231,759; Labour, 50,753; Management Board of Cabinet, 99,678; Natural Resources, 39,831,007; Solicitor General, 84,601; Tourism and Recreation, 172,804; Office Equipment Canada Inc., 44,984; Peat Marwick Stevenson and Kellog, 50,000; Price Waterhouse Associates, 283,339; Receiver General for Canada, 71,750; Reff Products Limited, 129,129; Serials Management Systems Canada Ltd., 72,212; Sidus Systems Canada Inc., 54,545; Telecompute Intergrated Systems Inc., 43,843; 3R Computer Systems and Services Inc., 48,265; University of Toronto, 52,011; University of Waterloo, 136,870; Utlas International Canada, 49,311; Western Management Consutants, 50,225; Xerox Canada Inc., 509,366; Accounts under \$40,000 — 2,124,809.

Less: Recoveries from Other Ministries (\$865,185):

Management Board of Cabinet, 527,524; Cabinet Office, 66,308; Energy, 56,632; Revenue, 53,127; Accounts under \$40,000 — 161,594.

Grants, Subsidies, etc. (\$10,852,314):

Other (\$12,352,314):

City of Port Colbourne, 700,000; Conference Board of Canada, 136,000; Corporation of the City of Sault Ste. Marie, 773,703; Corporation of the City of Cornwall, 266,500; Corporation of the City of Brantford, 2,500,000; Corporation of the Town of Kenora, 200,000; Ministries: Culture and Communi-

## MINISTRY OF TREASURY AND ECONOMICS — Continued

cations, 5,863,800; Tourism and Recreation, 166,874; Ontario Development Corporation, 1,500,000; Township of Sandwich West, 165,835; Accounts under \$100,000 — 79,602.

Less: Recoveries from Other Ministries (\$1,500,000): Northern Development and Mines, 1,500,000.

Loans and Investme	nete (\$110 500).	
Loans and Investme	ents (5118.598):	


Ontario Development Corporation, 118,598.		
Total Other Payments	• • • • • • • • • • • • • • • • • • • •	59,252,060
Statutory (\$4,290,519,025)		
Minister's Salary (\$31,749)		
Hon. R. Nixon		31,749
Parliamentary Assistant's Salary (\$9,808)		
D. Reycraft       August 2, 1989 to March 31, 1990         C. Hart       April 1, 1989 to August 2, 1989		
Interest on Debt Issued for Provincial Purposes (\$4,284,366	5,894)	
Interest on Ontario Securities		
Provincial Issues to Public	13,558,395	
Discount on Treasury Bills	25,122,270	38,680,665
Canada Pension Plan Investment Fund	1,478,513,606	
Teachers' Superannuation Fund	1,555,995,328	
Public Service Pension Fund Interest	191,068,113 117,250,592	
Ontario Municipal Employees Retirement Fund		
Canada Mortgage and Housing Corporation	26,686,867	
Federal-Provincial Winter Capital Works	2,181,662	
The Municipal Works Assistance Act	474,973	
Federal-Provincial Employment Loans	471,445 59,160	2 272 701 746
Federal-Provincial Special Development Loans		3,372,701,746
Interest on Public Service Superannuation		
Fund	491,886,004	
Interest on Superannuation Adjustment Fund	178,666,826	
Interest on Province of Ontario savings	170,000,020	
Deposits	172,657,036	843,209,866
		0.15,207,000
Other Interest, Exchange, Discount and		
Commission:		
Ministry of the Environment Sinking Fund for		
Recovery of Cost of Capital Assets	2,858,828	
The Pits and Quarries Control Act	4,133,619	
Motor Vehicle Accident Claims Fund	2,837,363	
Ministry of the Environment Reserve Fund for Renewal,		
Replacement, and Contingencies	1,198,655	
Personal Property Security Assurance Fund	919,689	
Land Title Assurance Fund	7,500	
Terry Fox Research Fund	193,995	
The Fund for Milk and Cream Producers	269,494	
Bequests and Scholarships	181,944	
Queen Elizabeth II Ontario Scholarship Fund	54,341	
Waste Well Disposal Security Fund	77,106	
Ontario Police College Library Trust Fund	599	
Waste Disposal Sites Trust Fund	5,903	
Financial Assurance Trust Fund — Environmental		
D. A. C. A. A.	4 204	

Protection Act .....

4,284

# MINISTRY OF TREASURY AND ECONOMICS — Concluded

Ontario Heritage Foundation	132	
Interest on the Legislative Assembly Retirement		
Allowances Account	4,682,960	
Interest on bank overdraft	2,416,123	
General administrative expenses	114,587	
Banking service charges	2,217,358	
Bank commission	69,569	
Public debt administration costs	39,918	
Ontario Agricultural Museum Trust Fund	5,362	
Ontario Provincial Police Trust Fund	813,278	
Provincial Judges Benefit Act	5,931,605 1,044,489	
Deputy Ministers' Benefit Act Premium on Purchase of U.S. Funds	(304,084)	29,774,617
- Fremium on Furchase of O.S. Funds	(304,004)	
		4,284,366,894
Pension and Related Adjustment Funds (\$6,110,574)		
Superannuation Adjustment Fund		
Allowances, Refunds, etc. (\$370,326)		
Retirement Pension Plan of Ryerson Polytechnical		
Institute		370,326
mstrute		370,320
Legislative Assembly Retirement Allowances Account		
Allowances, Refunds (\$2,728,879)		
Sundry Pensions		2,728,879
D		
Provincial Judges Benefits Fund Allowances (\$2,849,068)		
Payments from Provincial Judges Benefits Fund,		
the Courts of Justice Act		2,849,068
		2,2 ,
Deputy Ministers' Benefit Account		
Allowances (\$162,301)		
Payments from Deputy Ministers' Benefit Account		162,301
		6,110,574
		·
Summary of Expenditure		
Summary of Expenditure		
Voted		
Salaries and Wages	19,684,092	
Employee Benefits	3,384,251	
Travelling Expenses	250,059	
Other Payments	59,252,060	
		82,570,462
Statutory		4,290,519,025
Total Expenditure, Ministry of Treasury and Economics		\$4,373,089,487



# OFFICE RESPONSIBLE FOR WOMEN'S ISSUES

Hon, Mavis Wilson, Minister

#### DETAILS OF EXPENDITURE

#### Voted

## Salaries and Wages (\$5,136,681)

Temporary Help Services (\$334,107):

Pinstripe, 57,986; Accounts under \$40,000 - 276,121.

## Employee Benefits (\$617,158)

Payments for: Canada Pension Plan, 49,375; Group Life Insurance, 6,133; Long Term Income Protection, 23,164; Ontario Health Insurance Plan, 25,413; Employer Health Tax, 18,435; Supplementary Health and Hospital Plan, 18,424; Dental Plan, 14,836; Public Service Pension Fund, 180,982; Unfunded Liability — Public Service Superannuation Fund, 19,865; Unemployment Insurance, 66,851.

Other Benefits: Maternity Leave Allowances, 14,137; Severance Pay, 19,574; Voluntary Exit Options, 13,453.

Workers' Compensation Board, 1,873.

Payments to Other Ministries (\$144,643): Accounts under \$40,000 — 144,643.

## Travelling Expenses (\$151,030)

Hon. M. Wilson, 2,605; N. Alboim, 6,183; B. L. Beak, 11,387; A. M. Holmes, 9,104; Accounts under \$7,500 — 121,751.

### Other Payments (\$11,149,959)

Materials, Supplies, etc. (\$5,631,302):

Avebury Research, 53,786; Camp Associates Advertising, 43,352; Catalyst Research and Communications, 40,000; Karin Caue Communication, 47,990; Charlez Translations Ltd., 46,721; Crowntek Business Centres Inc., 131,660; Ethnic Ad Inc., 68,297; Glen-Warren Productions, 44,674; Higdon Ormsby Design Associates Inc., 63,863; Infocentre Network, 57,240; McCann Computer Systems Ltd., 42,819; Media Buying Services Ltd., 411,237; Metro Labour-Education, 120,000; Middleton and Double Inc., 45,858; Ministries: Attorney General, 592,148; Correctional Services, 540,318; Education, 132,611; Government Services, 548,289; Solicitor General, 198,344; Murray and File, 40,000; Sylvia Novac, 59,990; Skyworks, 125,563; University Copy, 50,941; Urban Dimensions Group Inc., 48,700; Xerox Canada Inc., 45,688; Accounts under \$40,000 — 2,031,213.

Grants, Subsidies, etc. (\$5,518,657):

Ministries: Attorney General, 166,300; Citizenship, 401,827; Colleges and Universities, 1,083,400; Community and Social Services, 200,000; Correctional Services, 165,517; Education, 920,539; Health, 226,650; Municipal Affairs, 441,157; Northern Development and Mines, 184,544; Accounts under \$100,000 — 1,728,723.

## **Statutory (\$15,622)**

# Minister's Salary (\$10,570)

## Parliamentary Assistant's Salary (\$5,052)

## OFFICE RESPONSIBLE FOR WOMEN'S ISSUES - Concluded

## **Summary of Expenditure**

Total Expenditure, Office Responsible for Women's Issues	\$17,070,450
Statutory	17,054,828 15,622
Other Payments	
Travelling Expenses	
Employee Benefits	
Voted Salaries and Wages	