MINISTRY OF AGRICULTURE AND FOOD

Hon. Jack Riddell, Minister

DETAILS OF EXPENDITURE

Voted

Salaries and Wages (\$72,552,939)

Temporary Help Services (\$698,267):

DGS Group, 116,892; Management Board of Cabinet, 201,927; The People Bank, 44,529; Tempco Services Ltd., 66,446; Templus, 36,937; Terry Doyle Personnel Ltd., 43,706; Top of the Line Office Services, 59,411; Accounts under \$30,000 - 128,419.

Less: Recoveries from other Ministries and Agencies, (\$1,597,790)

Employee Benefits (\$11,216,001)

- Payments to the Treasurer of Ontario re: Canada Pension Plan, 1,002,880; Group Dental Plan, 403,954; Group Life Insurance, 139,341; Long Term Income Protection, 611,614; Ontario Health Insurance Plan, 1,121,358; Payment on Public Service Superannuation Fund, 3,063,837; Superannuation Adjustment Fund, 628,076; Supplementary Health and Hospital Plan, 511,655; Unemployment Insurance, 1,812,052.
- Other Benefits Attendance Gratuities, 233,198; Death Benefits, 16,926; Maternity Leave, 196,106; Severance Pay, 329,693; Voluntary Exit Options, 885,942.

Workers' Compensation Board, 292,089.

Payments to other Ministries, (\$74,939): Ministry of Municipal Affairs, 45,390: Accounts under \$30,000 - 29,549.

Less: Recoveries from other Ministries, (\$107,659): Ministry of Skills Development, 64,666; Accounts under \$30,000 - 42,993.

Travelling Expenses (\$4,129,346)

Hon. Jack Riddell, 11,108; C. M. Switzer, 9,095; B. M. Agar, 6,829; D. K. Alles, 11,411; J. L. Anderson, 6,444; J. S. Ashman, 7,400; E. Bailey, 6,902; N. Bardecki, 7,630; G. Benoit, 6,535; K. Bereza, 8,186; R. H. Berry, 6,735; J. R. Bird, 12,600; D. A. Blair, 7,637; P. K. Blay, 35,220; V. Boncheff, 6,271; K. G. Boyd, 6,286; G. A. Brown, 6,575; R. Burak, 6,619; R. Caine, 6,960; K. D. Cameron, 18,867; A. Chapman, 19,457; M. L. Chartrand, 13,121; S. Clare, 14,022; G. H. Collin, 18,998; T. R. Crozier, 9,667; S. M. Cullen, 6,619; J. D. Curtis, 10,536; R. DaCosta, 43,032; A. Donohoe, 27,925; D. Dougall, 8,891; R. Duckworth, 16,946; C. R. Dukelow, 7,922; R. Dunlop, 9,320; V. Durickovic, 6,063; H. Ediger, 11,326; D. H. Fisher, 7,024; J. C. Fisher, 6,308; J. W. Fisher, 8,052; K. R. Fisk, 8,671; G. C. Fleming, 6,348; A. W. Forsyth, 8,098; R. Frank, 6,067; J. J. Gardner, 26,031; G. Gellner, 7,676; D. B. George, 6,066; J. F. Gough, 8,578; K. J. Grier, 7,522; D. H. Grout, 7,752; J. J. Hagarty, 11,700; W. C. Haggart, 8,819; D. Haley, 6,524; G. M. Harapa, 7,145; G. K. Harron, 6,415; J. N. Henry, 10,106; N. W. Hoag, 6,842; D. K. Hoffman, 7,598; K. M. Hubbs, 10,867; M. A. Huff, 9,017; D. E. Jackson, 8,552; C. M. Jacobs, 16,934; J. P. Johnson, 8,131; M. Jordan, 6,772; I. J. Kennedy, 11,218; B. J. Kennedy, 7,831; K. W. Ker, 7,967; W. F. King, 7,812; C. Klein, 7,013; K. Knox, 14,357; K. Kruz, 9,152; L. Lantz, 6,419; F. Lappano, 6,939; J. Lavictorie, 7,623; K. R. Lavis, 6,154; G. M. Lawrie, 6,001; H. R. Leadbetter, 8,408; B. Leake, 10,539; E. H. Lick, 7,818; M. K. Loh, 58,321; B. Lowe, 7,381; D. G. Luckham, 16,444; H. Luyken, 6,408; R. E. Macartney, 6,244; F. R. MacDonald, 7,193; W. Malcolm, 6,806; F. Mansfield, 9,986; R. M. Marcou, 7,389; D. Mark, 19,641; J. R. Martin, 7,799; S. J. Martin, 7,265; K. A. McDermid, 8,034; K. A. McEwen, 12,966; R. D. McLaren, 7,872; M. R. McDonald, 6,867; H. E. McGill, 8,521; R. A. McKenzie, 9,337; J. McKinlay, 6,202; R. J. McLaughlin; 8,747; D. McRory, 7,823; A. Meresz, 7,352; J. D. Methot, 8,748; C. D. Milne, 18,770; R. J. Milne, 6,183; N. E. Moore, 6,693; W. Y. Moore, 10,607; R. L. Morrison, 9,416; B. B. Murray, 15,215; J. Nederend, 7,616; A. T. O'Connor, 6,960; H. Olechowski, 7,122; M. J. Paulhus, 11,525; H. C. Pauls, 38,182; C. A. Peloquin, 6,990; R. Perkin, 7,504; K. W. Pinder, 10,929; P. J. Prochazka, 27,346; G. S. Quesenel, 6,264; J. C. Rennie, 26,280; G. B. Richards, 23,950; L. Richer, 6,627; D. H. Ridgway, 6,617; L. P. Ritchie, 7,982; S. E. Robinson, 8,709; D. J. Rose, 8,177; P. E. Rzandki, 7,118; J. R. Sandever, 17,257; B. Seguin, 12,358; G. O. Shaw, 6,220; W. G. Shier, 6,186; K. C. Sills, 9,752; A. Smith, 6,305; I. Smith, 12,208; S. W. Squire, 9,199; A. J. Stampfer, 26,197; D. Stockton, 7,424; R. P. Stone, 7,596; J. D. Stone, 8,769; W. L. Sweet, 7,904; D. Taylor, 6,747; A. F. Thompson, 6,081; G. H. Thompson, 7,716; S. D. Thompson, 6,644; D. J.

MINISTRY OF AGRICULTURE AND FOOD — Continued

Thomson, 8,936; R. Toellner, 8,658; E. J. Tomecek, 9,053; R. G. Urquhart, 11,845; J. R. Uyenaka, 10,692; L. H. M. Vasarais, 13,167; G. G. Ward, 6,878; M. Warren, 13,165; M. L. Webb, 10,966; C. Weil, 6,936; M. E. Werry, 6,033; J. H. Wheeler, 9,092; A. W. Whitehead, 6,960; S.J. Willis, 6,145; R. G. Wright, 6,959; Accounts under \$6,000 - 2,499,149.

Other Payments (\$459,116,109)

Materials, Supplies, etc. (\$55,669,193):

Abacus Computers, 48,998; Adcom Electronics Limited, 49,147; Agritech Systems Inc., 48,492; Ahearn and Soper Inc., 75,419; Air Canada, 30,807; Albian Computer Systems Ltd., 62,600; Alfa-Laval Limited, 31,533; American Calan Inc., 35,275; American Express Canada Inc., 129,436; American Hospital Supply, 173,737; Ansco Systems Consultants Inc., 84,838; Bank of Montreal, 432,418; Barber-Ellis Fine Papers, 39,504; BDH Chemicals Canada Limited, 31,743; BDH Computer Systems Incorporated, 51,966; T. Beach, 34,645; Beauregard Press Ltd., 56,220; Beaver Foods Ltd., 86,351; B. Bedard, 55,737; Bell Canada, 1,312,642; P. K. Blay, 35,724; BP Information Management Services, 61,489; D. Broome, 32,892; P. Buckley, 31,799; Canada Catering Co. Limited, 99,779; Canada Post Corporation, 921,797; Canadian Corps of Commissionaires, 69,598; Canadian Tire Associate Stores, 33,577; Caledon Laboratories Ltd., 70,133; Campbell Ford Sales Ltd., 56,892; Campbell Scientific Canada Corp., 36,966; Cation Excavating Limited, 31,840; CDMV Inc., 62,377; G. Chambers Limited, 88,940; D. R. Chowen, 30,110; J. L. Clark Manufacturing Ltd., 30,032; CM Inc., 442,106; Commission Hydro Electrique D'Alfred, 45,648; Communication Services, 39,968; Compugen Systems Ltd., 465,903; Compu-Redi, 50,299; Computerland, 131,359; Computer Class Corporation, 42,214; Computer Genesis, 41,083; Constellation Hotel, 52,361; Continental/Golin/Harris Communications Inc., 49,750; Convex Systems Limited, 266,849; Copeland Lumber, 44,406; Corporation of the Village of Alfred, 31,482; Corporate Microsystems Inc., 180,377; Coulter Electronics of Canada Ltd., 113,729; Courier Information Systems, 41,944; C. P. Consulting, 34,470; C P Express & Transport Ltd., 48,639; Crowntek Inc., 1,379,710; Croydon Furniture Systems Inc., 157,812; Dale & Company Limited, 39,695; Datamex Ltd., 32,423; John Deere Limited, 62,114; The Delta Chelsea Inn, 38,470; Department of Scientific and Industrial Research, 119,380; Di Associates Inc., 113,450; Dickey-John Canada Inc., 62,163; R. Dick, 46,512; The Dominion Press Limited, 51,988; Emex Systems Inc., 37,384; G. Engelberts, 30,172; W. J. English, 43,333; Entre Computer Centre, 345,317; ERB Refrigerated Transport Limited, 34,370; Esso Petroleum Canada, 107,579; Exeter Plymouth Chrysler Ltd., 89,185; K. Fisher, 38,961; Fisher Scientific Limited, 214,335; Frey Livestock Equipment, 116,736; Gestetner Inc., 219,826; Gestetner Canada Limited, 87,287; Global Upholstery Company Limited, 99,612; Goderich Plymouth Chrysler Ltd., 30,086; Grand & Toy Limited, 197,943; Green Valley Farms Inc., 83,295; The Griffith Laboratories Limited, 727,227; Hadley Tekscience (Canada) Inc., 39,591; Hamilton Computers Sales and Rentals, 51,015; G. C. Hanford Manufacturing Company, 45,174; Hastings & Hogg, In-Trust, 185,000; D. Hodgins, 31,507; Holiday Inn-Guelph, 33,271; HSP Graphics Ltd., 36,004; Huckabone O'Brien & Radley-Walters, 86,716; IBI Group, 39,910; I.B.M. Canada Limited, 420,369; Infomex Systems, 60,515; Instore Focus Inc., 32,580; Intercity Papers Limited, 148,897; Inter-City Welding Supplies Limited, 47,421; Interconnect Equipment Systems, 60,702; International Precision Incorporate, 39,692; D. Jack, 126,810; E. Jette, 37,284; K & H & Quickfall Ltd., 191,647; Keren International Inc., 68,106; Kerr Graphics Limited, 34,134; Kincaid Equipment Manufacturing, 88,966; Langdon Starr Inc., 148,650; Lanpar Technologies Inc., 187,229; Leedham Systems Management, 90,815; E. G. Lewin, 66,138; Lockwood Films (London) Inc., 88,546; M. K. Loh, 67,626; The Long Group, 220,392; Lord Farms, 42,721; M & S Productions Limited, 39,709; MacPherson, Swire & Associate, 73,740; MacTronix Ltd., 139,446; Magna Informatics, 56,522; Maple Grove (Kemptville) Ltd., 54,191; Maple Leaf Mills Limited, 61,373; Marshall Macklin Monaghan Limited, 36,452; Maxima Computer Task Group Ltd., 247,586; McKinnell Farm Equipment Limited, 75,275; McAinsh & Co. Limited, 161,735; B. McCulloch, 109,427; R. A. McDonald Limited, 32,335; McKim Advertising Ltd., 1,532,195; McLaren Morris and Todd Limited, 36,972; McLean Security, 54,281; Metro Plymouth Chrysler Ltd., 31,888; R. Millard, 35,948; Millipore Waters, 58,231; Milton Hydro Electric Commission, 39,926; Ministries: Attornrey General, 493,020; Government Services, 5,712,711; Industry and Trade, 1,716,478; Management Board of Cabinet, 179,163; Municipal Affairs, 254,836; Transportation and Communications, 35,503; Mohawk Data Sciences Canada Ltd., 31,505; J. L. Morgan, 34,971; Multicolor Printing Limited, 99,269; W. T. Nagge, 83,385; The Niagara Institute, 32,768; A. C. Nielsen Company of Canada Ltd., 30,403; Noble Empire Awards, 52,469; Northern Telephone Limited, 52,968; Northern Microsolutions Ltd., 76,688; Nothers Awards & Identification Ltd., 84,865; Novotel Hotel Mississauga, 38,589; Nutritional Management Services Ltd., 280,905; D. A. O'Brien, 50,982; Olivetti Canada Limited, 269,041; Ontario Centre for Farm Machinery and Food Processing Technology, 43,620; Ontario Chrysler (1977) Ltd., 132,620; Ontario Hydro, 261,267; The Ontario Milk Marketing Board, 127,382; W. Paling, 35,080; Peninsula Ford-Mercury Sales Limited, 31,923; Perkin-Elmer Canada Ltd., 30,040; C. M. Peterson Co. Ltd., 58,583; Petro Canada Inc., 354,675; Phoenix Information Systems Ltd., 178,619; H. Piersig & Associates, 41,944; The Pillar and Post Inn and

MINISTRY OF AGRICULTURE AND FOOD - Continued

Restaurant, 46,920; Pitney Bowes, 89,776; Plantagenet Printing, 61,445; Plantech Control System, 44,455; J. & N. Poel, 39,400; Polaris Computer Systems Ltd., 367,920; R. Poole, 31,577; H. Poolman, 32,079; Price Waterhouse Chartered Accountants, 146,787; Print Plus Computer Supplies, 31,579; Process-Instrument Systems Limited, 40,717; Professional Computer Consultants Group Ltd., 235,815; Provincial Graphics Inc., 70,027; N. A. Pulver, 38,665; Purolator Courier Ltd., 177,895; Rabco Systems Group, 265,312; Ralston Purina Canada Inc., 639,248; RBW Graphics, 73,244; Receiver General for Canada, 246,121; Reed Stenhouse Companies Limited, 111,254; Reff Incorporated, 617,786; Richards Packaging Inc., 95,876; RMRS Systems, 172,694; Rosenfeld Insurance, 39,504; P. P. Roy Insurance Brokers Inc., 30,841; Royal Agriculture Winter Fair, 71,336; Salasan Associates Inc., 45,455; The Sales Support Company (Merchandising Services) Inc., 32,112; Schmidt Scientific Ltd., 40,811; Scotti Enterprises, 59,605; Shell Canada Limited, 174,728; Showmakers Inc., 66,979; Smith's Farm Equipment Jasper Ltd., 50,973; Smith, Glaude & Scott, In-Trust, 185,000; SMW Advertising Ltd., 637,162; Southam Paragon Graphics, 34,564; Spanyi and Associates, 53,750; Stevenson Kellogg Ernst & Whinney, 133,220; Sunoco Inc., 46,622; Supersweet Feeds, 107,151; Swiss Print & Graphics Limited, 37,986; Tab Products of Canada Limited, 34,041; Telecompute Business Centre, 358,621; Tenet Computer Group Inc., 163,462; Texaco Canada Inc., 118,701; R. Thompson, 32,615; Touche Ross & Co., 36,484; Tourama Travel Servicentres, 197,119; Treeways Engineering Limited, 39,644; Treleaven's (Lucknow) Feed Mill Ltd., 63,485; Tulsa Computer Products Ltd., 226,863; Union Gas Limited, 79,568; United Co-Operatives of Ontario, 220,635; University of Guelph, 1,015,754; University of Saskatchewan, 51,165; University of Waterloo, 62,129; M. Vangassen, 36,043; H. N. Vance, 63,027; O. & M. Vandewynckel, 42,715; L. & E. L. Vantright, 39,868; Varian Canada Inc., 55,473; Versa Services, 138,961; Vickers & Benson Advertising Ltd., 195,584; Visway Leasing Inc., 170,639; Waekens Chrysler Plymouth Ltd., 36,338; C. & L. Walkom, 39,211; P. Walsh, 51,502; Wang Equipment Services Canada Inc., 40,932; Waterloo Inc., 46,541; C. J. Watson, 34,161; The Wefa Group, 63,750; W. F. Wehenkel, 44,385; Wendell Motor Sales Ltd., 89,181; Xerox Canada Inc., 559,874; J. K. Young Company Limited, 41,935; Zeenat Systems, 40,345; 5D Computer Systems & Supplies Inc., 46,468; Accounts under \$30,000 - 18,157,257.

Less: Recoveries from other Ministries and Agencies (\$485,011):

Energy, 153,561; Natural Resources, 250,640; Northern Development and Mines, 55,341; Accounts under \$30,000 - 25,469.

Grants, Subsidies, etc. (\$403,446,916):

Grants specified in Expenditure Estimates (\$572,824):

Association des Fermieres de L'Ontario, 750; Canadian 4H Council, 14,074; Canadian Horticultural Council, 11,850; Canadian Western Agribition, 1,000; Central Ontario Cheesemakers' Association, 500; College "Royals" (Ontario Agricultural College), 350; Federated Women's Institutes of Ontario, 25,000; Foundation for Rural Living, 75,000; International Plowing Match Local Committee, 10,000; Ontario Plowmen's Association, 62,400; Junior Farmers' Association of Ontario, 32,000; Ontario Association of Agricultural Societies, 25,000; Ontario Beef Cattle Performance Association, 1,550; Ontario Beekeepers' Association, 4,000; Ontario Council of Rabbit Clubs, 500; Ontario Fur Breeders' Association Inc., 5,000; Ontario Horticultural Association, 19,000; Ontario Independent Meat Packers and Processors Association, 50,000; Ontario Soil and Crop Improvement Association, 65,000; Ontario Swine Breeders' Association, 500; Ontario Tout Farmers' Association, 1,000; Ontario Swine Breeders' Association, 500; Ontario Tout Farmers' Association, 1,000; Ontario Vacation Farm Association, 8,0.10; Ottawa Winter Fair, 26,000; Outstanding Young Farmers Program — Central Region Jaycees, 2,000; Prince of Wales Prize/Queen's Guineas Competition, 850; Royal Agricultural Winter Fair, 100,000; Union culturelle des Franco-Ontariennes, 3,500.

Grants, other (\$402,874,092):

Grants re Aberdeen Pavillon (\$50,000); City of Ottawa, 50,000.

Grants (Capital) re Sector Support Payments (\$309,510): Cream Assistance Program (\$226,235): Sundry Producers under \$30,000 --- 226,235.

Tender Fruit Tree Planting Program (\$83,275): Sundry Farmers under \$30,000 - 83,275.

Grants (Capital) re Food Processing Assistance Program (\$1,938,922):

Billy Bee Honey Products Ltd., 46,247; Bittner Packers Limited, 43,686; Bright Cheese and Butter Manufacturing Co. Ltd., 50,000; Cave Springs Cellars, 35,208; Central Smith Creamery, 39,640; Pietro

MINISTRY OF AGRICULTURE AND FOOD — Continued

Culotta Grapes Ltd., 30,700; Dimpflmeier Bakery Limited, 50,000; Dominion Egg Ltd., 47,000; Elmira Poultry Inc., 50,000; European Noodles Inc., 50,000; Ferndale Vineyards Inc., 50,000; Fillicetti Foods Inc., 50,000; Ghanem Bros. Ltd., 32,030; Halton Flour Milling Inc., 32,506; Hernder Farm Limited, 36,667; Hewitt's Dairy Ltd., 35,530; Hillebrand Estates Winery, 50,000; Hillside Canning (1986) Ltd., 50,000; Ice Cream Patio Limited, 45,667; Imperial Flavours Inc., 50,000; Jacobs Farms Limited, 50,000; Kerr Brothers Ltd., 50,000; King Canning Inc., 33,333; W. T. Lynch Foods Limited, 50,000; Olinda Foods Inc., 50,000; Palmerston Creamery, 50,000; Pop-ins Frozen Foods Co., Ltd., 41,950; Siena Foods Limited, 49,956; Summersweet Fine Foods Limited, 50,000; Upper Canada Brewing Company, 34,867; Wagener's Meat & Delicatessen Ltd., 50,000; Accounts under \$30,000 — 553,935.

Grants (Operating) re Sector Support Payments (\$3,322,589): Grape Surplus Disposal Program (\$2,760,000): Samson Belair Inc. in Trust, 2,760,000.

Interest Sudsidy re Nestle Enterprises Ltd., (\$266,250): Ontario Development Corporation, 266,250.

Grants re Natural Fry Inc., (\$92,592): Ontario Potato Growers' Marketing Board, 92,592.

Asparagus Production Incentive Program (\$16,521): Sundry Farmers under \$30,000 — 16,521.

Interest Subsidy re Grain Financial Protection Board Loans (\$34,147)

Interest Subsidy re Tobacco Surplus Disposal Program, (\$128,079): Canadian Imperial Bank of Commerce, 128,079.

Grant to the Potato Financial Protection Board (\$25,000):

Grants (Operating) re Food Processing Assistance (\$101,580):

Market Research (\$52,645): Sundry Suppliers under \$30,000 - 52,645.

Financial Counselling (\$48,935): Sundry Suppliers under \$30,000 — 48,935.

Grants (Operating) re Foodland Ontario Shared Cost (\$732,708):

Canadian Mushroom Grower's Association, 33,754; Ontario Apple Marketing Commission, 78,157; Ontario Cattlemen's Association, 74,808; Ontario Egg Producers' Marketing Board, 66,000; Ontario Grape Growers' Marketing Board, 47,543; Ontario Greenhouse Vegetable Producers' Marketing Board, 66,000; Ontario Milk Marketing Board, 82,230; Ontario Pork Producers' Marketing Board, 45,883; Ontario Tender Fruit Producers' Marketing Board, 47,112; Ontario Turkey Producers' Marketing Board, 66,000; Accounts under \$30,000 – 125,221.

Grants (Operating) re Export Sales Aid (\$535,025):

Ontario Apple Marketing Commission, 98,582; Upper Canada Brewing Company, 30,768; Accounts under \$30,000 - 405,675.

Grants (Operating) to Ontario Grain Corn Council (\$100,000).

Grants (Capital) re Fruit and Vegetable Quality Improvement Programs (\$1,948,334):

Walter Bak Farms Ltd., 39,417; Bay Ridge Orchards Limited, 159,204; Carron Farms Ltd., 50,000;
Durham Growers Co-operative Storage Limited, 53,202; Eversweet Corn Company Ltd., 50,000;
Exeter Produce & Storage Co. Ltd., 48,800; Gordon Forth Farms Ltd., 39,897; Golden Town Apple
Products Ltd., 50,000; Leighton Martin, 38,250; The Norfolk Fruit Growers' Association, 193,767;
Norfolk Cherry Company, 34,089; St. Davids Produce (Niagara) Ltd., 39,846; Sun Parlour
Greenhouse Growers' Co-operative Limited, 33,149; B. & T. Van Ymeren, 52,235; W. D. Potato
Limited, 45,216; 713508 Ontario Limited, 106,910; Accounts under \$30,000 - 914,352.

MINISTRY OF AGRICULTURE AND FOOD - Continued

Grants to the Ontario Stock Yards (\$538,000).

Research Projects, Agricultural Services, Diploma Courses and Other Training Program (\$26,385,001).

Grants to Ontario Veterinary College (\$3,600,000).

Grants to Ontario Dairy Herd Improvement Corporation (\$3,100,000).

Grants to Agricultural and Food Research Fund (\$2,000,000).

Grants to Rural organizations and Services (\$1,333,602): Agricultural and Horticultural Societies — Accounts under \$30,000 — 1,151,550.

Ontario Soil and Crop Improvement Association (\$96,102): Payments to branches and organizations of the Soil and Crop Improvement Association and Growers of Elite Seed Potatoes, 64,171: Sundry Persons, 31,931.

Other grants to Rural Organizations (\$85,950): Sundry Organizations — Accounts under \$30,000 — 85,950.

Grants (Capital) under the Soil Conservation and Environmental Protection Program (\$5,684,407): Ontario Soil and Crop Improvement Association, 40,879; Ministry of Natural Resources, 67,500; Sundry Farmers — Accounts under \$30,000 — 5,576,028.

Less: Recoveries from other Ministries (\$408,957): Environment, 408,957.

Grants re Northern Ontario Agricultural Projects (\$603,247): Capital Grants (\$88,342): Sundry Farmers under \$30,000 — 88,342. Operating Grants (\$514,905): Sundry Farmers under \$30,000 — 514,905.

Less: Recoveries from other Ministries (\$600,000): Northern Development and Mines, \$600,000.

Grants (Capital) re Land Conservation Management (\$337,916): Accounts under \$30,000 — 337,916.

Grants under the Drainage Act (\$6,665,846):

Townships (\$6,160,011):

Amabel, 34,136; Armstrong, 31,369; Atwood, 56,347; Blandford-Blenheim, 31,985; Caldwell, 46,276; Caledonia, 33,241; Casimir, Jennings & Appleby, 48,320; Chapple, 36,742; Chatham, 109,201; Colchester South, 32,534; Cumberland, 40,304; Dover, 317,177; Dymond, 87,101; East Hawkesbury, 41,391; East Luther, 66,217; East Williams, 36,997; East Zorra-Tavistock, 55,743; Ekfrid, 32,817; Elma, 71,114; Enniskillen, 75,798; Fullarton, 42,836; Harwich, 104,288; Hay, 33,045; Hilliard, 39,108; Howard, 102,085; Hullett, 37,397; Lochiel, 34,997; Logan, 77,988; Malahide, 47,017; McKillop, 56,388; Mersea, 143,097; Minto, 87,981; Moore, 34,366; Morley, 42,629; Mosa, 37,103; Mountain, 212,517; Norfolk, 79,644; Norwich, 140,130; Osgoode, 481,717; Plympton, 34,395; Raleigh, 148,684; Ratter and Dunnet, 42,903; Rideau, 62,023; Roxborough, 396,345; South Plantagenet, 30,814; Southwold, 30,128; Springer, 88,091; Tilbury East, 88,348; Tilbury North, 49,743; Tilbury West, 49,270; Tuckersmith, 33,097; Wainfleet, 43,724; Wallace, 61,927; Warwick, 69,150; West Nissouri, 30,953; Wolfe Island, 34,433; Zorra, 197,650; Accounts under \$30,000 — 1,549,190.

Towns (\$272,637):

Caledon, 52,337; Dunnville, 40,463; Valley East, 129,145; Accounts under \$30,000 - 50,692.

Cities (\$100,892):

Nanticoke, 79,643; Accounts under \$30,000 - 21,249.

MINISTRY OF AGRICULTURE AND FOOD — Continued

Villages (\$1,446): Accounts under \$30,000 — 1,446.

Improvement Districts (\$5,163): Accounts under \$30,000 — 5,163.

Personal Payees (\$125,697): Accounts under \$30,000 — 125,697.

Grants (Operating) for Land Conservation Management (\$2,250,000) University of Guelph, 1,000,000; Land Stewardship Research Fund, 750,000; Ontario Crop Improvement Association, 500,000.

Municipal Taxes on A.R.D.A. Owned Property (\$52,184):

Tile Drainage Debentures and Loans — Interest Subsidy to Borrowers under the Tile Drainage Act (\$4,669,048).

Tile Drainage Loans Northern Ontario (\$50,500): Sundry Farmers under \$30,000 - 50,500.

Grants re Red Meat Industry Development (\$9,043,006): Capital Grants (\$2,718,267): Cow Calf Program (\$735,675): Sundry Farmers under \$30,000 — 735,675.

> Stocker Slaughter Program (\$1,167,366): Sundry Farmers under \$30,000 — 1,167,366.

Sheep Program (\$496,253): Sundry Farmers under \$30,000 - 496,253.

AgriNorth Program (\$603,784): Sundry Farmers under \$30,000 - 603,784.

Less: Recoveries from other Ministries (\$284,811): Northern Development and Mines, 284,811.

Operating Grants (\$6,324,739):

Cow Calf Program (\$4,484,001):

Red Meat Research Fund, 800,000; Agri-Food Laboratories, 33,590, Sundry Farmers under \$30,000 - 3,650,411.

Stocker, Slaughter Program (\$1,327,348): Sundry Farmers under \$30,000 — 1,327,348.

Sheep Program (\$319,032): Sundry Farmers under \$30,000 — 319,032.

Sheep Marketing Agency (\$100,089).

AgriNorth Program (\$188,538): Queenstown Association, 65,000; Sundry Farmers under \$30,000 – 123,538.

Less: Recoveries from other Ministries (\$94,269): Northern Development and Mines, 94,269.

Grants re Designated Area Veterinary Assistance (\$641,171):

G. Deuzeman, 43,861; L. Fischer, 60,710; J. D. Pierce, 36,182; W. D. Scott, 30,333; Accounts under \$30,000 - 470,085.

Grants re Pork Industry Improvement (\$5,776,104):

14

MINISTRY OF AGRICULTURE AND FOOD - Continued

Capital Grants (\$2,983,488):

Industry Development Grants (\$1,699,651):

Sundry Farmers under \$30,000 - 1,699,651.

Marketing Assistance (\$1,283,837):

Canada Packers Inc., 114,831; F. W. Fearman Co. Ltd., \$457,298; Pillar Sausages Limited, 99,275; Quality Meat Packers Limited, 317,587; J. M. Schneider Inc., 294,846.

- Operating Grants (\$2,792,616):
 - Ontario Pork Industry Improvement Research Fund, 1,600,000; Ontario Swine A.I. Association, 66,552; Accounts under \$30,000 1,126,064.

Direct Support and Stabilization Payment Programs (\$322,114,349)

Capital Grants (\$40,445,619):

Farm Management, Safety and Repair Program (\$39,036,409): Sundry Farmers under \$30,000 - 39,036,409.

Greenhouse Energy Incentive Program (\$1,374,502):

A. Dehu, 34,000; C. Diciocco, 34,000; P. B. Dyck, 34,000; Erieview Acres, 32,816; Eygenraam Greenhouses, 34,000; R. Mastronardi IPR Farms Ltd., 32,767; N. Mastronardi, 31,875; V. Peralta, 30,256; Accounts under \$30,000 - 1,110,788.

Less: Recoveries from other Ministries (\$762,217): Energy, 762,217.

Housing for Seasonal Workers (\$796,925): Sundry Farmers under \$30,000 - 796,925.

Operating Grants (\$281,668,730):

Farm Tax Reduction Program, (\$154,537,320):

Aldershot Greenhouses Ltd., 51,224; Armstrong Holdings, 44,875; Beaty Farms Limited, 111,953; Bradley Farms Ltd., 46,693; Burnbrae Farms Ltd., 76,209; Cambridge (Galt) Conservation Authority, 92,937; Campeau Corporation, 36,318; Canada Packers Inc., 32,982; Cockshutt Greenhouses Ltd., 31,432; Continental Mushroom, 44,845; Delmor Holdings (Windsor) Hampton Holdings of Windsor Ltd., 31,780; Dofasco Inc., 32,406; Fernlea Flowers Ltd., 51,392; Fleming Farms Inc., 46,576; Fines Flowers Ltd., 53,430; Flinkert Farms Ltd., 30,347; Highline Produce Ltd., 33,938; Horizon Chiks Ltd., 39,267; Jacobs Farms Ltd., 34,350; Lake Erie Tobacco, 48,041; Leaver Mushrooms Co. Ltd., 52,419; Maple Leaf Mills Ltd., 47,830; Meadowglen Mushroom Growers, 47,881; M.O.S. Entnerprises Ltd., 55,486; New Venice Corp. Ltd., 35,846; Ontario Potato Distributing, 59,470; Produce Processors Ltd., 44,211; Runnymede Development Corp., 47,082; Sheridan Nurseries Ltd., 36,723; Stelco, 59,855; Stroud Ernest Leonard, 36,219; T M Sprat, 53,256; Upper Thames River Conservation Authority, 38,521; Westbrook Greenhouses, 65,628; Windfields Farm Ltd., 73,879; Woodlynn Farms Ltd., 35,764; Accounts under \$30,000 — 152,776,255.

Ontario Farm Adjustment Assistance Program (\$5,302,800):

Contribution to the Program to Honour Guarantees, 5,060,714; Interest Subsidy Payments, 242,086.

Farm Income Stabilization Program (\$38,420,323):

The Farm Income Stabilization Fund (\$24,500,000): The Farm Income Stabilization Commission — 24,500,000.

Tripartite Stabilzation Program (\$13,903,917):

Ontario Tripartite Stabilization Fund (Hog), 9,573,883; Ontario Tripartite Stabilization Fund (Slaughter Cattle), 2,031,134; Ontario Tripartite Stabilization Fund (Cow Calf), 303,637; Ontario Tripartite Stabilization Fund (Lamb), 9,718; Ontario Tripartite Stabilization Fund (White Beans), 1,547,280; Ontario Tripartite Stabilization Fund (Apples), 438,265.

Potato Stabilization Program (\$16,406): Sundry Farmers under \$30,000 — 16,406.

Ontario Beginning Farmers' Assistance Program (\$12,505,380):

MINISTRY OF AGRICULTURE AND FOOD - Continued

Amco Farms Inc., 39,398; Cipkar Farms, 42,160; G & E DeJong, 33,997; W. W. Kuipers, 37,201;
S. & M. McGregor, 33,742; T. F. Mendrek, 32,152; S. & R. Singh, 32,783; R. & S. VanDeuren, 30,146; Accounts under \$30,000 - 12,223,801.

Family Farm Interest Rate Reduction Program (\$68,753,917):

- L. E. Allen, 32,706; P. R. Bailey, 33,829; A. J. Benninger, 31,410; H. & L. Bissig, 36,977; S. Blondeel, 34,200; R. A. Bregman, 32,831; H. Bults Jr., 30,963; H. Bults, 30,963; J. Clement, 33,362; G. Cooper, 34,200; L. E. Cox, 32,485; F. Deleebeeck, 31,485; J. G. Devereaux, 35,899; M. & B. Dykstra, 45,349; Exeter Produce & Storage Co. Ltd., 31,495; D. D. Geiger, 62,946; L. F. Gerow, 33,319; R. Geysens, 33,290; K. C. Goodhue, 33,258; R. J. Goodhue, 33,492; C. Gravel, 30,089; J. & T. Haskett, 31,310; P. Henrard, 37,934; R. Jubenville, 31,151; M. S. Khehra, 31,740; J. Klei, 32,187; J. & J. Konigshofer, 30,039; J. & L. Konignshofer, 30,039; M. J. Konkle, 31,112; R. Lacroix, 31,446; C. Lavergne, 31,410; V. P. Marko, 41,757; M. Marui, 42,533; L. T. Merner, 30,550; K. G. Murray, 30,779; J. Palichuk, 30,799; A. & L. Pasztor, 32,398; E. Perry, 43,877; G. S. Puar, 32,413; C. & V. Richardson, 33,532; S. & P. Ryzebol, 40,645; Shelwood Farms Ltd., 30,850; M. G. Smith, 37,767; R. St. Denis, 50,400; R. N. Staples, 36,758; H. Tempelman, 30,121; N. Terpstra, 38,397; A. M. Thatcher, 31,756; W. Tiemann, 32,015; M. Toupin, 32,119; W. VanDenboogaard, 37,517; J. Vuckovic, 36,000; M. A. Warkentin, 30,413; A. G. Willsie, 33,073; W. H. Wolfe, 34,438; Accounts under \$30,000 66,850,094.
- Transition Assistance Program (\$34,653): Sundry Farmers under \$30,000 - 34,653.
- The Ontario Junior Farmer Establishment Loan Corporation re excess of expenditure over revenue (\$600,000);

Grants and Subsidies re Livestock (\$349,982): United Breeders Incorporated, 40,120; Accounts under \$30,000 - 309,862.

Wolf, Bear and Hunter Damage Compensation Payments (\$247,534): Sundry Persons under \$30,000 - 247,534.

Grants re Guaranteed Bank Loans to Farmers and Interest Payments re Ontario Tornado Disaster Aid Program 1979 and Commercial Disaster Relief Program (\$47,569): Various Banks, Accounts under, \$30,000 - 47,569.

Grants to Municipalities in Lieu of Taxes (\$66,225): Sundry Municipalities under \$30,000 - 66,225.

Rabies Indemnities (\$295,134): Sundry Persons under \$30,000 - 295,134.

Crop Introduction and Expansion Program (\$507,893):

C. & M. Seeds, 42,000; First Line Seeds Ltd., 31,211; Garlic Growers Association of Ontario, 40,000;
 B. and C. Nightingale Farms Limited, 32,600; Ontario Alfalfa Seed Growers Association, 40,000;
 Ontario Wheat Producers' Marketing Board, 72,000; Processing Strawberry Research Corporation, 32,827; Accounts under \$30,000 - 217,255.

Total Other Payments		
Statutory (\$33,501,134)		
Minister's Salary (\$28,743)		
Hon. Jack Riddell		
Parliamentary Assistant's Salary (\$8,880)		
Gordon Miller, M.P.P		
Subsidy Payments to The Ontario Crop Insurance Fund (\$18,933,495)		

MINISTRY OF AGRICULTURE AND FOOD - Concluded

Payment of Guarantees under the Financial Administration Act (\$84,692)

Payments re Guaranteed Bank Loans:

Canadian Imperial Bank of Commerce, 54,044; Royal Bank of Canada, 23,141; Bank of Montreal, 7,507.

Tile Drainage Debentures, The Tile Drainage Act (\$14,422,400)

Tile Drainage Debentures:

Townships (\$12,806,700):

Adelaide, 117,800; Aldborough, 111,800; Amaranth, 36,000; Arran, 58,100; Arthur, 88,400; Ashfield, 69,200; Bastard and Burgess South, 30,700; Biddulph, 38,600; Blanshard, 178,800; Bosanquet, 299,600; Brooke, 194,100; Caldwell, 37,700; Caledonia, 163,000; Cambridge, 124,400; Camden, 87,900; Carrick, 30,500; Charlottenburgh, 37,700; Chatham, 129,400; Clarence, 48,200; Colborne, 31,600; Colchester South, 66,900; Collingwood, 132,500; Culross, 61,300; Dawn, 159,000; Dover, 133,900; Downie, 92,100; Dunwich, 177,100; East Garafraxa, 45,200; East Hawkesbury, 101,300; East Luther, 48,200; East Williams, 82,800; Edwardsburgh, 46,200; Ekfrid, 96,700; Elizabethtown, 31,300; Ellice, 345,600; Elma, 232,000; Enniskillen, 144,000; Euphemia, 41,900; Finch, 162,700; Flos, 39,100; Front of Leeds and Lansdowne, 71,700; Fullarton, 121,400; Goderich, 53,300; Gosfield North, 292,400; Gosfield South, 54,000; Grey, 182,500; Harwich, 260,400; Hay, 113,700; Hibbert, 118,900; Howard, 57,400; Howick, 65,600; Hullett, 70,700; Huron, 53,800; Kenyon, 44,000; Kincardine, 30,400; Kinloss, 35,900; Lancaster, 163,600; Lobo, 38,400; Lochiel, 99,000; Logan, 179,200; London, 75,600; Maidstone, 50,400; Maryborough, 134,800; Mariposa, 49,500; Matilda, 149,600; McGillivray, 228,300; McKillop, 221,000; Mersea, 247,700; Minto, 144,400; Moore, 72,200; Morris, 59,100; Mornington, 127,900; Mosa, 75,700; Mountain, 187,500; Neebing, 39,600; North Dorchester, 86,700; North Easthope, 122,200; Orford, 136,000; Osnabruck, 115,200; Oxford on Rideau, 50,100; Peel, 138,400; Pittsburgh, 39,500; Plympton, 256,000; Raleigh, 138,400; Rochester, 38,100; Roxborough, 66,300; Russell, 189,800; Sarnia, 65,800; Saugeen ,48,400; Sombra, 82,400; South Fredericksburgh, 52,000; South Gower, 51,200; South Plantagenet, 110,700; Stanley, 53,600; Stephen, 59,400; Tarbutt & Tarbutt Additional, 32,000; Tilbury East, 202,600; Tilbury North, 72,200; Tilbury West, 44,200; Tuckersmith, 88,700; Usborne, 77,900; Wallace, 61,500; Warwick, 369,100; West Garafraxa, 102,000; West Hawkesbury, 32,500; West Luther, 52,100; Westmeath, 36,200; West Nissouri, 70,600; Williamsburg, 67,100; Winchester, 166,900; Accounts under \$30,000 - 1,308,000.

Regional Municipalities (\$1,025,400):

Durham, 77,700; Haldimand-Norfolk, 127,600; Halton, 49,900; Hamilton-Wentworth, 67,800; Niagara, 304,600; Ottawa Carleton, 188,200; Waterloo, 159,200; Accounts under \$30,000 - 50,400.

Counties (\$574,600): Oxford, 574,600.

Towns (\$4,400):

Accounts under \$30,000 - 4,400.

Villages (\$11,300):

Accounts under \$30,000 - 11,300.

Trust and Special Purpose Accounts (\$22,924)

Summary of Expenditure

Total Expenditure, Ministry of Agriculture and Food	\$580,515,529
Statutory	547,014,395 33,501,134
Other Payments	
Travelling Expenses 4,129,346	
Employee Benefits	
Salaries and Wages 72,552,939	
Voted	

OFFICE OF THE ASSEMBLY

DETAILS OF EXPENDITURE

Voted

Salaries and Wages (\$10,547,848)

Temporary Help Services (\$292,805): Management Board of Cabinet, 145,181; TOSI, 112,076; Accounts under \$30,000 - 35,548.

Employee Benefits (\$1,420,119)

Payments to the Treasurer of Ontario re: Group Insurance, 19,085; Long Term Income Protection, 37,432; Ontario Health Insurance Plan, 143,130; Group Dental Plan, 52,171; Supplementary Health and Hospital Plan, 51,619; Public Service Superannuation Fund, 413,432; Superannuation Adjustment Fund, 85,548.

Other Payments — Receiver General for Canada re: Canada Pension Plan, 138,066; Unemployment Insurance; 245,105; London Life Insurance Company, 10,102; Canadian Actor's Equity Association, 269; Payments to other ministries, 19,977.

Other Benefits — Maternity Leave Allowance, 20,173; Severance Pay, 100,966; VEO Incentive Benefit, 57,844; Attendance Gratuities, 10,075; Workers' Compensation Board, 15,125.

Travelling Expenses (\$108,514)

DesRosiers, C., 7,020; R. B. Land, 6,809; L. Morris, 6,194; Accounts under \$6,000 - 88,491.

Other Payments (\$55,440,980)

Materials and Supplies (\$14,147,874):

Aasha Computer Services Ltd., 54,654; Adcom Electronics Ltd., 36,280; Apple Canada Inc., 115,493; Art Design & Wood Craft, 35,069; Artistic Stationery Co. Ltd., 130,429; Ault Dairies Div. of Ault Foods Limited, 32,500; Business Computer Centre Inc., 286,242; Canada Packers Inc., 54,281; Canadiana Textile Screen Prints Limited, 51,739; The Canadian Captioning Development Agency Inc., 40,500; Charlez Translation Ltd., 45,386; Colombo Manufacturing Inc. 58,688; Computer Aid Accessories, 132,388; Datapoint Canada Inc., 1,046,416; Davis Printing (1981) Ltd., 66,266; Del/Charters Litho Inc., 171,492; Dew Moving and Warehousing Ltd., 48,405; First Web & Litho Limited, 69,478; GEAC Canada Limited, 63,515; General Printers, 238,214; Gerr Electro Acoustics, 51,297; Grand & Toy Limited, 35,113; Heritage Press Co. Ltd., 438,145; Hickeson-Langs Supply Company, Div. of Oshawa Holdings Limited, 38,823; Howarth & Smith, Ltd., 75,059; Imagineering Limited, 53,663; Intercede Facility Management Ltd., 286,322; International Business Machines Canada Ltd., 79,483; John Coutts Library Services Limited, 30,376; K-M Video & Security, 45,896; Maracle Press Limited, 38,256; Mayhew & Peterson Inc., 34,591; Micro Media Ltd., 40,516; Ministry of Government Services, 3,687,551; Ministry of Transportation & Communication, 76,934; Management Board of Cabinet, 202,638; Noble Scott Company, 738,966; Plan Electric Co., 93,255; Postech Corporation, 62,024; Pro Art Graphics Ltd., 725,275; Rolland Inc., Select Papers Division, 30,821; Sheppard & Sears Ltd., 33,977; St. Joseph Printing Ltd., 76,184; St. Lawrence Foods, 72,181; Teak Printing Services Ltd., 31,296; Bell Canada, 34,139; Telesis Systems Inc., 353,162; Thistle Printing Ltd., 220,270; Total Office Systems Ltd., 31,930; TV Ontario, 1,254,574; Ultra Fund (Can) Ltd., 89,408; United Van Lines (Canada) Ltd., Hoyt's Moving, 31,139; University of Toronto Press, 251,117; Van's Produce Ltd., 33,593; Videoscope Ltd., 50,726; Wang Canada Ltd., 72,740; Xerox Canada Inc., 157,401. Accounts under \$30,000 - 2,480,441.

Less: Recoveries from Sales and Miscellaneous Deposits (\$768,843): Food and Beverage Services, 746,084; Accounts under \$30,000 – 22,759.

Allowance for Mr. Speaker in lieu of contingencies (\$10,000): Honourable H. Edighoffer, 10,000.

Grants (\$153,300):

Canadian Political Science Association re: Legislative Interns, 153,300.

Subsidies (\$976,339):

Albion Cable TV Ltd., 12,563; Armstrong Communications Limited, 12,032; Bayshore Cable TV, 12,762;

Bonnechere Cable Co. Ltd., 10,767; Brockville Cable, 4,472; Cablenet, 117,288; Cablevue (Quinte) Ltd., 4,973; Casselman Cable Company Inc., 7,373; Clear Crest Cable TV Ltd., 4,317; Compton Cable TV Ltd., 15,000; Constance Bay Cable Television, 4,447; G McNamara Communications Ltd., 24,491; Graham Cable TV/FM, 5,000; Haliburton CATV, 30,000; Hastings Cable Vision Ltd., 7,672; LSC Cable System Ltd., 11,325; Maitland Cable TV, 7,190; Mitchell Seaforth Cable TV Ltd., 15,000; Morrill's Cable TV Limited, 2,330; Mountain Cablevision Ltd., 11,486; Napanee-Deseronto Cablevision Limited, 4,470; Norcom Telecommunications Limited, 22,183; North County Cable Inc., 1,695; Northern Cable Services, Ltd., 83,407; Northumberland Cable TV., 4,470; Ottawa Cablevision Limited, 28,754; Radio & TV Distribution Ltd., 4,863; Saugeen Telecable Ltd., 31,009; Southport Cable TV Ltd., 45,841; Telecable Laurentien, 4,019; Trillium Cable Communications Ltd., 90,366; Village Cablesystems Ltd., 7,233; Windsor Cable Communications, 5,000; 01 Rural Television Cablesystems Inc., 322,541.

Members' and Caucus Support Services (\$22,029,963):

Salaries and Wages (\$17,256,076)

Temporary Help Services (\$181,674):

Management Board of Cabinet, 169,812; Accounts under \$30,000 - 11,862.

Employee Benefits (\$2,652,520):

- Payments to the Treasurer of Ontario re: Group Life Insurance, 39,085; Long Term Income Protection, 76,547; Ontario Health Insurance Plan, 215,854; Supplementary Health and Hospital Plan, 105,757; Dental Plan, 106,729; Public Service Superannuation Fund, 747,364; Superannuation Adjustment Fund, 157,713.
- Other Payments Receiver General for Canada re: Canada Pensison Plan, 250,283; Unemployment Insurance, 464,302; Payments to other ministries, 4,777.
- Other Benefits Maternity Leave Allowance, 52,078; Severance Pay, 422,964; Workers' Compensation Board, 7,951; VEO Incentive Benefit, 1,116.

Travelling Expenses (\$163,343):

Boluk, J., 8,382; V. Dos Santos, 8,460; I. Finnerty, 9,723; L. Grossman, 11,605; J. Poirier, 6,987; R. Rae, 6,688; R. Sears, 8,678; Accounts under \$6,000 - 102,820.

Materials and Supplies (\$1,976,998):

AM International Inc., 31,019; Buntin Reid Paper, 74,227; Business Computer Center Inc., 63,469; Citibank Leasing Canada Ltd., 34,608; Computer Aid Acessories, 43,651; Datapoint Canda Inc., 231,635, Delda Company Inc., 33,146; Ministry of Government Services, 77,444; Norex Leasing Inc., 47,872; Rolland Inc., Select Papers Division, 46,805; Telesis Systems Inc., 69,209; Xerox Canada Inc., 161,203; Accounts under \$30,000 - 1,062,710

Less: Salary Recoveries from other Ministry (\$18,974).

Members' Indemnities and Allowances, Accommodation and Travel (\$10,455,610):

Indemnities (\$4,981,504):

78 Members at \$39,229 per annum (April 1, 1987 to March 31, 1988), 3,059,862; 10 Members at \$17,365 (April 1, 1987 to September 9, 1987), 173,650; 33 Members at \$17,364 (September 10, 1987 to March 31, 1988), 573,012; 51 Members at \$21,865 (September 10, 1987 to March 31, 1988), 1,115,115; 1 Member at \$17,367 (April 1, 1987 to September 9, 1987), 17,367; 1 Member at \$13,076 (April 1, 1987 to September 9, 1987), 17,367; 1 Member at \$13,076; 1 Member at \$29,422 (April 1, 1987 to December 31, 1987), 29,422.

Additional Indemnities (\$189,319):

Leader of the Opposition — L. Grossman, 12,712; R. Rae, 16,021; Leader of the New Democratic Party — R. Rae, 6,388; Leader of the Progressive Conservative Party — A. Brandt, 6,664; Opposition House Leader — M. Harris, 4,860; D. S. Cooke, 5,759; New Democratic Party House Leader — R. McClellan, 3,658; Progressive Conservative Party House Leader — M. Harris, 4,606; Speaker — Hon. H. Edighoffer, 21,217; Deputy Speakers and Chairmen of the Committees of the Whole House — R. Treleaven, 5,251; J. Poirier, 3,615; Deputy Chairmen of the Committees of the Whole House — G. Morin, 3,143; M. Roberts, 2,511; Chief Government Whips — J. Smith, 5,429; D. Reycraft, 5,549; Deputy Government Whips — B. Newman, 3,330; B. Sullivan, 3,803; Government Whips — D. R. Cooke, 3,144; D. Smith, 3,143; J. Fawcett, 2,283; L. South, 2,283; M. Velshi, 2,283; Chief Opposition Whips — E. Eves, 3,330; D. Reville, 3,947; D. S. Cooke, 247; Opposition Whips — J. Johnson, 2,402; A. McLean, 2,402; R. Grier, 2,847; B. Wildman, 2,847; Chief New Democratic Party Whip — D. R. Cooke, 2,730; Chief Progressive Conservative Party Whip — J. Johnson, 2,750.

Chairmen of Standing Committees:

P. Adams, 1,669; A. Brandt, 1,604; M. Breaugh, 1,604; B. Callahan, 3,207; D. R. Cooke, 3,272; H. Epp, 1,682; D. Fleet, 1,682; M. Gregory, 1,604; R. Johnston, 1,604; F. Laughren, 3,194; G. McCague, 1,604; A. McLean, 1,682; R. McNeil, 1,603; C. Nicholas, 1,591; E. Philip, 1,669; R. Runciman, 1,603; N. Stoner, 1,669.

Allowance for Expenses (\$1,672,569):

78 Members at \$13,171 per annum (April 1, 1987 to March 31, 1988), 1,027,338; 4 Members at \$5,831 (April 1, 1987 to March 31, 1988), 23,324; 37 Members at \$5,830 (April 1, 1987 to September 9, 1987), 215,710; 51 Members at \$7,341 (September 9, 1987 to March 31, 1988), 374,391; 3 Members at \$5,846 (April 1, 1987 to September 9, 1987), 17,538; 1 Member at \$4,390 (April 1, 1987 to July 31, 1987), 4,390; 1 Member at \$9,878 (April 1, 1987 to December 31, 1987), 9,878.

Leaders' Allowance (\$14,591):

Hon. D. Peterson, 7,410; R. Rae, 3,847; A. Brandt, 1,141; L. Grossman, 2,193.

Severance Allowance (\$1,357,232):

11 Members at \$39,229 — 431,519; 4 Members at \$39,149 — 156,596; 5 Members at \$33,524 — 167,620; 1 Member at \$38,733 — 38,733; 1 Member at \$22,239 — 22,239; 7 Members at \$21,182 — 148,274; 11 Members at \$19,615 — 215,765; 1 Member at \$21,280 — 21,280; 1 Member at \$21,190 — 21,190; 1 Member at \$21,173 — 21,173; 2 Members at \$39,158 — 78,316; 1 Member at \$34,527 — 34,527.

Members' Benefits (\$323,940):

- Payments to the Treasurer of Ontario re: Ontario Health Insurance Plan, 79,016; Supplementary Health and Hospital Plan, 39,709; Dental Insurance Plan, 52,440; Group Life Insurance Plan for Pensioners, 8,415.
- Other Payments Great West Life Assurance Company re: Group Life Insurance, 12,385; Long Term Income Protection, 24,025; Supplementary Health and Hospital Plan, 41,065; Receiver General for Canada re: Canada Pension Plan, 66,885.

Accommodation and Travel (\$1,916,455):

Members' Accommodation and Travel Expenses, 1,916,455.

Constituency Offices (\$2,861,363):

Travelling Expenses (\$84,134): Accounts under \$6,000 - 84,134.

Materials and Supplies (\$2,777,229):

Bell Canada, 541,736; Business Furniture Surplus Ltd., 47,961; Canada Post Corporation, 72,174; Joyce Furniture Inc., LBF Division/Cole Division, 53,967; Grand Valley Products, Inc., 78,410; Ministry of Government Services, 76,586; Xerox Canada Inc., 122,922; Accounts under \$30,000 - 1,783,473.

Committees (\$1,381,456):

Salaries and Wages (\$401,985):

Temporary Help Services (\$22,549):

Accounts under \$30,000 - 22,549.

Employee Benefits (\$54,513):

- Payments to the Treasurer of Ontario re: Group Insurance, 741; Long Term Income Protection, 1,445; Ontario Health Insurance Plan, 5,296; Group Dental Plan, 2,071; Supplementary Health and Hospital Plan, 2,055; Public Service Superannuation Fund, 17,704; Superannuation Adjustment Fund, 3,350.
- Other Payments Receiver General for Canada re: Canada Pension Plan, 5,235; Unemployment Insurance, 9,042.
- Other Benefits Maternity Leave Allowance, 7,574.

Travelling Expenses (\$1,536):

- Accounts under \$6,000 1,536.
- Materials and Supplies (\$34,913):

Accounts under \$30,000 — 34,913.

Committee Fees (\$888,509):

Standing Committee on the Reports of the Ombudsman (\$54,187): (Cumulative Expenses to March 31, 1988, \$789,860)

Per Diem Allowances for Expenses Attending Meetings (\$10,149):

C. Nicholas, Chairwoman, 738; G. Ashe, 340; K. Black, 106; M. Bossy, 817; B. Callahan, 142; D. Carrothers, 497; B. Charlton, 497; J. Cleary, 71; M. Dietsch, 71; W. Elliot, 639; P. Hayes, 340; J. Henderson, 426; M. Hennessy, 272; J. Johnson, 213; R. Lipsett, 213; T. Lupusella, 639; R. Mancini, 355; A. McLean, 994; R. McNeil, 395; G. Morin, 213; B. Newman, 340; S. Offer, 355; E. Philip 710; J. Pollock, 284; Y. Shymko, 340; J. Sola, 142.

Travelling Allowances and Disbursements (\$11,474):

C. Nicholas, Chairwoman, 519; G. Ashe, 234; M. Bossy, 1,730; B. Callahan, 98; D. Carrothers, 189;
B. Charlton, 189; M. Dietsch, 194; W. Elliot, 311; P. Hayes, 805; J. Henderson, 162; M. Hennessy, 666; J. Johnson, 179; R. Lipsett, 81; T. Lupusella, 243; R. Mancini, 464; A. McLean, 1,842; R. McNeil, 933; G. Morin, 520; B. Newman, 601; S. Offer, 239; E. Philip, 478; J. Pollock, 502; Y. Shymko, 200; J. Sola, 95.

Miscellaneous (\$32,564): Accounts under \$30,000 - \$32,564.

Standing Committee on the Administration of Justice (\$76,976):

Per Diem Allowances for Expenses Attending Meetings (\$15,466):

- B. Callahan, Chairman, 1,230; R. Baetz, 340; W. Barlow, 340; A. Brandt, 410; E. Caplan, 355; B. Charlton, 355; S. Cureatz, 639; B. Davis, 136; D. Gordon, 272; M. Dietsch, 213; E. Gigantes, 340; M. Farnan 497; A. Furlong, 142; H. Hampton, 497; C. Hart, 994; C. Jackson, 213; J. Johnson, 71; R. Kanter, 923; K. Keyes 923; D. Knight 340; C. McClelland, 142; D. McGuinty, 568; A. McLean, 213; F. J. Pierce, 204; D. Poole, 1,065; C. Polsinelli, 284; M. Ray, 71; R. Runciman, 994; D. Smith, 142; J. Sola, 1,065; R. Stevenson, 68; M. Swart, 1,065; C. Ward, 355.
 Travelling Allowances and Disbursements (\$32,608):
 - B. Callahan, Chairman, 2,552; R. Baetz, 763; W. Barlow, 300; A. Brandt, 696; E. Caplan, 135; B. Charlton, 135; S. Cureatz, 1,253; B. Davis, 101; D. Gordon, 191; M. Dietsch, 1,140; E. Gigantes, 871; M. Farnan 1,220; A. Furlong, 88; H. Hampton, 1,777; C. Hart, 1,503; C. Jackson, 1,259; J. Johnson, 216; R. Kanter, 1,337; K. Keyes 2,312; D. Knight 265; M. Marland, 62; C. McClelland, 451; D. McGuinty, 2,123; A. McLean, 691; F. J. Pierce, 950; D. Poole, 2,186; C. Polsinelli, 160; M. Ray, 27; R. Runciman, 2,216; D. Smith, 304; J. Sola, 2,461; R. Stevenson, 122; M. Swart, 2,391; C. Ward, 350.

Miscellaneous (\$28,902):

Accounts under \$30,000 - 28,902.

Standing Committee on General Government (\$31,453):

Per Diem Allowances for Expenses Attending Meetings (\$8,365):

N. Stoner, Chairman, 328; R. Allen, 142; K. Black, 213; L. Bernier, 136; M. Bryden, 355; B. Callahan, 71; B. Charlton, 71; D. Cousens, 213; B. Davis, 408; H. Daigeler, 142; H. Epp, 71; R. Fontaine, 210; M. Farnan, 213; F. Faubert, 142; T. Grande, 408; L. Guindon, 476; M. Hennessy, 204; J. Lane, 272; L. Lebourdais, 107; T. Lupusella, 494; S. Mahoney, 284; M. Marland, 284; G. Matrundola, 284; G. McCague, 492; R. McClellan, 408; B. McKessock, 340; G. Miller, 142; B. Owen, 248; J. Pollock, 355; J. Poirier, 71; C. Polsinelli, 568; D. Reycraft, 71; D. Smith, 71; N. Villeneuve, 71.

Travelling Allowances and Disbursements (\$14,613):

N. Stoner, Chairman, 202; R. Allen, 841, K. Black, 377; L. Bernier, 244; M. Bryden, 593; B. Callahan, 310; B. Charlton, 27; D. Cousens, 187; B. Davis, 1,580; H. Daigeler, 255; H. Epp, 161; R. Fontaine, 122; M. Farnan, 196; F. Faubert, 94; T. Grande, 162; L. Guindon, 1,495; M. Hennessy, 1,215; C. Jackson, 146; J. Lane, 1,127; L. Lebourdais, 80; T. Lupusella, 681; S. Mahoney, 217; M. Marland, 210; G. Matrundola, 160; G. McCague, 410; R. McClellan, 162; B. McKessock, 427; F. Miller, 257; G. Miller, 372; S. Offer, 44; J. Pollock, 990; J. Poirier, 27; C. Polsinelli, 346; D. Reycraft, 547; D. Smith, 277; N. Villeneuve, 72.

Miscellaneous (\$8,475):

Accounts under \$30,000 - 8,475.

Standing Committee of Resources Development (\$107,228):

Per Diem Allowances for Expenses Attending Meetings (\$13,800):

F. Laughren, Chairman, 1,804; M. Brown, 1,313; S. Campbell, 36; S. Collins, 1,491; M. Farnan, 355;
 R. Grier, 142; K. Keyes 71; L. Leone, 1,207; R. Lipsett, 36; B. MacKenzie, 71, M. Marland, 1,136; E. Martel, 68; J. McGuigan, 1,313; F. Miclash, 1,207; G. Miller, 781; S. Offer, 71; G. Pouliot, 284; N. Stoner, 142; C. Tatham, 213; B. Wildman, 852; D. Wiseman 1,207.

Travelling Allowances and Disbursements (\$43,205):

F. Laughren, Chairman, 5,265; M. Brown, 4,855; S. Collins, 3,119; H. Epp, 246; M. Farnan, 926; P. Gillies, 699; J. Gordon, 584; M. Hennessey, 484; K. Keyes, 463; L. Leone, 1,672; R. Lipsett, 49; B. MacKenzie, 768, M. Marland, 2,159; E. Martel, 456; B. McCaffrey, 89; J. McGuigan, 3,871; F. Miclash, 4,408; G. Miller, 1,709; S. Offer, 594; J. F. Pierce, 711; G. Pouliot, 1,452; N. Stoner, 652; C. Tatham, 280; B. Wildman, 3,054; D. Wiseman 4,640.

Day Advertising Group, Inc., 32,914; Accounts under \$30,000 - 17,309.

Standing Committee on Social Development (\$38,323):

Miscellaneous (\$38,323):

Day Advertising Group, Inc., 32,674; Accounts under \$30,000 - 5,649.

Standing Committee on Government Agencies (\$33,443)

Per Diem Allowance for Expenses Attending Meetings (\$8,040):

A. McLean, Chairman, 869; K. Black, 781; M. Dietsch, 568; M. Farnan, 710; A. Furlong, 639; R. Grier, 142; C. Jackson, 142; R. Lipsett, 781; S. Mahoney, 142; M. Marland, 497; S. Martel, 71; K. Morin-Strom, 355; C. Nicholas, 142; M. Ray, 213; R. Runciman, 781; L. South, 426; M. Velshi, 781.

Travelling Allowances and Disbursements (\$17,226):

A. McLean, Chairman, 2,749; K. Black, 377; M. Dietsch 679; E. Fulton, 149; M. Farnan, 725; A. Furlong, 997; R. Grier, 20; C. Jackson, 801; R. Lipsett, 2,450; S. Mahoney, 105; M. Marland, 459; S. Martel, 777; K. Morin-Strom, 1,292; C. Nicholas, 111; M. Ray, 701; R. Runciman, 1,593; L. South, 2,179; M. Velshi, 1,062.

Miscellaneous (\$8,177):

Accounts under \$30,000 - 8,177.

Standing Committee on Finance and Economic Affairs (\$147,931):

Per Diem Allowances for Expenses Attending Meetings (\$25,608):

- D. R. Cooke, Chairman, 2,460; G. Ashe, 408; B. Ballinger, 71; C. Beer, 568; K. Black, 36; B. Callahan, 319; D. Carrothers, 71; D. S. Cooke, 246; S. Cureatz, 213; H. Daigeler, 71; M. Dietsch, 284; H. Epp, 355; R. Ferraro, 2,192; J. Foulds, 408; F. Faubert, 71; D. Fleet, 319; R. Haggerty, 2,130; M. Harris, 497; T. Kozyra, 1,598; T. Lupusella, 71; B. MacKenzie, 1,917; G. McCague, 1,207; C. McClelland, 142; D. McFadden, 408; A. McLean, 71; K. Morin-Strom, 2,272; D. Neumann, 1,526; C. Nicholas, 142; B. Nixon, 568; S. Offer, 68; P. Partington, 408; H. Pelissero, 1,669; J. Pollock, 355; D. Poole, 142; C. Polsinelli, 284; D. Ramsay, 142; D. Smith, 71; J. Sola, 71; N. Sterling, 710; J. Taylor, 408; N. Villeneuve, 639.
- Travelling Allowances and Disbursements (\$50,653):
 - D. R. Cooke, Chairman, 5,165; G. Ashe, 1,044; B. Ballinger, 27; C. Beer, 445; B. Callahan, 535; D. Carrothers, 27; D. S. Cooke, 667; S. Cureatz, 855; H. Daigeler, 27; M. Dietsch, 454; H. Epp, 1,424; R. Ferraro, 4,136; J. Foulds, 1,452; F. Faubert, 40; D. Fleet, 58; R. Haggerty, 2,934; M. Harris, 1,032; T. Kozyra, 4,659; T. Lupusella, 40; B. MacKenzie, 2,849; G. McCague, 1,602; C. McClelland, 162; D. McFadden, 1,007; A. McLean, 296; K. Morin-Strom, 5,602; D. Neumann, 2,167; C. Nicholas, 54; B. Nixon, 908; S. Offer, 48; P. Partington, 1,286; H. Pelissero, 2,107; J. Pollock, 475; C. Polsinelli, 160; D. Ramsay, 773; D. Smith, 27; N. Sterling, 1,438; J. Taylor, 1,260; N. Villeneuve, 3,411.

Miscellaneous (\$71,670):

Accounts under \$30,000 - 71,670.

Standing Committee on Public Accounts (\$70,864):

Per Diem Allowances for Expenses Attending Meetings (\$13,342):

E. Philip, Chairman, 1,678; P. Adams, 923; G. Ashe, 272; B. Ballinger, 994; W. Barlow, 272; K. Black, 36; B. Callahan, 284; D. Carrothers, 923; S. Cureatz, 781; M. Dietsch, 887; H. Epp, 284; P. Gillies, 272; C. Jackson, 639; R. Johnston, 142; L. Lebourdais, 71; S. Mahoney, 355; M. Marland, 284; S. Martel, 639; C. Nicholas, 497; Y. O'Neill, 71; A. Pope, 142; G. Pouliot, 781; D. Reville, 142; R. Runciman, 399; D. Smith, 1,278; B. Wildman, 296.

Travelling Allowances and Disbursements (\$40,966):

E. Philip, Chairman, 5,295; P. Adams, 2,134; G. Ashe, 1,119; B. Ballinger, 3,346; W. Barlow, 1,102;
B. Callahan, 994; D. Carrothers, 2,159; S. Cureatz, 2,274; M. Dietsch, 2,688; H. Epp, 1,214; P. Gillies, 1,149; C. Jackson, 542; R. Johnston, 70; L. Lebourdais, 40; K. MacDonald, 363; S. Mahoney, 2,127; M. Marland, 1,193; S. Martel, 1,756; C. Nicholas, 389; Y. O'Neill, 695; A.

Miscellaneous (\$50,223):

Pope, 197; G. Pouliot, 2,731; D. Reville, 54; R. Runciman, 1,806; D. Smith, 3,984; N. Sterling, 540, B. Wildman, 1,005.

Miscellaneous (\$16,556):

Accounts under \$30,000 — 16,556.

Standing Committee on Regulations and Private Bills (\$27,241):

Per Diem Allowances for Expenses Attending Meetings (\$4,834):

D. Fleet, Chairman, 574; B. Callahan, 284; J. Cleary, 497; C. Jackson, 71; T. Lupusella, 426; S. Mahoney, 142; M. Marland, 71; G. McCague, 426; G. Miller, 71; E. Philip, 284; J. Pollock, 426; T. Ruprecht, 213; D. Smith, 426; J. Sola, 497; N. Stoner, 426.

Travelling Allowances and Disbursements (\$4,088)

D. Fleet, Chairman, 222; B. Callahan, 195; J. Cleary, 707; C. Jackson, 61; T. Lupusella, 162; S. Mahoney, 105; M. Marland, 52; G. McCague, 452; G. Miller, 190; E. Philip, 191; J. Pollock, 556; T. Ruprecht, 81; J. Smith, 358; J. Sola, 309; N. Stoner, 447.

Miscellaneous (\$18,319):

Accounts under \$30,000 - 18,319.

Standing Committee on the Legislative Assembly (\$126,111):

Per Diem Allowances for Expenses Attending Meetings (\$17,930):

H. Epp, Chairman, 1,558; B. Ballinger, 142; M. Bossy, 284; M. Breaugh, 1,437; J. Cordiano, 852; H. Daigeler, 71; E. Eves, 497; S. Fish, 136; F. Faubert, 1,207; M. Hennessy, 68; J. Johnson, 923; R. Johnston, 213; J. Lane, 68; L. Lebourdais, 426; R. Mancini, 284; E. Martel, 680; C. McClelland, 1,136; R. McKessock, 34; G. Miller, 142; G. Morin, 676; B. Newman, 204; C. Nicholas, 142; T. O'Connor, 68; E. Philip, 639; J. Poirier, 142; C. Polsinelli, 1,207; D. Reycraft, 426; H. Sheppard, 68; N. Sterling, 1,562; B. Sullivan, 710; R. Treleaven, 272; J. Turner, 476; N. Villeneuve, 568; D. Warner, 612.

Travelling Allowances and Disbursements (\$61,049):

H. Epp, Chairman, 4,625; B. Ballinger, 54; M. Bossy, 480; M. Breaugh, 6,896; M. Brown, 26; J. Cordiano, 2,587; H. Daigeler, 371; E. Eves, 758; S. Fish, 54; F. Faubert, 3,439; M. Hennessy, 27; J. Johnson, 4,654; R. Johnston, 104; J. Lane, 27; L. Lebourdais, 240; R. Mancini, 206; E. Martel, 4,562; C. McClelland, 3,556; R. McKessock, 14; G. Miller, 217; G. Morin, 4,337; B. Newman, 725; C. Nicholas, 111; T. O'Connor, 47; E. Philip, 430; J. Poirier, 285; C. Polsinelli, 4,056; D. Reycraft, 652; H. Sheppard, 180; N. Sterling, 7,614; B. Sullivan, 430; R. Treleaven, 2,047; J. Turner, 2,084; N. Villeneuve, 2,689; D. Warner, 2,465.

Miscellaneous (\$47,132):

Day Advertising Group, Inc., 30,128; Accounts under \$30,000 – 17,004.

Select Committee on Energy (\$4,297):

Per Diem Allowances for Expenses Attending Meetings (\$1,584):

D. Carrothers, Chairman, 164; M. Brown, 142; B. Charlton, 142; S. Cureatz, 142; R. Grier, 142; G. Matrundola, 142; J. McGuigan, 142; M. Ray, 142; R. Runciman, 142; L. South, 142; B. Sullivan, 142.

Travelling Allowances and Disbursements (\$2,603):

D. Carrothers, Chairman, 96; M. Brown, 550; B. Charlton, 54; S. Cureatz, 295; R. Grier, 54; G. Matrundola, 80; J. McGuigan 208; M. Ray, 316; R. Runciman, 231; L. South, 628; B. Sullivan, 91.

Miscellaneous (\$110):

Accounts under \$30,000 — 110.

Select Committee on Education (\$5,421):

Per Diem Allowances for Expenses Attending Meetings (\$1,584):

D. Poole, Chairwoman, 164; D. Cooke, 142; A. Furlong, 142; C. Jackson, 142; R. Johnston, 142; K. Keyes, 142; S. Mahoney, 142; F. Miclash, 142; Y. O'Neill, 142; D. Reycraft, 142; N. Villeneuve, 142.

Travelling Allowances and Disbursements (\$3,229):

D. Poole, Chairwoman, 54; D. Cooke, 458; A. Furlong, 122; C. Jackson, 122; R. Johnston, 70; K. Keyes, 357; S. Mahoney, 105; F. Miclash, 522; Y. O'Neill, 625; D. Reycraft, 277; N. Villeneuve, 517.

Miscellaneous (\$608):

Accounts under \$30,000 - 608.

Select Committee on Health (\$31,202):

Per Diem Allowances for Expenses Attending Meetings (\$5,628):

B. Callahan, Chairman, 656; R. Baetz, 272; E. Caplan, 71; D. S. Cooke, 497; J. Cordiano, 568; C. Hart, 426; J. Henderson, 497; M. Hennessy, 68; C. Jackson, 284; R. Johnston, 568; N. Leluk, 408; J. McGuigan, 71; B. McKessock, 68; R. Mitchell, 408; D. Reycraft, 426; H. Sheppard, 340.
Travelling Allowances and Disbursements (\$5,446):

B. Callahan, Chairman, 391; R. Baetz, 527; E. Caplan, 27; D. S. Cooke, 899; J. Cordiano, 216; C. Hart, 193; J. Henderson, 189; M. Hennessy, 27; C. Jackson, 243; R. Johnston, 263; N. Leluk, 296; J. McGuigan, 300; B. McKessock, 27; R. Mitchell, 375; D. Reycraft, 706; H. Sheppard, 767.
 Miscellaneous (\$20,128):

Accounts under \$30,000 - 20,128.

Select Committee on Constitutional Reform (\$108,379):

Per Diem Allowances for Expenses Attending Meetings (\$14,338):

C. Beer, Chairman, 1,558; R. Allen, 1,278; M. Breaugh, 1,349; J. Cordiano, 1,349; W. Elliot, 1,065;
E. Eves, 852; J. Fawcett, 1,207; M. Harris, 781; D. McGuinty, 284; A. McLean, 71; G. Miller, 36;
G. Morin, 1,207; S. Offer, 1,278; M. Roberts, 1,313; N. Sterling, 426; N. Villeneuve, 284.

Travelling Allowances and Disbursements (\$26,496):

C. Beer, Chairman, 2,596; R. Allen, 1,879; M. Breaugh, 2,366; J. Cordiano, 1,943; W. Elliot, 991; E. Eves, 2,758; M. Farnan, 265; J. Fawcett, 2,304; M. Harris, 2,156; K. Keyes, 214; T. Lupusella, 27; A. McLean, 198; G. Miller, 176; G. Morin, 2,368; S. Offer, 2,106; M. Roberts, 1,973; N. Sterling, 1,551; N. Villeneuve, 625.

Miscellaneous (\$67,545):

Day Advertising Group, Inc., 47,516; Accounts under \$30,000 - 20,029.

Select Committee on the Environment (\$8,597):

Per Diem Allowances for Expenses Attending Meetings (\$1,416):

D. Knight, Chairman, 79; B. Charlton, 142; E. Eves, 142; R. Grier, 142; R. Haggerty, 142; M. Marland, 142; G. Miller, 142; P. Partington, 136; D. Smith, 142; L. South, 136; D. Wiseman, 71. Travelling Allowances and Disbursements (\$2,607):

D. Knight, Chairman, 132; B. Charlton, 54; E. Eves, 334; R. Grier, 27; R. Haggerty, 204; M. Marland, 105; G. Miller, 217; P. Partington, 386; D. Smith, 304; L. South, 431; D. Wiseman, 413.
 Miscellaneous (\$4,574):

Accounts under \$30,000 - 4,574.

Select Committee on Retail Store Hours (\$16,856):

Per Diem Allowances for Expenses Attending Meetings (\$1,406):

T. O'Connor, Chairman, 158; B. Callahan, 142; M. Hennessy, 136; D. Knight, 136; R. Mitchell, 136;
 E. Philip, 142; C. Polsinelli, 142; D. Reville, 142; H. Sheppard, 136; Y. Shymko, 136.

Travelling Allowances and Disbursements (\$7,348):

T. O'Connor, Chairman, 216; W. Barlow, 591; L. Bernier, 591; B. Callahan, 100; L. Guindon, 574; M. Hennessy, 516; D. Knight, 106; R. Mitchell, 175; G. Morin, 574; E. Philip, 687; C. Polsinelli, 93; D. Reville, 61; E. Rowe, 18; E. Sargent, 695; H. Sheppard, 394; Y. Shymko, 792; D. Smith, 591; J. Smith, 574.

Miscellaneous (\$8,102):

Accounts under \$30,000 - 8,102.

Commission on Election Finances (\$2,828,928):

Salaries and Wages (\$561,975):

Temporary Help Services (\$8,039):

Accounts under \$30,000 - 8,039.

Payments to the Treasurer of Ontario re: Group Life Insurance, 1,120; Long Term Income Protection, 2,194; Ontario Health Insurance Plan, 2,508; Group Dental Plan, 3,050; Supplementary Health and Hospital Plan, 3,022; Public Service Superannuation Fund, 67,110; Superannuation Adjustment Fund, 4,595.

Other Payments — Receiver General for Canada re: Canada Pension Plan, 6,284; Unemployment Insurance, 11,210; Payment to other ministries, 249.

Other Benefits --- Severance Pay, 36,870; VEO Incentive Benefit, 67,021.

Employee Benefits (\$205,233):

OFFICE OF THE ASSEMBLY — Concluded

Travelling Expenses (\$25,743): Accounts under \$6,000 - 25,743.

Materials and Supplies (\$2,035,977):

Business Computer Centre, Inc., 30,452; Nayman Grabowski, 108,700; Ontario Liberal Party, 303,369; The New Democratic Party, 252,993; Ministry of Government Services, 162,855. Accounts under \$30,000 - 1,197,928.

Less: Miscellaneous Recoveries, 20,320.

Information and Privacy Commission (\$596,147) Salaries and Wages (\$202,346) Temporary Help Services (\$6,528): Accounts Under \$30,000 — 6,528.

Employee Benefits (\$18,867):

Payments to the Treasurer of Ontario re: Group Life Insurance, 248; Long Term Income Protection, 486; Ontario Health Insurance Plan, 1,726; Group Dental Plan, 678; Supplementary Health and Hospital Plan, 651; Public Service Superannuation Fund, 4,175; Superannuation Adjustment Fund, 1,031.
Other Payments — Receiver General for Canada re: Canada Pension Plan, 2,308; Unemployment Insurance, 2,420; Payments to other ministries, 5,144.

Travelling Expenses (\$8,948): Accounts under \$6,000 - 8,948.

Materials, Supplies, etc. (\$365,986): Krugarand Corporation, 66,545; S. B. Linden, Q.C., \$61,102; Reff Incorporated, 70,579. Accounts under \$30,000 - 167,760.

Statutory (\$1,815,528)

Contributions to the Legislative Assembly Retirement Allowances Account (\$1,815,528)

Payment to the Account, \$1,815,528.

Voted

Summary of Expenditure

Total Expenditure, Office of the Assembly		\$69,332,989
Statutory		67,517,461 1,815,528
Other Payments	55,440,980	
Travelling Expenses	108,514	
Employee Benefits	1,420,119	
Salaries and Wages	10,547,848	
Voted	10 5 15 0 10	

MINISTRY OF THE ATTORNEY GENERAL

Hon. I. G. Scott, Minister

DETAILS OF EXPENDITURE

Voted

Salaries and Wages (\$177,854,397)

Temporary Help Services (\$3,828,886):

CDI Temporary Services Ltd., 68,959; DGS Group, 230,046; Durham Regional Police Force, 55,178; Legal Personnel Consultants, 139,473; Management Board of Cabinet, 1,023,690; Metro Temphelp Limited, 35,475; Ministry of the Environment, 90,203; Ministry of Labour, 174,849; OA Office Assistance, 117,655; On Line Personnel Corp., 35,520; P D Bureau (England), 1,222,880; Staffing Consultants Limited, 78,053; Word Processing Personnel Consultants, 86,466; Accounts under \$30,000 - 470,439.

Employee Benefits (\$26,719,953)

Payments to Treasurer of Ontario re: Canada Pension Plan, 2,121,932; Dental Plan, 831,760; Group Insurance, 405,533; Long Term Income Protection, 1,365,445; Ontario Health Insurance Plan, 2,076,616; Provincial Judges' Benefit Fund, 4,124,000; Public Services Superannuation Fund, 6,411,998; Superannuation Adjustment Fund, 1,303,856; Supplementary Health and Hospital Plan, 1,150,199; Unemployment Insurance, 3,159,754.

Other Benefits: Attendance Gratuities, 1,163,938; Death Benefits, 38,901; Maternity Allowance, 345,200; Severance Pay, 1,378,673; Payments under the Voluntary Exit Opportunity Program, 773,700; Other Benefits, 1,200.

Workers' Compensation Board, 183,378.

Less: Inter-Ministry Payments, 116,130.

Travelling Expenses (\$5,123,068)

Hon. I. G. Scott, 6,121; R. F. Chaloner, 6,776; R. J. Abbey, 8,532; L. R. Ackerl, 7,480; K. A. Anderson, 6,632; H. T. Andrews, 14,435; J. C. Arnold, 7,268; A. S. Badiere, 6,279; T. F. Baines, 7,655; A. B. Ball, 10,685; J. Barrett, 7,256; H. E. Baxter, 11,205; C. W. Bechtel, 8,588; P. R. Belanger, 8,348; T. Bell, 8,130; W. E. Bell, 7,724; D. Bellamy, 6,432; D. G. Bice, 9,865; J. Bilawey, 6,574; K. D. Bindhardt, 7,039; A. Birkenmayer, 7,464; R. E. Bogusky, 12,774; L. Bordeleau, 6,887; J. W. Bovard, 14,029; V. T. Boyce, 6,967; P. V. Briffa, 6,132; P. M. Brooks, 6,116; J. N. Buchanan, 7,992; E. C. Burton, 13,313; W. R. Burton, 7,094; J. H. Caldbick, 6,915; G. Campbell, 7,183; G. A. Campbell, 7,710; J. F. Casey, 8,060; B. Cavion, 24,153; A. J. Chapman, 9,345; C. G. Charron, 22,637; R. E. Chartier, 22,543; R. L. Clark, 6,648; J. A. Clarke, 7,601; R. D. Clarke, 7,530; M. Clement, 25,668; G. E. Cloutier, 21,060; W. W. Cohen, 18,063; D. S. Colbourne, 7,088; S. R. Cole, 6,819; J. Corelli, 6,880; J. P. Coulson, 6,375; J. A. Cousineau, 8,126; J. E. Crawford, 10,536; E. F. Crossland, 12,431; J. F. Dale, 8,993; G. F. Demarco, 9,030; S. P. Dequanne, 8,036; T. Dier, 8,078; J. J. Douglas, 6,462; N. S. Douglas, 9,624; L. Duchesneau-McLachlan, 11,105; C. Dufresne, 19,857; P. W. Dunn, 9,768; M. J. Egan, 8,222; N. R. Emerson, 7,854; J. D. Evans, 19,270; R. H. Fair, 8,625; C. Fisher, 11,295; W. F. Fitzgerald, 9,139; G. E. Ford, 8,704; R. N. Fournier, 28,706; J. M. Gammell, 6,245; M. J. Gavreau, 10,004; L. S. Geiger, 7,359; P. S. Glowacki, 12,121; A. Godin, 6,601; W. S. Gonet, 14,103; B. J. Gover, 10,089; J. Grace, 9,000; R. R. Griffis, 8,447; T. Hall, 17,537; G. A. Harron, 19,897; E. C. Hart, 8,034; H. E. Harvey, 7,710; F. C. Hayes, 12,060; J. A. Herr, 12,123; G. C. Hewson, 9,690; S. C. Hill, 8,926; J. Hills, 8,259; G. M. Hobart, 7,669; G. D. Holder, 6,154; A. Hood, 9,752; S. M. Hooper, 7,179; P. H. Howden, 11,886; W. P. Hryciuk, 10,391; A. R. Huneault, 7,029; L. C. Huneault, 18,997; D. C. Hunt, 10,242; R. G. E. Hunter, 20,045; P. W. Hurrell, 8,311; R. A. Ingram, 7,805; A. P. Ingram, 7,742; P. D. Jackson, 6,128; J. Jauvin, 7,679; W. S. Johnson, 7,306; J. B. Johnston, 7,987; S. F. Jolly, 18,742; D. E. Jordan, 11,943; G. F. Keay, 10,840; G. A. Keefer, 8,011; B. M. Kelly, 11,384; H. W. Kelly, 9,758; H. K. Kilrea, 6,977; D. K. Kirkland, 15,281; G. R. Kunnas, 17,716; R. Lajoie, 13,715; R. Lalande, 11,458; R. B. Lamarche, 6,669; V. A. R. Lampkin 7,133; H. H. Lancaster, 6,851; R. M. Le Sarge, 6,275; J. G. Lebel, 8,583; B. F. Lee, 6,647; J. Little, 11,325; B. W. Long, 7,052; I. A. MacDonald, 12,381; R. S. Mackenzie, 14,344; W. G. Mahaffy, 8,517; J. C. Marsland, 7,698; C. P. Martin, 11,411; M. E. Martin, 9,711; A. A. Mazurski, 14,205; L. McCaffrey, 6,710; L. J. McGuigan, 7,717; A. D. McLennan, 6,260; T. R. McPhail, 6,337; D. H. McRobb, 6,864; C. R. Merredew, 9,990; G. E. Michel, 19,109; D. W. Middleton, 8,116; J. Mills, 14,682; D. Mitchell, 10,048; R. B. Mitchell, 6,440; R. J. Mootoo, 7,259; R. N. Morris, 10,826; H. F. Morton, 11,220; N. J. Nadeau, 6,345; A. Nelson, 10,471; M. W. Newell, 8,848; E. A. Newitt, 9,051; L. A. Nicol, 8,742; C. Obrien, 7,480; R. D. Osborne, 6,251; L. M. Ottley, 9,425; R. D. Owen, 19,637; D. G. Pahl, 8,008; C. H. Paris, 9,622; P. B. Parker, 6,422; J. C. Pearson, 11,291; J. N. Pepper, 6,400;

MINISTRY OF THE ATTORNEY GENERAL — Continued

C. E. Perkins, 10,792; H. Perron, 7,791; D. Petiquan, 10,928; N. G. Porteous, 14,876; J. L. Quesnel, 8,968; S. Reid, 9,584; R. D. Reilly, 8,303; J. H. Reynolds, 6,959; H. A. Rice, 9,095; R. W. Rodman, 16,002; D. M. Rogers, 11,763; M. A. Rosenberg, 7,341; R. A. Ross, 10,702; R. T. Runciman, 7,935; D. L. Santo, 6,185; W. M. Saranchuk, 11,264; F. A. Sargent, 6,468; W. L. Scarr, 9,591; J. H. Searle, 7,675; M. D. Segal, 7,348; R. M. Semeniuk, 6,238; A. D. Sheffield, 12,196; C. H. Silander, 6,611; H. W. Silverman, 6,156; V. M. Singer, 8,337; D. Stanton, 9,962; S. Stewart, 12,596; J. D. Styles, 7,315; A. M. Szymczak, 8,379; G. I. Thomson, 16,785; T. C. Tierney, 17,530; W. B. Trafford, 6,573; H. A. Vogelsang, 8,950; D. W. Walker, 6,938; M. Walker, 13,270; R. J. Walneck; 16,487; K. Wang, 16,065; L. M. Waxman, 6,885; A. R. Webster, 14,519; J. R. Wee, 10,720; J. A. Wheler, 10,794; P. G. Wilkes, 11,680; P. Williams, 6,884; W. R. Wolski, 11,842; B. J. Young; 7,842; R. A. Young, 8,784; N. Yurchuk, 7,378; H. E. Zimmerman, 6,674; Accounts under \$6,000.00 - 3,066,472.

Other Payments (\$171,248,251)

Materials, Supplies, etc. (\$89,318,733):

- 646140 Ontario Ltd., 107,485; A B F Automated Business Forms Limited, 63,856; Accuforms, 128,039; Advance Business Forms, 43,493; Aftek Business Machines Inc., 41,723; Air Canada, 109,134; Alan M. Marcus Associates Inc., 63,468; Andotte Investments Ltd., 82,294; Angelidis, D., 40,277; Anger, R. R., 54,898; Archdekin, L. E., 41,030; Armstrong, B. R., 34,070; The Arthur Press (1978) Limited, 66,996; Artistic Stationery Company Limited, 144,675; Associates in Psychiatry, 84,821;
- Babbco Office Services Limited, 120,009; Barber-Ellis, 70,159; Barry Office Services Ltd., 40,022; Belanger, M., 46,775; Bell Canada, 2,014,517; Bell Information Systems, 78,089; Bell Technical Services, 1,116,502; Birnbaum, P. C., 68,470; Blair, W. A., 41,483; Blake, Cassells & Graydon, 44,046; Blaney, McMurtry, Stapells, 53,998; Bondy, J. M., 33,253; Boose, M. E., 38,185; Booth, B.L., 32,617; Bowden's Information Service, 125,263; Bradbury Tamblyn & Boorne Ltd., 175,775; The Braegen Group Inc., 303,291; Brown, G. D., 32,128; Burke, M. D., 30,353; Burroughs Memorex Inc., 83,659; Business Data Services Limited, 122,863; Butterworths, 183,766;
- CGI Information Systems & Management Consultants Inc., 47,900; CPI Computer Partners International (1986)
 Ltd., 94,096; CS Computing Services Inc., 30,600; Cambrian Business Products Ltd., 32,087; Canada Law Book Inc., 877,282; Canada Market Research Limited, 47,480; Canada Post Corporation, 1,887,762; Canada Systems Group Limited, 75,389; Canadian Corps of Commissionaires, 2,727,300; Capri Chair, 47,426; The Carswell Company Limited, 1,113,025; Chenier & Lebel, 55,504; Chernos, Conway & Hutchinson, 38,034; Chodos, L., 34,677; Clarke, L. R., 31,134; Clarke Institute of Psychiatry, 2,286,750; Clement, J. E., 46,932; Co-Op Cabs, 61,959; Cochrane Public Utilities Commission, 34,811; Compagnie de Traduction Universelle, 38,481; Compu-Redi, 73,356; Computerland, 409,320; Courier Information Systems, 1,349,777; Cowie, E. A., 50,070; Crawford, W., 30,154; Croydon Furniture Systems Inc., 400,089; Cumming, P. A., 35,527; Curtin, J. J., 30,690;
- DMR and Associates, 1,820,076; D. Shuter Robes Ltd., 55,412; Data Business Forms, 314,431; Data Greenfield Park, 58,721; Datafile Limited, 192,658; Dear, K. F. 39,641; Decal Industries Inc., 55,786; Dictaphone Canada Ltd., 34,556; Donaldson, W. B., 41,549; Drake, C. M., 34,105; Dunbar Sachs & Appell, 52,260; Durham Police Department, 38,661;
- Eberhard, M. P., 49,468; Emex Systems Inc., 48,171; Enterprise Ford Sales, 57,422;
- Fagan, L. K., 30,160; The File Mart Inc., 58,343; First City Capital Ltd., 284,549; Fitzhenry, B. A., 31,689; Flynn McNeil Raheb and Associates Ltd., 42,144; Ford, J. P., 36,109; Franklin, D. J., 30,433; Frontier Air Services Ltd., 96,385; Frontier Technologies Inc., 225,475; Futher, E. E., 36,462;
- Georgian Bay Telephone Systems Ltd., 37,836; Giffels Associates Ltd., 45,743; Gillis, T. E., 36,035; Global Desk Concepts, 73,758; Global Upholstery Co. Ltd., 114,572; Gold Shield Security & Investigations Inc., 53,438; Grand & Toy Ltd., 173,784; Gray, P. F., 38,505;
- Haines, E., 35,641; Haller, L. A., 66,695; Hamilton-Wentworth Police Department, 43,975; Hanover Typocraft Ltd., 76,607; Hanslep, M., 56,740; Harcourts Ltd., 116,086; Harkness, N. C., 51,915; Harris Systems Limited, 75,743; Hartrick & Associates, 68,257; Hart's Upholstered Products Co. Ltd., 63,757; Henderson, W. J., 38,858; Hickling, C. E., 50,182; Hogg, P. W., 30,135; Holiday Inns of Canada Ltd., 107,847; Honeywell Bull Ltd., 243,731; Howell Printing Company Ltd., 31,363; Hutchinson Smiley Limited, 39,226;
- IBM Canada Ltd., 81,117; ITT Courier Terminals, 593,831; Impact Business Forms Limited, 87,402; Infocentre Network, 32,021; Infoplace Distribution Centres, 67,382; Informco Inc., 46,400; Inter City Papers Ltd., 209,389; The International Management Group Inc., 32,251;
- Jensen, N. B., 55,262; Joyce Furniture Inc., 189,798;
- Keep, T., 30,801; The King Edward Hotel, 44,347; Kodak Canada Inc., 404,997; Kwakernaak, J. J., 40,373;
- LGS Data Processing Consultants Inc., 130,653; Lalonde, P. A., 38,211; Lancaster Business Forms Canada Ltd., 36,184; Landell, S., 40,638; Lane, M. B., 33,233; Lavender, A. J., 32,086; Lawson Business Forms Ltd., 128,408; Leavers, E. F., 141,949; Lent, O. F., 48,139; Lessard, W., 36,656; Levitt, J. I., 36,625; Lieff, A. H., 30,301; Litwiller, L., 32,326; London Police Department, 72,728;

28

MINISTRY OF THE ATTORNEY GENERAL — Continued

Bailey & Korb, 40,001; Management Board of Cabinet, 333,480; Martin, B., 41,760; Matchett, S. M., 42,224; Maundrell, K., 31,582; Maxima Computer Task Group Ltd., 147,301; Maxon Computer Systems Inc., 31,270; McBee Technographics Inc., 35,195; McBride, S. M., 44,111; McCutcheon Business Forms Ltd., 87,805; McGibbon, Bastedo, Armstrong & Armstrong, 65,412; McInerney, L. J., 70,062; McIntosh, Parkhill, Kindon, James, Reeves & Buck, 39,891; McIntyre, A., 37,220; McKim Advertising Ltd., 596,832; McMillan Binch, 70,808; Memorex Canada, 109,989; Merit Investigations Ltd., 43,953; Metro Envelope Limited, 237,848; Metropolitan Toronto Police Department 597,607; Michaels, M., 67,071; Millar, J. H., 38,397; Miller Myers Bruce Dallacosta Harrod Mirlin Inc., 896,910; Ministries: Correctional Services, 833,294; Government Services, 10,589,161; Health, 169,439; Industry and Trade, 34,830; Ontario Native Affairs Directorate, 37,878; Ontario Womens' Directorate, 46,863; Revenue, 225,632; Minshall, B. E., 32,924 Moore Business Forms, 76,679; Morand, D., 46,915; Morton, D. C., 30,245; Moyal, D., 39,753; Mustos, B., 39,143;

- NTI Inc., 30,564; Nadkarni, M., 56,050; Nashua Canada Limited, 1,299,638; Nelligan, C. J., 30,993; Newell, A., 35,911; Norex Leasing Inc., 42,699; Norfield Business Systems, 51,558; Northern Telephone Limited, 66,938;
- Odorjan & Battin, 32,973; Office Equipment Co. of Canada, 86,575; Olivetti Canada Ltd., 705,280; Osler, Hoskin & Harcourt, 42,262; City of Ottawa, 43,848;
- P. J. Ward Associates Ltd., 99,523; Palmieri Furniture Limited, 32,594; Park, R. M., 33,655; Parker, P. B., 39,159; Peat Marwick Management Consultants, 116,000; Peat Marwick Linguist Holmes, 1,394,198; Penfold, I. K., 40,749; Pitney Bowes Ltd., 130,937; Polaris Computer Systems Ltd., 147,584; The Printing House Ltd., 48,054; Professional Computer Consultants Group Ltd., 226,765; Purolator Courier Ltd., 143,562;

Queen City Bedding Co. Ltd., 35,017;

- Rabco Systems Group, 61,329; Rade, B., 48,870; Receiver General for Canada, 50,879; Rectec Computer Remarketing Corp., 45,072; Regional Municipalities: Metropolitan Toronto, 4,235,912; Peel, 79,839; Remtron Office Systems Ltd., 92,835; Robert Johnston Office Equipment Limited, 60,082; Rogers, F. N., 32,027; Rogers, I. M., 73,068; Rosedale Livery Limited, 339,459; Ross, M. A., 34,121; Rowe, R. C., 32,004; Rowley, H. D., 33,884; Royal York Hotel, 39,917;
- Sams, J. R., 31,947; Scott, B. D., 41,805; Seneca College of Applied Arts and Technology, 30,840; Sentry Envelopes Ltd., 81,482; The Sheraton Centre of Toronto Hotel & Towers, 38,392; Sheridan College of Applied Arts and Technology, 60,547; Sherwin & Associates, 36,791; Smith, F. J., 50,461; Smith, G. E., 34,426; Snyder Upholsterers Limited, 107,539; Spectrix Microsystems Inc., 35,280; St. Clair, M., 32,803; Surgeoner, T., 35,187; Systems Business Forms Limited, 167,762;
- T & C Communications 33,418; Thorn Press Limited, 58,568; Thunder Bay Police Department, 37,463; Tory Tory Deslauriers & Binnington, 67,994; Total Office Systems Ltd., 295,869; Traffic Injury Research Foundation of Canada, 35,021; Triform Business Systems Ltd., 204,105;
- Unique Envelope Inc., 42,942; Unisys Canada Inc., 143,728; United Van Lines (Canada) Ltd., 34,322; University of Ottawa, 242,424; University of Western Ontario, 42,839; Usher, D. V., 35,146; Video Communication Systems, 84,204;

Walker, C. G., 39,277; Walsten Air Service, 197,565; Waterloo Police Department, 52,341; Watson, A. J., 32,982; County of Wellington, 376,292; Wild, M. M., 33,820; Wiley, E., 33,813;

Xerox Canada Inc., 115,748; Xscribe Canada Ltd., 54,222;

York University, 117,849;

Accounts under \$30,000 - 33,920,720.

Royal Commissions (\$1,538,303):

Administration (\$105,460):

Assist with the administration and support of Royal Commissions and Judicial Inquiries.

Salaries (\$3,676):

Accounts under \$50,000 — 3,676.

Employee Benefits (\$64):

Payments to the Attorney General of Ontario, 64 — (re: Canada Pension Plan, Group Insurance, Unemployment Insurance).

Other Payments (\$101,720):

Aird & Berlis, 99,476; Accounts under \$30,000 - 2,244.

Advocacy for Vulnerable Adults (\$198,588):

To conduct a review of Advocacy for Vulnerable Adults living in institutional care settings and in the community.

MINISTRY OF THE ATTORNEY GENERAL - Continued

(Cumulative expenses to March 31, 1988, \$272,057)

Salaries (\$64,059):

Accounts under \$50,000 - 50,087.

Temporary Help Services (\$13,972): Accounts under \$30,000 - 13,972.

Employee Benefits (\$2,446):

Payments to the Attorney General of Ontario, 2,446 — (re: Canada Pension Plan, Group Insurance, Unemployment Insurance).

Travelling Expenses (\$12,571): Accounts under \$6,000 — 12,571.

Other Payments (\$119,512): B. P. Bellmore, 55,973; Accounts under \$30,000 - 63,539.

Motor Vehicle Accident Compensation in Ontario (\$1,139,977):

To inquire into the circumstances respecting a new system of personal injury compensation and the elimination of resort to the law of tort and the litigation process with respect to personal injury compensation from automobile accidents in Ontario.

(Cumulative expenses to March 31, 1988, \$1,402,312).

Salaries (\$143,582):

Accounts under \$50,000 - 98,556.

Temporary Help Services (\$45,026):

Management Board of Cabinet, 41,089; Accounts under \$30,000 - 3,937.

Employee Benefits (\$4,722):

Payments to the Attorney General of Ontario, 4,722 — (re: Canada Pension Plan, Group Insurance, Unemployment Insurance).

Travelling Expenses (\$30,756):

Hon. Mr. Justice C. A. Osborne, 25,801; Accounts under \$6,000 - 4,955.

Other Payments (\$960,917):

Davies, Ward & Beck, 258,629; Eckler Partners Ltd., 255,141; Halpern, P., 77,500; Jurecon Ltd., 31,500; The Law Service Bureau Ltd., 35,442; Oltheten, S., 41,116; Peat Marwick Consulting Group, 62,151; Reason, N. E., 45,334; Accounts under \$30,000 - 154,104.

Residential Tenancy (\$75,512):

- To examine, study and inquire into the laws of Ontario, including the statutes and regulations passed thereunder affecting Residential Tenancies in Ontario for the purpose of determining:
 - a) the equity of the current system of rent review, having regard for the rights and interests of both the landlord and the tenant;
 - b) the effect of rent review on the level of rental rates and the supply of residential accommodation in the Province;
 - c) whether a more expeditious procedure should be applied to the review and decision-making process of the Residential Tenancy Commission in view of the issues being raised, the rights of appeal and the need for timely decisions;
 - d) the appropriate amendments required in the Residential Tenancies Act, having regard for the decision of the Supreme Court of Canada in respect thereto;
 - e) the advisability of integrating the Landlord and Tenant Act with the provisions for rent review as was contemplated by the Residential Tenancies Act prior to the decision of the Supreme Court; and
 - f) any other changes in such laws, procedures and processes necessary and desirable to provide for the fair and equitable treatment of landlords and tenants under a system of rent review;

To recommend such changes in the laws, procedures and processes as in the opinion of the Commissioner are necessary and desirable to provide for the fair and equitable treatment of landlords and tenants under a

MINISTRY OF THE ATTORNEY GENERAL - Continued

system of rent review; and

To recommend what measures, in addition to rent review, the Province of Ontario might take to assist in providing rental accommodation of fair rents.

(Cumulative expenses to March 31, 1988, \$3,177,379)

Salaries (\$22,214):

Accounts under \$50,000 - 22,073.

Temporary Help Services (\$141): Accounts under \$30,000 - 141.

Employee Benefits (\$1,075):

Payments to the Attorney General of Ontario, 1,075 — (re: Canada Pension Plan, Group Insurance, Unemployment Insurance).

Travelling Expenses (\$5): Accounts under \$6,000 - 5.

Other Payments (\$52,218): Accounts under \$30,000 - 52,218.

Complaint concerning His Honour Senior Judge Gordon R. Stewart (\$18,766):

- To inquire into the matters raised in letters of complaint concerning His Honour Senior Judge Gordon R. Stewart, a Judge of the Provincial Court (Criminal Division), as follows:
 - (a) That His Honour Senior Judge Gordon R. Stewart, as part of a dispute with officials of the City of Windsor and the Windsor Police Force relating to the validity and enforcement of the City of Windsor parking by-law Number 6683;
 - (b) That His Honour Senior Judge Gordon R. Stewart, as part of a dispute with the City of Windsor Police Force relating to the use by the force of police cadets to serve process under the Criminal Code and the Provincial Offences Act.

(Cumulative expenses to March 31, 1988, \$65,644)

Other Payments (\$18,766): Accounts under \$30,000 - 18,766.

Grants, Subsidies, etc. (\$95,586,328)

Contribution to Legal Aid Fund, Law Society of Upper Canada (\$88,150,600): Legal Aid Fund, Law Society of Upper Canada, 88,535,600. Less: Recoveries from other Ministries (\$385,000): Ontario Women's Directorate, 385,000.

Compensation to Victims of Crime (\$5,997,728): Sundry Persons in accordance with the Law Enforcement Compensation Act, 5,997,728.

Native Court Worker Program (\$892,546):

Native Canadian Centre of Toronto, 68,193; Ontario Federation of Indian Friendship Centres, 740,680; Thunder Bay Indian Youth Friendship Society, 53,664; Niagara Regional Native Centre, 30,009.

L'Association des Juristes d'Expression Francaise de l'Ontario, 90,000.

Arrive Alive '87, 112,153.

Canadian Law Information Council, 50,000.

Frontenac Family Referral Service, 108,160.

Women's Legal Education and Action Fund, 100,000.

Accounts under \$30,000 - 85,141.

MINISTRY OF THE ATTORNEY GENERAL - Continued

Less: Recoveries from other Ministries re Seconded Common Legal Service (\$15,195,113):

Agriculture and Food, 451,372; Citizenship, 159,285; Colleges and Universities, 28,370; Community and Social Services, 1,240,837; Consumer and Commercial Relations, 1,510,693; Correctional Services, 185,525; Education, 250,874; Energy, 297,675; Environment, 1,370,635; Financial Institutions, 506,148; Francophone Affairs, 55,625; Government Services, 1,198,547; Health, 898,969; Housing, 1,379,376; Human Resources Secretariat, 20,415; Industry, Trade and Technology, 755,573; Labour, 1,179,227; Municipal Affairs, 746,475; Natural Resources, 807,639; Northern Development and Mines, 176,174; Revenue, 731,447; Skills Development, 28,370; Solicitor General, 308,650; Transportation, 719,740; Treasury and Economics, 310,003.

Statutory (\$1,002,842)

Minister's Salary (\$28,743)

Parliamentary Assistant's Salary (\$8,880)

S. Offer	September 29, 1987 to March 31, 1988	4,489
C. Ward	April 1, 1987 to September 28, 1987	4,391

The Proceedings Against the Crown Act (\$59,838)

Accounts under \$30,000 - 59,838

Payment under the Ministry of Treasury and Economics Act (\$194,585)

Accounts under \$30,000 - 194,585

Allowances to Supreme Court Judges (\$220,878)

Court of Appeal of Ontario:

Hon. Mr. Justice — W. G. C. Howland, C. J. O. 3,000; C. L. Dubin, Assoc. C. J. O., 3,000; B. J. MacKinnon, Assoc. C. J. O., 750; D. G. Blair, 3,000; J. W. Brooke, 3,000; P. deC. Cory, 3,000; G. D. Finlayson, 3,000; A. Goodman, 3,000; S. G. M. Grange, 3,000; L. W. Houlden, 3,000; H. Krever, 3,000; M. N. Lacourciere, 3,000; G. A. Martin, 3,000; J. W. Morden, 3,000; S. L. Robins, 3,000; W. S. Tarnopolsky, 3,000; D. S. Thorson, 3,000; T. G. Zuber, 3,000.

High Court of Ontario:

Hon. Mr. Justice — W. D. Parker, C.J.O. 3,000; F. W. Callaghan, Assoc. C.J.O. 3,000; W. J. Anderson, 3,000;
A. M. Austin, 3,000; J. R. Barr, 3,000; J. D. Bowlby, 3,000; T. P. Callon, 3,000; A. G. Campbell, 3,000;
D. H. Carruthers, 3,000; M. A. Catzman, 3,000; M. A. Craig, 3,000; J. M. Donnelly, 3,000; W. R. Dupont, 3,000; J. E. Eberle, 3,000; G. T. Evans, 3,000; E. G. Ewaschuk, 3,000; J. J. Fitzpatrick, 3,000; P. T. Galligan, 3,000; W. G. Gray, 3,000; W. D. Griffiths, 3,000; E. P. Hartt, 3,000; D. H. W. Henry, 3,000; J. Holland, 3,000; R. E. Holland, 3,000; A. H. Hollingworth, 3,000; S. H. S. Hughes, 3,000; J. M. Labrosse, 3,000; A. M. Linden, 3,000; A. W. Maloney, 3,000; W. P. McKeown, 3,000; N. D. McRae, 3,000; R. S. Montgomery, 3,000; J. W. O'Brien, 3,000; J. G. J. O'Driscoll, 3,000; D. F. O'Leary, 3,000; C. A. Osborne, 3,000; J. H. Osler, 3,000; J. H. Potts, 3,000; R. F. Reid, 3,000; J. B. S. Southey, 3,000; D. R. Steele, 3,000; R. A. Sutherland, 3,000; R. G. Trainor, 3,000; G. T. Walsh, 3,000; J. D. Watt, 3,000; J. G. M. White, 3,000; G. Yates, 1,631; Hon. Madam Justice — L. L. Arbour, 865; J. L. Boland, 3,000; J. L. MacFarland, 1,632; H. M. McKinlay, 3,000; J. M. Oyen, 3,000; M. M. Van Camp, 3,000.

Allowances to District Court Judges (\$489,918)

Allowances (\$489,918):

His Honour Judge W. E. Lyon, C.J.C.C. 3,000; P. J. LeSage, Assoc. C.J.C.C. 3,000; Allowances under \$30,000 - 483,918.

MINISTRY OF THE ATTORNEY GENERAL — Concluded

Summary of Expenditure

Voted	
Salaries and Wages 177,854,397	
Employee Benefits 26,719,953	
Travelling Expenses	
Other Payments	
Statutory	380,945,669 1,002,842
Total Expenditure, Ministry of the Attorney General	\$381,948,511

CABINET OFFICE

DETAILS OF EXPENDITURE

Voted

Salaries and Wages (\$4,294,474)

Temporary Help Services (\$117,584): Management Board of Cabinet, 92,158; Accounts under \$30,000 - 25,426.

Employee Benefits (\$685,781)

- Payments to the Treasurer of Ontario re: Canada Pension Plan, 51,138; Group Life Insurance, 8,584; Long Term Income Protection, 18,299; Ontario Health Insurance Plan, 62,827; Supplementary Health and Hospital Plan, 20,769; Dental Plan, 21,462; Public Service Superannuation Fund, 179,806; Superannuation Adjustment Fund, 35,880; Unemployment Insurance, 80,223.
- Other Benefits Maternity Leave Allowances, 4,088; Attendance Gratuities, 15,604; Severance Pay, 35,678; Voluntary Exit Option, 48,941; Deputy Ministers' Supplementary Benefit, 114,000; V.D.T. Eye Examination, 70.

Workers' Compensation Board, 1,368.

Payment to Other Ministries re: Various Benefits (\$15,974): Accounts under \$30,000 - 15,974.

Less: Recoveries from other Ministries re: Various Benefits (\$28,930): Accounts under \$30,000 - 28,930.

Travelling Expenses (\$55,644)

R. D. Carman, 3,948; R. Beauregard, 11,610; Accounts under \$6,000 - 40,086.

Other Payments (\$2,667,088)

Materials, Supplies, etc. (\$1,797,088):

Computer Aid Accessories, 52,252; Data Point Canada Inc., 65,347; I.B.M. Canada Limited, 79,593; Legislative Assembly, 34,622; Ministries: Attorney General, 57,128; Government Services, 216,658; Management Board of Cabinet, 52,102; Office of the Premier, 90,635; Revenue, 161,673; New Line Graphics, 79,193; OPSCOM, 63,500; Xerox Canada Inc., 82,216; 50 Carleton & Associates, 109,058; Accounts under \$30,000 - 695,911.

Less: Recoveries from other Ministries (\$42,800): Ministry of Intergovernmental Affairs, 38,210; Accounts under \$30,000 - 4,590.


Grants, Subsidies, etc. (\$870,000):

17----

Association Canadienne Francaise Ontario, 145,000; Association Travailleur Sociaux Professionnels Ontario, 33,500; Accounts under \$30,000 - 691,500.

Summary of Expenditure

Voted	
Salaries and Wages	4,294,474
Employee Benefits	685,781
Travelling Expenses	55,644
Other Payments	2,667,088
Total Expenditure, Cabinet Office	\$7,702,987



OFFICE OF THE CHIEF ELECTION OFFICER

W. R. Bailie, Chief Election Officer

DETAILS OF EXPENDITURE

Voted

Salaries and Wages (\$518,668)

Employee Benefits (\$64,799)

Payments to the Treasurer of Ontario re: Group Insurance, 1,235; Long Term Income Protection, 2,473; Ontario Health Insurance Plan, 6,485; Public Service Superannuation Fund, 23,412; Unfunded Liability of the Public Service Superannuation Fund, 0; Supplementary Health and Hospital Plan, 2,797; Dental Plan, 2,880; Superannuation Adjustment Fund, 4,981; Workers' Compensation Board, 2,866.

Other payments — Receiver General for Canada re: Canada Pension Plan, 6,081; Unemployment Insurance, 11,589.

Statutory (\$30,487,432)

The Election Act (\$30,487,432)

Temporary Help Services (\$528,976): Management Board of Cabinet, 425,037; DGS Group, 45,582; Accounts under \$30,000 - 58,357.

Travelling Expenses (\$8,826): Accounts under \$6,000 - 8,826.

Other Payments (\$4,937,493)

Materials, Supplies, etc. (\$4,937,493):

Business Data Processing Services, 114,689; Canada Post Corporation, 1,868,939; Command Records, 45,129; Gallant Associates, 56,000; Kuper Production, 165,473; McKim Advertising, 1,790,994; Ministry of Government Services, 49,746; Perly Maps, 48,682; Public Industrial Relations, 84,605; Senton Printing, 85,502. Accounts under \$30,000 - 627,734.

Electoral District Payments (\$25,012,137)

Electoral Districts 1-130 (\$25,012,137):

Algoma, 142,603; Algoma-Manitoulin, 138,691; Beaches-Woodbine, 179,011; Brampton North, 220,215; Brampton South, 254,482; Brantford, 196,942; Brant-Haldimand, 186,434; Bruce, 198,912; Burlington South, 200,469; Cambridge, 198,156; Carleton, 189,478; Carleton East, 213,058; Chatham-Kent, 179,851; Cochrane North, 151,574; Cochrane South, 163,810; Cornwall, 173,954; Don Mills, 184,008; Dovercourt, 153,936; Downsview, 177,721; Dufferin-Peel, 168,474; Durham Centre, 207,570; Durham East, 186,768; Durham West, 224,779; Durham-York, 199,354; Eglinton, 220,715; Elgin, 190,957; Essex-Kent, 176,870; Essex South, 201,340; Etobicoke-Humber, 209,290; Etobicoke-Lakeshore, 219,227; Etobicoke-Rexdale, 175,555; Etobicoke West, 197,716; Fort William, 173,231; Fort York, 164,434; Frontenac-Addington, 167,204; Grey, 214,309; Guelph, 210,832; Halton Centre, 225,496; Halton North, 169,043; Hamilton Centre, 197,745; Hamilton East, 187,566; Hamilton Mountain, 203,038; Hamilton West, 200,093; Hastings-Peterborough, 168,640; High Park-Swansea, 181,486; Huron, 169,093; Kenora, 149,062; Kingston & The Islands, 203,444; Kitchener, 202,129; Kitchener-Wilmot, 199,556; Lake Nipigon, 148,515; Lambton, 156,807; Lanark-Renfrew, 220,536; Lawrence, 185,179; Leeds-Grenville, 201,304; Lincoln, 183,979; London Centre, 238,193; London North, 389,284; London South, 220,723; Markham, 259,474; Middlesex, 211,299; Mississauga East, 199,939; Mississauga North, 167,332; Mississauga South, 189,084; Mississauga West, 237,625; Muskoka-Georgian Bay, 222,556; Nepean, 183,550; Niagara Falls, 165,384; Niagara South, 157,781; Nickel Belt, 114,161; Nipissing, 207,789; Norfolk, 196,188; Northumberland, 203,145; Oakville South 170,731; Oakwood, 162,788; Oriole, 169,988; Oshawa, 194,362; Ottawa Centre, 191,228; Ottawa East, 208,715; Ottawa-Rideau, 217,025; Ottawa South, 159,982; Ottawa West, 220,462; Oxford, 201,148; Parkdale, 146,263; Parry Sound, 166,039; Perth, 189,328; Peterborough, 243,391; Port Arthur, 179,120; Prescott and Russell, 248,834; Prince Edward-Lennox, 161,154; Quinte, 202,030; Rainy River, 121,296; Renfrew North, 196,177; Riverdale, 156,149; St. Andrew-St. Patrick, 217,381; St. Catharines, 166,305; St. Catharines-Brock, 162,917; St. George-St. David, 209,532; Sarnia, 174,272; Sault Ste. Marie, 215,851; Scarborough-Agincourt, 204,159; Scarborough Centre, 179,699; Scarborough East, 201,238; Scarborough-

OFFICE OF THE CHIEF ELECTION OFFICER — Concluded

Ellesmere, 186,136; Scarborough North, 218,504; Scarborough West, 181,749; Simcoe Centre, 226,042; Simcoe East, 199,496; Simcoe West, 185,424; Stormont, Dundas and Glengarry, 170,465; Sudbury, 215,727; Sudbury East, 171,902; Timiskaming, 153,241; Victoria-Haliburton, 183,628; Waterloo North, 216,437; Welland-Thorold, 177,875; Wellington, 175,634; Wentworth East, 187,082; Wentworth North, 181,112; Willowdale, 214,780; Wilson Heights, 207,637; Windsor-Riverside, 186,433; Windsor-Sandwich, 191,970; Windsor-Walkerville, 207,613; York Centre, 313,996; York East, 191,350; York Mills, 187,455; York North, 185,625; York South, 170,718; Yorkview, 158,394.

Summary of Expenditure Voted Salaries and Wages Employee Benefits Statutory Statutory Total Expenditure, Office of the Chief Election Officer \$31,070,899

MINISTRY OF CITIZENSHIP

Hon. G. Phillips, Minister

DETAILS OF EXPENDITURE

Voted

Salaries & Wages (\$11,195,403)

Temporary Help Services (\$467,302):

Employers Overload Co., 30,328; Linda Kaye & Associates Ltd., 43,400; Management Board of Cabinet, 50,801; Olsten Personnel, 34,833; Temporary Office Services Inc., 106,679; Accounts under \$30,000 – 201,261.

Less: Recoveries from other Ministries and agencies (\$52,196).

Employee Benefits (\$1,440,504)

- Payments to the Treasurer of Ontario re: Canada Pension Plan, 142,161; Dental Plan, 52,621; Group Insurance, 20,211; Long Term Income Protection, 89,131; Ontario Health Insurance Plan, 135,492; Supplementary Health and Hospital Plan, 65,796; Public Services Superannuation Fund, 449,029; Superannuation Adjustment Fund, 90,687; Unemployment Insurance, 249,839.
- Other Benefits Attendance Gratuities, 9,043; Maternity Benefits, 34,975; Severance Pay, 60,818; VEO Option 1, 2,473; VEO Option 2, 24,076.

Workers' Compensation Board, 25.

Net payments to other Ministries, re: Various Benefits Accounts, Accounts under \$30,000-14,127.

Travelling Expenses (\$982,974)

M. O'Neil, 26,198; M. L. Amyotte, 6,879; G. A. Besharah, 16,597; M. Branch, 9,628; A. Bull, 7,578; J. Chrisjohn, 15,188; J. Corbiere, 10,727; F. Cornell, 9,359; A. Dahlin, 7,339; R. Dickson, 14,844; M. Douglas, 6,393; K. Grinius, 17,554; R. Hudon, 14,397; C. Keeper, 7,373; P. King, 9,351; T. R. Legault, 8,512; D. McIntyre, 9,336; T. Meecham, 22,930; N. Opperman, 6,736; N. Recollet, 10,776; N. Roszell, 12,431; J. St. Onge, 11,144; G. Sarazin, 6,291; F. Serpell, 6,555; D. Shaw, 8,168; J. F. Stratton, 7,420; S. Ward, 8,502; D. Welch, 15,645; E. Whist, 10,917; M. L. Witter, 7,273; K. Woznesensky, 6,997; U. Zaidi, 8,921; Accounts under \$6,000 - 635,015.

Other Payments (\$24,872,550)

Materials, Supplies, etc. (\$4,759,372):

Bell Canada, 135,066; Betsy Alkenbrack, 33,750; Dominion Press, 42,392; Entre Computer Centre, 108,650;
Euler Motors Ltd., 31,774; G. J. W. Graphic Services, 56,218; Masemann and Mock, 47,954; Ministries: Attorney General, 236,377; Government Services, 685,627; Management Board of Cabinet, 33,612; Osler, Hoskin & Harcourt, 47,505; Shiu Loon Kong, 40,800; Somerset Graphics Co. Ltd., 63,609; Spencer Francey, 68,870; Stikeman Elliott, 34,358; The Incorporated Synod of the Diocese of Ottawa, 71,083; Woods Gordon, 32,481; Accounts under \$30,000 - 2,989,246.

Less: Recoveries from other Ministries (\$1,357,657):

Ontario Women's Directorate, 301,204; Northern Development and Mines, 113,559; Skills Development, 905,597; Accounts under \$30,000 - 37,297.

Grants, Subsidies, etc. (\$21,470,835):

Grants for Citizenship Development, (\$717,135):

Association Canadienne-Francaise De L'Ontario, 54,250; Catholic Immigration Bureau, 40,000; Centre for Spanish Speaking Peoples, 31,500; Latin American Community Centre, 40,560; National Congress of Italian Canadians, 30,900; Accounts under \$30,000 - 519,925.

Grants for Newcomer Integration, 139,807.

Grants for Newcomer Language/Orientation Classes, (\$1,803,800):

MINISTRY OF CITIZENSHIP — Continued

Centre for Spanish Speaking Peoples, 36,000; Chinese Interpreter & Information Services, 72,000; Circle of Friends, 31,000; Community Outreach in Education Foundation, 115,866; COSTI-lias Immigrant Services, 100,475; English Language Centre, 31,361; City of Etobicoke, 59,000; Kensal Park Language Project, 40,279; Kitchener-Waterloo NLOC, 39,600; Latin American Community Centre, 36,108; Learning Enrichment Foundation, 53,000; London Adult Learner's and Children's Centre Advisory Committee, 35,981; Mississauga Adult & Preschool ESL, 39,000; Polish Alliance of Canada, 31,455; Portuguese Social Service Centre of Toronto, 39,315; Riverdale Immigrant Women's Centre, 34,000; St. Stephen's Community House, 38,000; Thunder Bay Multicultural Association, 41,000; T.E.S.L. Ottawa, 112,026; Toronto Chinese Community Services Association, 30,422; Woodgreen Community Centre, 39,000; Working Women Community Centre, 43,000; Accounts under \$30,000 – 705,912.

Ontario Community Literacy Grants Program, (\$3,501,000):

ACFO De l'Estrie, 33,000; ACFO-Huronie, 35,000; ACFO-Timiskaming, 35,000; ACFO-Windsor/Essex/Kent, 38,000; Adult Basic Education Association, 46,500; Adult English Education Committee, 36,000; Alexandra Park Community Learning Centre, 32,000; Alfa-Action, 35,000; Alternate Learning Styles and Outlooks, 49,000; L'Association Canadienne-Francaise De l'Ontario/Algoma-Manitoulin, 38,000; L'Association Canadienne-Francaise De l'Ontario/Cochrane South, 35,000; L'Association Canadienne-Francaise De l'Ontario/Niagara, 35,000; L'Association-Canadienne De l'Ontario/Nipissing, 40,000; L'Association Canadienne-Francaise De l'Ontario/Timiskaming, 35,000; Association Des Francophones Du Nord-Ouest De l'Ontario, 35,000; Canadian Hearing Society, 33,000; Canadian National Institute for the Blind, 30,000; Centre culturel "La Ste-Famille", 35,000; Centre culturel "Les trois p'tits points...", 30,000; Centre for Independent Living in Toronto, 30,000; DADA, Designing Aids for Disabled Adults, 30,000; Fort Erie Native Friendship Centre, 30,000; Frontier College, 45,000; Hamilton Public Library Board, 45,000; Hamilton Regional Indian Centre, 33,000; James Bay Education Centre, 31,700; Kapuskasing Public Library Board, 40,000; Kingston Literacy, 80,000; Lake of Woods Literacy Group, 38,000; Lakeshore Area Multi-Service Project Inc., 30,000; La Magie Des Lettres, 70,000; Le Centre Des Jeunes De Sudbury Inc., 35,000; London Public Library Board, 30,000; Metropolitan Toronto Movement for Literacy, 30,000; Native Women's Resource Centre, 37,000; North Bay & Area Literacy Council, 37,600; North Frontenac Literacy Committee, 32,000; Niagara Regional Literacy Council, 35,000; Nokee Kwe Occupational Skills Development Inc., 33,000; Northshore Native Workskills Committee, 35,000; Ojibway-Cree Cultural Centre, 34,000; Ontario Literacy Coalition, 45,000; Ontario Native Literacy Coalition, 34,000; Ottawa-Carleton Coalition for Literacy, 45,000; Owen Sound Public Library Board, 38,500; Parkdale Project Read Inc., 32,000; Parry Sound Public Library Board, 35,000; Peel Literacy Guild Inc., 64,000; People, Words and Change, 30,000; St. Christopher House, 32,000; Thunder Bay Literacy Group, 40,000; Tillsonburg & District Multi-Service Centre, 35,000; Timmins Literacy Council, 32,000; Toronto Adult Literacy for Action (ALFA) Centre, 32,000; Toronto East End Literacy Project, 34,100; Tri-County Literacy Council, 32,000; Unemployed Help Centre of Windsor, 60,000; United Native Friendship Centre, 32,000; Wawa Literacy Committee, 60,000; Wellington County Literacy Council, 33,200; Accounts under \$30,000 - 1,228,400.

Less: Recoveries from other Ministries, (\$3,501,000): Ministry of Skills Development, 3,501,000.

Grants for Multicultural Services (\$2,676,200):

Brantford Ethnoculturefest, 30,285; Canadian African Newcomer Aid Centre of Toronto, 35,632; Canadian Cambodian Association of Ontario, 37,856; Catholic Community Service - York Regional, 41,600; Catholic Immigration Bureau, 110,500; Catholic Immigration Centre, 37,249; Centre for Spanish Speaking Peoples, 77,363; Chinese Interpreter and Information Service, 51,058; COSTI-lias Immigrant Services, 87,712; Cross Cultural Community Centre, 58,406; Family Patient Community Centre Inc., 35,000; Hamilton & District Multicultural Council, 46,007; Jamaican-Canadian Association, 43,264; Kingston & District Immigrant Services, 61,372; Lao Association of Ontario, 42,182; London Cross Cultural Learner Centre, 72,270; Malton Social Planning Centre, 37,856; Multicultural Association of N.W. Ontario, 31,200; New Portuguese Centre, 30,000; Nueva Esperanza, 36,040; Oakville Multicultural Council Inc., 30,000; Ontario Council of Agencies, 57,438; Ottawa-Carleton Immigrant Services, 90,000; Peel Multicultural Council, 37,856; Polish Canadian Community Services, 31,366; Portuguese Social Service Centre, 36,400; Rexdale Women's Centre, 48,672; Riverdale Immigrant Women's Centre, 47,590; St. Catharines Folk Arts Council, 47,000; St. Christopher House, 31,366; St. Stephen's Community House, 36,774; Sudbury Multicultural Folk Arts, 75,775; Thunder Bay Multicultural Association, 75,879; T.E.S.L. Association of Ontario, 31,595; University Settlement, 35,152; Vietnamese Association - Toronto, 48,672; Welland Heritage Council and Multicultural Centre, 32,494; Women Immigrants of London, 31,200; Woodgreen Community Centre, 37,856; Working Women Community Centre, 48,601; YWCA of Metro Toronto, 33,280; Accounts under \$30,000 - 728,382.

MINISTRY OF CITIZENSHIP — Continued

Ontario Lottery Projects Program Grants — Multicultural, (\$3,162,500):

Association of Chinese Community Service Workers, 33,930; Caribbean Cultural Committee, 67,500; First Portuguese Canadian Cultural Centre, 32,198; Foundation for Support of the Korean Studies at the University of Toronto, 50,000; Frontier College, 35,000; International Council of Adult Education, 40,000; La Chaine Francaise, 50,000; Metro Toronto Housing Authority, 60,000; Metro Toronto International Caravan, 50,000; Ontario Association of Volunteer Bureaux/Centres, 206,378; Ontario Council of Agencies Serving Immigrants, 30,215; Ontario Literacy Coalition, 37,500; Ryerson Polytechnical Institute, 33,957; Sheridan College of Applied Arts & Technology, 34,765; T.E.S.L. Association of Ontario, 55,080; Toronto Talkies Incorporated, 150,000; Accounts under \$30,000 - 2,195,977.

Grants for Multicultural Workplace Program, (\$359,877):

- Algonquin College of Applied Arts and Technology, 39,950; Toronto Board of Education, 40,000; English in the Working Environment, 39,927; English in the Workplace, 40,000; George Brown College, 40,000; Labour Council of Metro Toronto, 40,000; Accounts under \$30,000 120,000.
- Grants for Community Interpreter Program, (\$300,000):
 - Barbara Schlifer Commemorative Clinic, 112,092; Information Niagara, 100,784; Thunder Bay Multicultural Association, 70,909; Accounts under \$30,000 16,215.
- Less: Recoveries from other Ministries, (\$300,000): Ontario Women's Directorate, 300,000.
- Grants for Special Projects and Services, (\$1,797,800):
 - Canadian Native Arts Foundation, 35,000; Chapleau Area Bands Administration, 32,500; Council Fire Native Cultural Centre, 37,858; Georgian Bay Native Friendship Centre, 39,924; Lovesick Lake Native Women's Association, 262,700; Native Earth Performing Development Corp., 35,000; Nipissing Band of Ojibways, 101,000; Ontario Metis & Aboriginal Association, 72,246; Ontario Metis Aboriginal Association Development Corporation, 133,640; Ontario Native Alliance, 30,000; Seine River Band, 31,735; Spanish River Band of Ojibways, 46,500; Union of Ontario Indians, 30,000; Wabigoon Lake Ojibway Nation, 60,120; Accounts under \$30,000 - 849,577.

Grants to Chiefs of Ontario, 233,900.

- Grants to the Ontario Native Women's Association, 355,600.
- Grants to the Ontario Federation of Indian Friendship Centres, 426,700.

Grants on Behalf of other Ministries, (\$635,000):

Canadian Council for Native Business, 485,000; Ontario Native Women's Association, 150,000.

Less: Recoveries from other Ministries, (\$635,000): Ontario Women's Directorate, 150,000; Northern Development and Mines, 485,000.

Ontario Lottery Projects — Community Grants, (\$9,797,516):

Algonquin Golden Lake Band, 115,327; Association of Croatian Home, 35,560; Association of Reserves for Improving Social Economics, 191,250; Atikokan Native Friendship Centre, 149,242; Big Island Band, 36,041; Casa Do Alentejo Comm. Centre, 85,000; Centre Culturel Louis-Hemon, 36,841; Centre Culturel La Ronde Inc., 123,283; Chapleau Area Bands Administration, 250,000; Chinese Canadian National Council, 202,319; Chippewas of Rama, 53,896; Club Hispano, 211,650; Dokis Indian Band, 296,600; Emaandaawchigejig — Kinomaagew, 30,900; First Nations Technical Institution, 250,000; Fort Hope Band, 34,285; Fort William Indian Band, 97,262; Georgian Bay Native Friendship, 236,250; Grachanica Serbian Eastern Orthodox Church of Windsor, 656,334; Gull Bay Indian Band, 152,200; Indian Agricultural Program, 123,375; Jamaican Canadian Association, 34,013; Lake St. Peter Native Alliance, 40,000; Le Conseil Des Organismes, 160,374; Township of Lobo, 103,292; London Cross Cultural Learner Centre, 163,700; Loyal Orange Lodge #99, 108,354; Magnetawan Indian Band, 40,000; Maltese Canadian Club of London, 145,661; Town of Milton, 127,925; Mississauga Reserve #8, 41,038; Mississaugas of the New Credit, 318,251; Mocreebec Development Corporation, 100,579; Moravian of The Thames, 175,000; Nagwagando Native Development Corporation, 33,000; Nanicost Limited, 39,825; Nippising Band of Ojibways, 199,275; Nishnawbe-Gamik Friendship Centre, 106,332; Northern Nishnawbe Educational Council, 75,000; N'Swakamok Native Friendship Centre, 34,403; National Council Jewish Women of Canada, 224,264; 455457 Ontario Inc., 37,500; Onake Corporation, 61,784; Oneida of the Thames Council, 50,329; Ozhushk Onegaming Corporation, 130,000; Parish of Tyendinaga, 168,714; Pic Heron Bay Band, 175,000; Rat Portage Band 38B, 212,500; Royal Canadian Legion Branch 374, 33,402; Saugeen Indian

MINISTRY OF CITIZENSHIP — Concluded

Band, 139,125; Spanish Cultural Centre of Ottawa, 35,147; Spanish River Band of Ojibways, 250,000; St. Catharines Folk Arts, 58,302; St. Christopher House, 52,249; St. Patrick's Parish, 155,750; St. Volodymyr Cultural Centre, 375,129; Thunder Bay Indian Friendship Centre, 89,777; Thunder Bay Multicultural Association, 171,762; Unemployed Help Centre of Windsor, 61,236; Verein Teutonia in Windsor, 43,911; Wabigoon Metis NSI Association, 137,500; Wabigoon Lake Band #27, 75,000; Weenusk Band Council, 32,969; Whitefish River First Nations, 175,000; Wikwemikong Development Committee, 405,183; Woodgreen Settlement Corporation, 30,458; Yugoslav Canadian Club, 174,835; Accounts under \$30,000 – 827,053.

Total Other Payments		,262,313
	Statutory (\$19,017)	
	Minister's Salary (\$14,529)	
Hon. G. Phillips	October 1, 1987 to March 31, 1988	14,529
Parliamentary Assistant's Salary (\$4,488)		
Tony Ruprecht	October 1, 1987 to March 31, 1988	4,488

Summary of Expenditure

Total Expenditure, Ministry of Citizenship	\$38,510,448
Statutory	38,491,431 19,017
Other Payments	
Travelling Expenses 982,974	
Employee Benefits	
Salaries and Wages 11,195,403	
Voted	

MINISTRY OF COLLEGES AND UNIVERSITIES

Hon. Lyn McLeod, Minister

DETAILS OF EXPENDITURE

Voted

Salaries and Wages(\$11,416,335)

Temporary Help Services (\$766,948):

Chantal Haas Personnel Consultants, 53,523; Employers Overload Company, 41,465; Linda Koje and Associates, 31,536; Management Board of Cabinet, 381,796; Office Automation, 120,644; TOSI, 50,339; Accounts under \$30,000 - 87,645.

Less: Recoveries from other Ministries, (\$15,763): Ministry of Northern Development and Mines, 14,080; Ministry of Skills Development, 1,683.

Employee Benefits (\$1,669,849)

- Payments to the Treasurer of Ontario re: Canada Pension Plan, 137,880; Group Insurance, 21,309; Long Term Income Protection Plan, 80,290; Ontario Health Insurance Plan, 140,658; Supplementary Health and Hospital Plan, 61,393; Dental Plan, 52,173; Public Service Superannuation Fund, 522,336; Superannuation Adjustment Fund, 95,238; Unemployment Insurance, 240,127.
- Other Benefits Maternity Supplementary Unemployment Benefits, 37,419; Workers Compensation, 11,188; Termination Attendance Gratuities, 48,590; Severence Pay, 135,810; Voluntary Exit Options, 85,873.

Less: Recoveries from other Ministries, (\$435):

Ministry of Northern Development and Mines, 358; Ministry of Skills Development, 77.

Travelling Expenses (\$243,166)

Hon. L. McLeod, 7,547; A. K. Adlington, 658; J. Bax, 7,761; J. Henderson, 1,700; M. Curtis, 6,247; J. C. Fillatre, 8,564; B. Goodman, 6,879; T. Brzustowski, 5,894; P. LeBlanc, 6,039; R. Sheridan, 8,308; C. Tranmer, 7,572; Accounts under \$6,000 - 175,997.

Other Payments (\$2,377,845,574)

Materials, Supplies, etc. (\$7,176,243):

A.B. Dick Company of Canada Limited, 218,941; Apple Canada Inc., 40,665; Association of Colleges of Applied Arts and Technology of Ontario, 32,927; B.D.H. Computer Systems Inc., 530,248; Bell Canada, 162,699; College of Nurses of Ontario, 65,711; Compugen Systems Ltd., 60,013; Continental Golin Harris Communications Inc., 79,989; Croydon Furniture Systems Inc., 116,364; Diversified Business Communications Ltd., 155,281; Gandz, Jeffery, 52,277; Hicks, Morley, Hamilton, Stewart, Storie, 140,557; IBM Canada Ltd., 31,451; Ideal Computer Systems, 84,568; Lancaster Business Forms Canada Ltd., 43,075; Laurentian U tiversity, 42,347; Marcotte, William A., 44,150; McKim Advertising, 44,393; Ogivar Incorporated, 87,218; Olivetti Canada Ltd., 101,636; Ontario Institute for Studies in Education, 41,898; Orpwood Associates Inc., 38,452; Phoenix Information Systems Ltd., 32,873; Telecompute Integrated Inc., 205,779; University of Toronto, 90,632; York University, 30,326; Young's Data Centre Ltd., 238,621;

Payments to Ministries:

Ministry of Education, 1,205,230; Ministry of Government Services, 913,533; Management Board of Cabinet, 88,958; Accounts under \$30,000 - 2,224,503.

Less: Recoveries from other Ministries, (\$69,072):

Ministry of Northern Development and Mines, 20,092; Responsible for Women's Issues, 48,980.

Grants, Subsidies, etc., (\$2,370,669,331):

Named Grants (\$1,456,500):

Association des Universities Partiellement du Entierement de Langue Francaise, 30,000; Canadian Institute for Advanced Research, 1,250,000; Council of Ministers of Education Canada, 176,500.

Miscellaneous Grants (\$35,000).

MINISTRY OF COLLEGES AND UNIVERSITIES - Continued

Experience '87 Program (\$322,958):

Western Ontario, University of, 38,329; Accounts under \$30,000 - 284,629.

Less: Recoveries from Ministry of Skills Development, (\$322,958).

Grants for University and Related Organization Operating Costs, (\$1,449,666,376):

Algoma University, 2,664,391; Brock University, 29,005,271; Canadian Hearing Society, 21,338; Carleton University, 69,450,119; College de Hearst, 815,114; Council of Ontario Universities, 20,000; Dominicain College, 122,461; Lakehead University, 27,377,359; Laurentian University, 32,186,843; Law Society of Upper Canada, 826,000; McMaster University, 93,078,914; Ministere de l'Enseignement Super et de la Science, 48,376; Ministry of Northern Development and Mines, 1,447; Nipissing University College, 4,781,132; Ontario College of Art, 8,872,420; Ontario Education Communications, 919,220; Ontario Institute for Studies in Education, 18,822,432; Queen's University, 96,864,683; Ryerson Polytechnical Institute, 61,168,795; Trent University, 17,208,470; University of Guelph, 85,898,705; University of Ottawa, 119,022,175; University of Toronto, 312,336,637; University of Waterloo, 109,425,485; University of Western Ontario, 144,179,953; University of Windsor, 56,353,014; Wilfrid Laurier University, 28,489,556; York University, 131,632,184.

Less: Recoveries from other Ministries, (\$1,926,118): Ministry of Northern Development and Mines, 1,650,113; Responsible for Women's Issues, 276,005.

Grants to Universities and Related Organizations to Compensate for Municipal Taxation, (\$13,888,800):

Algoma University, 12,525; Brock University, 351,675; Carleton University, 875,400; Lakehead University, 255,300; Laurentian University, 284,625; McMaster University, 830,700; Ontario College of Art, 100,050; Ontario Institute for Studies in Education, 51,675; Queen's University, 860,850; Ryerson Polytechnical Institute, 499,125; Trent University, 246,750; University of Guelph, 809,775; University of Ottawa, 989,700; University of Toronto, 2,528,775; University of Waterloo, 1,182,600; University of Western Ontario, 1,526,325; University of Windsor, 605,400; Wilfrid Laurier University, 355,725; York University, 1,489,425; Accounts under \$30,000 - 32,400.

Grants to Universities and Related Organizations for Capital Projects, (\$60,395,000):

Algoma University, 921,600; Brock University, 1,384,600; Carleton University, 1,734,291; Lakehead University, 877,264; Laurentian University, 2,997,790; McMaster University, 2,428,505; Nipissing University College, 239,400; Ontario College of Art, 114,200; Queen's University, 6,111,905; Ryerson Polytechnical Institute, 1,194,200; Trent University, 281,611; University of Guelph, 3,126,617; University of Ottawa, 3,724,462; University of Toronto, 24,550,324; University of Waterloo, 7,671,007; University of Western Ontario, 1,768,164; University of Windsor, 1,666,300; Wilfrid Laurier University, 3,427,700; York University, 2,755,089.

Less: Recoveries from other Ministries, (\$6,580,029): Ministry of Energy, 258,000; Treasury and Economics, 6,322,029.

Grants to Colleges of Applied Arts and Technology and Other Organizations for Operating Costs, (\$624,047,558):

Algonquin College, 56,912,530; Cambrian College, 21,714,141; Canadian Hearing Society, 90,697; Canadore College, 15,535,823; Centennial College, 38,202,730; Conestoga College, 24,409,467; Confederation College, 17,629,370; Durham College, 14,147,470; Fanshawe College, 38,482,920; George Brown College, 46,725,944; Georgian College, 22,501,928; Humber College, 51,447,494; Lambton College, 9,887,833; Loyalist College, 13,671,820; Mohawk College, 41,692,592; Niagara College, 20,151,132; Northern College, 12,210,293; Ontario Education Communications Authority, 347,382; Ontario Municipal Employees Retirement Board, 1,646,840; Sault College, 14,111,984; Seneca College, 55,984,425; Sheridan College, 37,147,405; Sir Sandford Fleming College, 19,885,639; St. Clair College, 22,463,895; St. Lawrence College, 28,591,602.

Less: Recoveries from other Ministries, (\$1,545,798): Ministry of Northern Development and Mines, 1,059,798; Responsible for Women's Isuses, 486,000.

Grants to Colleges of Applied Arts and Technology to Compensate for Municipal Taxation, (\$6,783,150):

Algonquin College, 620,625; Cambrian College, 214,425; Canadore College, 152,175; Centennial College, 459,675; Conestoga College, 199,500; Confederation College, 166,725; Durham College, 191,175; Fanshawe College, 391,650; George Brown College, 468,525; Georgian College, 264,750; Humber College, 646,800; Lambton College, 90,450; Loyalist College, 154,800; Mohawk College, 353,700; Niagara College,

MINISTRY OF COLLEGES AND UNIVERSITIES - Concluded

241,425; Northern College, 93,750; Sault College, 101,625; Seneca College, 703,575; Sheridan College, 482,175; Sir Sandford Fleming College, 253,425; St. Clair College, 253,200; St. Lawrence College, 279,000.

Grants to Colleges of Applied Arts and Technology for Capital Projects, (\$31,028,000):

Algonquin College, 1,737,614; Cambrian College, 3,223,559; Canadore College, 4,644,841; Centennial College, 1,037,861; Conestoga College, 3,336,127; Confederation College, 863,220; Durham College, 335,280; Fanshawe College, 736,770; George Brown College, 2,582,981; Georgian College, 473,289; Humber College, 2,100,000; Lambton College, 959,518; Loyalist College, 356,698; Mohawk College, 643,912; Niagara College, 809,323; Northern College, 636,573; Sault College, 286,841; Seneca College, 2,504,347; Sheridan College, 2,423,873; Sir Sandford Fleming College, 363,989; St. Clair College, 637,907; St. Lawrence College, 495,477.

Less: Recoveries from other Ministries, (\$162,000): Ministry of Energy, 12,000; Treasury and Economics, 150,000.

Student Support, (\$183,368,947):

Voted

Ontario Graduate Scholarships, 12,294,605; Ontario Jiangsu Scholarship, 179,300; Ontario/Quebec Exchange Fellowships, 75,000; Ontario Student Assistance Program, 168,925,586; Second Language Programs, 1,894,456.

Statutory (\$146,030)

Minister's Salary (\$14,529)

Hon. Lyn McLeod Sept. 29, 1987 — March 31, 1988	14,529
Parliamentary Assistant's Salary (\$4,488)	
J. Henderson	4,488
Special Purpose Accounts (\$127,013)	
Queen Elizabeth II Ontario Scholarship Fund (Income Account),	

Summary of Expenditure

TOTOG		
Salaries and Wages	11,416,335	
Employee Benefits	1,669,849	
Travelling Expenses	243,166	
Other Payments	2,377,845,574	
		2,391,174,924
Statutory		146,030
Total Expenditures, Ministry of Colleges and Universities		\$2,391,320,954

MINISTRY OF COMMUNITY AND SOCIAL SERVICES

Hon. John Sweeney, Minister

DETAILS OF EXPENDITURE

Voted

Salaries and Wages (\$314,430,983)

Temporary Help Services (\$3,201,392):

Bradson Personnel Services, 128,254; DGS Group, 105,446; Marlene Hilderman, 34,305; George Hull Centre for Children and Families, 95,000; Linda Kay and Associates Inc., 165,008; Kelly Services Ltd., 60,558; Management Board of Cabinet, 1,286,980; Manpower Temporary Services, 353,634; Office Overload, 34,114; Quantum EDP Recruiting, 42,692; Seneca College of Applied Arts and Technology, 41,427; Signature Office Systems, 41,904; T.E.S. Contract Services Inc., 62,386; TGH Postgraduate Payroll Service, 68,694; TOSI, 225,492; Accounts under \$30,000 - 455,498.

Employee Benefits (\$54,877,912)

Payments to the Treasurer of Ontario Re:

Canada Pension Plan, 4,645,517; Unemployment Insurance, 8,284,221; Public Service Superannuation Fund, 14,617,143; Superannuation Adjustment Fund, 3,030,968; Unfunded Liability Public Service Superannuation Fund, (21,826); Ontario Hospital Insurance Plan, 4,968,822; Supplementary Health & Hospital Plan, 2,628,665; Long Term Income Protection, 2,878,755; Group Life Insurance Plan, 646,680; Dental Plan, 2,037,194.

Other Benefits:

Workers' Compensation Board, 2,831,841; Maternity Leave Allowances, 1,200,892; Attendance Gratuities, 875,076; Death Benefits, 54,138; Severance Pay, 2,917,008; VEO Incentive Benefit, 3,282,818.

Travelling Expenses (\$7,437,380)

Hon. J. Sweeney, 6,696; P. H. Barnes, 10,201; D. Abramowitz, 8,284; F. Alexander, 9,856; B. J. Atkey, 8,725; D. Azim, 7,174; B. Bajari, 7,018; A. Ballentine, 7,696; F. J. Barrera, 6,102; K. Bartsch, 6,086; R. Bastin-Millar, 6,185; A. Behr, 8,322; M. S. Bennett, 14,189; F. W. Biasucci, 7,318; R. Bladek, 6,702; A. J. Bosak, 9,851; A. Bostelaar, 13,686; L. F. Bottos, 14,200; S. C. Boyer, 6,310; S. M. Buchan, 8,724; J. Burnett, 6,274; S. J. Calder, 6,477; E. Cameron, 16,357; F.J. Capitano, 8,251; A.P. Carnevale, 7,177; T.J. Carroll, 11,940; V.S. Cashaback, 6,714; C. A. Caudle, 6,803; D. Chang, 6,851; S. C. Chartrand, 6,930; G. C. Chatelain, 14,338; W. S. Chmiel, 19,598; S. D. Clarke, 7,212; J. D. Clark, 6,459; A. J. Clement, 14,641; D. A. Clute, 16,352; M. Cole, 7,772; P. Conway, 6,871; D. Corelli, 6,887; D. J. Cornish, 9,235; D. R. Cornwell, 8,613; L. R. Cundari, 6,008; S. L. Cunningham, 11,785; N. F. Cuthbert, 8,500; R. E. Davies, 8,236; K. Delgaty, 16,950; D. J. Derkatch, 13,288; M. Desmarais-Santi, 8,437; R. C. Dickens, 8,618; P. Dickman, 14,146; A. R. Difrancesco, 8,125; D. Dimitrie, 10,638; M. A. Di Pinto, 11,296; F. A. Dominelli, 6,604; D. K. Durkot, 17,663; C. Evans, 8,621; M. J. Farkas, 14,327; T. P. Farrell, 7,217; P. J. Fearon, 6,722; D. W. Ferenc, 6,448; M. Fesnak, 10,494; T. A. Field, 10,775; V. Filip, 6,049; J. J. Fitzpatrick, 9,267; C. K. Flynn, 6,948; M. E. Fotheringham, 12,358; W. D. Frank, 6,854; K. R. Fuller, 6,486; M. Gallow, 15,813; S. B. Gareau, 6,348; S. M. Gerig, 8,957; J. M. Giffin, 6,985; L. M. Gilbert, 8,549; L. M. Girard, 7,437; J. E. Glover, 11,892; J. A. Goch, 10,224; S. M. Goodwin, 8,683; E. Goss, 10,781; M. L. Graver, 12,313; R. L. Gregson, 9,185; D. N. Habermehl, 6,764; L. Hadland, 7,959; R. Haider, 6,476; M. E. Haley, 10,956; D. J. Hamelin, 6,669; J. M. Hamilton, 16,501; F. Hamu, 7,905; D. M. Hayman, 19,335; R. G. Hebert, 12,467; S. B. Herbert, 13,718; L. Hillman, 7,146; K. L. Holm-Dickson, 6,836; K. Hooles, 7,515; L. B. Horne, 10,498; M. L. Hurtubise, 7,762; G. S. Jackson, 7,403; B. James, 6,234; B. L. Johnson, 12,922; L. A. Jones, 7,696; R. Katzman, 6,506; J. E. Kelloway-Tarrant, 15,054; G. L. Kennedy, 7,376; T. A. Kennedy, 10,908; C. Kerr, 8,423; M. J. Kinder, 6,235; J. King, 9,953; N. G. Kirkland, 6,353; F. P. Koch, 8,314; U. A. Krings, 7,611; S. Kunto, 6,391; D. J. LaFranier, 12,319; F. Lake, 7,084; A. J. Lalonde, 8,762; P. Lalonde, 11,928; A. M. Landry, 6,600; L. Leighton, 6,066; A. J. Leonard, 7,980; S. D. Lesauvage, 12,391; J. G. Lethbridge, 7,260; A. Lever, 7,831; B. Lever, 6,184; I. Linsley, 9,571; M. Louttit, 7,056; B. Lovering, 6,756; D. B. Low, 17,202; D. Lozier, 9,512; J. T. Lynch, 10,575; J. K. MacDonald, 13,083; R. Mahy, 6,090; J. G. Manarin, 11,926; L. J. Marion, 6,089; H. R. M'Cardell, 7,223; D. J. McCann, 9,792; M. McGinn, 9,992; F. McGoey, 8,480; R. McIver, 6,071; N. McKenna, 7,172; D. McManus, 6,064; M. A. McMillan, 9,718; P. T. Meyer, 7,962; B. A. Miller, 8,525; G. Miller, 14,465; S. Muir, 7,469; P. G. Muldoon, 9,494; R. Nadeau, 10,190, K. A. Nash, 10,364; E. Nelson, 9,624; S. H. Newroth, 8,874; P. Noble, 7,742; M. J. M. Nolan, 7,596; D. E. Norton, 22,332; W. J. Nothing, 22,352; R. A. Nye, 22,578; L. W. Oakley, 6,236; P. O'Connor, 6,122; B. J. Owens, 12,889; J. Packer, 9,282; D. J. Peake, 7,027; S. S. Pessione, 6,237; A. L. Post, 7,057; A. K. Prasuhn,

9,545; J. H. Pride, 16,824; E. W. Pritchard, 7,068; G. D. Punch, 21,230; F. B. Purificati, 8,033; J. L. Quequish, 10,232; G. G. Quirt, 7,781; J. F. Rabeau, 23,076; C. J. Renner, 19,494; M. A. Rheaume, 7,478; J. A. Rice, 12,682; L. A. Richie, 13,731; L. Riley, 9,082; R. A. Rivard, 13,449; B. Roberts, 8,720; J. D. Robertson, 6,824; M. Romano, 8,287; M. J. Ross, 6,139; E. Roy, 8,035; A. P. Russell, 14,820; D. Salhani, 13,269; M. Sangster, 6,833; E. Sawanas, 16,809; S. Schroeder, 6,174; S. Sham, 8,177; J. Shaw, 10,024; S. M. Shaw, 6,459; E. A. Sheffield, 6,114; J. Sleightholm, 7,304; M. A. Slusarchuk, 6,752; S. B. Small, 14,538; G. L. Smith, 8,187; D. W. Staples, 6,511; P. G. Steckenreiter, 7,472; R. M. Steeves, 13,018; M. G. Stephenson, 7,447; M. Sugimoto, 7,387; W. G. Thompson, 6,010; C. Trant, 6,572; W. M. Turner, 9,648; L. Uiselt, 14,200; J. A. Upper, 6,842; D. Waters, 7,526; W. T. Waugh, 7,279; L. Weld, 12,628; R. A. Wells, 16,703; T. W. White, 29,681; L. D. Wilkinson, 6,014; J. A. Wilson, 7,446; B. G. J. Windsor, 6,451; B. Woychesko, 6,616; R. S. Wyborn, 11,789; S. M. Zakoor, 15,628; D. Zuccato, 10,175; Accounts under \$6,000 - 5,358,983.

Other Payments (\$3,397,958,584)

Materials, Supplies, etc. (\$85,806,917):

- Abbott Laboratories Ltd., 58,647; ABF, Formules D'Affaires Ltee, 63,824; A B T Associates of Canada, 42,983; Acme System Inc., 39,221; AHS/Canlab, 31,532; Aladdin Synergetics Inc., 52,468; Albian Computer Systems Ltd., 37,545; Dr. John S. W. Aldis, 67,350; Allen Corporate Consulting Services, 38,200; Alpha Graphics Limited, 37,482; Anchor Textiles, 35,763; Ansco Computer Services Ltd., 153,823; ARA Consultants, 218,910; Association Canadienne Francaise de l'Ontario, 37,200; Ministry of Attorney General, 1,249,878; Ault Dairies, 374,544;
- Jean Bacon, 48,607; Barber-Ellis Fine Papers, 72,942; Beatrice Foods (Ont.) Ltd., 219,357; Beaver Foods Ltd., 86,910; Bedell's Frozen Foods, 98,048; Bell Canada, 3,221,504; Bell Technical Services, 1,215,823; Belmont Meat Products Ltd., 39,467; D. S. Bender, 31,532; Best Universal Locks Ltd., 54,995; Biotron International Ltd., 36,099; Bittner Packers Ltd., 317,534; Dr. J. Blachford, 43,337; Blue Mountain Inn, 31,737; Bright Cheese House, 57,440; Brighton Laundry Limited, 250,209; Al Brown, 57,322; Burgess Wholesale Ltd., 115,794;
- Calendar Commercial Investigators Ltd., 64,879; Cambridge Towel Corporation, 37,168; Campbell/Abbot Distribution Service, 39,852; R. V. Campbell Commercial Laundry Service Ltd., 116,904; J. E. Campbell, 48,905; The Canada Consulting Group Inc., 119,196; Canada Packers Poultry, 742,317; Canadian Broadcasting Corp., 200,112; Canadian Corps Commissionaires, 479,133; Canadian Tire Acceptance Ltd., 49,659; Capital Bus Sales Ltd., 70,300; Dr. R. A. Carson, 39,665; Caya Fabrics Ltd., 53,294; Central Disposal Services Ltd., 31,155; Centre for Research and Education in Human Services, 74,284; CGI, 75,363; Christian Horizons, 42,826; Christopher Foundation, 59,416; City Produce Woodstock Ltd., 31,366; Community Concern Associates, 91,671; Community Living Association (Lanark County), 62,886; Compugen Systems, 83,180; Compu-Redi, 78,250; Computer Aid Accessories, 93,803; Computerland, 2,848,283; Consumer Graphics Inc., 154,881; Consumers Gas Co., 672,403; Continental Press, 85,363; The Coopers & Lybrand Consulting Group, 327,519; Corel Systems Corporation, 59,805; Corporate Foods Ltd., 148,980; Corporate Micro Business Systems, 68,115; Ministry of Correctional Services, 167,934; Country Produce, 78,382; George Courey Inc., 111,067; C. P. Express & Transport Ltd., 31,303; Creative Direction Ltd., 45,451; D. Crittenden, 38,360; Crowe's Footwear Ltd., 54,214; Crown Paper, 45,500; Croydon Furniture Systems Inc., 206,928; Dianne E. Cunningham, 51,707;
- Barry G. Dalby and Associates, 53,535; Dale & Company Limited, 356,723; Dasco Data Products Ltd., 30,443;
 Datafile, 109,142; J. Davidson-Palmer & Associates Inc., 50,951; Davis & Henderson Ltd., 47,258; Del Charters Litho Inc., 100,871; Delta Ottawa, 100,661; A. Demarco, 36,089; A. B. Dick Co. of Canada Ltd., 94,187; Digital Equipment of Canada Ltd., 5,770,632; Doherty Social Planning Consultants, 53,537; Dominion Press, 33,817; Doncaster Home Health Care, 37,605; R. A. Doran Clothing Stores Ltd., 286,151; The DPA Group Inc., 187,246; Drug Trading Company Limited, 143,248; Dr. L. A. Dyer, 39,950;
- Economics Laboratory Canada Limited, 87,668; EKM Business Products, 37,941; The Elite Travel Group, 88,445; Esso Petroleum Canada, 74,449; Etobicoke Hydro, 90,110; Everest & Jennings Canadian Ltd., 78,397;
- FFP Office Environments Ltd., 32,271; H. Fine & Sons Ltd., 156,124; Finlay Greenwood Inc., 35,696; Fisher Scientific Co. Ltd., 57,736; Ford Motor Company of Canada Limited, 44,796;
- The Jane Gallagher Consulting Co., Inc., 50,396; G. B. Catering Service Limited, 442,664; G. B. Food Supply, 31,473; Georgian College of Applied Arts and Technology, 121,200; G. K. Chemical Specialties Co. Ltd., 65,667; Glenford Paper, 103,793; Global Upholstery Co. Ltd., 200,308; Goodhost, 45,821; Ministry of Government Services, 10,003,078; Grand & Toy Ltd., 73,343; Gravenhurst Pharmacy Ltd., 31,472; Green Turtle Sportswear Inc., 35,578; Guillevin International Inc., 59,771;
- S. Haennel, 137,300; Hammond Transportation Ltd., 32,136; Hanover Motors Ltd., 60,380; G. A. Hardie & Co. Ltd., 98,029; J. V. Harrison, 35,621; Harris Systems Ltd., 83,544; Dr. H. L. Haust, 45,066; Haynes Printing Co. Ltd., 35,685; Ministry of Health, 8,960,525; H. J. Heinz Co. of Canada Ltd., 64,532; Hewlett Packard, 31,632; Hickeson-Langs Supply Company, 1,242,605; James F. Hickling Management Consultants Ltd.,

39,850; Hillier Group Home, 75,140; Holiday Inns of Canada Ltd., 61,566; Hospital for Sick Children, 37,902; HQR Associates, Inc., 83,325;

IBI Group, 51,513; I.B.M. Canada Ltd., 59,500; ICG Liquid Gas Ltd., 266,803; Ideal Food Service Equipment, 57,564; Inter City Papers Ltd., 168,530; International Social Services, 47,650; Invisions Productions Inc., 43,883; Irvine Carpet Warehouse & Decorating Centre, 30,808;

Robert Johnston Office Equipment, 94,741; Joyce Furniture Inc., 142,892; Joy Plastics of Canada, 46,786;

- Dan Kane Chevrolet-Oldsmobile-Cadillac, 41,907; Town of Keewatin, 37,444; Town of Kenora, 33,826; Kert Chemical Industries Inc., 30,957; Key-Tech Data Centres Ltd., 84,027; Wendy E. King, 58,447; W. Knell & Co. Ltd., 45,371; Kodak Canada Inc., 149,314; Kroehler Furniture Co., 33,820; Kwik Kopy Printing, 69,864;
- Law Society of Upper Canada, 74,287; Laycocks Dry Cleaners, 80,131; Dr. Frank Lewis, 38,204; Lipson's Stores Ltd., 122,206; The Listowel Clinic, 33,673; Arthur D. Little of Canada Ltd., 40,667; Llewellyn Security, 37,008; London Family Court Clinic, 36,639; London Hospital Linen Service, 54,795; L. R. Lussier Faouaz, 40,507;
- R. J. R. MacDonald Inc., 30,242; MacNab Auto Sales Ltd., 113,732; Management Board of Cabinet, 537,268; Manrex Ltd., 80,776; Maple Lane Dairy Foods, 200,200; Marin Systems Consulting Service Inc., 76,667; Marsh Food Services, 65,770; D. Marvin, 46,903; Mason's Dept. Stores Ltd., 40,352; Maxima Computer Task Group Ltd., 188,452; Philippa McKen Associates, 43,983; McKim Advertising Ltd., 685,588; McLean Converting Hospital Division, 31,097; MCW Computers Ltd., 306,407; Mead Johnson Canada, 32,410; Meatland Noack & Hanmer Ltd., 158,659; Medical Mart Supplies Limited, 87,201; Richard Meen, 85,149; William Mercer Limited, 33,300; Millipore Ltd., 32,125; Modu Form, 31,681; Dr. G. W. O. Moss, 41,820; Mother Parker's Foods Ltd., 39,469; Multicolor Printing Ltd., 158,693; Nancy Munroe, 43,110;
- Nadeau & Nadeau 1984 Limited, 58,174; National Grocers Co. Ltd., 30,438; Canada Post Corporation, 912,749;
 NBI, Canada Inc., 70,329; William Neilson Limited, 217,111; Nor-Am Patient Care Products, 58,620;
 Norpark Computer Design Inc., 45,715; Northern & Central Gas Corp. Ltd., 406,348; Northern Telephone Ltd., 115,807;
- Oakville Hydro-Electric Commission, 88,310; Office Equipment Co. of Canada, 399,709; Olivetti Canada, 44,883; Ongwanada Hospital, 60,091; Ontario Association of Children's Mental Health Centres, 38,374; Ontario Association of Interval and Transition Houses, 41,244; Ontario Association of Volunteer Bureaux and Centres, 57,154; Ontario Data Services Ltd., 60,787; Ontario Hydro, 861,992; Ontario Municipal Social Services Association (OMSSA), 78,603; City of Orillia, 220,250; Orillia Resocialization Program, 108,071; Orillia Water, Light Power Comm., 124,755;
- Dr. Daisy R. Pavri, 39,219; PC Canada Systems Inc., 36,968; Peat Marwick (KPMG), 64,068; Frank Pedwell, 84,750; Pennwalt Incorporated, 32,052; Perfect Printing Co. Ltd., 34,549; Petro-Canada, 273,457; P. H. A. Industries Ltd., 75,375; Philips Electronics Ltd., 32,731; Pitney Bowes, 93,385; P & L Computers Ltd., 46,877; Polaris Computer Systems Ltd., 83,493; Price Waterhouse, 64,010; Primo Foods Ltd., 40,035; The Printing House Ltd., 77,964; Prior & Prior Associates Ltd., 48,442; Procter & Gamble Co. of Canada Ltd., 78,282; Billy Prodenchuk Produce, 49,583; Professional Computer Consultants Group Ltd., 361,019; Publicite Anderson Advertising, 93,855; Public Utilities Commission of Cobourg, 39,636; Public Utilities Commission of London, 90,617; Purolator Courier Ltd., 200,909;
- J. Quattrocchi & Co. Ltd., 83,743; Queen's University, 259,288; I. Quenneville, 43,147; Quinte Craft & Contract Service, 39,520; Quinte Meat Products Ltd., 121,360;
- R.A.K.K. Business Systems, 43,719; Ramada Inn, 52,589; V. Rangan, 36,029; Receiver General for Canada, 30,583; Reed Stenhouse Companies Ltd., 71,682; Reff Incorporated, 66,891; Relational Technology Inc., 1,000,456; Lori A. Riznek Strategic Management Consulting, 36,750; Pamela Robinson, 107,730; Mrs. A. Runnalls, 33,451;
- St. Lawrence Foods, 224,163; Safety Supply Canada Ltd., 30,487; Savin Canada Inc., 211,228; Saxony Sales, 49,329; Scott Paper Ltd., 54,003; Sears Canada Inc., 49,919; Seneca College of Applied Arts and Technology, 40,142; Senecal Productions Inc., 55,099; Sensyst Inc., 64,832; Serials Management Systems, 40,708; A. Settle & Associates Ltd., 138,928; Shell Canada Ltd., 109,027; Carolyn Sherk Consultants, 38,995; Sibson & Company, 52,672; Sifton Properties Limited, 72,115; Mr. & Mrs. D. Smith, 56,962; Smiths Falls Water Commission, 50,449; Spectrum Data Services Incorporated, 33,787; The Stop Light, 50,120; Strano Foods Ltd., 162,059; Summit Food Distributors Inc., 57,369; Sunnybrook Hospital, 49,140; Superior Propane Ltd., 54,386; Surrey Place Centre, 110,250; Swish Maintenance Ltd., 34,464; Sydney Development Corp., 36,405;
- Talking Data Corporation, 59,988; Techni Flair Corporation, 63,232; Telecommunications Terminal Systems, 36,249; Tenex Data Corporation, 45,866; George Thomson, 31,270; Thorne Ernst & Whinney, 62,431; Mrs Thornton, 33,617; Toronto Dominion Leasing Ltd., 64,200; The Toronto School of Theology, 104,685; Touche Ross & Co., 48,912; Trafalgar Medical Clinic, 39,006; The Transition Group Inc., 33,481; Transition Home "A", 40,577; Ministry of Transportation, 157,125; The Travel Shop, 52,499;
- Union Gas Limited, 841,108; Unique Telephone Co., 43,596; University Hospital, 44,854; University of Toronto, 164,321; University of Waterloo, 87,244; University of Western Ontario, 362,027;

Victoria Hospital Corporation, 99,743;

Walmer Computer Services Ltd., 58,500; Westburne Electric Supply Ltd., 54,641; Western Management Consultant, 57,282; Wesway Incorporated, 49,974; Wingfield Group Home, 81,203; W.P. Wittman Ltd., 105,108; G.H. Wood and Co. Ltd., 31,556; Woodstock Program Expense Record, 70,610; City of Woodstock, 64,311;

Xerox Canada Inc., 463,795;

York University, 69,361;

Stephanie Zacharuk, 30,406; Zeller Stores, 50,831; Accounts under \$30,000 - 19,438,837.

Grants, Subsidies, etc., (\$3,312,151,667):

Ministry Administration (\$205,500).

Named Grants (\$205,500):

The Canadian Council on Social Development, 66,000; Ontario Association for Community Living, 73,500; Ontario Social Dev. Council, 66,000.

Experience '87 (\$0):

Canadian Deaf-Blind & Rubella Association, Ontario Chapter, 271,800; Canadian Red Cross Society, Ontario Division, 241,200.

Less: Recoveries from other Ministries (\$513,000).

Adults' and Children's Services (\$3,311,946,167):

Policy and Program Development (\$1,183,059):

Ministry of Health, 93,000; Ontario Mental Health Foundation, 970,578; Accounts under \$30,000 - 119,481.

Income Maintenance (\$1,855,653,364):

Provincial Allowances and Benefits (\$1,156,683,603):

Budget Optical Labs, 168,150; Canadian Hearing Society, 163,734; Derouin Opticians, 44,117;
Gagnon Opticians, 32,013; Hakim Optical Laboratory, 384,142; House of Spectacles, 46,139;
Imperial Optical Co., 160,010; The Ontario Dental Association, 20,097,025; Optical Factory, 77,478; Payments to Person, 1,132,328,737; Public Optical, 145,279; Shorney's Opticians, 62,135;
Supreme Optical, 54,601; Accounts under \$30,000 - 2,920,043

Municipal Allowance and Benefits (\$603,989,837):

- Adult Learning Centres Metropolitan Toronto, 257,985; Algoma District, 3,027,211; Algonquin Golden Lake Band, 95,980; Township of Alice & Fraser, 36,143; Township of Armstrong, 30,082; Town of Arnprior, 181,840; Township of Asphodel, 54,268; Attawapiskat Band, 1,158,351; Township of Augusta, 72,321;
- City of Barrie, 1,362,808; Batchewana Indian Band, 154,494; Bearskin Lake Indian Band, 183,000; Beausoleil Band Council, 327,562; Township of Belmont & Methuen, 57,365; Big Grassy Band, 110,079; Big Island Band, 30,978; Brant County, 7,242,685; City of Brockville, 1,507,316; County of Bruce, 1,895,222;
- Village of Cardinal, 71,800; Township of Carnarvon, 60,185; Cat Lake Band, 312,504; Township of Cavan, 39,038; City of Chatham, 1,577,521; Chippewas of Nawash Band, 259,612; Chippewas of Georgina Island, 51,833; Chippewas of Kettle & Stoney Point Reserve No: 44, 294,100; Chippewas of the Rama Indian Band, 164,818; Chippewas of the Sarnia Indian Band, 417,240; Chippewas of the Saugeen Indian Band, 190,278; Chippewas of the Thames, 486,295; Town of Cobalt, 72,757; District of Cochrane, 1,473,372; Township of Coleman, 47,883; Constance Lake Welfare Program, 386,623; City of Cornwall, 3,975,278;
- Town of Deep River, 35,862; Town of Dryden, 324,015; County of Dufferin, 685,917; Township of Dummer, 37,618; Regional Municipality of Durham, 18,927,211;
- Eagle Lake Band, 81,720; Township of Ear Falls, 45,872; Township of Edwardsburgh, 85,804; County of Elgin, 610,102; Township of Elizabethtown, 153,993; Town of Englehart, 43,351; County of Essex, 3,922,829;
- Fort Albany Indian Band, 538,437; Fort Hope Indian Band, 552,198; Fort Severn Indian Band, 253,275; Township Front of Leeds and Lansdowne, 53,502;

Separated Town of Gananoque, 107,066; Town of Geraldton, 171,440; Township of Golden, 51,329;

Grassy Narrows Band, 211,436; Grey — Owen Sound Social and Family Services, 2,708,015; Gull Bay Indian Band, 135,774;

Town of Haileybury, 194,158; Regional Municipality of Haldimand — Norfolk, 2,245,030; County of Haliburton, 452,889; Regional Municipality of Halton, 4,873,246; Regional Munic. of Hamilton-Wentworth, 35,360,856; Township of Harvey, 65,013; County of Hastings, 6,975,276; Village of Havelock, 92,717; Hiawatha Indian Reserve, 41,822; Township of Hinchinbrooke, 39,722; Township of Horton, 30,852; Township of Howland, 48,012; County of Huron, 607,031;

Township of Ignace, 35,769; Islington Band Council, 510,281;

Township of Jaffray & Melick, 49,801; Township of James, 32,962;

- Kasabonika Lake Band, 313,635; Kashechewan Band, 1,174,079; Town of Keewatin, 61,221; Town of Kemptville, 45,542; Township of Kennebec, 34,293; Unorganized District of Kenora, 1,932,101; Town of Kenora, 541,151; County of Kent, 2,477,581; Kingfisher Lake Indian Band, 136,087; City of Kingston, 4,107,252; Township of Kingston, 363,444; Unorganized District of Kirkland Lake, 314,896; Town of Kirkland Lake, 669,780; Township of Kitley, 57,780;
- Lac Seul Band, 260,938; Village of Lakefield, 55,799; County of Lambton, 1,561,799; County of Lanark, 2,313,740; County of Lennox & Addington, 989,488; Town of Little Current, 82,934; City of London, 21,553,063; Long Lac 77 Indian Band, 81,061; Town of Longlac, 66,703; Longlac 58 Band, 205,170;
- Township of Machin, 66,365; Township of Manitouwadge, 58,241; Township Marathon, 101,361;
 Marten Falls Indian Band, 94,577; Improvement District of Matachewan, 41,223; Town of Mattawa, 39,205; Township of McGarry, 45,259; Township of McNab, 87,142; Municipality of Metropolitan Toronto, 207,095,013; County of Midlesex, 1,059,624; Village of Millbrook, 47,410; Mississaugas of the Curve Lake Indian Reserve, 156,623; Mississaugas of the New Credit Indian Reserve, 57,585; Mohawks of the Bay of Quinte Indian Band, 172,951; Moose Band, 548,268; Moravinas of the Thames Indian Reserve, 247,333; Muncey of the Thames, 129,161; District Municipality of Muskoka, 1,592,521; Muskrat Dam Band, 82,394;
- Naicatchewenin Band, 83,492; Township of Nakina, 50,702; Town of New Liskeard, 45,219; Regional Municipality of Niagara, 18,732,054; Nicickousemenecaning Indian Band, 36,377; Township of Nipigon, 37,704; District of Nipissing, 849,922; Unorganized District of North Bay, 801,061; City of North Bay, 2,470,236; North Caribou Lake Band, 215,022; Northumberland County, 1,415,130; Northwest Angle Band #33, 57,424; Northwest Angle No. 37 Band, 56,819; Village of Norwood, 98,022;
- Ojibways of the Couchiching (Fort Frances) Indian Band, 152,522; Ojibways of the Fort William Indian Band, 176,140; Ojibways of the Mississaugas Indian Band, 137,359; Ojibways of Onegaming, 93,278; Ojibways of the Serpent River Indian Band, 129,905; Ojibways of the Shawanaga Indian Band, 47,509; Ojibways of the Sheguiandah Indian Band, 31,907; Ojibways of the Sheshegwaning Indian Band, 34,256; Ojibways of the Shoal Lake Indian Band, 31,907; Ojibways of the Sheshegwaning Indian Band, 34,256; Ojibways of the Shoal Lake Indian Band No. 39, 171,391; Ojibways of the Shoal Lake Indian Band No. 40, 75,075; Ojibways of Dokis Indian Band, 32,462; Ojibways of the Garden River, 199,972; Ojibways of Henvey Inlet Band, 30,006; Ojibways of Lac La Croix Band, 43,139; Ojibways of the Manitou Rapids Rainy River Indian Band, 63,898; Ojibways of the Nipissing Indian Band, 361,241; Ojibways of the Parry Island Indian Reserve, 93,513; Ojibways of the West Bay Indian Band, 234,583; Ojibways of the Whitefish River Indian Band, 86,256; Oneida of the Thames Indian Band, 586,045; Ontario Municipal Employers Retirement Board, 30,648; Ontario Municipal Services Association (OMSSA), 40,000; Osnaburgh Band, 430,518; Township of Oso, 31,710; Township of Otonabee, 53,128; Regional Municipality of Ottawa-Carleton, 72,221,282; Oxford County, 3,082,198; Township of Oxford on Rideau, 95,784;
- District of Parry Sound, 1,260,796; Regional Municipality of Peel, 16,103,340; City of Pembroke, 634,024; County of Perth, 366,165; Township of Petawawa, 89,992; Village of Petawawa, 87,681; City of Peterborough, 5,132,551; Pic Mobert Indian Band, 93,835; Pikangikum Indian Band, 1,470,872; Township of Pittsburgh, 83,240; Township of Portland, 91,000; United Counties of Prescott and Russell, 4,690,693; Town of Prescott, 165,207; Prince Edward County, 292,277;
- District of Rainy River, 622,865; Rat Portage Band, 131,224; Township Rear of Leeds & Lansdowne, 35,747; Township of Red Lake, 51,748; Town of Renfrew, 235,830; Unorganized District of Renfrew, 42,667; Rocky Bay Band, 124,248; Township of Rolph, Buchanan Wylie and McKay, 55,985;
- Town of St. Marys, 39,171; City St. Thomas, 1,103,986; Sandy Lake Band, 1,325,589; City of Sarnia, 2,800,507; Unorganized District of Sault Ste. Marie, 1,259,660; City of Sault Ste. Marie, 9,954,280; Township of Schreiber, 87,363; Seine River Indian Band, 160,455; Township of Shuniah, 35,818; County of Simcoe, 4,573,060; Town of Sioux Lookout, 278,183; Six Nations of the Grand River Indian Reserve, 633,326; Six Nations Band Council, 146,660; Township of Smith, 70,092; Township of South Crosby, 40,840; Township of Sotuh Elmsley, 38,510; Township

of South Gower, 40,325; Township of South Monaghan, 39,882; Spanish River Indian Band, 342,724; Township of Stafford, 31,323; United Counties of Stormont, Dundas & Glengarry, 1,553,573; City of Stratford, 525,860; Town of Sturgeon Falls, 66,345; Ojibways of the Sucker Creek Indian Band, 48,239; District of Sudbury, 719,436; District of Sudbury Social Serv. Admin. Board, 14,191,133;

City of Thunder Bay, 8,169,272; Unorganized — District of Thunder Bay, 925,050; City of Timmins, 3,731,621; Unorganized — District of Timmins, 1,220,446;

County of Victoria, 924,626;

Wabauskang Band, 33,784; Wabigoon Lake Ojibway Nation, 74,149; Walpole Island Indian Band, 356,877; Wapekeka Band, 197,922; Washagamis Bay Band, 89,730; Regional Municipality of Waterloo, 18,540,010; County of Wellington, 4,363,664; Township of Westmeath, 31,851; Whitefish Bay Band No. 32A, 323,898; Ojibways of the Whitefish Lake Indian Band, 34,866; Wikwemikong Unceded Indian Reserve, 636,961; Township of Wilberforce, 38,602; City of Windsor, 18,088,410; Township of Wolford, 32,289; Wunnumin Lake Band, 170,174; Regional Municipality of York, 7,591,357;

Accounts under \$30,000 — 2,550,219.

Ontario Drug Benefit Payment Plan (\$94,970,524):

Payments to the Ministry of Health in respect of:

Provincial Allowances and Benefits, 69,788,189; Municipal Allowances and Benefits, 25,182,335.

Named Grants (\$9,400) Accounts under \$30,000 - 9,400.

Adults' Social Services (\$553,493,353):

Capital Grants (\$45,260,339):

Albright Gardens Homes Inc., 106, 454; District of Algoma, 800,000; Anson House, 169,012;

Baycrest Day Care Centre, 123,200; Bethany Lodge, 215,841;

Le Carrefour-Sen. Rheal Belisle-Cultural Centre, 40,330; Canadian National Institute for the Blind, 95,935; Board of Cochrane District Home for the Aged, 81,204; Copernicus Lodge Inc., 45,977;

County of Dufferin, 121,849; Regional Municipality of Durham, 412,040;

Ecuhome Corporation, 2,115,000; Elliott Home Board, 877,540;

Family Transition Place (Dufferin), 60,000; Fort Erie Lions Senior Citizens Complex Inc., 200,000; Foyer Richelieu Welland Inc., 500,000;

Goodwill Industries of Windsor Incorporated, 51,894; Ina Grafton Gage Home Toronto, 602,226; Grey Sisters of the Immaculate Conception, 49,489;

Regional Municipality of Haldimand-Norfolk, 81,210; Regional Municipality of Halton, 63,692; Halton Women's Place, 34,945;

The Incorporated Synod of the Diocese of Ottawa, 227,000; Interim Place, 41,219;

Jewish Vocational Service of Metropolitan Toronto, 66,982;

Kenora District, 804,014;

Lanark County, 500,000; Leamington United Mennonite Church, 30,320; City of London, 400,000; London Goodwill Industries Assoc., 75,048;

Markhaven Incorporated, 31,854; Maxville Manor, 35,543; Municipality of Metro Toronto, 6,178,779; Middlesex County, 90,000;

Regional Municipality of Niagara, 3,636,728; Nipissing District East, 34,484; Brant County & City of Brantford, 2,525,879; County of Northumberland, 1,183,726;

Ongwanada Hospital, 404,000; Ontario March of Dimes, 501,596; Town of Orangeville, 100,000; Regional Municipality of Ottawa-Carleton, 2,471,509;

District of Parry Sound (East), 1,608,462; Patricia Gardens Minimal Care Home, 32,331; Peel Career Assessment Services, 36,880; City of Peterborough, 78,131;

Canadian Red Cross Society, 96,222; County of Renfrew, 56,272; Rotary Laughlen Centre, 137,264;

St. Andrew's Residence, 201,596; St. John's Retirement Home Inc., 200,000; St. Joseph's Parish, 70,000; Salvation Army, Canada E Dufferin Res., 82,426; Senior Care, 30,600; Shepherds of Good Hope, 80,000; County of Simcoe, 3,005,612; Sisters of Charity at Ottawa, 36,244; Sisters of St. Joseph of Peterborough, 113,292; Sisters of Providence of St. Vincent de Paul, 3,258,956; Sisters of St. Joseph the Diocese of Hamilton, 32,338; Sisters of St. Joseph of the Diocese of London in Ont., 90,000; Regional Municipality of Sudbury, 806,483;

City of Thunder Bay, 220,897; City of Timmins, 1,450,000;

The Union Mission for Men, 190,000;

Victoria County, 4,009,690; Victorian Order of Nurses, 32,445; Villa Colombo Homes for the Aged

Inc., 226,269;

Ward Nine Senior Link, 31,761; Regional Municipality of Waterloo, 802,282; County of Wellington, 35,684; Women's Christian Association of London, 120,000; Women's Community Hse, Semja Inc., 180,000;

Accounts under \$30,000 - 1,721,683.

Senior Citizens — Operating (\$347,810,530):

- Acton Social Services and Information Centre, 30,759; Albright Gardens Homes Inc., 1,567,971; District of Algoma, 5,778,279; Alzheimer Association of Ontario, 1,001,859; Anglican Houses Cana Place St. Paul's L'Amoreaux Centre, 169,426; Anson House, 49,118;
- City of Barrie, 44,347; Baycrest Centre Jewish Home for the Aged, 9,190,651; Baycrest Centre Geriatric Care, 41,836; Baycrest Day Care Centre, 741,326; Baycrest Terrace Charitable Home Jewish Home for the Aged, 1,208,801; Community Care Belleville Inc., 88,447; Belvedere Heights Home for Aged Home Support Program, 60,645; Benevolent Society Heidehof for the Care of the Aged, 693,756; The Bernard Betel Centre for Creative Living, 101,146; Bethany Lodge, 820,447; Blue Water Rest Home, 491,389; Branch 133 Legion Village Inc., 92,566; Brant County and City of Brantford, 5,456,055; Joseph Brant Memorial Hospital, 48,220; Broadview Foundation Chester Village, 477,143; Bronson Home, 170,631; County of Bruce, 2,482,003;
- Call A Service Inc., 74,027; City of Cambridge, 53,799; Campbellford Community Care, 56,835;
 Canadian Hearing Society, 259,692; Catholic Family Services of Hamilton-Wentworth, 39,229;
 Cedar Grove Lodge, 301,792; Central Neighbourhood House, 110,968; Central and Northern Etobicoke Home Support Services, 226,449; Centre D'Accueil Roger Seguin, 915,000; Centre de Jour Polyvalent des Aimes Francophone, 85,190; Les Centres D'Accueil Heritage Centre des Pionniers, 148,154; City of Chatham, 1,119,096; Chatham-Kent Community and Family Services, 133,141; Classis Hamilton Homes for the Aged Inc., 310,800; Canadian National Institute for the Blind, 2,108,695; The Town of Cobalt, 42,309; Cobourg & District Senior Service, 88,176; Cochrane District, 2,582,328; Community Care East York, 295,458; Community Information Centre of Metropolitan Toronto, 127,524; Constance Lake Band No. 92, 38,912; Copernicus Lodge Inc., 806,091; Cumberland Township Home Support Program, 47,420;
- True Davidson Meals on Wheels (East York) Inc., 40,703; Peel Non-Profit Corporation Vera M. Davis Community Care Centre, 117,995; Dixon Hall, 95,976; Don Mills Foundation for Senior Citizens (Inc.), 1,451,108; Downsview Services to Seniors, 258,528; County of Dufferin, 1,576,118; Regional Municipality of Durham, 10,137,592; Durham Regional Community Care, 422,768;
- East Toronto Seniors' Centre, 41,250; East Wellington Advisory Group for Family Services, 38,007; East York Meals on Wheels, 70,334; County of Elgin, 1,886,855; Elliott Home Board the Elliott Home, 530,103; Emmanuel United Church, Emmanuel Village, 80,247; County of Essex, 3,491,102; Etobicoke Meals on Wheels Council, 72,018;
- Family Service Association of Metropolitan Toronto, 121,732; Fanshawe College, 33,062; First Place Hamilton Inc., 31,517; Friuli Benevolent Society, 98,700; County of Frontenac, 1,692,273; Fulford Home, 59,932;
- The Glebe Centre Incorporated, 532,885; Good Companions Corp., 165,265; Good Neighbour's Club, 106,475; Ina Grafton Gage Home Toronto, 798,607; Greater Windsor Senior Citizen Centres Association, 76,111; Grey Owen Sound Joint Homes, 1,447,728; Grey Sisters of the Immaculate Conception, 2,760,164; Grove Park Home for Senior Citizens, 750,680;
- Regional Municipality of Haldimand Norfolk, 4,584,861; Haliburton County Home Support Services, 112,513; County of Haliburton, 906,335; Halton Helping Hands, 295,228; Regional Municipality of Halton, 4,172,846; Hamilton East Kiwanis Boys' & Girls' Club, 44,353; Hamilton East Community Services Corporation, 44,042; Regional Municipality Hamilton-Wentworth, 7,090,887; County of Hastings, 3,475,632; Helping Hands, 108,166; Hildegard Day Centre, 66,452; Holland Christian Homes Inc., 32,537; Home Assistance for Seniors, 37,878; Home Support Program of Cambridge, 35,784; Home Support Service for York Region, 280,849; Hospital Special Needs Inc., 37,554; Humbervale Day Centre for Seniors and Disabled, 150,502; Huntsville District Nursing Home, 33,198; County of Huron, 2,907,901;
- Idlewyld Manor, 109,269; Intergenerational Project in East Toronto, 32,448; I.O.O.F. Senior Citizen Homes Incorporated, 1,012,493;

Jewish Social Service Agency, 79,702; Matthew Jocelyn The Isaac Project, 50,000;

- Kemptville and District Home Support Program, 40,901; Kenora District, 2,611,793; County of Kent, 1,817,364; Kingston & Area Senior Citizens Council Inc., 45,576; City of Kingston, 3,879,788; Town of Kirkland Lake, 971,776; City of Kitchener, 100,634; Knollcrest Lodge Ltd., 792,734; Kristus Darzs Foundation, 395,892; K-W Kiwanis Meals on Wheels, 37,200;
- Lac Seul Band, 31,106; County of Lambton, 3,047,363; Lambton Elderly Outreach, Inc., 286,800; County of Lanark, 2,841,769; Land O'Lakes Community Services Corporation, 69,034; La Salle

Manor, 91,561; Leamington United Mennonite Church, 649,995; Leeds & Grenville Counties, 409,443; Lennox and Addington Seniors Outreach Services Inc., 38,493; County of Lennox & Addington, 982,939; City of London, 4,494,541;

- Manitoulin Centennial Manor, 1,253,381; Maple City Senior Centre, 33,600; Markhaven Incorporated, 477,482; Maxville Manor, 1,418,000; Meals Here and There, 61,820; Meals on Wheels, 32,155; Meals on Wheels, London, 73,635; Memorial Boys & Girls Club, 46,240; The Mennonite Conference of Ontario, 717,456; Mennonite Home Assoc. of York County, 852,836; Ontario Conference of Mennonite Brethren Churches, 544,815; United Mennonite Home for the Aged, 507,732; Mennonite Mission Board of Ontario, 171,471; Municipality of Metro Toronto, 65,651,077; Metro Toronto Legion Village, 148,200; Middlesex County, 2,605,482; City of Mississauga, 56,577; Momiji Health Care Society Inc., 41,783; Mon Sheong Foundation, 563,284; District Municipality of Muskoka, 1,292,006;
- Regional Municipality of Niagara, 14,346,814; Nipissing (East), 3,490,563; Nipissing (West), 1,575,583; The Nipponia Home Board Nipponia Home, 34,654; Nisbet Lodge, 271,011; Northdale Manor, 83,033; North Frontenac Community Services, 41,048; County of Northumberland, 1,784,327; North York Senior Citizens Centre, 187,096; Oakville Kiwanis Meals on Wheels, 30,591;
- Oakville Senior Citizens Residence, 95,008; The Olde Forge Community Resource Centre, 30,733; Ontario Association of Visiting Homemakers Services, 50,000; Ontario Assoc. of Non-Profit Homes and Services for Seniors, 126,365; Ontario Assoc. of Volunteer Bureaux and Centres, 250,000; Regional Municipality of Ottawa-Carleton, 11,440,192; Ottawa City Union of the King's Daughters Dinner Wagon, 83,710; Ottawa Jewish Home for the Aged, 671,927; Oxford County, 1,636,183;
- Parkdale Golden Age Foundation, 95,676; Parkwood Manor, 323,219; District of Parry Sound (West), 1,230,330; District of Parry Sound (East), 1,167,266; Patricia Gardens, 315,392; Regional Municipality of Peel, 6,984,129; The Pentecostal Benevolent Assoc. of Ontario, 915,451; City of Peterborough, 2,177,617; Peterborough Information Centre, 75,000; Peterborough Meals on Wheels, 37,129; Pleasant Manor, 35,000; Port Hope and Hope Township Community Care, 44,152; United Counties of Prescott-Russell, 1,203,000; Prince Edward County, 802,204; Project R.A.I.S.E., 54,845;

Queensway Social Action Group, 121,561;

- Rainy River District, 2,708,129; Canadian Red Cross Society, 642,265; The Religious Hospitallers of St. Joseph, 2,369,467; County of Renfrew, 7,913,887; Rideau Township Home Support, 38,492; Ritz Lutheran Villa, 367,381; Rotary Laughlen Centre, 408,416; Rotary Regional Adult Services, 34,306; The Bob Rumball Centre for the Deaf, 403,876;
- St. Christopher House, 614,855; St. Clair West Meals-on-Wheels, 128,831; St. Elizabeth Visiting Nurses Association, 38,308; St. Hilda's Towers Inc., 48,464; St. John's Retirement Homes Inc., 80,000; St. Joseph's Heritage, 125,840; St. Joseph's Villa, 188,052; St. Lukes United Church Community Services Inc., 416,363; St. Lukes Place, 784,520; Town of St. Mary's, 30,915; City of St. Thomas, 1,907,790; Governing Council of the Salvation Army, Canada East, Eventide Home, Niagara Falls, 121,228; Salvation Army, Canada East S.A. Eventide Home, Cambridge, 604,540; Governing Council of the Salvation Army, Canada East, A.R. Goudie, Eventide Home, 112,693; Governing Council of the Salvation Army, Canada East, Isabel and Arthur Meighen Lodge, 286,053; The Governing Council Salvation Army, Canada East, Sunset Lodge, 168,444; The Salvation Army Family Service, 75,613; City of Sarnia, 1,743,844; City of Sault Ste. Marie, 46,300; Scarborough Support Services for the Elderly Inc., 212,509; The Second Mile Club of Toronto (A), 37,500; Second Mile Club of Toronto Rotary-Laughlen Branch, 108,826; Senior Adult Services, 33,993; Senior Adult Community Dev., 50,000; Senior Care Independence for the Elderly, 696,927; Senior Citizen Council of Ottawa-Carleton, 60,336; Senior People's Resources in North Toronto, 344,250; Seniors Activation Maintenance Program, 73,749; Seniors' Volunteer Program, 187,804; Senior Talent Bank, 77,541; Senior VIP Service the Volunteer Centre of Metropolitan Toronto, 101,006; Senior VIP Service, 36,197; Service D'Entraide Communataire, 81,588; Shalom Village Home Support, 91,542; County of Simcoe, 3,408,862; Town of Sioux Lookout, 42,052; Sisters of Charity at Ottawa St. Louis Residence, 1,564,000; Sisters of St. Joseph of Peterborough — Marycrest, 1,366,765; Sisters of Providence of St. Vincent de Paul, 2,658,205; The Sisters of St. Joseph of the Diocese of Hamilton, 4,914,871; The Order of the Sisters of St. Joseph, Diocese of Toronto, 6,220,682; Sisters of St. Joseph of The Diocese of London in Ontario, 2,146,952; Six Nations of the Grand River Indian Reserve, 57,917; The Social Planning Council of Ottawa-Carleton, 82,411; Society of the Sacred Heart of Jesus, 425,794; South Essex Community Council, 79,080; Storefront/Humber Inc., 175,481; United Counties of Stormont, Dundas & Glengarry, 2,041,001; St Paul's L'Amoreaux Centre, 333,578; City of Stratford, 1,377,947; St. Stephen's Community House, 96,639; St. Thomas' Centenary House, 195,418;

Sudbury Meals on West, 31,190; Regional Municipality of Sudbury, 2,641,395; George Syme Seniors Centre of York, 30,000;

- Tele-Touch Seniors, 32,472; City of Thunder Bay, 10,032,838; District of Thunder Bay, 1,449,158; Tillsonburg & District Multiservice Centre, 42,442; City of Timmins, 2,346,976; The Toronto Aged Men's & Women's Home Board, 591,824; Toronto Chinese Seniors Home Support Services Association, 81,664; Town & Country Homemakers, 64,917; Tri-County Mennonite Home Association, Nithview Home, 556,994; Trillium House (Loba of Ontario Wests Inc.), 704,218;
- Ukrainian Home for the Aged Ivan Franko Home, 727,104; Unionville Home Society Union Villa, 1,528,671; The United Church of Canada in Ontario, 269,065; United Counties Leeds & Grenville, 2,144,121; University of Toronto, 47,824;
- Victoria County, 1,855,148; Victorian Order of Nurses (Perth-Huron), 85,553; Victorian Order of Nurses, Meals on Wheels, 118,870; Victorian Order of Nurses-Simcoe County Branch, 494,754;
 Villa Colombo Homes for the Aged Inc., 3,531,882; Volunteer Information Group for Community and Social Dev., 34,924; Volunteer Action Centre of Thunder Bay, Inc., 39,867;
- Joseph E & Minnie Wagman Centre, 50,283; Ward Nine Senior Link, 334,877; City of Waterloo, 97,290; Regional Municipality of Waterloo, 4,214,799; County of Wellington, 2,709,799; West Hill Community Services, 100,500; West Nepean Ecumenical Res Project, 49,729; West Toronto Support Services, 178,735; Wesway Incorporated, 39,596; Wexford Brotherhood Foundation the Wexford (Charitable Homes), 74,829; Town of Whitby, 32,930; City of Windsor, 2,702,018; Wingham & Area Day Centre for the Homebound, 55,398; Women's Christian Association of London, 977,847; Woodgreen Towers Service Inc. McLeary Towers, 30,699; Woodgreen Community Centre, 548,333; Woolwich Home Support Serv. Ctr, 31,270;
- York Manor Meals on Wheels, 59,559; Yorkminster Park Meals on Wheels, 37,088; Regional Municipality of York, 2,708,954; York West Meals on Wheels Inc., 183,723; York West Senior Citizens Centre Inc., 38,415;

Accounts under \$30,000 - 3,817,979

Residential Counselling & Suportive Services (\$127,228,143):

- Adult Cerebral Palsy Institute Metropolitan Toronto, 1,231,312; Agape Group Homes Inc., Cara House, 82,112; Agence des Services Communautaires de Prescott et Russell, 58,569; Algoma District Social and Family Services Board, 43,889; Algoma District Mental Retardation Service, 104,306; Alliston & District A.M.R., 228,540; Almaguin Highlands A.M.R., 60,529; A.L.P.H.A., 360,117; Alpha House Inc., 168,698; Alternatives for Family Abuse, 51,357; Anduhyaun, Inc., 140,314; Anglican Houses Ingles House, Toronto, 621,815; Anselma House, 134,190; A.R.C. Industries, 108,982; Arts with the Handicapped Foundation of Canada, 116,400; Ashby House Group Inc., 241,084; Atikokan Crisis Centre, 171,152; Atikokan Native Friendship Centre, 68,760; Attawapiskat Band, 41,647; Avenue II Community Program Services (Thunder Bay) Inc., 157,620; Avoca Foundation, 245,662;
 - Baldwin House, 137,579; Baptist Convention of Ontario and Quebec Canada, 54,500; City of Barrie, 77,566; Barrie & District Assoc. for the Physically Disabled, 454,038; Bearskin Lake Indian Band, 46,327; Beausoleil Band Council, 182,054; Beendigen, Inc., (Native Women's Crisis House), 78,136; Bethesda Home, 127,902; Big Brothers and Sisters Pembroke, 33,141; Big Brothers Association of Porcupine, 44,261; Big Sister Association, 301,704; Black Creek Venture Group, 31,517; Township of Black River-Matheson Family Resource Centre, 138,109; B'Nai Shalom North Congregation Inc., 45,424; Boys' & Girls' Club of Brantford, 35,155; Braeburn Neighbourhood Place Braeburn Woods Daycare, 39,822; Brant County, 103,160; Brant Youth Services, 162,941; Breaking Down Barriers, 47,998; Bridge House Incorporated, 34,795; The Brock Cottage, 166,408; County of Bruce, 32,064; Buenavista on the Rideau, 159,500; Burlington Counselling and Human Relations Institute, 41,684; Burlington & D.A.M.R. 33,182; Halton Adolescent Support Services, 155,109;
 - Cambridge & D.A.M.R., 62,122; Campbellford & D.A.M.R., 42,425; Canadian Hearing Society, 909,666; Canadian Mental Health Assoc., 123,709; Canadian Paraplegic Association, 132,458; Can-Am Indian Friendship Centre, Windsor, 39,143; Capital Region Centre for the Hearing Impaired, 30,000; Cardinal & District Resource Centre, 92,787; (Cordi) Carleton-Ottawa Residence for the Disabled, 139,382; Carleton University, 35,937; Carlington Community Resource Centre Corp., 141,855; Township of Carnarvon, 158,658; Le Carrefour-Sen. Rheal Belisle-Cultural Centre, 55,453; C.A.S. of the Regional Munic. of Durham, 89,409; C.A.S. of the County of Essex, 82,988; C.A.S. City of Guelph and The County of Wellington, 32,457; Kapuskasing and District C.A.S., 116,985; Kawartha-Haliburton C.A.S., 115,377; C.A.S. of the City of London, 69,755; C.A.S. of the County of Norfolk, 82,963; C.A.S. of Ottawa-Carleton, 198,185; C.A.S. of the County, 79,000; C.A.S. of the United Counties of Prescott, 113,903; C.A.S. of the County of Simcoe, 191,252; C.A.S. United Counties of Stormont, Dundas and

Glengarry, 48,236; C.A.S. of the District of Sudbury and Manitoulin, 41,736; C.A.S. of Metropolitan Toronto, 56,375; Catholic C.A.S. of Metro Toronto, 171,113; Catholic Family Service, 102,478; Catholic Family Development Centre of Thunder Bay, 45,522; Catholic Family Counselling Centre, 83,859; Catholic Family Services of Hamilton-Wentworth, 91,046; Catulpa-Tamarac (Orillia) Child & Family Services Inc., 119,935; C.C.A.S. of the County of Essex, 54,510; Roman Catholic C.A.S. Hamilton Wentworth, 117,264; Central Neighbourhood House, 34,188; The Centre for Advancement in Work and Living, 159,713; Centre des Services pour Enfant et Fam. de Prescott et Russell, 50,955; Centre Hastings Safe Family Environment Project Inc., 36,400; Centretown Community Health Centre, 55,230; Cerebral Palsy Association of Windsor & Essex County, 373,704; Changing Ways (London) Inc., 57,000; Chapleau Area Bands Admin., 72,684; Charity House (Windsor) Brentwood, 205,920; City of Chatham, 67,297; Chatham-Kent Women's Centre Inc., 185,896; Chatham-Kent Community and Family Services, 143,306; Chatham Kent & District A.M.R., 168,907; Cheshire Homes of London Inc., Outreach London, 946,388; Cheshire Homes (Hastings Prince Edward) Inc., 206,188; Cheshire Homes Foundation Canada Inc. McLeod House, 69,526; Children's Mental Health Serv. of Haldimand-Norfolk, 149,620; Children's Achievement Centre, 75,678; Child and Youth Services Timiskaming, 49,247; Chippewas of Nawash Band (Cape Croker Indian Reserve), 84,169; Chippewas of Kettle & Stoney Point, Reserve No. 44, 276,087; Chippewas of the Rama Indian Band, 141,931; Chippewas of the Sarnia Indian Band, 388,000; Chippewas of the Thames, 187,065; Christian Horizons, 124,500; Citizens Against Sexual Child Abuse, 80,504; Clarendon Foundation (Cheshire Homes) Inc., 1,128,858; Clarissa Manor Recovery Home, 69,325; Jeunesse en Mouvement, 45,435; Canadian National Institute for the Blind, 686,736; Cochrane-Temiskaming Resource Centre, 36,100; Cohr Family Services, 55,025; College Montrose Child. Place, 48,850; Collingwood & District AMR., 142,534; Committee for Equal Access to Apartments, 35,000; Community Occupational Therapy Associates, 126,001; Community Justice Initiatives of the Waterloo Region Inc., 95,882; Community Correctional Alternatives Committee 2, 189,747; Community Information Centre of Metropolitan Toronto, 98,711; Community Living Stormont County, 36,969; Community Living-Central Huron, 109,277; Community Living Mississauga, 79,269; Community Living Owen Sound and District, 68,881; Community Outreach Program Erie, 38,635; Constance Lake Band No. 92, 30,045; Consumer's Debt Counselling Service of London, 85,283; Corbrook Sheltered Workshop, 37,671; City of Cornwall, 57,035; Cornwall Youth Employment Counselling Centre, 30,913; Couchiching Association for Native Social Counselling, 60,128; Council Fire Inc., 45,049; Counselling Service of Belleville and District, 33,981; Covenant House, 98,000; Credit and Debt. Counselling Service of Guelph and District, 41,016; Credit Counselling of Regional Niagara, 83,629; Credit Counselling Service of Peterboro, 31,260; Quinte Region Credit Counselling Services, 51,567; Credit Counselling Service of Metropolitan Toronto, 318,691; The Credit Counselling Service of Metropolitan Windsor, 91,674; Credit Counselling Joint Advisory Board, 158,960; Credit Counselling Service of Kingston, 156,628; Credit Counselling Service of Sault Ste. Marie and District, 52,736; Credit Counselling Service of York Region, 48,218; Credit Counselling Services of Simcoe Georgian Bay Region, 61,892; Crisis Centre North Bay, 397,113; Crisis Home Inc. Faye Peterson Transition House, 167,405; Crossroads Centre Inc., 89,951; Cultural Communications Group, 31,429;

- The Dale Home, 492,434; Dalhousie Health and Community Services, 138,254; Daly Support Services Corp., 215,550; Davenport-Perth Neighbourhood Centre, 75,000; Dawnhouse Women's Shelter (Kingston) Inc., 65,000; Delta Child Care Network of Ontario, 69,001; Destiny Manor Incorporated, 99,844; Assoc. for the Developmentally Handicapped (Oshawa & District), 127,989; Disabled Persons Working Together, 59,488; Disabled Persons' Community Resources, 576,247; Distress Centre Inc. (for the Assaulted Women's Help), 228,796; Dufferin Assoc. for Community Living, 46,068; County of Dufferin, 40,836; Durham House, 45,384; Regional Municipality of Durham, 471,996; Durham Region Cheshire Home Inc., 438,519;
- Earlscourt Child & Family Centre, 64,000; Ecuhome Corporation, 456,619; Education Wife Assault, 57,925; Elliot Lake Women's Group Inc. Women's Crisis Centre, 158,780; Elliot Lake Family Life Centre, 64,658; Emmanuel United Church, 42,682; Empathy House of Recovery, 83,947; Ernestine's Women's Shelter, 136,277; County of Essex, 213,942; Essex County A.M.R., 72,575;
- Faith Place, 45,039; Family & Children's Services of the Niagara Region, 48,675; Family and Children's Services of the County of Dufferin, 45,101; Family & Children's Services of Haldimand, 57,622; Family Counselling Centre of Cornwall and United Counties, 118,548; Family Counselling Services of Peterborough, 144,580; Family Counselling & Support Services for Guelph-Wellington, 97,136; Family Crisis Shelter, 84,832; Family Enrichment Network, 48,780; Family Focus/Leeds & Grenville, 231,363; Family Life Centre, 96,679; Family Resources for Victoria County, 75,656; Family Service Bureau of Brantford and Brant County Inc., 79,319; Family Service Bureau of South Waterloo, 110,451; Family Service Association of Metropolitan

Toronto, 160,123; Family Services of Peel, 182,799; Family Services for Southwest York Region, 57,682; Family Services of Hamilton-Wentworth, 193,880; Family Services Centre of Sault Ste. Marie and District, 146,421; Family Transition Place (Dufferin), 350,102; Fort Erie Native Friendship Centre, 91,428; Fort Frances United Native Friendship Centre, 33,700; Fort Hope Indian Band, 52,654; Foyer Partage Ottawa Inc., 70,816; Fraternity House Maison Fraternite, 143,810; Frederick Street Centre Richmond Resources Centre, 98,116; Friendship Welcome Centre of Cornwall — Centre D'Accueil, 156,514; Friends of Harvest House, 32,014; Friends of the Physically Handicapped Muskoka, 279,001; Frontier College, 308,721; The Elizabeth Fry Society of Ottawa, 72,235;

- Gateway House, 97,987; Georgina Community Resource Centre Inc., 67,352; Town of Geraldton, 194,255; Glengarry Interagency Group Inc., 35,206; Gloucester Centre for Community Resources, 188,431; Goodwill Industries of Windsor Incorporated, 49,234; Goodwill Industries, 66,736; Grace House Inc., 94,786; Grassy Narrows Band, 39,812; Great War Memorial Hospital of Perth District 60,157; Greek Orthodox Diocese of Toronto (Canada), 127,050; Grey-Owen Sound Social and Family Services, 59,130; Phyllis Griffiths Neighbourhood Centre, 43,737; Group Home for Deaf-Blind Persons (Brantford) Inc., 518,807; Guelph Services for the Physically Disabled, 365,840;
- Haldimand A.M.R., 37,000; Haldimand-Norfolk Women's Shelter, 175,835; Regional Municipality of Haldimand-Norfolk, 106,072; Half-Way House, 159,243; Halton Cheshire Homes Inc., Carey House, 178,231; Halton Consumer Credit Counselling Service, 45,528; Regional Municipality of Halton, 350,015; Halton Women's Place, 177,438; Hamilton East Kiwanis Boys' & Girls' Club, 46,336; Hamilton Public Library, 49,374; Hamilton Regional Indian Centre, 39,186; Hamilton-Wentworth Head Injury Association, 127,680; Regional Municipality of Hamilton-Wentworth, 1,781,764; Hamilton-Wentworth Chapter of Native Women Incorporated, 145,361; Handicapped Action Group, Inc., 1,058,278; Hardy Geddes House Inc., 95,860; Harp House, 69,112; County of Hastings, 168,785; Hastings & Prince Edward County House Inc., 162,908; Head Injury Association of Canada (Niagara), 97,592; Ministry of Health, 21,050,159; George Herman Memorial Foundation, 60,217; Hiatus House, 328,429; Hiawatha Indian Reserve, 42,786; Home Again Residential Programs for the Handicapped, 38,710; Homes First Society, 120,000; Hope Haven Homes Inc., 63,803; Hoshizaki House, 152,627; Olivia M. Hotner, Hotner Associates, 30,939; House of Friendship Kitchener, 317,201; Betty and William Howard, 86,090; The John Howard Society of Ontario (Waterloo Branch), 65,259; John Howard Society of Durham Region, 185,525; John Howard Society of Peterborough, 184,863; John Howard Society of Ontario, 37,635; John Howard Society of Sault Ste. Marie, 185,397; Humewood House Association, 31,185; The Huron County Board of Education, 38,571; Huronia A.M.R., 385,221; Huronia Association for the Advancement of the Hearing Impaired Inc., 30,416; Huronia Transition Homes Inc., 207,382;
- The Incorporated Synod of the Diocese of Ottawa, 124,747; Independent Living Resource Ctr., 30,000; Independent Living Centre, 97,858; The Indian Friendship Centre of Sault Ste. Marie, 68,016; Indian Immigrant Aid Services, 52,848; Indian Youth Friendship Society, 284,482; The Inn of Windsor, 65,052; Interim Place, 265,649; Interval House of Ottawa-Carleton, 177,486; Interval House of Hamilton-Wentworth, 153,386; Interval House, 111,792;
- Jamaican-Canadian Association, 42,579; Jane-Finch Concerned Citizens Organization, 58,500; Jane/Woolner Neighborhood Assoc., 53,311; Jessie's Centre for Teenagers, 67,280; Jewish Social Service Agency, 199,884; J & J Women's Counselling Serv., 46,631;
- Kanata Community Resource Centre, 70,073; Town of Kapuskaping Habitat Interlude, 175,211;
 Kapuskasing & District Assoc. for Community Living, 74,363; Kashadaying Residence, 72,339;
 Kashechewan Band, 121,678; Kawartha Participation Projects, 290,552; Kenora Association for
 Community Living, 163,957; Kenora District Del-Art Manor Inc., 149,059; Kenora Family
 Resource Centre Inc., 34,677; Town of Kenora, 210,186; Kent County Task Force on Family
 Violence, 90,000; Kinark Child and Family Service, 229,655; King Cole Homes Incorporated, 40,410; Kingfisher Lake Indian Band, 36,893; City of Kingston, 190,912; Kingston Co-ordinating
 Committee Against Domestic Assault on Women, 39,904; Kingston & District A.M.R., 152,244; Kingston General Hospital, 181,123; Kingston Home Base Non-Profit Housing Inc., 131,000; Kingston Interval House (Community Support Program), 334,249; Kingston Home for
 Handicapped, 144,633; Kirkland Lake & District A.M.R., 77,187; K-W Counselling Services, 153,436; K-W Habilitation Services for The Retarded, 87,418;
- Lac Seul Band, 51,775; Lakehead A.M.R., 53,421; Lakeshore Area Multi-Service Project Inc., 191,699; Lake Superior Northshore Family Resource Centre, 141,709; Lake of the Woods Child Development Centre, 45,300; County of Lambton, 77,669; Lambton Elderly Outreach, Inc., 30,000; Lanark County Interval House, 209,600; Land O'Lakes Community Services 110,434; Law Society of Upper Canada Ontario Legal Aid Plan, 247,811; Leeds/Grenville Interval House,

198,686; L'Equipe D'Hygiene Mentale Pour Francophones, Stormont, Dundas et Glengarry, 49,308; Le Service Familial de la Region de Sudbury Inc., 196,364; The Lions Club of Kenora, 36,205; Living Without Violence Inc., Men's Project, 31,224; London Battered Women's Advocacy Clinic Inc., 205,477; City of London, 315,775; London & District A.M.R., 38,245; London Goodwill Industries Assoc., 35,032; Low Income People Involvement of Nipissing Inc., 48,100; Lutheran Community Care Centre, 91,249; Lutherwood, 89,412;

- MacKay Manor Inc., 127,716; Maggie's Resource Centre for Women, 90,959; Maison D'Amitie, 163,795; Maison Interlude House, 227,928; Malton Social Planning Centre Malton Community Council, 58,440; Malvern Family Resource Centre Child Care Registry, 49,349; Markham Neighbourhood Support Centre, 63,428; Marten Falls Indian Band, 37,709; Maryvale Adolescent and Family Services, 263,728; Matilda Resource Centre, 31,201; Town of Mattawa, 129,518; May Court Club of Ottawa Convelescent Home for Women, 205,190; Bernadette McCann House for Women, 165,156; Meaford & District A.M.R., 75,301; Memorial Boys & Girls Club, 50,432; Mennonite Central Committee; 364,275; Men's Support Services of York Region, 101,480; Mercury Residences, 331,667; Metropolitan Toronto Housing Authority, 46,798; Metro Toronto Women's Purchase of Counselling Social Services Div., 286,601; Municipality of Metropolitan Toronto, 5,805,132; Metropolitan Toronto Association for Community Living, 323,880; Township of Michipicoten Chadwick House, 151,002; Mission Services of Hamilton, 120,314; Mission Services of London Quintin Warner House, 125,529; Mississaugas of the Curve Lake Indian Reserve, 40,084; Mohawks of the Bay of Quinte Indian Band, 44,428; Moose Band, 67,186; Moose Deer Point Indian Band, 37,710; Moosonee Development Area Board, 241,875; Moosonee Native Friendship Centre, 30,680; Moravians of the Thames Indian Reserve, 113,495; Morrison Residence, 373,394; Multiple Sclerosis Society of Canada, 119,403; Muncey of the Thames, 101,704; Muscular Dystrophy Association, The Barrier Free Design Centre, 39,947; District Municipality of Muskoka, 109,423; Muskoka-Parry Sound Health Unit, 37,856; My Brothers' Place, 180,715;
- Naicatchewenin Band, 32,813; N'Amerind (London) Friendship Centre Inc., 38,748; National Council of Jewish Women of Canada, 333,749; Native Canadian Centre of Toronto, 84,126; Native Men's Residence, 72,707; Ne-Chee Friendship Centre, 145,263; Neighbour to Neighbour Mountain Drop-In & Food Centre, 33,104; Newmarket & District Assoc. for Community Living, 146,003; New Starts for Women, Inc., 34,500; New Visions Homes for Children and Adolescents (Toronto) Inc., 79,596; Nexus Youth Services, 129,250; Niagara Child Development Centre, 76,799; Niagara District Homes Committee for the Physically Disabled Inc., 565,519; Regional Municipality of Niagara, 327,700; Niagara Regional Youth Home, 137,706; Niagara South Board of Education, 50,602; Niagara Women in Crisis, 122,025; Nipissing Transition House, North Bay, 122,937; District of Nipissing Social Service Board, 59,135; Nishnawbe-Gamik Friendship Centre, Inc., 55,651; Norfolk A.M.R., 101,641; North Bay Indian Friendship Centre, 61,374; City of North Bay, 150,844; North Bay & District A.M.R., 64,853; North Caribou Lake Band, 121,445; Northern College of Applied Arts & Technology, 203,161; North Frontenac Community Services, 138,269; North Frontenac A.M.R., 39,117; North Kingston Community Development Project, 170,935; Northwest Angle Band #33, 45,139; North Yorkers for Disabled Persons Inc., 296,330; North York Women's Shelter, 187,341; Nova Vita Women's Shelter Inc., 148,955; N'Swakamok Native Friendship Centre, 113,725; Nucleus Housing Inc., 360,214;
- Oaklands Regional Centre, 35,014; Oakville A.M.R., 33,104; Odawa Native Friendship Centre, 107,237; Ojibways of the Whitefish River Indian Band, 40,630; Ojibways of the Garden River, Indian Band, 49,619; Ojibways of the Mississauga Indian Band #8, 146,012; Ojibways of the Nipissing Indian Band, 166,328; Ojibways of the Parry Island Indian Reserve, 31,243; Ojibways of the West Bay Indian Band, 42,296; Oneida of the Thames Indian Band, 131,453; Ongwanada Hospital, 40,087; The Ontario Federation of Indian Friendship Centres, 54,660; Ontario Legal Aid Plan, 62,470; Ontario March of Dimes Rehabilitation Foundation for the Disabled, 2,963,931; Ontario Native Affairs, 37,878; Oolagen Community Services, 123,708; Operation Springboard Youth and Community Employment, 269,483; Opportunity for Advancement Inc., 147,633; Orillia & District Association for the Handicapped, 51,242; Orleans Pre-School Resource Centre, 39,312; The Oshawa and District Credit Counselling Service, 41,826; Ottawa-Carleton Citizens Advocacy, 48,998; Ottawa-Carleton Life Skills Inc., 128,174; Regional Municipality of Ottawa-Carleton, 2,327,936; Credit Counselling Service of Ottawa, 82,093; Ottawa & District A.M.R., 50,085; The Ottawa Federation of Parents, Day Care Centres, 39,933; Our House Hawkesbury Inc., 66,160; Our House — Ottawa, 39,600; Our Place (Peel), 92,694; Our Special Children, Inc., Extend-A-Family, 51,436; Oxford Youth Action Inc., 43,595;
- Parry Sound Indian Friendship Centre, 48,483; Parry Sound Friends of the Physically Handicapped, 237,610; District Parry Sound Welfare Administration Board, 200,563; Participation Lodge, 363,175; Participation House, 2,020,329; Pavilion Family Resource Centre, 194,308; Pedahbun

Lodge, 139,852; Peel Cheshire Homes Inc. Cheshire House, 177,050; Peel Cheshire Homes (Brampton) Inc., 213,476; Peel Dufferin Catholic Services, 71,537; Peel Multicultural Council, 108,661; Regional Munic. of Peel, 1,216,799; People in Transition (Alliston) Inc., 211,420; Perth County Transition Home for Women Inc., 215,277; City of Peterborough, 54,369; Peterborough & District A.M.R., 154,052; Peterborough Hearing Handicapped Group Home Society, 32,496; The Physically Handicapped Adults Residence Association, 386,714; Pic Mobert Indian Band, 74,229; The Pinecrest Queensway Community Services Centre, 171,340; Pine Tree Native Centre of Brant, 57,607; Port Colborne Community Assoc. for Resource Extension, 57,041; United Counties of Prescott and Russell, 151,584; Prince Edward A.M.R., 33,957; Project Hostel Inc., Yellow Brick House, 184,396; Provisors of Comprehensive Services to Victims of Circumstance in Peel, 138,135;

- Rainy River Valley Health Care Facilities Inc., 51,222; Canadian Red Cross Society, 1,154,688; Red Lake Indian Friendship Centre, 42,200; Regent Park Residents' Assoc., 48,639; Regional Children's Centre of Thunder Bay, 65,297; Renfrew County Youth Services, 37,131; Rockhaven, Rockhaven Halfway House, 142,178; Rocky Bay Band, 31,620; Rosalie Hall (Misericordia Sisters), 62,029; Ross Memorial Hospital, 36,626; Royal Victoria Hospital of Barrie, 195,362; The Bob Rumball Centre for the Deaf, 209,236;
- Alice Saddy Association, 222,309; St. Christopher House, 116,628; St. John's School, 34,876; St. John's Anglican Church, 129,324; St. Lawrence Youth Association, 35,961; St. Leonard's House (Toronto), 38,953; St. Leonard's House Windsor, 83,506; St. Matthew's House, 66,386; St. Michael's #2, 41,985; St. Michael's House, 174,308; St. Monica House, 30,035; St. Stephen's Community House, 57,434; The Governing Council of The Salvation Army, Canada East, Harbour Lights, 525,051; The Governing Council of the Salvation Army, Canada East, Queens West Harbour Lights, 139,877; Salvation Army - Canada East The Homestead, 105,781; Hope Acres, 139,875; Salvation Army, 255,128; Salvation Army, Canada E, Dufferin Res., 341,498; Shirley Samaroo House of the City of York, 162,901; City of Sarnia, 82,725; Sarnia & District A.M.R., 49,714; Sarnia Lambton Centre for Children & Youths, 37,474; Sault Ste. Marie Alcohol Recovery Home Inc., 131,468; City of Sault Ste. Marie, 54,200; Sault Ste. Marie & District A.M.R., 40,276; Jeanne Sauve Centre, 37,154; Scarborough Support Services for the Elderly Inc., 57,381; Barbara Schlifer Commemorative Clinic, 102,497; Second Chance Employment Counselling (Wellington Inc.), 30,357; Sedna Women's Shelter & Support Services Inc., 192,394; Serenity House, 201,896; Silayan Filipino Community Ctr. 48,156; County of Simcoe, 47,545; Simcoe County, Muskoka-Parry Sound Halfway House, 134,485; Town of Sioux Lookout, 196,920; Sisters of Providence of St. Vincent de Paul, 122,500; Sisters of St. Joseph for the Diocese of Toronto in Upper Canada, 86,644; Six Nations Council, 78,991; Sobriety House, 36,445; The Social Planning Council of Ottawa-Carleton, 94,517; The Social Service Bureau of Sarnia-Lambton Incorporated, 89,639; Society of St. Vincent de Paul Toronto Central Council, 99,473; Soldiers' Aid Commission of Ontario, 50,000; South Muskoka & District A.M.R., 59,463; Spanish River Indian Band, 81,821; Naomi's Family Resource Centre, 119,829; Stevenson Memorial Hospital Community Mental Health Centre, 49,196; St. Lawrence College of Applied Arts & Technology, 30,763; Emily Stowe Shelter for Women, 157,027; City of Stratford, 54,034; Stratford & District A.M.R., 31,985; Stratford Family Counselling Service, 110,549; The Street Haven at the Crossroads, 146,934; St. Thomas Elgin A.M.R., 96,541; Town of Sturgeon Falls, 107,020; Sudbury Algoma Hospital, 81,449; Sudbury Community Service Centre, 66,816; District of Sudbury, 356,307; Summer Rendezvous for Seniors at Harbourfront Incorporated, 53,708; Survival Through Friendship House of Huron County Inc., 224,608; Sutton and District A.M.R., 115,623; Syme Family Center of the City of York, 48,641;
- Tercentennial Lodge, 112,026; Therapeutic & Education Living Centre Inc., 227,564; Three C's Reintroduction Centre, 125,032; Three Oaks Foundation, 222,957; Three Trilliums Community Place Inc., 569,289; City of Thunder Bay, 292,654; Thunder Bay Physical & Sexual Assault Crisis Centre, 151,895; Thunder Bay Family and Credit Counselling Agency, 141,537; Thunderbird Friendship Centre of Geraldton, 31,313; Tillsonburg & District Multiservice Centre, 53,902; Timmins A.M.R., 31,689; Timmins Handicapped Residents Action Group, 284,389; Timmins Native Friendship Center, 87,226; Toronto Boys Home, 156,000; Toronto Christian Resource Center, 127,234; Toronto Citizen Advocacy, 30,000; Town & Country Homemakers, 80,200; Transition House, 242,714; Turning Point Incorp., 85,792;
- Umfreville District School Area Board, 45,013; United Church of Canada Victor House, 112,696; United Way of Peel, 5,671;
- Valley East Youth Centre, 79,417; Vanier Community Service Centre, 56,896; Madame Vanier Children's Servs., 49,088; Victorian Order of Nurses, 57,713; Visiting Homemakers Association Inc., Hamilton-Wentworth, 217,766; Vista Centre, 247,517; Vita Way Farm Inc., 209,545;
- Walden Public Library Board, 53,344; Town of Walden, 33,900; Walpole Island Indian Band, 50,185;

Wanepuhnud Corporation, 95,635; Warden Woods Church and Community Centre, 35,862; Regional Municipality of Waterloo, 499,477; The Wayside House of Hamilton, 145,658; Wayside House of St. Catharines, 182,837; Welcome Inn Community Centre, 40,306; County of Wellington, 301,709; Wesley Urban Ministries, 45,000; The West Parry Sound Assoc. for Community Living, 31,650; Wesway Incorporated, 44,837; White Owl Metis & Non-Status Indian Association, 30,420; Willowridge Information and Recreation Centre, 44,474; Windsor A.M.R., 105,134; City of Windsor, 458,467; Metro Windsor-Essex County Health Unit, 49,583; Women in Crisis (Algoma) Inc., 118,900; Women in Crisis, 325,572; Women's Centre (Grey-Bruce) Inc., 223,825; Women's & Children's Crisis Centre, 226,384; Women's Community House, Semja Inc., 261,508; Women's Emergency Centre (Woodstock) Inc., 237,443; Women's Habitat, 186,007; Women's Hostels Inc. (Nellies), 203,425; Women's House of Bruce County, 128,222; Women's Interval Home of Sarnia Lambton Incorporated, 248,822; Women's Place (Welland and District) Inc., 289,212; Women Today in Huron, 33,007; Women in Transition, 100,999; Woodgreen Community Centre, 249,241; Woodgreen Red Door Family Shelter Inc., 166,901; Woodstock & District A.M.R., 70,342; Wunnumin Lake Band, 78,194;

YMCA, 218,789; YMCA-YWCA, 103,461; York Behaviour Management Services, 64,077; York Community Services, 273,953; York Region Rose of Sharon Services for Young Mothers, 65,923; Regional Municipality of York, 310,720; Yor-Sup-Net, Support Services Network, 54,750; Youthdale Treatment Centres, 120,188; Youth Employment Service Parry Sound, 57,052; Youth Employment Counselling Centre, 58,777; Youth Employment Services Nepean, 137,024; Youth Habilitation (Quinte) Inc., 91,936; Youth Services Bureau of Ottawa Carleton, 364,204; Young Women's Christian Assoc., 1,338,773;

Zonta Centre for Young Single Parents, 58,535; Accounts under \$30,000 - 7,525,539.

Workshops, Training Expenses and Rehabilitative Services for the Disabled (\$33,111,855):

- A C T, 147,036; Algonquin College of Applied Arts and Technology, 49,949; Amity Association of Hamilton, 580,824; A.R.C. Industries, 56,924;
- Bahn Mobility Corp., 147,518; B.A.L.A.N.C.E., 277,994; Bejac Construction Ltd., 34,484; George Brown College of Applied Arts and Technology, 184,853;
- Cambrian College, 57,785; Canadian Foundation on Compulsive Gambling (Ontario), 46,800;
 Canadian Hearing Society, 1,707,942; Canadian Mental Health Assoc., 176,498; Canadian Paraplegic Association, 262,002; Carleton University, 39,936; Central Marketing Services, 153,500; The Centre for Advancement in Work and Living, 49,225; Cerebral Palsy Association of Windsor & Essex County, 285,395; Chedoke McMaster Hospital, 106,446; Chisholm Educational Centre Inc., 89,741; Canadian National Institute for the Blind, 3,608,846; Community Assoc. for Riding for the Disabled, 33,421; Community Sheltered Workshops, 227,330; Computerland, 64,886; Confederation College of Applied Arts and Technology, 145,205; Corbrook Sheltered Workshop, 787,247; Costi- Iias Immigrant Services, 208,060; Cowell Home Health Care, 31,892; Craig Reading & Educational Services Inc., 393,449; Crecco's Freedom Mobility Systems, 57,634;

Diamond Contracting, 130,665; Doncaster Home Health Care, 202,235; Dr. Darla Drader, 37,814;

Easter Seal Society, 57,850; Eda Instruments Inc., 42,169; English as a Living Language, 45,840;

- Fanshawe College of Applied Arts and Technology, 88,620; Freedom Machine Transportation for Special Considerations, 56,515; Frontier Computing, 97,528;
- Sharon Gagliardi, 36,918; Gallaudet College, 269,284; Goodwill Industries of Windsor Incorporated, 434,206; Goodwill Industries, 2,336,658;
- Hamilton Jewish Communal Projects Social Services, 47,949; Assoc. for Handicapped Adults (London) Hutton House, 264,525; Harmony Centre Board, 99,850; Heather Hawthorn, 34,538; Dr. Marilyn J. Hayman, 53,493; House of Friendship Kitchener, 66,515; Humber College of Applied Arts and Technology, 107,074;
- Alan Jenkins Associates Limited, 34,497; Jewish Vocational Service of Metropolitan Toronto, 793,538; Jonkers Construction, 54,803; Judd & Munn Contractors Ltd., 31,660; Jure Mobility Systems Inc., 146,498;
- Kingston General Hospital, 170,062;
- Michel Lajoie Products Inc., 60,305; Lakehead University, 38,987; London Goodwill Industries Assoc., 713,207;
- D. MacDuff Contracting Ltd., 65,485; Hugh MacMillan Medical Centre, 39,300; Madonna College, 153,708; Major Medical Supplies Ltd., 150,653; M. McKay, 114,563; Medical Supplies, 76,848; Meta Pre-Vocational Services Incorporated, 66,085; Municipality of Metro Toronto, 31,932; Metropolitan Toronto Association for Community Living, 509,889; Mission Services of Hamilton, 208,417; Mohawk College of Applied Arts and Technology, 30,667; Motion Specialties, 109,269;

Northern Lights, 35,037; O.C. Transpo, 53,210;

- The Ontario Dental Association, 127,492; Ontario March of Dimes, 3,837,625; Ontario Research Foundation, 49,931; Orthopaedic Services, 53,337;
- Para-Med Health Services, 32,968; Peel Career Assessment Services, 218,115; Regional Municipality of Peel, 43,406;
- R.E.A.D. Clinic, 68,115; Robertson Custom Aids, 59,420; Royal Ottawa Hospital, 132,593; The Bob Rumball Centre for the Deaf, 246,309;
- St. Joseph's General Hospital, 102,454; Salvation Army Metro Community Centre, 695,478; Sarnia Goodwill Industries, 265,470; Scanport Inc., 32,991; Dr. Shawn E. Scherer, 83,144; Society of Sharing, 37,850; South Waterloo Vocational Centre, 136,732;
- Telesensory Systems Inc., 60,005; Therapy Supplies and Rental Ltd., 102,310; Torchlight Industries, 149,105; Toronto Rehabilitation Centre, 49,949; The Toronto School of Business, 43,557; Toronto Transit Commission, 203,023; Dr. Keith Travis, 97,394;
- University of Manitoba, 30,531; University of Toronto, 30,002; University of Waterloo, 120,202; University of Western Ontario, 41,001;
- Vision Canada Centres, 50,000; Vtek, 155,516;
- Dr. Alan Worthington, 33,595;
- Accounts under \$30,000 7,510,547.

Named Grants (\$77,500):

Ontario Association of Family Service Agencies, 33,500; Accounts under \$30,000 - 44,000.

Less: Recoveries from other Ministries (\$2,581,087): Skills and Development, 2,581,087.

Children's Services (\$597,155,620)

Capital Grants (\$12,949,068):

Alpha Day Care & Nursery School, 52,760;

- Best Friends Learning Centre of Windsor, 40,440; Black Creek Venture Group, 32,000; The Board of Education for the City of London, 53,009; Brant County, 80,000; Bridlewood Community Church of the Nazarene, 350,000; Bronte Village Child Care Centre, 30,946; George Brown College of Applied Arts and Technology, 32,000;
- Cambrian College, 48,892; C.A.S. of the County of Essex, 35,600; C.A.S. of Hamilton-Wentworth, 99,592; C.A.S. District of Nipissing, 41,982; C.A.S. of the County of Norfolk, 139,444; Northumberland Family and Children's Services, 855,300; C.A.S. District of Parry Sound, 50,000; C.A.S. of Metropolitan Toronto, 132,777; Catholic C.A.S. of Metro Toronto, 122,404; Childhood Community Resource Centre, 47,130; The Child's Place, 114,600; Church of Saint Thomas Children Day Care Centre, 140,623; Clifton House for Boys, 49,144; Town of Cochrane, 38,336; Craigwood Youth Services, 288,100; William W. Creighton Centre Ltd., 594,213;

Division Road Preschool (Kingsville) Inc., 43,597;

Edukids Day Care Centre of Norfolk, 39,518;

Family & Children's Services of Renfrew County, 39,000;

- Garderie Scolaire d'Ottawa-Carlton Day Nursery Inc., 120,027; Garderie Tunney's Day Care, 38,186; Grassy Narrows Band, 60,000;
- Halton Adolescent Support Services, 55,000; C.M. Hincks Treatment Centre, 98,106; Huntley Youth Services, 34,148;
- Kinark Child and Family Service, 49,715;
- Learning Enrichment Foundation, 93,000; Lynwood Hall Children's Centre, Incorporated, 39,019;
- Maryvale Adolescent and Family Services, 32,037; Murray McKinnon Foundation, 535,500; Municipality of Metro Toronto, 100,000; Mouvement d'Implication Francophone d'Orleans, 75,324;
- Regional Municipality of Ottawa-Carleton, 72,537; Oxford Child & Youth Centre (Incorporated), 248,820;
- District Parry Sound, 653,496; Peel Children's Centre, 1,150,000; Regional Municipality of Peel, 80,000;
- Queensboro Children's Centre, 400,000;
- Regional Children's Centre of Thunder Bay, 130,000; Ridge Kids Inc., Daycare Service, 123,575; Rosalie Hall (Misericordia Sisters), 450,000; Royal Ottawa Hospital, 40,000;
- Saint Monica House, 40,000; City of Sault Ste. Marie, 115,000; Sault Ste. Marie Daycare Services Co-Operative Inc., 600,000; Sir Sandford Fleming College, 55,000; Sudbury Algoma Hospital, 38,921;

Tikinagan Child & Family Services, 200,000; The Toronto Group Homes Inc., 36,500; United Church of Canada, 77,063;

Wawa Parent-Child Play Centre Ontario Corporation 620507, 320,000; The Welland District Assoc. for Community Living, 30,000; Woodgreen Community Centre, 30,000; Woodview Children's Centre, 65,828;

Sarnia Family Y.M.C.A., 277,774; York Community Services, 1,200,000; Accounts under \$30,000 — 1,593,085.

Community Support Services (\$10,146,596):

Association of Agencies for Treatment and Development, 36,050; Armstrong Area Employment Group Inc., 49,903;

Blue Hills Academy, 109,927;

Kapuskasing and District C.A.S., 107,561; District of Muskoka C.A.S., 87,283; C.A.S. District of Nipissing, 71,721; C.A.S. of Oxford County, 41,172; C.A.S. District of Parry Sound, 59,358; C.A.S. District of Rainy River, 149,000; C.A.S. of the District of Manitoulin, 135,440; Central Toronto Youth Services, 248,047; Children's Assessment & Treatment Centre Inc., 85,464; Community Services Coordinating & Advisory Group of York Region, 172,543; Council Fire Inc., 33,500;

The Dellcrest Children's Centre, 577,740;

Family & Children's Services of Haldimand, 63,787; Family Counselling Centre, 95,666; Family Life Centre, 78,200; Family Services Bureau of Windsor and Essex County, 100,000; Family Services Centre of Sault Ste. Marie and District, 66,085; Fort Frances United Native Friendship Centre, 35,315; Frederick Street Centre, 97,073;

Geneva Centre for Autism Communication & Language Disorders, 119,934;

Regional Municipality of Halton, 105,967; Harbour Boy's Club Youth Services of Thunder Bay, Inc., 177,248; Head Injury Association of Canada (Niagara), 35,000; C.M. Hincks Treatment Centre, 418,201; John Howard Society of Sudbury, 40,327; George Hull Centre for Children and Familes, 460,450;

The Indian Friendship Centre in Sault Ste. Marie, 35,022; Indian Youth Friendship Society, 33,344; Ininew Friendship Centre, 54,876;

Jamaican-Canadian Association, 101,381; Jessie's Centre for Teenagers, 270,544; Jewish Family & Child Service of Metropolitan Toronto, 64,900;

Kenora-Patricia Child and Family Services, 63,000; City of Kingston, 55,582;

Lakehead University, 61,436; County of Lanark, 35,960; Le Service Familial de la Region de Sudbury Inc., 99,015; London Co-Ordinating Committee for Children & Youth, 136,842; Lutheran Community Care Centre, 99,111; Lutherwood, 132,338;

Moosonee Native Friendship Centre, 57,689; District Municipality of Muskoka, 32,136; Muskoka Youth Counselling Centre, 56,136;

Native Canadian Centre of Toronto, 95,404; Native Child and Family Services of Toronto, 99,400; Ne-Chee Friendship Centre, 34,857; Regional Municipality of Niagara, 193,210; Nishnawbe-Gamik Friendship Centre, Inc., 35,968; North Bay Indian Friendship Centre, 68,747; The North of Superior Community Mental Health Program Corp., 419,028; North York Inter-Agency Council, 134,952; N'Swakamok Native Friendship Centre, 35,693;

Ojibways of Dokis Indian Band, 43,000;

Parry Sound Indian Friendship Centre, 64,568; District Parry Sound Welfare Administration Board, 40,698; Patricia Centre for Children and Youth, 199,640; Peterborough Children's Service Group, 109,764; Peterborough Family Enrichment Centre, 35,529; City of Peterborough, 125,290; United Counties of Prescott and Russell, 62,582;

- Red Lake Indian Friendship Centre, 34,026; Regional Children's Centre of Thunder Bay, 237,480; Residential Placement Advisory Committee, Belleville, 89,085; Residential Placement Advisory Committee for Simcoe & York, 80,549; Residential Placement Advisory Committee, Peterboro, 206,902;
- Saint Monica House, 40,357; Sarnia Lambton Centre for Children & Youths, 62,486; Services a la Jeunesse de Hearst Inc., 57,235; Shingoos Metis and Non-Status Indian Association, 56,308; The Social Planning Council of Ottawa-Carleton, 82,392; Social Service Research and Advisory Group, 120,533; South Cochrane Child and Youth Service, 47,000; Stothers Centre for Children and Families, 31,508; Sudbury Algoma Hospital, 795,496; Regional Municipality of Sudbury, 58,286;

Thunderbird Friendship Centre of Geraldton, 35,903; Tikinagan Child & Family Services, 73,527; Timmins Native Friendship Center, 36,098;

United Church of Canada, 32,344;

Vermilion Bay Area Social Planning Council, 89,297;

Walpole Island Indian Band, 120,844; Regional Municipality of Waterloo, 208,120; City of Windsor, 142,705;

York Centre for Children, Youth and Families, 33,192; Accounts under \$30,000 — 329,319.

Child Welfare Services (\$217,948,949):

Association of Agencies for Treatment and Development, 67,800; Algoma Child & Youth Services, 41,600;

Batchewana Indian Band, 44,000; Belton House, 30,669;

Carleton University, 45,000; C.A.S. of Brant Incorporated, 2,912,641; C.A.S. of the County of Bruce, 1,234,900; C.A.S. County of Dufferin, 579,813; C.A.S. of the Regional Municipality of Durham, 5,542,141; C.A.S. of the County of Elgin & St. Thomas, 838,119; C.A.S. of the County of Essex, 3,769,135; C.A.S. of County of Frontenac, 1,896,105; C.A.S. of the County of Grey, 1,428,749; C.A.S. City of Guelph and The County of Wellington, 2,512,678; C.A.S. of the County of Halton, 3,989,209; C.A.S. of Hamilton-Wentworth, 5,595,151; C.A.S. of the County of Hastings, 2,359,230; C.A.S. of the County of Huron, 931,249; Kapuskasing and District C.A.S. 1,801,916; Kawartha-Haliburton C.A.S., 3,115,695; C.A.S. of the County of Kent, 1,881,971; Family & Children's Services of County of Lanark & The Town of Smith Falls, 829,230; C.A.S. of Leeds and Grenville, 1,639,689; C.A.S. of Lennox and Addington, 665,256; C.A.S. of the City of London, 5,351,646; District of Muskoka C.A.S., 1,173,651; C.A.S. of the Niagara Region, 6,463,746; C.A.S. District of Nipissing, 1,783,494; C.A.S. of the County of Norfolk, 832,396; Northumberland Family and Children's Services, 1,214,095; The Children's Aid Society of Ottawa-Carleton, 18,207,811; C.A.S. of Oxford County, 1,063,893; C.A.S. District of Parry Sound, 974,295; C.A.S. of the Region of Peel, 7,368,500; C.A.S. of the County of Perth, 1,193,563; Porcupine and District C.A.S., 1,689,248; The Children's Aid Society of the United Counties of Prescott and Russell, 1,587,982; C.A.S. of the County of Prince Edward, 379,733; C.A.S. District of Rainy River, 1,186,137; C.A.S. of the County of Renfrew, 1,826,902; C.A.S. the City of Sarnia and the County of Lambton Inc., 2,449,342; C.A.S. of Sault Ste. Marie and District of Algoma, 2,992,755; C.A.S. of the County of Simcoe, 3,527,842; C.A.S. United Counties of Stormont, Dundas and Glengarry, 2,521,924; C.A.S. of the District of Sudbury and Manitoulin, 6,039,544; C.A.S., District of Temiskaming, 1,271,500; C.A.S. District of Thunder Bay, 4,661,393; C.A.S. of Metropolitan Toronto, 40,221,332; C.A.S. Regional Municipality of York, 3,547,886; Catholic C.A.S. of Metro Toronto, 25,889,401; C.C.A.S. of the County of Essex, 3,328,831; Roman Catholic C.A.S. Hamilton-Wentworth, 2,864,546; Chippewas of the Thames, 40,594; Community Services Coordinating & Advisory Group of York Region, 113,035;

Dilico Ojibway Child and Family Services, 1,195,725;

Family & Children's Services of the Niagara Region, 45,119; Family & Children's Services of Haldimand, 534,453; Family & Children's Services of the Waterloo Region, 5,169,361;

Grassy Narrows Band, 60,840;

Hardy Geddes House Inc., 37,541;

Institute for the Prevention of Child Abuse, 1,432,669;

Kenora-Patricia Child and Family Services, 5,927,118;

Metropolitan Toronto Special Committee on Child Abuse, 150,000; Mission Services of London, 58,866; Mississaugas of the New Credit Indian Reserve, 59,457; Mohawk Council of Akwesasne, 211,133; Mohawks of the Bay of Quinte Indian Band, 60,600; Moravians of the Thames Indian Reserve, 33,540;

Nishnawbe Aski Nation, 110,233; North Shore Tribal Council, 54,440;

- Oacas, 41,675; Ojibways of the Garden River Band, 83,016; Ojibways of the Mississaugas Indian Band, 39,740; Ojibways of the Serpent River Indian Band, 36,366; Oneida of the Thames Indian Band, 43,050; The Ontario Federation of Indian Friendship Centres, 114,693; Ontario Metis and Non-Status Indian Association, 94,352; Outreach: (Durham) Incorporated, 57,197;
- Payukotayno: James and Hudson Bay Family Services, 808,612; Lester B. Pearson Centre for Children and Youth, 80,000;

Jeanne Sauve Centre, 40,118; Six Nations Council, 236,872;

The Robert Thompson Youth & Family Centre, 43,756; Tikinagan Child & Family Servs., 3,865,066; United Chiefs and Councils of Manitoulin Island, 34,474;

Weechi-it-te-win Family Services Inc., 1,463,319; Woodview Children's Centre, 82,802; Accounts under \$30,000 - 123,783.

Child and Family Intervention (\$126,338,353):

Adventure Place, 898,466; Association of Agencies for Treatment and Development, 273,883; Algoma Child & Youth Services, 1,517,800; Diocese of Toronto Anglican Houses Assoc., 460,967;

Arrabon Incorporated, 223,950;

- Beechgrove Children's Centre, 4,381,107; Beendigen, Inc., 172,497; Belton House, 267,060; Big Sister Assoc., 517,062; Blue Hills Academy, 1,916,174; Braemar Residences Inc., 58,011; Bruce/Grey Children's Services, 974,017; Brynteg Co. Ltd., 73,573;
- Dr. R. J. Camargo & Associates, 40,072; Canadian Mental Health Assoc., 368,556; Canadian Outward Bound Wilderness School, 60,750; Can-Am Indian Friendship Centre, 37,070; C.A.S. of the County of Essex, 73,655; C.A.S. of the County of Kent, 43,591; The Children's Aid Society of Ottawa-Carleton, 58,120; C.A.S. of Oxford County, 121,024; The Children's Aid Society of the United Counties of Prescott-Russell, 58,957; C.A.S. Dist. of Rainy River, 509,931; C.A.S. of the County of Simcoe, 110,947; C.A.S. United Counties of Stormont, Dundas and Glengarry, 184,930; C.A.S. of Metropolitan Toronto, 263,061; Catholic Family Services of Hamilton-Wentworth, 157,750; Catulpa-Tamarac (Orillia) Child & Family Services Inc., 918,098; C.C.A.S. of the County of Essex, 34,152; Central Toronto Youth Services, 1,097,003; Centre des Services Pour Enfant et Fam. de Prescott et Russell, 676,576; Centre for Educative Growth, 445,624; Centre Psycho-Social Pour Enfant et Familles de Ottawa-Carleton, 399,580; Chedoke Child & Family Centre, 2,822,687; Child and Family Assessment and Treatment Centre of Brant, 40,000; Children's Mental Health Services of Haldimand-Norfolk, 395,153; Children's Achievement Centre, 594,400; Children's Assessment & Treatment Centre Inc., 452,813; Children's & Youth Services Council, 80,000; Child Study Centre, 1,138,942; Child and Youth Services Timiskaming, 568,599; Chimo Youth Services, Inc., 972,397; A Circle of Children Inc., 47,603; Clifton House for Boys, 584,500; Community Girls Home Assoc. of Sarnia & Lambton, 275,726; Community Mental Health Clinic, 175,243; Community Youth Programs Incorporated, 197,510; Cornwall General Hospital, 139,193; Cornwall Youth Residence Inc., 90,084; Counselling Services of Belleville and District, 186,065; Craigwood Youth Services, 1,277,127; Cultural Communications Group, 35,174;
- Delisle House Association, 459,381; The Dellcrest Children's Centre, 3,028,531; Durham House, 483,410;
- Earlscourt Child & Family Centre, 1,446,586; East Metro Children and Youth Services, 2,037,168; East York Children's Residence, 55,045; Etobicoke Centre for Children and Families, 424,230;
- Family Counselling Services of Peterborough, 92,408; Family Focus/Leeds & Grenville, 181,681; Family Services of Hamilton-Wentworth, 471,303; Fort Erie Native Cultural Centre, 35,800; Frederick Street Centre, 50,008; Frontenac Youth Services, 717,933; The Elizabeth Fry Society of Ottawa, 43,400;
- Geneva Centre for Autism Communication & Language Disorders, 581,302; J. D. Griffin Adolescent Centre, 583,442;
- Halton Adolescent Support Services, 563,311; Hamilton Regional Indian Centre, 37,546; Hamilton-Wentworth Regional Health Child and Adolescent Unit, 1,238,896; Hamilton Wesley House, 467,653; Hardy Geddes House Inc., 284,290; Harp House, 310,636; Hastings and Prince Edward Counties Health Unit, 322,363; C.M. Hincks Treatment Centre, 1,364,533; George Hull Centre for Children and Families, 2,010,340; Humewood House Association, 503,055; Huntley Youth Services, 1,186,365; Huron Centre for Children and Youth, 630,570;
- Indian Youth Friendship Society, 53,905; The Inn of Windsor, 306,535; Institute for the Prevention of Child Abuse, 82,842; Integra Foundation, 845,699;
- Jewish Family & Child Service of Metropolitan Toronto, 676,700;
- Kairos Rehabilitation, 42,128; Kawartha Family Court Assessment Service, 96,890; Kennedy House Youth Services Inc., 393,203; Kerry's Place, 550,531; Kinark Child and Family Service, 12,709,349; Kingston Therapeutic Nursery School Incorporated, 302,589;
- Lakehead Family Services Centre, 1,820,000; Lake of the Woods Child Development Centre, 356,181; La Maison Liberte, 93,632; Leeds, Grenville and Lanark District Health Unit, 150,534; Lennox and Addington County General Hospital, 51,862; The Leone Residence for Women, 199,056; L'Equipe d'Hygiene Mentale Pour Francophones, Stormont, Dundas et Glengarry, 290,944; Lutherwood, 1,354,969; Lynwood Hall Children's Centre, Incorporated, 1,128,094;
- Maison Rouyn-Noranda Inc., 312,964; Maryvale Adolescent and Family Services, 2,045,940; McMaster University, 95,435; Meno Bimahdizewin, 1,602,300; Mercury Residences, 550,773; Mission Services of London Teen Girls Home, 238,040; Muskoka Youth Counselling Centre, 335,155;
- N'Amerind (London) Friendship Centre Inc., 34,736; Nelson Youth Centres, 39,830; Newmarket & District Assoc. for Community Living, 58,914; Niagara Centre for Youth Care, 1,555,028; Niagara Child Development Centre, 788,754; Niagara Regional Youth Home, 254,590; Nipissing Children's Mental Health, 667,485; North Kingston Community Development, 69,614; The North of Superior Community Mental Health Program Corp., 292,572; Notre Dame of St. Agatha Inc. Children's Village, 1,626,091;

- Oakdale Children's Home, 123,323; Odawa Native Friendship Centre, 41,157; Oolagen Community Services, 913,694; Operation Our Kids, 40,560; Otherways Incorporated, 160,197; Ottawa-Carleton Reg. Residential Treatment (Roberts/Smart) Centre, 1,662,423; Oxford Child & Youth Centre (Incorporated), 351,682;
- Parent Pre-School Resource Centre, 99,497; Parkhill Girls' Home, 782,374; Parry Sound District Children's Mental Health Service Inc., 444,340; Patricia Centre for Children and Youth, 538,654; Lester B. Pearson Centre for Children and Youth, 517,600; Peel Children's Centre, 3,971,641; The Pentecostal Benevolent Assoc. of Ontario, 711,560; Peterborough Youth Services, 261,485; The Pinecrest Queensway Community Services Centre, 103,420; Pioneer Youth Services Ltd., 215,002; Pre-School Discoveries of Metro Toronto, 567,888; Protestant Orphans' Home Board Merrymount Children's Home, 112,529;
- Regional Children's Centre of Thunder Bay, 1,017,333; Renfrew County, 845,153; Rosalie Hall (Misericordia Sisters), 532,861; The Bob Rumball Centre for the Deaf, 46,207;
- Sacred Heart Child & Family Centre, 2,378,928; Safe Homes for Youth, 50,000; St. Joseph's General Hospital, 159,411; St. Mary's Home, 258,588; Saint Monica House, 385,978; Salvation Army, Canada East Bethany Girls Home (Ottawa), 142,014; Salvation Army Canada East Bethany Home (Toronto), 364,652; Salvation Army, Canada East Lakehead Florence Booth Home, 185,100; The Salvation Army London Bethesda Centre, 179,858; Salvation Army Canada East Grace Haven Maternity Home, 193,806; The Sampson House, 215,896; Sancta Maria House, 220,300; Sarnia Lambton Centre for Children & Youths, 974,196; Jeanne Sauve Centre, 988,190; Social Service Research and Advisory Group, 66,385; South Cochrane Child and Youth Service, 1,321,765; South Essex Community Council, 65,963; Stevenson Memorial Hospital Community Mental Health Centre, 40,870; Stewart Homes Inc., 53,702; Stothers Centre for Children and Families, 418,605; Sudbury Algoma Hospital, 1,966,527; Sunbeam Lodge, 63,113; Sunnyside Children's Centre, 971,129; Susie's Place, 36,044;
- The Robert Thompson Youth & Family Centre, 818,832; Toronto Boys Home, 1,352,000;
- United Church of Canada Victor House, 421,363; Ursuline Religious Order of the Diocese of London, Glengarda, 478,900;
- Vanier Community Service Centre, 123,081; Madame Vanier Children's Services, 2,583,812;
- West End Creche Child & Family Clinic, 1,105,941; Windsor Child's Place, 569,550; Windsor Group Therapy Project, 327,812; Windsor Western Hospital Centre, 3,785,622; Woodview Children's Centre, 1,600,494;
- York Centre for Children, Youth & Families, 796,600; City of York Child Guidance Clinic, 381,850; Youthdale Treatment Centres, 5,106,872; Youth Services of Lambton County Huron House Residence, 441,335; Youth Services Bureau of Ottawa Carleton, 1,112,362; Young Women's Christian Association, 40,800;
- Accounts under \$30,000 377,247.
- Less: Recoveries from other Ministries, (\$67,843): Health, 67,843.

Child Care (\$173,596,079):

- ABC Day Nursery & Kindergarten, 54,999; Adventure Place, 147,241; Air-O-Down Child Care Centre, 34,866; Ajax-Pickering & Whitby A.M.R., 94,895; Algonkian Band Day Care Centre, 88,369; Alliston & District A.M.R., 150,350; Town of Almonte, 67,015; Applegrove Community Complex, 44,720;
- Balmertown Day Care Centre, 114,454; City of Barrie, 476,930; The Barrie & District Assoc. for People with Special Needs, 354,295; Barrie Parents Baby-Sitting Services Inc., 81,715; Batchewana Indian Band, 214,767; Beausoleil Band Council, 88,684; Belleville & District Children's Services Committee, Inc., 214,916; Rosalind Blauer Centre Child Care, 38,060; Bloorview Children's Hospital, 58,456; Brampton-Caledon A.M.R., 163,127; City of Brantford, 870,864; Brantford & District A.M.R., 276,053; City of Brockville, 37,105; Brockville & District Assoc. for Community Involvement, 45,000; Bronte Village Child Care Centre, 72,784; George Brown College of Applied Arts & Technology, 88,787; Bruce County Family Resource Network, 101,735; County of Bruce, 476,941; Bruce/Grey Children's Services, 41,448; Buckhorn Nursery School, 46,760; Burlington Parent Child Centre, 42,268; Burlington & D.A.M.R., 122,969;
- Caledon Information Centre, 73,509; Cambrian College, 545,202; Cambridge & D.A.M.R., 142,293;
 Campus Child Care Co-Operative of Guelph Incorporated, 59,804; Uplands Canadian Forces Base, 65,801; Canadian Mothercraft of Ottawa-Carleton, 93,013; Town of Carleton Place, 130,077; Carlington Community Resource Centre Corp., 42,078; C.A.S. of the County of Halton, 36,418; Kapuskasing and District C.A.S., 105,666; C.A.S. of Lennox and Addington, 97,527; C.A.S. of the City of London, 91,992; C.A.S. of the Niagara Region, 158,343; Northumberland

Family and Children's Services, 92,730; Catulpa-Tamarac (Orillia) Child & Family Services Inc., 251,784; Centennial Infant and Child Centre, 178,429; Central Evangelical Free Church of Thunder Bay, 53,903; Centre Psycho-Social Pour Enfants et Familles de Ottawa-Carleton, 34,804; Centre Wellington Preschool, 32,745; City of Chatham, 328,427; Chatham Kent & District A.M.R., 383,910; Chedoke-McMaster Hospital, 555,057; Cherish Parent/Child Centre, 41,814; Childhood Daycare and Development Centre, 30,687; Childhood Community Resource Centre of Windsor and Essex Inc., 152,563; Childreach, 92,400; Children at Risk Ottawa, 83,012; Children's Hospital of East Ontario, 244,384; Children's Mental Health Services of Haldimand-Norfolk, 134,105; Children's Rehabilitation Centre of Essex County, 207,127; Children's Nursery Centre Inc., 74,781; Children's Village of Ottawa-Carleton, 38,520; Chippewas of Kettle & Stoney Point, 155,020; Chippewas of Nawash, 188,756; Chippewas of the Rama Indian Band, 84,936; Chippewas of the Sarnia Indian Band, 85,628; Chippewas of the Thames Band, 79,687; Town Cochrane, 66,527; College Montrose Child. Place, 38,897; Collingwood & District AMR., 152,659; Town Collingwood, 77,101; Community Living - Stormont County, 81,979; Community Living Mississauga, 382,309; Community Living Owen Sound and District, 101,123; Conestoga College of Applied Arts and Technology, 66,771; Confederation College of Applied Arts and Technology, 167,256; Cook's School Day Care Inc., 37,927; Cooperative Carrousel Pour Parents et Enfants Francophones, 55,542; Co-op Kids Co-Operative Day Care Inc., 59,808; City of Cornwall, 344,398; Creating Together-Parkdale, 74,340;

- Damascus Day Care Centre, 73,518; The Board of Directors of the Davenport-Perth Neighbourhood Centre, 40,600; Delta Child Care Network of Ontario, 82,720; Assoc. for the Developmentally Handicapped (Oshawa & District), 280,275; Division Road Preschool, 53,052; Dovercourt Intl. Day Care Infant Day Care, 46,548; Town Dryden, 130,579; Dufferin Assoc. for Community Living, 104,580; Dufferin Children's Resource Centre, 55,120; Dufferin County Farm Child Care, 48,439; County of Dufferin, 107,260; Duke of York Day Care, 31,077; Durham College Early Learning Centre, 39,414; Grandview Rehabilitation and Treatment Centre of Durham Region, 230,160; Resource Teacher Program, 495,127; Municipality of Durham, 3,525,224;
- Township Ear Falls, 98,284; Association for Early Childhood Education, Ontario, 79,531; The East End Child/Parent Development Centre, 36,900; Eastview Neighbour Comm. Centre, 30,807; East Wellington Advisory Group for Family Services, 33,645; East York Family Resources, 53,872; County of Elgin, 35,156; Town of Elliot Lake, 162,964; Elm Children's Centre Inc., 50,434; Erinoak Serving Young People with Physical Disabilities, 355,051; County of Essex, 675,976; Essex County A.M.R., 110,376;
- Family & Children's Services of the Niagara Region, 114,361; Family Day Care Services, 328,327; Family Enrichment Center, 43,672; Family Focus/Leeds & Grenville, 43,637; Family Resources for Victoria County, 77,939; Family Space Quinte Inc., 88,759; Five Counties Children's Way Day Care Centre (Corp.), 275,543; Town of Fort Frances, 143,659; Frontenac Club Day Care, 35,651;
- Garderie Chez Tante Francine Inc., 59,045; Georgina Community Resource Centre Inc., 44,676; Town Geraldton, 218,576; Gloucester Family Day Care, 122,832; Good Beginnings Day Nursery, 58,556; The Gordon Street Children's Cottage Child Care Centre, 82,427; Grace Church Day Care Centre, 77,650; Grassy Narrows Band, 52,906; Great Beginnings, Child Centered Cooperative Inc., 222,206; Greater Niagara A.M.R., 391,253; Green Acres Day Care Centre, 54,091; Grey Owen Sound Social and Family Services, 1,115,121; Guelph & District A.M.R., 417,546;
- Regional Municipality of Haldimand Norfolk, 81,165; County of Haliburton Agency for Child Enrichment Inc., 136,735; Regional Municipality of Halton, 3,414,426; Hamilton & District A.M.R., 392,716; Hamilton & District Council of Co-operative Pre-Schools Corp., 89,602; Regional Munic. of Hamilton-Wentworth, 5,490,643; County of Hastings, 259,773; Hastings Resource Centre Inc., 39,395; Town of Hawkesbury, 190,222; Headstart Nursery School, 32,847; Town of Hearst, 84,931; Hucklebug Pre-School Inc., 78,870; Humber College of Applied Arts and Technology, 297,954; Huntsville & District A.M.R., 102,474; Huronia Association for the Mentally Handicapped, 130,685;
- The Indian Friendship Centre in Sault Ste. Marie, 60,150; Information London, 30,000; Islington Band #29, 124,176;
- Jane-Finch Community and Family Centre, 137,100; George Jeffrey Children's Treatment Centre, 80,053; J & F Home Daycare Services Inc., 35,585;
- Kawartha Family Home Daycare Services, 46,308; Kenora Assoc. for Comm. Living Developmental Nursery, 47,984; Town Kenora, 76,745; Kent County Children's Treatment Centre, 193,334; County Kent Admin. Board, 46,158; City of Kingston, 944,118; Kingston & District A.M.R., 79,558; Kingston Day Care Incorporated, 156,239; King Street Daycare Centre, 54,331; Town Kirkland Lake, 86,555; K-W Habilitation Services, 493,466;

Lakehead A.M.R., 335,899; Lakehead University, 59,100; Lakeshore Parent Child Centre, 34,528;

County of Lambton, 126,669; Lambton College of Applied Arts and Technology, 30,122; Lambton Rural Child Care Centre, 59,421; County of Lanark, 47,845; Township of Lanark, 76,958; Laurentian Hospital, 121,985; Laurentian Child & Family Centre, 34,471; The Learning Enrichment Foundation, 119,866; Les Compagnons des Francs Loisirs, 31,159; Lighthouse Day Nursery, 97,941; Town of Listowel, 39,225; Little Lions Day Nursery, 41,512; London Adult Learners' Children's Centre, 117,162; London Children's Connection Inc., 42,397; City London, 1,625,316; London & District A.M.R., 606,590; Town of Longlac, 85,312; Longlac 58 Band, 92,149; Love & Learn Child Centre, 43,183; Loyal True Blue and Orange Home, 143,501;

- MacAulay Child Development Centre of Metro Toronto, 167,442; Hugh MacMillan Medical Centre Play & Learn Nursery School, 234,800; Manitoulin Child Care Co-operative Inc., 74,882; Marten Falls Indian Reserve #65, 50,000; Mattawa Child Care Centre, 48,463; Town of Mattawa, 43,526; M B C Day Care, Inc., 49,035; Merrymount Children's Home, 431,925; Municipality of Metropolitan Toronto, 60,921,818; Metropolitan Toronto Association for Community Living, 740,718; County of Middlesex, 33,750; Milton Children & Youth Council, 53,868; Mississaugas of the Curve Lake Indian Reserve, 146,248; Mohawk College of Applied Arts and Technology, 39,773; Mohawks of the Bay of Quinte Indian Band Council, 112,673; Moose Band, 160,619; Moravians of the Thames Indian Reserve, 67,314; More Than Just Babysitting Child Care Centre Incorporated, 41,064; Mount Albion Day Care, 67,839; Town of Mount Forest, 46,591; District Municipality of Muskoka, 48,615; Muskoka Family Focus & Children's Place, 222,535;
- N'Amerind (London) Friendship Centre Inc., 81,302; Nanabijou Childcare Centre, 112,000; Nepean/Kanata Family Resource Centre, 36,634; New Credit Day Nursery, 67,731; Niagara Peninsula Crippled Children's Society, 104,509; Regional Municipality of Niagara, 2,182,321; District of Nipissing Social Service Board, 37,420; Noah's Ark Preschool Centre, 49,611; City North Bay, 541,029; North Bay & District A.M.R., 357,169; Northern College of Applied Arts and Technology, 370,284; North Frontenac Community Services, 52,132; North Halton Assoc. for the Developmentally Handicapped, 121,013; North Hastings Children's Resource Centre, 48,494; North Kingston Community Development Project, 60,009; North Star Toy Lending Library, 30,474; Northumberland Rural Child Care Corporation, 62,033; Northumberland County, 90,015; North Waterloo Society for Crippled Children, 128,414; Notre Dame of St. Agatha Inc., Children's Village, 356,281; N.Y.A.D. (Community) Inc., 40,855;
- Oakville A.M.R., 93,483; Oakville Parent/Child Centre, 64,719; Ojibways of the Mississauga Indian Band, 70,280; Ojibways of Onegaming, 97,080; Ojibways of the Shoal Lake Indian Band No. 40, 81,616; Ojibways of the Sucker Creek Indian Band, 55,515; Ojibways of the West Bay Indian Band, 122,430; Oneida of the Thames Indian Band, 55,515; The Ontario Foundation for Visually Impaired Children Inc., 273,438; Ontario Society for Crippled Children, 354,995; City of Orillia, 280,203; Ottawa-Carleton In-Home Child Care Providers Association, 42,780; Regional Municipality of Ottawa-Carleton, 15,719,577; Ottawa Crippled Children's Treatment Centre, 121,523; Ottawa Day Nursery Inc., 232,705; Ottawa & District A.M.R., 851,259; Our Lady of Grace Child Care Centre, 35,899; Oxford County Admin. Board, 387,789;
- Assoc. of Parent Participating Schools for London & District, 89,240; Paris Child Care, 92,879; District Parry Sound Welfare Administration Board, 420,508; Peel Lunch and After School Program, 69,148; Regional Municipality of Peel, 5,055,648; Pembroke & District A.M.R., 280,645; Town of Perth, 61,105; Peterborough Family Enrichment Centre, 215,541; City of Peterborough, 679,640; Peterborough & District A.M.R., 131,771; Pic 50 Heron Bay Band, 105,125; Pinecrest Queensway Comm. Centre, 31,165; Play & Learn Support Group, 62,324; Port Colborne Community Assoc. for Resource Extension, 30,711; United Counties of Prescott and Russell, 98,706; Prince Edward A.M.R., 134,646; Township of Prince, 35,000; P.R.Y.D.E. Learning Centre, 38,459; Pumpkin's Childcare Service Inc., 106,841;
- Queen's Day Care Centre Inc., 280,477; Queenston Parent-Child Drop-In Centre, 43,740;
- Raggedy Ann Day Care Centre Co-op Inc. (Day Nursery #2), 461,382; Rainy River Playschool Inc., 45,813; Township Red Lake, 107,023; Township of Red Rock, 90,829; Town of Renfrew, 135,011; Resource Teachers Program, 60,524; River Parkway Pre-School Centre, 30,638; Town of Rockland, 96,577; Roxborough Centre, 45,722; The Bob Rumball Centre for the Deaf, 142,254; Ryerson Polytechnical Institute, 84,631;
- Sacred Heart Child & Family Centre, 96,568; St. Bartholomew's Children's Centre, 69,000; St. Joseph's General Hospital of North Bay Inc., 32,918; St. Joseph's General Hospital, 67,130; St. Lawrence College, 113,957; St. Mary's Family Learning Centre of Windsor Inc., 85,668; Town of St. Mary's, 104,936; St. Matthew's House, 512,960; St. Michael & All Angels Day Care Centre, 45,919; City St. Thomas, 44,910; Salvation Army, Canada E, 182,898; City of Sarnia, 449,137; Sarnia & District Crippled Children's Treatment Centre, 176,909; Sarnia Lambton Centre for Children & Youths, 219,131; Saugeen Band Council, 129,384; The Sault College of A.A. & T., 103,300; City of Sault Ste. Marie, 479,174; Sault Ste. Marie D.A.M.R., 150,714; Sault Ste. Marie

Day Care Services Co-operative Inc., 261,846; Scadding Court Community Centre, 30,705; School House Playcare Centre of Lakehead Inc. 30,525; Sheridan College of Applied Art and Technology, 103,686; Silver Creek Association for Children with Handicaps, 196,364; County of Simcoe, 492,361; Town of Sioux Lookout, 181,696; Six Nations of the Grand River Indian Reserve, 119,705; Town of Smiths Falls, 85,011; South Cochrane Child and Youth Service, 54,231; South East Grey Community Outreach Inc., 110,602; South Huron & District A.M.R., 77,302; South Muskoka & District A.M.R., 40,570; South Riverdale Child-Parent Centre, 67,100; The Council of the Spanish River Band of Ojibways, 114,834; St. Catharines A.M.R., 164,107; Stoney Creek Christian Fellowship, 98,409; United Counties of Stormont, Dundas & Glengarry, 238,262; Story Book Nursery School & Day Nursery, 39,571; City of Stratford, 325,120; Town of Strathroy, 103,436; St. Thomas Elgin A.M.R., 313,355; Sudbury Algoma Hospital, 49,815; Sudbury and District Assoc. for Community Living, 155,062; District of Sudbury, 121,224; Regional Municipality of Sudbury, 540,150; The Sudbury Women's Centre, 58,363; Sundowner's Day Care and Resource Centre, 48,694;

- Temiskaming Rural Child Care for the North, 91,943; Terry Tan Child Centre Inc., 42,736; Thames Valley Children's Centre, 228,096; Thorncliffe Neighbourhood, 36,500; City of Thunder Bay, 1,554,859; Tillsonburg & District A.M.R., 158,554; Timmins Assoc. for the M.R., 64,020; City of Timmins, 324,764; Together Parent-Child Centres, 33,346; Toronto Child Parent Development Centre, 71,340; Trent Day Care Centre Inc., 112,201; Trenton, Brighton D.A.M.R., 73,276; The Tropicana Community Service Organization of Scarborough, 31,349; Township of Tuckersmith, 136,618;
- Umbrella & Family Centres, Hamilton, 40,924; Uranium Capital Nursery School, 36,197; Utica Community Day Care Centre, 47,084;
- Valley Assoc. for the M.R., 81,696; Valleyview Child Care Centre of London, 35,646; Town of Vankleek Hill, 56,665; County of Victoria, 96,481; Victoria Day Nursery, 44,187; Volunteer Information Group for Community and Social Dev., 67,906;
- Town of Wallaceburg, 251,892; Walpole Island Indian Band, 184,578; Village Wardsville, 35,476; Ward 9 Day Care Connection Inc., 56,680; Regional Municipality of Waterloo, 4,269,936; Waterloo Infant Toddler Day Care Association, 31,782; Wawa Parent-Child Play Centre Ontario Corporation 620507, 206,231; Wawel Villa Incorporated, 36,546; Weeza's Wee Ones Day Care Inc., 69,243; The Welland District Assoc. for Community Living, 118,514; County of Wellington, 1,038,287; Westbrook Hay Christian School, 62,474; Western Day Care Centre Inc., 402,775; West Hill Community Services, 45,500; West Lincoln & District A.M.R., 97,332; Westminster Day Nursery Inc., 261,093; West Nipissing Assoc. for Community Living, 112,877; West Scarborough Neighbourhood Community Centre, 33,897; Whitefish Bay Band No. 32A, 196,890; Whitehills Pre-School Assoc., 115,424; Wikwemikong Unceded Indian Reserve, 108,522; Windsor A.M.R., 191,950; Windsor Child's Place, 523,126; City of Windsor, 2,893,503; Metro Windsor-Essex County Health Unit, 45,000; Town of Wingham, 186,540; Wise Owl Day Care Centre, 301,614; The Women's Christian Association of London Ontario, 55,000; Woodstock & District A.M.R., 47,267;
- The Cobourg Family 'Y' Nursery, 1,387,564; YMCA-YWCA, 284,570; York Region Rose of Sharon Young Mothers, 52,000; Regional Municipality of York, 4,392,726; York Toy Library and Parent Resource Centre, 58,322; YWCA of Kirkland Lake, 183,201; Accounts under \$30,000 - 7,141,010.

Child Treatment Services (\$16,613,049):

C.A.S. District of Thunder Bay, 42,388; Fernie House, 389,156; C.M. Hincks Treatment Centre, 2,348,229; George Hull Centre for Children and Families, 927,310; Kenora-Patricia Child and Family Services, 49,569; The Ontario Federation of Indian Friendship Centres, 585,110; Ottawa-Carleton Reg. Residential Treatment (Roberts/Smart) Centre, 593,892; Regional Children's Centre of Thunder Bay, 55,434; Royal Ottawa Hospital, 5,880,573; Sudbury Algoma Hospital, 3,741,836; Madame Vanier Children's Servs., 112,173; Youthdale Treatment Centres, 1,838,899; Accounts under \$30,000 - 48,480.

Young Offenders' Services (\$39,600,019):

- Frank and Elzene Anderson, 112,656; Arbara Group Home, 143,399; Argyle Youth Services, 34,000; Ausable Springs Family Services, 120,953;
- Bayfield Homes, 339,933; George Berthelotte and Mae Berthelotte, 40,984; Binojehnuk Endahjik, 143,580; Blue Hills Academy, 286,240; Boys and Girls Club of Ottawa/Carleton, 41,541; Bruce/Grey Children's Services, 80,408; Brenda Cairns, 33,234;
- Casatta Ltd., 1,828,043; C.A.S. District of Nipissing, 43,700; C.A.S. of Sault Ste. Marie and District of Algoma, 40,000; C.A.S. United Counties of Stormont, Dundas and Glengarry, 55,024; C.D.

Farm, 147,622; Central Toronto Youth Services, 429,728; Mr. Paul Cerminara, 319,773; Child and Youth Services Timiskaming, 65,000; Chimo Youth Services, Inc., 223,603; Clarke Institute of Psychiatry, 51,075; Mrs. F. Cole, 42,222; Community Centre 55, 32,066; Community Homes Ltd., 927,137; Community Resource Services of Halton, 596,731; Corbyville Children's Homes Inc., 416,304; Cornwall Youth Residence Inc., 381,744; The Country House, 88,433; Craigwood Youth Services, 473,351; William W. Creighton Centre Ltd., 1,041,546; Crisis Centre North Bay, 164,700;

- Dawn Patrol Group Homes Inc., 419,145; Del-Anne Ranch Ltd., 228,938; The Dellcrest Children's Centre, 135,000; Mrs. Rose Derochie, 44,149; Mr. and Mrs. P. Dyment, 63,655;
- East Metro Children and Youth Services, 55,000; East York Children's Residence, 32,610; Essex County Diversion Program Inc., 159,416;
- Fait Accompli, 48,300; Family Services for Southwest York Region, 51,143; Fernie House, 200,325;
- George R. Force Group Homes Inc., 182,264; Marcus Garvey Group Home, 80,154; Golden Eagle Lodge Native Group Home, 70,346; Mr. J. Guay, 62,790;
- Hamilton East Kiwanis Community Services Foundation, 125,000; Regional Municipality of Hamilton-Wentworth, 60,272; Haydon Youth Centre, 50,337; Henwood Group Home II, 117,165; House of the Risen Son, 172,002; The John Howard Society of Ontario, (Sarnia Branch), 33,065; The John Howard Society of Ontario (Waterloo Branch), 467,580; John Howard Society of London, 186,531; John Howard Society of Sudbury, 37,133;
- Mr. E. & R. James Home, 69,462; Juvenile Detention (Niagara) Incorporated (Shayne Belford), 434,124;
- Kawartha Family Court Assessment Service, 108,926; Kennedy House Youth Serv. Inc., 1,699,623; Kenora Assembly of Resources, 468,601; Kenora-Patricia Child and Family Services, 92,700; Kingston Sexual Behavior Clinic, 42,657; Knowles Centre Inc., 31,520; Mr. & Mrs. D. W. Kochowiec, 38,083;
- Lake of the Woods Child Development Centre, 72,904; Laronde Group Home, 351,062; Le Service Familial de la Region de Sudbury Inc., 60,000; The Lighthouse, 147,858; Lions Club of North Oshawa, 1,058,602; London Family Court Clinic Court House, 364,657; Lutherwood, 644,887;
- Marshall Children's Foundation Viking Child & Adolescent Clinic, 348,976; Maryvale Adolescent and Family Services, 125,000; Murray McKinnon Foundation, 273,308; Mr. and Mrs. G. Mertineit, 217,356; Middleway Management Limited, 258,605; Mr. & Mrs. Morrissette, 30,560; Morton Youth Services, 413,817; Gayle Lawrence Mulvihill, 31,195; Muskoka Youth Counselling Centre, 42,189; Mutual Support Systems, 131,153;
- Nee Gi Nan Group Home for Boys, 129,851; Niagara Centre for Youth Care, 45,967; Mr. & Mrs. E. Nicholson, 43,066; Nickel Centre Residence for Girls, 95,003; Nipissing Children's Mental Health, 59,835; Norec Independent Child Care Services Inc., 103,850; Norkapp Place, 51,220; Northern Ontario Group Homes, 230,938;
- Oshawa Family Court Clinic Inc., 292,763; Ottawa-Carleton Reg. Residential Treatment (Roberts/Smart) Centre, 743,480;
- Parkhill Girls' Home, 405,303; Parry Sound District Children's Mental Health Service Inc., 54,080;
 Patricia Centre for Children and Youth, 86,350; Payukotayno: James and Hudson Bay Family Services, 1,123,269; Lester B. Pearson Centre for Children and Youth, 55,875; Peel Children's Centre, 190,362; Elaine Pelkey and Bob Gardner, 36,969; Peterborough Youth Services, 107,744; Pine Hill Youth Residence, 418,837; Powwow Places Inc., 61,519; Joanne Preston, 45,302;
- Ray of Hope Inc., 1,393,668; Regional Children's Centre of Thunder Bay, 225,324; Renaissance Homes Incorporated, 352,066;
- Sacred Heart Child & Family Centre, 52,100; St. John's School, 5,133,790; St. Lawrence Youth Association, 735,504; St. Leonard's House, Society of Brant, 38,755; St. Leonard's Society of Canada, 34,771; The Sampson House, 45,500; Sarnia Lambton Centre for Children & Youths, 68,286; The Scott Mission, 207,549; Serra Residences for Boys, 294,114; Simcoe Hall Women's League, 125,375; John Slavik, 114,888; Sommerville House, 90,165; Sonarn Holding Inc., 359,424; Sudbury Youth Services Inc., 710,433; Kurt Suss, 53,264;
- Taylor Residence, 62,106; Thames Youth Service Assoc., 337,633; Tikinagan Child & Family Servs., 475,017; Toronto Boys Home, 73,773; The Toronto Group Homes Inc., 967,775;
- Carl & Winnie Van Mierlo, 43,242; Ventures, 86,152;
- Walpole Island Indian Band, 45,929; West Scarborough Neighbourhood Community Centre, 38,654; Windsor Western Hospital Centre, 47,400;
- Yorklea Children's Lodges, Inc., 558,081; Young Star House, 77,371; Youth Assisting Youth, 86,178; Youth Services of Lambton Cty., 56,931; Assoc. Youth Services of Peel, 274,403; Youth Services Bureau of Ottawa Carleton, 665,365;

Accounts under \$30,000 - 1,902,575.

Payments in Lieu of Municipal Taxes (\$4,650): Accounts under \$30,000 - 4,650.

Named Grants (\$26,700) Accounts under \$30,000 — 26,700.

Developmental Services, Adults and Children (\$307,046,844).

Capital Grants (\$14,152,297):

Algoma District Mental Retardation Service, 66,000; Almaguin Highlands A.M.R., 52,715;

Brampton-Caledon A.M.R., 90,000; Brantford & District A.M.R., 1,016,592; Brantwood Residential Development Centre, 51,467;

Centre Psycho-Social Pour Enfant et Familles de Ottawa-Carleton, 36,460; Christian Horizons, 1,199,798; Cochrane A.M.R., 48,602;

Elmira & District Association for the Retarded, 94,117; Espanola & District A.M.R., 34,098; The Ethnic Organization for the Handicapped, 76,000;

Goodwill Industries, 31,196;

Hogarth-Westmount Hospital, 195,000;

Ingersoll Centre for Dev. Handicapped Adults, 101,600; Italian Canadian Benevolent Corporation, 835,000;

Kara Foyer Inc., 114,000; Kerry's Place, 175,000;

Lakehead A.M.R., 189,913; L'Arche Frontenac, 349,000;

Meaford & District A.M.R., 131,855; Metropolitan Toronto A.M.R., 47,000; Metropolitan Toronto A.C.L., 768,394;

Niagara Training & Employment Agency Inc., 57,854; North Bay & District A.M.R., 990,501; North Wentworth A.M.R., 200,000;

Oakville A.M.R., 62,320; Ongwanada Hospital, 4,370,115; Ottawa-Carleton Life Skills Inc., 203,794; Ottawa & District A.M.R., 73,105; Ottawa Valley Autistic Homes, 173,000;

Parkhill Girls' Home, 96,839; Port Colborne District A.M.R., 33,050; Prescott Russell A.M.R., 456,972;

Rygiel Home, 111,633;

Sault Ste. Marie & District A.M.R., 108,985; South Muskoka & District A.M.R., 176,000; Sudbury & District Association for Community Living, 88,440; Surex Community Services, 366,416; Valley A.M.R., 43,076;

West Lincoln & District A.M.R., 37,602; West Nipissing Assoc. for Community Living, 74,989; Accounts under \$30,000 - 723,799.

- Residential Services and Community Resource Centres, Sheltered Workshops, Protective and Other Support Services (\$292,673,859):
 - Access Community Services Inc., 1,044,218; Agence des Services Communautaires de Prescott-Russell, 162,423; Ajax-Pickering & Whitby A.M.R., 1,808,294; Algoma District Mental Retardation Services, 2,335,335; Algoma Health Unit, 311,794; Algonquin College of Applied Arts and Technology, 114,946; Alliston & District A.M.R., 474,788; Almaguin Highlands A.M.R., 362,450; Almonte Community Development Corp., 139,999; Arbor Living Centers, 181,837; Arnprior & District A.M.R., 336,518; Atikokan & District A.M.R., 278,169; Avenue II Community Program, 258,391;
 - Bancroft & District A.M.R., 254,845; The Barrie & District A.M.R., 3,688,945; Belleville & District A.M.R., 431,631; Bethesda Home, 4,467,030; Board of Health the Haliburton Kawartha Pine Ridge District Health Unit, 145,702; Brampton-Caledon A.M.R., 1,652,193; Brantford & District A.M.R., 1,907,201; Brantwood Residential Development Centre, 4,486,411; Brockville General Hospital, 160,810; Brockville and Area Centre for Developmentally Handicapped, 1,269,045; Brockville & District A.M.R., 232,798; Brockville Community Workshop, 339,944; Brockville & Area Community Living Association, 1,060,743; Brynteg Co. Ltd., 59,361; Burlington & District A.M.R., 1,089,184;
 - Cambridge & District A.M.R., 1,913,284; Campbellford & District A.M.R., 652,927; Camphill Village Ontario, Inc., 78,726; Canadian Deaf-Blind & Rubella Association, 126,078; Canadian Mothercraft Society, 122,845; Carleton Place & District Memorial Hospital, 934,284; C.A.S. of Brant Incorporated, 104,498; C.A.S. of the County of Bruce, 146,104; C.A.S. of the County of Dufferin, 88,672; C.A.S. of the Regional Municipality of Durham, 54,584; C.A.S. of the County of Halton, 156,896; C.A.S. of Hamilton-Wentworth, 139,393; C.A.S. of Lennox and Addington, 101,960; C.A.S. of the Niagara Region, 145,379; C.A.S. of the District of Nipissing, 171,473; C.A.S. of Ottawa-Carleton, 504,820; C.A.S. of the District of Rainy River, 308,502; C.A.S.

the District of Sudbury and Manitoulin, 535,939; C.A.S. of the District of Thunder Bay, 222,109; Catholic C.A.S. of Hamilton-Wentworth, 62,007; C.A.S. of Metropolitan Toronto, 254,180; Catholic C.A.S. of Metro Toronto, 41,290; Catholic Family Services, Toronto, 34,237; Catholic Family Service, Ottawa, 161,117; Catholic Family Service Bureau Windsor, 82,400; Catholic Family Services of Hamilton-Wentworth, 199,806; Catulpa-Tamarac (Orillia) Child and Family Services Inc., 938,373; Centennial College of Applied Arts and Technology, 43,783; Centennial Infant and Child Centre, 58,067; Central Park Lodge, 93,385; Central Seven A.M.R., 647,623; Central Volunteer Bureau of Brant, 48,088; Centre Psycho-Social Pour Enfant et Familles de Ottawa-Carleton, 345,405; Centretown Community Health Centre, 254,793; Cerebral Palsy Association of Windsor and Essex County, 275,236; Cerebral Palsy Parent Council of Toronto, 1,248,453; Chatham-Kent Board of Health, 172,816; Chatham-Kent & District A.M.R., 2,181,277; Chatham-Kent Community and Family Services, 96,861; Chedoke-McMaster Hospital, 2,624,392; Children's Hospital of Eastern Ontario, 773,544; Children at Risk, 196,994; Children's Mental Health Services of Haldimand-Norfolk, 462,153; Children's Rehabilitation Centre of Essex County, 244,845; Christian Horizons, 6,367,982; Christopher Foundation, 36,744; Circle Sandridge Community Life Inc., 65,000; City of Toronto, 38,222; Cochrane A.M.R., 239,834; Cochrane-Temiskaming Extend-a-Family, 52,913; Cochrane-Temiskaming Resource Centre, 5,283,916; Collingwood & District AMR., 1,415,251; Comcare — Homeward Bound, 77,420; Community Mental Health Clinic, 53,800; Community Living - Stormont, 1,027,962; Community Living — Central Huron, 1,169,727; Community Living Association (Lanark County), 839,763; Community Living Mississauga, 4,078,084; Community Living Owen Sound and District, 1,580,390; Cornwall General Hospital, 135,792; Counselling Service of Belleville and District, 214,631; Credit Counselling Service of Kingston, 89,138;

- Dalhousie Health and Community Services, 76,805; Assoc. for the Developmentally Handicapped (Oshawa and District), 6,166,285; Dryden and District A.M.R., 464,355; Dufferin Association for Community Living, 910,835; The Dundas County A.M.R., 1,258,254; Diane Dunleavy Residence, Inc., 436,018; Durham Association for Family Relief, 370,280; Durham House, 88,283; Regional Municipality of Durham, 688,206; Durham Regional Health Unit, 235,872;
- East York Children's Residence, 170,981; Elliot Lake A.M.R., 37,112; Elliot Lake Family Life Centre, 41,977; Elliot Lake A.M.R., 109,053; Elmira & District A.M.R., 770,092; Emmaus House for the Handicapped Inc., 184,243; Espanola & District A.M.R., 540,698; County of Essex, 96,580; Essex County A.M.R., 2,059,385; The Ethnic Organization for the Handicapped, 165,400; Extend-a-Family (Kingston), 47,996; Extend-a-Family (North York), 60,200; Extend-a-Family (Toronto), 94,900; Guelph & Dist. Extend-a-Family, 35,201; Extend-a-Family Etobicoke, 33,000; Extend-a-Family Windsor-Essex, 131,298; Extend-a-Family (Scarborough), 87,200; Extendicare York, 72,812; Extendicare Kirkland Lake, 195,703;
- Family and Children's Services of the District of Timiskaming, 31,063; Family and Children's Services of the County of Lanark and the Town of Smith Falls, 124,636; Family Counselling Centre, 148,469; Family Counselling & Support Services for Guelph-Wellington, 317,655; Family Life Centre, 172,540; Family Service Bureau of Brantford and Brant County Inc., 239,184; Family Serv. Bureau of Windsor and Essex County, 93,721; Family Service Bureau of South Waterloo, 48,264; Family Service Association of Metropolitan Toronto, 420,447; Family Service Centre of Ottawa, 34,363; Family Services of Peel, 108,523; Family Services Centre of Sault Ste. Marie and District, 80,814; Fanshaw College of Applied Arts and Technology, 47,901; Fort Frances & District A.M.R., 618,985; Forward House of London Inc., 879,198; Foyer Partage Ottawa Inc., 250,600; Friends of L'Arche Daybreak, 879,881;
- Gananoque & District A.M.R., 150,145; General Hospital, Sault Ste. Marie, 113,112; Georgian College of Applied Arts and Technology, 51,964; Geraldton & District A.M.R., 413,287; Town Geraldton, 110,712; Glengarry A.M.R., 942,174; Glengarry Interagency Group Inc., 38,542; Greater Niagara A.M.R., 1,228,333; Great War Memorial Hospital of Perth District, 427,513; J. D. Griffin Adolescent Centre, 1,900,376; Grimsby/Lincoln & District Association for Community Living, 43,300; Guelph & District A.M.R., 2,197,338;
- Haldimand A.M.R., 502,395; Haliburton Board of Education, 31,022; Haliburton District A.M.R., 213,202; David M Hall & Sons Ltd., 154,650; Regional Municipality of Halton, 255,578; Hamilton District Extend-a-Family, 63,300; Hamilton & District A.M.R., 2,890,450; Association for Handicapped Adults (London), 41,426; H.A.R.C. Incorporated, 232,516; Harmony Centre Board, 37,461; Hastings and Prince Edward Counties Health Unit, 537,684; Hearst & District A.M.R., 249,143; Hogarth-Westmount Hospital, 3,654,461; Home Again Residential Programs for the Handicapped, 1,518,087; Home Integration Program Midwestern Regional Centre, 173,896; Hotel Dieu Hospital, 291,000; Huntley Youth Services, 76,438; Huntsville & District A.M.R., 418,906; Huronia Association for the Mentally Handicapped, 1,431,102;

32,000; Iroquois Falls Calvert District A.M.R., 64,500; Italian Canadian Benevolent Corporation, 1,274,515; George Jeffrey Children's Treatment Centre, 413,079;

Jewish Family and Child Service of Metropolitan Toronto, 98,630;

- K-W Habilitation Services for the Retarded, 64,678; Kaera Homes Inc., 168,840; Kapuskasing & District Association for Community Living, 459,177; Kara Foyer Inc., 161,727; Kenora Association for Community Living, 1,089,187; Kenora-Patricia Child and Family Services, 178,782; Kerry's Place, 2,150,819; Kincardine District A.M.R., 358,855; Kingston District A.M.R., 1,551,959; Kinsmen Club of Cornwall Inc., 101,484; Kirkland Lake & District A.M.R., 662,506; Kitchener-Waterloo Extend-a-Family Association, 65,571; K-W Counselling Services, 124,137; K-W Habilitation Services for the Mentally Retarded, 2,167,530;
- Lakehead A.M.R., 1,751,185; Lake of the Woods Child Development Centre, 192,772; La Maison Liberte, 110,354; Lambton County A.M.R., 1,558,183; County of Lanark, 281,037; Lansdowne Children's Centre, 351,366; L'Arche Frontenac, 176,609; L'Arche Hamilton, 111,099; L'Arche Ottawa, 412,145; L'Arche (Stratford), 242,104; Laurentian Hospital, 404,932; Leeds, Grenville and Lanark District Health Unit, 292,408; Le Groupe Action Pour L'enfant La Famille et la Communaute, 408,200; Lennox & Addington A.M.R., 302,434; L'Equipe d'Hygiene Mentale Pour Francophones Stormont, Dundas et Glengarry, 130,770; Le Service Familial de la Region de Sudbury Inc., 80,114; Lindsay & District A.M.R., 958,933; Listowel District A.M.R., 397,746; London District A.M.R., 2,770,075; Loyalist Workshop Marketing Association, 83,200; Lutheran Community Care Centre, 200,337;
- MacIntosh Children's Residence, 63,279; Hugh MacMillan Medical Centre, 44,554; Madawaska Valley Association for Community Living, 323,424; Madoc C.O.P.E., 204,211; Main Ouvertes-Open Hands Association, 544,715; Mallorytown Residence, 249,057; Manitoulin & District A.M.R., 219,831; Marathon & District A.M.R., 88,410; Township Marathon, 41,570; Maryfarm Inc., 136,441; Mattawa & District A.M.R., 70,862; Meadowcrest Residence Inc., 247,246; Meaford & District A.M.R., 414,162; Med-Care Health Services, 43,281; Metropolitan Toronto Association for Community Living, 22,193,254; The Mississauga Hospital, 673,549; Moosonee Moose Factory A.M.R., 59,101; Mount Forest Nursing Home Ltd., 106,627; Muki Baum Assoc. for the Rehabilitation of Multi-Handicapped Inc., 687,378; District Municipality of Muskoka, 30,950; Muskoka-Parry Sound Health Unit, 210,049;
- New Leaf Living and Learning Together Inc., 434,562; Newmarket & District Association for Community Living, 1,698,162; New Visions Homes for Children and Adolescents (Toronto) Inc., 1,272,963; Niagara Training & Employment Agency Inc., 488,586; Nipigon-Red Rock A.M.R., 88,164; Nipissing Children's Mental Health, 142,107; Norfolk A.M.R., 946,729; North Bay & District A.M.R., 1,768,235; Northern Business Support Systems Inc., 136,000; Northern College of Applied Arts and Technology, 632,525; North Frontenac Community Services, 40,619; North Frontenac A.M.R., 320,435; North Grenville Association for Community Living, 554,413; North Halton Assoc. for the Developmentally Handicapped, 759,980; Northumberland Children's Centre, 251,778; Northumberland Family and Children's Services, 105,284; North Wentworth A.M.R., 147,974;
- Oakdale Children's Home, 112,574; Oaklands Regional Centre, 6,595,209; Oakville A.M.R., 1,435,125; Ongwanada Hospital, 12,247,555; Ontario Association for Autistic Children Windsor-Essex Chapter, 37,424; The Ontario Foundation for Visually Impaired Children Inc., 36,760; Operation Springboard Youth and Community Employment Program, 574,930; Orillia & District Association for the Handicapped, 383,540; Orillia Soldiers Memorial Hospital, 126,121; Oshawa General Hospital, 101,408; Ottawa-Carleton Life Skills Inc., 928,114; Ottawa & District A.M.R., 4,612,216; Ottawa Rotary Home for Crippled Children Inc., 305,448; Ottawa Valley Autistic Homes, 375,638; Local Board of Health of the Oxford Health Unit, 96,480;
- Para-Med Health Services Inc., 418,592; Parent Program in Early Language Intervention (A Hanen Model), 124,214; Parkhill Group Homes Inc., 625,292; Parkway House, Ottawa District, 295,759; Parry Sound Friends of the Physically Handicapped, 40,000; District of Parry Sound, 88,275; Parry Sound District Children's Mental Health Service Inc., 93,111; Participation Lodge, 117,264; Participation House Projects, 2,944,279; Patricia Centre for Children and Youth, 364,621; Peace Bridge Area A.M.R., 802,377; Peel Regional Health Unit, 91,150; Pembroke & District A.M.R., 1,153,951; Pembroke General Hospital, 60,060; City of Peterborough, 97,912; Peterborough County City Health Unit, 121,923; Peterborough & District A.M.R., 2,201,615; Peterborough Hearing Handicapped Group Home Society, 416,929; Pioneer Youth Services Ltd., 72,296; Plainfield Children's Home, 2,531,531; Port Colborne District A.M.R., 1,443,160; Prince Edward A.M.R., 391,984;
- Quad County A.M.R., 401,279; Queen's University, 765,327; Quinte Hearing Handicapped Community Services Association, 189,348;

- R.E.A.C.H. for the Rainbow, 67,080; Reena Foundation, 3,584,082; Regional Children's Centre of Windsor, 47,016; Regional Children's Centre of Thunder Bay, 311,512; Regional Niagara Health Unit, 261,580; The Religious Hospitallers of St. Joseph, 291,787; Renfrew & District A.M.R., 46,712; Renfrew County & District Health Unit, 298,588; Renfrew & District A.M.R., 362,950; Christopher Robin Home for Children 1,732,434; Royal Victoria Hospital of Barrie, 162,893; The Bob Rumball Centre for the Deaf, 345,288; Rygiel Home, 4,580,772;
- Alice Saddy Association, 173,307; St. Joseph's General Hospital of North Bay Inc., 79,072; St. Lawrence College, 180,339; St. Mary's & District A.M.R., 760,139; St. Thomas-Elgin A.M.R., 721,478; Salvation Army, Canada East, Broadview Village, 999,500; Salvation Army - Canada East, Oriole Parkway, 209,900; Salvation Army - Canada East, Lawson Lodge, 185,266; Salvation Army — Canada East, Briar Hill, 222,200; Salvation Army Canada East Salvation Army Childrens' Village, 1,435,874; Sarnia & District A.M.R., 1,221,618; Sarnia Lambton Centre for Children and Youths, 122,470; The Sault College of Applied Arts and Technology, 106,739; Sault Ste. Marie D.A.M.R., 1,852,108; S.E.A.R.C.H. Community Services (Strathroy) Inc., 96,584; Simcoe Habilitation Services, 689,426; Sioux Lookout-Hudson A.M.R., 344,794; Sir Sandford Fleming College, 115,055; The Social Service Bureau of Sarnia-Lambton Inc., 274,888; Society of St. Vincent de Paul, 161,200; South East Grey A.M.R., 505,787; South East Grey Support Service, 41,314; South Huron & District Association for the Mentally Handicapped, 870,704; South Muskoka & District A.M.R., 409,887 Southwest Business Services, 111,500; Specialty Care Inc., 139,759; S.R.T. Med-Staff Toronto, 204,996; St. Catharines A.M.R., 2,114,246; Stewart Homes Inc., 38,816; Stormont, Dundas, Glengarry Developmental Services Centre, 1,008,408; Stratford & District A.M.R., 1,110,237; Stratford Family Counselling Service, 240,644; Strathroy and District A.M.R., 964,174; St. Thomas Elgin A.M.R., 1,468,291; Sudbury Algoma Hospital, 647,464; City of Sudbury, 41,780; Sudbury Community Service Centre, 254,177; Sudbury & District A.M.R., 3,087,427; Sunbeam Residential Development Centre, 4,768,836; Sunrise Children's Centre, 65,623; Surex Community Services, 1,507,298; Surrey Place Centre, 3,424,390; Susie's Place, 44,583; Sutton and District A.M.R., 1,164,194; Swiss Nursing Home Inc., 85,330;
- Tillsonburg & District A.M.R., 1,683,997; Timmins A.M.R., 588,974; Total Communication Environment, 424,031; Trenton, Brighton District A.M.R., 307,552; Trent University, 386,110; Tri-County Mennonite Homes Association, 346,165; Tri-Town & District A.M.R., 374,956; University of Western Ontario, 32,250;

Valley A.M.R., 288,253;

- Waldheim Nursing Home Ltd., 363,895; Walkerton & District A.M.R., 948,387; Wallaceburg & Sydenham District A.M.R., 359,719; Regional Municipality of Waterloo, 205,914; Waterloo Region Participation House Project, 255,943; The Welland District Assoc. for Community Living, 1,739,891; Wellington-Dufferin Health Unit, 205,414; West Lincoln & District A.M.R., 1,725,985; West Nipissing Association for Community Living, 839,375; The West Parry Sound Association for Community Living, 577,362; Wesway Incorporated, 448,700; Wiarton & District A.M.R., 412,318; Winchester Memorial Hospital, 75,943; Windsor A.M.R., 3,350,338; Metro Windsor-Essex County Health Unit, 422,282; Windsor Western Hospital Centre, 89,900; Wingham & District A.M.R., 439,852; Woodgreen Community Centre, 84,960; Woodstock & District A.M.R., 771,342;
- Y.M.C.A., 81,612; YM-YWCA, 33,831; York Central Hospital, 560,638; York Central A.M.R., 2,737,553; York Community Services, 76,362; York County Hospital, 127,440; Regional Municipality of York, 521,537; Yor-Sup-Net, Support Services, 1,234,982; Y.W.C.A., 527,146; 477106 Ontario Ltd., 97,306; 477281 Ontario Limited, 86,174; Accounts under \$30,000 6,897,966.

Payments in Lieu of Municipal Taxes (\$388,850):

Township of East Zorra Tavistock Hickson, 41,625; Township of Montague, 71,775; City of Orillia, 61,500; Township of Raleigh, 44,850; Accounts under \$30,000 - 169,100.

Less: Recoveries from other Ministries (\$168,162): Health, 168,162.

otal	Other	Payments								3,397,958,584
------	-------	----------	--	--	--	--	--	--	--	---------------

PUBLIC ACCOUNTS, 1987-88

MINISTRY OF COMMUNITY AND SOCIAL SERVICES - Concluded

Statutory (\$52,566)

Minister's Salary (\$28,743)

Hon. J. Sweeney	April 1, 1987 to March 31, 1988	28,743
	Parliamentary Assistant's Salary (\$8,880)	
	October 1, 1987 to March 31, 1988 April 1, 1987 to September 29, 1987	4,454 4,426
	Special Purpose Account (\$14,943)	
Nellie Simpson		. 11,219
Una Upthegrove		3,674
Teeswater Funeral Chapel		50

Summary of Expenditure

Voted	
Salaries and Wages	
Employee Benefits	
Travelling Expenses 7,437,380	
Other Payments	
3,77	74,704,859
Statutory	52,566
Total Expenditure, Ministry of Community and Social Services	4,757,425

MINISTRY OF CONSUMER AND COMMERCIAL RELATIONS

Hon. William Wrye, Minister

DETAILS OF EXPENDITURE

Voted

Salaries and Wages (\$68,478,422)

Temporary Help Services (\$2,629,100):

D.G.S. Group, 34,030; Drake International Inc., 103,752; Linda Kaye & Associates Ltd., 81,708; Kelly Services Ltd., 31,100; Manpower Services Ltd., 32,307; Management Board of Cabinet, 1,307,450; Office Assistance, 219,678; Office Overload, 48,874; Quantum Information Resources Ltd., 120,567; Staffing Consultants Ltd., 137,836; T.E.S. Contract Services Inc., 98,246; TOSI, 120,226; Young's Personnel (Division of Young's Data Centre), 67,794; Accounts under \$30,000 – 225,532.

Less: Recoveries from other Ministries (\$213,136): Financial Institutions, 202,874; Skills Development, 10,262.

Employee Benefits (\$11,288,683)

- Payments to the Treasurer of Ontario re: Canada Pension Plan, 958,619; Dental Plan, 416,664; Group Life Insurance, 162,024; Long Term Income Protection, 609,748; Ontario Health Insurance Plan, 1,139,632; Public Service Superannuation Fund, 2,960,348; Superannuation Adjustment Fund, 588,430; Supplementary Health and Hospital Plan, 513,664; Unemployment Insurance, 1,685,629.
- Other Benefits: Attendance Gratuity, 627,216; Death Benefits, 16,313; Maternity Supplemental Unemployment Benefit Plan, 151,862; Severance Pay, 637,446; Voluntary Exit Opportunity Option 1, 286,959; Voluntary Exit Opportunity Option 2, 308,495; Miscellaneous Employee Benefit, 120,805.

Workers' Compensation Board, 100,595.

Net Payments to other Ministries re: various benefit accounts: Accounts under \$30,000 - 5,072.

Less: Recoveries from Ministry of Skills Development, (838).

Travelling Expenses (\$2,639,649)

Hon. W. Wrye, 1,509; Hon. M. Kwinter, 2,151; V. A. Gibbons, 11,556; D. Aird, 8,294; R. E. Aldous, 8,606; A. O. Alonso, 6,187; W. P. Antonacci, 9,822; D. Appelle, 6,697; P. Armillotta, 16,224; J. W. Armstrong, 14,679; S. Armstrong, 6,698; W. P. Asselstine, 6,455; D. Barrette, 11,666; A. Belore, 6,685; A. Berry, 8,908; A. T. Berbeck, 14,102; G. J. Bold, 14,185; P. Bretschneider, 6,558; M. E. Brooke, 16,249; J. Brown, 6,484; J. H. Brown, 8,590; P. Burrison-Webb, 7,628; G. Cahill, 15,597; P. J. Cass, 16,621; A. Caughey, 20,071; W. Chudak, 7,885; C. Compton, 16,892; T. Connelly, 6,140; C. J. Crawford, 7,634; R. E. Croteau, 11,615; L. Dalton, 8,014; J. Deslaunais, 11,497; A. Diner, 9,841; R. Dinner, 7,358; F. Drea, 12,766; W. D. Drinkwalter, 20,158; P. W. Dyson, 11,797; C. Entwh stle, 6,745; J. Farrell, 6,330; J. S. Feinberg, 10,608; J. R. Feltis, 9,710; W. D. Fines, 16,003; H. Forbes, 11,172; A. Frank, 7,516; A. G. Gardner, 16,700; L. Geisel, 12,273; W. E. Giles, 10,671; K. A. Goodfellow, 9,081; V. M. Gould, 10,360; W. J. Greyling, 8,529; P. W. Grignon, 9,536; L. A. Hamill, 12,686; H. D. Hanrath, 7,184; P. Harrison, 16,737; W. Hicks, 15,864; G. Horder, 15,457; C. F. Ibey, 9,839; J. A. Ingram, 11,891; F. Jennings, 6,137; C. Johnson, 6,387; P. E. Keeling, 7,435; R. Kent, 7,155; M. Lalonde, 13,960; W. H. Lawrence, 15,699; G. Lebel, 13,638; R. A. Logan, 10,812; N. Lye, 7,405; W. K. Mackinnon, 6,746; A. M. Mackenzie, 7,544; F. Manchester, 6,765; W. E. Matheson, 7,613; D. Matthews, 6,405; W. R. McDonnell, 8,660; J. McEachern, 19,146; R. D. McGee, 20,801; A. McIntyer, 6,431; C. McKay, 7,381; R. L. McKenna, 7,641; W. A. McLardy, 8,067; R. S. McLaren, 9,434; A. McManus, 16,834; R. Minler, 16,026; D. H. Molineux, 7,555; R. G. Moses, 7,222; R. C. Parr, 18,172; J. T. Pasch, 6,035; L. R. Purdy, 7,008; B. Quesnelle, 14,766; H. J. Radek, 10,081; R. Rajca, 6,637; J. M. Rishaur, 6,332; W. N. Robertson, 8,401; L. E. Rodden, 7,402; R. F. Roelofson, 8,314; H. W. Rutledge, 19,378; A. Sabharwal, 10,339; R. R. Scott, 6,390; A. G. Sharp, 6,669; B. V. Shouldice, 11,975; B. Smith, 8,952; P. L. Smith, 20,730; R. W. Smith, 8,926; T. G. Smith, 9,170; G. C. Spoor, 8,754; D. J. Stainrod, 9,091; G. Stead, 15,269; J. C. Steele, 9,152; E. G. Stewart, 6,248; B. Stoddart, 9,761; J. R. Stone, 7,237; T. Stone, 7,019; J. A. Stoneham, 6,982; K. W. Street, 10,093; J. Thatcher, 12,363; A. R. Thompson, 6,215; E. G. Unsworth, 13,727; J. G. Van Noggeren, 7,344; W. Vizniowski, 7,967; D. J. Walker, 8,758; F. G. Wall, 14,621; J. Wallage, 9,047; R. A. Walters, 8,910; K. H. Wang, 6,812; A. A. Warner, 7,860; D. Warriner, 7,511; R. S. Watt, 6,078; D. J. Way, 8,170; F. G. Webb, 10,810; B. F. Webber,

MINISTRY OF CONSUMER AND COMMERCIAL RELATIONS - Continued

13,067; D. T. Wilson, 8,511; Accounts under \$6,000 - 1,318,985.

Other Payments (\$52,482,951)

Materials, Supplies, etc. (\$24,061,146):

Abso Blue Prints Ltd., 248,441; Antares Electonics, 34,135; ASAP Computer Products Ltd., 33,668; Babbco Office Services Ltd., 94,455; Barber-Ellis Division of Barbecon Inc., 55,156; Beaumark Investments Inc., 77.037; Bell Canada, 677.791; Bell & Howell Ltd, 59,484; Calcomp Canada Inc., 81,758; Canada Post Corporation, 1,118,595; Canadian Trotting Association & Canadian Standardbred Horse Soc., 68,118; Captain Copy, 45,321; Chartwell I.R.M. Inc., 112,550; Clappison Veterinary Services, 38,205; Compatible Business Systems, 62,875; Computerland, 230,206; Comterm Inc., 209,880; Consolidated Micrographics, 35,233; Croydon Furniture Systems Inc., 97,982; Datakeeper Products Inc., 43,621; Diversified Business Communications Ltd, 198,996; Drake Productivity Centre, 34,532; Entre Computer Centre, 215,423; Epson Canada Limited, 131,341; Future Executive Personnel, 31,400; Global Upholstery Company Ltd, 110,526; Grand & Toy Limited, 63,941; Hamilton Computer Sales & Rentals, 50,918; Harts Upholstered Products Co. Ltd, 38,439; James F. Hickling Management Consultants Ltd, 30,000; Inter-City Papers Limited. 96.658: Intergraph Systems Ltd, 248,564; Robert Johnston Office Equipment Limited, 35,415; Kodak Canada Inc., 245,419; Lederman & Associates Ltd, 47,450; Lee Data Canada Inc., 111,800; Liquor Control Board of Ontario, 404,436; Arthur D. Little of Canada Limited, 32,867; 3M Canada Inc., 312,876; Management Board of Cabinet, 237,537; MCW Computers Ltd, 30,798; Metropolitan Toronto Police, 42,973; Meti Telecommunication Installations Inc., 36,985; Micropublishing Services Canada Ltd, 67,150; M.I.C.R. Systems Ltd, 41,234; Ministries: Agriculture & Food, 153,975; Attorney General, 1,375,161; Government Services, 8,108,924; Office Responsible for Native Affairs, 37,878; Transportation and Communications, 107,874; Mohawk Data Sciences Canada Ltd, 383,289; Mohawk Equine Service, 50,618; Motorola Information Systems Ltd, 44,595; Multifax Communications Corp., 74,600; Office Equipment Co. of Canada Ltd, 30,323; Ogivar Inc., 32,956; Olivetti Canada Limited, 189,983; The Ontario Jockey Club, 40,079; Pitney Bowes, 34,062; Planned Computer Systems Ltd, 37,476; Price Waterhouse Management Consultants, 687,184; Prior & Prior Associates Ltd, 44,885; Pro-Art Graphics Ltd, 39,927; Public Good, 39,766; Purolator Courier Ltd., 125,355; R.A.K.K. Business Systems, 41,401; REFF Incorporated, 31,675; Savin Canada Inc., 62,672; Stevenson, Kellogg, Ernst & Whinney Management Consultants, 155,340; Sydney R. Stone & Co. Limited, 32,888; Thorn (Division of Thorn Press Ltd.), 34,529; Tulsa Computer Products Ltd., 43,001; Versatile Computer Products (A Division of CRT Computer Systems Ltd.), 74,727; Victor Office Services Ltd., 64,614; Walker & Sinclair Consulting Group, 32,000; Wang Laboratories (Canada) Limited, 110,951; R. F. Webb Corporation Ltd., 34,000; Withers Data Systems Limited, 33,234; Woods Gordon Mangement Consultants, 45,847; XEROX Canada Inc., 512,065; Accounts under \$30,000

Less: Recoveries from other Ministries (\$92,809):

Ministry of the Attorney General, 230; Ministry of Revenue, 49,953; Ministry of Skills Development, 35,634; Ministry of Transportation and Communications, 6,992.

Grants, Subsidies, etc., (\$28,421,805):

Horse Racing and Breeding Improvement Program, (\$28,247,530):

Tax Sharing Arrangement, (\$21,432,206):

Barrie Raceway Holdings Ltd., 282,800; Belleville Agricultural Society, 61,900; Clinton Raceway, 36,800; Dresden Agricultural Society, 178,242; Flamboro Downs Holding Ltd., 786,050; Goderich Trotting and Agricultural Association, 26,150; Hanover Bentnick and Brant Agricultural Society, 78,000; Kingston Park Raceway, 200,750; Learnington District Agricultural Society, 82,500; Ontario Harness Horsemen's Association, 24,955; The Ontario Jockey Club, 9,081,631; Orangeville Raceway (Ontario) Inc., 310,250; Ontario Sire Stakes Publicity and Promotion Program, 315,000; Peterborough Raceway Association (Ontario) Ltd., 18,016; Quarter Racing Owners of Ontario Inc., 2,793; Rideau Carleton Raceway, 339,600; Standard Sire Stakes, 5,025,381; Sudbury Downs Holdings Ltd., 196,950; Thoroughbred Sire Stakes, 2,539,406; University of Guelph, 266,932; Western Fair Association, 410,900; Windsor Raceway Holdings Ltd., 981,150; Woodstock Agricultural Society, 48,500; Woolwich Agricultural Society, 137,550. Racetracks Assistance, (\$6,815,324):

Barrie Raceway Holdings Ltd., 71,770; Clinton Kinsmen Raceway, 13,214; Dresden Agriculture Society, 37,320; Federation of Ontario Racetracks Marketing Inc., 1,137,792; Flamboro Downs Holdings Ltd., 253,487; Goderich Trotting & Agricultural Association, 23,000; Hanover Bentnick & Brant Agricultural Society, 16,807; Kingston Park Raceway, 72,790; Learnington Raceway, 7,362; Ontario Jockey Club, 4,552,512; Orangeville Raceway (Ontario) Inc., 140,932; Quinte Exhibition & Raceway (Belleville), 8,234; Quarter Racing Owners of Ontario Inc., 400; Rideau

PUBLIC ACCOUNTS, 1987-88

MINISTRY OF CONSUMER AND COMMERCIAL RELATIONS - Concluded

Carleton Raceway, 48,073; Sudbury Downs Holdings Ltd., 67,527; Western Fair Association, 71,646; Windsor Raceway Inc., 163,028; Woodstock Agricultural Society, 64,228; Woolwich Agricultural Society, 65,202.

Other Grants, Subsidies, etc. (\$174.275):

Consumer Association of Canada. 60,000; Rembrandt Homes Compensation. 111,975; Accounts under \$30,000 - 2,300.

Statutory (\$205,183)

Minister's Salary (\$28,743)

Hon. William Wrye	September 29, 1987 to March 31, 1988	14.529
Hon. Monte Kwinter	April 1, 1987 to September 28, 1987	14.214

Parliamentary Assistant's Salary (\$8,880)

R. Haggerty	September 29, 1987 to March 31, 1988	4.489
S. Offer	April 1. 1987 to September 28, 1988	4.391

Special Purpose Accounts (\$167,560)

Security Bond Forfeitures (\$100.000)	
The Consumer Protection Act	
The Motor Vehicle Dealers Act	
The Real Estate and Business Brokers Act	
The Bailliffs Act	
Foreign Lands Deposits	
Unclaimed Monies	
Contract Security Deposits	

Summary of Expenditure

Voted		
Salaries and Wages	68.478.422	
Employee Benefits	11.288.683	
Travelling Expenses	2,639,649	
Other Payments	52.482.951	
Statutory		134,889.705 205.183
Total Expenditure, Ministry of Consumer and Commercial Relations		\$135.094,888

MINISTRY OF CORRECTIONAL SERVICES

Hon. David Ramsay, Minister

DETAILS OF EXPENDITURE

Voted

Salaries and Wages (\$257,525,699)

Temporary Help Services (\$1,734,564):

Caps Nursing Service, 91,284; Courtney Personnel Inc., 43,414; June Greene Placement, 34,834; Kelly Services Ltd., 44,820; Manpower Temporary Services, 55,870; Office Overload, 43,433; Professional Nursing Services, 105,827; Staffing Consultants, 50,585; Temporarily Yours, 166,290; Tosi, 60,396; VS Services Ltd., 48,671; Management Board of Cabinet, 743,467; Accounts under \$30,000 - 245,673.

Employee Benefits (\$39,457,799)

- Payments to the Treasurer of Ontario re: Canada Pension Plan 3,402,127; Group Insurance, 446,016; Long Term Income Protection, 2,170,745; Ontario Health Insurance Plan, 3,803,338; Supplementary Health and Hospital Plan, 1,866,491; Dental Plan, 1,431,422; Public Service Superannuation Fund, 11,391,165; Superannuation Adjustment Fund, 2,328,208; Teachers' Superannuation Fund, 111,373; Teachers' Superannuation Adjustment Fund, 18,521; Unemployment Insurance, 6,115,277.
- Other Benefits Maternity Leave Allowance, 413,663; Attendance Gratuties, 844,964; Severance Pay, 1,445,655; Death Benefits, 41,434; Volunteer Exit Opportunity, 1,150,398.

Workers' Compensation Board, 2,102,601.

Payments to other Ministries, agencies and employees re various benefits, 374,401.

Travelling Expenses (\$4,003,442)

Hon. D. Ramsay, 12,720; Hon. K. A. Keyes, 7,063; R. M. McDonald, 7,705; T. R. Adamo, 10,920; B. Allison, 6,156; L. E. Anthony, 6,035; G. Antonacci, 6,052; G. A. Bate, 8,601; J. A. Benoit, 7,621; A. M. Bentley, 9,165; D. F. Berry, 8,968; G. M. Blais, 10,871; D. H. Bolton, 9,009; C. J. Bourgeois, 18,344; G. Brierley, 19,632; M. Briks, 12,402; G. Calverley, 8,695; J. A. Cassidy, 7,527; G. Chasson, 6,512; L. Chevrier, 6,928; G. A. Ching, 6,470; M. W. Chitra, 9,069; D. W. Clayton, 6,418; G. M. Cote, 11,776; V. J. Crew, 8,419; R. A. Cuthbert, 6,073; E. J. Dean, 13,408; W. C. Dick, 6,394; R. A. Dickson, 6,267; P. A. Downing, 7,873; G. Drever, 8,108; A. J. Dunbar, 7,666; R. Fletcher, 9,855; S. Fox, 7,406; J. E. Fraser, 11,044; G. Gavrell, 12,601; R. Gordon, 6,080; J. Hall, 7,844; R. T. Hancey, 18,143; J. Hatfield, 9,229; H. R. Hawkins, 9,620; S. P. Henriksen, 9,616; A. G. Hooson, 12,556; E. Hrynyshyn, 11,848; R. Hudd, 6,590; P. W. Humphries, 6,839; J. Hutton, 8,214; J. Jackson, 8,102; K. Jensen, 9,217; B. A. Johnston, 7,651; M. C. Julian, 8,195; C. Kakegamic, 18,887; B. J. Keel, 6,371; B. N. Kendall, 9,135; M. A. Kirkwood, 8,830; C. L. Klassen, 8,798; W. Koluk, 6,546; J. Korol, 8,319; W. Lacharity, 18,866; K. Lee, 11,162, I. Lendvay, 16,303; E. Levack, 7,830; Z. Lewis, 10,089; R. Lundy, 7,226; W. Ma, 7,594; D. R. Maben, 6,011; H. F. Maclellan, 7,021; M. Macleod, 6,641; N. March, 9,223; C. D. Marcotte, 6,885; S. Maskerine, 7,376; T. McCarron, 6,016; D. W. McKillop, 15,073; W. N. McLeod, 9,207; M. Miller, 8,199; A. Moffat, 12,268; S. A. Morin, 6,982; R. Muller, 6,266; M. E. Nicholson, 6,506; R. A. Nuttall, 12,757; J. T. O'Brien, 15,070; D. M. Page, 10,112; W. E. Peters, 11,088; D. G. Pinnegar, 10,252; R. B. Rankine, 7,618; J. Richter, 6,199; B. E. Riddock, 8,289; P. C. Rhines, 6,263; A. J. Roberts, 9,487; S. Robertson, 7,908; W. Roy, 8,684; S. Shoom, 9,318; R. V. Smith, 6,036; W. Smith, 7,140; D. R. Spencer, 6,722; G. A. Tayles, 7,689; W. J. Taylor, 7,283; G. F. Tegman, 9,673; K. Tettmar, 6,855; W. B. Thomas, 8,140; W. R. Tilden, 10,690; D. D. Timleck, 7,978; A. D. Ward, 8,880; M. Wasylyk, 9,197; J. V. Whibbs, 6,693; L. V. White, 15,288; S. Wickett, 6,347; R. Wiechers, 12,518; C. P. Williams; 6,599; R. K. Wong, 8,413; M. Zbar, 7,234; Accounts under \$6,000 -2,991,875.

Other Payments (\$100,723,062)

Materials, Supplies, etc. (\$102,154,951):

A and R General Auto Repairs Ltd., 36,968; Accel Electrical Contractors Ltd., 50,586; Acord, 69,136; Admiral Sanitation Ltd., 164,843; Aequitas Inc.-Kitchener House, 265,845; Afcan Enterprisors Limited, 88,611; Ainsworth Electric Co. Ltd., 30,941; Alcohol and Drug Concerns Inc., 84,131; Alternatives-Ccadaow, 45,000; Alternatives For Youth, 40,712; Alton Shoe Company Ltd., 138,538; Anchor Textiles Ltd., 96,252; Anderson Group Home, 32,076; Andrews Electric Ltd., 39,628; Ault Dairies, 197,423;

MINISTRY OF CORRECTIONAL SERVICES - Continued

- Bailey & Linklater Ltd., 48,328; Bamford Produce Co., 31,290; Dr. J. S. Bakty, 39,174; Beatrice Foods Ontario Ltd., 501,209; Bell Canada, 1,906,432; Carl Bell, 43,565; Belleville City Police Force, 34,725; Belleville Youth House, 223,722; Best Universal Locks Ltd., 32,237; Binajchnuk Endahjik, 88,786; Black Creek Venture Group, 83,844; Bob Walker Screen Supplies Ltd., 36,705; Boehmers, 30,017; Bradshaw-Stradwick 1979 Inc., 159,590; Brama Manufacturing Inc., 126,679; Brampton Hydro, 189,775; Brantford Hydro, 65,908; Brighton Laudry Limited, 60,689; Brock & Buell House Inc., 196,614; Burban Air Systems Limited, 33,339; Burgess Computer Services Inc., 164,845; Burgess Wholesale 1978 Ltd., 161,240; Burns Meats, 43,388; Business Computer Centre Inc., 138,854; Dr. Maurice R. Butchey, 58,278; Buttcon Limited, 74,322;
- Cal International, 67,038; Cambridge Hydro, 30,513; Calman Painting & Decorating Ltd., 34,388; Cambridge Towel Corp., 121,889; Campbell Chevrolet Ltd., 30,124; Campbell Lewis Mgmt. Consultants, 51,533; Canada Packers Ltd., 417,244; Canada Post, 383,282; Canadian National Institute for the Blind, 32,662; Canadian Tire Acceptance Ltd., 100,125; Canteen of Canada Limited, 643,902; Caps Nursing Service, 51,184; Caramy Knitting Mills Ltd., 54,195; Carolyn Carew, 35,413; Cashway Building Centres, 35,725; Changing Ways, 47,372; Chartwell IRM Inc., 273,230; Chatham-Kent Community & Family Service, 41,050; Dr. H. R. Ciesler, 37,301; Cincom Systems of Canada Ltd., 571,200; Clark House Alternatives for Youth, 429,894; Clarke Institute of Psychiatry, 198,849; CN Telecommunications, 62,205; Cobi Foods Inc., 39,217; Coburg P.U.C., 60,565; Colgate Palmolive Ltd., 39,736; Commercial Plastics & Supply Co., 45,830; Community Development Enterprizes, 33,624; Community Justice Alternatives of Durham, 32,780; Community Justice Initiatives, 75,486; Community Liason Services, 63,425; Community Oriented Sentencing, 59,200; Community Resource Services-Halton, 100,395; Computer Aid Accessories, 31,412; Computerland, 255,479; Dr. Wayne Connelly, 58,935; Dr. M. Connery, 36,089; Connor Group Homes, 62,858; Dr. W. H. Coons, 35,597; Consumer's Gas, 694,796; Corner Stones Group Home Ltd., 97,901; Corporate Foods Limited, 450,001; Correctional Services of Canada, 126,361; Country Foods Canada Inc., 628,373; CP Express, 51,596 Crimminal Justice Congress, 36,930; Croydon Furniture Systems Inc., 148,104; Cuthbert House, 437, 428;
- Dale & Co. Ltd., 133,692; Dalex Co. Ltd., 50,347; Dalmar Foods, 207,553; Daltoco Electric & Supply, 36,070; Danhart Sheet Metal Contractor, 85,377; Data General Canada Ltd., 234,702; Dave's Wholesale & Jobbers Ltd., 177,977; Davis Distrubuting Ltd., 34,576; Dawn Patrol Group Homes Inc., 356,727; Dearborn Chemical Co. Ltd., 34,918; Deli-Delite Meat Products Ltd., 34,725; Dellcrest Children's Centre, 530,577; Dellcrest Family Assistance, 41,689; Dr. S. M. Dennis, 85,717; DGS Group, 42,161; Dictaphone Canada Ltd/Ltee, 38,523; Diversey-Wyandotte Inc., 153,868; Dominic Bellissimo, 43,651; Dominion Textile Co. Ltd., 34,3173; Drummond McCall and Co. Ltd., 30,486; Dr. P. A. Dubelsten, 103,890; Duncan Developments Inc., 63,450; Dunsdon Food Products Ltd., 74,208; Durham Region Family YMCA, 107,000; Durham Telephones Ltd., 43,855; Durhamcrest Community Resource Centre, 302,934; Durhamdale Incorporated, 398,733;
- Eagle Farm Equipment, 37,335; East York Children's Residence, 38,060; Elizabeth Fry Society Brampton, 232,680; Elizabeth Fry Society Hamilton, 247,379; Elizabeth Fry Society Majorie Amos House, 244,920; Elizabeth Fry Society McPhail House, 163,859; Elizabeth Fry Society Sudbury, 34,120; Elizabeth Fry Society Peel-Halton, 88,766; Elizabeth Fry Society Toronto, 241,308; Entre Computer Centre, 411,829; Eplett Dairies Company Ltd., 118,977; Eric Craig Custom Operators, 41,409; City of Etobicoke, 68,546; Etobicoke Hydro, 279,820;
- Falcon Tool And Mould, 36,891; F.F.P. Office Environments Ltd., 89,442; Falconhurst, 30,195; Family Counselling Centre-Sarnia, 33,590; Family Service Association of Metro Toronto, 52,656; Family Services-Richmond Hill, 85,948; Fergusson House, 202,001; Findlay Foods Kingston Ltd., 31,996; First Choice Building Mtn., 46,510; Dr. Robin Fishburn, 37,400; Food Service of Canada, 93,723; Frapes Foods Products Ltd., 79,651; Freda's Originals, 123,089; Frontier College, 33,600;
- G & B Halfway House, 69,456; G & G Sheet Metal Ltd., 47,156; P. D. Gatfield, 53,853; G A Hardie and Co. Ltd., 137,051; G C Duke Equipment Ltd., 37,730; G H Wood & Co. Ltd., 48,288; Gainers Inc., 31,910; Galbraith Bail Residence, 223,300; Nancy Galloro, 32,500; Gamble Robinson Ltd., 41,493; Gay Lea Foods Co-Operative Ltd., 38,037; General Maintenance Contractors, 48,564; George Courey (Canada) Inc., 50,546; Gifford Contract Homes Ltd., 363,986; Dr. D. W. Gilchrist, 30,023; Ginn Mclean Hardware Co. Ltd., 42,855; Glengarry-Prescott-Russel Community Corrections, 33,651; Global Upholstery Company Limited, 168,085; Golden Bay Sportswear Ltd., 100,529; Golden Opportunity Youth Res., 363,840; Goodhost Foods, 145,872; Gordon Trailer Sales & Rentals, 36,594; Grand & Toy Ltd., 59,314; Grand National Trouser Inc., 220,011; Gray Couch Lines Ltd., 151,719; City of Guelph, 143,160; Guelph Hydro, 271,040; Guillevin International, 128,680; Gus Amodeos Produce Ltd., 91,999; Gwilliam Place, 350,333;

MINISTRY OF CORRECTIONAL SERVICES — Continued

- H Fine And Sons Ltd., 197,248; Halton Hill Conference Centre, 37,611; Hamilton Hydro, 150,560; Glen Hamilton Phd., 32,010; Harco Co. Ltd., 42,527; Harmony House Inc., 70,709; Harvey Krotz Limited, 38,385; Healthco (Canada) Ltd., 32,908; Hendler's Enterprises Inc., 95,353; Henwood Group Homes, 273,426; Hickson-Langs Supply Co., 1,214,760; Hoffman And Hollands Inc., 32,031; Homesteak House, 54,056; Honeywell Ltd., 31,673; Horizon House Inc., 51,034; Howlett Graffran Inc., 40,462; Dr. S. W. Hrab, 41,600; P. Hryniuk, 32,901; Hudson's Bay Wholesale, 33,067; Huron County Board of Education, 31,685; Hutchinson Smiley Limited, 73,743;
- IBM Canada Ltd., 47,145, ICC Reprographics Ltd., 42,796; ICG Liquid Gas Ltd., 548,740; Ideal Food Service Equipment, 97,720; Imperial Oil Ltd., 85,365; Imperial Tobacco Products Ltd., 297,378; Indian Friendship Centre, 51,815; Industrial Property Services, 67,198; Ininew Friendship Centre, 412,343; Inst. of Psychotherapy Ltd., 55,597; Instutional Foodservice Supply, 77,001; Interfac Inc., 33,360; Integrated Protection Inc., 190,001; Inter City Papers Limited, 45,832;
- J C Rogers Refrigeration Ltd., 45,067; J & D Flanagan Sales & Distrib., 84,904; J. M. Schneider Inc., 212,519; Jack Watson Sprots Inc., 57,266; Jacobs Farms Ltd., 72,478; J Gallagher Consulting Co., Ltd., 32,049; John Forsyth Company, 174,770; John Howard Societies: Hamilton, 57,335; Kingston, 103,300; London, 32,052; Metro Toronto, 237,158; Peel, 92,495; Sarnia, 39,855; St. Catharines, 265,749; Sault St. Marie, 100,750; Thompson House, 293,507; Victoria/Haliburton, 50,745; County of Waterloo, 110,391; Windsor, 38,254; Joy Plastics of Canada, 48,582; Joyce Furniture Inc., 116,188;
- K-M Security System, 40,878; K-W Counselling 42,800; K-W Food Services Ltd., 132,528; Kairos Community Resource Ctr., 455,096; Kennedy Ford, 46,593; Kent Tile & Marble Co. Ltd., 41,402; Kent Volunteers in Corrections, 72,430; Dr. R. Keogh, 42,038; Kent Chemical Industries Inc., 39,177; City of Kingston, 46,260; Kingston Drop-In Centre, 501,834; Kodak Canada Ltd., 49,696; Michael M. Kopsa, 30,559;
- La Fraternite, 218,283; Lancaster Mix and Welch In Trust, 45,075; Lang & Smith Builders Supplies, 87,441; Leeds Grenville Community Corrections, 46,042; Leeds Grenville Youth Custody, 199,800; Lester Foods Ltd., 34,941; Lewis Bakeries Ltd., 68,754; Lipson's Stores Ltd., 47,677; London Public Utilities, 173,183;
- MacDonald-Westburne Electric Ltd., 33,124; MacIver and Lines Ltd., 443,534; MacMillan House, 233,774;
 Macphail House, 59,941; Madeira House, 565,304; Maher Shoes Ltd., 455,525; Maison-Decision-House, 184,882; Maison P C Bergeron House 208,236; Maison P C Bergeron Youth Residence, 148,166; Management Board of Cabinet, 219,389; Maple Lodge Farms Ltd., 34,130; Marathon Equipment Ltd., 46,288; Marathon/Herron Bay Correctional Committee, 40,480; Maragret Dress, 36,507; Martech Systems Inc., 49,789; Maruo De Lorenzi, 31,721; Maxima Computer Task Group Ltd., 44,810; Maxon Computer Systems Inc., 222,030; McCleave International, 40,130; McKeen Brothers Motors, 72,322; MCW Computers Ltd., 542,988; Medivest Services Ltd., 32,838; Mennen Co. Ltd., 31,087; Mertineet Group Homes Ltd., 40,041; Metal Koting, 214,668; Metro Toronto & York Bail Project, 344,277; Metro Volunteer Placement Co-ordinators Inc., 45,919; Middle Way Management Ltd., 150,183; Milton Hydro, 326,417; Ministries: Attorney General, 153,521; Government Services, 4,705,056; Health, 686,135; Solicitor General, 361,645; Mitsubishi Canada Ltd., 41,447; Dr. F. G. Montfort, 39,316; Mooring Lodge, 439,473; Morton Youth Services, 49,666; Mother Parkers Foods Ltd., 51,840; Motorola Ltd., 125,883; MSA Canada, 128,907; MSE Engineering Ltd., 43,067; Dr. W. Mueller, 41,240; Munro Meats, 41,413; R. A. Murray, 34,775; Mutual Support Systems, 61,312;
- National Grocer Ltd., 52,534; Native Canadian Centre of Toronto, 93,525; Native Community Corrections, 50,147; Dr. D. W. Neale, 68,980; Nee-Chee Friendship Centre, 166,952; Nedco-Div. Westburne Industrial Enterprises, 49,872; New Beginings Essex County, 443,304; New Leaf Living and Learning Together, 52,489; Nickel Centre Residence for Girls, 125,911; Northern College of Applied Arts & Technology, 48,794; Northern Communication Service, 52,041; Northern Telephone Ltd., 77,336; Northumberland Locksmith, 68,640; Norwich Fertilizers Inc., 35,078; Nottawasaga Inn, 33,854;
- Office Equipment Co. Can. Ltd., 176,305; Olympia Business Machines Ltd., 38,617; Onesimus Community Resource Centre, 222,596; Onex Packaging Inc., 195,797; Ontario Chrysler (1977) Ltd., 39,049; Ontario Family Guidance Ctr., 210,095; Ontario Glove Mfg. Co. Ltd., 38,867; Ontario Hydro, 378,863; Ontario Native Council for Justice, 61,002; Ontario Native Women's Association, 156,475; Operation Springboard, 1,691,136; Organization Metrics, 31,342; Ottawa-Carleton CSO, 96,237; City of Ottawa, 36,377; Oxford Assoc. of Volunteers in Corr., 46,892;
- Paitich, Dr. D., 47,271; Dr. James J. Parisi, 36,246; Parkway Sales (Waterloo) Ltd., 47,029; Parnell Foods Limited, 622,865; Peel Region, 73,011; Pembroke & Area Community Correctional Council, 56,410;

MINISTRY OF CORRECTIONAL SERVICES — Continued

Peterborough Information & Volunteer Bureau, 49,639; Petro Canada Products, 142,345; P H A Industries Limited, 167,857; Pine Hill Youth Residence, 99,540; Pines Community Resource Centre, 51,605; Pinewood Park Motor Inn, 50,180; Pinkerton's of Canada Ltd., 76,122; Pitney Bowes, 83,021; Polaris Computer Systems Ltd., 106,029; Polaroid Canada Inc., 198,317; Alexander Polgar, 36,000; Portage Program for Drug Dependency, 1,431,155; Porter Place Inc., 49,156; Dr. J. K. Pownall, 78,773; Powwow Places Inc., 58,646; Dr. N. E. Price, 52,389; Dr. D. A. Prince, 51,149; Price Daxion, 296,028; Prince Edward Corr. Advisory, 32,474; Professional Nursing Services, 75,659; Dr. G. G. Prowse, 70,837; Purolator Courier Ltd., 117,831;

Quinte Meat Products Ltd., 718,086; Quinte Vocational Assessment, 42,796;

- R A Doran Clothing Stores Ltd., 325,205; Dr. L. Ralley, 200,050; Randy Dowling Produce Co. Ltd., 52,266; Raoul Wallenberg Ctrs., 338,251; Ray of Hope Incorporated, 407,491; RCA Ltd., 261,784; Reaching Out Inc.,-Windsor, 85,006; Receiver General for Canada, 78,508; Red Lake Indian Friendship Centre, 254,983; Redpath Sugar, 35,979; Reed Stenhouse Ltd., 70,905; Reff Inc., 141,246; Reid's Dairy Co. Ltd., 47,164; Revelations Group Homes Inc., 220,051; Richards Mechanical Services, 32,128; Ricoh Corporation (Canada) Ltd., 124,128; Rideau Meats, 33,763; Riverdale Hospital, 171,387; Riverview House, 108,922; R. J. R. MacDonald Inc., 1,253,163; Robert Periard Electrique, 38,334; Robichaud House, 117,700; Robinson House Inc., 188,776; Rocamora Brothers Ltd., 71,345; Peter S. Rockman, 109,527; Roebuck Home, 260,443; Roma Restaurant Supply Ltd., 120,229; Rothman's Benson & Hedges Inc., 108,469; Rowe Farms Meat, 47,712; Royal Ottawa Hospital, 75,000; Royal York, 33,032; Ruddy Electric Co., 42,929; Ruffell Construction Limited, 56,828; Dr. Richard Russek, 38,475; Russell Steel Inc., 33,494;
- S & K Jobbers, 34,925; S. L. Business Equipment Ltd., 105,427; S. W. Fleming Ltd., 73,019; Safety Supply Co., 63,576; Sainthill Levine Uniforms Canada, 174,561; Sal Simone Wholesale Fruit & Vegetables, 37,204; Salvation Army, 773,741; Salvation Army Barrie, 44,530; Salvation Army Bunton Lodge, 125,497; Salvation Army Canada East, 342,460; Salvation Army Chaudier House, 289,554; Salvation Army Ellen Osler, 224,096; Salvation Army Etobicoke Temple, 31,260; Salvation Army Kawartha House, 226,390; Salvation Army Rebekah House, 47,550; Salvation Army Riverside House, 246,214; Salvation Army Victoria House, 207,643; Salvation Army Calvert House, 198,773; Salvation Army Sherbourne House, 417,994; Sandy Ross Drywall & Acoustics, 38,159; Sanitary Products Co. Ltd., 55,441; Sault Ste. Marie PUC, 30,493; Savin Canada Inc., 154,706; Saxony Sales, 61,619; Dr. R. J. Scandiffio, 36,637; Scarborough Public Utilities, 197,942; Schreiber-Terrace Bay Comm. Corr., 38,863; Scott Paper Ltd., 47,555; Securiton Canada Inc., 43,011; Seneca College, 31,016; Sharp Electronics of Canada Ltd., 77,108; Shell Canada Ltd., 105,529; Dr. Abe Shedletzky, 40,025; Dr. R. Sheppard, 41,350; Sherwood Windows Ltd., 211,469; Dr. G. Sim, 35,578; Simcoe District Co Op Service, 37,510; Simcoe Hydro, 57,479; Sleepmaster Limited, 112,314; Cyril B Smith Electric Ltd., 36,046; Smith Home, 66,880; Southern Supplies Ltd., 57,175; Spinrite Yarn & Dyers Ltd., 39,843; Sports Equipment of Toronto Ltd., 56,765; St. David's Youth Residence, 178,301; St. John Ambulance-Ontario Council, 39,702; St. Joseph Printing Ltd., 102,688; St. Lawerence Foods, 130,171; St. Leonard's Society-Egerton, 186,162; St. Leonard's House Trenton Inc., 212,400; St. Leonard's House (Luxton Ctr.), 270,243; St. Leonard's House - London, 60,150; St. Leonard's Society-Brantford, 420,917; St. Mary's General Hospital, 64,027; St. Phillips Community Resource Centre, 121,772; Stacey Brothers, 137,688; Stan Cohn Produce Distributors, 69,933; Stanford House Community Resource Centre, 325,250; Starkman Surgical Supply Ltd., 56,235; Steelgate Security Products Ltd., 63,807; Steen's Dairy Ltd., 146,950; Dr. E. A. Stasiak, 33,551; Stelco Inc., 267,089; Stewart Homes, 61,023; Stonehenge Therapeutic Community, 318,864; Storage-Plus Systems Ltd., 107,517; Carol Stoveken Consulting, 33,900; Strano Foods Ltd., 60,746; Street Haven At The Crossroads, 55,250; Streetlinks, 69,210; Strolis Strictly Kosher Foods, 60,212; Strongbar Industries Inc., 164,479; Sudbury Hydro, 65,667; Summit Food Distributors Inc., 53,068; Superior Propane Inc., 66,902; Syntex Diagnostics, 32,053;
- T A Patterson & Associates, 93,935; Telecommunications Terminal Systems, 50,837; Texaco Canada Inc., 44,834; Thorold Hydro, 71,549; City of Thunder Bay, 57,894; Thunder Bay Hydro, 93,590; Thunderbird Friendship Centre, 37,742; Toronto Bail Program, 314,311; City of Toronto, 44,748; Toronto Hydro, 87,477; Toronto Kitchen Equipment Ltd., 32,794; Totten Sims Hubicki Assoc., 39,994; Trab Training Inc., 50,750; Trafalgar Medical Clinic, 75,903; Transition Group Inc., 39,907; Trillium Footwear Co. Ltd., 96,234; Turco Tile Limited, 30,756;

Union Gas Ltd., 1,127,158; United Co-Operatives of Ontario, 30,726; Unitized Manufacturing Ltd., 100,084;

Van's Produce Ltd., 48,424; Dr. G. B. Vanallen, 60,676; Victor P Juskey DDS, 62,765; Viking Houses, 538,212; Volunteer Probation/Parole Officers' Association, 37,656; Vout Welding & Fabricating Ltd., 62,465; VS Services Ltd., 738,045;

MINISTRY OF CORRECTIONAL SERVICES - Concluded

Wal	lkworth Lumber Co. Ltd., 119,568; W J Stelmaschuk & Associates Ltd., 476,105; Waterloo Bedding Co.
	Ltd., 376,541; Wayside Community Resource Centre, 285,805; Wayside House of Hamilton, 53,808;
	Weagant Farm Supplies Ltd., 87,111; Westburn Electric Supply Ltd., 41,967; Westbury Hotel, 30,813;
	Western Grocers Ltd., 38,763; Weston Bakeries Ltd., 140,580; Whitestone Place, 177,887; William Neilson
	Dairy, 71,336; William Proudfoot House, 255,194; Willsie Sunnyview Farms, 32,037; Wilson Hollow Metal
	Sales Ltd., 60,211; Wycliffe Booth House, 995,338; Wycliffe Booth Rebekah House, 128,376;
Xer	rox of Canada Ltd., 590,657:

Young Dr. D. H., 34,799; Youth in Conflict with the Law, 106,029;

Zed Data Leasing Corp., 52,285; I. Zucker, 149,040;

Accounts under \$30,000 - 23,652,463.

Grants, Subsidies, etc. (\$1,052,323):

Grants to Persons (\$50,595):

Compassionate Allowances — Sundry Person's, 33,207; Rehabilitation Assistance — Sundry Person's, 17,388;

Grants to Non-Commercial Institutions (\$423,378):

Elizabeth Fry Societies, 72,000; John Howard Society of Ontario, 97,000; Ontario Native Council on Justice, 37,878; Salvation Army, 115,000; Accounts under \$30,000 --- 101,500;

Grants to Compensate for Municipal Taxation (\$578,350):

City of Etobicoke, 73,050; Corporation of the City of Hamilton, 30,900; Guelph, 53,175; Accounts under \$30,000 - 421,225;

Less: Recoveries from other Ministries (\$2,484,212):

Community and Social Services, 163,607; Government Services, 183,168; Health, 162,673; Natural Resources, 142,069; Skills Development, 169,709; Solicitor General, 55,951; Transportation and Communication, 1,568,189; Accounts under \$30,000 - 38,846.

Statutory (\$14,528)

Minister's Salary (\$14,528)

Summary of Expenditure

Total Expenditure, Ministry of Correctional Services	\$401,724,530
Statutory	401,710,002 14,528
Other Payments	
Travelling Expenses 4,003,442	
Employee Benefits	
Salaries and Wages 257,525,699	
Voted	

MINISTRY OF CULTURE AND COMMUNICATIONS

Hon. L. Oddie-Munro, Minister

DETAILS OF EXPENDITURE

Voted

Salaries and Wages (\$26,342,573)

Temporary Help Services (\$340,629):

Linda Kaye & Associates Ltd., 93,065; Management Board of Cabinet, 60,748; Quest Consultants, 42,855; Accounts under \$30,000 - 143,961.

Less: Recoveries from Other Ministries and agencies (\$127,365).

Employee Benefits (\$4,001,955)

- Payments to the Treasurer of Ontario re: Canada Pension Plan, 377,441; Dental Plan, 137,314; Group Insurance, 48,745; Long Term Income Protection, 214,323; Ontario Health Insurance Plan, 345,476; Supplementary Health and Hospital Plan, 170,126; Public Service Superannuation Fund, 1,150,193; Superannuation Adjustment Fund, 219,423; Unemployment Insurance, 637,131.
- Other Benefits Attendance Gratuities, 107,709; Maternity Benefits, 75,512; Severance Pay, 245,000; VEO Option 1, 171,090; VEO Option 2, 58,500.

Workers' Compensation Board, 51,321.

Less: Recoveries from Other Ministries, 7,349.

Travelling Expenses (\$1,245,103)

Hon. L. Oddie-Munro, 12,115; D. P. Silcox, 22,392; G. Bannon, 7,025; J. Barker, 16,087; J. Barlow, 10,598; J. W. Bell, 7,092; N. A. Best, 6,493; V. W. Bielski, 21,193; I. Birnie, 6,385; J. J. Bond, 7,556; J. Broughton, 6,089; R. P. Bulger, 12,193; F. W. Cane, 9,214; J. C. Carter, 6,420; M. D. Cavanagh, 9,851; G. Chaput, 9,589; L. Chipper, 11,964; C. Chuhay, 10,531; J. A. Clarkson, 7,427; S. W. Clarkson, 11,088; T. Conway, 6,979; K. L. Dares, 6,919; B. David, 12,139; L. M. Desmarteau, 6,356; J. R. Fisher, 6,311; B. A. Gordon, 6,004; M. D. Gross, 17,409; L. Heimlich, 6,341; W. House, 26,849; S. Johnson, 8,878; S. Kinnear, 12,277; D. Ko, 7,549; D. Labelle Davey, 12,987; P. A. Lawlor, 8,256; R. Lewis, 8,768; A. Longo, 6,704; J. R. McCalla, 6,843; D. Michener, 10,286; S. E. Myers, 6,600; C. Naubert, 8,362; R. W. Olenick, 6,272; Dr. J. Parr, 6,127; A. K. Rattray, 7,782; C. S. Reid, 9,527; P. Sabourin, 15,804; O. Sawchuk, 7,482; G. Sussman, 7,375; G. Thomson, 13,380; W. Vanderelst, 11,032; B. Villeneuve, 13,071; I. Wilson, 8,306; P. J. Wright, 19,841; Accounts under \$6,000 — 714,985.

Other Payments (\$195,839,498)

Materials, Supplies, etc. (\$15,389,180):

Artistic Stationary Company, 47,908; Barber-Ellis, 45,728; Bell Canada, 208,740; Bowne of Canada Inc., 43,635; Michael P. Brady, 43,203; Canada Post Corporation, 302,219; Canadian Corps of Commissionaires, 30,433; Carmen Dunjko & Associates Ltd., 40,059; Centrale Des Bibliotheques, 30,000; Clarkson Gordon, 48,627; Cognos Inc., 222,757; Computer Connection Inc., 167,981; Computerland, 103,519; Croydon Furniture Systems, 42,662; Dale & Company Ltd., 56,287; Danmar Consulting, 147,220; Del/Charters Litho Inc., 39,869; DGS Group, 36,997; Digital Equipment of Canada Ltd., 284,948; Dufferin-Peel Roman Catholic Separate School Board, 96,742; Economics and Technology Inc., 30,000; Electro Sonic Inc., 48,603; Entre Computer Centre, 40,575; Exhibits International, 38,424; Fern Resort Ltd., 51,909; Geminaq Systems Ltd., 129,697; G.J.W. Graphic Services, 45,389; Global Upholstery Company Ltd., 33,719; Grand and Toy Ltd., 36,280; Grenville Printing, 45,486; Guillevin International Inc., 53,705; Hamilton/Avnet International Ltd., 46,789; Hamilton Computer Sales, 90,058; James F. Hickling, 64,600; Andrew Hinshelwood, 75,682; Hurrier Courier Ltd., 76,730; William G. Hutchinson and Company Ltd., 93,137; Hystar Aerospace Development Corp., 64,010; Industrial Property Services, 51,162; Intercity Papers Ltd., 101,973; Intertec Security and Investigation Ltd., 34,656; Ben Johnson Associates Inc., 30,000; Leasametric Inc., 45,443; Leasecorp, 97,188; Limelight, 31,968; Mactraonix Ltd., 42,289; Magna Informatics, 42,734; Mackinnon-Moncur Ltd., 52,569; McKim Advertising Ltd., 270,310; MCW Computers Ltd., 123,086; Metro Toronto Convention Centre, 79,661; Microfilm Equipment Services, 38,292; Micro Mart, 50,442;

MINISTRY OF CULTURE AND COMMUNICATIONS - Continued

Ministries: Attorney General, 160,737; Government Services, 1,503,044; Industry and Trade and Technology, 211,166; Management Board of Cabinet, 210,208; Transportation, 33,052; Modern Building Cleaning, 748,610; Nelson Bronze Ltd., 44,482; Network Engineering Ltd., 112,921; Robin Nunn, 37,924; OE Inc., 62,965; Okanagan Helicopters Ltd., 38,000; Ontario Arts Council, 73,150; P. J. Ward Associates Ltd., 85,373; Purolator Courier Ltd., 92,482; Receiver General of Canada, 33,500; Reff Inc., 216,100; Frances M. Rowe, 59,946; S-16 Bit Consultants Inc., 39,829; Soma Office Systems Inc., 50,007; Spar Aerospace Ltd., 58,018; State Contractors Inc., 101,730; Summit Technologies Inc., 50,272; Synerlogic Inc., 78,705; Sari Teitelbaum, 58,993; Telesat Canada, 54,306; Temporarily Yours, 62,116; Triple Crown Electronics Inc., 31,356; University of Toronto Press, 53,067; University of Waterloo, 49,307; Wang Canada Ltd., 30,582; Xerox Canada Inc., 242,742; Accounts under \$30,000 — 6,505,397.

Less: Recoveries from other Ministries (\$1,347,357):

Energy, 37,416; Northern Development and Mines, 205,175; Skills Development, 486,091; Tourism and Recreation, 571,805; Accounts under \$30,000 - 46,870.

Grants, Subsidies, etc. (\$181,797,675):

Grants to Ontario Lottery Projects Building Rehabilitation and Improvement Campaign (BRIC), (\$1,298,040):
Andrex Holdings Limited, 77,700; Bajus Square Development Inc., 121,000; City of Hamilton, 36,927; Hemlock Holdings Limited, 36,000; Heritage Sault Ste. Marie, 50,000; City of Kingston, 128,853; City of London, 36,359; Ontario Historical Society, 67,500; City of Ottawa, 195,543; Mr. Don Warrener, 62,686; Accounts under \$30,000 - 485,472.

Grants to Local Museums, (\$2,891,100):

Canadian Warplane Heritage Museum, 34,744; City of Etobicoke, 31,915; County of Grey-Owen Sound Museum, 31,504; Guelph Museum Board of Management, 31,056; Regional Municipality of Halton, 30,767; City of Hamilton, 140,142; County of Lambton, 45,485; London Regional Children's Museum, 34,023; London Public Library Board, 34,910; Town of Markham, 33,163; Metro Toronto & Regional Conservation, 211,418; Museum of Indian Archaeology, 44,181; North York Historical Board, 33,186; Ontario Museum Association, 58,113; Parkwood Foundation, 33,813; City of Peterborough, 34,255; County of Peterborough, 31,130; County of Simcoe, 35,389; City of St. Catharines, 31,763; Toronto Historical Board, 186,207; Regional Municipality of Waterloo; 69,797; Waterloo Heritage Collections, 35,039; County of Wellington, 35,402; Windsor Public Library Board, 30,616; Accounts under \$30,000 - 1,573,082.

Grants for Historical Societies and Plaques, 256,174.

Grants for Ontario Historical Studies Series, 110,000.

Heritage Support Grants, (\$990,183):

George R. Gardiner Museum, 100,000; Multicultural History Society of Ontario, 50,000; Ontario Archaeological Society Inc., 45,157; Ontario Black History Society, 31,827; Ontario Folklife Centre, 50,000; Ontario Genealogical Society, 55,192; Ontario Historical Society, 336,907; Ontario Museum Association, 184,544; Accounts under \$30,000 – 136,556.

Grants to Ontario Heritage Foundation, 1,751,200.

Grants to Multicultural History Society of Ontario, 422,300.

Ontario Lottery Projects Program Grants — Heritage, (\$1,441,684):

Centre Franco-Ontarien De Folklore, 32,000; Greater Hamilton Heritage Network, 52,533; Millwheel Music Arts Foundation, 30,000; Multicultural History Society of Ontario, 107,005; Ontario Genealogical Society, 122,423; Ontario Historical Society, 36,743; Sault Ste. Marie Historical Sites Board, 43,515; Accounts under \$30,000 - 1,017,465.

Grants for Theatre Awards, 21,081.

Cultural Support Grants, (\$4,134,188):

Agnes Etherington Art Centre, 59,701; Art Gallery of Hamilton, 177,255; Art Gallery of Windsor, 100,472; Association Native Development, 72,538; Burlington Cultural Centre, 45,164; Canadian Artists Representation Ontario, 44,917; Canadian Filmmakers Distribution, 51,436; Canadian Music Centre, 70,206; Dance in Canada Association, 39,656; The Gallery Stratford, 37,360; Kitchener-Waterloo Art Gallery, 46,532; Laurentian University Museum, 34,915; London Regional Art Gallery, 175,035;

MINISTRY OF CULTURE AND COMMUNICATIONS --- Continued

MacDonald Stewart Art Centre, 64,527; McIntosh Art Gallery, 33,759; National Ballet School, 701,400; National Theatre School of Canada, 160,000; Oakville Galleries, 31,818; Ontario Arts Council, 300,000; Ontario Association of Art Galleries, 82,348; Ontario Choral Federation, 110,679; Ontario Crafts Council, 206,074; Ontario Drum Corps Association, 59,263; TVOntario, 53,000; Ontario Federation of Symphony Orchestra, 93,430; Ontario Folk Arts Multicultural Council, 45,781; Ontario Multicultural Theatre Association, 36,221; Playwrights Union of Canada, 75,078; The Power Plant, 112,000; Robert McLaughlin Gallery, 47,934; Rodman Hall Arts Centre, 30,701; Sarnia Library and Art Gallery, 47,825; Theatre-Action, 224,632; Theatre Ontario, 65,881; Thunder Bay National Exhibition Centre, 40,290; Visual Arts Ontario, 200,098; Accounts under \$30,000 — 398,262.

Less Recoveries from Intergovernmental Affairs, 42,000.

Grants to Fathers of Confederation Building Trust, 185,466.

Ontario Lottery Projects Program Grants — Arts Support, (\$4,095,287):

Agnes Etherington Art Centre, 33,106; Art Metropole, 158,000; Canadian National Exhibition Association, 200,000; Burlington Cultural Centre, 30,600; Dance in Canada Association, 61,500; Edward Johnson Music Foundation, 35,000; Festival Franco-Ontarian, 50,276; 1989 International Choral Festival, 265,750; Padac Art Foundation, 35,000; Theatre Francais/Theatre P'TiT, 100,000; Toronto Society of Architects, 33,100; Thunder Bay Community Auditorium, 47,000; Visual Arts Ontario, 33,500. Accounts under \$30,000 — 3,012,455.

Ontario Lottery Projects Agencies and Cultural Institutions — Arts Support, (\$922,999):

Arbor Theatre, 32,000; Canadian Opera Company, 78,135; Centrestage Co/Toronto Free Theatre, 56,553;
 Factory Theatre, 58,920; Huron Country Playhouse Inc., 31,337; National Ballet of Canada, 79,034;
 Nepean Symphony Orchestra, 32,000; Opera Hamilton, 48,000; Shaw Festival Theatre Foundation, 183,990. Accounts under \$30,000 - 323,030.

Outreach Ontario — Grants to Participating Agencies, (\$371,800):

McMichael Canadian Collection, 39,960; Royal Botanical Gardens, 120,000; Royal Ontario Museum, 112,000; TVOntario, 54,840. Accounts under \$30,000 - 45,000.

Book Publishers' Assistance Program, (\$350,030):

- Canada Publishing Corporation, 65,000; General Publishing Co. Ltd., 58,669; Irwin Publishing Co. Ltd., 39,377; Key Porter Books, 32,851; University of Toronto Press, 60,107. Accounts under \$30,000 - 94,026.
- Grants to Trade Organizations, 71,384.

Art Gallery of Ontario, 6,241,700.

McMichael Canadian Collection, 2,155,600.

Royal Botanical Gardens, 1,380,100.

CJRT-FM Inc., 1,207,100.

Ontario Arts Council, 27,978,100.

Grants to Ontario Educational Communications Authority - Operating, 33,223,500.

Grants to Royal Ontario Museum, 18,989,679.

Grants to Science North, 2,298,500.

Ontario Lottery Projects Program Grants — Cultural, (\$418,498):

Book & Periodical Development Council, 40,000; Ottawa-Hull Film & Television Association, 30,000; University of Toronto Press, 50,000. Accounts under \$30,000 – 298,498.

Ontario Lottery Projects Agencies and Cultural Institutions — Cultural, (\$1,095,071):

Art Gallery of Ontario, 58,500; Crabtree Publishing Co., 112,394; Douglas & McIntyre Education Ltd., 80,220; Fitzhenry & Whiteside Ltd., 40,959; Gage Educational Publishing Co., 130,478; Guerin Editeur, 61,574; McMichael Canadian Collection, 60,000; Nelson Canada, 155,541; Royal Botanical Gardens, 60,000; Royal

MINISTRY OF CULTURE AND COMMUNICATIONS - Continued

Ontario Museum, 55,000; Science North, 56,500. Accounts under \$30,000 - 223,905.

Ontario Film Development Corporation, 5,339,000.

Grants to Public Libraries, (\$34,443,181):

Ajax Library Board, 81,645; Aurora Public Library Board, 46,534; Barrie Public Library Board, 116,384; Belleville Public Library Board, 97,043; Bracebridge Public Library Board, 39,811; Brampton Public Library Board, 389,223; Brantford Library Board, 184,173; Brockville Public Library Board, 56,173; Bruce County Public Library Board, 242,263; Burlington Public Library Board, 284,541; Caledon Public Library Board, 66,772; Cambridge Public Library & Art Gallery, 192,137; Canadian Book Information Centre, 101,658; Chatham Public Library Board, 102,203; Cobourg Library Board, 33,395; Collingwood Public Library Board, 33,946; Cornwall Public Library Board, 115,953; Cumberland Township Public Library Board, 55,546; Delhi Township Library Board, 40,103; Dundas Public Library Board, 49,473; Dunnville Public Library, 30,803; East Gwillimbury Library Board, 32,510; Elgin County Library Board, 146,821; Elliot Lake Public Library Board, 51,265; Essa Township Public Library Board, 35,856; Essex County Public Library Board, 315,352; Etobicoke Public Library Board, 745,310; East York Public Library Board, 284,090; Frontenac County Library Board, 204,428; Fort Erie Library Board, 73,734; Georgian Bay Township Library Board, 32,074; Georgina Public Library Board, 67,456; Gloucester Public Library Board, 192,348; Gravenhurst Library Board, 44,887; Grimsby Public Library Board, 40,200; Guelph Public Library, 193,613; Haldimand Public Library Board, 45,254; Haliburton County Public Library Board, 150,333; Halton Hills Public Library Board, 86,936; Hamilton Public Library Board, 794,182; Huntsville Public Library, 46,605; Huron County Library Board, 192,111; Innisfil Township Public Library Board, 48,346; Kanata Public Library Board, 58,720; Kapuskasing Public Library Board, 32,848; Kent County Public Library Board, 208,575; King Township Public Library Board, 38,385; Kingston Public Library Board, 167,974; Kirkland Lake Public Library Board, 35,929; Kitchener Public Library Board, 369,190; Lambton County Library Board, 226,757; Learnington Public Library Board, 30,799; Lennox & Addington County Library Board, 114,463; Lincoln Library Board, 36,066; Lindsay Public Library Board, 40,192; London Public Library Board, 727,149; Markham Public Library Board, 230,310; Metro Toronto Library Board, 1,643,624; Middlesex County Library Board, 177,629; Midland Public Library Board, 30,515; Milton Public Library Board, 74,315; Mississauga Public Library Board, 815,846; Muskoka Lakes Township Library Board, 57,869; Nanticoke Public Library Board, 53,133; North Bay Public Library Board, 139,721; Nepean Public Library Board, 215,322; Newcastle Public Library Board, 80,434; Newmarket Public Library Board, 77,736; Niagara Falls Public Library Board, 177,644; Niagara-on-the-Lake Library Board, 30,856; Nickel Centre Public Library Board, 33,836; Northumberland County Public Library, 113,451; North York Public Library Board, 1,436,826; Oakville Public Library Board, 195,642; Ontario Library Association, 55,700; Ontario Library Service-Escarpment, 1,162,148; Ontario Library Services-James Bay, 599,796; Ontario Library Service-Nipigon, 668,127; Ontario Library Services-Rideau, 1,032,591; Ontario Library Service-Saugeen, 696,877; Ontario Library Service-Thames, 1,165,477; Ontario Library Service-Trent, 1,454,498; Ontario Library Service-Voyageur, 1,400,682; Orangeville Public Library Board, 35,082; Orillia Public Library Board, 61,389; Oshawa Public Library Board, 298,471; Ottawa Public Library Board, 884,160; Owen Sound Public Library Board, 52,595; Oxford County Library Board, 160,903; Peel Literacy Guild Inc., 36,610; Pembroke Public Library Board, 35,738; Perth Et Al Union Public Library, 49,357; Petawawa Township & Village Union, 32,448; Peterborough Public Library Board, 157,485; Pickering Public Library Board, 100,397; Port Colborne Library Board, 49,350; Rayside Balfour Public Library Board, 41,456; Richmond Hill Library Board, 102,893; Rideau Lakes Union Public Library, 31,770; Sarnia Library Board, 131,360; Sault Ste. Marie Library Board, 227,634; Scarborough Public Library Board, 1,094,933; Scugog Township Public Library Board, 38,272; Sidney Township Public Library Board, 39,721; Simcoe Public Library Board, 35,526; Six Nations Public Library Board, 30,664; St. Catharines Public Library Board, 311,453; Stormont Dundas Glengarry Library, 175,455; Stratford Public Library Board, 68,301; St. Thomas Public Library Board, 72,307; Sudbury Public Library Board, 255,689; Thunder Bay Public Library Board, 307,388; Thorold Public Library Board, 38,877; Timmins Public Library Board, 123,460; Township of Tiny, 48,416; Toronto Public Library Board, 1,765,440; Trenton Public Library Board, 38,733; Valley East Public Library Board, 55,647; Vanier Public Library Board, 56,269; Vaughan Public Library Board, 132,448; Victoria County Public Library, 158,936; Wasaga Beach Public Library, 33,216; Waterloo Public Library Board, 149,677; Waterloo Regional Library Board, 134,377; West Carleton Public Library Board, 30,822; Welland Public Library Board, 114,268; Wellington County Library, 140,399; Wentworth Public Library Board, 265,688; Whitchurch-Stouffville Library Board, 33,354; Whitby Public Library Board, 99,731; Windsor Public Library Board, 493,687; Woodstock Library Board, 66,139; York Public Library Board, 353,926; Accounts under \$30,000 - 3,099,722.

Grants to Library Organization, 31,200.

MINISTRY OF CULTURE AND COMMUNICATIONS - Continued

Ontario Lottery Projects Program Grants — Libraries, (\$1,830,000):

Cobalt Public Library Board, 30,600; Fort Erie Library Board, 36,445; Kapuskasing Public Library Board, 30,000; Lindsay Public Library Board, 30,000; Ontario Library Association, 91,338; Ontario Library Service-Nipigon, 30,000; Richmond Hill Library Board, 30,000; Thunder Bay Public Library Board, 32,644; York Public Library Board, 39,999. Accounts under \$30,000 – 1,478,974.

Grants for Library Development Fund, (\$1,250,000):

Brockville Public Library Board, 55,000; Caledon Public Library Board, 55,000; East Gwillimbury Library Board, 55,000; Grimsby Public Library Board, 55,000; King Township Public Library Board, 55,000; Leamington Public Library Board, 55,000; Newcastle Public Library Board, 55,000; Niagara-on-The-Lake Library Board, 55,000; Ontario Library Service-Escarpment, 140,000; Ontario Library Service-Nipigon, 71,600; Ontario Library Service-Saugeen, 112,000; Scugog Township Public Library Board, 54,340; Sudbury Public Library Board, 126,320; Tillsonburg Public Library Board, 55,000; Wellington County Library, 46,840; Woodstock Library Board, 55,000. Accounts under \$30,000 – 148,900.

Grants to Participating Agencies, (\$948,723):

Bloor Information & Legal Services, 30,838; Community Information Centre Metro Toronto, 212,630;
 Community Information Centre Ottawa-Carleton, 35,212; Community Information Service Hamilton-Wentworth, 55,591; Community Information Centre of Waterloo Region, 37,169; Information Niagara, 41,298; Information London, 36,978; Rexdale Community Information & Legal Services, 30,194. Accounts under \$30,000 - 468,813.

Ontario Lottery Projects Program Grants, (\$251,358): Community Information Centre Metro Toronto, 43,962. Accounts under \$30,000 - 207,396.

Ontario Lottery Projects — Provincial Grants, (\$5,930,502):

The Ballet Opera House Corporation, 950,000; Grand Valley Public Library Board, 477,002; McMichael Canadian Collection, 250,000; TVOntario, 1,563,000; Ontario Heritage Foundation, 540,000; Ontario Library Service-Nipigon, 150,000; Royal Ontario Museum, 2,000,000. Accounts under \$30,000 - 500.

Ontario Lottery Projects — Community Grants (17,462,947):

Alliance Francaise De Toronto, 110,943; Town of Amherstburg, 101,285; Art Gallery St. Thomas-Elgin, 86,187; Township of Assiginack, 35,342; Toronto Board of Education-Continuing Education, 36,264; Beausoleil Band Council, 120,350; City of Belleville, 105,268; City of Brampton, 58,554; City of Brantford, 311,750; City of Brockville, 72,000; City of Burlington, 38,390; Cambridge Public Library Board, 37,500; Canadian Warplane Heritage Museum, 40,898; Cataraqui Architectural Research Foundation, 69,251; Township of Charlottenburgh, 93,500; City of Chatham, 391,274; Collingwood Public Library Board, 54,120; Town of Dryden, 50,131; Elgin Theatre Guild, 60,832; Etobicoke Public Library Board, 70,377; Township of East Zorra-Tavistock, 31,426; Factory Theatre, 36,000; Town of Fergus, 59,615; Corporation County of Frontenac, 48,658; Fort Erie Library Board, 119,571; City of Guelph, 194,128; Halton Regional Conservation Authority, 37,500; Hamilton Public Library Board, 49,017; Hamilton Region Conservation, 107,459; Municipality Hamilton-Wentworth, 127,850; Hamilton Theatre Inc., 34,195; Corporation County of Huron, 819,910; City of Kingston, 140,000; King Township Public Library Board, 44,543; Kitchener-Waterloo Art Gallery, 42,100; Leah Posluns Theatre, 53,679; City of London, 141,000; Manitou Rapids Indian Reserve, 42,057; Town of Markham, 138,200; MacNab St. Presbyterian Church, 54,816; Metro Toronto & Region Conservation, 59,141; County of Middlesex, 146,720; Town of Milton, 272,748; Milton Public Library Board, 60,330; City of Mississauga, 562,400; Mississippi Valley Textile, 124,250; Mississippi Valley, 51,100; Museum of Indian Archaeology, 72,836; National Film Theatre, 93,842; City of Nepean, 1,010,000; Oakville Public Library Board, 46,180; Ontario Crafts Council, 1,540,000; Town of Orangeville, 322,000; Oshawa Public Library Board, 85,656; City of Ottawa, 144,550; Regional Municipality Ottawa-Carleton, 39,000; City of Owen Sound, 64,950; Pelham Library Board, 211,921; Peterborough Information Centre, 55,675; Town of Pickering, 34,051; Township of Pittsburgh, 147,390; Portuguese Club of London Inc., 35,275; Red Rock Public Library Board, 99,635; Town of Richmond Hill, 30,000; Rural 60 Plus, 38,250; Sault Ste. Marie Historical Society, 75,000; City of Scarborough, 99,276; The Seagram Museum, 154,995; County of Simcoe, 166,600; Smith Township Public Library Board, 64,967; Town of Stayner, 59,491; Town of St. Mary's, 73,819; St. Mary's Opera House Foundation, 134,537; City of Stratford, 85,000; Stratford Shakespearean Festival, 147,140; Town of Sturgeon Falls, 548,100; Talbot Theatre, 55,537; Tarragon Theatre, 70,000; Theatre Du Nouvel Ontario Inc., 70,000; North Bay Theatre & Arts, 97,500; Town of Tillsonburg, 227,730; Toronto Historical Board, 89,325; Toronto Public Library Board, 242,176; City of Toronto, 65,251; Municipality of Metro Toronto, 330,000; Trinity Church (Anglican), 71,554; Township of Uxbridge, 93,850; Town of Vaughan, 30,000; Vespra Township Public Library, 90,667; County of Victoria, 163,348; Town of Walden, 32,019; Town of Walkerton, 294,350; City of Waterloo,

MINISTRY OF CULTURE AND COMMUNICATIONS — Concluded

976,296; Regional Municipality of Waterloo, 269,138; County of Wellington, 197,984; Wellington County Library, 104,425; Welland Canal Preservation Association, 62,357; City of Windsor, 217,517; Windsor Light Opera Association, 161,700; Town of Wingham, 110,000; West Ontario Conservatory of Music, 466,666; Woodland Indian Cultural Educational Centre, 46,612; Young People's Theatre, 36,505. Accounts under \$30,000 - 1,567,675.

Grants to E.R.D.A., (\$437,000):

City of Owen Sound, 420,000; Accounts under \$30,000 - 17,000.

Less: Recoveries from Other Ministries, (\$437,000): Ministry of Treasury and Economics, 437,000.

Grants for Experience '87, (\$996,056): Ontario Arts Counci, 178,200; Accounts under \$30,000 - 817,856.

Less: Recoveries from Other Ministries, (\$996,056): Ministry of Skills Development, 996,056.

Grants for Futures Program, 109,725.

Less: Recoveries from Other Ministries, (\$109,725): Ministry of Skills Development, 109,725.

Grants to Canadian Standards Associations, 10,000.

Statutory (\$28,743)

Minister's Salary (\$28,743)

Summary of Expenditure

Total Expenditure, Ministry of Culture and Communications	\$227,457,872
Statutory	227,429,129 28,743
Other Payments	498
Travelling Expenses	103
Employee Benefits	955
Salaries and Wages	573
Voted	

OFFICE FOR DISABLED PERSONS

Hon. Remo Mancini, Minister Hon. Tony Ruprecht, Minister

DETAILS OF EXPENDITURE

Voted

Salaries and Wages (\$1,511,415)

Temporary Help Services (\$95,080): Management Board of Cabinet, 68,586; Accounts under \$30,000 - 26,494.

Employee Benefits (\$159,396)

Payments to the Treasurer of Ontario re: Canada Pension Plan, 18,440; Group Dental Plan, 6,198; Group Life Insurance, 2,784; Long Term Income Protection, 5,762; Ontario Health Insurance Plan, 16,987; Public Service Superannuation Fund, 41,432; Superannuation Adjustment Fund, 8,564; Supplementary Health and Hospital Plan, 6,156; Unemployment Insurance, 29,996.

Other Benefits - Severance Pay, 4,245; Maternity Leave Allowances, 12,835.

Payments to other Ministries, agencies and employees re various benefits, 5,997.

Travelling Expenses (\$71,916)

Hon. R. Mancini, 14,013; Hon. T. Ruprecht, 8,945; Accounts under \$6,000 - 48,958.

Other Payments (\$4,097,501)

Materials, Supplies, etc. (\$1,403,892):

Apple Computer Inc., 228,158; McKim Advertising Ltd., 251,894; Pro Art Graphics Ltd., 82,564; Reff Inc., 43,309; Vickers & Benson Co., 187,050; Ministry of Government Services, 145,191; Accounts under \$30,000 - 465,726.

Grants, Subsidies, etc. (\$2,741,178):

Advocacy Resource Centre for the Handicapped, 48,500; Barrier Free Design Centre, 200,000; The Easter Seal Society, 1,100,000; Independent Living Centre, Waterloo Region, 31,000; Independent Living Services for Thunder Bay Inc., 31,000; The Kapuskasing Area Council for the Disabled and Action Centre, 32,000; North Bay and Area Centre for the Disabled, 35,146; Ontario Federation for the Cerebral Palsied, 44,000; Ontario Head Injury Association, 46,500; Ontario March of Dimes, 83,105; People First of Ontario, 40,000; Persons United for Self Help in Ontario, 43,000; Regional Municipality of Ottawa-Carlton, 31,000; Royal Canadian Legion, 50,000; Scarborough Advocacy Centre for Disabled Persons & Their Families, 44,903; Accounts under \$30,000 – 881,024.

Less: Recoveries from Ministries (\$47,569): Ministry of Skills Development, 47,569.

Statutory (\$14,433)

Minister's Salary (\$14,433)

Hon. Remo Mancini	Sept. 29, 1987 to March 31, 1988	7,295
Hon. Tony Ruprecht	April 1, 1987 to Sept. 28, 1987	7,138

PUBLIC ACCOUNTS, 1987-88

OFFICE FOR DISABLED PERSONS — Concluded

Summary of Expenditure

Total Expenditure, Office for Disabled Persons	\$5,854,661
Statutory	5,840,228 14,433
Other Payments	
Travelling Expenses	
Employee Benefits	
Salaries and Wages 1,511,415	
Voted	

MINISTRY OF EDUCATION

Hon. Chris Ward, Minister Hon. Sean Conway, Minister

DETAILS OF EXPENDITURE

Voted

Salaries and Wages (\$76,335,887)

Temporary Help Services (\$1,960,456):

DGS Group, 52,911; Employers Overload Company, 122,855; Executives Assistants, 31,763; Kelly Services Ltd., 53,189; Management Board of Cabinet, 1,009,682; People Bank, The, 78,153; Quantum Management Services Ltd., 62,575; Templus, 154,145; Temporarily Yours, 86,848; Accounts under \$30,000 - 308,335.

Less: Recoveries from other Ministries (\$217,546):

Ministry Responsible for Women's Issues, 104,069; Ministry of Northern Development & Mines, 2,254; Ministry of Skills Development, 111,223.

Employee Benefits (\$13,873,419)

- Payments to the Treasurer of Ontario re: Canada Pension Plan, 929,282; Group Insurance, 164,454; Long Term Income Protection Plan, 616,812; Ontario Health Insurance Plan, 1,002,069; Supplementary Health and Hospital Plan, 521,477; Dental Plan, 414,608; Public Services Superannuation Fund, 2,832,268; Superannuation Adjustment Fund, 570,157; Teachers' Superannuation Fund, 906,337; Teacher's Superannuation Adjustment Fund, 151,924; Unemployment Insurance, 1,650,397.
- Other Benefits Attendance Gratuities, 1,673,309; Legislative Assembly Retirement Allowances, 3; Severence Pay, 839,308; Death Benefits, 23,201; Maternity Supplementary Unemployment Benefits, 96,632; Miscellaneous, 2,005; Voluntary Exit Options, 1,210,781.

Worker's Compensation Board, 275,224.

Less: Recoveries from Other Ministries, (\$6,829):

Ministry Responsible for Women's Issues, 1,512; Ministry of Northern Development & Mines, 73; Ministry of Skills Development, 5,244.

Travelling Expenses (\$2,584,227)

Hon. Chris Ward, 5,782; Hon. Sean Conway, 10,686; D. Reycraft, 1,480; B. J. Shapiro, 19,252; B. F. Ahrens, 8,060; S. Ainsworth, 6,322; D. J. Allan, 11,402; H. A. Augustine, 13,441; M. O. Bard, 8,624; P. Bartley, 8,472; C. A. Bennett, 7,833; W. E. Bishop, 7,927; R. G. Bisnaire, 7,733; R. H. Blake, 13,342; W. J. Boivin, 12,180; T. A. Boucher, 10,257; J. Breckenridge, 10,339; R. J. Brule, 11,554; H. Bryant, 6,011; T. K. Bumstead, 13,920; A. J. Campbell, 20,453; M. Carrier-Fraser, 15,521; G. F. Clarke, 15,533; J. F. Clifford, 12,446; J. J. Comtois, 15,961; M. Couchie, 11,464; R. Courchesne, 12,339; G. Craven, 10,139; A. C. Cunningham, 7,842; R. W. Cussons, 6,745; M. F. Cyze, 7,811; E. Davidson, 7,048; E. L. Davies, 8,279; P. Desadeleer, 7,242; R. H. Desjardins, 7,606; M. Dionne, 12,834; L. Dionne-Laurin, 8,081; D. Dottori, 6,985; C. M. Duncan, 9,434; P. J. Emery, 7,910; E. Emond, 17,070; R. J. Farkas, 8,789; W. Fleck, 6,378; R. M. Gagnon, 10,493; R. Gauthier, 6,087; R. B. Godfrey, 20,799; J. V. Goode, 6,021; N. M. Gorham, 7,345; N. Gough, 6,154; E. A. Gouthro, 16,452; D. M. Hall, 7,841; G. J. Hamden, 8,845; P. Hames, 6,671; T. Hanrahan, 7,397; M. J. Hardy, 6,010; P. Healey, 6,059; R. Houghton, 11,919; A. Jarvis, 13,139; D. C. Johnston, 8,134; J. Joly, 10,393; L. W. Jones, 10,621; R. L. Jones, 9,577; D. A. Kinchlea, 6,549; V. Kovacs, 7,463; H. S. Kulik, 10,985; G. H. Laframboise, 7,419; A. J. Lalonde, 6,774; M. G. Lamontagne, 10,993; A. Lamoureux, 7,043; J. Larochelle, 8,093; F. Lavictoire, 8,734; F. H. Lemieux, 14,550; M. Levac, 6,916; N. K. Lickers, 7,668; M. Liebovitz, 6,945; W. P. Lipischak, 9,139; W. G. Lowery, 11,010; J. Malcolm, 17,452; A. Malette, 11,522; L. A. Mamer, 8,966; E. Mark, 6,844; G. H. Martins, 8,626; J. McAdam, 10,501; D. V. McKinnon, 7,252; D. P. McLeod, 8,139; W. L. McMaster, 6,173; J. McTavish, 9,109; J. Metcalf, 8,713; R. Millette, 8,335; J. F. Milliken, 9,327; W. G. Mitchell, 6,541; W. J. Moffatt, 9,453; C. Monaco, 10,943; F. Morissette, 7,920; R. G. Morton, 6,942; P. Nadeau, 10,841; D. Nilsson, 8,439; W. J. Oatway, 9,250; R. W. Oliver, 6,144; C. Osterberg, 6,938; D. Pace, 8,612; B. R. Paul, 7,289; M. J. Perry, 9,383; R. G. Perry, 12,768; M. G. Piovesan, 12,195; C. M. Poremba, 10,650; F. Porter, 17,809; A. Potvin, 7,156; M. Proulx, 12,213; R. Quick, 13,193; J. Rahn, 9,029; R. Rancourt, 9,669; H. B. Rapley, 15,518; J. F. Rees, 6,095; R. Riley, 12,105; M. Robineau, 11,519; H. Rocque, 18,037; I. M. Samuel, 15,569; R. E. Saunders, 8,861; P. J. Sauve, 6,830; J. Scott, 8,010; C. B. Seale, 13,458; M. Serre, 15,719; R. H.

PUBLIC ACCOUNTS, 1987-88

MINISTRY OF EDUCATION — Continued

Shulman, 11,658; L. K. Skube, 11,746; A. G. Smith, 9,397; C. St Amand, 10,148; J. J. Sullivan, 16,071; R. Taber, 9,688; E. W. Tate, 9,409; D. Taylor, 7,030; R. Taylor, 10,186; J. J. Tessier, 7,174; W. R. Thompson, 10,867; M. A. Thomson, 7,446; T. Tidey, 9,461; P. E. Tikkanen, 9,412; J. Trachuk, 9,933; M. E. Tremblay, 12,468; A. E. Vachon, 9,646; R. R. Vallee, 15,091; B. I. Vandyk, 9,732; J. P. Varpio, 10,906; M. Vasko, 8,510; A. D. Venugopal, 8,454; V. F. Vierin, 8,146; D. L. Walker, 6,619; M. Webb, 11,841; P. Weygang, 6,006; D. Wheeler, 13,568; J. F. Whicher, 6,901; W. A. Whissell, 15,390; A. White, 9,035; D. Willoughby, 6,625; R. A. Wollaston, 8,404; M. A. Wood, 7,874; P. E. Workman, 10,326; Accounts under \$6,000 - 1,034,237.

Other Payments (\$3,879,061,499)

Materials, Supplies, etc. (\$45,794,447):

- A.B.F. Business Forms, 33,631; A.M. International, 47,211; Aboutown Transportation, 67,004; ABS System Consultants, 98,713; Accugraph Corporation, 66,330; Accurate Litho Plate, 34,279; AJD Data Entry Services, 36,139; All Point Cabling Inc., 31,677; Alpha Graphics, 69,266; Ansco Systems Consultants, 204,576; Apple Canada, 35,509; Applied Research Associates, 55,715; Armer, Mark P, 55,910; Ashlin Computer Consultant, 37,209; Autoskill, 34,000; Barber-Ellis of Canada, 104,682; BDH Computer Systems, 1,035,308; Beaver Foods, 99,753; Bedford Software, 35,508; Bell Canada, 671,665; Belleville Utilities Comm., 223,795; Board of Education for the City of North York, 30,103; Brantford Public Utilities, 119,061; Burgess Wholesale, 54,795; Burns Int'l Security Services, 49,349; Burns, James W, 34,887;
- C S & I S Consulting, 39,902; Camcom Software, 58,380; Canada Post, 1,239,451; Canada Systems Group, 481,639; Canadian Corps of Commissionaires, 69,434; CNIB, 210,464; Canebsco Subscription Services, 34,698; Capital Bus Sales, 44,496; Carleton Board of Education, 86,669; Carleton RCSS Board, 90,368; Carleton University, 89,190; Cemcorp, 83,078; Centre Educatif et Culturel, 30,544; Centre Franco-Ont de Resources Ped, 332,202; Charterways Transportation, 41,887; Cipher Computer Group, 55,572; Compu-Redi, 83,531; Compueg Systems, 82,624; Computer Action, 71,811; Computer Associates Canada, 56,500; Computer Connection, 34,176; Computerland, 30,879; Computertime, 36,085; Counseil Des Ecoles Cath De Pres-Russell, 30,463; Consumer Graphics, 530,940; Coopers & Lybrand Consulting Group, 54,635; Copp Clark Pitman, 107,514; Corel Systems, 103,786; Courseware Solutions, 168,277; Croydon Furniture Systems, 145,565;
- D C Health, 38,785; Darome Canada, 46,556; Datamac, 48,778; Decima Research, 120,600; Didier Fiszel Dessinateur Graphiste, 100,265; Digital Equipment of Canada, 493,865; Diversified Business Communications, 104,027; Dufferin County Board of Education, 68,458; Dufferin-Peel RCSS Board, 51,492; Durham Board of Education, 61,774; Dynapak Music Services, 51,310;
- E S P Educational Software Products, 78,047; East York Board of Education, 30,568; Edu-Con of Canada, 100,600; Eduvision, 64,090; Elsid Software Systems, 102,207; Entre Computer Centre, 32,256; Ethnic Ad, 33,364; Etobicoke Board of Education, 69,409;
- Film Images, 47,098; First City Capital, 40,371; First Course Software, 92,132; Fletcher, David, 38,600; Four Star Printing Services, 611,174; Franklin Coach Lines, 62,657; Freeman Consulting, 60,503;
- G B Catering Services, 451,878; G G Compu Systems Group, 59,934; Gardiner, Fred W, 40,001; Ginn & Company, 188,294; Ginron Manufacturing, 77,198; Global Upholstery, 62,854; Goldfarb Consultants, 121,000; Guerin Editeur Publishers, 124,235;
- Halcyon Products, 54,064; Haldimand Board of Education, 40,419; Hale, Arthur F., 78,187; Halton Board of Education, 282,649; Hamilton Board of Education, 133,598; Hamilton-Wentworth RCSS Board, 46,865; Hastings County Board of Education, 58,795; Helicon Systems, 32,853; Hickeson-Langs Supply, 58,161; Hicks Morley Hamilton Stewart Storie, 67,039; Holden, Stephen, 36,960; Holt Rinehart & Winston of Canada, 62,806; Houghton, R., 39,124; Howard Educational Services, 126,360; Howarth & Smith, 30,115; Hunt Bros, 123,567;
- I B M Canada, 533,620; Impact Business Forms, 85,498; Innovations Foundation, 184,017; Inter City Papers, 172,441; Inter-City Gas Utilities (Ontario), 284,255; Interaction Video Design, 98,833; Interactive Image Technologies, 302,580; Interaxis Visual Systems, 41,487; International Business Forms, 31,361; International Systems Consultants, 38,545; Invocus Consulting, 52,983; Irwin Publishing, 32,529;
- J D Whitehead Associates, 32,218; J F Moore Lithographers, 420,053; James Hawker Group, The, 136,442; John McCreight & Associates, 86,953;

- Kahn and Associates, 67,480; Karl B Gilbert Ltd., 60,995; Kent County RCSS Board, 33,917; Kirby, Michael, 46,971; Klondike Software, 118,650; Kodak Canada, 258,331;
- L K Software, 34,620; Lancaster Business Forms Canada, 31,361; Leib Services Printing, 34,699; Les Editions Beauchemin, 60,000; Les Editions du Vermillon, 52,875; Les Editions Kabulanolak, 34,286; Lessonware Services, 420,685; Lidec, 44,826; Logicus, 214,951; Logozzo, Joan, 47,139; London & Middlesex County RCSS Board, 114,476; London Board of Education, 51,208; London Floor Services, 147,039; London Public Utilities Commission, 61,660; Looking Glass Software, 118,290; Lynx Cabling Systems, 31,314; Lynx Technical Services, 33,882;
- M J F Computer Consulting, 72,840; Markville Press & Communications, 57,336; Mason-Walden Computer Graphics, 40,750; Maxima Computer Task Group, 45,672; McGraw-Hill Ryerson, 33,482; McKim Advertising, 36,450; MCW Computers, 135,386; Mead Sound Filmstrips, 79,718; Metropolitan Separate School Board, 225,344; Middlesex County Board of Education, 34,430; Middleton & Double, 37,313; Milton Hydro-Electric Commission, 227,789; Mindfarers, 33,059; Mobius Media, 91,000; Modulo Editeur, 45,000; Mohawk Data Sciences Canada, 47,509; Motorola Information Systems, 157,785; Multimedia Audiovisuel, 49,051; Multitone Electronics, 40,535;
- Neucom Management Systems, 215,025; Niagara South Board of Education, 34,704; Nipissing District RCSS Board, 40,327; North York Board of Education, 264,764; Northwest Digital, 39,458; Nutritional Management Services, 140,159;
- Oasys, 83,184; Office Equipment Co. of Canada, 110,774; Ogivar, 100,038; Olivetti Canada, 326,601; Ontario Audio Library Services, 172,190; Ontario Educational Communications Authority, 676,000; Ontario Institute for Studies in Education, 1,044,246; Ottawa Board of Education, 68,966; Ottawa RCSS Board, 37,487;
- P J Ward Associates, 209,415; Pace Computing Solutions, 40,000; Paul Feist Enterprises, 39,337; Peel Board of Education, 180,366; People Helping People, 32,409; Personal Micro Systems, 56,108; Petro Canada Products, 30,835; Phoenix Information Systems, 69,205; Phonic Ear, 71,888; Pitney Bowes, 91,202; Prescott & Russell County Board of Education, 59,295; Prince Edward County Board of Education, 33,717; Prior & Prior Associates, 62,059; Prise De Parole, 35,552; Prism Data Services, 116,554; Prothalamion, 32,090; Purolator Courier, 361,203;
- Q Composition, 55,549; Queen's University, 139,325; R L Crain, 60,403; Re: Action Marketing Services, 178,788; Rodney Thompson Graphics, 38,237; Royal Oak Dairy, 40,316;
- Saber Consultants, 31,077; Sakamoto, Evannah J & Rebecca Ullmann, 36,535; Salasan Associates, 35,113; Scan-Tron, 43,718; Scaventech, 62,524; Schneider J M, 33,070; Science Co-Ordinators & Cons. Assoc. Ont., 146,439; Schantz Coach Lines, 144,839; Sheridan College of Applied Arts and Technology, 279,951; Sherriff & Associates, 64,390; Shervill Dickson, 57,283; Sidney Janowski & Associates, 47,660; Snowbird Software, 92,968; So Wai-Yin, 50,094; St. Joseph Printing, 61,589; Stevens Graphics, 56,958; Stormont Dundas & Glengarry County Board, 103,702; Sudbury Board of Education 110,210; Sudbury District RCSS Board, 54,482; Superb Keypunch Services, 36,990; Systems Oriented Services, 60,209;
- T V Ontario, 61,535; Talco Telecommunications Corporation, 394,506; Tando Corporation, 185,066; Targus Consulting, 65,084; Technolinks, 54,598; Telecompute Integrated Systems, 507,527; Teleconferencing Systems Canada, 253,032; Toronto Board of Education, 178,524; Travelways School Transit, 449,845; Trimension, 63,689;
- Union Gas, 434,835; Unisys, 167,809; University of Ottawa, 1,708,135; University of Toronto, 288,567; University of Western Ontario, 104,704; Urban Probe Associates, 105,221; Utlas International Canada, 33,020;
- Venus Systems Consulting, 137,385; Versa Management Systems, 131,211; Vertical Software Systems, 213,168; Video Newsrelease, 42,955; Voyageur Limousine & Van Services, 38,119;
- Watcom Products, 73,200; Watcom Systems, 289,223; Waterloo County Board of Education, 52,004; Waterloo County RCSS Board, 40,531; Witherspoon, Anna, 30,784; Wojen Software Design, 45,777;

Xerox of Canada, 317,225;

York Town Printing, 297,398;

ZR Management Systems, Inc., 78,525;

Payments to Ministries:

Management Board of Cabinet, 246,921; Ministry of Education, 3,051,592; Ministry of Government Services, 6,674,234; Ministry of Intergovernmental Affairs, 42,960; Ministry of the Attorney General, 255,692; Ministry of Transportation & Communications, 40,797; Accounts under \$30,000 – 14,831,782.

Less: Recoveries from other Ministries and Agencies (\$12,271,006):

Brant County Board of Education, 100,353; Carleton Board of Education, 292,560; Carleton RCSS Board, 70,781; Dufferin-Peel RCSS Board, 230,408; Essex County Board of Education, 103,819; Essex County RCSS Board, 51,300; Frontenac County Board of Education, 115,174; Grey County Board of Education, 84,870; Halton RCSS Board, 57,586; Hamilton-Wentworth RCSS Board, 117,598; Lakehead Board of Education, 131,852; Lakehead District RCSS Board, 38,942; Lambton County Board of Education, 120,390; Lambton County RCSS Board, 31,801; Lanark County Board of Education, 49,836; Leeds & Grenville County Board of Education, 95,093; Lennox & Addington County Board of Education, 41,276; London Board of Education, 260,470; Metropolitan Toronto School Board, 50,295; Ministry of Colleges and Universities, 1,213,307; Ministry of Education-Data Processing, 2,503,856; Ministry of Education-Duplicating, 699,254; Ministry of Northern Development & Mines, 1,025,994; Ministry of Skills Development, 1,776,225; Ministry Responsible for Women's Issues, 125,212; Muskoka Board of Education, 45,731; Nipissing Board of Education, 70,537; Nipissing District RCSS Board, 38,380; Northumberland & Newcastle Board of Education, 110,717; Ottawa RCSS Board, 79,064; Peterborough County Board of Education, 99,781; Renfrew County Board of Education, 77,787; Sault Ste. Marie Board of Education, 88,886; Sault Ste. Marie District RCSS Board, 37,983; Simcoe County Board of Education, 233,452; Stormont Dundas & Glengarry Co RCSS Board, 40,304; Sudbury Board of Education, 149,908; Timiskaming Board of Education, 31,219; Timmins Board of Education, 42,707; Waterloo County Board of Education, 338,815; Waterloo County RCSS Board, 83,137; Wellington County Board of Education, 138,046; Wentworth County Board of Education, 106,160; Windsor Board of Education, 168,977; Windsor RCSS Board, 86,009; York Region Board of Education, 298,979; York Region RCSS Board, 105,497; Accounts under \$30,000 - 410,678.

Grants, Subsidies, Etc. (\$3,833,267,052):

Named Grants (\$14,556,600):

Canadian Education Association, 186,200; Centre Franco-Ontarien de ressources pedagogiques, 683,300; Council of Ministers of Education, Canada, 264,700; Lester B. Pearson College of the Pacific, 140,000; Ontario Educational Communications Authority, 10,843,000; Ontario Federation of School Athletics Association, 52,000; Ontario Institute for Studies in Education, 2,325,400; Ontario Metis and Aboriginal Association, 35,000; Accounts under \$30,000 - 27,000.

Miscellaneous Grants (\$303,243):

Association Canadian d'Education de language Francais, 33,780; Canadian League for Educational Exchange, 42,000; Accounts under \$30,000 - 227,463.

Grants in Lieu of Municipal Taxation (\$61,875).

Teachers in Training Bursaries (\$29,274).

Ontario Scholarships (\$1,503,500).

Programs of Educational Exchange (\$418,782):

International Teacher Exchange Program, 93,535; Ontario International Student Exchange Program, 90,300; Society of Educational Visits and Exchange in Canada, 204,600; Accounts under \$30,000 - 30,347.

Ontario Young Travellers Program (\$499,619).

Experience '87 Program (\$574,152).

Less: Recoveries from Ministry of Skills Development, 574,152

General Legislative Grants: (\$3,644,288,742):

Public and Secondary Schools, (\$2,171,099,526):

D.S.A. Boards

Airy and Sabine, 128,437; Asquith-Garvey, 268,807; Canfield, 201,938; Caramat, 471,748;
Collins, 296,663; Connell and Ponsford, 754,900; Foleyet, 246,582; Gogama, 186,695;
Kashabowie, 110,431; Kilkenny, 53,786; Mine Centre, 88,801; Missarenda, 379,025; Moose
Factory Island, 1,149,770; Moosonee, 1,444,750; Murchison and Lyell, 176,834; Nakina, 625,000; Northern, 1,888,735; Slate Falls, 430,956; Sturgeon Lake, 111,165; Summer Beaver, 38,674; Upsala, 627,215; White Otter, 32,828; Accounts under \$30,000 - 20,652.

Boards of Education

Atikokan, 2,860,850; Brant County, 34,055,696; Bruce County, 25,548,142; Carleton, 107,674,265; Central Algoma, 6,982,548; CFB Borden, 1,900,499; CFB Kingston, 1,169,554; CFB London, 308,144; CFB North Bay, 369,303; CFB Ottawa, 2,344,056; CFB Petawana, 1,834,073; CFB Sioux Lookout, 36,838; CFB Toronto, 153,553; CFB Trenton, 1,282,751; Chapleau, 2,293,535; Cochrane-Iroquois Falls, 7,904,330; Dryden, 11,879,069; Dufferin County, 16,594,513; Durham, 92,110,175; East Parry Sound, 14,092,945; Elgin County, 28,407,051; Espanola, 6,157,651; Essex County, 32,908,608; Essex County Children's Rehabilitation, 490,142; Fort Frances-Rainy River, 11,321,946; Frontenac, 35,686,020; Geraldton, 4,510,433; Grey County, 32,819,350; Haldimand, 11,124,910; Haliburton, 3,702,580; Halton, 67,033,438; Hamilton, for the City of, 60,939,637; Hastings County, 43,519,062; Hearst, 3,401,836; Hornepayne, 1,297,947; Huron, 26,877,863; Kapuskasing, 1,859,756; Kenora, 7,314,233; Kent County, 32,281,478; Kirkland Lake, 7,706,501; Lake Superior, 6,063,511; Lakehead, 47,583,227; Lambton County, 29,888,910; Lanark County, 22,891,573; Leeds and Grenville County, 34,183,709; Lennox and Addington County, 18,221,941; Lincoln County, 51,914,798; London, for the City of, 81,026,250; Manitoulin, 4,739,902; Metropolitan Toronto, 112,348,881; Michipicoten, 3,144,035; Middlesex County, 24,657,092; Muskoka, 12,985,959; Niagara Peninsula Crippled Children's Centre, 709,308; Niagara South, 51,364,666; Nipigon-Red Rock, 2,923,806; Nipissing, 24,689,335; Norfolk, 19,135,361; North Shore, 14,212,676; Northumberland and Newcastle, 43,680,309; Ontario Crippled Children's Centre, 1,435,069; Ottawa, 26,749,186; Ontario Crippled Child, 592,467; Oxford County, 28,685,272; Peel, 101,200,102; Perth, 25,695,766; Peterborough County, 34,194,487; Prescott and Russell, 21,249,455; Prince Edward County, 9,815,937; Red Lake, 5,138,339; Renfrew County, 30,705,650; Sarnia and District Children's Treatment Centre, 136,872; Sault Ste. Marie, 28,831,626; Simcoe County, 78,515,096; Simcoe Hall Children's School, 183,482; Stormont, Dundas and Glengarry County, 31,694,283; Sudbury, 50,987,563; Thames Valley Children's Centre, 204,276; Timiskaming, 14,998,654; Timmins, 12,379,148; Victoria County, 22,956,220; Waterloo, 98,205,484; Waterloo North Children's Centre, 366,196; Wellington County, 43,824,808; Wentworth County, 33,292,643; West Parry Sound, 6,495,894; Windsor, 31,168,610; York Region, 62,021,642; Accounts under \$30,000 - 45,986.

James Bay Lowlands Secondary School Board, 1,954,483;

Protestant Separate School Board for the Town of Penetanguishene, 519,908;

Separate Schools (\$1,473,189,216):

R.C.S.S. Boards

Atikokan, 1,127,798; Brant County, 11,435,458; Bruce-Grey County, 13,362,079; Cardiff-Bicroft, 113,892; Carleton, 73,740,123; Chapleau District, 1,463,857; Cochrane-Iroquois Falls District, 8,135,505; Dryden District, 1,812,127; Dubreuilville, 917,858; Dufferin-Peel, 134,410,867; Durham Region, 39,777,758; Elgin County, 5,201,275; Essex, 32,751,647; Foleyet, 516,282; Fort Frances-Rainey River District, 2,110,342; Frontenac-Lennox and Addington County, 19,192,965; Geraldton District, 2,057,151; Gogama, 706,057; Haldimand-Norfolk, 6,714,425; Halton, 35,090,558; Hamilton-Wentworth, 63,088,004; Hastings-Prince Edward County, 13,952,163; Hearst District, 4,404,337; Hornepayne, 598,491; Huron-Perth County, 10,009,404; Ignace, 300,709; Kapuskasing District, 12,129,062; Kenora District, 25,620,473; Lambton County, 21,776,923; Lanark Leeds and Grenville County, 13,943,143; Lincoln County, 22,640,394; London and Middlesex County, 37,839,464; Metropolitan, 261,111,168; Michipicoten District, 10,975,562; North of

Superior District, 4,652,719; Ottawa, 33,127,589; Oxford County, 6,332,163; Peterborough-Victoria-Northumberland and Newcastle, 25,814,710; Prescott and Russell County, 24,289,108; Red Lake Area, 837,642; Renfrew County, 19,394,894; Sault Ste. Marie District, 22,504,235; Simcoe County, 28,422,201; Stormont, Dundas and Glengarry County, 33,805,663; Sudbury District, 74,039,565; Sultan, 46,685; Timiskaming District, 6,685,586; Timmins District, 22,867,134; Waterloo County, 47,753,610; Welland County, 34,374,399; Wellington County, 15,621,403; Windsor, 46,043,544; York Region, 70,986,507.

Education Programs – Other (\$24,405,417):

Public and Secondary Schools (\$19,354,216):

Boards of Education

Baker Bill in Trust, 75,000; Brant County, 132,835; Bruce, 46,723; Carleton, 2,235,620; Central Algoma, 66,031; Chapleau, 38,843; City of Nepean, 2,419,200; Cochrane-Iroquois Falls, 120,180; Doctorial Fellowships, 40,000; Dryden, 49,374; Dufferin County, 90,440; Durham, 245,345; East Parry Sound, 112,387; East York, 110,426; Elgin County, 88,153; Espanola, 62,487; Essex County, 242,378; Etobicoke, 79,836; Fort Frances-Rainy River, 185,095; Frontenac, 491,712; Geraldton, 60,962; Grey County, 373,641; Haldimand, 71,404; Haliburton County, 49,168; Halton, 177,306; Hamilton, 90,816; Hastings County, 167,534; Hearst, 67,723; Hornepayne, 33,609; Huron County, 118,721; Kapuskasing, 84,510; Kenora, 132,042; Kent, 78,278; Kirkland Lake, 98,653; Lake Superior, 184,028; Lakehead, 352,543; Lambton County, 191,033; Lanark County, 113,653; Leeds & Grenville County, 137,718; Lennox & Addington County, 142,336; Lincoln County, 237,950; London, 373,484; Manitoulin, 44,965; Metropolitan Toronto, 145,700; Michipicoten, 91,725; Middlesex County, 162,100; Muskoka, 107,121; Niagara South, 268,690; Nipigon-Red Rock, 94,717; Nipissing, 287,941; Norfolk, 63,766; North Shore, 68,563; North York, 375,169; Northumberland & Newcastle, 272,228; Ontario Institute for Studies in Education, 350,000; Ontario Science Centre-Trust Fund, 309,100; Ottawa, 495,684; Oxford County, 42,023; Peel, 233,469; Perth County, 77,078; Peterborough County, 179,680; Prescott & Russell County, 219,409; Prince Edward County, 58,500; Red Lake, 38,564; Renfrew County, 182,303; Sault Ste. Marie, 439,181; Scarborough, 177,642; Simcoe County, 322,524; Stormont Dundas & Glengarry County, 307,959; Sudbury, 717,953; Timiskaming, 123,202; Timmins, 125,624; Toronto, 160,606; Township of Coulbourn, 514,500; Township of Cumberland, 66,300; Victoria County, 53,242; Waterloo County, 392,500; Wellington County, 247,358; Wentworth County, 163,688; West Parry Sound, 154,739; Windsor, 292,773; York, 91,190; York Region, 367,746; York University, 90,000; Accounts under \$30,000 - 107,817.

Separate Schools (\$5,839,414):

R.C.S.S. Boards

Brant County, 45,228; Bruce-Grey County, 111,254; Carleton, 263,636; Chapleau District, 110,711; Cochrane-Iroquois Falls District, 75,022; Dufferin-Peel, 302,765; Durham Region, 139,502; Essex County, 155,051; Frontenac-Lennox and Addington, 92,000; Geraldton District, 60,850; Halton, 188,241; Hamilton-Wentworth, 184,585; Hastings-Prince Edward County, 40,948; Hearst District, 111,563; Kapuskasing District, 258,827; Kent County, 50,918; Kirkland Lake District, 48,363; Lakehead District, 218,492; Lambton County, 76,561; Lanark Leeds and Grenville, 31,666; Lincoln County, 83,815; London and Middlesex County, 59,664; Metropolitan Toronto, 312,246; Nipissing District, 351,150; North of Superior District, 91,313; Ottawa, 312,445; Oxford County, 44,904; Peterborough-Victoria-Northumberland and Newcastle, 59,739; Prescott and Russell County, 191,430; Renfrew County, 93,789; Sault Ste. Marie District, 81,715; Simcoe County, 79,387; Stormont, Dundas and Glengarry County, 196,494; Sudbury District, 187,268; Timiskaming District, 66,955; Timmins District, 381,334; Waterloo County, 173,024; Welland County, 73,099; Wellington County, 62,402; Windsor, 153,315; York Region, 144,199; Accounts under \$30,000 — 73,544.

Less: Recoveries from Ministry Responsible for Women's Issues (\$788,213).

Capital Grants (\$147,200,000) Public and Secondary Schools, (\$50,030,344) D.S.A. Boards Asquith-Garvey, 68,592.

Boards of Education

Atikokan, 270,128; Brant County, 1,201,448; Bruce County, 430,910; Carleton, 4,943,632; Central Algoma, 88,681; Chapleau, 188,370; Cochrane-Iroquois Falls, 54,507; Dryden 339,080; Dufferin, 755,972; Durham 7,879,582; Elgin County, 385,644; Espanola, 113,643; Essex County, 54,958; Fort Frances-Rainy River 1,143,337; Frontenac County, 67,646; Geraldton, 340,631; Grey County, 725,544; Halton, 80,165; Hamilton, 50,968; Hastings County, 919,613; Huron County, 630,094; Kapuskasing, 51,478; Kenora, 266,150; Lake Superior, 1,722,717; Lakehead, 276,859; Lambton County, 111,068; Lanark County, 98,776; Leeds and Grenville County, 181,761; Lennox and Addington County, 197,334; Lincoln County, 34,702; London, 478,549; Metropolitan Toronto, 883,787; Middlesex County, 93,462; Muskoka, 359,051; Niagara South, 138,672; Nipigon-Red Rock, 161,609; Nipissing, 86,757; North Shore, 286,133; Northumberland and Newcastle, 72,846; Ottawa, 55,982; Oxford County, 120,354; Peel, 7,714,275; Perth County, 179,378; Peterborough County, 292,140; Prescott and Russell County, 172,050; Renfrew County, 138,088; Sault Ste. Marie, 852,241; Simcoe County, 237,703; Stormont Dundas and Glengarry County, 406,787; Sudbury, 504,605; Timiskaming, 204,037; Timmins, 74,910; Victoria County, 569,532; Waterloo County 1,033,289; Wellington County, 739,483; Wentworth County, 1,676,260; West Parry Sound, 372,263; Windsor, 760,020; York Region, 7,525,836; Accounts under \$30,000 - 166,255.

Separate Schools (\$98,669,656):

R.C.S.S. Boards

Brant County, 1,273,872; Bruce-Grey, 2,794,651; Carleton, 6,001,320; Chapleau, 184,556; Cochrane-Iroquois Falls, 36,659; Dryden, 67,417; Dufferin-Peel, 20,064,363; Durham, 11,132,832; Elgin County, 39,970; Essex County, 479,811; Fort Frances-Rainy River, 534,366; Frontenac-Lennox and Addington, 2,086,991; Haldimand-Norfolk, 724,976; Halton, 2,880,777; Hamilton-Wentworth, 1,152,548; Hastings-Prince Edward County, 48,008; Hearst, 55,628; Huron-Perth County, 497,461; Kapuskasing, 563,792; Kenora, 1,037,219; Kirkland Lake, 98,895; Lakehead, 1,075,451; Lanark Leeds and Grenville, 965,305; Metropolitan Toronto, 7,680,881; Nipissing, 1,731,444; North of Superior, 73,449; North Shore, 251,194; Ottawa, 90,418; Oxford County, 604,201; Prescott and Russell County, 504,795; Stormont, Dundas and Glengarry, 169,250; Sudbury, 128,180; Timmins, 1,142,887; Waterloo County, 2,863,767; Welland County, 598,455; Windsor, 161,311; York Region, 28,621,775; Accounts under \$30,000 - 250,781.

Less: Recoveries from the Ministry of Energy \$1,500,000.

Total Other Payments		
Stat	tutory (\$475,014,906)	
Mini	ster's Salary (\$28,743)	
	April 1, 1987 to September 28, 1987	14,371 14,372
Parliamenta	ry Assistant's Salary (\$8,880)	
	April 1, 1987 to September 28, 1987 September 29, 1987 to March 31, 1988	8,880
Trust and Spe	cial Purpose Accounts (\$36,613)	
Bequests and Scholarships		
Teachers' Supe	erannuation Fund (\$426,601,642)	
Government contributions, the, 309,785,892 Teachers' Superannuation Act 309,785,892 Less: Recoveries from other Ministries 1,035,487		

PUBLIC ACCOUNTS, 1987-88

MINISTRY OF EDUCATION — Concluded

Payments augmenting allowances and annuities under the Teachers Superannuation Act
Provision to increase annual allowances under the Teachers' Superannuation Act
Superannuation Adjustment Fund-Teachers' Plan (\$48,339,028)
Government contributions, the Teachers Superannuation Adjustment Benefits Act Less: Recoveries from other Ministries

Summary of Expenditure

.

Voted		
Salaries and Wages	76,335,887	
Employee Benefits		
Travelling Expenses	2,584,227	
Other Payments	3,879,061,499	
Statutory		3,971,855,032 475,014,906
Total Expenditure, Ministry of Education		\$4,446,869,938

MINISTRY OF ENERGY

Hon. Robert Wong, Minister

DETAILS OF EXPENDITURE

Voted

Salaries and Wages (\$10,869,618)

Temporary Help Services (\$507,152):

ASAP Wordpro Services Inc., 43,570; Management Board of Cabinet, 198,954; Gulliver-Rivers Personnel Inc., 62,203; Manpower Temporary Services, 90,274; Accounts under \$30,000 - 112,151.

Employee Benefits (\$1,426,746)

Payments to the Treasurer of Ontario re: Canada Pension Plan, 120,930; Group Life Insurance, 22,414; Long Term Income Protection, 72,195; Ontario Health Insurance Plan, 124,760; Supplementary Health and Hospital Plan, 61,225; Dental Plan, 52,420; Public Service Superannuation Fund, 568,373; Superannuation Adjustment Fund, 91,450; Unemployment Insurance, 210,229.

Other Benefits — Maternity Leave Allowances, 30,230; Severance Pay, 95,430; Voluntary Exit Option, 10,523; Video Display Terminal Eye Examination, 260.

Workers' Compensation Board, 1,078.

Payments to other Ministries re Various Benefits, 14,076.

Less: Recoveries from other ministries, 48,847.

Travelling Expenses (\$490,831)

Hon. R. C. Wong, 2,301; Hon. V. Kerrio, 2,288; J. Poirier, 728; D. Gagnier, 1,234; D. Crosbie, 4,126; D. M. Allan, 8,743; J. Barnard, 12,042; J. C. Butler, 15,048; W. S. Chick, 14,013; D. A. Dean, 6,604; P. M. Fraser, 8,781; P. Golobic, 9,553; R. Greven, 6,818; M. Grisdale, 6,645; F. Hare, 11,425; J. D. Hutchison, 9,114; C. B. Jutlah, 6,801; J. Lam, 8,023; R. McAulay, 7,455; I. B. MacOdrum, 16,445; P. Morris, 18,451; R. F. Moyse, 7,190; J. Savage, 6,733; R. P. Shervill, 6,757; A. Stortchak, 9,740; N. White, 9,483; C. A. Wolf, 7,406; Accounts under \$6,000 - 266,884.

Other Payments (\$29,737,916)

Materials, Supplies, etc. (\$14,835,113):

Prince, A. T., 30,036; ABT Associates of Canada, 116,993; Atwell Fleming/Young Ltd., 37,219; Baker Gurney & McLaren Press Ltd., 47,090; Bratton Crews Cumming Group Inc., 30,626; Buchan, Lawton, Parent Ltd., 123,810; Canadian Furniture Leasing Company, 31,833; Cassels, Brock & Blackwell, 50,614; Chorley & Bisset Limited, 79,472; Chubb Security Locksmiths, 31,586; Coopers & Lybrand Consulting Group, 63,522; Data Resources Inc., 36,676; M. Daub, 59,435; DPA Group Inc., 145,970; Energy Pathways Inc., 50,192; Entre' Computer Centre, 63,343; Ethnic/AD Inc., 57,900; Farr & Associates Reporting Inc., 127,189; Fasken & Calvin, 104,898; FRC Services Co., 77,393; FRS Instrumentation & Controls Inc., 38,013; Globe Graphic Communications Inc., 89,525; GO Graphic, 102,898; Government Research Corporation, 50,000; Gowling & Henderson, 129,495; Graham Convention Management Inc., 56,962; H.A.S. Novelties Ltd., 35,884; Hatch Associates Ltd., 65,523; Heating, Refrigeration, Air Conditioning Institute of Canada, 217,291; Holman Design Ltd., 42,715; Human Factors North Inc., 31,418; Hurrier Currier Ltd., 47,402; Hycarb Engineering Ltd., 79,000; Industrial Economics Inc., 47,717; Informetrica Ltd., 30,200; J.T.L. Consulting, 42,047; Kent Marketing Services Ltd., 137,519; Kilborn Ltd., 34,033; Kodak Canada Inc., 51,245; Lease Corporation Ltd., 62,328; Legg Bros., Graphics Ltd., 34,351; Liddle Engineering Ltd., 50,277; Marbek Resources Consultants, 36,950; Maunder & Britnell Engineering Ltd., 77,657; McAinsh and Company Ltd., 58,171; McKim Advertising Ltd., 239,085; McManus & Associates, 125,609; Micro Mart, 38,974; Ministries: Agriculture and Food, 923,474; Attorney General, 343,797; Culture and Communications, 37,416; Colleges and Universities, 270,000; Consumer and Commercial Relations, 98,953; Education, 1,502,311; Government Services, 932,818; Housing, 156,181; Management Board, 54,399; Natural Resources, 94,089; Transportation, 567,467; Treasury and Economics, 35,530; Mohawk Data Sciences Ltd., 81,078; New York State Energy Research and Development Authority, 31,488; Noel C. Keeley Reporting Inc., 38,539; Ont-Ohio Synthetic Fuels Corp. Ltd., 48,000; Ontario Home Builders'

MINISTRY OF ENERGY — Continued

Assoc. 53,544; Ontario Hydro, 77,922; Ontario Research Foundation, 90,451; Osgoode Technical Translations, 60,844; Pansophic Systems of Canada Ltd., 30,000; Perry and Outerbridge, 154,711; Price Waterhouse Associates, 90,405; Printing House Ltd., 56,152; Proctor & Redfern Group, 47,282; Quan, Carruthers, King & Quan Consulting Ltd., 42,033; Reff Incorporated, 246,079; Renewable Energy in Canada, 125,954; Resource Integration Systems Ltd., 129,862; Resource Systems Group, 31,625; Resources for the Future, 35,406; Richard R. Perdue, 34,575; Rogers, Rogers, Moore, 108,878; Royal Society of Canada, 50,001; Scanada Consultants Ltd., 62,179; Skyline Displays, 55,417; Sound Products Inc., 43,565; St. Joseph Printing Ltd., 36,096; Stars and Type Incorporated, 53,798; Stevenson & Associates, 34,850; Stevenson, Kellogg, Ernst & Whinney, 118,678; Swiss Print & Graphics Limited, 40,859; Synergistics, 139,950; Tippet-Richardson Limited, 38,088; Wallace-Davey Industries Ltd., 103,283; Wang (Canada) Ltd., 142,170; Waterwood Productions, 87,391; William R. Waters Ltd., 45,000; Xerox Canada Inc., 103,957; Accounts under \$30,000 — 3,665,089.

Less: Recoveries from other Ministries (\$34,607): Accounts under \$30,000 - 34,607.

Grants, Subsidies, etc. (\$14,902,803):

Alberta Research Council, 35,000; Alcan International Ltd., 118,555; Association of Municipalities of Ontario, 235,000; Baycrest Centre for Geriatric Care, 33,020; Bendix Electronics Ltd., 43,750; Canadian Committee on Electrotechnologies, 30,000; Canadian Energy Research Institute, 75,000; Canadian Gas Research Institute, 150,000; Canadian Gas Assoc., 135,000; Canadian Liver Foundation, 30,000; Canadian Oxygenated Fuels Assoc., 40,000; Canadian Solifuels Inc., 137,975; Canadian Wood Energy Institute, 57,000; Celanese Canada Ltd., 41,250; Chromasco, 105,000; Chrysler Canada Ltd., 62,403; Cities: Belleville, 30,240; Burlington, 41,748; Cambridge, 44,066; Etobicoke, 73,002; Kitchener, 67,895; London, 117,670; Ottawa, 100,483; Stratford, 36,832; Timmins, 71,607; Toronto, 150,845; Windsor, 57,624; Woodstock, 40,922; York, 38,570; CNG Fuel Systems 65,000; Consumer's Gas Company Ltd., 34,000; Cook's Division of Gerbro Inc., 36,533; Dantec Electronics Ltd., 93,514; E. B. Eddy Forest Products Ltd., 499,263; Electrofuel Manufacturing, 125,000; ENDACOM 2000 Inc., 66,606; Energy Educators of Ontario, 170,000; Energy Probe, 35,000; Falconbridge Ltd., 234,850; Frozen Sun Inc., 76,000; ICG Utilities (Ontario) Ltd., 30,000; INCO Ltd., 175,000; Inverpower Controls Ltd., 45,000; Iogen Corporation, 34,340; J. M. Schneider Inc., 125,000; Kool-Fire Ltd., 50,000; Labatt Brewing Company Ltd., 34,600; LAC Minerals Ltd., 75,000; McMaster University, 36,472; Mississauga Hospital, 68,850; Molson Ontario Breweries Ltd., 48,750; Motor Wheel Corporation of Canada, 44,370; New York State Energy Research and Development Agency, 80,548; Nirabro Industries Ltd., 200,000; Nordic Furniture Industries (264794) Ontario Ltd., 33,720; Northeastern Ontario Chamber of Commerce, 45,000; Northland Power, 2,000,000; Ontario Hydro, 2,204,079; Ontario Research Foundation, 30,000; Paques Lavalin, 95,000; Peat Resources Ltd., 46,000; Petro-Sun International Inc/Snc Inc., 35,000; Procedair Industrie Inc., 100,000; Proctor and Gamble Inc., 101,635; Propane Gas Association Canada Inc., 90,000; Public Interest Advocacy Center in Trust, 40,000; R & J. Engineering Corporation, 42,850; R. J. Long Consulting Ltd., 45,421; Regional Municipality of Halton, 31,066; Resorption Canada Ltd., 67,200; St. Joseph's Health Centre of London, 70,772; St. Lawrence Reactors Ltd., 34,071; The Religeous Hospitallers of Saint Joseph of the Hotel Dieu of Kingston, 92,030; Tillsonburg Dist. Memorial Hospital, 37,767; Towns: Elliot Lake, 56,784; Kirkland Lake, 42,398; Kincardine, 80,099; Lindsay, 60,230; Nickel Centre, 48,511; Perth, 33,633; Whitby, 34,682; Whitchurch/Stouffville, 41,615; Townships: Goulbourn, 30,987; Marathon, 54,922; Trintek Systems Inc., 550,000; Union Gas Limited, 33,987; University of Toronto, 43,824; Victoria Hospital Corporation, 870,000; Volkswagen Canada Ltd., 66,250; Accounts under \$30,000 - 3,071,165.

Less: Recoveries from other Ministries (\$142,048): Environment, 40,274; Skills Development, 101,774.

Total Other Payments
Statutory (\$18,747)
Minister's Salary (\$14,529)

Hon. V. Kerrio April 1, 1987 to September 28, 1987

14,529

Parliamentary Assistant's Salary (\$4,218)

J. Poirier	April 1, 1987 to September 28, 1987	4,218
------------	-------------------------------------	-------

MINISTRY OF ENERGY — Concluded

Summary of Expenditure

Voted		
Salaries and Wages	10,869,618	
Employee Benefits	1,426,746	
Travelling Expenses	490,831	
Other Payments	29,737,916	
Statutory		42,525,111 18,747
Total Expenditure, Ministry of Energy		\$42,543,858

- - -

-

MINISTRY OF THE ENVIRONMENT

Hon. Jim Bradley, Minister

DETAILS OF EXPENDITURE

Voted

Salaries and Wages (\$94,263,409)

Temporary Help Services (\$1,058,135):

DGS Group, 45,870; Employers Overload Company, 54,251; Kelly Services Ltd., 30,187; Linda Kaye & Associates Inc., 46,520; Management Board of Cabinet, 352,902; Manpower Temporary Services, 54,890; Marberg Placement Services, 39,926; Pinstripe Personnel Inc., 36,959; Quantum Management Service Ltd., 49,773; Wordcom Centres Ltd., 182,646; Accounts under \$30,000 - 164,211.

Less: Recoveries from other Ministries (\$92,479): Ministry of the Attorney General, 92,479.

Employee Benefits (\$13,993,892)

- Payments to the Treasurer of Ontario re: Canada Pension Plan, 1,222,769; Group Insurance, 208,907; Long Term Income Protection, 797,911; Ontario Health Insurance Plan, 1,434,060; Supplementary Health and Hospital Plan, 681,436; Dental Plan, 551,709; Public Service Superannuation Fund, 4,251,585; Superannuation Adjustment Fund, 866,930; Unemployment Insurance, 2,184,180.
- Other Benefits Maternity Leave Allowances, 96,898; Attendance Gratuities, 336,587; Severance Pay, 799,634; Death Benefits, 19,947; Voluntary Exit Opportunities, 443,756.

Workers' Compensation Board, 117,620.

Less: Recoveries from Other Ministries, 20,037.

Travelling Expenses (\$4,457,809)

Hon. J. Bradley, 6,873; C. Hart, 660; L. South, 343; G. S. Posen, 3,100; R. M. McLeod, 7,185; J. G. Bagshaw, 11,573; W. R. Balfour, 7,132; R. A. Banach, 7,257; J. R. Barr, 11,977; J. T. Bassett, 7,065; R. M. Bell, 6,515; E. J. Bil, 7,099; B. C. Birmingham, 7,388; J. N. Bishop, 9,168; J. Blair, 12,119; N. Borodczak, 6,584; B. Borowy, 6,888; J. L. Bourque, 6,170; B. I. Boyko, 7,368; T. R. Brankovic, 6,187; J. R. Bray, 6,151; R. K. Brown, 12,641; A. J. Burnham, 13,962; R. C. Burns, 8,214; D. P. Caplice, 6,464; J. G. Carbis, 16,177; A. G. Carpentier, 6,703; W. J. Carr, 7,578; J. S. Carter, 9,711; D. G. Chapman, 10,577; P. Cinanni, 7,146; N. I. Conroy, 20,304; D. E. Corrigan, 6,139; W. A. Creighton, 13,642; D. I. Crocker, 15,265; J. A. Donnan, 6,229; J. Drummond, 10,804; C. E. Duncan, 10,988, R. A. Dunn, 12,083; R. R. Eamon, 6,512; D. C. Edwardson, 8,932; R. B. Eisen, 9,894; L. W. Fitz, 6,767; F. C. Fleischer, 6,272; P. E. Fox, 11,067; J. G. Fry, 15,661; G. Gallon, 7,357; G. R. Gammond, 6,406; M. M. Gavine, 6,606; W. J. Gibson, 12,710; J. W. Giles, 24,002; P. J. Gillespie, 16,907; W. Gregson, 7,537; S. I. Grey, 6,478; H. D. Griffin, 10,407; D. Guscott, 8,773; Y. S. Hamdy, 10,506; K. Haniff, 7,483; J. R. Harmar, 13,443; S. Harrington, 13,557; J. Hatton, 7,327; R. A. Helliar, 7,284; M. J. Heringer, 6,176; J. G. Herlihy, 11,055; N. E. Hester, 7,074; K. Hinrichsen, 13,164; G. M. Hobson, 9,091; R. C. Hore, 13,426; D. J. Hosfield, 12,424; B. R. Howden, 6,678; B. D. Howieson, 6,208; P. Hughes, 6,842; N. J. Hutchinson, 7,409; P. A. Inch, 14,320; D. R. Ireland, 7,983; J. F. Janse, 7,390; J. N. Jarvis, 6,991; M. I. Jeffery, 13,489; A. Jennings, 6,278; M. N. Karim, 8,420; J. Kenyon, 6,085; E. J. Keough, 9,246; M. F. Khoorshed, 14,288; R. S. King, 7,805; G. La Haye, 10,360; R. V. Lacoste, 7,874; C. L. Lafrance, 8,257; A. G. Lalonde, 13,602; E. D. Law, 7,119; P. Lessio, 6,481; P. C. Leung, 8,927; S. N. Linzon, 7,506; M. A. Looby, 8,077; M. Loveys, 9,216; A. L. Lugowski, 6,171; M. A. Lusis, 12,128; J. D. Luyt, 13,759; C. MacIntyre, 10,261; W. Marshall, 6,155; R. J. Martin, 6,862; P. G. McCubbin, 12,711; G. J. McKenna, 6,519; M. G. McKenny, 9,556; B. McMeekin, 6,430; D. A. McTavish, 13,147; D. W. Mertes, 6,156; W. J. Michalowicz, 9,336; P. K. Misra, 10,472; J. A. Moore, 7,364; O. H. Moore, 9,665; C. R. Muisiner, 7,933; R. D. Mundy, 13,473; M. G. Munro, 6,760; J. A. Murphy, 9,302; W. D. Murray, 9,167; J. E. Pagel, 6,164; J. O. Pomerleau, 8,577; R. R. Potvin, 7,304; P. Preston, 6,398; J. C. Ramshaw, 7,616; G. S. Rees, 6,886; L. G. Reid, 6,222; B. G. Reynold, 6,951; K. J. Richards, 7,963; L. A. Richman, 6,530; R. Robertson, 7,166; J. P. Roussel, 6,308; A. C. Roy, 8,958; M. Rudolph, 10,304; R. Savage, 8,567; G. H. Schmidt, 11,278; G. W. Scott, 12,734; L. D. Scott, 8,605; R. Sellence, 7,018; J. Shantz, 6,730; D. Shatil, 16,335; L. Shenfeld, 7,988; R. K. Sherman, 6,634; P. Solda, 12,318; A. C. Spires, 8,341; J. Stasiuk, 8,188; W. A. Steggles, 9,134; A. O. Stephens, 6,404; M. Sutterfield, 8,761; A. E. Symmonds, 6,298; J. Tidball, 10,833; J. W. Tooley, 7,290; M. H. Toza, 17,340; R. L. Van Biesbrouck, 8,432; P.

Van Caulart, 6,787; G. L. Van Fleet, 13,092; J. Vanderwal, 7,409; W. M. Vrooman, 17,157; W. C. Wager, 14,644; M. Watkiss, 6,483; R. H. Watson, 9,066; J. Wesno, 14,821; K. B. Wheaton, 12,148; H. F. Wright, 9,260; Accounts under \$6,000 - 3,000,462.

Other Payments (\$292,198,816)

Materials, Supplies, etc. (\$135,233,260):

- Aaron & Greenbelt Ltd., 113,352; ABF Business Forms Ltd., 31,733; Acme Building and Construction Ltd., 3,607,233; Acres International Limited, 345,788; Adnet Information System, 238,630; AES Data Ltd., 833,615; Ahearn & Soper, Inc., 43,896; AHS Canada Inc., 390,857; Ainley & Associates Ltd., 142,188; Air Muskoka, 96,676; Alcan Chemicals, 307,579; Alchem Inc., 52,051; Allied Colloids (Canada) Inc., 134,054; Alsi Contracting Ltd., 1,150,892; Amazing Waste Disposal, 31,548; American Water Works Association, 48,126; Amko Systems Inc., 47,091; Ampak Limited, 119,253; Amsco Service, 81,145; Anachemia Chemicals Ltd., 30,215; R. V. Anderson Associates Ltd., 158,117; Anderson Jacobson Canada Ltd., 129,503; Anixter Canada Inc., 54,329; Antares Electronics Inc., 60,439; Aquatic Ecostudies Ltd., 32,328; Acquatic Sciences Inc., 77,571; Arenburg Consultants Ltd., 31,593; Asdor Limited, 56,091; Atikokan H. E. C., 41,682; Atlas-Apex Roofing Ltd., 42,186; Atomic Energy of Canada Ltd., 94,907; Ausable-Bayfield Conservation Authority, 282,719; Avon Valve & Fittings Co. Ltd., 30,734;
- Bach-Simpson Ltd., 33,592; Barringer Magenta Ltd., 108,493; Basic Chemicals Ltd., 120,163; Battelle Pacific Northwest, 37,216; BDH Chemicals Canada Ltd., 242,420; BDH Chemicals Limited, 33,885; Beak Consultants Ltd., 486,497; Alfred Beam Contracting Ltd., 697,921; Bell Canada, 1,140,796; Belleville P. U. C., 176,730; Bennett Mechanical Installations Ltd., 251,747; Best Systems Corp., 55,191; Big Bear Services Ltd., 30,992; Don Billings Excavating, 39,011; B. & W. Bingley Steel Works, 113,585; Blue-Con Construction Inc., 2,056,786; BMB Compuscience Canada Ltd., 173,165; Bobcaygeon Hydro, 44,492; Bondar-Clegg & Co. Ltd., 418,606; Bonnier Technology Group (Canada) Inc., 47,030; N. C. Bonsor, 61,099; Booth Aquatic Research Group Inc., 226,891; Bradbury Service, 64,142; Bradford P. U. C., 48,144; Brampton, H. E. C., 511,954; Bramview Ford Sales Ltd., 33,152; Brantford P. U. C., 207,874; Bre-Ex Limited, 651,614; Brian Controls, 85,194; Brown & Huston Ltd., 65,687; EG & G Neil Brown Instrument Systems, 33,133; Browning-Ferris Industries of Toronto Ltd., 88,803; Browns Bottle, 38,607; Bry-Co. Engineering Ltd., 98,703; Burns International Security Services Ltd., 89,329;
- C. C. & C. Computer System Inc., 57,393; C.A.P.S.A. Consulting Ltd., 37,228; C-I-L Inc., 684,276; Cadillac Fairview Corp. Ltd., 35,000; Caledon Laboratories Ltd., 115,240; Cambridge and North Dufries H.E.C., 283,633; Cambrian Ford Sales 1975 Ltd., 36,131; Can-Ag Enterprises Ltd., 49,844; Can-Am Instruments Ltd., 33,066; Canadian Dredge & Dock Inc., 1,443,676; Canbar Products Ltd., 33,774; Canlab, 59,731; Canada Post Corporation, 81,893; Cantox Inc., 74,718; Canada Valve, 41,414; Canviro Consultants Ltd., 1,297,978; Carleton Place Hydro, 84,107; Cataraqui Region Conservation Authority, 44,875; Canadian Applied Technology, 356,339; Canadian Coalition on Acid Rain, 50,025; Canadian Construction Controls Ltd., 199,298; Canadian Council of Resource and Environment Ministers, 62,745; Canadian National Railways, 42,288; Canadian Oxygen Ltd., 83,994; Canadian Printco Limited, 87,694; Canadian Standards Association, 30,080; Canadian Tire Acceptance Ltd., 56,355; Cecchetto and Sons Limited, 46,074; Central Ontario Water Survey, 220,066; Chapleau H.E.C., 53,038; Chess Controls Inc., 44,911; Chisholm Fleming & Associates, 47,579; David J. Christie, 59,339; Chromatographic Specialties Inc., 110,481; Citibank Leasing Canada Ltd., 40,122; City Insurance Offices Limited, 39,548; Classic Computers, 40,201; Clayton Environmental Consultants Ltd., 78,160; CNCP Telecommunications, 31,336; Co-ordination Plus Inc., 60,100; Hugh Cole Construction Limited, 226,610; Comeau Technique Ltd., 49,207; The Communications Consortium, 42,529; Compugen Systems Ltd., 54,655; Computer Book & Supply Centre, 61,865; Computer Connection, 244,680; Computerland, 887,743; Concord Scientific Corp., 388,511; Conestoga-Rovers & Associates Ltd., 304,962; Confederation College of Applied Arts and Technology, 94,074; Consilium Communication Resource Group Inc., 32,424; Consumers' Gas System, 160,934; Control & Metering, 69,786; Cornwall Electric, 109,912; Cortec Installations, 129,483; Craftwood Construction Co. Ltd., 108,663; Eugene Craig Septic Service Ltd., 61,373; Crosstown Olds Chev. Ltd., 48,290; Crothers Limited, 42,097; Croydon Furniture Systems Inc., 154,988; Cumming-Cockburn & Associates Ltd., 58,065; Currier & Smith Ltd., 64,047; Curry Jefferson Environmental Services, 42,663;
- D & D Woodwork Inc., 32,411; Dale & Company Limited, 47,421; Datafile, 120,062; Deloitte Haskins & Sells, 79,615; Dependable Truck & Tank Limited, 42,586; Deseronto P.U.C., 39,504; Devgroup Limited, 76,502; Digital Equipment of Canada Ltd., 288,536; M. M. Dillon Ltd., 982,819; Dionex Corporation, 90,040; Diversified Business Communications Ltd., 120,990; Diversey Wyandotte Inc., 70,471; Donin Berger Systems, 34,173; H. R. Doornekamp Construction Ltd., 47,395; Dorr-Oliver (Canada) Ltd., 456,673; Dresden P.U.C. 51,409; Dufferin Construction Co., 824,892; Dunnville H.E.C., 53,406; Duntri

106

Construction Ltd., 37,717; Regional Municipality of Durham, 6,966,293; Town of Durham, 43,445;

- Eaglebrook Environmental Corp., 513,612; Ecologistics Ltd., 119,699; Ecological Services for Planning Ltd., 71,870; Edland Building Systems Inc., 90,306; Township of Edwardsburgh, 36,566; EG & G Instruments, 39,639; Electro Sonic Inc., 65,988; Ellis-Don, 95,000; Emex Systems Inc., 89,445; J. W. Environmental Data Inc., 47,333; Environorth Associates Inc., 132,152; Enviroclean, 109,929; Environmental Applications Group, 275,363; Envirotech, 46,162; Environmental Engineering Services, 53,411; Environmental Monitor Drilling Ltd., 33,905; Ert Inc., 195,515; Essex Region Conservation Authority, 34,102; Esso Petroleum Canada, 161,395; Euler Motors Limited, 50,540; Exceltronix Components & Computing Inc., 105,383;
- F & M Farms, 64,310; Facca Construction Inc., 672,954; Fanchem Ltd., 374,424; Farr & Associates Reporting Inc., 52,828; E. Fernley Ltd., 41,990; Fisher Scientific Co. Ltd., 381,713; Flow-Kleen Technology Ltd., 234,917; Flygt Canada Ltd., 122,959; Forest City Communications, 52,802; Town of Forest, 80,216; Freeway Ford Sales Limited, 56,190; Friends of the Wye Marsh Inc., 38,000; Jack A. Frost Ltd., 57,031; J. E. Fuller & Sons, 33,586; Fuller-Traylor Limited, 30,689;
- G & H Graphics, 77,589; Gabinet Studios Inc., 32,985; Gartner Lee Ltd., 178,101; John Gauthier, 36,230; GE Canada Inc., 47,463; Gelman Sciences Inc., 60,416; General Packaging Limited, 101,777; General Chemical Canada Ltd., 1,534,105; Genest Murray Desbrisay Murray, 48,879; Giles Chevrolet-Oldsmobile Ltd., 32,789; Global upholstery Company Ltd., 110,054; GM Machine Shop, 44,646; Goderich P.U.C., 38,094; Golder Associates (Eastern Canada) Ltd., 34,248; Gore & Storrie Ltd., 1,048,548; Graham & Wolfe & Associates Inc., 84,801; Grand & Toy Ltd., 62,528; Grand River Conservation Authority, 60,799; Graphic Controls Canada Ltd., 57,218; Graphic Papers, 36,965; Greer Galloway and Associates Ltd., 79,722; Grey-Sauble Conservation Authority, 42,392; Town of Grimsby, 37,988; Guillevin International Inc., 30,977;
- Hadovic Construction Ltd., 117,524; Haldimand H.E.C., 41,245; Regional Municipality of Halton, 930,960;
 Hamilton Modular Buildings, 32,492; J. E. Hanna Associates Inc., 66,185; Harrisons & Crosfield (Canada)
 Ltd., 521,837; Harts Upholstered Products Co. Ltd., 50,089; F. C. Haussmann Consulting, 62,465;
 Hawkesbury Hydro, 99,281; Hearst P.U.C., 38,010; Bob Hendricksen Construction Ltd., 387,707; Henry's, 32,922; Herron Chevrolet Oldsmobile, 31,911; Hewlett-Packard Canada Ltd., 1,516,576; James F. Hickling Management Consultant Ltd., 30,000; Holiday Inn, 52,681; Honeywell Ltd., 78,553; HRH Enterprises, 33,963; Township of Huntingdon, 34,290; Hutchinson Smiley Ltd., 56,260;
- IBM Canada Ltd., 81,099; IC Controls Ltd./Ltee., 32,266; ICG Utilities (Ontario) Ltd., 193,097; Ideal Supply Ltd., 37,539; Ingersoll P.U.C., 50,810; Inter City Papers Ltd., 77,607; Intera Technologies Ltd., 681,272; Interleaf Can. Inc., 55,535; International Water Supply, Ltd., 30,341; Iview Design Inc., 47,297;
- Jandersam Enterprises Ltd., 35,361; Janin Building & Civil Works Ltd., 1,513,959; Jarsno Equipment Inc., 249,236; J. Jenkin & Son Garden Supplies Ltd., 174,958; Karen Jessop, 37,783; Johns Scientific, 123,472; Johnson & Higgins Willis Faber Ltd., 143,792;
- Kam Motors Limited, 44,322; Kapuskasing P.U.C., 50,171; R. T. Kelley & Associates, 79,461; Kelley Advertising Inc., 64,153; W. R. Key Limited, 33,038; Keystone Valve (Canada) Ltd., 31,745; S. P. Kinney Engineers Inc., 34,3?7; Kitchener-Wilmot H.E.C., 334,023; Knox Martin Kretch Ltd., 225,487; Kodak Canada Inc., 41,370; Kon-Mag Trucking Ltd., 302,923; Joe Konigshofer, 137,654; Kwi Construction, 400,765;
- Lafontaine, Cowie, Buratto & Associates Ltd., 474,732; Laidlaw Waste Systems Ltd., 45,403; Lake Simcoe and Region Conservation Authority, 237,784; Lakehead Region Conservation Authority, 34,768; Laking Construction Inc., 88,016; Lancaster Business Forms Canada Ltd., 33,813; Land Use Research Associations, 34,002; Lawrason's Chemicals Ltd., 32,693; Lawrence and Associates, 46,062; LCI Ltd., 36,279; Letham, Jarvela Ltd., 127,541; Levitt-Safety Ltd., 223,311; Lisle-Metrix Ltd., 42,670; M. J. Little, 50,794; Logical Design Inc., 38,561; London Business Interiors 37,898; Lowery's Limited, 88,747; M.I.C. Co., 35,908; Liquid Waste Service & Systems Ltd., 36,121;
- MacLaren Engineers Inc., 247,457; MacLaren Plansearch Inc., 502,701; MacLean Hunter Paging, 76,847;
 Madawaska Valley Air Service, 33,071; Maitland Valley Conservation Authority, 102,525; Mandel Scientific Co. Ltd., 66,922; Mann Testing Laboratories Ltd., 211,602; Maple Engineering & Construction Co. Ltd., 1,808,569; Marbury Advertising Communications Inc., 32,934; Village of Markdale, 41,761; Marshall Macklin Monaghan Ltd., 160,642; Estate of John Masionis, 45,000; Matheson Gas Products Canada Inc., 107,645; McAinsh & Co. Ltd., 111,441; N. McCubbin Consultants, Inc., 72,844; H.J.

McFarland Construction Co., 87,089; McKim Advertising Ltd., 343,136; McLuhan & Davies Communications, 71,089; McQuest Marine Sciences Limited Development, 36,659; MCW Computers Ltd., 207,643; Meaford P.U.C., 35,445; Medigas Limited, 119,670; The MEP Company, 49,918; Merley Chains Ltd., 76,807; Metalbestos Erectors Ltd., 80,196; Metrex Instruments Ltd., 67,491; The Metro Cab Co. Ltd., 51,623; Metropolitan Toronto & Region Conservation Authority, 330,392; Michael Michalski Associates, 188,800; Micro Mart, 70,905; Micro Canada Inc., 45,749; Micro Plus, 42,368; Miller, Thomson, Sedgewick, Lewis & Healy, 102,535; Millipore Ltd., 87,199; Milltornics Ltd., 64,223; Minden Sewer System, 59,152; Mines Assay Supplies Ltd., 35,685; Ministries: Agriculture & Food, 511,819; Attorney General, 1,395,921; Community & Social Services, 36,503; Government Services, 4,458,391; Health, 133,664; Management Board, 336,533; Municipal Affairs, 2,340,897; Natural Resources, 72,542; Transportation & Communications, 163,834; Treasury & Economics, 242,838; Mississauga Hydro, 4,473,504; Gord Mitchell General Contractor, 50,873; Molot Environmental Services Inc., 37,946; Moniteq Limited, 56,426; Monteith Ingram Graham Ltd., 356,519; Mel Murdoch Ltd., 61,289; District Municipality of Muskoka, 56,007;

- Nadeco Limited, 664,641; Napier-Reid Ltd., 33,821; Neath Toronto Ltd., 936,768; Neptune Meters Limited, 63,494; Nethercut & Co. Ltd., 166,419; Niagara Peninsula Conservation Authority, 48,384; Nicholson's Waste Haulage, 85,102; Nickel District Conservation Authority, 47,132; Nortech Control Equipment Inc., 165,599; North Bay, H.E.C., 151,219; North Bay-Mattawa Conservation Authority, 30,092; Northwest Digital Ltd., 194,543; Norton Company Ltd., 662,635; Norwegian Institute for Water Research, 54,000; Nu Start Electric Motors Ltd., 30,587;
- Oakes Construction, 475,377; Office Equipment Inc., 84,690; Oliver, Mangione, McCalla & Associates Ltd., 95,786; Olivetti Canada Ltd., 366,244; Ontario Chrysler (1977) Ltd., 136,965; Ontario Hydro, 5,295,413; Ontario Research Foundation, 416,619; Orangeville Hydro, 83,959; Oro Sanitation Services Ltd., 51,962; Regional Municipality of Ottawa-Carleton, 122,015; Owen Sound P.U.C., 46,360; Oxford Scientific Products Inc., 120,081;
- Paris P.U.C., 35,734; Parry Sound P.U.C., 57,276; Peacock Incorporated, 155,158; Regional Municipality of Peel, 713,441; Pennwalt Inc., 76,617; Perkin-Elmer (Canada) Ltd., 341,496; City of Peterborough, P.U.C., 270,200; County of Peterborough, 75,376; Petro-Canada, 361,513; Petrolia P.U.C., 201,768; Phyto-Tec Group, 79,036; Price Waterhouse, 43,000; The Proctor & Redfern Group, 2,779,289; Programmed Communications Limited, 41,165; Project Planning Associates Ltd., 330,517; Promac Controls Inc., 57,879; Purolator Courier Ltd., 101,736;

Questech Computers of Can. Inc., 53,929;

- R.M.R.S. Systems, 157,600; Raydel Agri Services, 263,840; Raymar Haulage Inc., 458,896; Receiver General for Canada, 1,935,831; Reed Stenhouse Limited, 467,271; Reff Incorporated, 38,215; Rejean Vaillancourt & Sons Ltd., 58,505; Renfrew H.E.C., 38,356; Rexnord Canada Ltd., 66,547; J. L. Richards & Associates Ltd., 296,527; Robin Creative Productions Ltd., 70,952; A. J. Robinson & Associates Inc., 120,383; Rockland Hydro, 41,098; Rondar Inc., 32,872; Roto-Rooter Sewer Service, 31,208; Royal York, 37,959; Ruddy Electric Wholesale Co. Ltd., 37,629; Ryan Analytical Services, 64,800;
- Safety Supply Canada, 97,262; Sandercock Construction (1976) Ltd., 1,727,063; Sanexen International Inc., 321,046; Sargent-Welch Scientific of Canada, Limited, 88,843; Sarnia Hydro, 575,644; Sault Ste. Marie P.U.C., 216,677; Savin Canada Inc., 102,987; F. H. Schaedlich Consulting Ltd., 319,668; Rene Schoepflin & Associates Inc., 56,119; Schwing Canada, Inc., 107,918; Sciex Inc., 855,375; Seigniory Chemical Products Ltd., 37,110; Seneca College, 32,331; Senes Consultants Limited, 223,877; Sentrol Systems Ltd., 53,760; Sheldon S. Zelitt & Associates Inc., 50,181; Shell Canada Products Ltd., 201,912; Siemens Electric Ltd., 40,290; Simcoe Engineering Group Ltd., 166,009; Simcoe H.E.C., 97,295; 617963 Ontario Inc., 3,242,795; W. M. Slater & Associates, 235,139; Smith's Water & Pumping Service, 73,050; Town of Smiths Falls, 32,957; Somerville Car & Truck Rental Ltd., 41,474; Sommers Motor Generator Sales Ltd., 63,012; The Spencer Francey Group, 30,161; J. B. Sprague Associates Ltd., 85,000; City of St. Catharines, 260,000; St. Marys P.U.C., 39,253; Standard Pressure Pipe, 1,557,006; Stark Comminications Inc., 48,793; Town of Stayner, 38,200; Sternson Limited, 74,492; Stratford P.U.C., 53,611; Sturgeon Falls H.E.C., 30,352; Summa Engineering Ltd., 55,174; Sunoco Incorporated, 44,795; Supelco Incorporated, 94,076; Sutherland & Schultz, 133,409; Swish Maintenance Ltd., 31,978; Synergistics Consulting Ltd., 35,735;
- T G L Environmental Inc., 73,119; Tarandus Associates Ltd., 60,945; Technicon Canada Inc., 46,747; Technical Marketing Associates Ltd., 499,931; Corporation of the Township of Tecumseth, 35,132; Terochem Laboratories Ltd., 35,387; Terris, Edgecombe, Hecker & Wayne, 74,482; Texaco Canada Inc., 144,159;

Thermo Jarrell Ash (Canada) Limited, 82,128; Thomas Waste Management Limited, 66,582; Thornbury P.U.C., 110,671; Thunder Bay Chemicals Ltd., 37,258; Tillsonburg P.U.C., 43,430; TNT Skypak, 33,700; Municipality of Metropolitan Toronto, 214,683; Tracs Construction Ltd., 214,083; Trent University, 31,248; Trenton P.U.C., 147,807; Tricil Limited, 49,106; Trow Hydrology Consultants Ltd., 78,353; J. Troy Control Systems Inc., 47,931;

- Uma Engineering Ltd., 52,983; Union Gas Ltd., 105,608; United States Department of Commerce, 32,510; Universities: Carleton, 61,500; Lakehead, 500,839; McMaster, 58,085; Toronto, 304,808; Upper Thames River Conservation Authority, 363,606;
- Vallance Brown/Northern Canada Sales, 30,982; Van Bree Drainage and Bulldozing Limited, 1,319,142; Van Waters & Rogers Ltd., 81,083; Vanbots Construction Co. Ltd., 31,525; Vanderloot, Haynes & Baxter, P. C., 38,818; Varamae Construction Limited, 3,913,391; Varian Canada Inc., 120,258; Versatel Corporate Services Limited, 50,045; Victor & Burrell Research and Consulting, 43,742; Vollmer & Associates Contractors Ltd., 250,510;
- Wackenhut of Canada Ltd., 53,294; Wallaceburg H.E.S., 50,511; Wallaceburg Water Commission, 39,524;
 Wallace & Tiernan, 103,129; Town of Wallaceburg, 67,768; Wasaga Beach H.E.C., 53,518; Waterloo North Hydro, 270,528; Regional Municipality of Waterloo, 127,240; WCI Waste Conversion Inc., 30,093; Webcom Limited, 51,072; Wellford, Wegman & Hoff, 103,555; County of Wellington, 51,232; Township of West Lincoln, 104,203; Westburne Electric Supply Ltd., 46,631; Westdale Enterprises, 76,244; Western Scientific Services Ltd., 36,678; Westinghouse Canada Inc., 140,301; Westwood Drain Co. Ltd., 722,374; Wheatley P.U.C., 59,667; Township of Wilmot, 48,568; Woods Gordon Management Consultants, 105,588; Woodstock Chrysler Sales (1970) Ltd., 35,166; World of Software, 132,955; Wyllie & Ufnal Consultants Ltd., 81,951;

Xerox of Canada Ltd., 325,758;

YMCA Geneva Park Conference Centre, 50,593; Regional Municipality of York, 1,494,838;

Zenon Environmental Enterprises Ltd., 1,290,443;

Accounts under \$30,000 - 21,105,974.

Less: Recoveries from other Ministries (\$287,014): Skills Development, re: Salaries 287,014.

Less: Provincial subsidies to Municipalities Qualifying for Assistance on 1987/88 disbursements (\$11,496,626): Provincial Subsidies on 1987/88 disbursements, 11,496,626.

Grants, Subsidies, etc. (\$156,965,556):

Payments to Health Units under The Environmental Protection Act Part VII (\$4,589,807):

Algoma, 97,540; Brant County, 44,271; Bruce County, 98,184; Durham, 180,667; Eastern Ontario, 263,511; Elgin-St. Thomas, 52,248; Grey-Owen Sound, 163,778; Haldimand-Norfolk, 130,707; Haliburton, Kawartha, Pine Ridge, 305,587; Halton, 55,143; Hamilton-Wentworth, 157,932; Huron County, 69,360; Kingston, Frontenac & Lennox & Addington, 202,752; Leeds, Grenville & Lanark, 307,316; Middlesex-London, 150,579; Niagara, 69,044; Northwestern 106,655; Oxford County, 40,034; Peel Regional, 97,226; Perth District, 59,722; Peterborough, 129,009; Porcupine, 59,364; Renfrew, 215,085; Simcoe, 553,637; Sudbury, 206,455; Waterloo, 62,832; Wellington Dufferin Guelph 205,468; Metro Windsor-Essex, 74,472; York Regional, 213,947; Hastings & Prince Edward, 161,221; Accounts under \$30,000 — 56,061.

Payments to Municipalities Qualifying for Assistance — Municipal Projects (\$107,167,905):

Metropolitan, Regional & District Municipalities (\$42,757,336):

Durham, 1,243,941; Haldimand-Norfolk, 519,884; Halton, 6,215,579; Hamilton-Wentworth, 803,902; Muskoka, 1,447,544; Niagara, 10,479,092; Ottawa-Carleton, 2,698,782; Peel, 988,805; Sudbury, 973,212; Toronto, 15,461,542; Waterloo, 1,813,502; York, 111,551.

Cities (\$9,243,588):

Guelph, 2,186,357; London, 2,071,869; Ottawa, 45,000; Owen Sound, 259,537; Peterborough, 389,723; St. Thomas, 36,284; Timmins, 980,787; Windsor, 3,097,532; York, 176,499.

Towns (\$14,770,585):

Almonte, 523,560; Arnprior, 84,578; Aylmer, 105,243; Belle River, 86,374; Blind River, 79,069; Carleton Place, 1,299,541; Charlton, 730,011; Chesley, 130,972; Clinton, 48,937; Cobalt, 358,053; Collingwood, 65,431; Englehart, 51,908; Exeter, 65,205; Fort Erie, 288,707; Goderich, 536,124; Haileybury, 498,785; Hanover, 407,226; Hawkesbury, 63,679; Hearst, 82,772; Ingersoll, 333,064; Iroquois Falls, 58,699; Kingsville, 123,165; Kirkland Lake, 894,207; Meaford, 31,396; Mitchell, 44,141; Mount Forest, 95,143; New Liskeard, 56,542; Nickel Centre, 114,400; Orangeville, 79,952; Palmerston, 1,558,090; Paris, 215,863; Parry Sound, 526,655; Penetanguishene, 371,971; Perth, 114,210; Pickering, 306,459; Port Elgin, 110,221; Port Hope, 50,215; Richmond Hill, 2,266,879; Seaforth, 50,675; Sioux Lookout, 175,214; Southampton, 596,191; Sturgeon Falls, 183,774; Trout Creek, 219,411; Valley East, 140,000; Vaughan, 199,985; Walden, 66,555; Walkerton, 112,873; Whitchurch-Stouffville, 33,824; Wiarton, 47,560; Wingham, 87,076.

Townships (\$21,848,677):

Alfred, 103,226; Ameliasburgh, 32,166; Atikokan, 3,130,853; Bastard & S. Burgess, 36,576; Billings and Allan East, 59,126; Black River-Matheson, 403,454; Brant, 116,680; Chapleau, 54,757; Chapple, 162,036; Charlottenburgh, 487,051; Clarence, 195,942; Colchester South, 164,167; Cornwall, 134,820; Dysart et al, 54,000; East Hawkesbury, 163,445; Edwardsburgh, 80,922; Enniskillen, 99,996; Euphrasia, 130,040; Field, 79,568; Finch, 103,215; Golden, 759,528; Gosfield South, 35,377; Hagar, 42,303; Hagarty & Richard, 135,500; Hay, 1,191,406; Himsworth North, 71,221; Hornepayne, 790,719; Howland, 93,235; Ignace, 384,751; Innisfil, 306,011; Jaffray & Melick, 228,528; King, 74,520; Kingston, 637,298; Larder Lake, 1,491,642; London, 56,198; Loughborough, 118,000; MacDonald, Meredith & Aberdeen Additional, 49,064; Malden, 71,500; Marathon, 185,642; Mattice-Val Cote, 65,661; McDougall, 145,350; Michipicoten, 433,920; Montague, 89,624; Moore, 118,774; North Plantagenet, 194,536; North Shore, 172,073; Opasatika, 36,720; Osnabruck, 44,986; Petawawa, 55,850: Radcliffe, 80,000; Rear of Leeds & Lansdowne, 200,000; Red Rock, 43,686; Romney, 99,817; Roxborough, 110,652; Rutherford & George Island, 2,265,494; Sherwood, Jones and Burns, 51,800; Sidney, 1,113,852; Smith, 52,010; Sombra, 38,741; Southwold, 51,569; Springer, 402,147; Stafford, 218,144; Stanley, 36,630; Thurlow, 236,395; Val Rita-Harty, 33,514; White River, 1,289,925; Yarmouth, 1,603,654; Zorra, 48,670.

Villages (\$6,645,274):

Alfred, 79,560; Bancroft, 473,861; Beeton, 197,931; Bloomfield, 34,425; Cardinal, 180,953; Chesterville, 99,892; Cobden, 259,587; Cookstown, 1,899,450; Deloro, 175,067; Dutton, 40,704; Eganville, 89,046; Erin, 310,647; Frankford, 44,144; Lucan, 149,168; Lucknow, 56,161; Madoc, 550,632; Maxville, 115,821; Mildmay, 334,305; Paisley, 66,690; Ripley, 44,249; Rodney, 39,314; St. Isidore de Prescott, 34,884; Sundridge, 130,662; Tiverton, 40,715; Tottenham, 818,366; Wellington, 127,677; Winchester, 130,993; Woodville, 120,370;

- Improvement Districts (\$548,775): Shedden, 548,775.
- Counties (\$1,560,348): Oxford, 1,560,348.

Local Service Boards (\$2,644,564):

Armstrong, 170,882; Gogama, 174,433; Hallebourg, 793,806; Hudson, 131,368; Jogues, 708,721; Moosonee, 628,939; Thorne, 36,415.

Public Utility Commissions (\$3,823,184):

Alliston, 279,114; Brantford, 104,798; Coburg, 1,162,118; Gananoque, 170,807; Ingersoll, 310,300; North Dorchester, 135,667; Norwich, 40,340; Paris, 508,944; Peterborough, 61,046; Petrolia, 110,596; Prescott, 751,403; Ridgetown, 59,433; Trenton, 128,618.

Corporations (\$1,888,185):

Ainley & Associates Ltd., 31,297; R.V. Anderson Associates Ltd., 55,971; Canviro Consultants Ltd., 73,057; Cecchetto & Sons Limited, 138,221; M.M. Dillion Ltd., 45,641; Gore & Storrie Ltd., 216,036; MacLaren Engineers Inc., 79,551; Marshall Macklin Monaghan Ltd., 113,765; McNeely Engineering Ltd., 65,979; Pollutech Ltd., 34,789; Proctor & Redfern Group, 130,980; Rainone Trucking & Construction Ltd., 772,940; J.L. Richards & Associates Ltd., 36,780; Simcoe Engineering Group Ltd., 93,178.

Ministries (\$662,629): Northern Development and Mines, 438,534; Transportation & Communications, 224,095. Accounts under \$30,000 - 774,760. Payment to Municipalities Qualifying for Assistance — Special Municipal Improvements (\$1,528,223): Borough of East York, 618,593; City of Toronto, 189,013, City of York, 720,617. Payments to Municipalities Qualifying for Assistance — Provincial Projects (\$11,808,774): Regional Municipalities (\$3,112,197): Peel, 2,894,832; York, 217,365. Towns (\$1,684,161): Alliston, 41,959; Fort Erie, 1,614,593; Ridgetown, (39,405); Thornbury, 67,014. Townships (\$2,558,038): Georgina, 379,086; Sandwich West, 2,102,980; Tecumseth, 40,734; Cosby, Mason & Martland, 35,238. Counties (\$4,418,924): Essex, 59,300; Lambton, 4,359,624. Accounts under \$30,000 - 35,454. Payments under Canada/Ontario Agreement Program (\$392,072): City of Cornwall, 67,310; Township of Innisfil, 299,315; Accounts under \$30,000 - 25,447. Infrastructure Planning Studies (\$2,426,763): Regional & District Municipalities (\$441,028): Halton, 94,680; Muskoka, 72,332; Sudbury, 274,016. Cities (\$810,690): Cornwall, 68,175; Etobicoke, 113,913; North York, 157,500; Ottawa, 45,000; Owen Sound, 43,132; Scarborough, 215,510; Windsor, 95,460; York, 72,000. Towns (\$631,467): Fort Erie, 131,100; Lincoln, 55,724; Markham, 77,071; Niagara-on-the-Lake, 127,476; Port Hope, 40,500; Prescott, 199,596. Townships (\$33,300): Goulbourn, 33,300. Public Utility Commissions (\$77,042): Scarborough, 77,042. Villages (\$30,066): Port Stanley, 30,066. Accounts under \$30,000 - 403,170. Regional Priorities (\$4,515,316): Cities (\$1,300,000): Timmins, 1,300,000. Towns (\$1,355,000): Charlton, 105,000; Iroquois Falls, 470,000; Kirkland Lake, 200,000; Parry Sound, 215,000; Sturgeon Falls, 365,000. Townships (\$1,254,011): Atikokan, 483,400; Black River-Matheson, 65,836; Golden, 90,075; Hornepayne, 147,500; Johnson, 44,700; McDougall, 45,000; Rutherford & George Island, 200,000; White River, 177,500.

PUBLIC ACCOUNTS, 1987-88

MINISTRY OF THE ENVIRONMENT - Continued

Local Service Boards (\$538,109): Caramat, 28,260; Gogama, 50,000; Hallebourg, 44,750; Hudson, 86,736; Jogues, 33,100; Moosonee, 295,263.

Accounts under \$30,000 - 68,196.

- Less: Recoveries from Other Ministries (\$4,515,356): Ministry of Northern Development and Mines, 4,515,356.
- Grant to the Ontario Municipal Engineers Association (\$66,000): Ontario Municipal Engineers Association, 66,000.
- Grant to the Ontario Federation of Anglers and Hunters (\$50,600): The Ontario Federation of Anglers and Hunters, 50,600.
- Grants for Environmental Conferences (\$127,814): Accounts under \$30,000 - 127,814.
- Grants for Public Environmental Educational Projects (\$405,888): Children's Environmental Festival, 50,000; Federation of Ontario Naturalists, 37,000; Ontario Environment Network, 48,200; Public Focus, 75,000; Energy Probe, 35,000; Accounts under \$30,000 - 160,688.
- Grant for Excellence in Research Awards (\$4,000): Accounts under \$30,000 - 4,000.

Transfer Payments — Health Related Environmental Research Projects (\$2,899,136):

- Lake Simcoe and Region Conservation Authority, 61,000; Laurentian University, 49,000; MacLaren Plansearch Inc., 47,021; Nutech Energy Systems Inc., 300,000; Universities: Brock, 135,518; Carleton, 74,000; Guelph, 124,300; McGill, 41,750; McMaster, 340,432; Ottawa, 63,500; Trent, 147,767; Toronto, 741,450; Waterloo, 279,965; Windsor, 48,300; York, 308,780; Accounts under \$30,000 – 136,353
- Grants for Beach Studies (\$460,612): Municipality of Metropolitan Toronto, 460,612.
- Grant to the Dorset Laboratory Daycare and Learning Centre, (\$5,000): Accounts under \$30,000 - \$5,000.
- Grant to the Canadian Environmental Law Research Foundation (\$57,000): Canadian Environmental Law Research Foundation, 57,000.
- Grant to Trent University (\$15,680): Accounts under \$30,000 - 15,680.
- Grants for Pollution Control Studies (\$225,450): Regional Municipalities (\$82,350): Durham, 35,550; Niagara, 46,800.
 - Cities (\$54,000): Sarnia, 54,000.
 - Accounts under \$30,000 89,100.
- Grants for Waste Disposal Site Improvements (\$1,013,041): Cities (\$130,000): Brockville, 30,000; Peterborough P.U.C., 100,000.
 - Towns (\$320,430): Bracebridge, 160,000; Hearst, 38,430; Iroquois Falls, 82,000; Paris, 40,000.
 - Townships (\$223,517): Alice & Fraser, 78,953; Moonbeam, 53,913; Seymour, 55,000; East Luther, 35,651.

112

Accounts under \$30,000 339,094.
Grants for Municipal Source Separation (\$2,897,661): Corporations (\$958,985):
Grey Bruce Waste Recycling, 76,000; Niagara Employment Agency Inc., 218,526; The North Simcoe Waste Management Association, 121,353; Scott's Plains Recycling Inc., 196,626; Third Sector Recycling, 276,000; West Northumberland Recycling Group, 70,480.
Regional Municipalities (\$386,403): Durham, 189,000; Halton, 197,403.
Citiies (\$1,438,106): Brampton, 314,000; Cambridge, 104,305; Guelph, 164,977; Mississauga, 535,452; Ottawa, 282,317; Stratford, 37,055.
Accounts under \$30,000 114,167.
Grant to the Recycling Council of Ontario (\$102,151): Recycling Council of Ontario, 102,151.
Grant to the Canadian Waste Exchange (\$25,000): Accounts under \$30,000 - 25,000.
Capital Grants for Waste Treatment/Disposal Site and 4R's: Reduction, Reuse, Recycling and Recovery (\$4,301,896): Metropolitan & Regional Municipalities (\$2,820,551): Durham, 173,246; Halton, 1,502,198; Toronto, 790,107; Waterloo, 355,000.
Cities (\$591,595): Guelph, 111,272; Hamilton, 142,428; Kanata, 47,500; St. Catharines, 160,500; Sault Ste. Marie, 56,695; Waterloo, 73,200.
Towns (\$162,010): Grimsby, 46,190; Penetanguishene, 39,220; Richmond Hill, 76,600.
Townships (\$36,422): Black River Matheson, 36,422.
Corporations (\$169,193): Capital Paving, 30,000; Stelco Inc., 30,000; Reclamation Services, 36,360; The Slovtec Corporation, 37,400; Third Sector Recycling, 35,433.
Conservation Authorities (\$307,000): Essex Region, 307,000.
Accounts under \$30,000 - 215,125.
Household Special Waste Collection Grants (\$171,287): Regional Municipality of Hamilton-Wentworth, 30,000; Accounts under \$30,000 — 141,287.
Grants for Industrial 4R's: Reduction, Reuse, Recycling and Recovery (\$100,000): McMaster University, 40,113; Accounts under \$30,000 — 59,887.
Grants for the Promotion of Recycling and Waste Reduction (\$400): Accounts under \$30,000 — 400.
Grant to the Paudash Lake Conservation Association (\$7,500): Accounts under \$30,000 — 7,500.
Grant to Sir Sandford Fleming College (\$33,100): Sir Sandford Fleming College, 33,100.

MINISTRY OF THE ENVIRONMENT — Continued		
Grants for Intervenor Funding (\$72,000): — Petro-Sun/Snc Energy from Waste facility, 30,000; — Hwy. #416 — Nepean, 12,000; — R. M. Halton — Landfill, 30,000.		
Grant to the American Water Works Association (\$7,500): Accounts under \$30,000 — 7,500.		
Grant to the American Public Works Association (\$10,000): Accounts under \$30,000 — 10,000.		
Grant to the Pollution Control Association of Ontario (\$7,500): Accounts under \$30,000 — 7,500.		
Grant Township of Sidney (\$365,000): Township of Sidney, 365,000.		
Grant Environmental Security Account (\$971,941): Regional Municipalities (\$126,444): Waterloo, 126,444.		
Cities (\$845,497): St. Catharines, 175,000; Waterloo, 670,497.		
Grants for Pesticides Research (\$397,850): The Sault College of Applied Arts & Technology, 38,500; Universities: Guelph, 210,350; Trent, 45,000; Accounts under \$30,000 - 104,000.		
Grant for Termite Control (\$500,000): Borough of East York, 142,000; City of Toronto, 300,000; Town of Leamington, 30,000; Accounts under \$30,000 — 28,000.		
Grant to the Pollution Probe Foundation for the Hyde Park Study (\$75,000): Pollution Probe Foundation, 75,000.		
Grant to the Canadian Coalition on Acid Rain (\$50,000): Canadian Coalition on Acid Rain, 50,000.		
Grant to the Institute for Research on Public Policy (\$25,000): Accounts under \$30,000 — 25,000.		
Transfer Payments — Grants for Agreements under Part VII, EPA (\$1,045): Accounts under \$30,000 — 1,045.		
Transfer Payments — Ontario Waste Management Corporation (\$13,600,000): Ontario Waste Management Corporation, 13,600,000.		
Total Other Payments		
Statutory (\$1,255,260)		
Minister's Salary (\$28,743)		
Hon. J. Bradley April 1, 1987 to March 31, 1988 28,743		
Parliamentary Assistant's Salary (\$8,695)		
C. Hart September 29, 1987 to March 31, 1988 4,489 L. South April 1, 1987 to September 28, 1987 4,206		

PUBLIC ACCOUNTS, 1987-88

MINISTRY OF THE ENVIRONMENT — Concluded

Special Purpose Accounts (\$1,217,822)

Reserve Fund for Renewals, Replacements and Contingencies	56
Sinking Fund for Recovery of the Cost of Capital Assets	56

Summary of Expenditure

Total Expenditure, Ministry of the Environment	\$406,169,186
Statutory	404,913,926 1,255,260
Other Payments	
Travelling Expenses 4,457,809	
Employee Benefits 13,993,892	
Salaries and Wages 94,263,409	
Voted	

MINISTRY OF FINANCIAL INSTITUTIONS

Hon. Robert Nixon, Minister

DETAILS OF EXPENDITURE

Voted

Salaries and Wages (\$14,703,190)

Temporary Help Services (\$1,348,328):

D.G.S. Group, 69,848; Drake International Inc., 43,327; Emmanlene Grace, 31,058; Linda Kaye & Associates Inc., 86,775; Management Board of Cabinet, 292,435; Metro Temp Help Ltd., 67,232; Office Assistance, 129,953; Office Overload, 124,176; Quantum Information Resources Ltd., 49,774; Tanchris Services, 34,999; Templus, 63,380; Temporarily Yours, 129,544; Accounts under \$30,000 - 225,827.

Less: Recoveries from other Ministries (\$888,432): Motor Vehicle Accident Claim Fund, 885,398; Skills Development, 3,034.

Employee Benefits (\$2,088,129)

- Payments to the Treasurer of Ontario re: Canada Pension Plan, 175,874; Group Life Insurance, 30,270; Long Term Income Protection, 119,324; Ontario Health Insurance Plan, 177,412; Supplementary Health and Hospital Plan, 83,618; Dental Plan, 68,060; Public Service Superannuation Fund, 752,075; Superannuation Adjustment Fund, 128,991; Unemployment Insurance, 296,012.
- Other Benefits: Attendance Gratuity, 38,013; Maternity Supplemental Unemployment Benefit Plan, 39,646; Severance Pay, 105,674; Voluntary Exit Opportunity Option One, 63,731; Voluntary Exit Opportunity Option Two, 45,482; Miscellaneous Employee Benefit, 149,324.

Workers' Compensation Board, 9,487.

- Net Payments to other Ministries re: various benefit accounts: Accounts under \$30,000 - 22,620.
- Less: Recoveries from other Ministries (\$217,484): Motor Vehicle Accident Claim Fund, 214,950; Skills Development, 2,534.

Travelling Expenses (\$358,500)

B. Davies, 6,081; D. J. Archibald, 6,807; S. Beck, 17,080; A. Bogdan, 6,705; P. Cherry, 6,598; D. W. Conklin, 6,645;
 E. Pascutto, 16,874; K. Schmid, 7,803; P. Seguin, 10,643; J. P. Weir, 11,784; Accounts under \$6,000 - 261,480.

Other Payments (\$13,746,530)

Materials, Supplies, etc. (\$11,129,059):

Antares Electronics Inc., 30,489; Babbco Office Services Ltd., 55,836; Bassel, Sullivan & Leake, 44,320; S. M. Beck, 117,322; Benson, Percival, Brown & Walsh, 49,782; Canadian Institute for Advanced Research, 99,600; The Clarkson Company Limited, 134,927; C.N.C.P. Telecommunications, 32,461; Computerland, 56,543; Comtech, 77,082; Conklin and Assoc. Inc., 33,507; D. Conklin, 44,750; Cook's Office Equipment Ltd., 91,319; Coopers and Lybrand, 202,703; Cresap, 45,000; Diversified Business Communications Ltd., 43,849; Donaldson Donaldson Greenaway, 92,939; John J. Drury P. Eng., 79,668; Entre Computer Centre, 173,538; Evans Philp, 32,998; Genest, Murray, Desbrisay, O'Donnell, Murray, 132,681; Global Upholstery Company Ltd., 30,338; Hale, Macewen & Associates, 34,568; Hamilton Computer Sales & Rentals, 251,272; S. Jackson, 35,125; G. H. Johnson's Furniture (Tor) Ltd., 40,709; Lerner and Associates, 66,871; Lockwood, Bellmore & Moore, 196,010; Management Board of Cabinet, 248,446; Martin, Lenardon, Scrimshaw, 35,573; McKeon, Poss, Heather, Halfnight, 49,591; McKim Advertising Limited, 55,277; McMillan Binch, 226,417; MCW Computers Ltd., 260,102; William M. Mercer Ltd., 125,202; Micromedia Limited, 34,458; Ministries: Attorney General, 655,604; Consumer and Commercial Relations, 797,284; Government Services, 1,155,243; MLH & A Inc., 37,400; NBI Canada Inc., 31,533; Ontario Share & Deposit Insurance Company, 1,374,743; Paroian, Courey, Cohen & Houston, 34,428; Peat, Marwick, Mitchell & Co., 60,490; C. Pilkey, 57,000; Prior & Prior Associates Ltd., 42,207; Alexandra S. Raphael, 47,337; Sensyst Inc., 32,307; Ainslie St. C. Shuve, 47,700; Stikeman, Elliott, 80,269; Walter H. Thompson, 42,746; Thorne, Ernst & Whinney, 38,197; Tory, Tory, Deslauriers & Binnington, 171,597; Touche Ross

PUBLIC ACCOUNTS, 1987-88

MINISTRY OF FINANCIAL INSTITUTIONS — Concluded			
Management Consultants, 253,959; Touche Ross & Partners, 80,000; Les Traductions T 39,416; Versatile Computer Products A Division of CRT Computer Systems, 46,310; W Pezzack, 62,096; Weaver Simmons, 41,893; Woods Gordon, 267,901; XEROX Canada Accounts under \$30,000 - 2,238,717.	alker, Ellis &		
Other Transactions — Loan Guarantee Honoured (\$4,224,400): Ontario Development Corporation, 4,224,400.			
Less: Recoveries Motor Vehicle Accident Claims Fund (\$1,606,929): Administrative Expenses from the Motor Vehicle Accident Claims Fund, 1,606,929.			
Total Other Payments	13,746,530		
Statutory (\$6,906,592)			
Parliamentary Assistant's Salary (\$4,488)			
J. B. Nixon	4,488		
Special Purpose Accounts (\$6,447,360)			
Motor Vehicle Accident Claims Fund (\$6,447,360): Administrative Expenses Paid Under Section 2 Claims Paid Under Section 4 Claims Paid Under Sections 5, 10 and 13	1,087,112		
Loans, Advances and Investments (\$454,744)			
Loan (\$454,744): Coopers and Lybrand for Player Receivership	454,744		
Summary of Expenditure			
Voted Salaries and Wages	30,896,349		
Statutory	6,906,592		
Total Expenditure, Ministry of Financial Institutions	\$37,802,941		

MINISTRY OF GOVERNMENT SERVICES

Hon. Richard Patten, Minister Hon. Sean Conway, Acting Minister

DETAILS OF EXPENDITURE

Voted

Salaries and Wages (\$103,389,531)

Temporary Help Services (\$2,273,152):

CDI Temporary Services Ltd., 33,590; Driving for You, 41,608; Linda Kaye & Associates Inc., 35,871; Kelly Services Ltd., 87,959; The Management Board, 1,168,539; Manpower Temporary Services, 66,884; Marberg & Associates Ltd., 141,076; Office Overload, 59,756; P.D. Bureau (England), 37,201; Staffco Temporary Help Ltd., 76,338; Tosi Temporary Office Service, 127,353; Accounts under \$30,000 - 396,977.

Employee Benefits (\$17,327,586)

Payments to the Treasurer of Ontario re: Canada Pension Plan, 1,372,112; Group Dental Plan, 644,865; Group Life Insurance, 219,525; Long Term Income Protection, 945,850; Ontario Health Insurance Plan, 1,684,830; Public Service Superannuation Fund, 4,939,614; Superannuation Adjustment Fund, 995,867; Supplementary Health and Hospital Plan, 822,541; Unemployment Insurance, 2,458,195; Deputy Minister's Supplementary Benefits Fund, 57,000.

Other Benefits — Attendance Gratuities, 431,185; Severance Pay, 1,932,393; Death Benefits, 18,744; Maternity Leave Allowances, 116,112; Voluntary Exit Opportunities, 26,158.

Workers' Compensation Board, 699,786.

Payments to other Ministries, agencies and employees re various benefits, 7,620.

Less: Recoveries from other Ministries and agencies re various benefits, 44,811.

Travelling Expenses (\$2,611,542)

Hon. S. Conway, 231; Hon. R. Patten, 3366; D. P. Caplice, 3,248; G. J. Raymond, 807; Y. P. Antia, 11,399; B. L. Belding, 9,481; B. Bellinger, 8,149; G. W. Brennan, 6,955; D. W. Bunting, 7,162; S. Burley, 6,486; C. J. Cannon, 9,396; J. D. Canning, 6,569; J. A. Chappell, 6,893; J. Collins, 7,823; R. M. Cruikshank, 11,776; S. W. Daniel, 6,125; D. S. Davies, 6,681; C. O. Davis, 7,539; R. W. Davis, 14,000; C. De Vuono, 6,894; J. C. Disher, 11,517; A. D. Dunlop, 7,125; J. Dwyre, 7,219; R. Fabbro, 12,038; A. Faries, 15,036; P. R. Faulkner, 6,477; A. J. Fingernagel, 9,758; D. Furlotte, 6,076; A. D. Gibson, 14,982; J. Gisborn, 8,786; L. Harrison, 6,175; N. F. Hayward, 8,128; F. K. Hicks, 6,240; V. Hrdlicka, 7,904; K. G. Hutchinson, 8,398; H. H. Keire, 7,830; L. Kornas, 10,851; H. Kranz, 11,030; W. Kuenzig, 6,392; R. W. Kwok, 9,601; W. L. Lace, 6,414; D. Lackovic, 7,095; N. E. Langdon, 8,784; B. Lawrence, 10,132; L. S. Loop, 11,065; D. Lunardo, 7,345; W. MacNeil, 11,016; J. Mallar, 13,418; D. P. McAlpine, 7,030; D. McChesnie, 6,477; A. L. McLaren, 6,852;. D. J. McNaughton, 6,473; D. Morrison, 6,331; B. K. Nayyar, 7,192; W. F. Nicholson, 19,244; N. J. Patton, 7,259; A. D. Plumridge, 9,538; D. J. Printer, 6,044; W. Sobiski, 6,015; H. A. Siemens, 6,905; B. Sloggett, 6,362; P. D. Smithson, 7,457; J. S. Stasiuk, 7,898; C. S. Sucher, 11,152; M. R. Tanaka, 6,851; G. Veldman, 7,694; C. Westerback, 14,780; D. M. Wright, 9,268; Accounts under \$6,000 — \$2,046,908.

Other Payments (\$418,849,124)

Materials, Supplies, Etc. (\$475,981,845):

AT & T Canada Inc., 271,394; A.A.F. Limited, 40,050; A & A Painters, 34,945; A & A Special Construction Ltd., 34,309; Aatel Communications Inc., 89,452; Abak Estates Ltd. (University Place), 561,112; Abell Waco Ltd., 30,009; Abelson Windows Inc., 44,991; ABF Business Forms Limited, 229,755; Ability Group Technical Services Inc., 34,734; A.B.S. Painting & Decorating Co., 156,610; Access Systems Ltd., 31,087; AC & I Services Ltd., 88,482; Acklands Ltd., 34,329; Ackron Enterprises Ltd., 128,318; ACM Cellular Comm. Inc., 39,412; Acme Building and Construction Ltd., 1,293,441; Active Building Maintenance Ltd., 282,704; Adamson and Dobbin Ltd., 44,950; Adason Properties Ltd., 30,124; Adelco Supply Company Inc., 41,126; Adelt Mechanical Works Limited, 40,733; Adler Moving Systems, 133,081; Aerodynamics Engineering and Testing Laboratory Ltd., 44,221; Ainsworth Electric Co. Ltd., 94,311; Air Ontario Inc., 33,009; Town of Ajax, 42,777; A.K. Contracting (Kenora) Ltd., 96,760; Aladdin Janitorial Company Ltd.,

58,069; Alarm Protection Services, 35,449; Albamor Construction & Engineering, 193,511; Joseph Albanese Ltd., 75,499; Eric Alcock, 91,153; Algocen Realty Holdings Ltd., 238,866; Algonquin Const., 153,615; All-Bright Painting & Decorating, 38,603; All-North Plumbing and Heating Co. Ltd., 64,853; Alma Hurst Holdings Ltd., 218,714; Altone Investments Limited, 102,551; Richard Altvater & Sons Ltd., 137,475; Alumicor Ltd., 2,557,111; Aluminum Home Improvements Ltd., 381,958; Alwind Industries Ltd., 78,024; Ambassador Building Maintenance, 231,799; Amco Steam Carpet & Janitorial Co., 160,446; Amdahl Ltd., 4,734,349; Amherst Roofing & Sheetmetal, 91,328; Ancaster Agricultural Society, 38,150; Andotte Investments Ltd., 2,683,078; H. H. Angus & Association Ltd., 99,502; Anthes Universal Limited, 251,014; Antrim Mechanical Ltd., 71,212; A-1 Hydrant Services Ltd., 61,044; AON Inc., 347,831; Apple Computer Inc., 83,332; Application Development Systems Inc., 153,817; Applied Data Research Canada Ltd., 93,214; APV-Hall Crepaco Inc., 50,704; Argue & Associates, 96,040; W. Argue, J. F. O'Brien, P. J. Wright & D. E. Deduke, 236,878; Arhan Construction, 30,993; Ariss Construction Inc., 109,893; Armbro Materials and Constuction, 30,856; Artell Developments Ltd., 73,800; Artistic Stationery Co. Ltd., 35,281; ASAP Computer Products Ltd., 1,764,149; The Asbestos Covering Company Ltd., 159,981; Ascot Systems Centre, 34,611; Garth Aselford Ltd. & J. Walton Martin Ltd., 41,031; Ashburnham Holdings Ltd., 46,529; Ashenhurst Nouwens Limited, 54,749; Ashly 333 Company Limited, 189,902; Associated Paving Co. Ltd., 85,772; Astipol Security Services Inc., 807,638; Atlantic Packaging Co., 83,285; Atlantis Development Limited, 301,787; Atlas Aluminum Windows, 79,077; Atlas Engineering & Machine Co., 63,156; Howard Avery, 61,356; Avila Investments Ltd., 128,413; A.W.S. Installations Ltd., 96,891; Axion Development Corporation Ltd., 310,682; Ayteess Technical Services, 56,150;

- Babbco Office Services Ltd., 68,429; Bach-McDougall Engineers & Cont. Ltd., 2,852,515; Bach-McDougall Ltd., 320,984; Bacon Engineering Ltd., 71,800; Badenhurst Properties Ltd., 64,327; Baka Communications Inc., 61,909; Bancroft P.U.C. 37,332; J.T. Bangs Construction Ltd., 77,266; Banta Enterprises Ltd., 30,007; Barber-Ellis Fine Papers, 327,195; Bardis Enterprises Ltd., 86,410; Barlis Enterprises Limited, 58,478; Baron Looseleaf & Office Products, 57,231; Barrie Glass & Mirror Ltd., 33,698; Barrie P.U.C., 153,025; Baycor Development and Associates, 118,390; Baycourt Investments of Orillia Ltd., 178,504; Bay Holdings, 94,158; Bay Street Atria Ltd., 2,838,507; Bayswater Business Products Inc., 130,552; Bay-Walsh Properties Ltd., 37,283; Beagle Const. Inc., 159,560; Bearss Grounds Maintenance, 91,091; Beaver Construction Co., 66,558; Beaver Engineering Ltd., 34,811; Beaver Foods Ltd., 71,407; Beez Construction Ltd., 54,591; Beinhaker/Irwin Assoc., 192,861; Belair Restoration (Ont) Inc., 35,650; Gilles Belanger, 626,014; Jean-Pierre Belanger, 81,785; Bell Canada, 35,723,046; Bell Cellular, 65,674; Belle Bridge Developments Ltd., 112,121; Bell & Howell Canada Ltd., 49,950; Bell Information Systems, 939,643; Belmont Property Management, 43,768; Benjamin's Janitorial Services, 78,005; Berken Construction, 40,139; Bertoia Lathing Co. Ltd., 92,055; Best Cleaning, 51,802; Best Construction of Sudbury Ltd., 169,610; Best Controls Service Co., 177,876; Better & Brighter Cleaning Services Inc., 94,518; Binkley Lawn & Garden Care & Snowblowing, 92,928; Jack Bird Plumbing & Heating Ltd., 49,016; Black & McDonald Limited, 218,532; Bled Construction Limited, 55,177; Blomidan Structures Limited, 3,568,572; Blue Bird Moving & Storage Ltd., 67,240; Bluewater Associates, 115,692; Bluewater Industrial & Commercial Roofing Ltd., 177,388; B & M Construction, 93,249; BNG Management Ltd., 210,853; Ron Boatman Construction Ltd., 146,875; Bond Towers Management, 155,828; Bono General Construction Ltd., 800,562; Lino Bonucchi & Sylvana Bonucchi; 45,490; Boole & Babbage Inc., 65,433; Boom Construction Inc., 97,612; William Borenstein, 62,723; Borins & Associates Property Management Ltd., 89,345; Borisko Brothers Ltd., 65,253; Bowgada Holdings Ltd., 1,880,175; Boyd Moving & Storage Ltd., 97,192; Bradsil Ltd., 7,810,608; Brampton Hydro, 276,663; Brandt Plastering, 54,473; City of Brantford, 54,138; Bre-Ex Limited, 199,460; Breivik Scorgie Wasylko Architects Inc., 101,001; Lou Bristow Plumbing & Heating Ltd., 229,152; Britannia Printers Ltd., 44,569; Bronnenco Ltd., 204,792; Brown & Collett Ltd., 225,442; County of Bruce, 304,955; Bryant Engineering Inc., 142,627; The Bryant Press Ltd., 47,455; B.T. Lift Canada Ltd., 42,483; Dwight Burley Construction Ltd., 35,789; Burnley Contracting, 32,328; Burns International Security Service, 192,773; Business Stationers, 234,325; Business Systems Improvements, 98,105; Trevor Bywater, 134,375;
- Cadillac Fairview Corp., 7,814,225; Cadillac Fairview Corp. & Tergan Developments Ltd., 292,086; CAD Microsolutions, 88,504; Caldense Roofing, 195,214; Town of Caledon, 38,500; Camanor Holdings Ltd., 250,660; Camarda Construction, 143,084; City of Cambridge, 73,097; Cambridge Filter Corp., of Canada Ltd., 34,077; Cambridge Leaseholds Ltd., 2,824,190; Camco Redboine (1979) Ltd., 88,170; Campeau Corporation, 762,076; Campsall Electric Co. Ltd., 33,733; Camston Toronto Ltd., 1,152,204; Canada Hydrant Service, 30,607; Canada Playing Cards Co., 43,700; Canada Post Corporation, 11,681,752; Canada Square Management Ltd., 1,372,282; The Canada Trust Company, 3,952,144; Canadian Building Restoration, 42,763; Canadian Corps of Commissionaires, 162,423; Canadian General Electric Co. Ltd., 831,955; Canadian Industrial Specialties Ontario Limited, 435,621; Canadian National Railways, 415,070; Canadian Pacific Express co., 101,794; Canadian Pacific Telecommunications, 3,620,688; Canadian

Protection Services Ltd., 180,283; Canadian Tech Air Systems, 271,730; Canadian Translation & Interpretations, 38,461; Canam Enterprises, 177,022; Cancam Co-ownership, 163,574; Can-Co Construction, 36,830; Canderel, 205,498; Candle Corporation Education Services, 94,331; Canpark Services Limited, 104,035; Cantech Construction, 82,515; Cantel Inc., 49,432; Capitol Court Development Inc., 44,306; Capri Electric Ltd., 34,272; Cardon Communications Inc., 58,596; Carlton Tower Ltd., 35,179; Car Park Management Services Ltd., 136,446; Carpet Warehouse Outlet, 40,376; Carrier Air Conditioning Canada Ltd., 85,662; Carrier Canada Ltd., 953,045; Carruthers Shaw & Partners, 98,939; Cartareal Corporation, 612,109; Glenn Carter & Son Electrical Ltd., 85,061; Castlerigg Investment Ltd., 97,672; Colonia Treuhand Ltd., 75,210; C & C Plumbing and Excavating, 54,297; CDI Temporary Services Ltd., 43,476; CDS Rental Service Ltd., 33,729; Cecconi/Eppstadt/Simone Inc., 63,830; Cell-Trac Communications Inc., 146,740; Central Electric Co. Ltd., 49,924; Central Hospital Foundation, 56,842; Central Terrazzo & Tile of Sudbury Ltd., 62,343; C.E.R. Home Renovators, 61,534; Chambers & Company Ltd., 84,962; T. Glen Chambers, C. Douglas and McCallum, 110,033; Kathleen Chambre, 84,454; Charlez Translations Ltd., 59,862; Chatham Hydro, 36,793; Shiu Kee Cheng, 33,052; H & M Cherney Realty; 31,920; Chickadee Investments Ltd., 81,752; Nancy Chinfen in Trust, 124,014; Chomely Investments Ltd., 40,256; Chubb Security Safes, 53,469; Antonio Ciccone Enterprises Inc., 65,225; C.I.L. Inc., 723,646; C.I.L. Inc. Real Estate Office, 355,857; Cimech General Contractors, 449,462; Cipolla's Services Ltd., 94,509; Circle P Paving Ltd., 36,900; Canadian Premier Property Inv. Ltd., 346,692; Citibank Canada Factors Inc., 180,597; Cities Heating Co. Ltd., 176,796 Citipark, 249,390; City Centre Management Inc., 125,626; CJME Enterprises, 114,782; Donald B. Clark & Nancy C. Clark, 36,881; Howard S. Clark, 70,816; Howard S. Clark General Construction, 34,590; John Clark Building Enterprises Ltd., 35,597; J.L. Clark Manufacturing Ltd., 324,331; Clarkside Industrial Mall, 37,922; Clark-West Drive Business Centre, 96,309; Clayborn Contracting Group Inc., 382,843; Clayton Environmental Consultants, 34,467; Clean-All Janitorial Services Ltd., 108,507; Clean Rite, 57,559; Harold L. Clow, 33,869; CLS Asbestos Inc., 183,963; CM Windows & Stained Glass Ltd., 1,521,240; Town of Cobourg, 121,561; Code Properties Ltd., 48,954; Cogent Construction Inc., 221,304; Cognos Incorporated, 39,050; College Copy Shop, 63,923; College of Physicians and Surgeons, 518,679; College Park, 10,244,964; Colonnade Development Incorporated, 198,720; Comay Planning Consultants Ltd., 61,139; Command Records Centre Limited, 70,288; Commerce Electric Co., 160,841; Commerce Press Ltd., 33,353; Commercespace Design Ltd., 54,690; Commercial Cleaning Services, 79,824; Commercial Electric of Thunder Bay Inc., 81,862; Commercial Property & Investments Ltd., 262,411; Comprehensive Management Services, 33,378; Compu-Redi, 133,403; Computer Associates Canada Ltd., 203,351; Computerland, 273,701; Computer Recovery Facility Toronto, 49,452; Compuware Corporation, 37,761; Comstock International Ltd., 40,272; Concorde Maintenance Ltd., 1,994,202; Concord Painting & Wallpaper Decorating, 33,040; Conestoga Roofing & Sheet Metal Ltd., 85,884; Con/Ex General Contractors, 110,494; Congress Canada, 83,042; Consolidated Canadian Contractors Inc., 581,865; Consolidated Maintenance Services Ltd., 71,057; The Consortium Group Ltd., 447,082; Constant Temperature Control Limited, 123,021; The Consumers Gas Co., 2,791,311; Control Data, 333,045; Controlex Realty Management Ltd., 50,376; Allan & Marion Cook, 61,173; Cooksville Interiors (Mississauga) Ltd., 121,553; Co-operators Development Corp. Ltd., 145,985; Co-operators General Insurance Co., 76,494; Coopers & Lybrand, 107,924; Copper Cliff Insulation Ltd., 43,908; Cornell Construction (1971) Limited, 34,260; Cornerstone Construction, 53,124; Cornwall Coach & Tour Ltd., 30,648; The Cornwall Columbus Club, 40,091; City of Cornwall, 119,884; Cornwall Professional Centre Ltd., 52,708; Corporate Properties Ltd., 273,471; Corporation Square Management Inc., 31,334; Counsel Management Limited, 315,583; Counsel Trustco Development Corporation, 316,978; County Electrical Services, 56,760; Countymen Contractors, 106,178; Courier Terminals, 100,593; Coyne Mechanical, 42,609; C.P. Moving Systems, 55,034; Cradock Construction Ltd., 122,486; J.D. Craig Equipment Ltd., 43,321; R.L. Crain Ltd., 66,760; C.R.C. General Contracting, 104,155; Credit Foncier, 30,267; Creson Properties Ltd., 48,990; Critchley Delean Trussler & Evans Archs, 221,680; Cronin Fire Equipment Limited, 34,490; Crown Security Services, 82,125; Crowntek Communications Inc., 114,647; Croydon Furniture Systems Inc., 315,793; CSA Building Sciences Ltd., 73,584; C.T.G. Inc., 322,744; Culligan Water Conditioning, 76,457; Culliton Brothers Ltd., 49,527; Cutler & Associates, 141,897; Ray Cyr Roofing & Sheetmetal Work, 32,867;

Dacon Corporation Ltd., 49,247; Daily Commercial News Ltd., 180,664; Dale and Co. Ltd., 286,537; Mario Dalla Bona Construction Inc., 40,962; Danco Business Products Ltd., 55,854; D'Angelo Construction, 36,670; Danhart Sheet Metal Contractors Ltd., 120,447; Dareff Developments Ltd., 876,995; Darling Court Development Inc., 353,865; Data Integrity Inc., 38,440; Datapoint Canada Inc., 52,184; Datasphere Ltd., 114,947; G. Davidson Plumbing & Heating Ltd., 43,163; Terry Davison Limited, 61,036; Owen R. Davis & Co. Ltd., & Danske Industries Ltd., 97,107; Simon Davis Architect Ltd., 103,281; Davlaur Holdings Ltd., 215,554; Bill Dawson Ltd., 612,000; S.M. Dawson Construction, 43,800; D.B. Mechanical (Kingston) Ltd., 297,390; DCR Realty Investments Ltd., 79,554; D & D Building Ltd., 208,199; Deci Group Ltd., 40,322; Decima Research Limited, 49,500; Deeside Construction Ltd., 71,414; De Jong Construction, 42,495;

Delgordon Const. & Materials Ltd., 151,197; Demchec Mechanical Installation Ltd., 53,513; Dencorp Building Materials, 71,260; Denison Mines Ltd., 33,003; Denvin Contractor Co., 86,764; Derry-410 Business Park Ltd., 711.230; Derry & Tomken Business Centre Inc., 147,300; Devere Holdings Ltd., 142,947; Devlin Property Management Ltd., 127,699; Dewar Insulations Inc., 235,524; Dexter Office Supplies, 37,885; John Deyell Ltd., 43,785; D & G General Contractors, 99,869; Diamond Maintenance, 32,763; Digital Equipment of Canada Ltd., 100,323; M. M. Dillon Ltd., 51,222; D.L. Construction & Roofing Ltd., 42,522; D.M. & M. Realty Ltd., 52,894; R. M. Dobson Roof & Road Services, 34,084; John B. Dodd Ltd., 48,327; Robert Dodds Limited, 48,417; John E. Dodge Holdings Ltd., 76,613; Dominik Thompson Mallette Architect Engineers, 96,725; Dominion Regalia Ltd., 32,484; Dominion Soil Investigation Ltd., 86,813; Dominion Trustco Equities Ltd., 295,085; Dominion Trustco Equities Prop. Mgmt., 77,323; Donalco Inc., 354,753; Donosti Investments Inc., 33,295; Donway Holdings Limited in Trust, 264,035; H. R. Doornekamp Const. Ltd., 313,192; Dory Electric, 38,486; Double "MM", 324,068; Douro Roofing & Sheet Metal Contractors Ltd., 69,372; Dover Corporation (Canada) Ltd., 509,197; Downey Building Materials, 31,362; Terry Doyle Personnel Ltd., 188,909; Drexler Construction Limited, 57,303; D.R.G. Globe Envelopes Ltd., 56,994; Town of Dryden, 94,641; Dryden District Credit Union Ltd., 120,000; Dryden Siding, 42,879; D.S. General Contracting, 140,575; Victor Dubois, 45,473; Dufferin Construction Company, 1,675,341; County of Dufferin, 1,401,098; Dufferin Roofing Co. Ltd., 55,555; Murray Duff Enterprises Ltd., 48,945; The Dundas/Edward Centre Inc., 1,834,961; Dundee Restorations, 103,764; Dun Gordon Holding Ltd., 46,965; Durham College of Applied & Technology, 37,670; Regional Municipality of Durham, 625,329; Dursco Incorporated, 40,438; Dyna-Build Construction Inc., 84,300;

- East Hill Construction, 55,216; Easton Bros. Buildings Ltd., 168,057; Eastview Developments Ltd., 132,086; East York Hydro, 92,015; O. W. Eaton Furniture Co. Ltd., 30,101; Ebenisterie Beaubois Limited, 72,000; E.B. Loose Leaf Inc., 43,922; Edbar Security Ltd., 45,605; Edelbrock Bros. Limited, 37,342; Edgefund Realty Investment Corp. & Northwest Freeholds, 238,690; Edifax Development Co. Ltd., 337,727; Edison, 370,435; EDP Security Inc., 74,703; Edwards, 246,138; Ed-Way Contractors Ltd., 132,008; Efficient Roofing & Siding, 36,530; Eiwo- Canadian Management Co. Ltd., 44,315; Eldomar Investments Ltd., 526,285; Electrical Maintenance Services, 34,632; County of Elgin, 138,795; R. M. Elliott Construction Sault Ste. Marie Ltd., 205,720; Ellis-Don Limited, 568,801; Embassy Education Inc., 49,190; Emco Supply, 40,107; E.M. Electrical Services Ltd., 163,912; Emmons & Mitchell Const. Ltd., 286,023; Empact Software Inc., 43,323; Empire Developments (Hamilton) Ltd., 34,547; Ener-Save Windows, 521,784; Enertrol Engineering Ltd., 188,010; Engineered Sound Systems Ltd., 45,119; Rita Ennis, 30,476; Entire Reproductions, 72,653; Entre Computer Centre, 297,643; John Entwistle Construction Ltd., 288,184; Environics Research Group Ltd., 110,400; Erno Manufacturing Co. Limited, 34,493; Erskine Building Corporation, 6,958,511; Esselte Pendaflex Canada, 541,884; Esso Petroleum Canada, 115,020; Borough of Etobicoke, 235,731; Etohill Investments Ltd., 155,359; Frank Ettore Tire Ltd., 47,746; Bruce S. Evans Ltd., 48,401; Everest Computer System Inc., 48,263; Executive Air Conditioning Inc., 36,387; Exeter Masonic Hall, 43,097; Exeter Roofing & Sheet Metal Co. Ltd., 52,925;
- Falom Incorporated, 79,578; Family & Children's Services of Renfrew County, 55,588; Fan Dynamics Ltd., 38,793; Leonard J. Farr, 33,082; Faubert Plumbing & Heating Ltd., 98,632; C. Fedorak & F. Ogden, 41,781; Fel Consultants Limited, 99,871; Ferdom Construction, 52,126; Nick Ferrante Modern Landscaping, 47,834; Fiberpack Limited, 30,376; Fidelity Van & Storage Co. Ltd., 63,259; Field Aviation East Ltd., 116,779; Elvi Fielding, 30,417; Lewis E. Field, 69,130; Fin-Par Enterprises Inc., 690,000; Finspan Construction Ltd., 1,246,784; First Choice Building Maintenance, 71,010; First City Capital Ltd., 54,780; Fisher & Glaister Architects, 452,750; J.G. Fitzgerald & Sons Ltd., 95,404; 545 Ouellette Avenue Inc., 64,000; 542986 Ontario Ltd., 136,510; 592423 Ontario Inc., 1,003,277; Counsel Management Inc., 1,371,814; 572506 Ontario Ltd., 164,559; 567302 Ontario Limited, 240,474; 521971 Ontario Limited, 508,694; 527079 Ontario Ltd., 40,026; 509186 Ontario Ltd., 36,442; R.J. Fleming Sales Limited, 33,550; Fleming & Smith Ltd. in Trust, 177,832; Fletcher-Davis Inc., 38,460; James Flett Construction Ltd., 45,729; Flynn McNeil Raheb and Associates Limited, 67,714; Forrest Bodrug Partners Inc., 30,204; Town of Fort Frances P.U.C., 33,454; The Fortress, 142,276; Forum Construction Company, 60,188; Forum Construction Services, 302,328; 400 University Ave. Prospect Co., 6,094,904; 490150 Ontario Ltd., 30,758; Four Seasons Landscaping, 39,796; 470 Hensall Circle Inc., 95,340; 4T Acres Landscaping, 63,866; Fourth Phase Civic Square Ltd., 132,256; 42nd Street Computers Inc., 35,262; Charles E. Boyd Ltd., 35,618; Fowler Construction Company Ltd., 63,994; E. S. Fox Ltd., 279,155; C. A. Fraser Ltd., 105,642; Frid Construction Company Ltd., 3,552,977; Frisco Bay Industries Canada Limited, 266,776; County of Frontenac, 230,841; Frontier Plumbing & Pipefitting Ltd., 95,183; Frontiersman Security Services Ltd., 42,525; Frum Development Group, 40,506; Frye Copysystems, 30,467; Fryett Shifflett Associates, 45,000; Furfari Paving Co. Ltd., 42,120; Future-Tec Electrical Contractors Inc., 127,101;

M. P. Gabriele Landscaping, 36,088; Galatia Securities, 87,045; Gal Power Systems Inc., 35,132; Gandalf Data

Communications Ltd., 38,990; Erik Ganos & Nick Kladis, 70,202; Garden City Properties, 37,223; Dante Gasparotto, 104,028; Dave Gatherum Stationers Ltd., 40,818; Geertsma Construction Ltd., 153,070; Gelco Express, 30,376; General Leaseholds Sudbury Ltd., 94,345; General Leaseholds, 45,009; Genix Computers Inc., 36,623; Georgian Heavy Equipment Repairs Ltd., 46,732; Gestetner Inc., 43,190; Gillanders Construction Inc., 37,518; Vincent Gil & Irving Porem, 38,908; Glazier Electric, 71,342; Glenview Corporation, 44,081; Global Upholstery Company Ltd., 173,940; Globe Realty Management Ltd., 79,077; Gloucester Hydro, 101,426; Township of Gloucester, 58,897; Glover Hill Inc., 143,072; Graf Goertz Investments Inc., 70,142; Goetz Properties (Guelph) Ltd., 45,139; Golden Gate Holdings, 289,301; H.Q. Golder & Associates Ltd., 38,405; Goldfan Holdings Ltd., 60,717; Golfside Construction, 350,006; Gough Masonry Ltd., 54,059; Cecil H. Graff, 80,542; Grand River Conservation Authority, 33,566; Grand & Toy Limited, 52,074; Grand Valley Products Inc., 50,602; Granite Masonic Hall Corp., 41,993; D. Grant & Sons Ltd., 60,170; J. M. Grant Contractors Ltd., 220,539; Graper Holdings Ltd., 30,937; Graphic Papers, 116,257; Paul Gravelle Construction Limited, 58,061; Archy Greco Paving Limited, 143,963; Green Forest Investments Ltd., 66,014; Greenwood Paving Pembroke Ltd., 89,805; County of Grey, 143,940; Grey Friars Developments Ltd., 2,861,709; Grey Friars Property Management Inc., 291,553; H. Griffiths Co. Ltd., 230,191; Group Operations Inc., 30,016; Wm. Groves Limited, 263,248; Guelph Hydro, 55,352; Gugula Smedley Mezzomo Architects, 1,042,334; Guildcraft Contracting Ltd., 37,812; Guillevin International Inc., 193,378; Gyro Scope of Employment Inc., 65,319;

- Haggerty Bros. Const. Inc., 1,463,617; Town of Haldimand, 121,636; Hallmark Hotels Ltd., 201,588; City of Hamilton, 421,469; Hamilton Hydro Electric, 68,785; Regional Municipality of Hamilton-Wentworth, 1,298,875; Hammond Landscaping Ltd., 35,074; Thomas N. Hammond & Associates Ltd., 234,740; Hanard Investments Limited, 829,862; The Handyman, 40,406; Hanover Motors Ltd., 35,508; Harbs Investment Co., 83,749; Harjo Management Services Canada Ltd., 123,638; Harnox Holdings Ltd., 233,596; Harris Systems Ltd., 64,946; Trevor Harris & Associates Inc., 129,664; G. Hart & Sons Well Drillers, 79,834; Harts Upholstered Products Co. Ltd., 49,592; County of Hastings, 159,066; Hastings Electric (Oro) Ltd., 37,599; Hawk River Construction, 41,702; Hawthorne Security & Communications Inc., 99,825; Sydney Harold Healey, 48,200; Heaslip & Son Construction, 236,886; Heather and Little Ltd., 30,086; Hermiston Properties Ltd., 247,551; Hewlett-Packard (Canada) Limited, 356,022; High Court Property Management Inc., 234,170; Highwood Construction Ltd., 77,145; Hillcrest Construction, 68,714; W. Hill Construction, 32,906; Hilre Investments Limited, 39,312; Hilroy Ltd., 229,704; A.J. Turk Limited in Trust, 127,416; H.I.R.A. Ltd., 292,712; Hi-tec Security and Investigations, 48,036; H.N. Construction Ltd., 4,682,997; Hogg Excavating & Construction Ltd., 89,373; Holiday Luggage Mfg. Co. Inc., 41,912; Holyoak Security Service Limited, 96,647; Homes by Desantis Inc., 48,473; Homestead Building Enterprises, 32,874; Honeywell Limited, 624,272; Howarth & Smith Ltd., 44,822; How Security Ltd., 36,672; Hudz Construction Ltd., 59,225; Humber Mechanical Services, 140,846; County of Huron, 210,023; Huron Mechanical Contractors Ltd., 112,374; Hutchings & Patrick Ltd., 37,498; Hutchinson Smiley Ltd., 43,200; Hydro Etobicoke, 936,997; Hydro Kitchner-Wilmot, 66,199; Hydro St. Catharines, 85,223; Hydro Stoney Creek, 307,881; Hydro North Bay, 152,189; Hypergraphics Inc., 35,725; Hyten Mechanical (1985) Ltd., 91,162; Hytrac Elevator Co. Ltd., 33,419;
- I.C.G. Liquid Gas Ltd., 56,480; I.C.G. Utilities (Ontario) Ltd., 895,575; ICL Computers Canada Ltd., 39,122; Ilenchuk & Associates Ltd., 61,050; Index Tabbing Sales, 46,313; Inducon Development Corp., 41,960; Industrial Diesel Services Inc., 241,484; Industrial Disposal-Toronto, 43,286; Infobuild Inc., 51,995; Information Technology Strategy Inc., 54,235; Innova Envelope, 106,275; Integral Systems Inc., 616,468; Integrated Protection Inc., 94,235; Inter City Papers Ltd., 790,253; Inter Continental, 38,667; International Business Forms Co., 891,220; International Business Machines Ltd., 13,244,849; International Media Analysis Inc., 218,335; International Systems Consultants, 36,576; Morris Iwasykiw & Elsie Iwasykiw, 48,187;
- J & A Building Services Ltd., 61,923; J & A Electric, 31,236; Jasam Janitorial Ltd., 63,172; Jaylee Mechanical Ltd., 42,327; Jaypark Properties Inc., 62,259; J & C Janitorial 107,153; J.D. Construction Ont. Inc., 75,820; J.D.S. Investments Limited, 875,991; J & D Systems Inc., 48,427; JEB Company, 131,735; J & E Electric, 57,700; Jeelick Incorporated, 32,835; Jesco Inc., 199,023; Jesuit Fathers of Upper Canada Holdings Corporation, 211,251; J & J Contracting, 65,720; JK Technical Services, 37,805; JLR Construction Enterprises, 451,208; J & M Corporation (Ontario) Ltd., 32,540; J.M.R. Electric Ltd., 184,281; J.N. Construction Ltd., 332,826; J.N.M. Maintenance Ltd., 209,537; Johnson Controls Ltd., 1,097,402; Roy Edward Johnson, 113,081; Tom Johnson Electric, 35,493; Jolasa Investments Ltd., 65,800; Jonas & Erickson Software Tech Inc., 42,392; Royston N. & Darlene L. Jones, 149,390; Tom Jones Construction Inc., 403,144; Tom Jones & Sons Limited, 327,600; Jordan Construction Management Ltd., 1,817,230; Joyce Furniture Inc., 76,901; J.S.M. Corporation (Ontario) Ltd., 487,381; Jumo and Associates Limited, 49,739;

- Kachin Property Ltd., 158,562; K.A.C. Mechanical, 124,785; Kamrus Construction Ltd., 38,298; De Ba Kanada Ltd., 57,565; Kara Consultants Inc., 124,058; Kawartha Construction Co. Ltd., 69,301; Lorna Marie Kayser, 125,127; K.B. Contractors Ltd., 194,694; John & Gail Kearns, 153,511; Keefe Bros. Carpet Ltd., 835,192; W.R. Kellough & Associates Inc., 45,899; Brendan Kelly Construction Inc., 39,613; Kemp Bay Development Ltd., 77,006; Kemp Holdings Ltd., 55,543; Kemptville Hydro, 143,977; Kendall General Contractors Ltd., 230,610; Kennaway Contractors Inc., 93,336; Geo. A. Kennedy & Son Construction Co. Ltd., 109,159; Kenora Constructors, 272,830; Kenora P.U.C., 152,341; County of Kent, 234,886; Keuffel & Esser of Canada Ltd., 67,961; Key-Tech Data Services Ltd., 138,067; Kilmarnock Enterprise, 301,888; Paul King Paving, 73,273; City of Kingston, 82,531; Township of Kingston, 150,024; Kingston Lath & Plaster Ltd., 32,705; City of Kitchener, 68,624; Kitchener-Wilmot Hydro, 176,355; Kleinfeldt Consultants Ltd., 99,037; Knight Security & Investigation, 73,906; Knights of Columbus Council 1916, 35,010; Kona Builders Ltd., 656,019; Hyman & Rose Kopytowski, 40,096; Walter E. Kralik & Edward Holek, 68,977; Krugarand Corporation, 207,339; K-Tek Electro-Services Ltd., 74,094; Kudlak-Baird Ltd., 366,882; Kuiper's Construction, 56,307; Kyles, Kyles & Garratt, 138,969;
- Lacelle Renovation Center, 56,297; A. Laffan Heating & Air Conditioning (1986) Ltd., 94,102; Robert Laframboise Mechanical Ltd., 57,499; Lakehead Aluminum, 50,597; Lakehead Freightways Ltd., 36,547; Lakehead Roofing & Sheet Metal Co., 48,734; Lake Vernon Realty Ltd., 266,182; Lalonde Real Estate Ltd., 81,381; Lambooy Greer Galloway, 56,200; Lanca Contracting Ltd., 325,712; Lancaster Business Forms Can Ltd., 132,790; Landar Insulation, 47,753; Sun Life Assurance Co. of Canada, 126,815; LA Langagerie, 63,483; J.P. Lariviere Construction Ltd., 321,826; Lavis Agriculture, 48,472; Law Society of Upper Canada, 91,718; United Counties of Leeds & Grenville, 195,112; Lee's Janitorial Service, 31,012; Lee Mar Developments Ltd., 82,939; Lehndorff Property Management Ltd., 2,798,901; Lehndorff United Properties (Trustee) & Freedman Holding Inc., 123,502; Counties of Lennox & Addington, 156,039; Lenvick Investments Ltd., 55,244; A.E. Lepage (Ontario) Ltd., 535,127; Leprechaun Construction, 61,317; T.E. Leroux Contracting Ltd., 39,374; Lewin Kingston, 30,898; Lewis Robinson Lucyk Ltd., 37,614; Lidda Yonge Holdings Ltd., 586,218; Linden Park Homes Ltd., 49,828; B.A. Lindgren Electric Ltd., 42,276; Lindsay Hydro, 46,251; Lindstrom & Nilson Ltd., 186,401; Linkware Corporation, 114,511; Linmac Inc., 85,781; Linmar Investments Corp. Ltd., 315,048; Linnil Construction Inc., 76,602; Liquor Control Board of Ontario, 32,500; Lites Design Inc., 179,637; L.M.D. Contracting, 30,350; Lombardo Janitorial Maintenance, 36,550; London Caulking & Installations Ltd., 46,822; London Life Insurance Co., 84,170; London P.U.C., 365,420; Felix Lopes Sheet Metal Ltd., 91,471; Lorlee Roofing Ltd., 102,659; LTL Contracting Ltd., 151,840; Lucliff Company, 1,540,008; Lundy Fence Division, 255,782;
- Macanric Limited, 82,070; Gordon A. MacEachern, 98,715; MacGregor Electric Cobourg Ltd., 33,878; MacKinnon Courier Service, 87,519; MacKlaim Housing, 40,098; MacLean Hunter Paging, 34,073; Macton Electrical Construction Ltd., 57,620; Camrost Property Management Inc., 215,478; Magnolia Builders Limited, 486,154; A. Maiolo Construction Ltd., 101,098; Malvern Consultants, 376,983; The Management Board, 383,821; Management Science America (Canada) Ltd., 786,820; Manager Software Products Inc., 55,206; Mancar Builders Inc., 176,627; Manpower Temporary Services, 90,999; The Manufacturers Life Insurance Co., 192,389; Maplegrove Building Specialties Ltd., 203,948; Maracle Press Ltd., 86,962; Marathon Realty Co. Ltd., 1,525,540; Marberg & Associates Ltd., 31,328; Mardel Contracting, 54,700; Markborough Properties Ltd., 115,216; Markham General Maintenance, 1,038,774; Town of Markham, 274,267; Mark Musselman McIntyre Combe, 35,557; Marksall Signs Ltd., 86,875; Marley Canadian Cooling Towers, 41,655; Jim Marmino, 40,950; Gilles Marois, 31,168; Marowen Realty Ltd., 68,995; Marshall, Macklin, Monaghan Ltd., 204,485; Martin Fennell & Adamson Assoc., 888,719; Reg Martin & Sar-Gin Developments Ltd., 106,248; Martinway Contracting Ltd., 45,400; Mar-Vik Constructors Ltd., 47,219; Mascan Corporation, 561,512; Master Carpets, 64,048; Mathematical Computing Ltd., 35,555; Maxim Group General Contracting Ltd., 33,761; Maxon Computer Systems Inc., 51,928; Mayfair Drapery & Rug Co. (Toronto), 79,963; Manfred J. May Arch, 37,680; Robert McAlpine Ltd., 6,086,684; Rodney McAuley, 36,439; Thomas McBroom Associates Ltd., 30,666; Brian & June McConnachie, 147,942; Royal Trust Company 102,467; Alex McCoy Plumbing & Heating Repairs, 36,050; M.C.C. Powers, 494,730; McCutcheon Business Forms Ltd., 69,261; M+C Developments Inc., 38,072; McDonnell Douglas Information Systems Canada Inc., 67,152; H. J. McFarland Construction Co. Ltd., 95,505; Jim McGill Construction Ltd., 35,954; Andrew McKenzie Contracting, 88,760; McKim Advertising Ltd., 289,090; L.R. McKinney, 41,337; Carr McLean, 81,333; D.J. McRae Contracting Ltd., 35,148; M.C.W. Computers Ltd., 186,254; Mediplex Corporation, 61,504; Mega Corporation, 62,300; Mela Investments, 386,445; Memorex Canada Ltd., 141,269; Mendes Roofing & Sheet Metal Co., 42,894; Eugene Merikallio, 104,971; Merit Property Mgmt Ltd., 44,441; Merit Property Management Ltd., 110,976; Merlex Engineering Ltd., 66,729; Merol Constructors Ltd., 39,949; Merrill Electric, 173,313; Merrill Plumbing and Heating; 89,720; Metcalfe Realty Co. Ltd., 339,607; Meti Telecommunication Installations Incorporated, 37,322; Metro Gold Structures Ltd., 1,739,606; Metropolitan Maintenance, 250,168; Anthony Meyrick-Eastick Design Group

Inc., 34,407; Mezey & Company Ltd., 52,746; M.G.M. Contractors, 222,669; M.I.C.R. Systems Ltd., 130,368; Mid-City Copying Products Inc., 65,648; County of Middlesex, 90,071; Mid-West Restorations, 72,342; Mid-West Silo Systems Ltd., 43,327; Milne & Nicholls Ltd. in Trust, 1,163,364; Milord Realty Inc., 30,299; Milton Hydro, 96,024; Town of Milton, 41,406; Minaki & Vermillion Investments Ltd., 89,442; Ministries: Attorney General, 1,191,910; Consumer & Commercial Relations, 50,828; Correctional Services, 139,412; Health, 80,879; Housing, 85,709; Natural Resources, 895,011; Tourism and Recreation, 37,066; Transportation & Communications, 191,326; Minnesota Mining & Manufacturing of Canada Ltd., 475,218; Mississippi General Co., 83,300; Mitamar Financial Limited, 50,928; Lee Mitchell, 40,726; Mitel Corporation Information Systems Division, 42,087; M.J. Contracting, 108,446; M & M Aluminum & General Contracting Ltd., 90,377; M & M General Contracting Ltd., 102,156; Modern Building Cleaning, 297,127; Modular Telephone Interface Ltd., 138,909; The Monarch Group, 109,137; Monarch Investments Ltd., 368,611; Monroe Systems for Business Limited, 30,494; Montgomery Kone Elevator Co. Ltd., 522,201; Bank of Montreal Leasing Corporation, 632,650; Bank of Montreal Leasing Corporation, 479,358; Moore Corporation Ltd., 146,991; Moore's Cleaning Service Ltd., 79,352; Mopal Construction Ltd., 161,183; Morgan Construction, 64,763; W.S. Morgan Construction Ltd., 254,004; Morguard Investments Limited, 438,002; Morino Associates Inc., 67,783; R.E. Morrow Electric Inc., 40,880; Wm. J. Morton & Keitha E. Morton, 40,077; Motorola Information Systems Ltd., 57,210; Motorola Limited, 68,791; Mount-Batten Properties Ltd., 52,121; Mr. Seamless Renovations Inc., 152,241; M.T.I., 257,133; Multisource Systems, 120,618; Mulvey & Banani International Inc., 44,525; The Murray Group, 62,000; J. Leo Murray Investments Ltd., 58,573; Murray Kohler & Ala-Kantti, 640,935; Musitron Communications Inc., 81,462; Mutual Life Assurance Co. of Canada, 406,952;

- Reginald Nalezyty Architect, 494, 053; City of Nanticoke, 268,710; Nashua Canada Limited, 36,491; N.A.S. Canada Inc., 2,984,838; National Bank Leasing Inc., 582,202; The National Cash Register Co. of Canada Ltd., 34,845; National Luggage Inc., 46,792; National Mobile Radio Communications Inc., 158,379; National Paper Goods Ltd., 48,290; Natural Resource Gas Ltd., 313,136; Nedco Ltd., 107,326; Nedra Investments, 51,450; K. C. Nelson Holdings Ltd., 84,155; Neocrete Const. Ltd., 99,256; Nepean Protective Service, 43,216; Nero Instrument Ltd., 42,840; Neucom Management Systems, 65,568; Neucon Mechanical Ltd., 199,866; Newcarl Co. Ltd., 95,197; Town of Newcastle, 47,416; New Dimension Contracting, 45,097; New Look Restoration & Consultants, 58,292; New Look Restoration (Ottawa) Ltd., 166,717; Newmarket Hydro, 134,878; New Market Plaza Ltd., 36,056; City of Niagara, 112,589; Niagara Relocatable Buildings Limited, 55,350; Nickel Belt Aluminum of Sudbury Ltd., 57,591; Nith Valley Construction, 51,593; H. R. Noakes Ltd., 62,231; Noble Scott Company Ltd., 1,209,205; Nor Building Enterprises Ltd., 221,251; Nordoors Sudbury Ltd., 41,546; North Bay Chrysler Ltd., 37,260; City of North Bay, 110,090; North Bay Plaza Ltd., 30,035; Northern and Central Gas Corp. Ltd., 500,366; Northern Cleaning Services, 30,001; Northern Elevator Service Ltd., 69,852; Northern Engineering & Supply Co. Ltd., 70,654; Northern Maintenance, 59,795; Northern Ontario Development Architects, 110,500; Northern Security, 103,703; Northern Telephone Ltd., 76,616; Northern Vinyl 341917 Ontario Ltd., 105,818; Northern Vinyl, 179,949; Northgate Square, 91,333; Northshore Contracting, 101,764; North Simcoe Electrical Contracting Ltd., 341,902; County of Northumberland, 157,716; Northwest Freeholds Ltd., 58,616; Northwest Petroleum Equipment Ltd., 289,628; Borough of North York Treasury Dept., 331,059; North York Hydro, 1,767,209; North York Maintenance Ltd., 368,004; Nor West Plumbing & Heating, 45,296; Norwon Electric Sault Co. Ltd., 39,515; Bank of Nova Scotia, 67,375; NTI National Ltd., 47,618; Nu-Kote Canada Inc., 46,784; Nu-West Group Limited, 76,433; NWD Diesel Power Ltd., 85,563;
- Oakport Developments Ltd., 165,934; Town of Oakville, 88,171; Office Equipment Co. of Canada Ltd., 104,463; Old Colony Properties Inc., 312,048; Dr. Oliver Plumbing & Heating Co. Ltd., 86,226; Olympia Cleaners & Maintenance Co., 379,830; National Trust Co. Ltd., 1,156,932; Olympic Systems, 37,576; One Fifty Elginton Ave. Ltd., 65,411; 153599 Canada Inc., 33,152; 111 Avenue Rd. Ltd., 122,415; 132 Second Street East Ltd., 66,799; The 101 Mall Ltd., 153,727; Ontario Chrysler 1977 Ltd., 91,393; Ontario Development Corporation, 438,437; Ontario Duct Cleaning Ltd., 66,133; Ontario Electrical Construction Co. Ltd., 305,213; Ontario Hospital Association, 175,020; Ontario Hydro, 7,616,475; Ontario Institute for Studies in Education, 44,901; Ontario Mortgage Corp., 58,145; Ordex Developments Ltd., 821,224; Oren Plumbing Inc., 179,099; Orillia Drain Services, 48,981; Osburn Cotnam Associates, 1,626,896; Oscar Construction Co. Ltd., 679,783; City of Oshawa, 661,132; Oshawa P.U.C., 342,706; Ostaff Engineering Inc., 114,661; Otis Canada Inc., 296,739; Ottavia Properties Ltd., 146,137; Regional Municipality of Ottawa-Carleton, 3,533,985; City of Ottawa, 420,453; Ottawa Commercial Realties Ltd., 789,132; Ottawa Hydro, 346,195; Ottawa Valley Glass Ent Ltd., 37,415; Ottawa Valley Roofing, 38,434; C. Overdulve, 33,286; Owen Sound Professional Centre Ltd., 50,496; County of Oxford, 217,434; Bimford Properties Ltd., 108,188;

Palaco Construction Inc., 44,622; Palmer Roofing & Insulation Ltd., 36,431; Pansophic Systems of Canada Ltd.,

54,644; Paramet Corporation Ltd., 464,040; Paramount Property Management Inc., 67,582; C. C. Parker Consultants Ltd., 150,327; Parking Authority of City of Hamilton, 175,240; Parry Sound P.U.C., 45,966; Parsons Handyman Service, 53,374; Peat Marwick and Partners, Management Consultants, 88,061; Regional Municipality of Peel, 115,755; Alberico and Anne Pellegrin, 210,250; Pembroke Hydro, 58,080; Penn Elevator Ltd., 40,883; Pensionfund Realty Ltd., 245,059; Penta Tech International Inc., 67,136; Pentex Pen Co., 42,772; Penton Construction Ltd. "In Trust", 1,990,044; Percon Excavating Inc., 54,066; Perkins Realty Ltd., 98,792; County of Perth, 130,948; City of Peterborough, 83,197; County of Peterborough, 176,680; Peterborough P.U.C., 30,498; Peterson Electric Co. Ltd., 32,374; Peter the Plumber; 81,925; Petro-Canada, 274,664; Petro-Canada Enterprises Inc., 222,889; Petrosar Limited, 87,396; Pfaff Electric, 63,807; P.H.A. Industries Limited, 35,096; Phoenix Assurance Canada Ltd., 296,044; Pica Consulting Inc., 54,200; Norman B. Pickell in Trust, 54,551; Town of Pickering, 818,450; Picton P.U.C., 165,183; P.I.M.S. Limited, 47,078; Pinchin & Associates Ltd., 155,311; Pinkerton's of Canada Limited, 345,702; Pitney-Bowes of Canada Ltd., 162,902; P.J. Electric, 184,646; Playfair Developments Ltd., 69,986; Plumbing Plus, 73,137; J. R. Plume Construction Ltd., 39,139; Polaris Computer Systems Ltd., 71,003; Poly-Coat Systems, 34,314; Power Network Systems Inc., 33,500; Pre-Eng Contracting Ltd, 543,689; Counties of Prescott & Russell, 188,178; Price Waterhouse Associates, 58,023; County of Prince Edward, 35,434; The Printing House Ltd., 38,205; Proctor & Redfern Group Ltd., 143,670, Pro Kleen Services, 30,314; Provincial Gas Co. Ltd., 35,760; Provost Roofing Limited, 38,063; The Prudential Assurance Co. Ltd., 661,105; P.S. Painting, 33,500; Kingston P.U.C., 794,760; Sault Ste. Marie P.U.C., 164,674; City of Scarborough, 733,955; Public Works Canada, 52,000; Purolator Courier Ltd., 316,190; Purvis Chalmers Ltd., 147,597;

- Quadlib Development Ltd., 65,039; Quality Contractors, 55,678; Quickway Print & Copy, 32,080; Quinte Cliffe Leaseholds Inc., 37,729; Quinte Insulators Ltd., 357,617; Quinte Sanitation Services Ltd., 38,044;
- Rabbit's Delivery Service, 67,330; Racco Industial Roofing Ltd., 40,850; Raken Contracting Ltd., 404,786; R.A. Masonry, 63,331; Ram Mechanical Contractors Ltd., 168,910; Range Plastics Ltd., 71,731; Rasda Holdings Limited, 122,066; R.B.M. Janitorial Service, 60,559; Isaac J. & Ruth E. Reaman, 50,556; Receiver General of Canada, National Library of Canada, 88,750; Receiver General of Canada, 236,402; Reed Stenhouse Ltd., 150,129; Reff Inc., 824,744; Regal Colour Corporation, 97,467; Carl G. Reinhardt Limited, 322,687; Reliable Window Cleaners Co. Ltd., 118,756; Reliance Technical Recruitment, 242,231; D. T. Remington, 38,280; Resources Management Consultants Ltd., 61,675; J. F. Reynen Construction, 74,584; R & G Construction, 185,160; R.G. Contractors, 132,892; Richards-Wilcox Door Systems Toronto Ltd., 43,750; Rideau Centre, 103,802; Ridgetown P.U.C., 134,984; Riser Dataconnect Inc., 98,890; Riverside Acres Ltd., 104,361; R & K Investments (Blenheim) Ltd., 68,400; Robertshaw Controls Canada Inc., 169,205; Patrick L. Roberts Ltd., 88,879; Aline Robinson, 42,513; Robinson Contractors, 138,192; Ron Robinson Ltd., 71,338; Rocamora Bros. Ltd., 155,244; Rockbrune Brothers Ltd., 37,318; Rock Const. & Mgt. Ltd., 495,348; Rogowsky's Cleaning, 89,914; Roland Translations Inc., 63,120; Rolm Canada Inc., 208,071; Roma Fence Ltd., 257,648; Roman Roofing Co., 33,557; Ronalbin Inc., 102,056; Rono Construction Co. Ltd., 81,734; Ropars Enterprises, 65,065; Rose Mechanical, 37,804; Ross-Clair Inc., 126,842; Ross-Clair Limited, 7,854,006; Rossi Quality Services Inc., 157,489; Route Canada, 78,432; Roxton Contracting Co., 52,555; Royal Broadloom Co., 37,108; Royal Canadian Legion, Branch 12, 66,078; Royal LePage Real Estate Services, 950,182; The Royal Trust Company, 531,973; Royal Paving Ltd., 58,152; Benoit Royer & Gerard Royer, 34,908; Ruffell Construction Ltd., 334,050; Rugged Air Systems Ltd., 39,843; Rumsey Construction (Orillia) Ltd., 328,601; Richard & B.A. Ryan Ltd., 472,588; George Ryder Construction Ltd., 34,954;
- Sabb Leasing Inc., 93,192; Safety Supply Canada, 46,425; Sagonaska Builders Ltd., 34,229; Salpam Investments Ltd., 886,378; Tom Samms Contracting Ltd., 35,432; Samson Construction (1972) Ltd., 47,268; Sanitation Cleaning Maintenance, 59,450; Sanmal Investments Ltd., 30,690; Sarafinchin Associates Ltd., 81,755; Samuel Sarick Ltd., Anec Investment Ltd. & Graduate Holdings Ltd., 1,129,785; Sarnia Hydro, 95,766; SAS Institute Inc., 148,317; Sasktel International, 65,765; City of Sault Ste. Marie, 48,610; Alvin E. Saville Construction, 70,013; Savin Canada Inc., 77,710; Sawchuk & Peach, 37,977; Sayers & Associates Ltd., 41,834; S.B.I. Management Limited, 39,574; SBM Business Machines, 41,884; City of Scarborough, City Treasurer, 211,479; Schindler Elevator Corp., 203,060; Science Research Assoc. (Canada) Ltd., 60,694; James N. Scott Cut Stone Ltd., 200,361; Scythes Inc., 40,049; Sears-Itek, 179,081; Sears & Russell, 50,873; Seaway Water Supply, 99,384; Robert Seguin & Gerald Seguin, 32,037; Select Air Ltd., 147,694; Select Properties Ltd., 348,641; Semple-Gooder Roofing Ltd., 30,050; Semtchenko Aluminum Co. Ltd., 60,928; Sensyst Inc., 32,459; 733135 Ontario Inc., 798,916; 702312 Ontario Inc., 97,692; Melvin Shantz, 190,400; S & H Construction Ltd., 90,969; Sheard Construction Limited, 201,942; Shell Canada Limited, 181,966; S. Shenkman & Rudberg in Trust, 61,035; Sherwood Plumbing & Heating, 142,649; Sherwood Windows Ltd., 333,029; Shipp Corporation Ltd., 1,486,992; SHL Systemhouse Inc., 601,744; The Short Ellis Partnership,

913,125; Siebert Construction, 32,266; Siemens Electric Ltd., 160,820; Sifton Properties Ltd., 767,026; Pat Silvaggio Enterprises General Contracting, 32,063; Simcoe P.U.C., 51,757; Simplex International Time Equipment Co. Ltd., 33,627; The Robert Simpson Co. Ltd., 125,823; Sinclair & Meddick General Contractors 1980 Ltd., 41,265; 670512 Ontario Limited, General Contractor, 203,568; 663736 Ontario Inc., 32,810; 65 St. Clair Investments Ltd., 141,537; Sixty-One Queen Ltd., 74,092; 60 Hunter St. Dev. Corporation, 182,685; Robert D. Skelly, 30,797; "Oxford Centre", 86,014; Slate Falls Airways Ltd., 317,903; Slough Estates Canada Ltd., 62,939; Smith & Anderson, 71,094; Smith Construction Ltd., 408,550; Smith Falls Square, 32,579; Smith Falls Water Commission, 56,862; Smith Grimley Berg Inc., 30,732; Ken Smith Pools Ltd., 99,855; Stewart Smith (Canada) Ltd., 65,727; Wayne & Harold Smith Construction Ltd., 159,703; Software AG of Canada, 60,000; Samuel Sokoloff, 204,834; Solness Inc., 127,008; Sona Construction Limited, 240,416; The Sons of Italy (Hamilton) Foundation, 61,110; Soo Centre Ltd., 80,242; Southam Communications Ltd., 59,240; Southam Paragon Graphics, 45,337; Spada Tile Inc., 61,736; Special Touch Contractors Inc., 57,161; Specialty Chemicals Ltd., 100,356; Speed & Precision Construction Ltd., 57,853; H. D. Spencer & Associates, 251,047; Spoljarnich Construction, 81,754; M. Jerry Springer & Norman C. Springer, 647,105; Springer & Rosen, 56,824; Wayne Stahle Gen. Cont., 59,428; St. Andrew's Place, 98,680; State Contractors Inc., 232,196; Steed & Evans Ltd., 51,846; Steele Valley Dev. Ltd., 38,633; Steelgate Security Products Ltd., 79,656; Stensca/Procon Limited, 400,392; Sterling Software International (Canada) Inc., 75,989; St. Lawrence Holdings, 32,925; George Stone & Sons Ltd., 138,606; City of Stoney Creek, 134,849; Stoney Point Construction & Engineering, 175,907; Stonhard Limited, 139,862; Storage Technology of Canada Ltd., 710,010; Counties of Stormont, Dundas & Glengarry, 147,533; Strata Engineering Corp., 50,132; City of Stratford, 61,545; Strong's Security, 70,815; City of St. Thomas, 296,732; Municipality of St. Thomas, 70,900; City of Sudbury, 48,973; Sudbury Hydro, 297,853; Regional Municipality of Sudbury, 102,962; Kim B. Sunderland Education Ltd., 68,847; Sun Life of Canada, 383,297; Sunoco Inc., 157,919; Sunrise Enterprises, 46,403; Superior Plumbing & Heating Co. Ltd., 45,739; Superior Propane Ltd., 37,796; Sutherland-Schultz Ltd., 203,683; Sutton & Veska Inc., 105,288; S.V. Promotion Consultants Inc., 165,378; R. Swanson Assoc. Inc., 138,668; Canada Square Management Ltd., 2,195,839; Sylvania Lighting Services, 144,007;

Tab Products of Canada Ltd., 40,962; Tacc Construction Co. Ltd., 68,703, Team Effort Services Ltd., 36,841; Technology Unlimited Ltd., 57,014; T.E.C. Leaseholds Ltd., 1,343,394; Teela Market Surveys, 35,969; Telecommunications Terminal Systems, 85,724; Teleconferencing Systems International Inc., 73,445; Telefix Canada Inc., 36,556; Tenet Computer Group Inc., 90,884; Tenex Data Corporation, 726,541; Tepco Roevin Tech Manpower Res. Inc., 30,647; Terminal Towers, 123,845; Terra-Deco Enterprises, 44,996; Terson Enterprises, 33,495; T.E.S. Contract Services, 67,993; Texaco Canada Inc., 38,692; TGM Construction Co., 42,268; J. M. Thomson Media Representatives Ltd., 46,473; Thornton Centre Incorporated, 116,777; 356240 Ontario Ltd., 47,485; 3-M Construction Limited, 30,670; 377521 Ontario Limited, 121,184; City of Thunder Bay, 1,304,556; Thunder Bay Hydro, 355,224; Thunder Bay Spray-On, 30,213; Thurston Advisory Service Inc., 41,406; Tidy Maintenance Service, 63,600; Timestone Corporation, 67,782; Time Trek Communications Inc., 34,514; A.R. Timms Estate, 33,473; Tippet-Richardson Ltd., 34,650; T.K. Contracting, 73,195; Toivonen Construction Co. Ltd., 127,212; Toms Holdings Limited, 102,695; Top Guards, 176,521; Top Roofing 649803 Ontario Ltd., 549,601; Stanley Top, 70,947; Topsail Island Developments Ltd., 132,869; Torfra Investments Ltd., 48,341; Toronto College Street Centre Ltd., 100,940; The City Treasurer, 701,910; Toronto District Heating Corporation, 2,913,426; The Toronto Dominion Bank, 67,115; Toronto Electric Commissioners, 255,877; Toronto General Hospital, 120,796; Toronto Hydro, 6,104,532; Municipality of Metropolitan Toronto, 1,880,288; Toronto Mutual Life Ins. Co., 69,993; Michael Torsney Arch Inc., 230,818; Tosi Temporary Office Service, 57,919; Tossell & Caughill, 44,119; Total Consumer Sales & Service, 85,780; Totten Sims Hubicki Associates (1981) Ltd., 55,600; Towend Stefura & Baleshta Architect, 30,275; Towland-Hewitson Const. Ltd., 48,528; Townend Stefura Baleshta & Nicholls, 517,975; 261075 Investments Limited, 33,005; Les Traductions Tessier SCC, 47,245; Tranby Holdings Limited, 32,536; Trane Service Agency (Toronto), 408,384; Transcom Traduction Inc., 50,128; The Transition Group Inc. 89,995; Transletters Inc., 58,630; Translex Toronto Inc., 59,127; Transmetro Properties Ltd., 66,318; Transtar Mechanical Co. Ltd., 47,117; Travcan Limited, 75,705; Trillium Telephone Systems Inc., 45,943; Trio Roofing Ltd., 155,577; Triple-A Manufacturing Co. Ltd., 68,191; Trow Ltd. Consulting Engineers, 86,163; TR Services Limited, 41,224; Truscan Realty Ltd., 106,282; T & S Electric Limited, 57,988; Tuckahoe Leasing, 403,502; Tuga Builders, 40,589; Tulsa Computer Products Ltd., 249,511; Tuomi 83 General Contractors, 45,000; Village of Tweed, 109,464; Twin City Investments Co., 145,354; 286716 Ontario Limited, 30,581; 256392 Developments Ltd., 139,010; 243 Hemlock Investments Limited, 71,080;

Una Power, Heating & Air Conditioning Inc., 42,633; Underwater Tel-Eye Sewer Services Limited, 36,506, Union Gas Ltd., 571,296; Unique Envelope Inc., 181,749; United Janes Office Products Inc., 44,574; United Technologies Carrier, 55,992; Unitized Manufacturing Limited, 120,632; Unitronex (Electronics)

Constructors Ltd., 114,201; Universal Translations, 113,968; Victoria University, 124,258; Uptown Window Cleaners Ltd., 94,635; Urbanetics Limited, 37,191;

- Valley Contracting, 34,567; Victoria & Grey Trust Co., 743,653; Van Boxmeer Construction Co. Ltd., 53,389;
 Kase Van Den Heuvel Construction, 260,164; C.C.F. Property Mgmt. Div. Transactive Realty, 119,407; V
 Comp Limited, 32,700; Veldare Investments Ltd., 273,312; D. J. Venasse Const. Ltd., 48,580; Venpower
 Limited, 42,456; Ross Verner Wholesale Ltd., 49,337; Victoria Park Place Investments Ltd., 161,566;
 Viking Rideau Corp., 940,410; Virg Hotel Ltd., 39,848; Vorelco Ltd., 73,075; Votek Systems Ltd., 55,967;
- Wabash Data Tech Can Inc., 149,032; R. Walker Painting, 181,192; Ed Walker's Electric Ltd., 63,444; W. V. Wallans Cont. Ltd., 366,521; Wallomatic Limited, 130,557; Wang Canada Ltd., 84,040; Wang Equipment Services (Canada) Inc., 64,058; G. S. Wark Ltd., 185,055; Warlyn Construction Ltd., 43,428; Warnock Hersey International Ltd., 32,524; Waterloo Dodge Chrysler Ltd., 60,232; Regional Municipality of Waterloo Finance Dept., 510,736; Arthur L. Weaver Flooring Ltd., 54,256; Webcom Ltd., 234,004; Weber's Construction Co., 99,526; Webley Construction Ltd., 37,516; Webster Instruments Ltd., 36,078; Weir & Foulds, Barristers & Solicitors, 61,374; L. R. E. Weismiller & James Tilley, 38,305; Welbanks Construction, 36,967; Weldo Plastics (Canada) Ltd., 169,779; City of Welland, 198,614; Wellington Construction Limited, 80,775; County of Wellington, 372,169; Westbram Holdings Limited, 49,555; Westburne, 99,803; Western Painting & Dec. Services, 31,451; Westinghouse Canada Inc., 220,228; Westminster Electrical Ltd., 171,361; Westor Plumbing & Heating Limited, 143,888; Wheels in Motion Inc., 99,165; Whit-Holding Ltd., 30,012; Wildon Wiring Electrical Maintenance Contractors, 80,145; Wildwood Estates, 260,199; Will-Fran Heating Co. Ltd., 70,631; The Williamhouse Envelope (1986) Ltd., 32,188; Dick Willis Construction, 76,332; George Wimpey Canada Ltd., 8,151,225; City of Windsor, 231,091; Windsor P.U.C., 166,652; Winway Incorporated, 62,077; Witherell & Sons Plumbing & Heating, 41,051; Leonard Alfred Wood Architect, 93,750; Woodmont Head Management Ltd., 128,027; Don Woods Fuels Limited, 45,248; Woods Gordon & Co., 87,630; Woodstock Chrysler Sales (1970) Ltd., 116,726; Woodview Cleaners Ltd., 48,697; The Wright Line of Canada Ltd., 31,577;

Xerox Canada Ltd., 523,919;

- Larry Yanchishyn, 124,019; Chris Yen Designs Inc., 31,043; M. S. Yolles & Partners Ltd., 83,565; Yonge-Eglinton Centre Management Services, 59,221; Yonge-Eglinton Centre Ltd., 520,428; York Trillium Development Group Ltd., 445,242; Donald K. Young Construction Company Limited, 383,517; D. K. Young Construction, 85,239;
- Thomas J. Zakos, 124,029; Zanco Roofing, 56,200; Zaroukian Holdings Ltd., 79,782, Zaslow Sales Co., 30,738; P & G Zegouris Realty, 99,881;

Accounts under \$30,000 - 36,206,006

Less: Recoveries from Ministries, agencies and others (\$130,058,900):

Advocate Centre for the Elderly, 56; Commission on Election Contribution & Expenses, 56; First Small Claims Court, County of Frontenac, 279; Innovation Ontario, 4,418; Legislative Assembly, 3,947,002; The Management Board, 1,318,787; Ministries: Agriculture & Food, 4,663,216; Attorney General, 9,844,346; Citizenship & Culture, 1,382,879; Colleges & Universities, 458,409; Community & Social Services, 9,322,656; Consumer & Commercial Relations, 7,144,304; Ministry of Correctional Services, 4,425,833; Education, 4,915,523; Energy, 669,513; Environment, 4,061,906; Financial Institutions, 713,789; Health, 12,756,640; Housing, 4,442,657; Industry, Trade and Technology, 2,318,246; Intergovernmental Affairs, 130,884; Labour, 3,721,799; Municipal Affairs, 713,362; Natural Resources, 4,751,100; Northern Development and Mines, 1,265,539; Revenue, 11,011,512; Skills & Development, 1,786,286; Solicitor General, 6,412,082; Tourism and Recreation, 1,438,432; Transportation & Communications, 23,129,944; Treasury & Economics, 1,444,467; Niagara Escarpment Commission, 16,725; Northern Ontario Dev. Corp., 16,084; Cabinet Office, 160,769; Office of the Lieutenant Governor, 21,695; Office of the Ombudsman, 22,061; Office of the Premier, 275,701; Office of the Provincial Auditor, 48,741; Office for Disabled Persons, 145,795; Office Responsible for Native Affairs, 20,521; Office Responsible for Senior Citizens Affairs, 307,677; Office Responsible for Women's Issues, 415,708; Ontario Development Corporation, 113,104; Ontario Election Office, 38,016; Ontario Housing Corporation, Northwestern Ontario Branch, 81,070; Ontario Lottery Corporation, 109,690; Ontario Place Corporation, 98,149; Ontario Science Centre, 21,174; Small Claims Court, 3,769; Surrey Place Centre, 205.

Less: Excess of Recoveries transferred to Revenue re: Computer Services, 53,676.

Supplementary Retirement Benefits, Allowances, etc. (\$72,926,179):

Insurance premiums for retired employees and/or their dependents and employers' contributions for agencies where recoveries are credited to Revenue, 15,735,299; Payments augmenting allowances and annuities as authorized by the Lieutenant Governor in Council under Section 43, of the Public Service Superannuation Act as amended, 8,643,798; Payments augmenting allowances and annuities under Section 11(2) of the Superannuation Adjustment Benefits Act, 1975 to certain recipients under the Public Service Superannuation Act, 48,400,668; Travel Accident Insurance providing insurance coverage for accidental death or injury to employees who are travelling on Government of Ontario business, 146,414.

Employee Benefits (Government Contribution) (\$0):

Confederation Life Insurance Co., 45,200,499; Great-West Life Assurance Co., 52,930,755; Ministry of Health, 47,139,204; Ontario Provincial Police Supplementary Benefit Fund, 3,495,534; Deputy Ministers Supplementary Benefit Fund, 2,280,000; Provinicial Judges Benefit Fund, 4,124,000; Public Service Superannuation Fund, 148,076,434; Receiver General of Canada, 194,076,277; Superannuation Adjustment Fund, 32,144,403.

Less: Expenditure Refunds (\$134,325,232):

Teachers Superannuation Commission, 352; Employee Payroll Deductions, 118,589,581; Retired Employee Benefits, Revenue Items and Travel Accidental Insurance Premiums, 15,719,902; Payroll, 15,397.

- Less: Recoveries from other Ministries and agencies (\$395,141,874):
 - Alcoholism and Drug Addiction Research Foundation, 1,077,210; Algonquin Forestry Authority, 55,128; Education Relations Commission, 69,870; Legislative Assembly, 2,069,562; Liquor Control Board of Ontario, 7,501,480; Management Board of Cabinet, 3,280,369; Ministries: Agriculture and Food, 9,280,894; Attorney General, 22,901,625; Citizenship and Culture, 3,639,165; Colleges and Universities, 1,301,386; Community and Social Services, 44,293,299; Consumer and Commercial Relations, 8,213,883; Correctional Services, 32,999,072; Education, 8,610,913; Energy, 1,212,946; Environment, 12,146,348; Financial Institutions, 1,722,640; Government Services, 14,085,403; Health, 49,899,532; Housing, 6,717,648; Industry, Trade and Technology, 2,705,632; Intergovernmental Affairs, 376,648; Labour, 8,367,636; Mines, 673,229; Municipal Affairs, 2,245,101; Natural Resources, 26,524,053; Northern Development and Mines, 1,098,218; Revenue, 18,979,694; Skills Development, 2,404,893; Solicitor General, 37,710,754; Tourism and Recreation, 3,511,604; Transportation and Communications, 44,575,228; Treasury and Economics, 2,082,194; The Niagara Parks Commission, 563,844; Cabinet Office, 478,989, Office of the Lieutenant Governor, 34,019; Office of the Ombudsman, 323,481; Office of the Premier, 136,528; Office of the Provincial Auditor, 460,608; Office for Disabled Persons, 150,090; Office Responsible for Native Affairs, 72,199; Office Responsible for Senior Citizens Affairs, 133,743; Office Responsible for Women's Issues, 276,592; Ontario Arts Council, 118,051; Ontario Development Corporation, 908,906; Ontario Election Office, 66,153; Ontario Housing Corporation, Northwestern Ontario Branch, 3,425,106; Ontario Lottery Corporation, 1,131,489; Ontario Place Corporation, 373,420; Ontario Waste Management Corporation, 100,948; Pension Plan Fund for the Deputy Ministers, 2,280,000; Surrey Place Centre, 9,843; Teachers Superannuation Commission, 265,539; Toronto Area Transit Operating Authority, 1,326,745; Workers' Compensation Board, 172,324.

Statutory (\$4,818,643)

Minister's Salary (\$14,529)

 Hon. Richard Patten
 September 29, 1987 to March 31, 1988
 14,529

 Hon. Sean Conway
 April 1, 1987 to September 28, 1987
 14,529

Special Purpose Accounts (\$4,715,835)

Contract Security Deposits, 27,575; Property Deposits and Lien Claims Trust Funds, 4,688,260.

Government Stationery Account — Printing (\$88,279)

ABF Business Forms Limited, 159,469; AES Co., 45,340; Ainsworth Press Ltd., 46,805; All Stick Label Ltd., 34,914; Anthes Universal Limited, 45,588; Artistic Stationery Co. Ltd., 51,227; Ashton-Potter Ltd., 256,721; Baker Gurney & McLaren Press Ltd., 47,416; Beauregard Press Ltd., 78,583; Bowne of Canada Inc., 165,464; Britannia Printers Ltd., 38,132; Brock Graphics Printing, 33,568; The Bryant Press Ltd., 411,099; Cambrian Business Products Ltd., 67,292; Canadian Bank Note Co. Ltd., 302,547; Canadian Printco Limited, 96,353; Commerce Press Inc., 52,333; Commercial Lithograph Co. Inc., 54,858; Commercial Print-Craft Ltd., 123,265;

MINISTRY OF GOVERNMENT SERVICES --- Concluded

Comstock Printing Services, 53,535; R. L. Crain Ltd., 118,508; Data Business Forms, 244,747; John Devell Ltd., 334,197; Dollco Printing Ltd., 65,536; Dominion Envelope Co. Ltd., 78,692; The Dominion Press Ltd., 30,647; Domtar Fine Papers, 315,446; D.R.G. Globe Envelopes Ltd., 32,892; Espie Islington Printing Ltd., 43,755; General Printers Ltd., 48,104; G.J.W. Graphic Services, 59,665; Globe Graphic Communications Inc., 52,128; Grenville Printing and Management Ltd., 38,980; The Hanover Typocraft, 61,935, Harmony Printing Ltd., 64,458; Haughton Graphics Ltd., 474,401; Heritage Press Co. Ltd., 98,664; Howarth & Smith Ltd., 181,506; Howell Printing Co. Ltd., 49,060; Hydery Canada Ltd., 31,317, The Ideal Printing Company Limited, 55,703, Impact Business Forms Ltd., 228,265; Innova Envelope, 538,642; Intercontinental Maps & Charts Ltd., 40,380; Johanns Graphics Ltd., 41,443; Journal Printing Co., 78,588; Kerr-Progress Printing Ltd., 72,117; Kimball Systems, 39,212, Labelad, 53,230; Lancaster Business Forms Can. Ltd., 587,325; LB Enterprises, 31,886; Lincoln Graphics, 33,543; Love Printing Service Ltd., 193,076; Lowe-Martin Co. Inc., 67,002; MacKinnon-Moncur Ltd., 136,452; Maracle Press Ltd., 835,183; McCutcheon Business Forms Ltd., 271,259; McLaren, Morris & Todd Ltd., 209,547; Metro Envelope Ltd., 68,168; Moore Corporation Ltd., 476,209; Multicolor Printing Ltd., 89,593; Multiple Printing Ltd., 52,777; National Paper Goods Ltd., 42,247; Noble Scott Company Ltd., 222,130; Partners Label Ltd., 42,562; PDM Digital Publication Management Inc., 134,909; Perma-Printing, 40,567; The Printing House Ltd., 62,844; Printers Unlimited, 36,220; Pro Art Graphics Ltd., 30,931; Publishers Ltd., 41,483; Purvis Chalmers Ltd., 114,557; Range Plastics Ltd., 47,498; RBW Graphics, 134,050; Regency Printing, 70,954; Sentry Envelopes Ltd., 125,090; Southam Paragon Graphics, 371,826; Spence & McCartney Ltd., 42,691; Ralph Standfast Ltd., 54,403; St. Joseph Printing Ltd., 201,672; Superior Printery (Hamilton) Ltd., 30,716; Swiss Print & Graphics Ltd., 247,314; Target Printing, 61,260; Thorn, 52,318; Tri-Graphic Printing Ltd., 87,209; Twin Offset Ltd., 177,834; Unique Envelope Inc., 457,337; Versatel Corporate Services Ltd., 57,834; Webcom Ltd., 357,578; Weller Publishing Co. Ltd., 86,954; York Litho Ltd., 62,806; Accounts under \$30,000 - 1,868,137.

Less: Recoveries from other Ministries and agencies (\$14,064,399):

Legislative Assembly, 4,185; The Management Board, 104,742; Ministries: Agriculture & Food, 968,669; Attorney General, 37,093; Citizenship & Culture, 551,732; Colleges & Universities, 155,528; Community & Social Services, 535,408; Consumer & Commercial Relations, 1,172,104; Correctional Services, 291,560; Education, 1,948,282; Energy, 2,737; Environment, 319,506; Financial Institutions, 157,138; Health, 1,212,896; Housing, 52,073; Intergovernmental Affairs, 95,115; Labour, 257,213; Municipal Affairs, 129,110; Natural Resources, 2,376,161; Northern Development and Mines, 379,989; Revenue, 119,223; Skills Development, 511,57; Solicitor General, 62,234; Transportations & Communications, 2,682,098; Treasury & Economics, 370,021; Cabinet Office, 7,755; Office of the Provincial Auditor, 11,961; Ontario Election Office, 5,738; Ontario Housing Corporation, Northwestern Ontario Branch, 815; Ontario Place Corporation, 900; Ministry of Government Services, 1,256.

Summary of Expenditure

Total Expenditure, Ministry of Government Services	\$546,996,426
Statutory	542,177,783 4,818,643
Other Payments	
Travelling Expenses 2,611,542	
Employee Benefits	
Salaries and Wages 103,389,531	

Voted

MINISTRY OF HEALTH

Hon. Elinor Caplan, Minister Hon. Murray Elston, Minister

DETAILS OF EXPENDITURE

Voted

Salaries and Wages (\$370,539,208)

Temporary Help Services (\$12,174,294):

CDI Temporary Services Ltd., 335,737; Computemp Personnel, 50,193; Constant Care Health Services, 167,901;
DGS Group, 128,839; Jane Gallagher Consulting Co., 72,869; Harrington Marketing Ltd., 67,496; Linda Kaye and Associates Inc., 158,525; Kimberly Health Care Personnel Inc., 222,589; M.S. Employment Consultants Ltd., 258,813; Manpower Services Ltd., 301,736; Medical Personnel Pool, 253,134; Management Board of Cabinet, 8,462,258; Multicon, 64,885; Office Overload, 45,908; The People Bank, 59,594; Profile Consultants, 123,551; SDM Word Processing Services, 37,461; Staffplus, 142,098; Templus, 38,274; Temporarily Yours, 104,138; Temporary Office Services Inc., 307,912; Accounts under \$30,000 - 770,383.

Less: Recoveries from other Ministries and agencies (\$6,119,951).

Employee Benefits (\$61,893,329)

- Payments to the Treasurer of Ontario re: Canada Pension Plan, 5,307,006; Dental Plan, 2,383,104; Group Life Insurance Plan, 744,300; Long Term Income Protection, 3,505,806; Ontario Health Insurance Plan, 5,783,651; Public Service Superannuation Fund, 17,242,528; Superannuation Adjustment Fund, 3,578,837; Supplementary Health & Hospital Plan, 3,109,126; Teachers' Superannuation Fund, 5,073; Teachers' Superannuation Adjustment Fund, 1,072; Unemployment Insurance, 9,454,024;
- Other Benefits Attendance Gratuity, 1,006,040; Death Benefit, 58,179; Maternity Supplementary Unemployment Benefits, 1,074,831; Severance Pay, 2,924,205; Workers' Compensation Board, 4,203,569; VEO Incentive Benefit, Option I, 1,224,054; VEO Incentive Benefit Option II, 1,288,227.

Less: Recoveries re staff transferred, 65,782.

Less: Recoveries from other Ministries and agencies (\$934,521): Community and Social Services, 883,619; Accounts under \$30,000 - 50,902.

Travelling Expenses (\$3,460,807)

Hon. Elinor Caplan, 3,470; Hon. Murray Elston, 5,713; K. A. Keyes, 1,860; C. Hart, 736; M. Barkin, 2,391; A. Dyer, 658; C. Abella, 7,959; R. Armstrong, 6,805; B. J. Ashton, 9,354; J. W. F. Bain, 8,431; M. A. Bartlett, 8,181; C. A. Bell, 7,398; J. M. Bellaire, 6,977; W. F. Black, 6,350; H. E. Brown, 10,110; L. Bullard, 17,448; P. W. Burgess, 8,534; D. M. Campbell, 16,486; J. R. Cooper, 10,857; W. J. Copeman, 10,722; M. A. Cordick, 6,833; B. D. Cowperthwaite, 6,447; J. W. Crosby, 6,227; D. M. Crowe, 7,013; J. A. Currie, 6,728; F. B. Dalgleish, 6,704; J. D. Dowdell, 6,366; R. J. Draper, 7,490; S. Dreezer, 6,552; S. H. Egerton, 6,744; W. S. Elford, 7,710; J. A. Fleck, 10,702; R. B. Forsyth, 6,849; R. George, 8,840; M. M. Gerrie, 9,528; R. D. Gibson, 9,680; D. Globerman, 8,155; D. G. Graham, 14,786; W. Graham, 6,621; B. S. Haines, 8,780; J. C. Hambides, 9,618; J. D. Hammett, 12,903; W. Higgins, 9,778; D. Hill, 8,334; L. Hill, 11,571; D. C. Hoff, 9,848; J. M. Holloway, 6,787; A. P. Iskiw, 7,040; J. M. Jennings, 31,656; R. A. Jones, 6,145; A. Kasperaircius, 6,713; R. P. Kaushal, 8,323; K. Kawall, 7,339; M. J. Kennedy, 16,466; H. Kern, 9,608; B. J. Laing, 6,376; R. E. Landry, 9,844; S. Lane, 9,961; A. Loconte, 8,435; A. MacDonald, 10,387; R. MacMillan, 9,263; J. A. MacPherson, 6,552; G. W. Makin, 9,340; D. C. Margetts, 10,803; J. M. Martyniuk, 10,536; D. F. Mauro, 12,955; B. McCloskey, 12,198; P. L. McColgan, 6,057; J. B. McEwen, 14,486; M. C. McEwen, 12,651; B. McMahon, 7,753; B. J. Menear, 13,759; J. T. Mercer, 6,454; G. N. Miller, 10,297; M. S. Moszinski, 6,984; J. Munshaw, 12,741; N. Oakley, 9,900; P. J. O'Hare, 22,568; J. O'Neill, 6,130; F. G. Payette, 8,614; C. Persaud, 9,189; J. A. Peters, 22,804; K. C. Porter, 8,825; H. H. Prentice, 6,336; R. E. Reeve, 8,208; N. E. Roszell, 6,782; B. K. Rowland, 7,294; J. A. Sarjeant, 12,737; C. L. Seguin, 16,268; A. Sehgal, 11,480; M. E. Sinclair, 11,676; M. A. Spragge, 10,510; M. C. Stockwell, 6,152; A. M. Strapp, 9,042; C. A. Tallas, 6,162; G. W. Taylor, 8,913; T. G. Tennent, 9,349; B. M. Thariath, 9,345; D. A. Thibert, 8,647; H. N. Tyrell, 6,513; E. J. Vandenall, 8,986; C. Vinodrai, 7,464; J. M. Walker, 8,302; G. Waller, 9,000; W. L. Wells, 7,650; L. M. Whiteway, 6,570; J. J. Young, 7,076; D. G. Zerebecki, 6,326; K. Zettler, 6,448; Accounts under \$6,000 - 2,470,385.

Other Payments (\$11,090,880,775)

Materials, Supplies, etc. (\$137,843,521):

- AATEL Communications Inc., 44,162; A.B. Dick Co. of Canada Ltd., 52,427; Abbott Laboratories Ltd., 807,863; ABF Business Forms Ltd., 40,836; Acklands Ltd., 41,760; Advanced Tower Ltd., 399,258; AGFA Gevaert Canada Ltd., 43,173; A. Agozzino, 59,023; AHS Canada, 258,402; Air Ontario, 1,198,374; Air-Dale Ltd., 136,228; Aladdin Synergetics Inc., 302,406; Allied Medical Instruments Inc., 57,620; Amanda Graphics, 275,415; American Hospital Supply Canada Inc., 52,352; American Sterilizer Canada Inc., 78,556; Gus Amodeo Produce Ltd., 40,290; AMSCO Service, 103,795; Angelo Custom Upholstery, 34,305; Angus Stonehouse & Co. Ltd., 50,581; Apex Investigation, 73,870; API Laboratory Products Ltd., 35,488; Armadale Systems Inc., 118,111; ASA Consulting, 121,566; Askey Systems Group Inc., 37,252; Associates in Psychiatry, 423,270; J. D. Atcheson, 59,202; Atripco Delivery Service, 35,169; Ault Dairies, 283,718; Austin Airways Ltd., 285,012; Automation Centre of Ottawa Ltd., 315,140; Avebla Limited, 32,867;
- W. Babiak, 64,002; J. Bacon, 54,396; A. Bagheri, 38,474; E. Baksh, 54,675; G. Balkansky, 47,263; Bank of Montreal, 107,930; Barber-Ellis of Canada Ltd., 69,553; Bay Quality Meats, 33,307; BDH Chemicals Canada Ltd., 102,830; Bear Automotive Services, 65,741; Beatrice Foods (Ontario) Ltd., 568,595; M. E. Beattie, 39,179; Beaver Foods Ltd., 78,223; Beckan Instruments (Canada) Inc., 34,482; Becton, Dickinson & Co. Canada Ltd., 257,784; Bell Canada, 5,385,368; Bell & Howell Canada Ltd., 110,756; Belmont Meat Products Ltd., 36,940; Belvia Auto Body Ltd., 43,754; B. Benda, 52,397; Blue Spruce, 99,215; Z. L. Bocknek Laboratories Inc., 36,388; Borsa Wholesale, 52,419; I. M. Brasher, 52,397; Bridgeford Dunn Associates, 32,985; The Bright Cheese House, 54,248; Brink's Canada Ltd., 32,502; Brockville Medical Associates, 99,150; Brockville Utilities, 40,609; George Brown College of Applied Arts and Technology, 223,411; Burgess Computer Services Inc., 45,501; Burgess Wholesale Ltd., 110,597; Burns International Security Serv., 119,143; Burns Meats Ltd., 44,703; P. Burra, 35,728;
- CAL International, 52,844; The Cambridge Towel Corp., 46,706; The Canada Consulting Group Inc., 77,040; Canada Packers Inc., 573,655; Canada Post Corp., 5,022,401; Canadian Corps Commissionaires, 335,594; Canadian Council on Hospital Accreditation, 37,934; Canadian General Electric Co., Ltd., 824,359; Canadian Marketing Associates, 38,942; Canebsco Subscription Services, 70,730; Capital Beef Corp., 112,303; Capital Dodge Chrysler Ltd., 42,464; Cardinal Couriers Ltd., 33,704; Centennial Hospital Linen Services, 305,579; Central Chrysler Plymouth (1981) Ltd., 327,536; Centre for Research & Education in Human Services, 114,845; R. D. Chandrasena, 43,571; Chedoke General and Children's Hospital, 41,453; Chef Foods Ltd., 55,203; Children's Hospital of Eastern Ontario, 61,833; Chiropractic Review Committee, 106,298; J. Chmara, 63,196; I. Clancey, 44,863; Clarke Institute of Psychiatry, 30,046; Clearview Turkey Farms (Malton) Ltd., 59,603; Club Coffee Co., 30,674; M. Coady, 74,668; College of Nurses of Ontario, 74,518; College of Physicians & Surgeons of Ontario, 608,324; Comcare Ltd., 39,937; Compu-Redi, 82,659; Compucentre, 188,600; Compugen Systems, 62,128; Computer Aid Accessories, 62,064; Computerland, 87,114; Connaught Laboratories Ltd., 208,016; Constellation Hotel, 64,672; Consumers Gas System, 1,127,690; Corporate Foods Ltd., 127,818; Coursemaker International Inc., 70,000; Ian Crawford, 40,560; Creative Specialities, 35,601; Crestline Coach Ltd., 2,028,882; Crosstown Oldsmobile Chevrolet Ltd., 186,993; Crothers Ltd., 33,918; Crowe's Footwear, 36,896; Crown Paper, 33,244; Croydon Furniture Systems Inc., 88,062; CY Projects Computer Services, 64,508; Cyrville Chrysler Plymouth Ltd., 274,391;
- Dain, 57,043; Dale Company Ltd., 181,431; Dar-Way Office Equipment, 33,088; Data Business Forms, 545,450; Data Punch, 56,294; Davlin Business Systems Inc., 40,488; Simon De Groot's Meat Prod. Co. Ltd., 34,216; The Delta Chelsea Inn, 34,790; Denco, 54,518; W.P. De New, 46,810; Deville Produce Ltd., 47,060; DGS Group, 506,627; Diagnostic Chemicals Ltd., 37,009; Dictaphone Canada Ltd., 135,452; Digidyne Inc., 67,187; Digital Equipment of Canada Ltd., 2,044,254; Diversey Wyandotte Inc., 98,636; Diversified Business Communications Ltd., 73,074; DLM Fine Meats, 33,612; DMR Group Inc., 34,705; Dolnet Computer Management Inc., 59,854; Dominion Metalware Industries Ltd., 39,501; Dominion-Pegasus Helicopters Inc., 2,848,164; R. A. Doran Clothing Stores Ltd., 52,589; D & R Electronics Co. Ltd., 38,954; Drug Trading Co. Ltd., 352,274; Drummond Business Forms, 1,399,497; Dupont Canada Inc., 295,203; Dyment Ltd., 40,111; Dynamic Custom Equipment Ltd., 43,828;
- Ecolab Ltd., 36,252; ECRI, 59,401; Electrosonic Inc., 37,193; Entre Computer Centre, 218,343; Eplett Dairies, 91,871; Ernst & Whinney, 37,800; Esso Petroleum Canada, 451,669; Ethnic Ad Inc., 134,251;
- J. Falletta, 41,827; FAPI, 30,000; M. E. Ferguson, 52,799; FFP Office Environments Ltd., 309,071; Findlay Foods (Kingston) Ltd., 35,349; H. Fine & Sons Ltd., 118,154; Fisher Scientific Ltd., 230,203; Fitzsimmons Food Service Ltd., 84,662; Fogler Rubinoff, 342,077; Food Services Canada, 54,771; Forest City Business Equipment Inc., 32,252; X Fornazzar, 33,822; Frank's Locker Service 1984 Inc., 50,852; D. S. Fraser

Equipment Inc., 34,147; Funcraft Vehicles (1981) Ltd., 66,475;

- J. Genova, 51,201; J.P. Gilbert, 30,480; G. K. Chemical Specialites Co. Ltd., 72,636; Glenford Paper Co. Inc., 149,830; Global Upholstery Co. Ltd., 280,324; Globe Graphic Communications Inc., 483,154; Goodhost Foods, 34,532; Goss, Gilroy & Associates Ltd., 256,278; Government Pharmacy Account, 4,834,951; Grand & Toy Ltd., 132,284; Graphic Papers, 45,605; Guillevin International, 69,379;
- P. Haden, 41,850; Haldimand War Memorial Hospital, 32,534; Hamilton/Avnet International (Canada) Ltd., 106,902; Hamilton Civic Hospitals, 98,766; Hamilton Computer Sales Rentals, 144,854; Hamilton Hydro, 261,769; Hamilton Street Railway Co., 47,287; Regional Municipality of Hamilton-Wentworth, 31,256; Handmade Productions, 56,821; G. A. Hardie & Co. Ltd., 154,549; Harris Systems Ltd., 89,153; HCM Consulting Services, 45,120; Healthco Canada Ltd., 40,554; H. J. Heinz Company of Canada, 31,871; Wallace J. Henry Associates Ltd., 70,852; Hewlett Packard (Canada) Ltd., 344,730; Hickeson-Langs Supply Co., 1,278,220; Highland Foods, 50,898; Highway Automotive Supply Co. Ltd., 30,697; M. L. Hinds, 33,093; Hoechst Canada Inc., 106,074; Holiday Juice Ltd., 178,293; Holocene Management Consulting Ltd., 49,206; L. Horak, 48,018; Hosie & Brown Auto Electric Ltd., 47,350; Hospital Dietary Service Ltd., 75,563; HQR Associates Inc., 98,814; Huntsville District Memorial Hospital, 81,018; Hurley Brothers Ltd., 35,310; Huronia District Hospital, 173,412; Huronia Office Services Ltd., 46,735; Hutchinson Smiley Ltd., 121,727; Ontario Hydro, 352,072;
- I.B.M. Canada Ltd., 77,612; I C G Utilities Ontario Ltd., 579,830; ICN Biomedicals Canada Ltd., 32,400; Ideal Food Service Equipment, 33,807; Identicam Systems Canada Ltd., 36,609; Index Group Inc., 44,088; Industrial Supply House, 39,356; Ingram & Bell Inc., 83,734; Inter City Papers Ltd., 217,444; International Mailing Systems, 33,240; Interleaf Canada Inc., 54,783;
- A. Jacobs, 32,142; J.E.T. Enterprises, 102,756; J L Renovations, 40,188; Johns Scientific, 187,667; Johnson Controls Ltd., 62,225; Johnstone & Adams Graphics Ltd., 380,101; C. Jones, 58,216; Joy Plastics of Canada, 55,482; Joyce Furniture Inc., 208,239;
- E. Karvatsky, 55,211; J. J. Kaufman, 66,181; Kendall Canada, 105,634; L. J. Kennedy, 54,253; F. M. Kenney, 53,094; J. M. Kerr, 40,770; Kerzner Papazian MacDermid Tremayne Lloyd Barristers & Solicitors, 64,854; Key-Tech Data Centres Ltd., 462,255; Kingston General Hospital, 420,112; Kingsway Transport Ltd., 47,614; Kobra Construction, 61,407; Kodak Canada Inc., 195,173; Konica Canada Inc., 32,233; D. Krstich, 43,971; M. Kugelmass, 47,887;
- Laidlaw Waste Systems Ltd., 51,110; Lakeview Builders Supplies (1983) Ltd., 49,254; M. P. Lau, 36,337;
 Laurentian Motors Sudbury Ltd., 199,701; N. Lee, 36,098; L. Levinskas, 37,448; Lewis Bakeries Ltd., 36,252; C. Lewis, 42,530; Liftow Limited, 37,371; Lind Graphics, 61,202; Linkage Office Information Solutions Inc., 104,532; Linotype Canada Ltd., 49,785; T. Lipson, 55,982; Lipson's Stores Ltd., 46,754; London Hospital Linen Service Inc., 587,368; London Transit, 40,233; F. W. Lowery, 39,002;
- M. J. MacCulloch, 31,694; B. MacDonald, 50,555; MacLaren Advertising, 265,085; MacLaren Engineers Inc., 150,183; Macnab Auto Sales, 45,869; Maloney Air Cond. & Ref. Co., 35,068; Management Board of Cabinet, 750,699; Marbury Advertising Communications Inc., 824,287; MarTech Systems, 56,626; Y. Martin, 30,494; Martino Bros. Co. Ltd., 103,973; The Martland Group, 92,507; Marzin Construction, 40,837; Mason's Dept. Stores Ltd., 42,485; Matthews Ingham and Lake Inc., 52,295; Mauceri Auto Service Ltd., 32,864; Maxon Computers Systems Inc., 1,017,709; Mayfair Drapery & Rug Co. (Toronto), 63,937; McAinsh & Co. Ltd., 127,331; MCC Powers, 50,366; McKim Advertising Ltd., 197,334; McLeod's Data Entry, 410,785; McMaster University, 890,174; Medical Mart Supplies Ltd., 148,203; Medigas Ltd., 31,870; Medway Creamery Co. Ltd., 44,104; G. Mersereau, 48,517; Micom Computer Systems Ltd., 91,460; Microbix Biosystems Inc., 118,108; Microfilm Equipment Services Ltd., 113,819; Micro Publishing Services Canada Ltd., 71,099; Middleton & Double Inc., 154,627; Midhurst Design Ltd., 68,676; Miles Laboratories Ltd., 40,176; A. Miller, 38,608; Millipore Ltd., 37,765; E. Minich, 42,746; Ministries: Attorney General, 875,517; Correctional Services, 120,307; Government Services, 14,131,277; Moccomat Beverage Systems Ltd., 106,210; Modern Cleaners & Launderers Toronto Ltd., 143,329; Monserlo Ltd., 37,006; L. Monti, 48,314; D. R. Morand, 79,445; I. S. Morrison, 43,186; Mother Parker's Foods Ltd., 59,796; Motorola Ltd., 1,689,994; Muttart Builder's Supplies, 52,836;
- NBI Canada Inc., 56,164; National Business Systems, 36,903; NCR Imaging Systems Div., 31,913; NCS Diagnostics Inc., 144,443; Nedco Ont. Div. of Westburne Ind., 129,236; William Neilson Ltd., 177,018; Niagara Relocatable Buildings Ltd., 224,536; Nimlok Canada Ltd., 609,362; Nippissing Area Joint Hospitals Laundry Inc., 208,732; Noack & Hanmer Ltd., 63,938; Norfolk General Hospital, 48,186; North

Bay Civic Hospital, 41,276; North Bay Hydro, 120,426; Northern Meat Packers & Abattoir, 64,805; Northern Telephone Ltd., 38,601; North York Chevrolet Oldsmobile Ltd., 114,312; Nova Biomedical Ltd., 32,966; Nu-Mark Food Services Ltd., 49,496; Nu-way Potato Products Ltd., 31,529;

- M. Obertreis, 32,516; Oetker Ltd., 33,648; Office Equipment Co. of Canada Ltd., 89,092; OGMA Consulting Corp., 419,211; Okanagan Helicopters, 182,833; Olivetti Canada Ltd., 123,391; Olympic Foods (Thunder Bay) Ltd., 71,584; Ontario Chrysler (1977) Ltd., 584,104; Ontario Hospital Association, 132,360; Ontario Medical Association, 47,622; Optometry Review Committee, 68,429; Oracle Corporation Canada, 129,397; University of Ottawa, 524,451; O-Two Systems International Inc., 338,432; Oxoid Canada Ltd., 47,491;
- Paragon Protection Ltd., 73,877; Partners & Edwards Floor Fashions, 34,199; Peartree House Production Inc., 37,768; Peat Marwick & Partners, 99,740; Penetanguishene P.U.C., 216,370; C. Pepin, 40,560; R. Peramaki, 48,593; Peterson Howell & Heather Canada Inc., 51,692; Petro Canada Products Inc., 346,700; P.H.A. Industries Ltd., 142,209; Pharmacia (Canada) Inc., 96,010; Phercon Computer Systems Inc., 421,214; Philips Electronics Ltd., 34,278; Pinkerton's of Canada Ltd., 37,283; Pitney-Bowes of Canada Ltd., 186,179; Plan Tel Inc., 43,475; Planned Computer Systems Ltd., 79,435; M. G. Powell, 62,400; Price Daxion, 118,276; Price Waterhouse, 219,242; Primo Foods Ltd., 38,612; Proter & Gamble Co. of Canada Ltd., 39,960; Professional Computer Consultants Group Ltd., 110,834; Protector Safety Products, 47,564; Kingston, P.U.C., 641,451; London, P.U.C., 313,339; St. Thomas, P.U.C., 38,466; Purolator Courier Ltd., 258,318;

Queen's University, 367,144; Maureen Quigley & Associates, 57,756;

- Receiver General for Canada, 489,318; Reed Stenhouse Companies Ltd., 600,945; Reff Incorporated, 218,192; Reynolds-Central Fuels, 54,527; Ricoh Corp. (Canada) Ltd., 49,174; RJR-MacDonald Inc., 39,047; Joe Rose Service Ltd., 91,778; D. F. Ross, 56,680; Rothmans of Pall Mall Canada Ltd., 33,893; Rowland Auto Electric, 40,608; P. Rowsell, 31,151; RSH Management Consultants, 78,938; Ruddy Electric Wholesale Co. Ltd., 32,172;
- Sabnife Corporation, 117,678; Paul Sadlon Motors Inc., 34,514; Safety House of Canada, 76,479; Safety Supply Canada, 85,814; Sainthill Levine Uniforms Canada Ltd., 30,691; Sancella Inc., 58,798; Sandoz Nutrition Corporation, 70,150; Sarnia General Hospital, 34,261; A. A. Sauks, 39,437; Savin Canada Inc., 50,928; K. Schwartz, 40,600; Scott Paper Ltd., 58,838; Sensenbrenner Hospital, 45,625; Sentinel Vehicles Ltd., 3,984,210; Serials Management Systems Canada Ltd., 32,142; Servicom Radio Communications, 41,108; Shell Canada Products Ltd., 1,365,621; R. R. Sheppard, 42,427; I. S. Sirchich, 31,106; O. Snajdr, 51,642; S. Solomon, 41,525; Soma Office Systems Inc., 184,627; J. Sommerfreund, 61,397; Southwestern Ont. Stockyards Ltd., 69,520; Spectra Colour Ltd., 31,591; A. Spudas, 45,602; Squibb Canada Inc., 59,594; St. Joseph Health Centre, 419,921; St. Joseph Printing Ltd., 583,348; St. Lawrence Foods, 224,745; St. Vincent De Paul Hospital, 61,618; Jack Stahl Associates, 31,253; Starkman Surgical Supply Ltd., 75,584; Starsoft Inc., 35,705; Stevenson Kellog Ernst & Whittney, 119,884; Strano Foods Ltd., 34,374; The Sudbury Board of Education, 53,661; Summit Food Distributors Inc., 99,206; Sunoco Inc., 49,300; Sunspun Food Services, 53,840; The Swail Group Inc., 61,769; Syntex Diagnostics, 157,663; Systems Plus, 113,061;
- S. Tanaka, 47,825; Taylor Designers and Manufacturers, 64,931; Technicon Canada Inc., 106,641; Technilab Inc., 38,314; Telex/Tulsa Computer Products Ltd., 636,695; Texaco Canada Ltd., 210,786; T.G.H. Post Graduate Payroll Associates, 540,277; Thacker & Associates, 32,670; Thompson Contract Supply Co. Ltd., 36,084; Thornley Design, 66,378; Thornley/Interchange Inc., 67,001; 3M Canada Ltd., 74,863; Thunder Bay Broom & Chemicals, 34,449; City of Thunder Bay, 218,740; Thunder Bay Hydro, 130,213; K. Tilson, 32,033; Time Communications Ltd., 34,796; Torchrace Limited, 40,000; Treasurer-City of Toronto, 421,891; Toronto Helicopters Ltd., 5,251,058; Toronto Hydro, 526,117; Toronto Metropolitan Paper Co. Ltd, 76,411; Toronto Transit Commission, 340,422; University of Toronto, 334,414; Tory Tory Deslauries and Binnington, 102,311; Touche Ross & Partners, 45,880; Transletters Inc., 65,917; Tuckahoe, 478,196;

Union Gas Co. of Canada Ltd., 803,103; Unisys Canada Inc., 353,549; University Hospitals, 139,721;

- Valued Transaction Solution Inc., 46,500; Varian Canada Inc., 47,562; Vernon Computer Rentals, 31,851; Video Communication System, 37,675; Voyageur Airways, 1,049,677;
- Wackenhut of Canada, 31,843; Wansen Lumber Co. Ltd., 47,453; P. J. Ward Associates Ltd., 108,659; Regional Municipality of Waterloo, 102,242; Waterwood Productions Inc., 197,064; Weatherstone Productions, 69,884; Webster & Shaw Ltd., 40,810; Westburne Central Supply Ltd., 57,370; University of Western Ontario, 1,472,738; Whitby Hydro, 179,541; J. G. White, 62,717; D. M. Wickware, 55,836; Williams

Communication Services Ltd., 71,339; G. H. Wood & Co. Ltd., 50,339; Work Wear Corp. of Canada Ltd., 70,917; J. R. Wright Construction Ltd., 211,276;

Xerox of Canada Ltd., 734,697; Xidex Canada, 60,454;

Zentronics Division of Westburne Industrial Ent. Ltd., 655,562;

Accounts under \$30,000 - 27,249,230.

Less: Recoveries from other Ministries and agencies (\$7,043,464):

Beechgrove Regional Children's Centre, 51,222; Ongwanada Hospital, 140,599; Ministries: Attorney General, 156,527; Community & Social Services, 1,037,642; Correctional Services, 42,030; Environment, 112,183; Government Services, 38,800; Natural Resources, 32,504; Ontario Women's Directorate, 1,507,693; Northern Development and Mines, 3,828,530; Skills Development, 69,311; Accounts under \$30,000 – 26,423.

Grants, Subsidies, etc. (\$10,953,037,254):

Clinical, Applied, Operational and other Health Research (\$12,356,400):

Addiction Research Foundation, 2,925,900; Heart and Stroke Foundation of Ontario, 150,000; McMaster University, 1,344,500; Ontario Cancer Treatment & Research Foundation, 4,040,300; Ontario Mental Health Foundation, 2,439,200; University of Ottawa, 300,000; Queen's University, 556,500; University of Toronto, 300,000; University of Western Ontario, 300,000.

Health Resources Development Plan — (\$11,052,565):

Association Canadienne Francaise, 40,000; Children's Hospital of Eastern Ontario, 179,258; College of Family Physicians of Canada, 37,340; Connaught Laboratories Ltd., 333,600; Hospital for Sick Children, 246,098; McMaster University, 3,782,331; Mission Air Transportation Network, 35,834; Mount Sinai Hospital, 196,293; Multicultural Health Coalition, 40,000; Ontario Cancer Institute, 155,491; Ontario Mental Health Foundation, 480,000; University of Ottawa, 810,122; Queen's University, 505,978; John P. Robarts Research Institute, 34,173; St. Michael's Hospital, 225,051; Toronto Hospital, 145,083; University of Toronto, 2,121,354; Victorian Order of Nurses of Canada, 43,367; University of Waterloo, 112,054; Wellesley Hospital, 35,960; University of Western Ontario, 1,203,835; Accounts under \$30,000 — 136,152.

District Health Councils (\$8,043,423):

Brampton, Peel, 368,701; Brantford, Brant County, 192,673; Chatham, Kent County, 237,188; Cornwall, Eastern Ontario, 245,591; Fonthill, Niagara, 246,654; Guelph, Wellington-Dufferin, 268,485; Hamilton, Hamilton Wentworth, 345,421; Jarvis, Haldimand-Norfolk, 198,176; Kenora, Kenora Rainy River, 295,769; Kingston, Kingston Frontenac Lennox, 348,377; Kitchener, Waterloo, 287,683; London, Thames Valley, 391,672; Midhurst, County of Simcoe, 197,875; Oakville, Halton, 235,703; Oshawa, Durham Regional, 274,863; Ottawa, Ottawa-Carleton, 587,603; Owen Sound, Grey Bruce, 208,494; Peterborough, Haliburton-Kawartha, 261,171; Sarnia, Lambton, 228,101; Sault Ste. Marie, Algoma, 320,348; Smith Falls, Rideau Valley, 330,232; Sudbury, Manitoulin-Sudbury, 315,504; Thunder Bay, Thunder Bay, 261,823; Timmins, Cochrane, 351,167; Toronto, Metro Toronto, 790,429; Windsor, Essex County, 234,491; Accounts under \$30,000 — 19,229.

Operations of Hospitals (\$5,124,028,879):

Ajax, Ajax and Pickering General, 14,504,257; Alexandria, Glengarry Memorial, 3,703,100; Alliston, Stevenson Memorial, 6,363,427; Almonte, Almonte General, 3,962,625; Arnprior, Arnprior and District Memorial, 5,444,870; Atikokan, Atikokan General, 2,162,800; Barrie, Royal Victoria, 31,323,733; Barry's Bay, St. Francis Memorial, 3,244,775; Belleville, Belleville General, 37,494,974; Blind River, St. Joseph's General, 4,091,664; Bracebridge, South Muskoka Memorial, 8,762,656; Brampton, Peel Memorial, 53,366,669; Brantford, Brantford General, 32,731,367; St. Joseph's Hospital, 12,028,036; Brockville, Brockville General, 13,820,781; St. Vincent De Paul Hospital, 7,093,671; Burlington, Joseph Brant Memorial, 36,849,228; Cambridge, Cambridge Memorial, 29,788,787; Campbellford, Campbellford Memorial, 55,9751; Carleton Place, Carleton Place and District Memorial, 2,992,894; Chapleau, Chapleau General, 2,487,154; Chatham, Public General Hospital, 22,950,358; St. Joseph's Hospital, 15,364,260; Chesley, Chesley and District Memorial, 1,373,393; Clinton, Clinton Public Hospital, 4,039,907; Cobourg, Cobourg District General, 8,656,142; Cochrane, Lady Minto Hospital, 5,592,991; Collingwood, General and Marine Hospital, 9,720,839; Cornwall, Cornwall General, 14,402,622; Hotel Dieu Hospital, 16,656,379; MacDonell Memorial,

4,654.578; Deep River, Deep River Hospital, 2,433,501; Dryden, Dryden District General, 5,657,917; Dunnville, Haldimand War Memorial, 5,009,242; Durham, Durham Memorial, 2,065,420; Elliot Lake, St. Joseph's General, 8,688,548; Englehart, Englehart and District, 2,282,450; Espanola, Espanola General, 3,048,459; Exeter, South Huron Hospital, 2,612,005; Fergus, Groves Memorial Community, 6,684,613; Fort Erie, Douglas Memorial, 5,587,604; Fort Frances, Rainy River Valley Health, 11,004,241; Geraldton District, 3,670,695; Goderich, Alexandra Marine and General, 8,141,173; Grimsby, West Lincoln Memorial, 7,441,447; Guelph, Guelph General, 19,490,572; St. Joseph's, 19,336,126; Hagersville, West Haldimand General, 4,944,211; Halton Hills, Georgetown and District Memorial, 6,458,155; Hamilton, Chedoke-McMaster Hospitals, 107,857,059; Hamilton Civic Hospital, 131,260,769; St. Joseph's Hospital, 90,749,708; St. Peter's Hospital, 14,162,572; Hanover, Hanover and District Hospital, 6,525,722; Hawkesbury, Hawkesbury and District General, 8,601,228; Hearst, Notre Dame Hospital, 6,120,005; Hornepayne, Hornepayne Community, 1,775,984; Huntsville, Huntsville District Memorial, 9,322,815; Ingersoll, Alexandra Hospital, 5,161,224; Iroquois Falls, Anson General Hospital, 2,815,107; Kapuskasing, Sensenbrenner Hospital, 7,276,207; Kemptville, Kemptville District Hospital, 3.721,969; Kenora, Lake-of-the-Woods Hospital, 11,136,084; Kincardine, Kincardine General, 4,536,873; Kingston, Hotel Dieu Hospital, 36,544,556; Kingston General, 71,635,388; Ongwanada Hospital, 2,145,693; St. Mary's-of-the-Lake, 11,596,689; Kirkland Lake, Kirkland Lake and District, 10,322,564; Kitchener, Freeport Hospital, 7,288,635; Kitchener-Waterloo Hospital, 62,050,187; St. Mary's General, 30,988,346; Learnington, Learnington District Memorial, 10,576,639; Lindsay, Ross Memorial, 18,184,066; Listowel, Listowel Memorial, 5,634,552; Little Current, Manitoulin Health Centre, 5,399,750; London, Parkwood Hospital, 21,231,299; St. Joseph's Hospital, 81,191,640; St. Mary's Hospital, 8,930,094; University Hospital, 80,241,237; Victoria Hospital, 141,830,775; Manitouwadge, Manitouwadge General, 1,878,252; Marathon, Wilson Memorial General, 2,106,101; Markdale, Centre Grey General, 2,744,718; Markham, Markham Stouffville Hospital, 563,600; Matheson, Bingham Memorial, 1,801,907; Mattawa, Mattawa General, 2,412,599; Meaford, Meaford General, 4,248,386; Midland, Huronia District Hospital, 10,686,043; Milton, Milton District Hospital, 9,522,890; Mississauga, Credit Valley Hospital, 52,434,243; Mississauga Hospital, 66,436,640; Moosonee, James Bay General, 4,311,985; Mount Forest, Louise Marshall Hospital, 3,126,093; Napanee, Lennox and Addington County, 6,405,163; New Liskeard, Temiskaming Hospital, 9,642,961; Newbury, Four Counties General, 3,421,746; Newcastle, Bowmanville Memorial Hospital, 8,190,443; Newmarket, York County, 37,087,509; Niagara Falls, Greater Niagara General, 31,024,355; Niagara-on-the-Lake, Niagara Hospital, 2,214,277; Nipigon, Nipigon District Memorial, 2,184,967; North Bay, North Bay Civic Hospital, 18,692,273; North Bay and District Health Centre, 100,400; St. Joseph's General Hospital, 16,344,762; Oakville, Oakville-Trafalgar Memorial, 33,787,236; Orangeville, Dufferin Area Hospital, 8,935,055; Orillia, Orillia Soldiers' Memorial, 22,259,895; Oshawa, Oshawa General, 60,230,267; Ottawa, Children's Hospital of Eastern Ontario, 44,153,061; Elisabeth Bruyere Health Centre, 15,626,777; Hospital Montfort, 22,017,547; Ottawa Civic, 133,985,920; Ottawa General, 67,615,831; Perley Hospital, 8,132,500; Queensway-Carleton Hospital, 26,383,600; Riverside Hospital, 23,799,622; Royal Ottawa Rehabilitation Unit, 13,031,223; Salvation Army Grace, 17,709,947; St. Vincent, 25,963,153; Owen Sound, Grey Bruce Regional Health, 38,859,804; Palmerston, Palmerston General, 2,704,582; Paris, Willett Hospital, 4,837,007; Parry Sound, Parry Sound General, 8,584,064; St. Joseph's, 3,634,634; Pembroke, Pembroke Civic, 9,010,612; Pembroke General, 11,446,978; Penetanguishene, Penetanguishene General, 5,865,748; Perth, Great War Memorial, 6,074,892; Peterborough, Peterborough Civic, 37,866,006; St. Joseph's General, 24,162,414; Petrolia, Charlotte E. Englehart Hospital, 5,974,473; Picton, Prince Edward County Memorial, 5,350,073; Port Colborne, Port Colborne General, 7,826,525; Port Hope, Port Hope and District, 4,128,049; Red Lake, Margaret Cochenour Memorial, 2,603,222; Renfrew, Renfrew Victoria Hospital, 6,734,218; Richmond Hill, York Central, 31,471,045; Sarnia, Sarnia General, 29,417,717; St. Joseph's, 22,170,281; Sault Ste. Marie, Plummer Memorial Public, 28,408,451; Sault Ste. Marie General Hospital, 25,319,850; Scugog, Community Memorial, 3,912,689; Seaforth, Seaforth Community, 3,100,957; Shelburne, Shelburne District, 1,966,264; Simcoe, Norfolk General, 14,897,492; Sioux Lookout, Sioux Lookout General, 3,128,100; Smiths Falls, Smiths Falls Community, 10,901,169; Smooth Rock Falls, Smooth Rock Falls Hospital, 1,277,030; Southampton, Saugeen Memorial, 3,022,167; St. Catharines, Hotel Dieu Hospital, 30,484,842; St. Catharines General, 39,389,038; St. Mary's, St. Mary's Hospital, 3,308,769; St. Thomas, St. Thomas Elgin General, 28,060,634; St. Catharines, Shaver Hospital Chest Disease, 6,499,738; Stratford, Stratford General, 22,347,941; Strathroy, Strathroy Middlesex General, 10,153,757; Sturgeon Falls, West Nipissing General, 7,772,470; Sudbury, Laurentian Hospital, 32,543,748; Sudbury General, 34,099,866; Sudbury Memorial, 25,555,008; Terrace Bay, McCausland Hospital, 2,410,210; Thornhill, Vaughan Glen, 5,326,517; Thunder Bay, General Hospital of Port Arthur, 22,020,875; Hogarth-Westmount Hospital, 9,428,738; McKellar General, 33,742,233; St. Joseph's General, 19,182,095; Tillsonburg, Tillsonburg District Memorial, 10,922,204; Timmins,

Porcupine General, 4,557,448; St. Mary's General, 18,784,729; Timmins District, 291,200; Toronto, Baycrest, 26,986,166; Bloorview Children's Hospital, 7,781,649; Central Hospital, 14,285,725; Clarke Institute, 22,701,700; Doctor's Hospital, 26,097,789; Donwood Institute, 4,065,957; Etobicoke General, 43,838,386; Hillcrest, 4,554,001; Hospital for Sick Children, 144,152,415; Hugh MacMillan Medical Centre, 10,454,949; Humber Memorial, 32,074,361; Lyndhurst, 6,821,489; Mount Sinai, 84,063,916; North York Branson, 39,941,745; North York General, 54,359,268; Northwestern General, 28,935,108; Orthopaedic and Arthritic Hospital, 11,500,466; Princess Margaret, 42,770,192; Providence Hospital, 15,232,477; Queen Elizabeth, 33,607,519; Queensway General, 33,711,257; Riverdale, 35,407,888; Runnymede, 5,346,343; Salvation Army Grace, 8,256,658; Scarborough Centenary, 71,601,203; Scarborough General, 67,573,745; Scarborough Grace General, 29,974,649; St. Bernard's Convalescent, 1,742,760; St. John's, 9,254,961; St. Joseph's Health Centre, 73,435,897; St. Michael's Hospital, 101,517,423; Sunnybrook Medical Centre, 121,728,648; Toronto East General, 72,892,744; Toronto General, 165,810,261; Toronto Western, 112,886,300; Wellesley, 83,706,330; West Park Hospital, 25,371,647; Women's College, 52,191,330; York Finch General, 31,668,406; Trenton, Trenton Memorial, 12,189,090; Uxbridge, Cottage Hospital, 3,640,247; Walkerton, County of Bruce General, 5,824,782; Wallaceburg, Sydenham District, 7,970,657; Wawa, Lady Dunn, 2,451,836; Welland, Welland County General, 26,055,115; Whitby, Whitby General, 8,067,831; Wiarton, Bruce Peninsula and District, 3,334,730; Winchester, Winchester District Memorial, 8,832,482; Windsor, Hotel Dieu of St. Joseph, 40,202,070; Metropolitan General, 36,658,130; Salvation Army Grace, 30,900,218; Western (I.O.D.E. Unit), 31,449,093; Western (Riverview Unit), 7,998,398; Wingham, Wingham and District, 6,419,428; Woodstock, Woodstock General, 18,418,021.

Operation of Related Facilities (\$205,289,593):

Belleville General Hospital, 393,448; Brampton, Peel Memorial Hospital, 202,527; Brantford, Lansdowne Children's Centre, 458,451; Burford, Bellview Private Hospital, 352,471; Cambridge, Cambridge Memorial Hospital, 154,254; Chatham, Kent County Children's Treatment, 623,144; Cobourg, Sidbrook Private Hospital, 1,082,573; Cornwall, Cornwall General Hospital, 309,291; Guelph, Homewood Sanatorium (9020), 15,816,575; Hamilton, Chedoke-McMaster Hospitals, 165,229; Kingston, Institute of Psychotherapy, 542,224; Kingston General Hospital, 283,598; Kitchener, Kitchener-Waterloo Hospital, 220,600; Rotary Children's Centre, 1,314,097; Lakefield, Lakefield Private Hospital, 250,412; London, Grace Villa, 1,513,672; Thames Valley Children's Centre, 2,119,428; Victoria Hospital, 800,450; Mississauga, Erinoak, 1,340,081; HCA Healthcare of Canada, 118,320; Moosonee, Moose Factory General, 3,232,615; Newmarket, York County Hospital, 151,870; Niagara Falls, Greater Niagara General, 185,400; Oshawa, Grand View, 889,045; Oshawa General Hospital, 157,717; Ottawa, Canadian Hospital Association, 344,283; Canadian Red Cross Society, 50,569,912; Children's Hospital of Eastern Ontario, 223,074; National Defence Medical Centre, 7,507,318; Ottawa Children's Treatment Centre, 1,232,358; Ottawa General Hospital, 327,272; Ottawa Royal (Psychiatric) Hospital, 16,945,881; Penetanguishene, Beechwood Private Hospital, 456,298; Perth, Wisemans Private Hospital, 897,312; Peterborough, Five Counties Children's, 995,859; Peterborough Civic Hospital, 329,454; Richmond Hill, York Central Hospital, 265,047; Sarnia, Sarnia and District Children Centre, 833,122; Sault Ste. Marie, Plummer Memorial Public, 195,300; Rotary Children's Centre, 441,216; Sioux Lookout, Nursing Stations, 880,006; Sioux Lookout Federal Hospital, 2,837,639; St. Catharines, Niagara Peninsula Children's Centre, 931,040; Niagara Peninsula Rehabilitation, 1,952,226; Sudbury, Sudbury Algoma Hospital, 4,976,243; Thornhill, Shouldice Hospital, 2,384,457; Villa Private Hospital, 209,035; Thorold, Maplehurst Hospital, 780,332; Thunder Bay, Association Des Francophones, 63,440; George Jeffrey Children's Treatment Centre, 713,141; Timmins, Cochrane Temiskaming Association, 443,387; Toronto, Agnew Peckham and Associate, 40,524; Bellwood Health Services Inc., 1,096,971; Berlitz Schools of Language, 64,577; Canadian Standards Association, 110,170; Casey House, 571,080; Centres D'Accueil Heritage, 114,400; Coopers and Lybrand Consulting, 215,675; Dewson Private Hospital, 766,880; Hospital Council of Metro Toronto, 247,528; Hospital for Sick Children, 637,849; Hugh MacMillan Medical Centre, 312,720; Medicus Canada Ltd., 316,283; North York General Hospital, 852,046; Ontario Councils Administration of Teaching Hospitals, 50,000; One Medical Place, 818,766; Ontario Cancer Control, 18,088,212; Ontario Cancer Treatment Operations, 39,285,584; Ontario Hospital Association, 3,016,758; Peat Marwick Consultants, 125,861; Scarborough Centenary Hospital, 155,869; Scarborough General Hospital, 147,380; St. Joseph's Infirmary, 1,026,488; Stevenson Kellogg Consultants, 357,182; Sunnybrook Medical Centre, 232,579; Toronto Rehabilitation Centre, 3,746,765; Touche Ross Management Consultants, 142,805; University of Toronto-Eye Bank, 262,100; Woods Gordon, 166,478; Institute of Traumatic Plastic & Restorative Surgery, 252,547; Welland, Welland County General, 155,700; Windsor, Children Rehabilitation Centre of Essex, 701,139; Remedial Speech, 184,783; Winnipeg, Vital Organ Register, 107,600; Woodstock, Woodstock General Hospital, 210,466; Woodstock Private Hospital, 459,436; Accounts under \$30,000 - 446,773.

Grants to Compensate for Municipal Taxation (\$4,045,675):

Belleville, Belleville General Hospital, 34,500; Brampton, Peel Memorial Hospital, 35,050; Brantford, Brantford General Hospital, 30,300; Burlington, Joseph Brant Memorial Hospital, 37,575; Hamilton, Chedoke-McMaster Hospitals, 66,450; Hamilton Civic Hospital, 83,025; St. Joseph's Hospital, 47,325; Kingston, Kingston General Hospital, 40,350; Kitchener, Kitchener-Waterloo Hospital, 52,200; London, Parkwood Hospital, 35,625; St. Joseph's Hospital, 40,875; University Hospital, 34,200; Victoria Hospital, 87,600; Mississauga, Mississauga Hospital, 47,100; Newmarket, York County Hospital, 31,425; Niagara Falls, Greater Niagara General, 30,150; Oshawa, Oshawa General Hospital, 51,000; Ottawa, Ottawa Civic Hospital, 69,150; Ottawa General Hospital, 33,675; St. Vincent Hospital, 39,450; Owen Sound, Grey Bruce Regional Health Centre, 30.075; Peterborough, Peterborough Civic Hospital, 32,400; St. Catharines, St. Catharines General Hospital, 40,875; Sudbury, Laurentian Hospital, 31,725; Toronto, Etobicoke General Hospital, 38,100; Hospital for Sick Children, 52,350; Mount Sinai Hospital, 44,400; North York General Hospital, 40,575; Queen Elizabeth Hospital, 45,075; Queensway General Hospital, 32,175; Riverdale Hospital, 58,800; Scarborough Centenary Hospital, 49,050; Scarborough General Hospital, 60,525; St. Joseph's Health Centre, 62,550; St. Michael's Hospital, 52,575; Sunnybrook Medical Centre, 79,650; Toronto East General, 48,750; Toronto General Hospital, 75,000; Toronto Western Hospital, 54,900; Wellesley Hospital, 44,550; West Park Hospital, 36,075; Women's College Hospital, 36,750; Welland, Welland County General, 31,275; Windsor, Hotel Dieu of St. Joseph Hospital, 36,375; Metropolitan General Hospital, 34,275; Western (I.O.D.E.), 32,475; Accounts under \$30,000 - 1,937,325.

Grants to Health Facilities — Capital (\$181,000,000):

General Hospitals (\$169,617,538):

Ajax, Ajax & Pickering, 250,000; Barrie, Royal Victoria; 350,000; Barry's Bay, St. Francis Memorial, 639,228; Belleville, Belleville General, 299,000; Blind River, St. Joseph's, 100,000; Bowmanville, Memorial, 1,000,000; Bracebridge, South Muskoka, 300,000; Brampton, Peel Memorial, 1,170,656; Brantford, General, 344,009; St. Joseph's, 684,891; Burlington, Joseph Brant, 250,000; Cambridge Memorial, 300,000; Chapleau, Chapleau General, 200,000; Chatham, Chatham Public General, 277,009; St. Joseph's, 420,077; Clinton, Public, 300,000; Cornwall, Cornwall General, 2,567,820; Hotel Dieu, 3,524,000; Dunnville, Haldimand War Memorial, 236,667; Dunham Memorial, 465,402; Espanola, General, 2,488,774; Exeter, South Huron, 40,000; Fergus, Groves Memorial, 100,000; Fort Erie, Douglas Memorial, 150,000; Georgetown, Georgetown and District, 200,000; Geraldton, Geraldton and District, 1,254,150; Goderich, Alexandra and Marine, 113,807; Grimsby, West Lincoln Memorial, 421,977; Guelph, Guelph General, 605,786; St. Joseph's, 576,532; Hagersville, West Haldimand, 229,667; Haliburton, St. Joseph, 150,000; Hamilton, Chedoke McMaster, 71,848; Hamilton Civic, 24,057,000; St. Joseph's, 15,137,000; Hornepayne, Community Hospital, 2,200,000; Huntsville, Memorial, 50,000; Ingersoll, Alexandra Hospital, 650,000; Iroquois Falls, Anson General, 3,396,000; Kapuskasing, Sensenbrenner, 655,435; Kemptville, District Memorial, 50,000; Kenora, Lake of the Woods, 50,000; Kincardine, Kincardine General, 1,373,000; Kingston, Kingston General, 2,035,000; Hotel Dieu, 515,635; Kitchener, Kitchener-Waterloo, 382,927, St. Mary's General, 155,712; Learnington, Learnington District, 446,373; Little Current, Manitoulin Health Centre, 61,613; London - St. Joseph's, 865,000; University Hospital, 450,000; Victoria, 8,536,319; Markham, Markham-Stouffville, 9,000,000; Matheson, Bingham Memorial, 2,519,246; Meaford, General, 500,000; Milton, Milton District, 224,509; Mississauga, Credit Valley, 300,000; Moosonee, James Bay General, 338,244; Mount Forest, Louise Marshall, 62,053; Napanee, Lennox and Addington, 150,000; Newbury, Four Counties, 50,000; Newmarket, York County, 701,729; Niagara Falls, Greater Niagara General, 1,235,958; Nipigon, District Memorial, 150,000; North Bay, North Bay District Health Centre, 72,179; Oakville, Oakville-Trafalgar, 450,000; Orillia, Soldiers Memorial, 741,000; Orangeville, Dufferin Area, 500,000; Oshawa, Oshawa General, 114,044; Ottawa, Montfort, 1,912,159; Ottawa Civic, 500,000, Ottawa General, 641,899; Queensway-Carleton, 871,988; Riverside, 350,000; Salvation Army Grace, 160,722; Owen Sound, Owen Sound General and Marine, 184,596; Parry Sound, General, 381,667, St. Joseph's, 193,846; Perth, Great War Memorial, 2,335,000; Peterborough, Civic, 532,344, Picton, Prince Edward, 252,666; Port Perry, Community Memorial, 50,000; Rainy River, Rainy River Health Centre, 100,000; Red Lake, Margaret Cochenour Memorial, 87,387; Renfrew, Renfrew Victoria, 100,000; Richmond Hill, York Central, 450,000; St. Catharines, General, 1,308,462; St. Thomas, Elgin General, 2,278,972; St. Joseph's, 7,750,000; Sault St. Marie, General Hospital, 262,000; Plummer, 735,374; Seaforth, Seaforth Community, 944,667; Shelborne, District, 100,000; Simcoe, Norfolk General, 743,400; Sioux Lookout, General, 150,000; Smooth Rock Falls, Smooth Rock Falls Hospital, 6,095,200; Southampton, Saugeen Memorial, 217,000; Stratford, General, 4,950,000; Strathroy, Strathroy Middlesex, 200,000; Sturgeon Falls, West Nipissing, 338,336; Sudbury, General, 184,304, Laurentian, 3,840,428; Memorial, 615,042; Thunder Bay, McKellar General, 359,246; Tillsonburg, District, 200,000; Timmins, Timmins District Hospital, 1,700,000; Metropolitan Toronto, Doctors, 793,837, Etobicoke General, 100,000; Hospital for Sick Children, 1,413,507, Hugh

McMillan Medical Centre, 1,250,386; Humber Memorial, 397,741; Mount Sinai, 730,846, North York Branson, 1,609,000; North York General, 529,296; Ontario Cancer Institute, 771,000; Providence, 530,462; Queensway General, 219,874; Scarborough General, 498,449; Scarborough Grace General, 150,000; Scarborough Centenary, 679,349; St. Joseph's Health Centre, 3,093,820; St. Michael's, 684,206; Sunnybrook, 1,605,270; Toronto East General, 4,888,254; Toronto General, 535,000; Toronto Western, 1,000,000; Wellesley, 1,809,606; Women's College, 2,924,664; York Community Health Centre, 424,350; Trenton, Memorial, 232,960; Uxbridge, Cottage Hospital, 77,574; Welland, Welland County, 285,000; Wawa, Lady Dunn, 100,000; Windsor, Windsor Western Hospital, 1,440,075; Hotel Dieu, 78,400; Metropolitan, 41,143; Salvation Army, 293,917; Accounts under \$30,000 - 95,571.

Convalescent and Rehabilitation Hospitals (\$13,235,695):

Kitchener, Freeport, 8,850,000; London, Thames Valley Children's Centre, 2,000,000; Mississauga, Credit Valley Children's Centre, 282,755; Ottawa, The Perley Hospital, 228,416; Royal Ottawa, 1,049,524;
St. Catharines, Niagara Peninsula Rehabilitation, 500,000; Thunder Bay, Hogarth Westmount, 300,000; Accounts under \$30,000 - 25,000.

Chronic Hospitals (\$5,223,917):

Hamilton, St. Peter's, 600,000; Kingston, St. Mary's of the Lake, 1,222,848; Ottawa, Elizabeth Bruvere, 200,000; Paris, The Willett Hospital, 50,000; St. Catherines, Shaver Hospital, 100,000; Metropolitan Toronto, Bayerest, 1,608,971; Donwood, 74,154; Queen Elizabeth, 256,277; Riverdale, 850,000; Runnymede, 261,667.

Less: Recoveries from other Ministries and agencies (\$7,077,150): Northern Development and Mines, 7,077,150.

Clinical Education (\$156,876,100):

Brantford, Brantford General, 35,906; Collingwood, General and Marine Hospital, 78,142; Cornwall, Cornwall General, 119,417; Elliot Lake, St. Joseph's General, 81,839; Fort Frances, Rainy River Valley Health Care, 98,589; Hamilton, Chedoke-McMaster Hospitals, 16,304,775; Hamilton Civic, 1,116,896; McMaster University, 1,536,142; Mohawk College, 79,152; St. Joseph's Hospital, 820,695; Kenora, Lake-of-the-Woods Hospital, 142,586; Kingston, Hotel Dieu Hospital, 2,255,570; Kingston General, 10,909,510; Queen's University, 520,378; Lindsay, Ross Memorial, 84,304; London, Parkwood Hospital, 65,530; St. Joseph's Hospital, 4,812,604; University of Western Ontario, 672,007; University Hospital, 5,490,403; Victoria Hospital, 10,205,824; Mount Brydges, Southwest Middlesex Health Centre, 466,899; Niagara Falls, Greater Niagara General, 42,890; Ottawa, Children's Hospital of Eastern Ontario, 14,247,751; Elisabeth Bruyere Health Centre, 847,144; Ottawa Civic Hospital, 2,043,837; Ottawa General, 1,785,013; Royal Ottawa Rehabilitation Unit, 451,916; University of Ottawa, 1,482,844; Sturgeon Falls, West Nipissing General, 111,054; Thunder Bay, McKellar General, 184,252; Toronto, Clarke Institute, 771,357; Doctors Hospital, 400,054; Hospital for Sick Children, 1,909,060; Lyndhurst Hospital, 73,301; Mount Sinai Hospital, 1,421,979; North York Branson, 228,983; North York General, 769,543; Princess Margaret, 361,181; Scarborough General, 339,756; St. Joseph's Health Centre, 56,902; St. Michael's Hospital, 2,189,253; Sunnybrook Medical Centre, 2,398,178; Toronto General Hospital Post Graduate, 46,237,828; Toronto East General, 33,993; Toronto General Hospital, 5,837,205; Toronto Institute of Medical Technology, 8,073, C73; Toronto Western, 2,123,582; University of Toronto Biomedical Engineering, 3,665,559; Wellesley Hospital, 1,714,110; Women's College Hospital, 1,007,782; Wingham, Wingham and District Hospital, 87,699; Accounts under \$30,000 - 81,253.

Extended Care Health Insurance Benefits (\$346,246,677).

Payments to Ambulance Service Local Government (\$28,833,760):

Ancaster, Township of Ancaster, 224,318; Beardmore, Beardmore Improvement District Ambulance, 159,536;
Dubreuiville, Dubreuiville Volunteer Ambulance, 177,115; Haliburton, Haliburton Ambulance Services, 314,600; Kenora, Township of Sioux Narrows, 34,565; Longlac, Longlac Volunteer Ambulance, 67,244;
Massey, Municipality of Massey, 55,604; Mindemoya, Carnarvon Township Volunteer Ambulance, 48,625;
Minden, Minden Ambulance, 216,364; Nakina, Nakina Volunteer Ambulance, 54,315; Sudbury, Killarney Volunteer Ambulance, 42,111; Noelville Ambulance, 72,027; South River, South River Ambulance, 36,213; Temagami Ambulance, 49,006; Timmins, Corporation of the City of Timmins, 86,187; Toronto, Government Pharmacy, 39,426; Municipality of Metro Toronto Ambulance, 26,616,269; Wasaga Beach, Town of Wasaga Beach, 246,342; White River, White River Ambulance, 267,500; Accounts under \$30,000 - 26,393.

PUBLIC ACCOUNTS, 1987-88

MINISTRY OF HEALTH — Continued

Payments for Ambulance and Related Emergency Services (\$90,785,956):

Public Hospitals and Private Operators:

Ajax, Ajax and Pickering General, 738,853; Alexandria, Alexandria and District, 170,656; Alfred, Lamarre and Son, 136,027; Alliston, Stevenson Memorial, 398,148; Almonte, Almonte General, 205,290; Amherstburg, Amherstburg, Anderson, 125,119; Apsley, Apsley Volunteer Ambulance Service, 69,218; Arnprior, Arnprior and District, 507,261; Atikokan, Atikokan General, 96,351; Bancroft, Bancroft Ambulance, 308,465; Barrie, Royal Victoria, 850,393; Barry's Bay, St. Francis Memorial, 345,267; Beaverton, Beaverton Ambulance, 1,169,494; Belleville, Belleville General, 184,039; City Ambulance, 1,172,849; Lasalle Ambulance, 291,843; Blind River, St. Joseph's General, 171,220; Bobcaygeon, Bobcaygeon Ambulance, 151,448; Bolton, Bolton and District, 157,690; Bracebridge, Muskoka Ambulance, 1,151,319; Bradford, Lewis Ambulance, 293,506; Brantford, Brant County Ambulance, 1,284,858; Brigden, Steadman Bros., 170,256; Brockville, Brockville General, 504,152; Burlington, St. Joseph Brant Memorial, 37,166; Cambridge, Cambridge Memorial, 1,028,726; Campbellford, Campbellford Memorial, 514,618; Carleton Place, Alan Barker Ambulance, 398,194; Chapleau, Chapleau General, 160,407; Chatham, Chatham and District, 1,724,401; Cloyne, Denbigh Area Volunteer Ambulance, 32,617; Cobourg, Cobourg and District Ambulance, 760,583; Cochrane, Lady Minto Hospital, 268,220; Colborne, Rutherford's Ambulance, 185,833; Collingwood, McKechnie Ambulance, 593,868; Dashwood, Hoffmans Ambulance, 233,046; Deep River, Deep River Hospital, 97,478; North Renfrew Volunteer Ambulance, 66,186; Delhi, Murphy Ambulance, 131,188; Dryden, Dryden District General, 163,784; Dunnville, Haldimand War Memorial, 221,053; Durham, Durham Memorial, 163,467; Elliot Lake, St. Joseph's General, 179,975; Englehart, Englehart and District, 152,975; Espanola, Espanola General, 162,110; Forest, Forest District Ambulance, 238,802; Fort Frances, Rainy River Valley, 657,287; Gananoque, Gananoque Provincial Ambulance, 293,521; Georgetown, Georgetown Volunteer Ambulance, 172,374; Geraldton, Fawcett Ambulance, 230,205; Glencoe, Glencoe/Alvinston, 159,989; Lambton Middlesex/Glencoe, 183,122; Goderich, Alexandra Marine and General, 338,186; Gore Bay, Gore Bay Volunteer Ambulance, 44,955; Grimsby, West Lincoln Ambulance, 427,427; Guelph, Royal City Ambulance, 1,221,108; Hagersville, West Haldimand General, 376,081; Haileybury, Buffam Ambulance, 434,360; Haliburton, Haliburton Ambulance, 30,209; Hamilton, Chedoke-McMaster Hospitals, 245,809; Flamborough District Ambulance, 281,527; Fleetwood Ambulance, 1,497,843; Hamilton Civic, 539,069; Superior Ambulance, 2,191,539; Hanover, Hanover and District, 261,850; Harrow, G.A. Smith & Sons Ambulance, 150,970; Hawkesbury, Noel Ambulance, 468,359; Hearst, Notre Dame, 259,129; Hornepayne, Hornepayne Community, 291,909; Huntsville District Memorial, 453,763; Ignace, Township of Ignace Ambulance, 121,045; Iroquois Falls, Anson General, 153,555; Kapuskasing, Sensenbrenner, 327,222; Kenora, Lake-of-the-Woods, 621,588; Kingston, Hotel Dieu, 3,591,589; Kingston Frontenac Lennox & Addington, 60,362; Kirkland Lake, Kirkland Lake and District, 480,528; Kitchener, Kitchener-Waterloo Ambulance, 1,183,542; Kitchener-Waterloo Regional Ambulance, 333,940; Langton, Verhoeve Ambulance, 121,264; Leamington, Sunparlour Ambulance, 1,600,480; Lindsay, Lindsay and District Ambulance, 894,616; Listowel, Listowel Memorial, 121,428; Little Current, Manitoulin Health Centre, 368,304; London, Thames Valley Ambulance, 1,976,645; Victoria Hospital, 298,555; Lucan, Lucan Ambulance, 133,745; Lyndhurst, North Leeds Ambulance, 90,559; Mactier, Jordan's Ambulance, 93,134; Manitouwadge, Manitouwadge General, 153,880; Marathon, Wilson Memorial General, 126,397; Markdale, Centre Grey General, 99,740; Matheson, Bingham Memorial, 100,907; Mattawa, Mattawa General, 66,060; Meaford, Meaford General, 349,386; Midland, Midland and District Ambulance, 629,489; Moosonee, James Bay General, 146,803; Mount Forest, Mount Forest District Ambulance, 166,311; Newmarket, York County, 710,815; Niagara Falls, Greater Niagara General, 193,544; Niagara-on-the-Lake Niagara Hospital, 130,980; Nipigon, Nipigon District Memorial, 154,099; Nobleton, Nobleton Ambulance, 137,856; North Bay, North Bay Civic, 1,327,615; Northbrook, Northbrook Area Volunteer, 81,852; Oakville, District of Halton and Mississauga, 3,561,678; Orangeville, Dufferin Area, 524,219; Oshawa, Oshawa General, 75,795; Ottawa, Elisabeth Bruyere Health Centre, 678,135; Ottawa General, 332,196; Parham Ambulance, 206,531; Owen Sound, Owen Sound Emergency Service Inc., 1,289,082; Palmerston, Palmerston General, 262,488; Parkhill, North Middlesex Ambulance Ltd., 104,678; Parkhill Ambulance, 34,605; Parry Sound, Parry Sound General, 559,435; Pembroke, Pembroke General, 803,172; Upper Ottawa Valley Ambulance, 275,689; Perth, Great War Memorial, 372,526; Peterborough, Peterborough Civic, 1,460,274; Petrolia, Petrolia District Ambulance, 161,568; Pickle Lake, Pickle Lake Volunteer Ambulance Service, 50,587; Porcupine, Porcupine Area Ambulance, 877,642; Port Colborne, Port Colborne Ambulance, 475,995; Port Rowan, Medical Centre Management Board Ambulance, 89,159; Prescott, St. Lawrence and District Ambulance, 2,785,853; Red Lake, Margaret Cochenour, 245,431; Rockland, Rockland Ambulance, 637,271; Rodney, Rodney Ambulance, 268,377; Sarnia, Sarnia General, 746,274; Sault Ste. Marie, Plummer Memorial Public, 1,340,871; Schreiber, North Shore Ambulance, 104,827; Seaforth, Seaforth Community Hospital,

35,329; Seaforth District Ambulance, 244,615; Shelburne, Shelburne District, 245,535; Simcoe, Greens Ambulance, 611,151; Sioux Lookout, Sioux Lookout General, 305,897; Smithville, Books Ambulance, 116,966; Smooth Rock Falls, Smooth Rock Falls Hospital, 94,061; St. Catharines, Hotel Dieu, 1,365,508; St. Mary's, St. Mary's Hospital, 133,065; St. Thomas, St. Thomas Elgin General, 643,934; Stratford, Stratford Ambulance, 179,634; Stratford General, 263,362; Strathroy, Denning Brothers Ambulance, 283,182; Streetsville, Lee Ambulance Service, 335,714; Sturgeon Falls, West Nipissing General, 327,947; Sudbury, General Hospital, 214,672; Sudbury and District Ambulance, 2,423,054; Terrace Bay, McCausland Hospital, 87,439; Thedford, Gilpin Ambulance, 109,133; Thunder Bay, Armstrong Area Ambulance, 55,814; McKellar General, 125,657; Thunder Bay Ambulance, 1,323,476; Upsala Volunteer Ambulance, 60,940; Tillsonburg, Tillsonburg District Memorial, 388,612; Timmins, Porcupine Area Ambulance, 74,710; Toronto, Air and Out of Province Ambulance, 9,657,894; Metro Toronto District Health Council, 56,213; St. John's Ambulance, 307,355; Sunnybrook Medical Centre, 219,239; Toronto General, 839,119; Toronto Institution of Medical Technology, 39,831; Trenton, Rushnell Ambulance, 453,712; Walkerton, County of Bruce General, 384,199; Waterdown, Danver Ambulance, 34,705; Wawa, Lady Dunn Hospital, 146,529; Whitby, Whitby Ambulance, 1,503,907; Wiarton, Bruce Peninsula and District, 235,892; Wingham, Wingham and District Hospital, 267,371; Woodstock, Woodstock Ambulance, 906,090; Zurich, O'Connor Ambulance, 115,861; Accounts under \$30,000 - 717,429.

Assistive Devices (\$23,351,727):

Aero Care Ltd., 86,982; Algoma Health Unit, 58,420; Amherst Health Care, 33,580; Ann Marie's Mastectomy Boutique, 33,442; The Apothecary Shop, 32,311; Harold K. Arnold Hearing Aid Ltd., 33,424; The Artificial Eye Centre, 230,950; At Home Oxygen Therapy Inc., 60,702; B. A. Hall & Associates, 59,505; Bahn Mobility Corp., 105,315; Bamford Regis Ltd., 122,131; Hugh Walter Barclay Orthotics Inc., 60,723; Belleville General Hospital, Home Care Program, 58,026; Bloorview Childrens Hospital, 75,328; Breox Medical Inc., 51,205; Burrows Medical Oxygen Ltd., 327,281; Canada Care Home Health Inc., 58,014; The Canadian Hearing Society, 162,534; Canadian Home Therapy Ltd., 78,991; Canadian Medical Gases Inc., 386,259; Capital Ostomy Corner Inc., 38,605; Cardio-Pulmonary Services Inc., 296,916; Chedoke McMaster Centre, 535,258; Children's Hospital of Eastern Ontario, 65,107; Conval-Aid Inc., 78,727; Convalescent Supplies Inc., 102,635; Cowell Home Health Care & Fitness Supplies Inc., 90,095; Cowell Pharmacy, 93,629; Crecco's Mobility Systems, 39,105; Dales Pharmacy, 48,544; Tom Dean Ocularists Inc., 57,867; Doncaster Home Health Care, 100,504; Doncaster Medical, 733,282; Durham Medical (1983) Ltd., 86,668; Durham Home Care Program, 75,691; Elizabeth's Mastectomy Boutique, 51,298; Erinoak, 71,694; Foster Shoe Corp. Ltd., 35,100; Frontier Medical Supplies, 96,547; Gordner's Pharmacy Ltd., 31,619; Stephen L. Grundy Co., 86,797; Halton Home Care Program, 65,527; Hamilton Wentworth Home Care Program, 152,292; Handicaps Mobile Supplies & Repairs, 173,483; Handicare Supply & Services Ltd., 37,930; Hearing Institute 394924 Ontario Ltd., 40,767; Hewitt Therapy Services, 50,686; Home Respiratory Homecare, 39,749; Hospital For Sick Children, 653,343; Hotel Dieu Hospital, 67,382; Hunts Convalescent Equip. Co., 55,828; Huronia Home Care, 47,125; G. A. Ingram Co. (Canada) Ltd., 40,678; Inter City Medigas Inc., 187,759; George Jeffrey Children's Centre, 41,205; Jobst Service Centre, 72,730; Kawartha Orthopaedic Services, 170,342; Kingston General Hospital, 162,728; Michel Lajoie Products Inc., 171,154; Lake Ontario Medical Supplies, 41,338; Lakehead Respiratory Services, 33,204; Laurentian Hospital, 53,126; Legrand Associates, 58,681; London Ostomy Centre, 132,562; London Prosthetics Co. Ltd., 303,795; Ludlow Medical Products Inc., 83,779; The W. Ross Macdonald School, 266,347; Hugh Macmillan Medical Centre, 1,431,245; Major Medical Supplies, 243,047; N. Masson Drugs Ltd., 43,339; Mcniece Services Ltd., 113,247; Medical Arts Pharmacy, 31,984; Medical Supplies Ltd., 288,205; Medigas Eastern Ontario Ltd., 38,670; Medigas Hamilton Ltd., 108,235; Medigas Home Care Services, 35,849; Medigas Ltd., 578,230; Medigas Noront, 108,084; Metropolitan Toronto, Home Care Program, 383,995; Middlesex London Home Care Program, 100,117; Mobility Lab, 41,878; Gene Morell C.O., 136,779; Motion Specialties, 690,746; New Reflection Mastectomy Boutique, 72,698; Niagara Prosthetics & Orthotics, 283,304; Regional Municipality Of Niagara, 109,222; North Eastern Amputee & Orthopaedic Supply Centre, 94,119; Ontario Medical Supply Ltd., 31,578; Ontario Ostomy Supply Inc., 66,667; Ontario Orthopaedic Laboratories, 167,021; Orthopaedic Institute Ltd., 204,406; Orthopaedic Services, 515,138; Orthopedic Appliance Research Ltd., 52,864; Ortho-Tec. Ltd., 122,188; Ottawa-Carleton Home Care Program, 152,594; Oxy-Weld Ltd., 59,745; Pamela's Mastectomy Boutique, 37,882; Parkwood Hospital, 155,886; Regional Municipality Of Peel, 117,311; Peterborough-Home Care Program, 33,295; Pharmashield Dispensary, 34,281; Posture-Pak Ltd., 52,501; Professional Respiratory Home Care Service Corp., 190,780; Prosthetic Arts, 384,992; Prosthetic/Orthotics (Barrie), 173,810; Protechnique Orthopaedic Appliance Laboratory, 226,698; Reid's Respiratory Services Co. Ltd., 189,143; Respicare Inc., 135,272; Royal Ottawa Rehabilitation Centre, 315,714; Shoppers Drug Mart, 92,672; Shoppers Home Health Care Centre, 99,417; Simcoe

County Home Care Program, 49,415; Simcoe District Respiratory Services Inc., 81,663; Speciality Food Shop, 66,335; Spectrum Orthopedic Services Inc., 124,647; St. Lawrence Orthopaedic Services, 44,313; Starkman Surgical Supply Ltd., 72,732; Steele Medical Supply, 68,177; Mark Sterling Medical, 88,377; J. Stevens Home Care Products Ltd., 124,767; Sudbury-Home Care Program, 54,537; Sunnybrook Aids For Living Centre, 499,162; Thames Valley Children's Centre, 123,652; Therapy Supplies & Rental Ltd., 530,041; Thunder Bay Orthopaedic Inc., 225,309; Toronto Eye Prosthetics, 77,170; Toronto Orthopaedic Appliances Services, 189,570; Trillium Respiratory Care and Services Inc., 53,492; Truppe Health Care Products and Services Ltd., 347,801; Union Hearing Aid Centre Ltd., 121,744; Ventor Inc., 133,968; Victoria Wheelchair Inc., 48,988; Waterloo Home Care Program, 57,537; University Of Waterloo, 39,316; Webb Ocular Prosthetics, 47,017; Wellington-Dufferin Guelph Health Unit, 55,308; West Park Hospital, 40,385; West Park Prosthetics Mfg. Ltd., 379,210; Western Ontario Wheelchair Service, 42,588; Wilder Medical Supplies Ltd., 34,441; Windsor-Essex-Home Care Program, 111,506; York Region-Home Care Program, 68,853; Accounts under \$30,000 – 2,670,507.

Canadian Diabetes Association (\$540,800).

Ontario Drug Benefit Plan (\$497,510,479):

Ontario Drug Benefit Plan, 592,481,003.

Less: Recovery from Ministry of Community and Social Services, 94,970,524.

Grants to Compensate for Municipal Taxation - Psychiatric Hospitals (\$337,129).

Provincial Aid re Homes for Special Care (\$87,127,152).

Community Mental Health Facilities, (\$68,892,895):

Alliston, Stevenson Memorial Hospital, 210,276; Atikokan, Atikokan General Hospital, 189,381; Barrie, Barrie Housing Program, 41,365; Co-operative Housing Program, 115,226; Community Awareness, 81,859; Royal Victoria Hospital, 561,475; Belleville, Belleville General Hospital, 491,701; Community Mental Health Program Hasting, 263,224; Bracebridge, Community Mental Health Services, 689,510; Brampton, Peel Memorial Hospital, 450,141; Brantford, Alternatives, 83,362; Brantford General Hospital, 113,494; Brantford Psychiatric Day Therapy, 206,103; Ethnic Counselling Network, 89,239; New Pathways out of Family Violence, 70,010; Brockville, Brockville Friendship Centre, 110,256; Community Mental Health Services, 353,078; Leeds Grenville Phased Housing, 284,473; Burlington, Joseph Brant Memorial Hospital, 547,649; Summit Halfway House Inc., 221,499; Cambridge, Cambridge Memorial Hospital, 405,181; Chatham, Mental Health - Kent Co-op, 38,311; Post Hospital Assertive Community Program, 76,398; Public General Hospital, 407,281; RAP Mental Health, 80,770; Structured Housing Program, 177,204; William House, 314,720; Cobourg, Cobourg District General, 351,760; Cochrane, Community Mental Health Service, 331,546; Collingwood, General and Marine Hospital, 234,619; Cornwall, Cornwall General Hospital, 758,165; High Support Transient Housing, 194,524; Downsview, Community Occupational Therapy Association, 211,830; Youth Clinical Service, 353,134; Dryden, Dryden District General, 192,275; Dunnville, True Experience Cayuga, 87,029; True Experience Housing, 123,526; Etobicoke, Neighbourhood Mental Health Centre, 312,685; Fort Frances, Living with Difficulty, 114,526; Rainy River Valley Health, 147,038; Geraldton, North of Superior Community, 374,859; Goderich, Alexandra Marine and General, 309,101; Guelph, Community Mental Health Council, 1,785,769; Guelph Housing Registry, 57,640; Guelph/Wellington Group Home, 318,022; Homes for Psychiatric Rehabilitation, 131,849; Homewood Sanatorium, 41,472; One to One Support Program, 52,365; Hamilton, Community Support Association, 260,504; C.S.V.R. Schizophrenia Inc., 975,564; Mental Health Promotion, 177,075; Regional Medical Association, 530,004; St. Joseph's Hospital, 890,211; Supportive Housing Program, 100,000; Hawkesbury, Hawkesbury and District General, 638,370; Inglewood, Peace Ranch, 83,495; Kapuskasing, Sensenbrenner Hospital, 427,869; Kenora, Life Skills Res. Program, 198,612; Lake-of-the-Woods Hospital, 553,499; Kingston, Community Activity Centre, 164,408; Crescent Group Home, 75,166; Kingston Interval House, 75,382; Mental Health Home Services, 510,140; Kirkland Lake, Kirkland Lake and District Hospital, 59,168; Timiskaming Mental Health, 379,477; Kitchener, Kitchener-Waterloo Hospital, 429,822; Waterloo Regional Homes, 347,409; Lindsay, Ross Memorial Hospital, 297,544; London, Children's Aid Society of London, 71,096; Extended Campus Programs University of Western Ontario, 226,891; Men's Mission and Rehabilitation Program, 143,134; University Hospital, 488,108; Victoria Hospital, 215,414; Western Ontario Therapeutic, 1,000,214; Wotch Activity Learning Centre, 128,243; Wotch Housing Program, 150,920; Lucan, Crest Centre, 534,106; Midland, Wendat Committee Support Program, 62,144; Milton, North Halton Mental Health Program, 359,124; Mississauga, Credit Valley Hospital, 268,372; Friends and Advocates of Peel, 144,748; Mississauga Hospital, 826,860; Supportive Housing Peel, 720,803; Napanee, Community Mental Health Services, 110,084; Newmarket, Co-ordinating Advisory Committee,

84,013; New Directions, 143,496; York County Hospital, 73,874; York Regional Mental Health, 238,958; York Support Services, 211,399; Niagara Falls, Greater Niagara General, 217,435; North Bay, Community Mental Health Case Management Program, 99,651; Rehabilitation Resources, 375,072; North York, Friends and Advocates of North York, 174,209; Oakville, Halton Work Programme, 233,360; Oakville Reentry Homes, 53,161; Oakville-Trafalgar Memorial, 369,839; Oasis, 110,439; Orangeville, Psycho-Geriatric Program, 102,339; Orillia, Orillia Soldiers' Memorial, 362,857; Oshawa, Community Involvement & Volunteer Program, 123,236; Durmach Inc., 45,734; Education & Family Support, 42,377; Housing Program Co-op Resident, 657,244; Oshawa General Hospital, 741,083; Causway Work Centre, 269,727; Children's Hospital of Eastern Ontario, 111,681; Community Progress, 238,943; Family Services Centre Social, 181,802; Hebergement Renaissance, 219,951; Hopital Montfort, 381,791; Northern Ontario Francophone, 380,000; Ottawa Civic Hospital, 100,452; Ottawa General Hospital, 788,243; Queensway-Carleton Hospital, 111,682; Salus Corporation Residential Care, 444,059; Owen Sound, Bruce Primary Counselling, 173,005; Community Network Support Team, 117,003; Grey Bruce Community Mental Health Housing Project, 137,958; Grey Bruce Housing Project 182,298; Grey Primary Counselling, 127,553; Grey-Bruce Community Health Corporation, 111,837; Grey-Bruce Mental Health System, 108,777; Union Place, 194,493; Pembroke, Pembroke General Hospital, 352,178; Renfrew County and District Health, 129,902; South Renfrew Mental Health, 129,023; Peterborough, Peterborough Civic Hospital, 570,395; Supervised Housing Level I, 214,821; Red Lake, Margaret Cochenour Hospital, 196,888; Renfrew, Community Mental Health Service, 135,566; Rexdale, Friends and Advocates Centre, 141,987; Richmond Hill, York Central Hospital, 397,508; Sarnia, Community Intergration Program, 138,932; Lambton Health Unit, 76,008; Mental Health Sarnia Lambton, 106,667; Sarnia General Hospital, 232,626; Sault Ste. Marie, Algoma Community Psychiatric Case Management, 165,119; Canadian Mental Health (Sault Ste. Marie), 63,543; Club 84, 128,363; Plummer Memorial Public, 760,762; Women's Outreach, 109,778; Scarborough, Mental Health Coordinating Group, 180,415; Simcoe, Abel Enterprises, 136,431; Adult Mental Services-Haldimand, 519,941; Sioux Lookout, Sioux Lookout General Hospital, 144,085; Southampton, Bruce Shoreline Family, 152,777; St. Catharines, Design for a New Tomorrow, 159,633; Niagara Community Mental Health, 296,365; St. Catharines General Hospital, 238,074; St. Thomas, Mental Health Elgin Activity, 116,490; Mental Health Elgin Coop, 69,634; Stratford, Stratford General, 220,147; Strathroy, S.E.A.R.C.H. Community Services, 162,889; Sturgeon Falls, West Nipissing General, 101,842; Sudbury, Northern Res. Treatment Program, 225,000; Sudbury Algoma Hospital, 696,363; Sudbury General Hospital, 559,559; Sudbury Housing Program, 70,000; 3C Centre, 175,143; Thunder Bay, Lakehead Psychiatric Hospital, 157,926; McKellar General Hospital, 146,560; Mental Health, 96,572; Rehabilitation Action Program, 72,561; Timmins, C.M.H.A. Housing Program, 234,519; St. Mary's General Hospital, 302,347; Timmins Lifeline Program, 159,014; Toronto, Adjustment Into Society Inc., 65,253; Anglican House Transitional, 174,582; Baycrest Hospital, 368,700; Bayview Community Services, 213,031; Boarding House Support Program, 506,584; Break Through, 44,110; Co-ordinator Mental Health, 162,719; Community Housing Alternatives, 378,701; Community Resources Consultants of Toronto, 1,221,297; Connect, 262,703; Eden House Program, 224,044; Etobicoke General Hospital, 344,358; East Metro Vocation & Assessment Program, 164,039; George Brown College For Youth, 185,867; George Brown College Rehabilitation, 163,667; Getting In Touch, 50,292; Hong Fook Mental Health Service, 236,851; Hospital for Sick Children, 722,910; Houselink Community Homes Inc., 1,110,624; Housing Etobicoke, 208,545; Humber House, Toronto, 185,657; Humber Memorial Hospital, 324,121; Keele Women, 50,873; Madison Avenue Residence, 824,403; Margaret's, 235,012; Mental Health Ontario Community Development, 1,503,374; Mental Health Program Placement, 351,549; Miscellaneous, 586,095; Mount Sinai Hospital, 109,448; New Outlook Central Toronto, 703,588; North York Branson Hospital, 97,026; North York General Hospital, 379,519; Northwestern General Hospital, 241,935; Ontario Association Distress Centre, 130,384; Opportunity for Advancement, 113,877; Parkdale Activity and Recreation, 452,787; Psychogeriatric Services, 320,590; Reena Foundation, 213,971; Regeneration House I, 500,128; Rehabilitation Action Program, 154,081; Salvation Army Day Care, 238,001; Salvation Army Transition Employment Program, 73,793; Scarborough Centenary Hospital, 409,801; Scarborough General Hospital, 479,294; Scarborough Grace General Hospital, 222,680; Self Help, 104,982; Seneca - Redirections, 146,030; Sherbonville, 55,271; Sistering, 153,041; Social Network Therapy, 151,621; St. Joseph's Health Centre, 387,942; St. Jude Homes, 30,262; Sunnybrook Medical Centre, 270,371; Supportive Housing Coalition, 224,167; Supportive Housing, 205,346; Toronto East General, 850,671; Toronto General Hospital, 858,440; Toronto Western Hospital, 69,462; Trinity Square Cafe, 107,119; West Park Hospital, 184,831; Women's College Hospital, 387,684; Womens Counselling Referral, 151,926; Woodgreen Community Centre, 84,828; Work Adjustment Program - Clarke Institute, 192,518; Working With Families Institute, 62,637; York Finch General Hospital, 95,847; YMCA Life Skills, 52,694; Wallaceburg, Sydenham District, 92,896; Waterloo, Aftercare Service Co-ordination, 139,460; Victoria House - Social & Recreation, 120,879; Volunteer - Coordination & Development, 66,914; Welland, Niagara Housing Program, 190,011; Welland County General, 240,809; Weston, Etobicoke Mental Health, 139,530; Wiarton, Bruce Peninsula Co-op Residence, 47,000; Willowdale, Progress Place Club House, 619,856; Progress Place Cooperative Living,

250,119; Progress Place Cooperative, 321,874; Windsor, Advancing With Geriatric Education, 109,767; Canadian Mental Health Community Alternative, 163,677; Canadian Mental Health Windsor, 105,135; Community Affirmative Management Program, 342,629; Psychiatric Support Services, 284,038; Psychogeriatric Consultants, 151,262; Western (I.O.D.E. Unit), 378,782; Windsor YM-YWCA, 220,234; Woodstock, Woodstock General Hospital, 44,189; Accounts under \$30,000 - 258,996.

Ontario Mental Health Foundation (436,500).

Alcohol and Drug Dependency (\$25,791,180):

Barrie, Addiction Outreach Simcoe, 161,295; Royal Victoria Hospital, 423,192; Belleville, Addictions Training Assessment, 95,564; Serenity House of Quinte, 59,883; Brampton, Assessment Referral Case Management, 208,247; Peel Memorial Hospital, 166,053; Brantford, Alcohol/Drug Abuse Assessment Referral Centre, 119,042; Brant Alcove Rehabilitation, 155,289; Brockville, Brockville General Hospital, 93,905; Burlington, Halton Alcohol and Drug Addiction, 229,667; Carleton Place, Carleton Place Alwood Recreation, 382,245; Chatham, Kent City Alcohol Day Care, 174,630; Cobourg, Cobourg District General, 40,501; Cornwall, Cornwall General Hospital, 171,758; Eastern Ontario Addictions Program, 130,954; Dryden, Dryden District General, 39,278; Elliot Lake, Addiction Counselling, Family, 68,076; St. Joseph's General Hospital, 351,916; Goderich, Huron Addiction Assessment, 82,649; Guelph, Alcohol Day Treatment Program, 260,189; Stonehenge Therapeutic, 285,254; Hamilton, Assessment and Referral Centre, 167,552; Hamilton Civic Hospital, 414,358; Hamilton Detoxification Drop-in , 97,291; St. Joseph's Hospital, 330,799; Hearst, La Maison Renaissance Inc., 444,443; Hornby, Halton Recovery House Inc., 39,778; Kapuskasing, North Cochrane Addiction Service, 249,200; Kenora, Lake-of-the-Woods Hospital, 582,924; Kingston, Alcohol Referral Centre, 231,852; Hotel Dieu Hospital, 404,345; Kirkland Lake, Harmony House Inc., 31,309; Timiskaming Alcohol Assessment, 50,206; Kitchener, Alcontrol Homes, 207,309; Kitchener-Waterloo Hospital, 423,668; London, St. Joseph's Hospital, 436,913; Newmarket, Addiction Services for York, 166,160; North Bay, Nipissing Drug/Alcohol Assessment, 92,511; St. Joseph's Centre Alcohol, 1,102,571; Ottawa, Amethyst Womens Addiction Centre, 284,313; Centretown Community Health, 141,122; Elisabeth Bruvere Health Centre, 648,977; Ottawa Royal (Psychiatric) Hospital, 703,733; Rideauwood Institute, 440,714; Owen Sound, Alcohol Assessment and Referral, 170,880; G & B House 53,891; Grey Bruce Regional Health, 507,091; Pembroke, Alcohol and Drug Assessment, 83,773; Peterborough, Fourcast (Four Counties), 64,704; Port Colborne, Port Colborne General, 683,535; Red Lake, Red Lake Alcohol Counselling Service, 69,754; Sault Ste. Marie, Alcohol Substance Abuse Rehabilitation, 150,779; Plummer Memorial Public, 416,653; Simcoe, Addiction Assessment, 149,463; Norfolk General, 333,105; St. Catharines, Arid Group Homes, 66,032; Community Alcohol/Drug Program, 142,923; Hotel Dieu Hospital, 596,116; Niagara Alcohol and Drug Assessment, 137,521; St. Thomas, Thames Valley Addiction Referral, 184,133; Stratford, Perth Addiction Assessment, 136,967; Sudbury, Alcohol and Drug Abuse Program, 40,866; Robins Hill Women's Home, 73,153; Salvation Army Alcohol, 139,587; Sudbury Algoma Hospital, 421,920; Thamesville, Westover Treatment Centre, 530,439; Thunder Bay, St. Joseph's General Hospital, 749,518; Timmins, Jubilee Centre, 426,206; South Cochrane Addiction Service, 196,867; Toronto, Addiction Research Foundation, 441,053; Community Old Persons Alcohol, 97,789; Humber Memorial Hospital, 390,248; Jean Tweed Treatment Centre, 669,555; Miscellaneous (Detoxification), 117,721; Renascent Fellowship, 2,008,458; St. Vincent De Paul, 89,830; St. Joseph's Health Centre, 411,541; St. Michael's Hospital, 490,699; Toronto East General, 433,357; Toronto Western Hospital, 656,841; Vanier, Fraternity House Inc., 510,031; House of Welcome Inc., 55,447; Welland, Homes for Reflection Niagara, 216,721; Williamstown, Mount Carmel House Treatment Centre, 354,066; Windsor, Brentwood Recovery Home, 295,000; Western (I.O.D.E. Unit), 608,257; Accounts under \$30,000 - 27,055.

Addiction Research Foundation (\$29,032,100).

Health Promotion Program (\$126,360):

Ontario Public Health Association, 53,500; Accounts under \$30,000 – 72,860.

Underserviced Area Plan (\$6,921,602):

Canadian National Institute for the Blind, 74,741; Cannington Physical Therapy Centre, 55,828; Dr. Arthur Dunn, 52,576; Geraldton District Hospital, 93,498; Dr. W. Ghali, 42,747; Dr. M. S. Haskins, 46,028; V. Hughes, 65,003; Dr. C. W. Hunter, 41,447; Ignace Family Health Centre, 69,981; Dr. Charles Kon, 73,703; Lady Dunn General Hospital, 92,795; S. Lax, 34,310; McKim Advertising Ltd., 34,111; Metro Windsor-Essex County Health Unit, 60,364; Nipigon District Memorial Hospital, 104,437; Northwestern Health Unit, 54,038; Northern Outreach Program, 592,859; Northwestern Health Unit-Home Care Program, 143,497; Notre Dame Hospital, 65,948; J. Park, 33,272; Parry Sound District General Hospital, 157,282; St. Joseph's General Hospital, 38,412; St. Mary's General Hospital, 84,573; Sensenbrenner Hospital, 48,355;

Dr. Wally Shishkov, 31,545; Sudbury General Hospital, 99,695; John D Taylor, 71,237; Dr. J. F. Tench, 63,261; Timiskaming Health Unit, 81,763; University of Toronto, 88,700; J E E Von Herbing, 85,995; University of Western Ontario, 102,816; Township of White River, 42,325; J. W. Wong, 79,530; The Wright Clinic, 75,793; Accounts under 30,000 - 5,078,334.

Less: Recovery from Ministry of Northern Development and Mines, 1,139,197.

Home Care Assistance (\$245,102,598):

Hastings and Prince Edward, 7,065,551; Peel Regional, 8,137,982; Brant County, 4,150,954; Leeds, Greenville, 4,353,700; Halton Region, 5,414,813; Kent-Chatham, 3,441,573; Huron County, 1,454,112; Eastern Ontairo, 6,755,333; Wellington-Dufferin Guelph, 6,656,134; Hamilton-Wentworth, 16,399,661; Muskoka-East Parry Sound, 2,138,462; Northwestern, 2,594,612; Kingston, Frontenac, 6,415,689; Timiskaming, 1,223,233; Haliburton, Kawartha, Pine Ridge District, 5,559,136; Middlesex-London, 9,128,629; Simcoe County, 8,692,981; York Regional, 4,842,133; North Bay, 3,249,565; Durham Region, 5,278,731; Ottawa Carleton, 25,267,124; Grey-Bruce, 4,178,902; Parry Sound, 1,211,460; Renfrew County, 4,430,572; Peterborough, 3,541,446; Sarnia Lambton, 2,539,558; Algoma, 2,861,737; Haldimand-Norfolk, 4,160,602; Niagara Region, 6,970,052; Elgin-St. Thomas, 1,757,837; Petth County, 1,501,864; Sudbury and District, 4,590,379; Thunder Bay, 3,682,328; Porcupine, 2,623,053; Waterloo Regional, 6,200,828; Metropolitan Toronto, 47,985,939; Windsor-Essex, 6,800,430; Oxford County, 1,845,503.

Northern Travel Program (\$8,625,350).

Arthritis Society - Ontario Division (\$2,579,743): Arthritis Society - Ontario Division, 2,579,743.

Placement Coordination Services (\$1,886,957):

Brampton, Peel Regional, 82,071; Brantford, Victorian Order of Nurses, 51,553; Brockville, Leeds, Lanark and Grenville, 80,438; Chatham, Victorian Order of Nurses, 74,969; Guelph, St. Joseph's Hospital, 73,275; Hamilton, Victorian Order of Nurses, 268,659; Kingston, Kingston Frontenac, 48,825; Kitchener, St. Mary's General Hospital, 90,548; London, Victorian Order of Nurses, 228,093; Niagara Falls, Niagara Placement Coordination, 142,681; Oshawa, Durham Region, 75,896; Ottawa, Ottawa-Carleton Placement Coordination, 269,959; Sarnia, Victorian Order of Nurses Sarnia-Lambton Branch, 69,385; Sault Ste. Marie, Victorian Order of Nurses, Algoma, 81,629; Thunder Bay, Thunder Bay District, 94,507; Timmins, Porcupine Health Unit, 57,686; Windsor, Victorian Order of Nurses, 74,049; Accounts under \$30,000 – 22,734.

Official Local Health Agencies - Operating Grants under the Public Health Act (\$122,498,115):

Hastings and Prince Edward Counties Health Unit, 2,333,863; Muskoka-Parry Sound Health Unit, 1,566,515; Peel Regional Health Unit, 5,617,136; Brant County District Health Unit, 1,995,981; Leeds, Grenville and Lanark District Health Unit, 1,993,580; Kent-Chatham Health Unit, 1,560,138; Haliburton, Kawartha, Pine Ridge Health Unit, 2,550,888; Eastern Ontario Health Unit, 2,705,600; City of Etobicoke Health Unit, 2,420,193; Wellington-Dufferin-Guelph Health Unit, 1,995,949; Huron County Health Unit, 1,027,480; Hamilton-Wentworth Health Unit, 5,727,504; Northwestern Health Unit, 1,930,928; Kingston, Frontenac, Lennox and Addington Health Unit, 2,386,383; Timiskaming Health Unit, 1,217,398; Waterloo Regional Health Unit, 3,726,806; Middlesex-London Health Unit, 5,097,041; Simcoe County Health Unit, 3,579,450; York Regional Health Unit, 3,620,580; North Bay and District Health Unit, 1,341,213; Halton Regional Health Unit, 3,622,252; Durham Regional Health Unit, 3,470,473; Ottawa-Carleton Regional Health Unit, 9,240,607; Grey-Owen Sound Health Unit, 1,234,765; Renfrew County Health Unit, 1,733,890; Peterborough County Health Unit, 1,452,116; Lambton Health Unit, 1,630,892; Algoma Health Unit, 2,197,871; City of Scarborough Health Unit, 3,434,708; Haldimand-Norfolk Health Unit, 1,566,645; Elgin-St. Thomas Health Unit, 1,197,726; Niagara Region Health Unit, 3,995,165; Perth District Health Unit, 1,087,619; Sudbury and District Health Unit, 4,142,071; Thunder Bay District Health Unit, 2,542,023; Porcupine Health Unit, 2,537,435; Borough of East York Health Unit, 769,601; City of York Health Dept., 1,284,882; City of Toronto Health Dept., 10,612,647; Bruce County Health Unit, 926,044; North York Health Dept., 4,346,894; Metro Windsor-Essex Health Unit, 3,687,075; Oxford County Health Unit, 1,390,088.

Family Planning (\$9,523,001):

Hastings and Prince Edward Counties Health Unit, 173,274; Muskoka-Parry Sound Health Unit, 55,206; Peel Regional Health Unit, 312,654; Brant County District Health Unit, 148,084; Leeds, Grenville and Lanark District Health Unit, 110,471; Kent-Chatham Health Unit, 93,860; Haliburton, Kawartha, Pine Ridge Health Unit, 169,364; Eastern Ontario Health Unit, 140,271; City of Etobicoke Health Unit, 216,641; Wellington-Dufferin-Guelph Health Unit, 172,561; Huron County Health, 52,904; Hamilton-Wentworth

Health Unit, 530,144; Northwestern Health Unit, 156,473; Kingston, Frontenac and Lennox Health Unit, 115,681; Timiskaming Health Unit, 70,585; Waterloo Regional Health Unit, 269,663; Middlesex-London Health Unit, 387,561; Simcoe County Health Unit, 215,268; York Regional Health Unit, 223,342; North Bay and District Health Unit, 115,018; Halton Regional Health Unit, 223,627; Durham Regional Health Unit, 209,726; Ottawa-Carleton Regional Health Unit, 548,991; Grey-Owen Sound Health, 68,491; Renfrew County Health Unit, 67,957; Peterborough County Health Unit, 96,410; Lambton Health Unit, 137,684; Algoma Health Unit, 127,201; City of Scarborough Health Unit, 459,699; Haldimand-Norfolk Health Unit, 117,169; Elgin-St. Thomas Health Unit, 65,847; Niagara Regional Health Unit, 436,184; Perth District Health Unit, 41,413; Sudbury and District Health Unit, 257,461; Thunder Bay District Health Unit, 198,194; Porcupine Health Unit, 151,305; Borough of East York Health Unit, 90,959; City of York Health Dept., 206,553; City of Toronto Health Dept., 1,465,674; Bruce County Health Unit, 49,850; North York Health Dept., 417,544; Metro Windsor-Essex Health Unit, 303,012; Oxford County Health Unit, 53,025.

Speech and Audiology Programs (\$2,432,431):

Barrie, Royal Victoria Hospital, 67,015; Belleville, Belleville General Hospital, 61,307; Bracebridge, Muskoka-Parry Sound Health Unit, 205,248; Brantford, Brantford General Hospital, 61,294; Cobourg, Haliburton Health Unit, 58,914; Cornwall, Eastern Ontario Health Unit, 68,115; Guelph, St. Joseph's Hospital, 70,181; Kenora, Northwestern Health Unit, 205,523; Kirkland Lake, Timiskaming Health Unit, 93,625; Orangeville, Dufferin Area Hospital, 50,166; Sault Ste. Marie, General Hospital, 70,489; Algoma Health Unit, 62,030; Simcoe, Haldimand-Norfolk Health Unit, 65,000; Sudbury, Laurentian Hospital, 115,122; Sudbury Algoma Hospital, 44,191; Thunder Bay, Thunder Bay District Health Unit, 146,468; Timmins, Porcupine Health Unit, 152,371; Toronto, Canadian Hearing Society, 421,227; Speech Foundation of Ontario, 332,206; Windsor, Western Hospital I.O.D.E. Unit, 39,464; Accounts under \$30,000 - 42,475.

Outbreaks of Diseases — costs and expenses (\$16,932,076):

Government Pharmacy Account, 16,550,078; Hospital for Sick Children, 66,130; National Food Distribution Centre for the Treatment of Heriditary Metabolic Diseases Inc., 183,297; Regional Municipality of Waterloo, 30,000; Accounts under \$30,000 --- 102,571.

Venereal Disease Control (\$98,526):

Government Pharmacy Account, 90,268; Accounts under \$30,000 - 8,258.

Venereal Disease Control - Local Governments (\$305,723):

- City of Toronto Health Unit, 38,530; Ottawa-Carleton Health Unit, 54,659; Treasurer City of Toronto, 40,000; Accounts under \$30,000 172,534.
- Tuberculosis Prevention costs and expenses (\$860,561): Government Pharmacy Account, 830,029; Accounts under \$30,000 — 30,532.
- Miscellaneous Grants re Health Programs (\$200,199): Aids Committee of Toronto, 200,199.

AIDS Prevention & Control (\$2,998,224):

Brampton, Peel Regional Health Unit, 74,815; Etobicoke, City of Etobicoke Health Unit, 52,580; Hamilton, Hamilton AIDS Network for Dialogue, 49,000; Hamilton-Wentworth Health Unit, 35,888; London, Middlesex-London Health Unit, 42,709; Midhurst, Simcoe County Health Unit, 35,575; Newmarket, York Region Health Unit, 48,333; Oakville, Halton Region Health Unit, 41,983; Ottawa, AIDS Committee of Ottawa, 57,200; Ottawa-Carleton Region Health Unit, 92,764; St. Catharines, Niagara Region Health Unit, 62,368; Thunder Bay, AIDS Committee of Thunder Bay, 36,982; Toronto, AIDS Conference, 81,570; Toronto City Health Department, 293,347; TV Ontario, 1,200,000; Willowdale, North York Health Unit, 91,243; Windsor, AIDS Committee of Windsor, 39,273; Accounts under \$30,000 — \$662,594.

- Association of Boards of Health (\$138,750). Association of Local Official Health Agencies, 138,750.
- Ontario Council on Community Health Accreditation (\$81,476).
- Ontario Public Health Association (\$62,236).

Laboratory Proficiency Testing - costs and expenses (\$1,896,900): Ontario Medical Association, 1,896,900.

Payments made for care provided by physicians and practitioners under the Ontario Health Insurance Plan (\$3,628,187,436).

Total Other Payments 11,090,880,775.
Statutory (\$2,635,622)
Minister's Salary (\$28,743)
Hon. E. Caplan September 29, 1987 to March 31, 1988 14,529 Hon. M. Elston April 1, 1987 to September 28, 1987 14,214
Parliamentary Assistant's Salary (\$8,880)
K. Keyes
Special Purpose Accounts (\$873,180)
Reserve for Outstanding Cheques

Government Pharmacy Account (\$1,724,819)

Purchases:

Abbott Laboratories Ltd., 436,047; Alcon Canada Inc., 56,034; Allied Medical Instruments Inc., 96,032; American Hospital Supply (Canada) Inc., 59,966; Apotex Inc., 531,533; Ayerst, McKenna and Harrison Inc., 31,907; Becton, Dickinson & Co., Canada Ltd., 319,685; Bio Nuclear Diagnostics Inc., 199,382; Bristol-Myers Pharmaceutical Group, 44,321; Burroughs Wellcome Ltd., 36,885; Canadian Exim Corp., Ltd., 149,883; Canlab, 69,053; Ciba-Geigy Canada Ltd., 264,062; Colgate-Palmolive Canada, 269,597; Connaught Laboratories Ltd., 15,052,811; Cyanamid Canada Inc., 289,187; Diamed Lab Supplies Inc., 38,890; Druggists' Corp. Ltd., 89,112; Fisher Scientific Ltd., 60,145; Gallimore Enterprises Inc., 86,891; Harry Geen Associates Ltd., 33,347; Glaxo Canada Ltd., 232,268; Hoffman-La Roche Ltd., 69,204; ICN Canada Ltd., 145,629; Ingram & Bell Inc., 31,712; Innova Envelope, 32,859; Institute Armand-Frappier, 1,021,416; Johns Scientific, 111,541; Johnson and Johnson, 37,713; Kendall Canada, 104,998; Lander Co. Canada Ltd., 231,399; Leeming-Pacquin, 51,845; McNeil Pharmaceutical (Canada) Ltd., 413,398; Medical Mart Supplies Ltd., 134,860; Medical Textiles Marketing Inc., 133,326; Meditron (Ontario) Corp., 119,210; Merchants Paper Co. (Windsor) Ltd., 33,706; Merck Frosst Canada Inc., 2,455,892; Merrell Dow Pharmaceuticals (Canada) Inc., 367,525; Miles Laboratories Ltd., 461,863; Mirola Plastics Ltd., 138,830; Novopharm Ltd., 375,950; Odonto Corp. Ltd., 239,084; Oxoid Canada Ltd., 53,131; Parke-Davis Canada Inc., 314,079; Pfizer Canada Inc., 76,527; Pharmascience Inc., 214,163; Progressive Moulded Products, 41,184; Protector Safety Products, 45,451; Purdue Frederick Inc., 74,780; Reckitt & Colman Canada Inc., 69,582; Regal Pharmaceutical and Surgical Supply Co. Ltd., 63,501; Rhone-Poulenc Pharma Inc., 1,097,932; Richards Packaging Inc., 125,639; A H Robins Canada Inc., 208,610; Safety House of Canada, 121,453; Sancella Inc., 136,302; Sandoz Nutrition Corporation, 184,477; Sandoz Canada Inc., 70,630; Schering Canada Inc., 70,971; G. D. Searle & Co. of Canada Ltd., 179,091; Sherwood Medcical Industries (Canada), 96,281; Smith Kline & French Canada Ltd., 47,198; Smith & Nephew Inc., 70,212; Squibb Canada Inc., 276,017; Starkman Surgical Supply Ltd., 58,987; Sterling Products, 35,355; Taro Pharmaceuticals Inc., 178,743; Technilab Inc., 117,223; Travenol Canada Inc., 78,526; Upjohn Co. of Canada, 53,709; Wheaton Blass Co., 45,904; Wyeth Ltd., 140,989; 3M Canada Ltd., 51,876; Accounts under \$30,000 - 1,230,060.

	. 30, /8/, 581
Less: Distribution and cash sales	. 29,062,762
Excess of purchase over distribution and cash sales	1,724,819

PUBLIC ACCOUNTS, 1987-88

MINISTRY OF HEALTH --- Concluded

Summary of Expenditure

Voted		
Salaries and Wages	370,539,208	
Employee Benefits	61,893,329	
Travelling Expenses	3,460,807	
Other Payments	11,090,880,775	
		11,526,774,119
Statutory		2,635,622
Total Expenditure, Ministry of Health		\$11,529,409,741

MINISTRY OF HOUSING

Hon. Chaviva Hosek, Minister Hon. Alvin Curling, Minister

DETAILS OF EXPENDITURE

Voted

Salaries and Wages (\$43,984,000)

Temporary Help Services (\$2,926,608):

Altex Management Ltd., 33,733; Data Overload, 47,633; Kelly Services Ltd., 58,308; Linda Kaye & Associates Inc., 35,481; Management Board of Cabinet, 1,412,365; Manpower Temporary Services, 227,930; Office Assistance, 39,455; Office Automation, 36,837; Office Overload, 54,635; Olsten Temporary Service, 85,485; P. D. Bureau (England), 89,375; Temporarily Yours, 227,147; Temporary Office Services Inc., 142,249; Victor Temporaries, 119,521; Word Processing Personnel, 53,976; Accounts under \$30,000 – 262,478.

Employee Benefits (\$5,486,872)

- Payments to the Treasurer of Ontario re: Canada Pension Plan, 548,001; Dental Plan, 209,805; Group Life Insurance, 80,972; Long Term Income Protection, 306,992; Ontario Health Insurance Plan, 549,122; Public Service Superannuation Fund, 1,839,520; Superannuation Adjustment Fund, 358,121; Supplementary Health and Hospital Plan, 252,914; Unemployment Insurance, 931,462.
- Other Benefits Attendance Gratuities, 36,740; Death Benefits, 4,242; Maternity Sub-Allowance, 83,019; Severance Pay, 386,245.

Workers' Compensation Board, 6,393.

Less: Recoveries from other Ministries, 106,676.

Travelling Expenses (\$2,367,579)

Hon. C. Hosek, 4,436; Hon. A. Curling, 3,014; M. Bossy, 1,374; W. Cornell; 8,580; J. G. Church, 6,362; R. Abbott, 11,597; D. Alexis, 12,450; A. Allin, 6,861; D. Aziz, 9,366; J. Babineau, 7,204; A. M. Bell, 6,362; R. S. Bentley, 11,789; S. Bodnar, 8,771; C. Boivie, 10,220; A. Borooah, 6,027; R. B. Bradley, 8,010; D. Braund, 6,239; D. J. Brisson, 6,937; A. Burns, 8,839; S. Charlebois, 13,864; J. Childs, 16,084; K. Chislett, 9,994; K. Clark, 6,787; W. P. Clement, 7,055; A. Cote, 6,344; A. Cox, 23,223; P. F. Cridland, 8,029; S. J. Davis, 20,088; D. Desmeules, 6,050; C. Doherty, 12,476; J. Drage, 6,317; A. J. Elias, 9,420; V. H. Evans, 8,904; T. J. Fagan, 6,937; D. E. Forester, 9,943; D. Garson, 7,436; S. J. Gillespie, 19,260; K. M. Giroux, 8,467; S. Goetz-Gadon, 6,874; P. L. Guenette, 9,523; E. G. Gunton, 6,122; D. J. Herrington, 7,254; H. J. Herrmann, 8,645; B. Hill, 6,126; J. E. Hill, 10,426; C. D. Hodgson, 11,578; S. E. Humphrey, 9,062;G. Iszard, 7,743; M. G. Jamieson, 15,527; H. Kamphof, 11.748; L. Kearley, 7,678; D. Keil, 6,075; E. King, 6,447; P. Kuntz, 8,607; M. Lacroix, 27,617; D. Lattin, 7,054; C. Laundry, 11,386; G. Lawrie, 6,801; L. Leduc, 14,203; N. Leitch, 7,242; P. A. Loftus, 12,189; J. MacIsaac, 6,952; R. Marsden, 9,571; C. H. Martin, 11,285; J. Menard, 13,940; D. McAleece, 7,000; G. McDerott, 7,617; H. C. McEwen, 6,638; J. D. Parker, 13,525; D. Pianosi, 8,876; L. F. Pitura, 7,159; B. M. Powell, 7,235; H. Preston, 10,614; J. Putt, 12,280; M. Riopelle, 17,019; J. F. Rioux, 11,417; G. Salej, 8,279; T. Samoglou, 14,614; P. Schafft, 8,413; J. Seguin, 6,131; M. Seguin, 7,482; Shapiro, 6,606; J. Sloan, 15,344; P. E. Smith, 10,310; H. Snyder, 18,931; H. W. Speck, 8,623; J. Sprague, 16,435; A. J. Stein, 11,882; N. V. Stewart, 10,045; P. Stonehouse, 7,906; T. W. Studden, 17,216; B. J. Sutherland, 20,883; G. R. Tait, 11,534; C. Thomas, 6,764; J. H. Thomson, 9,973; K. W. Tilden, 15,537; K. J. Timney, 10,354; N. Trudel, 7,738; G. P. Tunnock, 19,343; C. F. Uherec, 8,035; R. G. Waren, 12,319; M. Weir, 20,187; A. Wheeler, 6,849; D. A. M. Wilson, 11,345; D. Wong, 6,659; R. Wright, 12,666; A. Yeung, 7,115; R. C. Yurkoski, 9,664; G. Zegarac, 6,040; Accounts under \$6,000 - 1,268,186.

Other Payments (\$281,501,427)

Materials, Supplies, etc. (\$35,707,895):

A B Campbell & Associates, 31,343; A B Dick Co. of Canada Ltd., 46,559; ABF Business Forms Ltd., 46,137;
 Amanda Graphics Ltd., 195,454; Amplus International Trade, 94,283; Ansco Systems Consultants Inc., 64,763; Anthes Universal Ltd., 30,103; Anthony A. Zoutman, 55,680; Argyle Communications Inc., 94,952; Asterix Production, 99,980; Barber Ellis, 49,751; BDP Business Data Services, 68,544; Bell

MINISTRY OF HOUSING — Continued

Canada, 566,729; Bhimji Computer Consultants, 34,400; Bratton Crews & Cummings, 173,282; Briars Resort & Conference Centre, 57,470; Brick Consulting, 60,900; Brunswick Manufacturing Co. Ltd., 40,162; CCA Canada, 33,750; CMP Barnard, 120,000; Cafe Coco, 42,016; Canada Post Corporation, 585,843; Canada Systems Group, 3,642,835; Canadian Gallup Poll Limited, 246,323; Chartwell IRM Inc., 79,560; Chimo Hotel, 66,272; Churchill Lepage & Co., 36,374; CINE Service Ltd., 30,053; City Centre Management, 41,148; City of Brantford, 49,386; Clayton Research Associate Ltd., 38,425; Cole Division of Joyce Furniture, 66,403; College Park Management Office, 39,844; Compu Redi Information Processing, 109,830; Computer Action Inc., 69,540; Computerland, 175,699; Comterm Inc., 333,296; Concord Graphics Inc., 46,035; Constellation Hotel, 31,627; Construction Management Institute, 166,715; Contact Media Computer Supply, 44,856; Cook Printing Canada Ltd., 94,678; Corporate Microsystems Inc., 106,427; Council of Ontario Construction, 110,257; Crawford & Green Inc., 74,400; Cresap McCormick & Paget/Barnard, 249,800; Crownteck Technology Distributors I, 195,998; Croydon Furniture Systems Inc., 284,267; D. E. Woods Ind. Ltd., 30,324; Dale & Company Ltd., 36,040; Data Mark Business Forms Ltd., 104,514; David Mackay Ltd., 50,950; DBT Consulting, 63,601; Deloitte Haskins & Sells, 124,797; Direct Software Services Inc., 59,400; Donald L. Stewart, 130,943; E. K. M. Business Products, 52,321; EKOS Research Associates Inc., 123,899; Electralert Ltd., 32,913; Elizabeth Randell Associates, 31,244; Empire Office Equipment Ltd., 52,226; Environics Research Group Ltd., 31,585; Epson Canada Ltd., 61,425; Ethnic Ad Inc., 87,147; Ferris Associates, 54,072; Firmware Inc., 65,994; Focus Personnel Inc., 33,408; Forethought Consultants Ltd., 62,029; Fraser Graphics, 33,393; Genamation Inc., 31,170; Global Desk - DIV — Global, 45,594; Global Upholstery Co. Ltd., 166,099; Golden Sunsets Consulting, Concepts -51,600; Grand & Toy Ltd., 40,982; Hamilton Computer Sales & Rentals, 36,127; Hamilton Construction Association, 66,212; Harris Systems Ltd., 256,432; Harts Upholstered Products Co. Ltd., 58,607; Hawker Siddeley Graphics, 50,581; Henry Feather, 33,445; Hinds Brian & Associates Ltd., 526,988; Holiday Inn of Canada Ltd., 125,280; Horseshoe Valley Resort, 93,808; Howard Johnson's, 33,514; Howlett Gaffran Inc., 173,808; Hutchinson Smiley Ltd., 69,980; I S C Ltd., 64,390; Information Technology Management, 40,500; Inter-City Paper Ltd., 177,694; International Business Forms, 254,075; J P Grayson & Associates Ltd., 81,534; K. E. O'Brien & Associates Inc., 44,271; K. Viosin & Associates, 52,350; Karn & Garber Ltd., 252,082; Kodak Canada Inc., 92,769; L. R. C. Computer Consultants, 63,362; Liddle Engineering Ltd., 36,839; Lincoln Graphics Inc., 171,587; Linda Johnston Graphics, 102,393; Logical Means, 78,300; M C W Computers Ltd., 230,041; M M Dillon Consulting Engineer & Planner, 67,126; MNG Consultants, 123,250; Management Board of Cabinet, 244,824; Maracle Press Limited, 62,126; Marcom Productions Inc., 30,371; Mary Rowe, 208,550; McCann Computer Systems Ltd., 173,426; McCormack & Dodge Systems Canada, 173,333; McKim Advertising, 529,867; Mediascan Inc., 32,597; Mega Courier, 34,311; Mestech Consulting, 55,010; Metro Toronto Convention Centre, 65,678; Microfilm Equipment Services Ltd., 33,337; Ministry of Government Services, 5,078,417; Ministry of the Attorney General, 1,498,020; Miscoe Data Inc., 58,210; Muir Office Equipment Ltd., 31,393; Nagora Computer Consulting, 55,990; National Research Council of Canada, 41,681; Office Equipment Co. of Canada Ltd., 67,383; Olivetti Canada Ltd., 794,033; Oncourse Learning Centre Inc., 39,922; Ontario Marketing Productions Ltd., 31,900; Optimal Computer Services Ltd., 120,107; Oracle Corp. Canada, 40,815; PJ Ward & Associates, 134,168; PM Computer Services, 60,000; Paterson & MacDougall, 48,700; Perfect Printing Co. Ltd., 71,169; Personal Computer World, 35,050; Peter Hoaen Consulting, 52,048; Pitney Bowes, 118,879; Polaris Consulting Services, 120,497; Postal Promotions, 149,927; Precision Mfg Inc., 470,219; Prism Data Services Ltd., 73,692; Proctor & Redfern Ltd., 58,000; Professional Computer Consultants, 184,686; Project Communications Inc., 37,000; Promotion Alternatives Ltd., 44,344; Purolator Courier Ltd., 230,872; Quantum Management Services Ltd., 39,496; R F Ruffel Contracting, 33,310; R L Crain Ltd., 68,965; Rabco Systems Group, 460,786; Ramada Inn, 49,845; Receiver General of Canada, 52,639; Redline Productions, 46,886; Reff Inc., 53,908; Renewable Energy in Canada, 54,706; Richard Weilar & Associates Ltd., 30,384; Rick Chard, 60,267; RMRS Systems, 48,000; Robert Kinghorn, 112,750; Rolf Jensen & Associates Ltd., 138,388; Rosemary McLoughlin Associates, 54,537; Roy Chant Company, 56,681; Sabatino & Associates, 61,086; Savin Canada Inc., 148,963; Sensyst Inc., 102,711; Sheer Graphics Inc., 68,638; Skyline Hotel Limited, 65,822; Standard Electric (Tor) Limited, 257,709; Stevenson Kellogg Ernst & Whinney, 85,782; Straiton Pearson Martin & Holman, 214,235; Sutton Place Hotel, 37,100; Synerlogic Inc., 81,440; Systematix Consultants Inc., 42,708; THRM Manuals & Forms, 36,175; TV Ontario, 178,500; Target Printing, 73,816; Telecompute Integrated Systems, 106,176; The Computer Systems Centre, 42,226; The Printing House, 98,877; The Regional Municipality of Peel, 31,924; The Throw Ltd., 291,294; Thorn Press Ltd., 43,744; Toronto Home Builders Association, 60,795; Temporary Office Services Inc., 84,369; United/Janes Office Products Inc., 35,722; University of Toronto, 155,722; Versatile Computer Product, 174,103; Vince the Mover, 35,275; Waldor Consulting Services, 83,545; William K. Leith Consultants, 55,100; Xerox of Canada Ltd., 463,353; Accounts under \$30,000 - 5,876,714.

Less: Recoveries from other Ministries, (\$274,993): Skills Development; 274,993.

MINISTRY OF HOUSING — Continued

Grants, Subsidies, etc. (\$42,531,887):

- Adult Cerebral Palsy Inst. of Metro, 157,199; Ajax Municipal Housing Corporation, 317,329; Algoma Residential Co-operative Inc., 100,552; All Saints Homes for Tomorrows Soc., 85,911; Almonte Community Development Corp., 88,587; Alpha-Court Non-Profit Housing Corp., 32,000; Amherstburg Co-operative Homes Inc., 80,185; Anchorage Homes Services & Initiative, 40,045; Ann Marie Hill Co-operative, 55,263; Anselma House, 37,813; Appanea Wynds Non-Profit Housing, 52,221; Arbour Village Cooperative Homes Inc., 144,719; Arkona Lions Non-Profit Housing Inc., 92,677; Ashner Christian Seniors Inc., 57,500; Ashwood Co-operative Homes Inc., 124,332; Athens & District Housing Corp., 40,148; Auberge/Sedna Women's Shelter, 64,690; Aurora Village Co-operative Inc., 45,633; Aylmer Mennonite Community, 33,036;
- Banbury Cross Housing Co-op Inc., 100,944; Bancroft Bible Chapel Non-Profit, 59,040; Barrie Mun. Non-Profit Housing Corp., 374,650; Bastard & South Burgess Non-Profit, 70,251; Beendigan Inc., 35,300; Belleville Emmanuele Residences, 53,325; Belleville Non-Profit Housing Corp., 31,714; Belmore Non-Profit Housing Corp., 34,400; Bethany Co-opeative Homes Inc., 64,450; Bethel Seniors Apt. Sarnia Inc., 156,158; Bethlehem Housing Project, 55,579; Better Canada Homes Non-Profit Corp., 50,733; Better Living Residential Co-op, 64,789; Bonaventure Place Housing Co-op, 96,100; Borilia Co-operative Homes Inc., 247,206; Bracebridge Munic. Non-Profit Hsg., 154,115; Branch #133 Legion Villa Inc., 123,820; Brantford Municipal Non-Profit Hsg. Co., 77,336; Brooks Co-operative Homes Inc., 30,233;
- Cambridge Non-Profit Housing, 33,910; Canada Mortgage & Housing Corp., 1,012,103; Canadian Foresters Project (Eastern), 38,801; Canadian Mental Health Association, 59,640; Cardinus Housing Co-operative, 197,733; Casselman Non-Profit Hsg. Corp., 60,996; Castle Arms Non-Profit Apartment, 111,250; Castlegreen Co-op Incorporated, 40,811; Centre D'Acceuil Jurgel Forget, 78,509; Centre Ste-Therese, 37,605; Centretown Citizens Corporation, 82,806; Chatham Hope Inc., 148,014; Chelsea Green Home Society, 234,622; Cheshire Homes of London Inc., 72,688; Chinese Community Association, 38,104; Church of the Atonement (Alderwood), 82,232; City of Hamilton Municipal Non-Profit, 285,498; City of Ottawa Non-Profit Hsg. Corp., 4,002,724; City of Thunder Bay Non-Profit Housing Corp., 459,952; City of Timmins, 63,617; City of Toronto Non-Profit Housing, 1,668,014; City of Windsor, 88,288; Clairvue Housing Co-operative Inc., 181,985; Clifford Housing Corp., 30,150; College Green Co-operative Homes, 345,333; Columbus Club of Fort Frances, 48,500; Columbus Club of Sault Ste. Marie, 80,493; Columbus Estates of Chatham Inc., 253,880; Community Works Non-Profit Housing, 165,843; Copernicus Lodge & CMHC., 120,838; Corktown Co-operative Homes Inc., 45,000; Cypriot Homes of Kitchener, 36,420;
- Dalhousie Non-Profit Housing Co-op; 130,870; David B. Archer Co-operative & CMHC, 37,522; Dorothy Klein Seniors Housing, 39,352; Drumbo Seniors Non-Profit Housing, 55,400; Dryden Municipal Non-Profit Housing, 83,296; Dundas Valley Non-Profit Housing, 77,903; Durham Region Non-Profit Housing, 326,579;
- E.F.B.C. Non-Profit Housing Corp., 153,165; East Region Cooperative Homes, 98,045; Edenwood Seniors Village Inc., 36,550; Ellwood House Inc., 32,750; Embro Seniors Housing Corporation, 79,640; Emily Stowe Shelter For Women, 70,323; Emmanuel Village Non-Profit Homes, 67,891; Espanola Non-Profit Housing Corp., 289,967; Estonian Relief Committee, 64,310; Evangel Hall Non-Profit Hsg., Corp., 48,000;
- Fairview Mennonite Homes Inc., 45,024; Fairview Place-Peel Non-Profit Hsg., 88,301; Finch & District Non-Profit Housing, 59,384; First Place Hamilton Sr. Citizen, 59,440; Flinders Place Fort Frances, 35,453; Frontier's Foundation (Operation), 418,248; Fort Erie Municipal Non-Profit, 30,100; Fort William Legion Branch #6 Hsg., 49,816; Fred Victor Mission, 230,275;
- Gananoque Housing Authority Inc., 43,465; Genesis Housing Co-operative Inc., 85,535; Genesis Place Non-Profit Corp., 37,440; Gilzean's Creek Housing Co-operative, 146,472; Glencoe District Lions Club, 38,250; Glengary Non-Profit Housing Corp., 45,327; Gloucester Non-Profit Housing Corp., 70,000; Golden Age Manor Inc., 33,871; Goldlist Property Management, 57,507; Goldridge Co-operative Homes Inc., 39,004; Gore Bay Non-Profit Housing Corp., 62,112; Grace Retirement & Community Ent., 75,607; Gravenhurst Non-Profit Housing Corp., 86,970;
- Habitat Boreal Inc., 161,434; Haliburton Community Hsg. Corp., 139,731; Hamilton East Kiwanis Non-Profit, 87,318; Hamilton Jewish Home for the Aged, 38,789; Heathercross Charitable Foundation, 49,100; Heimatof Retirement Home Inc., 49,300; Hellenic Home for the Aged Inc., 219,312; Heritage Green Senior Citizens, 84,051; Hiatus House, 47,900; Hillside Place-Peel Non-Profit, 156,888; Holy Cross Villa of Thunder Bay, 153,687; Homes First Society, 213,614; Homes Unlimited London Inc., 456,999; Hoskins Housing Co-operative Inc., 30,071; Houselink Community Homes, 362,002; Hugh Garner Housing Co-

MINISTRY OF HOUSING — Continued

operative Inc., 66,450;

Ingamo Family Homes, 71,018; Innstead Co-operative Inc., 49,381; Inter Faith Homes Corporation, 48,143; Italian Canadian Benevolent Seniors, 294,644;

Jaycees Brantford Non-Profit Homes, 360,000; John Garland Martingrove Housing, 233,095;

- Kapuskasing Municipal Non-Profit, 48,492; Kay Bee Seniors Non-Profit Housing, 39,794; Keewatin Non-Profit Housing Corp., 32,274; Kenora Municipal Non-Profit Housing, 381,014; Killaloe & District Housing Inc., 68,356; Kimroy Grove Co-op Homes Inc., 38,137; Kingston Friendship Homes Inc., 60,544; Kitchener Housing Inc., 80,642; Kitchener-Waterloo YMCA, 115,608; Knox Oakville Non-Profit Homes, 52,311; Kristus-Darzs Home for the Aged, 73,731;
- Liura (Hamilton) Association, 248,581; La Co-operative D'Habitation, 65,843; La Corporation De Logement De Rocel, 70,613; La Paz Co-operative Homes Inc., 85,500; La Place Saint-Laurent, 136,473; La Residente La Joie A Dut Non-Proft, 195,239; La Society Nolin De Sudbury Inc., 32,300; La Verendrye Non-Prof Supp. Hsg. Corp., 91,443; Lakehead Christian Senior Citizen, 151,013; Lancaster & District Non-Proft, 32,256; Leamington Municipal Non-Proft, 113,329; Legion Village — 96 Seniors Residence, 50,275; Leta Brownscombe Co-operative Homes, 55,514; Lindsay Non-Proft Housing Corp., 380,287; Lion's Club of S.S. Marie Housing, 91,521; Logement A But Non-Lucratif Dela, 188,750; London Multicultural Housing Corp., 74,300; London Polonia Towers Inc., 89,183; London Second Stage Housing 47,028; Longueil/L'Orignal Municipal Non-Proft, 60,254; Los Andes Housing Co-operative, 61,685; Loughborough Housing Corporation, 43,860; Lucan Community Non-Profit Apt. Corp., 50,330; Lutheran Social Serv's (Owen Sound), 149,531;
- Maisons Co-operative St. Jac. Inc., 34,010; Manitouwadge Family Housing II, 61,729; Manitouwadge Municipal Non-Profit, 252,898; Maple Glen Housing Co-op Inc., 115,975; Marmora District Non-Profit Housing, 39,075; Masarykpown Non-Profit Residences, 81,286; Metro Toronto Housing Co. Ltd., 1,501,948; Metropolitan Toronto Association FO, 187,845; Mimico Co-operative Homes, 132,000; Montecassino Senior Citizen's Apt., 33,000; Moonstone Co-operative Homes, 114,364; Mutually Assisting Residential, 124,234;
- Nainstay Group Home, 74,429; Napanee Housing Corporation, 59,184; National Council of Jewish Women, 227,549; Nellie's Hostel for Women, 36,156; Nepean Housing Corporation, 153,029; New Haven Manor-Peel Non-Profit, 80,501; New Liskeard Non-Profit Hsg. Corp., 32,305; Newcan Homes Inc., 60,170; Niagara Neighbourhood Housing, 83,264; North Bay Municipal Non-Profit, 162,186; North Yorkers For Disabled Persons, 38,920;
- Oakville Community Homes Inc., 54,796; Onaping Falls Municipal Non-Profit, 30,743; Opeongo Non-Profit Community, 65,771; Orillia Legion — Branch 34, 60,397; Oshawa YWCA, 33,612; Ottawa Vietnamese Non-Profit, 36,537; Owen Sound Municipal Non-Profit, 46,000;
- Pam Gardens Non-Profit Hsg. Inc., 232,372; Parkview House Co-operative, 128,550; Parkview Village Retirement, 138,803; Parkway Co-operative Homes Inc., 164,985; Parry Sound Friends, 39,119; Parry Sound Non-Profit Housing, 45,436; Participation Projects Sudbury & Dist., 76,034; Peel Cheshire Home Brampton Inc., 39,691; Peel Non-Profit Housing Corp., 708,245; Pentecostal Benevolent Association, 40,814; Physically Handicapped Adult Res. Assn., 116,888; Polish Canadian Centre Windsor Assn., 49,196; Portuguese Centre of Kitchener, 44,576; Prism Co-operative Homes Inc., 133,698; Project 441 Non-Profit Hsg. Corp., 31,185;

Quarry Co-operative & CMHC, 45,689; Rakoczi Villa, 351,229;

- Red Rock Municipal Non-Profit, 52,920; Redlake Municipal Non-Profit, 57,818; Regional Mun. of Durham Non-Profit, 81,514; Residence Richelieu, 77,554; Residences Mutuelles (Legion 225) I, 31,717; Rexdale Presbyterian Senior Citizen, 34,571; Riverdale Housing Action Group, 74,113; Rosetown Municipal Non-Profit, 175,586;
- Saint Luke's Dixie Senior Residence, 165,707; Saint Mark's Presbyterian Church, 40,000; Sampaguita Fillipino Village of, 149,539; Sandhills Co-operative Homes Inc., 57,190; Saoershe Co-operative Homes Inc., 33,150; Sarsfield Cumberland Housing Corp., 50,822; Scarborough Heights Co-operative, 45,500; Senior Citizens Apartment Ltd., 35,000; Seven Maples Housing Co-op Inc., 82,622; Shade's Mills Housing Co-op, 30,365; Shebelith Inc., 52,458; Shirley Samarco House, 49,932; Simcoe Municipal Non-Profit Housing, 55,117;

MINISTRY OF HOUSING — Continued

Sionito Community Dev. Corp., 87,115; Slavonia-Croation Non-Profit Homes, 97,902; Sobriety House Inc., 72,901; Sons of Italy (Hamilton), 283,217; South Common Court-Peel Non-Profit, 88,443; South Crosby Non-Profit Housing, 57,840; South Niagara Gateway Family Homes, 31,600; Spruce Lodge Municipal Non-Profit, 84,624; St. Andrew Thomas Senior, 50,926; St. Clair O'Connor Community Inc., 148,086; St. Demitrius (Ukranian Catholic) De, 170,428; St. George Court Non-Profit Housing, 97,000; St. Isidore Non-Profit Housing Corp., 38,585; St. Joseph's Non-Profit Housing Corp., 92,302; St. Martin's Centre, 30,526; St. Matthews Bracondale House, 169,563; St. Thomas Elgin Assoc. for the Mentally Retarded, 31,225; St. Vladimir's Russian Residence Inc., 207,492; Staanworth Munic. Non-Profit Hsg. Corp., 79,366; Stoney Creek Municipal Non-Profit, 211,095; Strathoroy and Dist. Christian, 38,256; Street Haven at the Crossroads, 70,921; Sts. Peter and Paul Ukranian, 294,876; Sturgeon Falls Municipal Non-Profit, 566,609; Sudbury Finnish Resthome Society, 56,726; Sunshine Non-Profit Homes Inc., 43,970; Superiorview Housing Co-operative, 87,108; Supportive Housing Coalition, 997,162;

- Tamarack Co-operative Housing Inc., 57,521; Tannenhof Co-op, Homes, 49,961; The Moosonee Non-Profit Housing, 97,712; The Reena Foundation, 71,301; The Toronto Christian Resource Centre, 147,571; Throne View Co-operative Homes Inc., 181,434; Thorold Municipal Non-Profit, 106,432; Thurlow Housing Corporation, 43,433; Tillsonburg Housing Co-operative, 49,870; Tillsonburg Non-Profit Hsg. Corp., 34,525; Timmins Handicapped Residence Action, 64,164; Toronto Lithuanian Senior Citizens, 180,787; Town of Blind River Non-Profit; 51,838; Town of Haldiman Non-Profit Housing, 103,241; Town of Hearst Non-Profit Hsg. Corp., 252,124; Town of Sioux Lookout Non-Profit Hsg. Corp., 30,964; Township of Osgood Non-Profit, 63,967; Township of Roxborough Non-Profit, 137,850; Trenton Memorial Lodge, 99,050; Trenton Non-Profit Housing Corp., 89,624; Twp. of Goulbourn Non-Profit Hsg., 46,275;
- Ukranian Non-Profit Homes Corp. of, 30,339; Ukranian Senior Citizens Complex, 42,700; Upper Canada Lodge, 170,467; Urca Housing Corporation, 67,568;
- Victoria Park Community Homes Inc., 169,271; Villa Luso Non-Profit Housing Corp., 225,159; Villa Ottman, 264,500; Village Lifestyles Non-Profit, 206,738; Village of Plantagenet Housing, 40,284;
- Wallaceburg Municipal Non-Profit, 60,250; Waterloo Region Non-Profit Housing, 69,626; Webbwood Municipal Non-Profit Hsg., 75,748; West Carleton Non-Profit Housing, 160,363; West Nepean Ecumenical Residential, 34,277; Westwood Place Co-operative Home, 97,998; White Oak Heritage Housing Co-op., 276,341; Widworthy Charitable Foundation 75,370; Wilcox Creek Co-operative Homes Inc., 36,000; William Punnett Housing Co-Op., 46,768; Williamsburg Non-Profit Hsg. Corp., 69,992; Winchester Non-Profit Residential, 40,724; Windsor Coalition for Development, 36,517; Windsor Municipal Non-Profit, 388,808; Windsor-Essex County Family YMCA, 65,300; Winona Housing Co-operative, 118,128; Wonderland Non-Profit Housing Corp., 40,250; Woodgreen Community Housing Inc., 103,566; Woodrose Co-operative Homes, 144,153; Woodstock Non-Profit Housing Corp., 100,535; Woodsworth Housing Co-operative Inc., 39,021;
- YMCA of Metro Toronto, 89,867; Yule Manor Co-Operative Homes Inc., 404,997; 442534 Ontario Inc., 166,692.

Others (\$42,625,824):

Home Owners in Unorganized Territories, 245,087; Home Planning Advisory Service, 79,805; Home Sharing Program, 572,827; Housing Modifications for Disabled Persons, 816,394; Intergovernmental Committee on Urban and Regional Research, 98,045; International Year of Shelter for the Homeless 1987, 255,286; Municipal Building Profile Program, 128,000; Municipal Building Regulations Improvement, 359,050; Seniors Retirement Community Demonstration, 422,000; Seniors Equity Co-ownership Demonstration, 52,000; Ontario Rental Conversion Loans, 19,005,925; Ontario Rental Supply Program, 6,541,150; Ontario Low Rise Rehabilitation Program, 14,050,255.

Accounts under \$30,000 - 6,604,512.

Less: Recoveries from Ontario Housing Corporation (\$21,180,679): Financial and Administrative Services, 11,713,579; Social Housing Programs Administrative Services, 9,467,100.

Ontario Housing Corporation (\$175,211,988):

Subsidies in the form of contributions to Ontario Housing Corporation to finance its operations (\$175,211,988).

 Total Other Payments
 281,501,427

PUBLIC ACCOUNTS, 1987-88

MINISTRY OF HOUSING — Concluded

Statutory (\$37,623)

Minister's Salary (\$28,743)

	April 1 to September 28, 1987 September 29, 1987 to March 31, 1988	14,214 14,529	
Parliamentary Assistant's Salary (\$8,880)			
M. Bossy	April 1, 1987 to March 31, 1988	8,880	

Summary of Expenditure

Voted		
Salaries and Wages	43,984,000	
Employee Benefits	5,486,872	
Travelling Expenses	2,367,579	
	281,501,427	
		333,339,878
Statutory		37,623
Total Expenditure, Ministry of Housing		\$333,377,501

MINISTRY OF INDUSTRY, TRADE AND TECHNOLOGY

Hon. M. Kwinter, Minister Hon. H. O'Neil, Minister

DETAILS OF EXPENDITURE

Voted

Salaries and Wages (\$22,889,823)

Temporary Help Services (\$816,626): Management Board of Cabinet, 438,851; Accounts under \$30,000 - 377,775.

Employee Benefits (\$3,426,583)

- Payments to the Treasurer of Ontario re: Canada Pension Plan, 260,276; Group Insurance, 46,985; Supplementary Health and Hospital Plan, 129,674; Long Term Income Protection, 182,011; Ontario Health Insurance Plan, 299,582; Public Service Superannuation Fund, 1,205,740; Superannuation Adjustment Fund, 203,142; Unemployment Insurance, 453,545; Dental Plan, 106,297;
- Other Benefits Attendance Gratuities, 49,875; Maternity Leave Allowance, 40,202; Death Benefits, 8,409; Incentive Pay. Option 1, 125,231; Incentive Pay. Option 2, 23,865; Miscellaneous Employee Benefits, 2,583; Severance Pay, 282,533.

Workers' Compensation Board, 6,633.

Travelling Expenses (\$2,770,268)

Hon. Monte Kwinter, 12,010; Hon. H. O'Neil, 2,780; R. Ferraro, 7,757; P. J. Lavelle, 29,353; J. Adair, 9,946; F. S. Airey, 9,536; H. E. Alexander, 7,641; G. Angst, 7,446; J. R. Ardagh, 11,306; T. Armstrong, 53,793; D. S. Barrows, 13,244; F. Bayer, 12,009; S. Bene, 25,222; D. Benfield, 18,287; J. B. Blanchard, 17,472; D. Bond, 22,940; C. Boynton, 7,318; A. Bronskill, 7,561; D. Brooks, 8,656; J. S. Brown, 20,975; S. E. Bruce, 14,425; E. Calisi, 16,918; R. H. Carr, 10,363; P. L. Carriere, 6,070; D. O. Chamberlain, 6,604; S. Chan, 13,036; S. Chen, 10,579; D. Cooper, 42,160; D. R. Counsell, 18,730; N. Coxall, 21,024; R. Decent, 21,694; L. Delagran, 8,034; G. Desjardins, 9,854; C. Dickson, 9,586; T. Dodds, 6,002; J. B. Donoghue, 9,010; H. L. Duerr, 25,157; G. C. Elsey, 6,042; M. J. Faulds, 12,217; V. Fountain 22,159; P. Frank, 10,235; J. W. Fulton, 10,282; R. M. Garcia, 18,821; G. R. Gibson, 19,382; R. Fleming, 6,905; D. Girvin, 7,171; D. M. Grant, 8,769; R. J. Halfnight, 36,061; K. Harris, 36,130; B. M. Hildebrand, 16,836; R. C. Howard, 20,173; W. R. Jamieson, 9,311; D. G. Jure, 31,912; D. Kanter, 18,016; R. Khawly, 40,406; P. Klopchic, 16,299; J. G. Kurys, 11,049; R. Lapalme, 8,862; R. E. Latimer, 18,742; F. P. Le Scouarnec, 8,193; W. G. Long, 11,089; S. Macdonald, 7,653; C. J. MacFarlane, 24,424; D. McArthur, 14,382; R. McCague, 8,861; J. D. McClure, 26,819; P. R. McDonald, 9,027; S. McGrory, 21,267; K. W. McLellan, 13,863; D. H. McNaughton, 12,584; G. More, 6,023; J. S. Motta, 7,208; L. Perry, 8,856; H. Pilot, 7,931; M. Purchase, 7,276; J. Radwanski, 8,634; D. Redgrave, 16,359; N. T. Rolfe, 6,776; K. Rosenberg, 10,461; R. C. Sawchuk, 7,916; F. A. Sheehy, 14,125; R. S. Shelley, 8,737; F. Simpkins, 9,219; S. Singh, 32,124; B. Siskind, 9,745; H. S. Skinner, 6,479; R. Smart, 27,439; W. Stothers, 28,657; J. D. Thompson, 20,331; D. B. Tully, 12,191; B. Valois, 6,284; E. Vita-Finzi, 14,071; M. Vokes, 18,598; A. Wahba, 23,656; M. F. Walmsley, 10,366; T. Wells, 31,353; J. Wessinger, 10,954; T. B. Wickens, 8,742; B. B. Williams, 27,597; A. B. Wilson, 9,643; H. Wilson, 6,247; H. Wong, 22,333; P. Wong, 37,273; Accounts under \$30,000 - 1,188,224.

Other Payments (\$176,193,582)

Materials, Supplies, etc. (\$34,195,623):

A R A Consultants, 64,549; Ainsworth Press Ltd., 44,050; Air Canada, 601,656; Alpha Graphics, Ltd., 107,977; Anderson Advertising, 495,735; Arenburg Consultants Ltd., 85,354; Argent Mechanical Ltd., 139,768; Arthur D. Little of Canada Ltd., 33,150; Artistic Stationery Co. Ltd., 90,395; Atkinson Tremblay & Assoc. Inc., 59,123; Bell Canada, 497,800; Blake, Cassels & Graydon, 171,561; Bond Pacific Davis Estate Management, 43,760; Bradbury, Tamblyn & Boorne Ltd., 116,843; Business Computer Centre Inc., 39,202; Cahners Exposition Group, 31,002; Canada Consulting Group Inc., 768,329; Canada Post Corp., 216,847; Canadian Embassy, Washington, 51,842; Canadian Marketing Group Ltd., 218,257; Carleton University, 30,900; CNCP Telecommunications, 47,810; Complete Computer Centre Inc., 75,133; Computerland, 1,399,497; Computerland Hibiya, 35,825; Concord Graphics Inc., 128,187; Coopers & Lybrand, 35,675; Coppee Company (G.B.) Ltd., 122,042; Creative Affairs, 314,633; Cross & Brown Construction Corp., 571,851; Data Terminal Mart, 95,187; Del/Charters Litho Inc., 83,450; Dosho Printing

MINISTRY OF INDUSTRY, TRADE AND TECHNOLOGY - Continued

Co., 33,730; Dun & Bradstreet Canada Ltd., 41,722; Dynamic Custom Equipment Ltd., 51,806; Efantis, E. Mia, 40,947; Embarcadero Center Inc., 69,787; Empire Blue Cross/Blue Shield, 34,761; Entree Computer, 59,400; Escoffier Society of Toronto, 35,641; Espie Islington Printing Ltd., 145,593; Festival of Canadian Fashion, 46,566; File Mart Inc. (The), 58,892; Four Seasons Hotel, 70,079; Franklin Property Co., 72,493; Global Desk Concepts, 50,067; Global Upholstery Co. Ltd., 31,079; Globe Graphic Communications Inc., 96,699; Grey, Clark, Shih & Assoc. Ltd., 50,582; Hickman & Kerr Public Affairs Ltd., 31,699; Hogan & Hartson, 329,610; Hope & Flower BP Partnership, 82,558; Hori-Mazwillik International Inc., 113,365; IBM Canada Ltd., 512,155; Innovation Ontario Corporation, 33,207; Intercity Papers Ltd., 55,413; Interocean Management Corp., 46,382; Interspace Limited, 85,031; Intertask Ltd., 165,502; Japan Electronics Show Society, 46,200; Jet Tour Inc., 35,000; Jiangsu Exhibit Partnership, 382,369; Kadoke Display Ltd., 173,887; Kaihatsu Design Co. 106,525; Katsuhide Irone & Fimiko Isomura, 145,200; Key Publishers Co. Ltd., 80,440; Kokusai Denshin Denova K.K., 85,584; Lang Michener Lash Johnston, 37,985; Laserlite Inc., 43,350; Laventhol & Horwath Management Consultants, 40,000; Lynx Technical Services Ltd., 102,388; Mackinnon-Moncur Ltd., 135,387; Magma Systems, 85,956; Management Science America Inc., 310,560; Manhattan Office Products Inc., 42,716; Manpower Japan Co. Ltd., 32,572; Marketech Int'l Services, 35,058; Martech Systems Inc., 50,837; McAinsh & Co. Ltd., 107,818; McKim Advertising Ltd., 886,604; McMaster University, 32,650; MCW Computers Ltd., 381,209; Meti Telecommunication, 44,650; Metro Toronto Convention Centre, 46,931; MICA Management Centre Inc., 46,224; Micro People, 137,980; Min. of Attorney General, 760,619; Min. of Government Services, 2,300,677; Min. of Management Board, 194,930; Min. of Transportation and Communications, 56,412; Movers International, 91,237; MSA Canada Limited, 107,680; Northern Telephone Ltd., 30,150; Office Equipment Co of Canada, 45,740; Omnicom Professional Language Services Ltd., 31,382; Ontario, Canada-Jiangsu China Science & Technology Centre, 33,969; Oversea Courier Service, 31,492; PCananda Systems Inc., 190,118; Pilorusso Research Associates Inc., 34,995; Pitney Bowes, 52,807; Polyglot Translations Ltd., 42,040; Private Label Expo Inc., 32,962; Prospectus, 85,467; Purolator Courier Ltd., 38,540; Queen's Courier Inc., 37,572; Queen's University, 30,900; R. M. Bradley & Co., 107,517; R.S.M. Services, 34,726; RBW Graphics, 37,340; Receiver General for Canada, 187,455; RMRS System, 70,000; Ryerson Polytechnical Institute, 32,450; Sage Realty Corp., 324,494; Saint Joseph Printing Ltd., 121,064; Scott Computer Leasing Inc., 56,674; Skyline Displays, 60,802; Stevenson Kellogg Ernst & Whinney, 63,332; Sutton Place Hotel, 47,267; Tab Products of Canada, 41,438; Teikou Hotel, 84,412; Tempstaff Kabushiki Kaisha, 32,063; Thompson Ahern & Company Ltd., 44,996; Thorn Press Ltd., 31,518; TNT Skypak Inc., 46,639; Training Ground Inc., 79,500; Unilink, 113,155; University of Ottawa, 32,450; University of Waterloo, 38,040; University of Western Ontario, 46,000; University of Windsor, 33,100; Vickers & Benson Companies Ltd., 861,600; Viscom Ltd., 315,194; Wemping Company Limited, 56,279; VMS Realty, 117,380; Woods Gordon, 45,420; World Trade Centre Building Inc., 230,734; Xerox Canada Inc., 221,786; York Litho Ltd., 45,050; York University, 32,450; Accounts under \$30,000 - 15,311,269.

Less: Recoveries from other Ministries (\$1,955,896): Skills Development, 1,955,896.

Foreign Service Allowances (\$1,932,506):

Adair, J., 23,166; T. Armstrong, 269,926; C. Arnston, 32,547; D. Benefield, 63,069; J. B. Blanchard, 54,790; D. Bond, 186,556; J. Brady, 51,897; D. Brooks, 42,948; R. H. Carr, 27,886; A. Clarkson, 1,541; D. E. Cooper, 72,010; D. R. Counsell, 37,487; M. Deacon, 20,224; C. Dickson, 14,800; J. B. Donoghue, 56,240; J. Emslie, 1,256; P. Frank, 41,209; T. Gain, 2,658; R. C. Howard, 63,497; G. Hutchison, 42,496; R. Khawly, 79,383; S. MacDonald, 32,731; G. MacNeil, 31,716; T. R. Mason, 44,345; R. McCague, 148,174; K. Richter, 16,242; D. G. Ritchie, 18,848; R. C. Sawchuk, 17,386; R. S. Shelley, 33,947; R. H. Smart, 112,561; W. G. Stothers, 107,527; E. Vita-Finzi, 38,951; D. Walker, 41,469; T. L. Wells, 34,265; B. B. Williams, 45,223; A. B. Wilson, 17,262; H. Wong, 4,990; P. Wong, 1,283.

Grants, Subsidies etc. (\$139,848,599):

Disaster Relief Fund (\$3,396).

Special Grants in Support of Industry and Trade Development (\$76,525).

Hamilton Business Advisory Centre (\$40,000).

Community Small Business Centres (\$1,827,887):

City of Brantford, 146,095; Community Small Business Centre of Waterloo Region, Inc., 417,992; Eastwinds Small Business Centre Inc., 153,065; Kanata Enterprise Centre, 139,591; Kanata Enterprise Corporation, 117,990; Le Becentenaire de Cornwall, Bicentennial Corp., 104,584; Learning Enrichment Foundation,

MINISTRY OF INDUSTRY, TRADE AND TECHNOLOGY - Continued

224,200; London Community Small Business Centre Inc., 190,000; Northwest Enterprise Centre Confederation College, 284,370; Toronto Economic Development Corp., 50,000.

Ontario Research Foundation (\$4,376,000).

Capital Equipment (\$676,000):

Ontario Research Foundation Sheridan Park Research, 676,000.

General (\$3,700,000):

Ontario Research Foundation Sheridan Park Research, 3,700,000.

Ontario Technology Centres (\$15,331,569):

Operating (\$11,772,965):

Ontario Centre for Microelectronics, 2,244,000; Ontario Centre for Advanced Manufacturing, 4,078,651; Ontario Centre for Automotive Parts Technology, 2,213,000; Ontario Centre for Farm Machinery & Food Processing Technology, 2,605,524; Ontario Centre for Resource Machinery Technology, 631,790;

Capital Equipment (\$484,973):

Ontario Centre for Microelectronics, 41,000; Ontario Centre for Advanced Manufacturing, 317,043; Ontario Centre for Farm Machinery and Food Processing Technology, 55,919; Ontario Centre for Resource Machinery Technology, 44,011; Accounts under \$30,000 - 27,000.

Investment (\$3,073,631):

Ontario Centre for Resource Machinery Technology, 3,073,631.

Bio.-Technology Development (\$300,030).

Ontario Development Corporation, 300,030.

Innovation Centres (\$2,092,000):

Canadian Enterprise Innovation Centre – Queen's University, 100,000; Candore College Innovation Centre, 100,000; Centennial College of Applied Arts and Technology, 100,000; Durham College Innovation Centre, 100,000; Georgian Innovation Centre, Georgian College, 100,000; Humber College Innovation Centre, 100,000; Lakehead University Innovation North, 100,000; Laurentian University, 117,000; Niagara College Innovation Centre, 100,000; Queen's University Innovation Centre, 100,000; Ryerson Innovation Centre Ryerson Polytechnical, 100,000; Sault Ste. Marie – Algoma Innovation Centre, 100,000; Seneca College, 100,000; Sheridan College Innovation Centre, 50,000; University of Applied Arts and Technology, 50,000; University of Guelph Innovation Centre, 100,000; University of Vestern Ontario Quality Assurance Centre, 100,000; University of Western Ontario Quality Assurance Centre, 100,000; University of Windsor Innovation Centre, 75,000; York University, Innovation York, 100,000.

Trade Expansion Fund (\$575,149).

Grants for Export Development (\$309,501).

Grants in Support of Sector Development (\$69,600).

Grant to the Canada Opportunities Investment Network (\$40,000)

Grant to Jiangsu Centre (\$126,488).

Grant to Junior Achievement (\$331,000).

Centre for Manufacturing Studies (\$1,672,300): Capital (\$1,052,500): Sir Sanford Fleming College, 1,052,500.

Operating (\$619,800): Sir Sanford Fleming College, 619,800.

Grant to Municipal Secretariat for '88 Toronto Summit (\$500,000).

PUBLIC ACCOUNTS, 1987-88

MINISTRY OF INDUSTRY, TRADE AND TECHNOLOGY - Continued

Ontario Development Corporation (\$14,228,232): Contribution to Ontario Development Corporation to finance its operations, 10,414,443; Guarantees Honoured, 2,857,462; Interest Incentive, 956,327.
Northern Ontario Development Corporation (\$1,993,138): Contribution to Northern Ontario Development Corporation to finance its operations, 1,350,359; Guarantees Honoured, 52,779; Interest Incentive, 590,000.
Eastern Ontario Development Corporation (\$3,376,340): Contribution to Eastern Ontario Development Corporation to finance its operations, 1,259,598; Guarantees Honoured, 1,742; Interest Incentive, 2,115,000.
Innovation Ontario Corporation (\$9,593,204): Contribution to Innovation Ontario Corporation to finance its operations, 9,593,204
Other Transactions (\$27,250,991): Special Industrial Assistance Repayable Grants (\$25,954,304): Ontario Development Corporation, 25,954,304.
Automotive Parts Investment Fund Repayable Grants (\$899,497): Ontario Development Corporation, 899,497.
 Trade Expansion Fund Repayable Grants, (\$397,190): Congas Engineering Canada Ltd., 50,000; Education Systems Technology Canada Inc., 39,585; Fenco Engineers Inc., 37,816; Pannell Kerr Forster, Campbell Sharp Management Consultants, 33,790; Syntronics Ventures Inc., 49,085; Accounts under \$30,000 - 186,914.
Loans and Advances (\$55,952,103): Loans for Automotive Parts Investment Fund, 5,097,149; Loans — Special Industrial Assistance, 50,854,954.
Total Other Payments 176,193,583
Statutory (\$55,752,626)
Minister's Salary (\$28,743)
Hon. Monte Kwinter September 30, 1987 to March 31, 1988 14,372 Hon. H. O'Neil April 1, 1987 to September 29, 1987 14,371
Parliamentary Assistant's Salary (\$8,880)
R. Ferraro
Advances to the Ontario Development Program (\$30,803,507)
Loan Program
Advances to the Northern Ontario Development Program (\$13,859,842)
Loan Program
Advances to the Eastern Ontario Development Program (\$11,051,654)
Loan Program

PUBLIC ACCOUNTS, 1987-88

MINISTRY OF INDUSTRY, TRADE AND TECHNOLOGY - Concluded

Summary of Expenditure

Voted	
Salaries and Wages 22,889,823	
Employee Benefits	
Travelling Expenses 2,770,268	
Other Payments	
Statutory	205,280,256 55,752,626
Total Expenditure, Ministry of Industry, Trade & Technology	\$261,032,882

. . . .

MINISTRY OF INTERGOVERNMENTAL AFFAIRS

Hon. David Peterson, Minister

DETAILS OF EXPENDITURE

Voted

Salaries and Wages (\$3,398,656)

Temporary Help Services (\$143,773): DGS Group, 37,645; Management Board of Cabinet-Go-Temp, 52,518; Accounts under \$30,000 - 53,610.

Employee Benefits (\$572,793)

- Payment to the Treasurer of Ontario re: Canada Pension Plan, 38,490; Dental Plan, 15,111; Group Insurance, 6,472; Long Term Income Protection, 20,134; Ontario Health Insurance Plan, 35,641; Public Service Superannuation Fund, 261,150; Superannuation Adjustment Fund, 29,375; Supplementary Health and Hospital Fund, 16,477; Unemployment Insurance, 66,365.
- Other Benefits Maternity Leave Allowance, 4,185; Severance Pay, 75,078; Voluntary Exit Option, 11,195; VDT Eye Examination, 35.

Payment to other Ministries, Accounts under \$30,000 - 14,952.

Less: Recoveries from other Ministries, Accounts under \$30,000 - 21,867.

Travelling Expenses (\$341,149)

Hon. D. Peterson, 5,894; J. Cordiano, 668; G. Posen, 8,042; D. Cameron, 5,320; J. Carson, 6,312; G. Jones, 6,066;
T. R. MacDonald, 6,050; D. P. Morel, 17,739; L. Ratnik, 9,604; J. Riopel, 8,648; U. Schweneke, 9,938; D. W. Stevenson, 27,066; A. Szende, 10,546; G. Venner, 6,873; Accounts under \$6,000 - 212,383.

Other Payments (\$4,876,801)

Materials, Supplies, etc. (3,077,459):

Beaver Food Ltd., 67,283; Bell Canada, 34,492; Cabinet Office, 38,214; Creative Affairs, 55,529; Entre Computer Centre, 82,187; Harbour Castle Westin Hotel, 39,711; Henry Birks and Sons Ltd., 43,672; King Edward Hotel, 34,062; Kodak Canada Inc., 41,375; McKim Advertising Ltd., 93,133; Metro Toronto Convention Centre, 104,201; Ministry of Government Services, 249,242; Ministry of Tourism and Recreation, 33,175; Ministry of Industry and Trade, 491,304; Optimum, 44,755; Rosedale Livery Ltd., 37,544; Royal Canadian Legion, 30,140; Royal York Hotel, 53,808; Sightlines Productions Ltd., 52,725; Sutton Place Hotel, 70,758; The D. Pike (Ontario) Company Ltd., 87,484; Trillium Restaurants, 33,772; Versatile Computer Products, 84,586; Accounts under \$30,000 — 1,265,889.

Less: Recoveries from other Ministries (\$91,582): Ministry of Education, 43,297; Accounts under \$30,000 --- 48,285.

Hospitality (\$400,798):

- Administrative Sciences Association of Canada, International Conference, Lunch, 2,500; American Legion of Canada's 63rd Department, Dinner, 1,709; Annual General Meeting of the Association of Administrative Assistants, Dinner, 1,250; Arts and Cities Implementation Meeting, Luncheon, 1,476; Association of Canadian Community Colleges 1987 Conference, Banquet, 3,500.
- Beta Sigma Phi 1987 Convention, Reception, 2,000; Biennial Convention of the War Pensioners of Canada, Dinner, 2,500; Blue Knights Ontario Chapter IV Inc., Annual International Convention, Banquet, 4,000.
- Canadian Angus and Canadian Shorthorn Associations, Banquet, 3,000; Canadian Association of Broadcasters Hall of Fame, Luncheon, 1,500; Canadian Association of Physical Anthropologist, Annual Convention, Banquet, 700; Canadian Association of Young Political Leaders, Dinner, 520; Canada Blind Sports Association 1987, National Goalball Championships, Award Banquet, 1,800; Canadian Community Education Association Conference, Luncheon, 4,000; Canadian Cultural Society for the Deaf Conference, Dinner, 2,500; Canadian Evaluation Society, National Annual Conference, Luncheon, 2,500; Canadian Executive Service Organization, 20th Anniversary Reception/Dinner, 1,500; Canadian Institute of

MINISTRY OF INTERGOVERNMENTAL AFFAIRS — Continued

International Affairs, 60th Anniversary, Dinner, 5,000; Canadian Ladies Senior Golf Championships, Dinner, 1,483; Canadian Maine-Anjou Association, Banquet, 1,000; Canadian Multilingual Press Federation and Conference, Luncheon, 4,000; Canadian National Squash Championships, Reception, 1,000; Canadian National Trapshooting Championship, Ontario Trapshooting Association, Banquet, 1,000; Canadian Parents for French/Ontario's 10th Anniversary Provincial Conference, 1,000; Canadian Public Personnel Management Association, International Conference, 5,000; Canadian Public Relations Society, Annual Conference, Dinner, 3,000; Canada Safety Council's National Conference, Banquet, 3,000; Canadian Society of Soil, 33rd Annual Meeting, Banquet, 1,500; Canadian Special Olympics Floor Hockey Tournament, Closing Banquet, 4,000; Canada Wide Science Fair Closing Awards, Banquet, 4,500; Canadian University Debating Championships, Luncheon, 750; CAPEX '87, 100th Anniversary of Organized Philately in Canada, Reception, 3,468; CHEM ED '87 Conference, Opening Banquet, 4,000; Chinese-Canadian Exchange of Artists-Opening Night Reception, 2,000; C.I.A.U. Field Hockey Championships, Banquet, 1,500; Civil Service Art Exhibition, 697; Commonwealth Conference for Young Leaders, Dinner, 3,000; Congress of Black Women of Canada's Kay Livingstone Awards, Banquet, Luncheon, 2,500; Consul General of France, Farewell Luncheon, 893; Consul General of Switzerland, Farewell Luncheon, 978.

Evangelical Lutheran Church in Canada, Dinner, 3,500.

- First Annual Baltic Congress, Luncheon, 2,000; First Ever Women's World Hockey Tournament, Dinner, 4,000; First Capitals of the World Conference, Luncheon, 5,000; Fogolar Furlan Club's '87 Congress, Banquet, 4,000; French Institute of Advanced High Studies on National Defence-Reception, 3,961.
- Governor Generals Canada Study Conference, Breakfast, 543; Grand Orange Lodge of Canada, Annual Convention, Banquet, 1,500.
- Her Excellency Governor General of Canada, Luncheon, 2,778.
- International Conference on Early Modern French Theatre "The Age of Theatre in France", Dinner, 1,000; International Council for Adult Education Conference on Literacy, Dinner, 7,866; International Industrial Design Conference, Closing Reception, 2,488; International Ship Master's Association, Annual Captain's Dinner, 1,500; International Society of Anglo-Saxonist, Meeting, Reception, 1,421; Italian Post Master, Dinner, 281; "Italy on Stage" Reception, 284.

Jiangsu Higher Education Delegation, Dinner, 1,122.

Korean-North American Student Conference, Banquet, 2,000.

L'Assocation Canadiene d'education de Langue Francaise, 40th Anniversary Conference, 5,000; Law Conference, Dinner, 3,500; Lions, Lioness and Leos of Regional Municipality of Sudbury, Dinner, 2,000; Lifeline 87 — The Royal Life Saving Society of Canada, National Conference, 3,000.

Mycological Society of America and the Canadian Phytopathological Society, Joint Meeting, Reception, 1,500.

- Na'amat Pioneer Women's 8th Triennial Convention, Luncheon, 2,000; National Association of Friendship Centre's Annual Conference, Banquet, 3,000; National Conference of the Agriculture Institute of Canada, Banquet, 5,000; National Conference of the Canadian Hispanic Congress, Luncheon, 2,000; National Conference of the Unitarian Service Committee of Canada, Dinner, 1,000; National Convention of the Catholic Women's League of Canada, Dinner, 4,000; National Defence College, Reception/Dinner/Film, 8,113; National Holstein Convention, Banquet, 5,000; National Home Study Council Conference 1987, Dinner, 1,000; National Meeting and Conference of the Kidney Foundation of Canada, Luncheon, 2,750; National Meeting of TV Ontario with the Private and Public Sectors, Banquet, 1,281; National Prisoners of War Association, Banquet, 3,000; National Student Debating Seminar 87, Banquet, 2,000; Nineveh Council No. 3 Royal and Select Masters of Ontario, Banquet, 1,000.
- Ontario Basketball Associations Canada/Russia Jr. Championship, 862; Ontario Council of Shooters' Muzzle Loaders Championship, Banquet, 1,000; Ontario Cricket Association's National under 25 Tournament, Dinner, 1,000; Ontario Equestrian Federation's National Intermediate and Preliminary Championships, Banquet, 2,000; Ontario Federation for the Cerebral Palsied's, Annual Conference, Luncheon, 2,500; Ontario Medal for Good Citizenship, Investiture Ceremony, 8,052; Ontario Pork Marketing Boards, International Congress, Banquet, 2,500; Ontario Secondary Students Association, National Conference, Banquet, 5,000; Ontario Soccer Association under 18 Club Championships, Banquet, 2,500; Ontario

MINISTRY OF INTERGOVERNMENTAL AFFAIRS --- Continued

Students Fashion Designers' Council-Fund Raising Fashion Show Reception, 700; Organization of Military Museums of Canada's Joint Canada/U.S. Millitary Conference, Luncheon, 2,500.

Paris Journalist at Ballenford Books, Reception, 1,021; Police and Firefighters Bravery Awards, Dinner, 15,134; Public Broadcasters of the World, Conference, Dinner, 1,500.

Radio and TV News Directors Association of Canada, Annual Luncheon, 1,623.

- Sixteen Hundredth Anniversary of St. Augustine, Banquet, 1,000; St. John Ambulance British/Canadian Centenary Project, Dinner, 937; Subgroup on Behavioural Sciences of the Technical Cooperation, Program, Dinner, 1,500; Swedish National Board of Universities and Colleges, Dinner, 3,128; Symposium on Diet Nutrition and Health, Reception, 1,000.
- Telecare National Conference, Dinner, 2,800; The Associated Canadian Travellers 1987 Biennial Convention Presidents Ball, 3,000; The Association for Canadian Studies, Annual Conference, Dinner, 2,750; The Canadian Red Cross Society, First National Conference, Banquet, 3,000; The First National "Agriculture in the Classroom" Conference, Luncheon, 1,095; The Fourth National Symposium in Oncology Nursing, Dinner, 4,000; The Listening Centre's International Listening Symposium, Luncheon, 1,000; The McLuhan Program in Culture Technology's International Conference, Reception, 1,000; The North/South Encounter: Canadian and Latin America Writers Festival, Opening Reception, 500; The Regional V Conference of North American Society of Adlerian Psychology, Reception, 1,500; The Retail Research Foundation of Canada, Annual Dinner, 2,000; The Royal Astronomical Society of Canada Annual Conference, Banquet, 2,000; The Royal Canadian College of Dentists' Annual Conference, Dinner, 2,500; The Royal Canadian Naval Association Reunion in Windsor, Dinner, 3,000; Tribute to the ISSEI Dinner, 1,500; Trinidad & Tobago Association of Ontario's Citizenship Development Conference, Opening Reception, 1,000.
- Ukranian Canadian Professional and Business Federation Convention, Dinner, 3,000; University of Western Ontario's Conference on Porphyrias, Dinner, 773; University of Windsor's Canada Law Games 1988, Banquet, 4,000; University of Toronto Symposium on the Meech Lake Accord, Reception, 4,000; Urban Alliance of Race Relations, National Conference, Luncheon, 1,000; U.S. Under Secretary Chamber of Commerce, Premiers Reception, 321.
- Visit of H. E. Ambassador of Israel, Luncheon, 889; Visit of His Excellency Abd'el Kader Fall, Luncheon, 449;
 Visit of the Ambassador of the Czechoslovak Socialist Republic, Luncheon, 694; Visit of the Ambassador of Greece, Luncheon, 620; Visit of the Ambassador of Pakistan, Luncheon, 627; Visit of the Chinese Deputy Minister of Foreign Affairs, Dinner, 623; Visit of the Deputy Prime Minister and Minister of Culture of the People's Republic of Bulgaria, Luncheon, 591; Visit of the Director, China Fund for the Handicapped, Banquet, 2,000; Visit of the Governor of Florida, Dinner, 11,539; Visit of the Head of Commission of the European Community, Luncheon, 1,011; Visit of the High Commissioner of the Republic of Kenya, Luncheon, 414; Visit of the Lord Mayor of London, Luncheon, 3,961; Visit of the Minister of Culture and Science, Greece, Luncheon, 6,666; Visit of the Minister of Post and Telecommunications, Morocco, Luncheon, 1,176; Visit of the Permanent Secretary of L'Academie Francise, 902; Visit of the Prime Minister of Jamaica, Reception, 8,338; Visit of the Prime Minister of Yugoslavia, Luncheon, 1,852; Visit of the State Secretary, Foreign Office, Federal Republic of Germany, 3,096.

World Federation of Ukrainian Women's Organizations, Banquet, 4,500.

3rd Reunion of the Ex Air Gunners Association of Canada, Dinner, 2,500; 11th Biennal Congress of the International Association of Dentistry for Children, Welcome Reception, 2,097; 38th Annual Ontario Group Convention of the Royal Canadian Air Force Association, Banquet, 2,000; 41st Annual Reunion of the First Special Service Force Association, Banquet, 3,000; 47th Biennial Conference of the Association of Canadian Clubs, Dinner, 2,250; 50th Anniversary of HMCS Griffon, Welcome Reception, 2,000; 52nd Annual Meeting of the Society for American Archaeology, Reception, 3,000; 60th Annual Canadian National Badminton Championships, Banquet, 2,000; 100th Anniversary of the Founding of McMaster University Celebration, 5,000; 103rd Annual Lake Yacht Race Association, Banquet, 3,000; '87 Annual General Meeting of the R C M P Veterans' Association, Dinner, 3,000; '87 Flowers Canada Convention, Reception, 1,275; '87 National Convention of the Hong Kong Veterans Association, Banquet, 2,600; '87 Reunion of the Algonquin Regiment Veteran's Association, Dinner, 1,750; 1987 Great Lakes Men's Club Convention, Dinner, 2,250; 1987 Canadian Indoor Speed Skating Championships/100th Anniversary National Speed Skating Association, Banquet, 3,000; 1987 International Conference of the Religious Education Associations of the U.S. and Canada, Luncheon, 2,000; 1988 Canadian and Ontario Cattle Breeders Association, Banquet, 2,000; 1988 National Mixed Curling Championships, Luncheon, 854; XXV

MINISTRY OF INTERGOVERNMENTAL AFFAIRS --- Concluded

Colloquium Spectroscopicum Internationale, Reception, 3,240; Miscellaneous Supplies and Printing for Hospitality Functions, 7,226.

Grants, Subsidies, etc. (\$1,398,544):

Asia Pacific Foundation of Canada, 200,000; Canadian Centre for Arms Control and Disarmament, 75,000; Canadian Institute for International Affairs, 100,000; Direction Jeunesse, 84,000; Institute for Research on Public Policy, 30,000; International Defence and Aid Fund for South Africa, 100,000; International Federation of Institute for Advanced Study, 100,000; Ministry of Culture and Communications, 42,000; Receiver General for Canada, 526,100. Accounts under \$30,000 - 141,444.

Statutory (\$4,454)

Minister's Salary (\$Nil)

Hon. David Peterson April 1, 1987 to March 31, 1988	Nil
Parliamentary Assistant's Salary (\$4,454)	
Joseph Cordiano	4,454

Summary of Expenditure

voted	
Salaries and Wages 3,398,656	
Employee Benefits 572,793	
Travelling Expenses 341,149	
Other Payments	
	9,189,399
Statutory	4,454
Total Expenditure, Ministry of Intergovernmental Affairs	\$ 9,193,853

. . . .

MINISTRY OF LABOUR

Hon. Gregory Sorbara, Minister Hon. William Wrye, Minister

DETAILS OF EXPENDITURE

Voted

Salaries and Wages (\$63,054,155)

Temporary Help Services (\$3,141,127):

CDI Temporary Services Ltd., 79,384; DGS Group, 58,386; Employers Overload Co. 317,329; Harrington Marketing Ltd., 262,416; Information System Network, 57,218; Kelly Services Ltd., 96,689; Kent Legal Personnel & Associates Ltd., 66,459; Management Board of Cabinet, 508,533; Manpower Services Ltd., 192,496; Marberg & Associates Ltd., 241,202; Office Assistance, 84,789; Olsten Personnel, 269,206; PD Bureau England, 149,432; Quantum Management Services Ltd., 39,074; Temporary Office Services Inc., 484,230; Accounts under \$30,000 – 234,284.

Less: Recoveries from other Ministries and agencies (\$167,773).

Employee Benefits (\$9,031,818)

- Payments to the Treasurer of Ontario re: Canada Pension Plan, 754,559; Group Insurance, 132,975; Long Term Income Protection, 510,269; Ontario Health Insurance Plan, 859,069; Supplementary Health and Hospital Plan, 417,318; Dental Plan, 341,901; Public Service Superannuation Fund, 2,886,178; Superannuation Adjustment Fund, 574,214; Unemployment Insurance, 1,333,616.
- Other Benefits Attendance Gratuities, 104,271; Death Benefits, 11,069; Maternity Sub-Allowance, 97,533; Severance Pay, 522,855; Voluntary Exit Opportunities Incentive — Option 1, 206,550; Voluntary Exit Opportunities Incentive — Option 2, 164,033.
- Workers' Compensation Board, 130,258.
- Less: Recoveries re staff transferred, 6,686.
- Less: Recoveries from other Ministries and agencies, 8,164.

Travelling Expenses (\$4,531,930)

Hon. G. Sorbara, 5,818; Hon. W. Wrye, 8,853; C. Polsinelli, 1,175; S. Collins, 289; G. R. Thompson, 8,126; B. R. Abes, 7,939; T. Aki, 13,393; G. W. Allan, 13,196; D. Ames, 7,801; G. Ansaldo, 10,534; M. J. Archambault, 6,771; L. J. Avedon, 8,458; J. Baiger, 7,405; C. E. Basken, 13,072; J. I. Bauch, 10,073; E. Bayefsky, 6,417; R. Beaulieu; 17,912; D. Bechard, 11,951; M. Bennett, 10,656; J. H. Berger, 15,848; J. M. Bernard, 15,582; W. Bested, 8,984; M. Bibeau, 6,202; J. K. Blair, 8,857; C. Bleich, 7,047; R. Blissett, 6,651; G. H. Boyce, 9,020; B. Bowen, 8,478; J. E. Bowman, 12,115; A. M. Brady, 16,407; M. Brunner, 6,565; D. Burke, 6,164; T. Burrows, 11,437; M. J. Caron, 11,631; M. Castonguay, 6,501; W. M. Cayen, 6,373; O. E. Chester, 12,761; D. Chorney, 9,200; D. W. Cochrane, 7,018; J. G. Collinson, 13,243; J. W. Cormier, 18,428; S. G. Craig, 21,917; R. Cunningham, 6,669; D. L. Curts, 6,417; J. Davenport, 14,702; W. Davis, 11,481; W. Davis, 16,955; I. A. Dawson, 18,922; J. De Winter, 7,499; D. DeGuerre, 12,160; J. Delaney, 8,966; P. Dietrich, 11,038; M. M. Djivre, 13,630; P. W. Doherty, 6,041; J. Dolezel, 7,854; M. C. Donat, 9,180; B. Dresner, 6,065; D. D. Duncan, 6,219; B. El-Nasrallah, 11,860; R. Elliot, 7,291; A. I. Eratie, 9,236; A. Esson, 12,753; D. Farraway, 7,962; W. J. Fell, 6,874; J. C. Fleming, 12,600; R. Fox, 7,632; D. C. Fung, 6,755; J. Gaglia, 6,369; P. Gallus, 17,305; G. A. Gauthier, 7,350; J. Gignac, 7,715; V. D. Gordon, 9,255; M. J. Gore, 8,641; C. W. Greenaway, 10,628; J. J. Greenberg, 17,856; J. T. Gregor, 13,763; M. Grossman, 14,608; R. G. Grzela, 7,390; R. Gurevitch, 14,732; N. W. Guthrie, 6,804; J. Hain, 6,678; D. C. Hall, 15,830; W. S. Hall, 7,398; J. Halonen, 6,485; P. Hannikainen, 7,018; N. J. Harper, 6,910; M. U. Hassan, 7,888; W. E. Hitchman, 7,207; C. M. Hooper, 25,627; D. Howe, 16,292; E. Hudson, 10,457; P. Hughes, 12,084; E. Hunt, 9,857; P. Husistein, 8,859; M. G. Hutt, 11,333; W. H. Jackson, 29,474; B. B. Janisse, 14,858; R. Jenkins, 7,513; D. J. Jones, 6,770; R. L. Kaushal, 6,949; F. D. Kean, 15,032; D. W. Keeler, 6,873; S. Kinsman, 8,000; P. V. Kivisto, 14,245; H. Kobryn, 7,303; H. Kowalewski, 9,811; J. R. Laflamme, 7,762; R. Laframboise, 15,964; W. H. Lalonde, 7,824; R. B. Landon, 18,530; R. Landry, 7,323; M. C. Lapp, 9,814; J. J. Lazurko, 10,180; D. R. Leach, 11,662; G. Lee, 6,924; H. Lee, 6,318; C. R. Leigh, 7,728; J. E. Leonard, 15,302; R. Leray, 9,291; A. A. Leroux, 8,875; I. K. Levack, 9,412; R. E. Littleford, 16,417; D. J. Loranger, 15,341; K. Lovely, 10,082; M. J. Lynch, 8,675; D. L. Maclean, 9,093; O. P. Malik,

166

PUBLIC ACCOUNTS, 1987-88

MINISTRY OF LABOUR --- Continued

17,339; A. W. Mansfield, 7,418; J. A. Marleau, 10,782; B. W. Martin, 17,169; O. N. Martyniuk, 6,203; N. M. Masika, 9,892; B. Mather, 11,349; J. L. Mather, 13,492; S. McCartney, 7,518; A. M. McCuaig, 15,546; T. A. McGowan, 10,154; G. McIlwrath, 8,065; W. McMurray, 10,002; A. G. Mercer, 6,751; T. Merla, 6,621; M. P. Metcalf, 18,650; J. D. Miller, 23,967; J. Mitchell, 14,477; W. Mittelstaedt, 8,656; G. D. Molloy, 6,907; R. R. Montague, 7,345; R. Moro, 7,312; L. P. Mylemans, 7,221; M. Nagalingam, 10,422; D. W. Nelson, 12,846; S. V. Netherton, 7,931; S. Nicholson, 15,749; B. A. Nurse, 14,769; B. O'Brien, 7,882; P. F. Osborne, 7,530; W. D. Owens, 12,822; M. H. Paczynski, 6,975; V. Pakalnis, 12,586; T. Parker, 19,097; L. V. Pathe, 12,711; H. Peacock, 10,863; R. Pearson, 13,838; E. M. Peckham, 7,048; P. L. Pelmear, 7,768; K. Petryshen, 8,871; W. H. Pettit, 7,174; G. J. Phillips, 11,101; I. M. Plummer, 12,440; B. P. Powers, 13,109; R. F. Pryor, 16,761; J. B. Rae, 9,411; P. S. Ramparass, 6,681; D. Randle, 8,943; D. V. Reed, 8,137; G. Reeds, 14,632; J. H. Reeves, 6,101; L. N. Renton, 11,515; N. R. Richardson, 6,060; J. Ritter, 6,608; C. F. Robicheau, 13,307; A. E. Robinson, 10,418; K. Rothney, 9,166; F. R. Rutland, 6,115; M. Ryan, 9,857; H. Sahadeo, 9,077; D. B. Sheppard, 18,925; R. Sim 6,645; M. A. Simon, 15,220; S. R. Siu, 6,568; M C. Skinner, 10,244; D. A. Skogstad, 8,199; R. M. Sloan, 12,752; A. Smith, 10,711; G. Smith, 13,844; T. Smith, 7,013; D. Spina, 6,078; I. Stamp, 6,861; D. T. Stevenson, 7,770; L. Stickland, 24,707; D. Stringer, 7,378; D. R. Swearengen, 11,100; D. Sweezey, 6,899; A. Tafaro, 6,811; L. A. Tesolin, 8,954; A. Thibert, 9,009; B. C. Thomson, 15,713; J. Tonellato, 17,719; E. Uhlig, 7,310; D. Vallance, 8,475; H. Van Beinum, 11,173; P. Van Heertum, 6,067; R. S. Van Wart, 7,812; J. Vergunst, 7,642; A. Vigar, 13,743; W. R. Waddell, 6,162; J. D. Wallace, 7,075; T. W. Wark, 8,722; C. R. Weir, 8,151; F. M. Westerlaken, 8,105; J. I. Whiting, 9,223; P. Whyte, 11,859; W. H. Wightman, 8,738; J. Wilkinson, 6,604; R. J. Willett, 8,274; D. T. Wilson, 16,189; P. Wilson, 14,580; P. Wolters, 8,944; W. S. Wong, 6,107; W. L. Woolnough, 10,001; W. Woychuk, 14,257; R. Wright, 16,692; M. Zucker, 6,259; G. Zuk, 6,138; Accounts under \$6,000 - 2,104,638.

Other Payments (\$27,746,780)

Materials, Supplies, etc. (\$23,338,959):

A.R.A. Consultants, 158,699; Active Motors Ltd., 31,950; Aden Camera Ltd., 59,718; Ainsworth Press Ltd., 91,118; Algonquin Management Centre, 40,790; Arthurs-Jones Lithographing Ltd., 77,716; Barber Ellis, 55,135; Dr. D. J. Baum, 32,600; Bay Consulting Group, 32,500; Bell & Howell Ltd., 45,003; Bell Canada, 945,137; Brent Arbitrations Incorporated, 34,015; Bruel & Kjaer Canada Ltd., 66,129; Cambrian College of Applied Arts and Technology, 167,833; Canada Post Corporation, 337,828; Canadian Institute for Radiation Safety, 46,826; Canadian Liquid Air Ltd., 47,431; Christie Group Ltd., 33,820; CNCP Telecommunications, 201,112; Command Graphic Communication Inc., 53,450; Computer Aid Accessories, 211,043; Croydon Furniture Systems Inc., 164,261; Datafile, 33,407; Davies, Ward & Beck, 36,995; Digital Equipment of Canada Ltd., 589,670; Dionex Corporation, 30,445; Dispute Services, 51,917; Dominion Press, 46,593; Dominion Translation, 46,048; Dur-Pro Canada Inc., 72,371; Edwards Ford Sales Kingston Ltd., 31,017; Electro Lab, 48,452; Entre Computer Centre, 2,149,288; Esso Petroleum Canada, 48,390; First City Capital Ltd., 52,791; D. J. Forbes Roberts, 32,902; Forum Construction Services, 57,883; Global Upholstery Company Limited, 79,030; Gowling & Henderson, 34,803; Grand & Toy Ltd., 33,741; Hamilton Computer Sales & Rentals, 59,241; Harry Waisglass Consultants Ltd., 59,166; Harts Upholstered Products Co. Ltd., 69,781; Henry's, 66,595; Hewlett Packard Ltd., 81,528; Holiday Inn of Barrie, 88,401; Hotel Plaza II, 35,111; Howard Johnson Airport Hotel, 39,121; Humber College, 42,927; Hurrier Currier Ltd., 33,570; Ian Springate Arbitrations Ltd., 41,470; Imperial Press Ltd., 42,992; Informart, 63,278; Inter City Papers Ltd., 235,304; Interleaf Canada Inc., 49,581; International Business Forms Co., 74,994; J. B. Marketing, 75,219; John D. McManus Consultant Inc., 37,767; John M. Hopper Associates Inc., 49,884; Johnston & Partners Inc., 37,000; Joyce Furniture Inc., LBF, 78,723; Paula Knopf, 78,329; Kodak Canada Inc., 53,080; Koskie and Minsky, 32,484; Lancaster Business Forms Canada Ltd., 34,008; Levitt-Safety Ltd., 65,598; M. Gunderson Associates, 32,363; Mackinnon Moncur Ltd., 35,004; Management Board of Cabinet, 344,951; Markid Business Products, 78,073; McAinsh & Co. Ltd., 117,562; McKim Advertising Ltd., 113,707; McMaster University, 40,010; MCW Computers Ltd., 167,147; Metropolitan Toronto Police, 52,075; Ministries: Attorney General, 1,015,797; Government Services, 3,797,769; M. G. Mitchnick, 32,882; Mohawk College of Applied Arts and Technology, 135,232; Norcom Business Systems, 34,260; Northern Telephone Ltd., 34,037; Office Equipment Co. of Canada Limited, 34,989; Olivetti Canada Ltd., 39,333; Ontario Chrysler 1977 Ltd., 254,434; Oracle Corporation Canada, 293,298; Perkin-Elmer Canada Ltd., 45,455; Petro Canada Products, 103,766; Pamela C. Picher, 46,514; Port Arthur Motors Ltd., 31,349; Prism Data Services Ltd., 54,060; Pro Stall Enterprises, 30,645; Purolator Courier Ltd., 65,677; Quick Messenger Service Ontario Ltd., 58,360; R. J. Roberts Inc., 37,514; Ramada Hotel Downtown, 53,047; Reed Stenhouse Ltd., 46,438; Robert Johnston Office Equipment Ltd., 56,036; Safety Supply Canada, 103,206; Saint Joseph Printing Ltd., 34,011; Samuels Arbitration Services Ltd., 34,015; Savin Canada Inc., 112,606; Shell Canada Products Ltd., 53,151; SHL Systemhouse Inc., 68,120; Somapro Ltd., 35,377; Ian Springate, 30,676; St. Michael's Hospital, 35,456; Systematix, 47,148; Technical Marketing Associates Ltd., 85,112; Tenex Data Corporation, 47,746; Texaco Canada Inc., 51,134; The James Hawker Group, 32,029;

MINISTRY OF LABOUR — Continued

The Swail Group Inc., 105,644; To The Point Office Consultants Inc., 93,403; Universal Translation Services, 31,075; University of Toronto, 60,893; Utlas International Canada, 48,201; Richard L. Verity, 52,822; Versatile Computer Products, 42,678; Video Communication Systems, 39,976; Witness Box Restaurant & Tavern, 35,059; Workers' Compensation Board, 212,358; Xerox Canada Inc., 168,977; Zentronics Division of Westburne Industrial Enterprises Ltd., 285,665; 400 University Ave. Prospect Co., 74,620; Accounts under \$30,000 - 6,952,162.

Less: Recoveries from other Ministries (\$951,154):

Management Board of Cabinet, 90,098; Ministries: Natural Resources, 172,349; Northern Development & Mines, 36,085; Skills Development, 622,622; Accounts under \$30,000 - 30,000.

Grants, Subsidies, etc. (\$4,407,821):

Miscellaneous Grants (\$4,407,821):

Cambrian College of Applied Arts & Technology, 298,000; Canadian Institute for Radiation Safety, 60,000;
Canadian Standards Association, 31,680; Clarke Institute of Psychiatry, 147,340; Lakehead University, 125,000; Laurentian University, 182,500; McMaster University, 436,865; Metropolitan Toronto Police, 61,358; Ministry of Health, 38,280; Occupational Health and Safety Education Authority of the WCB, 400,000; Ontario Federation of Labour, 79,517; Queen's University, 160,780; Sarnia Occupational Safety and Health Information Centre, 38,600; St. Michael's Hospital, 33,580; Sunnybrook Medical Centre, 51,900; TV Ontario, 40,000; Union Building Corporation of Canada, 1,000,000; University of Ottawa, 75,887; University of Toronto, 497,134; University of Waterloo, 166,778; University of Western Ontario, 248,690; Windsor Occupational Health Information Service, 40,336; Accounts under \$30,000 — 193,596.

Statutory (\$3,156,573)

Minister's Salary (\$28,743)

Hon. W. Wrye	April 1, 1987 to September 28, 1987	14,214
Hon. G. Sorbara	September 29, 1987 to March 31, 1988	14,529

Parliamentary Assistant's Salary (\$8,880)

C. Polsinelli	April 1, 1987 to September 28, 1987	4,392
S. Collins	September 29, 1987 to March 31, 1988	4,488

Pay Equity Commission (\$1,849,129)

Salaries and Wages (\$395,590)

Temporary Help Services (\$61,095): PD Bureau England, 53,413; MacDonald Administration Services 7,682.

Employee Benefits (\$25,298):

Payments to the Treasurer of Ontario re: Canada Pension Plan, 2,427; Group Insurance, (380); Long Term Income Protection, 62; Ontario Health Insurance Plan, 297; Supplementary Health and Hospital Plan, 135; Dental Plan, 140; Public Service Superannuation Fund, 3,403; Superannuation Adjustment Fund, 705; Unemployment Insurance, 2,581.

Payments to other Ministries, 15,928.

Travelling Expenses (\$9,110): Accounts under \$6,000 — 9,110.

Other Payments (\$1,419,131):

Materials, Supplies, etc. (\$1,419,131):

Digital Equipment of Canada Ltd., 331,436; McKim Advertising Ltd., 127,840; Ministry of Government Services, 175,935; Office Responsible for Women's Issues, 32,828; Oracle Corporation Canada 128,104; Reff Incorporated, 163,176; The Creative Advantage, 119,422; Accounts under \$30,000 – 340,390.

MINISTRY OF LABOUR — Concluded

Mine Rescue Training (\$1,152,298)

Salaries and Wages (\$379,322)

Employee Benefits (\$56,827):

Payments to the Treasurer of Ontario re: Canada Pension Plan, 5,192; Group Insurance, 775; Long Term Income Protection, 3,887; Ontario Health Insurance Plan, 6,902; Supplementary Health and Hospital Plan, 3,014; Dental Plan, 2,304; Public Service Superannuation Fund, 17,173; Superannuation Adjustment Fund, 3,649; Unemployment Insurance, 8,384.

Other Benefits - Attendance Gratuities, 957; Severance Pay, 4,590.

Travelling Expenses (\$59,400):

Burton, F. C., 8,442; Guthrie, J. A., 6,472; Hagan, J., 9,028; Hallows, J. C., 6,027; Smith, M., 14,978; Accounts under \$6,000 - 14,453.

Other Payments (\$656,749):

Materials, Supplies, etc. (\$656,749):

Alberta Oil Sands Technology and Research Authority, 37,000; Herold Supply, 30,204; National Mine Service Canada Ltd., 56,332; Safety Supply Canada, 127,877; Toojacks Rentals and Sales Ltd., 70,651; Accounts under \$30,000 - 334,685.

Special Purpose Accounts (\$117,523)

Employment Standards:

Unclaimed Wages		3
-----------------	--	---

Summary of Expenditure

Voted		
Salaries and Wages	63,054,155	
Employee Benefits	9,031,818	
Travelling Expenses	4,531,930	
Other Payments	27,746,780	
Statutory		104,364,683 3,156,573
Total Expenditure, Ministry of Labour		\$107,521,256

OFFICE OF THE LIEUTENANT GOVERNOR

Hon. Lincoln M. Alexander, Lieutenant Governor

DETAILS OF EXPENDITURE

Voted

Salaries and Wages (\$334,132)

Temporary Help Services (\$11,588): Accounts under \$30,000 - 11,588.

Employee Benefits (\$49,999)

Payments to the Treasurer of Ontario re: Canada Pension Plan, 4,783; Group Life Insurance, 767; Group Dental Plan, 2,285; Long Term Income Protection, 1,538; Ontario Health Insurance Plan, 5,682; Public Service Superannuation Fund, 6,855; Superannuation Adjustment Fund, 1,396; Supplementary Health and Hospital Plan, 2,233; Unemployment Insurance, 8,479.

Other Benefits - Severance Pay, 15,981.

Other Payments (\$161,300)

Materials, Supplies, etc. (\$70,049): The Royal York Hotel, 31,621; Accounts under \$30,000 - 38,428.

Expenses (\$91,251):

Vatad

His Honour Lincoln M. Alexander, discretionary allowance, 91,251.

Summary of Expenditure

Total Expenditure, Office of the Lieutenant Governor	\$545,431
Other Payments	161,300
Employee Benefits	49,999
Salaries and Wages	334,132
Voted	

- -

MANAGEMENT BOARD OF CABINET

Hon. Murray Elston, Minister

DETAILS OF EXPENDITURE

Voted

Salaries & Wages (\$51,315,432)

Temporary Help Services (\$1,795,374).

Management Board of Cabinet, 1,564,720; Shannon Human Resources, 37,509; Tosi, 32,285; Accounts under \$30,000 - 160,860.

Employee Benefits (\$4,684,599)

Payment to the Treasurer of Ontario re: Canada Pension Plan, 635,192; Group Insurance, 43,353; Long Term Income Protection, 85,633; Ontario Health Insurance Plan, 205,646; Supplementary Health and Hospital Plan, 92,336; Dental Plan, 94,127; Public Service Superannuation Fund, 1,009,369; Superannuation Adjustment Fund, 153,879; Unemployment Insurance, 1,189,046.

Other Benefits — Maternity Leave Allowances, 78,776; Attendance Gratuities, 48,167; Severance Pay, 529,010; Voluntary Exit Option, 92,347; Death Benefits, 4,851; Video Display Terminal Eye Examination, 243.

Workers' Compensation Board, 101,363.

Payments to Other Ministries re: Various Benefits, (\$379,295):

Ministries: Attorney General, 39,417; Community & Social Services, 37,207; Correctional Services, 30,018; Government Services, 51,332; Accounts under \$30,000 - 221,321.

Less: Recoveries from Other Ministries re Various Benefits (\$58,034): Accounts under \$30,000 - 58,034

Travelling Expenses (\$299,969)

Hon. Murray Elston, 1,976; Hon. Robert Nixon, 588; Robert Chiarelli, 237; Don Knight, 268; George Podrebarac, 2,286; J. Sloan, 1,322; Elaine Todres, 896; M. V. Stebelsky, 7,468; Accounts under \$6,000 – 284,928.

Other Payments (\$16,335,383)

Materials, Supplies, etc. (\$16,140,683):

Attwell Fleming Printing Company Ltd., 86,492; Bell Technical Services, 37,779; Brownstone Hotel, 32,431; Command Graphic Communications Inc., 185,199; Consilium Communication Resources Group Inc., 160,334; Constellation Hotel, 71,388; Coopers & Lybrand, 122,283; Digital Equipment Ltd., 37,976; Dyad Technologies Inc., 54,390; Environics Research Group Ltd., 42,350; Ethnic Ad Inc., 1,195,903; Flynn McNeil Raheb & Associates Ltd., 39,708; Global Upholstery Company Ltd., 42,287; Hamilton Computer Sales and Rentals, 115,382; Hay Management Consultants, 42,094; Hewitt Associates, 68,295; Hewlett Packard, 119,108; Hicks Morley Hamilton Stewart Storie, 165,468; Hubbard and Rev-Cohen, Inc., 36,367; Image Marketing Group Inc., 34,800; Jerry Dermer Associates Ltd., 41,937; Kepner Tregoe Associates Ltd., 47,750; Linian Systems Inc., 41,325; LMA Inc., 93,352; McKim Advertising Ltd., 870,991; McLeod Bishop Systems Ltd., 31,842; MCW Computers, 105,675; Metafour Communications Group Ltd., 50,403; MICA Management Centre, 232,119; Ministries: Government Services, 1,508,004; Labour, 87,371; Management Board, 407,514; Treasury and Economics, 450,817; Niagara Institute, 47,925; Ogilvie, Oglivie and Company, 35,263; Paul G. Torrie, 46,864; Paul Weiler, 40,729; Peat, Marwick and Partners, 408,005; Pillar and Post, 139,800; Queen's University, 35,000; R.F. Bullen and Associates, 113,103; Reff Incorporated, 73,323; Rexalation Response Ltd., 31,200; Right Associates, 58,486; Robert T. Brown, 34,657; Simons Advertising Ltd, 4,134,431; Stevenson, Kellogg, Ernst & Whinney, 91,382; Target Graphics Ltd, 31,332; The Institute of Industrial Relations, 32,568; Thomas Mitchell Associates Inc., 49,529; Urban Dimensions Group, Inc., 40,765; Web Offset Publications Ltd., 382,848; Xerox Canada Inc., 301,028; Accounts under \$30,000 - 3,542,439.

Less: Recoveries from other Ministries, (\$189,128): Ministry of Government Services, 46,186; Accounts under \$30,000 - 142,942.

PUBLIC ACCOUNTS, 1987-88

MANAGEMENT BOARD OF CABINET — Concluded

Grants, Subsidies, etc. (\$194,700): Institute of Public Administration of Canada, 54,700; Niagara Institute, 140,000.

Recoveries from other Ministries and Agencies (\$35,819,812)

Agriculture and Food, 398,891; Attorney General, 1,487,909; Cabinet Office, 143,715; Citizenship, 153,762; Colleges and Universities, 339,929; Community and Social Services, 1,817,853; Consumer & Commercial Relations, 1,167,967; Correctional Services, 1,027,531; Culture & Communications, 129,512; Education, 1,381,472; Energy, 253,248; Environment, 754,472; Financial Institutions, 538,266; Government Services, 1,590,458; Health, 9,289,926; Housing, 1,628,033; Industry Trade & Technology, 675,235; Intergovernmental Affairs, 77,116; Labour, 946,722; Legislative Assembly, 562,456; Liquor Licence Board of Ontario, 393,273; Management Board, 1,980,265; Metro Toronto Housing Authority, 642,584; Municipal Affairs, 305,104; Native Affairs, 55,417; Natural Resources, 841,374; Northern Development & Mines, 647,212; Office of the Disabled, 68,559; Office of the Election, 417,369; Ontario Development Corporation, 325,027; Ontario Women's Directorate, 80,223; Revenue, 3,050,439; Senior Citizens' Affairs, 43,316; Skills Development, 627,132; Solicitor General, 467,271; Tourism & Recreation, 709,583; Transportation, 377,906; Treasury & Economics, 260,855; Accounts under \$30,000 — 162,430.

Statutory (\$24,023)

Minister's Salary (\$13,821)

Parliamentary Assistant's Salary (\$10,202)

Robert Chiarelli	September 29, 1987 to March 31, 1988	4,487
Don Knight	January 9, 1988 to March 31, 1988	5,715

Summary of Expenditure

Total Expenditure, Management Board of Cabinet		\$36,839,594
Statutory		36,815,571 24,023
Less: Recoveries from Other Ministries		72,635,383 35,819,812
Other Payments	16,335,383	
Employee Benefits	4,684,599 299,969	
Salaries and Wages	51,315,432	
Voted		

MINISTRY OF MUNICIPAL AFFAIRS

Hon. John Eakins, Minister

DETAILS OF EXPENDITURE

Voted

Salaries and Wages (\$19,991,714)

Temporary Help Services (\$467,306):

Linda Kaye & Associates Ltd., 31,099; Management Board of Cabinet, 255,733; Norrel Temporary Services Inc., 64,956; Temporary Office Services Inc., 50,838; Accounts under \$30,000 - 64,680.

Employee Benefits (\$2,981,756)

Payments to the Treasurer of Ontario re: Canada Pension Plan, 247,098; Dental Plan, 108,875; Group Life Insurance, 47,785; Long Term Income Protection, 156,540; Ontario Health Insurance Plan, 224,658; Public Service Superannuation Fund, 952,619; Superannuation Adjustment Fund, 192,753; Supplementary Health and Hospital Plan, 125,655; Unemployment Insurance, 430,703.

Other Benefits — Attendance Gratuities, 42,799; Death Benefits, 3,570; Maternity Sub-Allowance, 55,544; Severance Pay, 429,335.

Workers Compensation Board, 533.

Less: Recoveries from other Ministries, 36,711.

Travelling Expenses (\$1,203,835)

John Eakins, 1,988; B. Grandmaitre, 5,106; D. Neumann, 139; R. Haggerty, 1,950; E. M. Fleming, 5,428; D. A. Obonsawin, 2,101; C. M. Abey, 9,106; K. K. Alexander, 9,558; D. M. Allan, 10,460; C. A. Allen, 9,012; R. Anderson, 6,449; M. R. Bacchus, 7,627; R. J. Bart, 14,246; K. Bauman, 11,377; G. H. U. Bayly, 15,357; J. M. Bertrand, 8,246; P. W. Boles, 6,784; R. Brown, 6,945; L. Buckham, 6,357; J. Burke, 6,614; S. J. Cheetham, 9,228; J. A. Curtin, 6,666; D. Date, 8,183; D. Desrosiers, 9,972; A. Dewar, 6,897; D. M. Dewar, 7,600; Downing, 10,956; T. D'Souza, 11,730; A. A. Erickson, 6,697; J. Farrington, 6,047; G. M. Farrow, 13,098; R. Farrow, 6,417; L. J. Fincham, 6,205; N. Forrest, 6,028; A. Gervais, 7,741; M. J. Hiscott, 6,926; P. M. Jackson, 10,603; D. Jacob, 15,194; P. Johnston, 7,415; T. S. Kennedy, 6,278; R. A. Lake, 6,132; M. L. Lakoseljac, 8,936; R. A. Macsephney, 10,452; R. Maddocks, 19,434; J. G. Maddox, 6,512; J. A. Mascarenhas, 13,893; B. McCraig, 8,841; J. N. McDiarmid, 8,819; F. J. Meens, 10,083; J. N. Megaffin, 12,654; R. M. Meyers, 6,440; J. P. Newton, 8,624; T. J. Pinto, 7,516; R. Poulin, 9,681; J. R. Ramsaran, 7,328; O. C. Raptopulos, 10,525; H. Roy, 7,815; S. Shim, 16,951; T. Smrth, 13,791; I. Smith, 16,507; G. W. Soyatt, 7,906; J. E. P. Spears, 6,073; C. F. Steffler, 6,895; S. Stein, 11,790; G. Strachan, 7,598; K. Taniwa, 6,626; D. A. Taylor, 7,650; R. W. Warner, 6,177; G. S. Wilkinson, 6,980; W. E. Winegard, 9,803; Accounts under \$30,000 — 600,672.

Other Payments (\$900,839,346)

Materials, Supplies, etc. (\$10,460,004):

Ahern and Soper Inc., 32,285; Amanda Graphics Limited, 84,738; BDH Computer Systems Inc., 175,997; Bell Canada, 300,737; Business Computers Centre Inc., 45,537; CMP Barnard, 56,200; CN Watson and Associates Ltd, 58,949; Canada Post Corporation, 46,831; Carleton University, 31,826; Computer Book & Supply Centre, 30,212; Computer Sciences Canada Ltd., 1,112,681; Computerland, 30,643; Coterm Inc., 204,060; Confederation College of Applied Arts, 70,000; Coopers and Lybrand, 36,150; David W. Bartlett, 42,316; Decima Research, 33,500; Dinel Consultants Limited, 38,672; Ecom Systems, 37,964; Esri Canada Ltd., 33,949; Ethnic Ad Inc., 110,188; Gartner Lee Ltd., 41,276; Hinds Brian Associates Ltd., 1,384,634; Holman Communications Inc., 42,402; Howarth & Smith Ltd., 46,705; IBM Library, 91,021; Karn & Garber Ltd., 51,476; Lincoln Graphics Inc., 60,067; M.C.W. Computers Ltd., 218,546; Management Board of Cabinet, 43,843; Managerial Design Inc., 39,328; Maracle Press Limited, 60,995; McCarthy & McCarthy, 59,436; McKim Advertising, 289,061; Ministry of Government Services, 445,791; Ministry of Housing, 222,672; Ministry of the Attorney General, 756,817; Miscoe Data Inc., 30,028; Municipal World Incorporated, 35,734; Olivetti Canada Ltd., 138,551; Ontario Chrysler (1977) Ltd., 34,995; Oracle Corp. Canada, 297,757; Price Waterhouse Associates, 53,955; Purolator Courier Ltd., 32,926; Robert Lehman Planning Consultants, 98,733; Sensyst Inc., 77,718; Stevenson Kellogg Ernst & Whinney, 52,239; Systematix Consultants Inc., 38,176; Telecompute Integrated Systems, 110,207; The Printing House,

MINISTRY OF MUNICIPAL AFFAIRS — Continued

43,518; Type Studio Limited, 92,861; Urban Finance Officers Association, 60,760; Versatile Computer Product, 83,843; Xerox Canada Inc., 54,493; Accounts under \$30,000 - 2,656,005.

Less: Recoveries from other Ministries, 24,257.

Grants, Subsidies, etc. (\$890,403,599):

Borough of East York, 2,937,567.

Cities (\$349,144,265):

Barrie, 3,240,996; Belleville, 4,520,421; Brampton, 2,927,576; Brantford, 8,207,372; Brockville, 2,682,830;
Burlington, 2,709,078; Cambridge, 4,128,827; Chatham, 5,255,454; Cornwall, 5,734,596; Etobicoke, 6,991,983; Gloucester, 4,959,402; Guelph, 5,559,346; Hamilton, 11,920,152; Kanata, 1,326,106; Kingston, 7,870,955; Kitchener, 6,261,380; London, 26,227,346; Mississauga, 6,939,135; Nanticoke, 623,281; Nepean, 4,053,471; Niagara Falls, 2,378,080; North Bay, 11,560,100; North York, 10,604,081; Orillia, 3,061,293; Oshawa, 5,433,542, Ottawa, 18,739,800; Owen Sound, 2,268,375; Pembroke, 1,999,000; Peterborough, 6,553,665; Port Colborne, 1,307,711; Sarnia, 4,304,314; Sault Ste. Marie, 16,911,213; Scarborough, 11,302,930; St. Catharines, 6,641,760; St. Thomas, 3,599,601; Stoney Creek, 861,936; Stratford, 3,002,956; Sudbury, 9,090,564; Thorold, 431,470; Thunder Bay, 27,507,859; Timmins, 9,880,507; Toronto, 31,119,141; Trenton, 2,224,198; Vanier, 2,614,593; Waterloo, 908,311; Welland, 2,049,009; Windsor, 22,331,453; Woodstock, 1,966,091; York, 6,351,005.

Counties (\$17,904,216):

Brant, 205,640; Bruce, 924,487; Dufferin, 190,333; Elgin, 423,012; Essex, 998,509; Frontenac, 435,655;
Grey, 671,348; Haliburton, 230,148; Hastings, 734,036; Huron, 965,738; Kent, 788,221; Lambton, 751,948; Lanark, 637,731; Leeds and Grenville, 424,605; Lennox and Addington, 409,280; Middlesex, 554,483; Northumberland, 570,150; Oxford, 2,276,787; Perth, 300,260; Peterborough, 446,355; United Counties of Prescott, 1,120,098; Prince Edward, 459,955; Renfrew, 796,711; Simcoe, 1,294,622; Victoria, 657,603; Wellington, 636,501.

Improvement Districts (\$562,145):

Dubreuilville, 205,529; Matachewan, 142,576; Shedden, 214,040.

Municipality of Metropolitan Toronto (\$122,399,305).

Regional Municipalities (\$177,642,133):

District Municipality of Muskoka, 1,885,239; Durham, 13,873,480; Haldimand-Norfolk, 4,767,762; Halton, 11,624,862; Hamilton-Wentworth, 27,225,268; Niagara, 22,288,043; Ottawa-Carleton, 20,370,506; Peel, 24,148,784; Sudbury, 21,056,446; Waterloo, 16,981,299; York, 13,420,444.

Towns (\$111,439,581):

Ajax, 781,868; Alexandria, 377,770; Alliston, 320,313; Almonte, 526,404; Amherstburg, 615,118; Ancaster, 373,155; Arnprior, 180,233; Aurora, 473,531; Avlmer, 531,912; Belle River, 393,234; Blenheim, 437,335; Blind River, 651,317; Bothwell, 73,244; Bracebridge, 526,830; Bradford, 676,150; Brighton, 335,879; Bruce Mines, 147,030; Cache Bay, 116,231; Caledon, 646,929; Campbellford, 366,612; Capreol, 443,027; Carleton Place, 814,874; Chesley, 244,814; Clearwater, 145,466; Clinton, 467,608; Cobalt, 414,867; Cobourg, 1,304,614; Cochrane, 1,333,774; Collingwood, 859,604; Deer River, 289,266; Deseronto, 279,516; Dresden, 349,711; Dryden, 1,776,934; Dundas, 813,944; Dunnville, 958,370; Durham, 391,211; East Gwillimbury, 389,795; Elliot Lake, 4,396,867; Englehart, 454,440; Espanola, 934,562; Essex, 591,587; Exeter, 439,611; Fergus, 510,047; Flamborough, 461,082; Forest, 352,965; Fort Erie, 1,522,705; Gananoque (separated), 689,488; Georgina, 1,055,234; Geraldton, 986,737; Goderich, 848,459; Gore Bay, 161,989; Gravenhurst, 425,484; Grimsby, 632,418; Haileybury, 1,319,455; Haldimand, 989,046; Halton Hills, 1,040,656; Hanover, 676,286; Harriston, 260,559; Harrow, 190,361; Hawkesbury, 1,040,725; Hearst, 1,499,264; Huntsville, 467,903; Ingersoll, 966,409; Iroquois Falls, 1,365,836; Kapuskasing, 2,310,325; Kearney, 137,018; Keewatin, 543,633; Kemptville, 323,145; Kenora, 2,572,080; Kincardine, 750,796; Kingsville, 681,790; Kirkland Lake, 4,278,999; Latchford, 94,008; Learnington, 1,027,215; Lincoln, 585,139; Lindsay, 1,657,224; Listowel, 439,244; Little Current, 338,807; Longlac, 581,329; Markham, 1,345,285; Massey, 191,461; Mattawa, 467,394; Meaford, 635,944; Midland, 1,099,157; Milton, 667,632; Mitchell, 410,266; Mount Forest, 333,395; Napanee, 681,134; Newcastle, 860,741; New Liskeard, 1,750,167; Newmarket, 1,131,311; Niagara-on-the-Lake, 320,986; Nickel Centre, 1,254,550; Oakville, 2,066,448; Onaping Falls, 880,343; Orangeville, 1,095,381; Palmerston, 345,868; Paris, 913,913; Parkhill, 192,610; Parry Sound, 1,837,089; Pelham, 400,625; Penetanguishene, 676,613; Perth, 821,800; Petrolia, 664,106; Pickering,

MINISTRY OF MUNICIPAL AFFAIRS — Continued

1,086,348; Picton, 599,287; Port Elgin, 817,972; Port Hope, 1,070,633; Powassan, 191,017; Prescott, 682,742; Rainy River, 277,266; Rayside-Balfour, 1,579,100; Renfrew, 1,135,696; Richmond Hill, 713,921; Ridgetown, 393,449; Rockland, 462,254; Seaforth, 296,928; Shelburne, 362,285; Simcoe, 400,292; Sioux Lookout, 1,038,617; Smith Falls, 1,289,776; Smooth Rock Falls, 372,571; Southampton, 609,343; Stayner, 203,941; St. Mary's (separated), 694,508; Strathroy, 950,477; Sturgeon Falls, 1,905,442; Tecumseh, 491,124; Thessalon, 323,696; Thornbury, 199,016; Tilbury, 452,266; Tillsonburg, 1,055,075; Trout Creek, 58,070; Vankleek Hill, 211,383; Valley East, 1,750,286; Vaughan, 1,489,725; Walden, 1,363,670; Walkerton, 505,563; Wallaceburg, 1,871,759; Wasaga Beach, 631,166; Webbwood, 70,635; Whitby, 1,308,859; Whitchurch-Stouffville, 267,352; Wiarton, 389,929; Wingham, 392,506.

Townships (\$85,607,881):

Adelaide, 67,901; Adjala, 79,244; Admaston, 88,399; Adolphustown, 41,413; Airy, 106,727; Albemarle, 73,414; Alberton, 61,071; Aldborough, 92,925; Alfred, 112,128; Alice & Fraser, 149,872; Alnwick, 46,158; Amabel, 323,788; Amaranth, 77,697; Ameliasburgh, 254,614; Amherst Island, 31,228; Anderdon, 234,525; Anson, Hindon & Minden, 261,868; Armour, 143,726; Armstrong, 352,711; Arran, 79,729; Artemesia, 88,983; Arthur, 65,552; Ashfield, 101,922; Asphodel, 80,264; Assiginack, 213,092; Athol, 48,670; Atikokan, 1,471,295; Atwood, 78,776; Augusta, 149,764; Bagot & Blythfield, 104,423; Baldwin, 81,097; Bangor, Wicklow & McClure, 101,834; Barclay, 84,379; Barrie, 70,903; Bastard & South Burgess, 150,471; Bathurst, 103,706; Bayham, 143,594; Beardmore, 203,420; Beckwith, 161,505; Bedford, 113,582; Belmont & Methuen, 149,640; Bentinck, 67,737; Bexley, 73,034; Bicroft, 65,510; Biddulph, 120,757; Billings, 73,971; Black-River-Matheson, 652,558; Blandford-Blenheim, 134,527; Blanshard, 49,881; Bonfield, 182,955; Bosanquet, 369,385; Brant, 170,347; Brantford, 182,675; Brighton, 123,392; Brock, 360,390; Bromley, 79,746; Brooke, 85,331; Bruce, 90,431; Brudenell & Lyndoch, 48,109; Burford, 141,152; Burleigh & Anstruther, 125,399; Caldwell, 370,420 Caledonia, 96,212; Calvin, 58,295; Cambridge, 233,137; Camden East, 171,352; Camden, 64,472; Caradoc, 124,526; Carden, 43,377; Cardiff, 96,013; Carling, 242,604; Carnarvon, 167,508; Carrick, 132,685; Casey, 61,158; Casimir, Jennings & Appleby, 254,191; Cavan, 133,684; Chamberlain, 43,573; Chandos, 92,757; Chapleau, 885,188; Chapman, 70,740; Chapple, 112,038; Charlottenburgh, 330,002; Chatham, 166,512; Chisholm, 137,315; Christie, 105,123; Clarence, 523,259; Clarendon & Miller, 69,572; Colborne, 84,378; Colchester North, 117,069; Colchester South, 315,229; Coleman, 84,794; Collingwood, 293,323; Conmee, 63,586; Cornwall, 284,828; Cosby, Mason and Martland, 227,712; Cramahe, 85,993; Crosby North, 55,987; Crosby South, 108,097; Culross, 85,591; Cumberland, 1,058,576; Dack, 55,725; Darling, 39,837; Dawn, 57,502; Day and Bright Additional, 54,495; Delaware, 68,750; Delhi, 429,140; Denbigh-Abinger-Ashby, 77,157; Derby, 62,465; Dorion, 75,767; Douro, 126,905; Dover, 146,175; Downie, 88,021; Drummond, 113,198; Drummer, 108,379; Dungannon, 51,620; Dunwich, 151,618; Dymond, 180,160; Dysart et al, 434,744; Ear Falls, 670,190; East Ferris, 312,128; East Garafraxa, 38,172; Eastnor, 81,035; East Wawanosh, 52,077; East Williams, 53,358; East Zorra-Tavistock, 313,626; Edwardsburgh, 179,827; Egremnont, 68,943; Ekfrid, 95,397; Elderslie, 54,357; Eldon, 87,158; Elizabethtown, 254,039; Ellice, 145,992; Elma, 178,469; Elzevir & Grimsthorpe, 40,785; Emily, 174,036; Emo, 203,484; Enniskillen, 117,238; Ennismore, 134,126; Eramosa, 142,528; Erin, 123,632; Ernestown, 422,732; Essa, 461,571; Euphemia, 52,788; Euphrasia, 53,459; Evanturel, 81,505; Faraday, 86,110; Fauquier-Strickland, 242,350; Fenelon, 188,698; Field, 113,451; Finch, 140,473; Flos, 92,322; Foley, 191,507; Front of Escott, 54,711; Front of Leeds & Lansdowne, 169,765; Front of Yonge, 175,703; Fullerton, 105,028; Galway & Cavendish, 117,845; Georgian Bay, 168,431; Gilles, 51,305; Glackmeyer, 105,855; Glamorgan, 97,052; Glanbrook, 274,161; Glenelg, 57,064; Goderich, 140,583; Golden, 533,000; Gordon & Allen West, 44,909; Gosfield North, 204,107; Gosfield South, 460,879; Goulbourn, 430,312; Grattan, 60,133; Greenock, 76,745; Grey, 126,686; Griffith & Matawatchwan, 39,011; Guelph, 74,685; Hagar, 121,141; Hagarty & Richards, 101,230; Hagerman, 88,328; Haldimand, 100,130; Hallowell, 280,762; Hamilton, 284,820; Harley, 88,263; Harris, 33,558; Harvey, 173,993; Harwich, 444,228; Hawkesbury East, 178,336; Hawkesbury West, 127,116; Hay, 105,969; Head, Clara & Maria, 31,970; Herschel, 77,782; Hibbert, 79,413; Hilliard, 51,296; Hillier, 82,511; Hilton, 37,336; Himsworth North, 324,658; Himsworth South, 153,372; Hinchinbrooke, 79,094; Holland, 94,852; Hope, 114,861; Hornepayne, 570,865; Horton, 77,511; Howard, 100,708; Howick, 183,920; Howland, 149,234; Hudson, 51,828; Hullett, 144,362; Humphrey, 207,035; Hungerford, 111,371; Huntingdon, 81,675; Huron, 216,810; Ignace, 675,571; Innisfil, 1,128,537; Jaffray & Melick, 370,344; James, 149,110; Johnson, 129,903; Jocelyn, 36,774; Kalada, Anglesea & Effingham, 107,965; Kennebec, 68,569; Kenyon, 145,908; Keppel, 128,443; Kerns, 45,178; Kincardine, 179,653; King, 214,247; Kingston, 1,412,233; Kinloss, 75,765; Kitley, 94,269; Laird, 103,864; Lake of Bays, 128,397; Lanark, 64,273; Lancaster, 255,353; Larder Lake, 250,751; La Vallee, 80,201; Lavant, Dalhousie & North Sherbrooke, 86,423; Laxton, Digby & Longford, 56,032; Limerick, 37,529; Lindsay, 50,806; Lobo, 133,362; Lochiel, 206,464;

MINISTRY OF MUNICIPAL AFFAIRS — Continued

Logan, 116,223; London, 178,823; Longueuil, 46,536; Loughborough, 302,788; Lutterworth, 72,819; MacDonald et al, 175,757; Machar, 101,084; Machin, 159,067; Madoc, 70,244; Maidstone, 547,090; Malahide, 492,433; Malden, 342,320; Manitouwadge, 1,013,557; Manvers, 128,495; Marathon, 1,362,834; Mara, 202,421; Mariposa, 221,881; Marmora & Lake, 103,469; Maryborough, 130,622; Matchedash, 53,735; Matilda, 165,140; Mattice-Val-Cote, 349,329; McCrosson & Tovell, 32,253; McDougall, 251,864; McGarry, 310,680; McGillivray, 60,797; McKellar, 132,272; McKillop, 82,050; McMurrich, 74,505; McNab, 202,278; Medonte, 169,931; Melancthon, 50,404; Mersea, 448,019; Metcalfe, 30,103; Michipicoten, 855,087; Minto, 197,535; Monmouth, 83,945; Mono, 104,556; Montague, 170,084; Monteagle, 50,609; Moonbeam, 249,578; Moore, 367,826; Morley, 294,929; Mornington, 155,319; Morris, 108,143; Morson, 37,257; Mosa, 38,199; Mountain, 135,899; Mulmur, 68,171; Murray, 214,661; Muskoka Lakes, 340,271; Nairn, 41,224; Nakina, 347,894; Neebing, 115,052; Nichol, 114,648; Nipigon, 418,134; Nipissing, 152,537; Norfolk, 379,580; Normanby, 92,836; North Algona, 32,218; North Burgess, 56,403; North Dorchester, 296,555; North Dumfries, 98,601; North Easthope, 48,401; North Elmsley, 84,409; North Fredricksburgh, 132,142; North Marysburgh, 48,885; North Plantagenet, 183,123; Norwich, 886,525; Nottawasaga, 197,903; Oakland, 57,967; O'Connor, 66,359; Olden, 61,894; Oliver, 203,226; Onondaga, 39,172; Opasatika, 147,505; Ops, 98,772; Orford, 43,283; Orillia, 262,679; Oro, 228,872; Osgoode, 465,791; Osnabruck, 278,722; Oso, 89,220; Osprey, 57,332; Otonabee, 151,336; Oxford-on-Rideau, 171,324; Piapoonge, 263,628; Pakenham, 76,917; Palmerston & NS Canonto, 43,772; Papineau, 68,188; Peel, 70,629; Pembroke, 57,285; Percy, 136,978; Perry, 190,428; Petawawa, 212,448; Pickle Lake, 264,343; Pilkington, 53,758; Pittsburgh, 281,537; Plumber Additional, 95,446; Plympton, 192,782; Portland, 195,461; Prince, 70,950; Proton, 54,888; Puslinch, 134,095; Radcliffe, 67,059; Raglan, 40,611; Raleigh, 248,277; Rama, 75,140; Ramsay, 106,690; Ratter & Dunnet, 190,494; Rawdon, 86,695; Rear of Leeds & Landsdowne, 145,605; Rear of Yonge & Escott, 59,193; Red Lake, 912,390; Red Rock, 374,229; Richmond, 182,925; Rideau, 245,863; Rochester, 279,115; Rolph et al, 82,083; Romney, 158,348; Ross, 102,672; Roxborough, 190,616; Russell, 465,038; Rutherford & George Island, 101,213; Ryerson, 75,034; Sandfield, 39,050; Sandwich South, 139,789; Sandwich West, 2,121,204; Sarawak, 87,361; Sarnia, 1,266,986; Saugeen, 98,932; Schreiber, 549,959; Scugog, 341,511; Sebastopol, 49,517; Seymour, 182,024; Sheffield, 79,943; Sherborne et al, 222,304; Sherwood, Jones & Burns, 117,806; Shuniah, 270,724; Sidney, 467,508; Sioux Narrows, 77,018; Smith, 284,221; Snowdon, 46,040; Sombra, 318,568; Somerville, 107,826; Sophiasburgh, 57,105; South Dorchester, 68,277; South Dumfries, 222,385; South Easthope, 60,090; South Elmsley, 112,970; South Gower, 53,039; South Marysburgh, 41,711; South Monaghan, 44,818; South Plantagenet, 131,741; South Sherbrooke, 55,148; South-West Oxford, 209,516; Southwold, 134,323; Springer, 288,434; Stafford, 193,134; Stanhope, 121,072; Stanley, 121,225; St. Edmunds, 125,179; Stephen, 347,618; St. Joseph, 153,201; Stormont, Dundas & Glengarry, 973,098; Storrington, 163,596; Strong, 129,288; St. Vincent, 80,336; Sullivan, 87,498; Sunnidale, 70,755; Sydenham, 86,765; Tarbutt & Tarbutt Additional, 58,915; Tay, 374,304; Tecumseth, 123,691; Tehkummah, 64,929; Temagami, 277,570; Terrace Bay, 521,278; The Archipelago, 536,747; The North Shore, 338,998; The Spanish River, 183,624; Thessalon, 102,433; Thurlow, 157,845; Tilbury East, 125,841; Tilbury North, 177,855; Tilbury West, 160,672; Tiny, 512,699; Tosorontio, 78,258; Tuckersmith, 278,963; Tudor & Cashel, 45,366; Turnberry, 108,163; Tyendinaga, 93,215; Usborne, 94,277; Uxbridge, 387,907; Val Rita-Harty, 369,475; Verulum, 126,922; Vespra, 311,057; Wainfleet, 243,980; Wallace, 117,225; Warwick, 78,551; Wellesley, 198,979; West Carleton, 401,903; West Garafraxa, 77,091; West Gwillimbury, 96,921; West Lincoln, 323,209; West Luther, 42,820; Westmeath, 121,797; Westminster, 295,813; West Nissouri, 132,968; West Wawanosh, 74,865; West Williams, 77,599; White River, 244,881; Wilberforce, 85,364; Williamsburgh, 145,947; Wilmot, 228,121; Winchester, 172,965; Wolfe Island, 61,159; Wolford, 51,063; Wollaston, 53,759; Woolwich, 268,041; Worthington, 33,954; Yarmouth, 310,776; Zone, 43,379; Zorra, 158,269.

Villages (\$12,409,315):

Ailsa Craig, 114,386; Alfred, 83,763; Alvinston, 67,301; Arkona, 37,872; Arthur, 159,440; Athens, 67,575; Bancroft, 211,029; Barry's Bay, 156,417; Bath, 38,418; Bayfield, 284,126; Beachburg, 36,553; Beeton, 196,529; Belmont, 47,285; Bloomfield, 31,728; Blyth, 83,261; Bobcaygeon, 179,915; Brussels, 100,457; Burk's Falls, 186,755; Cardinal, 150,023; Casselman, 156,679; Chalk River, 120,431; Chatsworth, 32,379; Chesterville, 176,207; Clifford, 50,797; Cobden, 92,777; Colborne, 173,106; Coldwater, 79,273; Cookstown, 50,435; Creemore, 91,286; Drayton, 72,089; Dundalk, 157,484; Dutton, 86,097; Eganville, 146,945; Elmvale, 75,287; Elora, 160,031; Erieau, 64,011; Erie Beach, 41,414; Erin, 100,856; Fenelon Falls, 151,990; Flesherton, 59,887; Frankford, 176,801; Glencoe, 170,064; Grand Bend, 112,838; Grand Valley, 95,678; Hastings, 155,272; Havelock, 125,109; Hensall, 71,897; Hilton Beach, 35,868; Iron Bridge, 125,468; Iroquois, 52,681; Killaloe Station, 47,286; L'Orignal, 134,703; Lakefield, 310,234; Lanark, 51,902; Lancaster, 83,887; Lion's Head, 38,591; Lucan, 145,699; Lucknow, 83,871; Madoc, 126,844; Magnetawan, 39,336; Markdale, 150,800; Marmora, 157,565;

MINISTRY OF MUNICIPAL AFFAIRS --- Continued

Maxville, 49,439; Merrickville, 125,928; Midmay, 180,906; Millbrook, 103,448; Milverton, 188,000; Morrisburg, 141,920; Neustadt, 44,264; Newburgh, 33,517; Norwood, 169,721; Oil Springs, 49,322; Omemee, 55,388; Paisley, 180,710; Petawawa, 344,139; Plantagenet, 121,113; Point Edward, 194,303; Port Burwell, 107,603; Port McNicholl, 183,165; Port Stanley, 251,123; Ripley, 41,140; Rockcliffe Park, 112,153; Rodney, 78,836; Rosseau, 33,660; South River, 160,013; St. Clair Beach, 194,987; Stirling, 186,610; St. Isidore de Prescott, 99,732; Sundridge, 121,148; Tara, 97,737; Teeswater, 94,045; Thamesville, 103,017; Thedford, 88,283; Tiverton, 55,788; Tottenham, 215,127; Tweed, 174,863; Victoria Harbour, 169,551; Vienna, 37,782; Watford, 65,446; Wellington, 74,503; West Lorne, 92,106; Westport, 135,384; Wheatley, 173,874; Winchester, 137,862; Woodville, 44,908; Wyoming, 169,669; Zurich, 62,394.

Others (\$38,192,035):

Association of Municipalities of Ontario, 120,000; Association of Municipal Clerks, 119,600; Disaster Relief Assistance to Victims, 95,817; Faith Non-Profit Housing Corp., 2,752,812; Hearst Planning Board, 32,870; Lake Superior Board of Education, 494,529; Lakehead Board of Education, 121,437; Mantoulin Planning Board, 40,000; Ministry of Transportation & Communication, 45,859; Moosonee Development Area Board, 1,411,965; Ontario Business Improvement Area, 45,000; Ontario Disaster Relief Program, 94,694; Ontario Municipal Management Development Board, 86,037; Skills Employment Program, 29,024,682; Ottawaska Housing Corp., 777,783; Sault Ste. Marie North Planning Board, 75,000; Temagami Planning Board, 40,000; University of Western Ontario, 60,000; West Nipissing Planning Board, 41,509; Accounts under \$30,000 — 2,712,441.

Less: Recoveries from other Ministries (\$31,471,058):

Ministry of Agriculture, 339,187; Ministry of Environment under the Municipal Tax Assessment Act, 1,866,893; Ministry of Revenue, 73,743; Ministry of Skills Development, 29,024,682; Ontario Womens Directorate, 166,553.

Less: Statutory Payments to Municipalities under the Shoreline Property Assistance Act (\$2,923,500).

Other Transactions — Net Interest (\$6,559,714):

Commercial Area Improvement Program, 602,989; Regional Infrastructure Loans (Ontario Housing Action Program), 5,791,320; Shoreline Property Assistance Act, 165,405.

Statutory (\$2,961,123)

Minister's Salary (\$28,743)

Hon. B. Grandmaître	April 1 to September 28, 1987	14,214
Hon. J. Eakins	September 29, 1987 to March 31, 1988	14,529

Parliamentary Assistant's Salary (\$8,880)

R. Haggerty	April 1, 1987 to September 28, 1987	4,391
D. Neumann	September 29, 1987 to March 31, 1988	4,489

Shoreline Property Assistance Act (\$2,923,500)

PUBLIC ACCOUNTS, 1987-88

MINISTRY OF MUNICIPAL AFFAIRS — Concluded

Summary of Expenditure

Voted		
Salaries and Wages 19	,991,714	
	2,981,756	
	,203,835	
Other Payments	,839,346	
		925,016,651
Statutory		2,961,123
Total Expenditure, Ministry of Municipal Affairs		\$927,977,774

OFFICE RESPONSIBLE FOR NATIVE AFFAIRS

Hon. I. G. Scott, Minister

DETAILS OF EXPENDITURE

Voted

Salaries and Wages (\$728,902)

Temporary Help Services (\$45,190): Management Board of Cabinet, 43,744; Accounts under \$30,000 - 1,446.

Employee Benefits (\$73,774)

Payments to Treasurer of Ontario re: Canada Pension Plan, 7,757; Dental Plan, 3,276; Group Insurance, 1,394; Long Term Income Protection, 3,563; Ontario Health Insurance Plan, 7,705; Public Service Superannuation Fund, 26,961; Superannuation Adjustment Fund, 5,475; Supplementary Health and Hospital Plan, 3,554; Unemployment Insurance, 12,514.

Maternity Allowance, 2,768.

Less: Inter-Ministry Payments (1,193).

Travelling Expenses (\$42,428)

T. K. Eger, 6,236; L. G. Ugarenko, 7,018; Accounts under \$6,000 - 29,174.

Other Payments (\$1,131,899)

Materials, Supplies, etc. (\$405,181):

Computerland, 36,694; M. R. Krasnick, 31,056; Nishnawbe-Aski Nation, 100,000; Accounts under \$30,000 - 237,431.

Grants, Subsidies, etc. (\$847,718):

Support for tripartite and aboriginal negotiations between governments and Native groups (\$657,261):
Grand Council Treaty No. 3, 70,230; Grassy Narrows Indian Band, 32,448; Indian Commission of Ontario, 171,868; Islington Band Council, 31,200; Nishnawbe-Aski Nation, 138,707; Ontario Metis and Non-Status Indian Band, 46,635; Union of Ontario Indians, 57,956; Accounts under \$30,000 - 108,217.

Ontario Native Council on Justice (\$30,069): Ontario Native Council on Justice, 219,459.

Less: Recoveries from other Ministries (\$189,390):

Attorney General, 37,878; Community and Social Services, 37,878; Consumer and Commercial Relations, 37,878; Correctional Services, 37,878; Solicitor General, 37,878.

Trustees of the British Museum, 100,000; Michipicoten Indian Band, 36,000.

Accounts under \$30,000 - 24,388.

Less: Recoveries from other Ministries (\$121,000): Accounts under \$30,000 — 121,000.

 Total Other Payments
 .1,131,899

PUBLIC ACCOUNTS, 1987-88

OFFICE RESPONSIBLE FOR NATIVE AFFAIRS — Concluded

Summary of Expenditure

Voted	
Salaries and Wages	728,902
Employee Benefits	73,774
Travelling Expenses	42,428
Other Payments	1,131,899
Total Expenditure, Office Responsible for Native Affairs	\$1,977,003

MINISTRY OF NATURAL RESOURCES

Hon. V. Kerrio, Minister

DETAILS OF EXPENDITURE

Voted

Salaries and Wages (\$209,545,504)

Temporary Help Services (\$1,244,962):

Canadian Corps. of Commissionaires, 33,857; D.G.S. Group, 48,937; Employers Overload Co., 58,403; Harrington Marketing Ltd., 33,059; Hi-Corps. Office Assistance Ltd., 40,312; Linda Kaye & Associates Inc., 104,278; Management Board of Cabinet, 579,461; Manpower Temporary Services, 32,880; Pinstripe Personnel Inc., 75,537; Temporarily Yours, 59,792; Total Employment Services, 94,820; Accounts under \$30,000 - 83,626.

Less: Recoveries from other ministries (\$12,147,800):

Government Services, 108,796; Northern Development and Mines, 1,164,844; Treasury and Economics, 8,638,851; Skills Development, 2,230,820; Accounts under \$30,000 - 4,489.

Employee Benefits (\$31,280,325)

- Payments to the Treasurer of Ontario re: Canada Pension Plan, 3,464,508; Dental Plan, 1,260,020; Group Insurance, 325,771; Long-Term Income Protection, 1,251,474; Ontario Health Insurance Plan, 3,336,997; Public Service Superannuation Fund, 7,260,707; Supplementary Health and Hospital Plan, 1,599,301; Superannuation Adjust-Fund, 1,423,104; Unemployment Insurance, 5,587,216;
- Other Benefits Attendance Gratuities, 1,374,082; Maternity Supplementary Unemployment Benefits, 119,745; Severance Pay, 801,954; Workers' Compensation Board, 2,237,951; Voluntary Exit Opportunity Option 1, 1,537,154; Voluntary Exit Opportunity Option 2, 383,623; Accounts under \$30,000 11,701.

Less: Recoveries from other Ministries (\$694,983):

Northern Development and Mines, 84,222; Treasury and Economics, 481,564; Skills Development, 123,301; Accounts under \$30,000 - 5,896.

Travelling Expenses (\$11,079,530)

Hon. V. Kerrio, 4,125; M. Mogford, 4,236; G. Tough, 3,139;

- Abraham, K., 7,713; P. Allen, 13,167; R. P. Alton, 8,496; J. S. Anderson, 11,661; A. J. Armitage, 7,794; K. A. Armson, 21,658; E. R. Astley, 12,044; D. Austin, 6,657;
- Bailey, J. R., 6,340; W. P. Barber, 6,920; F. C. Barbetti, 7,239; M. P. Barker, 6.949; D. N. Barnim, 15,277; R. C. Beard, 22,275; J. E. Bell, 10,157; G. Bennett, 7,331; R. J. Beny, 6,059; W. L. Bertrand, 6,749; P. Bewick, 6,735; J. H. Bingley, 15,700; A. Bisschop, 9,218; A. R. Bisset, 11,822; W. Borecki, 11,603; W. Bowles, 6,056; C. Brown, 6,953; F. Bruin, 7,882; P. Bryant, 8,513; D. Buck, 10,041; M. Buck, 7,454; V. E. Bursey, 15,138; J. Byer, 9,787;
- Caie, W. J., 7,851; M. Campbell, 8,216; R. A. Campbell, 13,596; T. E. Campbell, 13,585; A. Campeau, 8,659; B. T. Cannon, 8,241; C. E. Carter, 12,368; J. R. Cary, 13,275; R. A. Cassidy, 7,068; K. J. Chambers, 8,607; M. Chambers, 7,456; R. B. Chang, 6,864; Y. Charette, 11,242; J. R. Chevalier, 13,095; J. Christian, 6,972; J. J. Churcher, 15,582; C. D. Clark, 26,296; R. J. Cleroux, 8,474; R. Cockerline, 8,182; D. Colvin, 7,643; G. W. Connell, 6,267; W. J. Cook, 11,612; I. M. Crawford, 8,381; P. Crosby, 7,540; P. Crystal, 10,022;
- Dick, J. P., 6,676; C. Dickland, 6,165; G. Doan, 7,077; T. E. Dodds, 6,478; D. P. Dodge, 6,816; H. Dombrowsky, 6,282; J. Dougan, 9,120; L. A. Douglas, 6,075; P. E. Doyle, 8,177; L. Drennan, 6,418; D. P. Drysdale, 8,974; F. Dunn, 6,196;

Elder, D. H., 7,605; M. Elliott, 7,406; C. E. Emblin, 14,258; G. W. Evershed, 9,231;

Fedchak, D., 6,969; K. G. Fenwick, 10,825; B. A. Ferguson, 7,977; G. H. Ferguson, 9,367; R. T. Fleet, 24,227;
 T. W. Fletcher, 7,486; D. Flieler, 12,001; G. Forma, 7,187; D. R. Fortner, 15,358; W. K. Fullerton, 12,622;

- Gagnon, P. R., 8,936; R. Galloway, 9,986; M. R. Garrett, 6,108; W. D. Gartley, 8,113; R. Gibson, 10,794; J. H.
 Gillham, 11,356; W. C. Gilmore, 9,988; C. Glerum, 7,093; J. F. Goodman, 20,305; D. Gordon, 8,388; J. R.
 Grayston, 9,475; R. B. Greenwood, 10,921; R. W. Groves, 7,608; P. W. Gryniewski, 8,045;
- Hadley, J. K., 10,271; D. A. Hagan, 7,136; D. Hagman, 6,034; M. O. Hall, 19,750; P. Hardy, 13,754; C. D. Harrison, 8,333; R. J. Harrison, 9,073; C. A. Haxell, 8,616; J. J. Healey, 7,642; L. E. Heyens, 7,107; T. N. Hill, 6,410; J. V. Hood, 8,083; W. A. Hutchison, 6,783; P. Hynard, 11,501;

Innes, D., 7,599; T. Isherwood, 24,519; E. Iskra, 6,294;

James, D. M., 12,583; D. R. Johnston, 11,114; D. Jovic, 7,811; J. Juzwik, 14,356;

- Keast, E. R., 9,788; J. Kekanovich, 7,657; T. Kellar, 10,696; L. O. Keller, 7,832; K. M. Kelly, 6,627; F. Kennedy, 22,242; J. R. E. Kenrick, 17,843; M. Kershaw, 6,636; R. N. Kervin, 13,518; R. J. Kincaid, 8,320; R. A. Klapprat, 9,087; H. Kling, 8,024; Dr. M. A. Klugman, 14,161; E. Koshowski, 10,230; W. Kostantin, 6,995; R. Kreutzwiser, 8,769; J. T. Kus, 15,595;
- Lachowsky, S. J., 9,542; L. S. Lambert, 16,975; R. Landry, 17,177; W. R. Lannin, 6,011; D. G. Larmand, 14,819; C. Lemon, 9,451; R. Lessard, 13,855; M. G. Lewis, 13,873; H. A. Liljalehto, 7,845; D. Lindstrom, 9,880; L. H. Lingenfelter, 41,199; J. A. Lipinski, 7,150; B. Little, 10,678; E. H. Lucking, 8,060; J. Lunn, 17,908;
- Maclean, J. A., 6,345; J. L. Maffei, 12,600; W. D. Mansell, 7,616; E. Markus, 6,941; G. E. Martelle, 8,811; J. Mason, 7,826; P. McBay, 10,020; G. N. McCauley, 9,410; A. McClellan, 6,618; G. A. McCormack, 32,470; P. A. McDonald, 14,122; F. McGowan, 6,712; D. E. McHale, 12,550; M. McIntyre, 8,025; K. M. McWhirter, 9,783; E. G. Mersereau, 9,985; H. A. Miles, 6,528; M. S. Millar, 7,097; W. M. Millar, 7,484; J. Miller, 6,971; W. H. Mills, 8,300; J. G. Minor, 32,499; P. Mongraw, 19,763; J. R. Morton, 7,789; H. L. Multimaki, 6,544; L. J. Munro, 6,573; E. E. Murphy, 21,235; D. J. Murray, 7,883; J. D. Murray, 11,017; L. Myllynen, 6,010;

Nicholson, S. A., 8,514; J. D. Nolan, 10,423; N. D. Nurse, 6,156;

Oatway, J. R., 8,652; R. M. Odell, 10,583; G. C. Oldford, 18,856; S. Olson, 11,616; L. Owsiacki, 9,666;

Pala, S., 11,094; B. R. Parker, 7,815; D. R. Parker, 8,665; S. B. Panting, 6,676; F. Pinto, 7,381; G. G. Pyzer, 9,068;

Quinn, A., 18,505;

- Raitanen, E. M., 6,987; W. E. Raitanen, 6,330; R. M. Rauter, 8,383; R. J. Reffle, 7,344; T. M. Richardson, 7,143;
 R. A. Riley, 13,668; B. Riviere, 10,950; K. Robertson, 6,818; B. Robson, 6,915; G. K. Rodgers, 7,854; D. Rogers, 10,327; A. Ross, 11,219; C. J. Roswalka, 9,094; M. F. Rush, 15,616; A. Ryan, 15,108; R. A. Ryder, 11,796;
- Sandilands, B. A., 7,532; B. Schnieders, 6,126; D. W. Scott, 9,241; L. Searle, 6,750; J. H. Sellers, 11,138; D. W. Simkin, 8,189; V. Singray, 9,451; J. C. Slot, 7,458; H. Smith, 6,872; J. B. Starr, 8,858; W. C. Stevens, 8,396; A. L. Stewart, 6,478; J. R. Stork, 8,721; W. J. Straight, 18,773; P. A. Strassburger, 6,042; D. Strelchuk, 8,649; F. D. Swant, 18,239;
- Tensen, W., 11,437; S. W. Thatcher, 7,960; A. G. Thomas, 7,865; B. I. Thomas, 16,197; R. I. Thompson, 10,647; G. G. Thomson, 7,441; D. L. Till, 6,842; M. Treitz, 6,799; G. Tupling, 6,296; T. Tworzyanski, 12,643;

Uhlig, P. W., 7,846;

- Vallilee, D., 10,251; H. P. Van Bers, 9,052; J. A. Vandermeer, 6,621; John Vangreene, 9,572; D. Villard, 6,800; W. Vonk, 12,136;
- Waldram, J. M., 9,112; H. Walsh, 11,241; D. Walters, 18,204; L. Walton, 10,613; N. Ward, 14,242; P. Ward, 14,064;
 W. D. Wardle, 11,454; P. Waring, 10,579; F. S. Watson, 6,615; V. H. Wearn, 7,637; A. L. Wells, 7,109; R. P. Wells, 7,364; A. R. Welton, 13,722; R. G. White, 14,304; R. A. White, 12,068; G. R. Whitney, 8,320; M. J. Williams, 11,916; J. C. Williamson, 6,570; M. Willick, 15,380; D. Wilson, 6,352; D. D. Wilson, 6,070; E. G. Wilson, 6,940; F. Wilson, 7,565; G. K. Winterton, 17,364; G. T. Wood, 6,099; D. O. Wray, 18,949; E. A. Wright, 8,662; L. Wright, 15,704; P. R. Wyatt, 12,890;

Yoshida, H. K., 8,544; J. K. Young, 14,395; S. Yundt, 10,438;

Zarac, M., 6,283; J. M. Zarzycki, 11,487; R. E. Zdancewicz, 8,739; J. Zul, 10,445;

Accounts under \$6,000 - 8,681,626.

Less: Recoveries from other Ministries (\$494,886):

Northern Development and Mines, 96,511; Treasury and Economics, 353,690; Skills Development, 33,199; Accounts under \$30,000 - 11,486.

Other Payments (\$300,519,798)

Materials, Supplies, etc., (\$250,769,057):

- A & B Ford Sales Ltd., 32,321; A & K Builders Supplies Ltd., 34,708; A & M Enterprises, 654,972; A & P Co. Ltd., 39,658; A & R Greenhouses Limited, 516,926; ABA Tool & Die Inc., 31,275; AHS Canada Inc., 34,832; AVX Management Services Inc., 52,545; Abbot Laboratries Limited, 1,312,603; The Abbot Jenkins Design Group, 51,700; Abinger Tree Harvesting, 43,867; Abitibi Helicopters Limited, 297,483; Abitibi-Price Incorporated, 6,846,165; ABSO Blueprints Ltd., 37,018; Accuphoto, 31,236; Ace Auto Leasing Ltd., 193,638; Acklands Limited, 239,620; Ackron Enterprises, 43,825; Acrow (Canada) Limited, 165,761; Action Trailer Sales & Leasing Ltd., 65,475; Advanced Data Management Inc., 93,655; Agema Infrared Systems, 66,374; Agric Air Inc., 816,654; Agrodrain Systems Limited, 43,814; Aidie Creek Gardens, 724,717; Air Muskoka, 71,845; Air Ontario, 927,408; Airlane Motor Hotel, 44,998; Aitken Motors (1971) Ltd., 68,773; Peter Aitken Trucking, 71,097; Leo Alarie and Sons Ltd., 409,160; Albery Pullerits Dickson & Associates (1977) Ltd., 183,833; Algonquin Forestry Authority, 817,944; Allan's Home Hardware, 38,848; Dean Allen, 177,374; Craig Allison, 65,372; Alpine Helicopters Ltd., 37,300; Amanda Graphics, 67,829; American Express Canada Inc., 202,835; Anchor Concrete Products Ltd., 30,779; Ancliffe Timber Ltd., 41,250; Emil Anderson Construction Co. Ltd., 72,101; John Ross Anderson, 55,352; Andpro Ltd., 32,607; F. F. Andrews Motors Ltd., 34,440; Apple Canada Inc., 81,707; Aquaforms Canada Ltd., 64,676; Aquanorth Farms Inc., 129,284; Aquarius Flight Inc., 177,672; Arbex Forest Development Company Inc., 156,495; Arc Industries, 89,886; Arkon Safety Equipment Inc., 30,011; Armand Albert, 42,342; Armco Westeel Incorporated, 50,045; P. H. Armstrong Motors Ltd., 69,906; Armstrong Van & Storage Ltd., 42,316; Armtec Inc., 289,073; Arnone Van & Storage, 43,835; Arnott Building Systems, 54,536; Arnprior Sportland, 31,296; Arrow Plumbing Inc., 68,587; Associated Helicopters Ltd., 95,483; Atikokan Aero Service Ltd., 56,842; Atkinson's Service, 33,232; Atwood Air Ltd., 144,913; Auburn Contractors, 40,594; Avalon Aviation, 122,509; Avax International Inc., 43,041; Aviall, 167,225; Avis Rent-A-Car, 323,902; Awareness Communications Inc., 34,771; Awood Air Ltd., 174,405; Azilda Lumber Ltd., 38,912;
- B & J Equipment Rentals Limited, 492,897; B & M Delivery Service, 31,915; BGM Colour Laboratories Limited, 37,383; Bacic Dennis, 32,410; Baerg Mathew, 57,289; Bainbridge Construction, 57,738; Bancroft Motors Ltd., 183,974; Bancroft Sand & Gravel, 39,663; Ron Bang, 37,690; Barber-Ellis Division of Barbecon Inc., 52,361; Bardon Supplies Limited, 38,688; Barino Construction Ltd., 43,262; Bark Reforestation Inc., 1,773,644; Bill Barkley, 36,917; J. D. Barnes Limited, 785,088; BASF Canada Inc., 33,642; Stan Bates Company Ltd., 1,299,886; Bay City Contractors (Thunder Bay) Inc., 148,198; Bay-Walsh Ltd., 97,255; Bearskin Lake Air Service Ltd., 348,588; Beaver Lumber Co. Ltd., 206,399; Belisle Automobiles 69 Ltd., 96,530; Bell & Howell Ltd., 46,047; Bell Canada, 3,333,473; George H. Bell OLS., 38,407; L. Bellehumeur & Sons Construction Ltd., 41,799; Belleville Tree Service, 61,381; Ben's Auto Shop, 38,655; Benchmark Construction, 166,853; Bennett & Norgrove Ltd., 155,452; Jacques Benoit Land Clearing, 58,017; Berthiaume Fuels, 49,720; Biloski Brothers Sand & Gravel Ltd., 60,848; Biloski Contractors Ltd., 74,235; Binkley Lawn & Garden Care Ltd., 197,133; Biological Equipment, 35,322; Birchill Nurseries, Inc., 548,381; Bisco, 61,094; Bizcon Inc., 49,344; Black Bay Contracting & Enterprises Ltd., 88,963; Black Photo Corporation, 41,112; A Blakely Welding, 44,247; Blazecka's Greenhouses Inc., 265,681; J.A. Bliss, 42,500; Bobay Home Builder's Supplies Ltd., 46,315; Boise Cascade Canada Ltd., 8,651,064; Amy Jean Bolduc, 222,182; Boles's Feeds Limited, 34,275; Bonar Packaging Ltd., 201,983; Booth Aquatic Research Group Inc., 62,832; Bordaire Limited, 293,554; Boston's Ltd., 52,736; Brantford Scale (BR)., 409,999; Bordon Boothby & Co. Ltd., 38,600; Brighton Carpentry, 32,275; Brinkman & Associates Reforestation Ltd., 1,125,187; Brisson Business Products Inc., 30,390; Broland Enterprises Inc., 201,629; Brooks Advertising Associates Sault Ste. Marie Ltd., 115,835; H. J. Brooks Contracting Ltd., 105,523; S & H Brooks Logging & Construction Ltd., 94,901; E R Broughton Associates Ltd., 128,337; Bruno's Contracting (Thunder Bay) Ltd., 174,330; Buchanan Forest Products Ltd., 265,820; Buckhorn Sand & Gravel Inc., 30,900; Budget Rent-A-Car (B.R.A.C.), 80,450; Bupont Buick-Pontiac Limited, 59,284; Dwight Burley Construction Inc., 78,267; Burlington Hydro-Electric Commission, 31,405; Dave Burt General Contractors Ltd., 31,049;

- CTG Inc., 49,856; Calcomp Canada Inc., 69,045; AMJ Campbell Van Lines, 30,592; Camroy Construction Limited, 132,104; Can-Ag Enterprizes Ltd., 32,025; Can-Du Air Ltd., 53,989; Can-Du Air Ltd., 53,610; Canada Post Corporation, 326,647; Canadair Ltd., 9,766,008; Canam Oil Services, 33,562; Canbar Inc., 30,021; Cardinal Research & Design Inc., 71,375; Carleton & Associate, 55,080; Carman Construction Inc., 104,948; Case Power & Equipment, 96,574; Cashway Building Centre, 83,124; Canadian Airlines International, 76,608; Castle & Cooke Techniculture Inc., 123,393; The Caterer, 32,746; Canadian Forestry Equipment Limited, 148,458; Canadian General Electric Company Limited, 139,253; Canadian Interagency Forest Fire Centre, 75,895; Canadian Mat Rentals & Janitorial Services, 59,290; Canadian National Railway, 415,936; Canadian Oxygen Lmited, 38,061; The Canadian Red Cross Society, 45,882; Canadian Tire Associate Store Newmarket, 331,646; Canadian Tree Planters Ltd., 210,050; Cedar Snag Silviculture Inc., 192,982; Chambers and Miller Ltd., 36,339; Chapleau Supermarket Ltd., 61,851; Chemagro Limited, 452,197; Chemise Empire Itee., 33,665; Chemonics Industries (Canada) Ltd., 31,306; Chenier Motors Limited, 57,498; Chimo Building Centre, 33,885; The Chronicle-Journal & The Times-News, 47,573; CIBA-Geigy Canada Ltd., 84,139; Clardoch Leasing Inc., 231,164; Alex L. Clark Limited, 47,159; Clarm-Aire Ltd., 103,839; Clemmer Industries (1964) Limited, 41,833; Clevelands House, 42,094; Closed Loop Sales Inc., 34,337; Hector Clouthier & Sons Ltd., 92,392; Cloutier Builders & Supplies Ltd., 46,276; Coastal Steel Construction Ltd., 46,443; Cochrane-Dunlop Limited, 57,816; Cochrane Public Utilities Commission, 125,270; Cole-Division Joyce Furniture Inc., 94,459; Collins Home Hardware, 74,332; Comcor Engineering Ltd., 139,607; Compugen Systems Ltd., 46,392; Computech (Canada) Inc., 83,009; Computer Aid Accessories, 92,143; Computer Aided Design System Ltd., 61,716; Computer Book & Supply Centre, 46,700; Computer Express Inc., 43,556; Computer Genesis, 158,072; Computer Shack, 87,664; Computerland, 444,599; Comterm Inc., 91,669; Confederation College of Applied Arts and Technology, 37,673; Connaught Laboratories Limited, 730,336; Consumers' Cash & Carry, 40,218; Contact Resources Ltd., 41,527; Cook Lake Nurseries Ltd., 287,176; Copytrox Limited, 43,854; Cornwall Truck Centre Ltd., 33,559; R. L. Crain Inc., 31,552; Crawley & McCracken Co. Ltd., 84,191; Creekside Nursery Limited, 152,692; Crop Protection Services, 83,527; Crosstown Oldsmobile Chevrolet Ltd., 54,325; Croydon Furniture Systems Inc., 125,306; Cumming-Cockburn & Assoc. Limited, 54,008; Currie Bros. Ltd., 32,282; Currier & Smith Ltd., 41,672; Cycom Systems Ltd., 83,817;
- D & R. Equipment Rental & Sales Ltd., 296,202; DMR Group Inc., 39,858; DW Management, 45,266; La Caisse Populaire de Kapuskasing Limited, 198,950; C & G D'Amours Logging, 146,791; Dale & Company Ltd., 378,532; Daneff's Food Market, 32,887; Data Terminal Mart, 55,259; Datafile, 37,586; Gerald Davidson Plumbing & Heating Ltd., 30,997; Davis & Henderson Ltd., 64,917; De Havilland Aircraft of Canada Limited, 91,223; Leon Degagne Ltd., 58,372; Delcan, 299,930; Delta Helicopters Ltd., 285,011; Dendron Resource Surveys Ltd., 305,313; Denoco Energy Systems Ltd. & Sunray Pool & Patio, 93,596; Lawrence Derouard, 143,017; Derouard Motor Products Ltd., 30,349; Derry Michener Booth & Wahl, 64,942; Devlin Timber Company Limited, 902,143; Digital Equipment of Canada Ltd., 3,104,994; Digwall Ford Sales Ltd., 66,867; Dipix Technologies Inc., 194,499; Domco Foodservices, 115,225; Dominion Bridge Co. Ltd., 388,945; Dominion Chain, 145,909; Dominion Pegasus Helicopters Ltd., 1,775,498; Domtar Forest Products, 5,170,379; Domtar Packaging Corrugated Containers Division, 50,521; Ed Donnelly Contractor, 32,062; Dow Chemical Canada Inc., 39,324; Dryden Flight Centre Ltd., 58,354; Dubreuil Brothers Limited, 2,254,185; Denis Duchesneau Logging, 34,337; Dennis M. Dumphy, 80,135; Ivan Dunford Co. Ltd.-Excavating, 39,737; Glen Dunlop Plumbing, Heating & Supplies Ltd., 104,006; Dunwoody & Company, 54,732; Dutch Mill Greenhouses, 31,554; Dyplex Communications Ltd., 149,195;
- E.C. Battery Canada Corp., 31,201; Earle & Earl & Assoc. Inc., 56,811; Eastview Pontiac Buick Ltd., 168,250; Eastway Tank Pump & Meter Ltd., 153,363; Ecocern Inc., 73,061; Ecological Services for Planning Ltd., 180,109; Econometric Research Ltd., 50,000; Economy Supermarket, 52,169; E. B. Eddy Forest Products Ltd., 4,866,974; Electro Sonic Inc., 65,511; H. J. Elie Trucking & Excavating, 31,115; R. M. Elliott Construction Sault Ste. Marie Ltd., 230,732; Emco Supply, 47,138; Emo Sales and Service, 669,341; Endleman Holder Launen Inc., 58,550; Enercorp Instruments Ltd., 38,393; Energreen Enterprises Inc., 1,476,778; Entre Computer Center, 68,825; Envirocon Ltd., 66,345; Environmental and Social Systems Analysis Ltd., 66,976; Environmental Applications Group Ltd., 46,469; Environmental Systems Research Institute Canada, 191,749; Equipment World Inc., 33,735; Era Helicopters Inc., 128,898; Essa Environmental & Social Systems Analysis Ltd., 87,499; Esso Petroleum Canada, 4,380,284; Euler Motors Ltd., 342,062; Even-Spray & Chemicals Ltd., 81,822; Everett's Forest Products, 147,642; Exucon Construction Co. Ltd., 270,978;
- Fairholt Graphics Ltd., 44,156; Farm Air Services, 418,985; C. A. Farmer Cartage Ltd., 165,550; Fibrecraft, 512,654; Field Aviation Co. Ltd., 223,518; Field Lumber Ltd., 3,249; Rosaire Filion Ltd., 120,636; Jack Findlay Motors Ltd., 214,303; Firestone, 41,347; Fisher Scientific Ltd., 82,591; Fisons Western Corp., 144,371; 531689 Ontario Inc., 509,459; Sir Sandford Fleming College, 255,146; Flightsafety Canada Ltd.,

78,875; The Flying Fireman Ltd., 869,324; Forbes Timber Ltd., 464,646; Forest Engineering Research Institute of Canada, 65,000; Forest Service USCA, 70,203; Forest Technology Systems Ltd., 61,599; Formac, 41,279; Fort Ignition (Ont.) Ltd., 38,949; Freeman Communications, 93,658; Friends of Wye Marsh, 107,522; Frontier Air Service, 40,234; Frontier Logging, 99,954; Future Tron, 49,460;

- Gamma Foundries Ltd., 41,448; Gatrem Fire Restoration, 56,786; Gaudino Catering, 42,606; General Airspray Ltd., 64,016; General Chemical Canada Ltd., 179,715; Genier Bros. Trucking Ltd., 134,310; Gentian Electronics Ltd., 93,043; Geographic Information System Technology, 32,674; Georgian Bay Airways, 187,676; Gestetner Inc., 39,285; Gibson Orchards Ltd., 41,330; Gilbertson Enterprises, 150,730; Global Upholstery Company Limited, 106,688; Global Wulfsberg Systems, 78,598; Golden West Aviation Inc., 230,818; Goodfellow Lumber Ltd., 36,707; Goodyear Canada Inc., 65,129; Gordon Motor Sales Muskoka Ltd., 135,010; Gordon Trailer Sales & Rentals Limited, 170,340; Goulard Lumber (1971) Limited, 89,262; Grand & Toy Ltd., 184,753; Grant Homecare Building Centre, 54,588; J. M. Grant Contractors (1986) Ltd., 707,704; Grassy Narrows Band, 30,928; Paul Gravelle Const. Ltd., 106,639; Great Lakes Forest Products Ltd., 9,694,911; Great Slave Helicopters Ltd., 76,186; Great West Timber Limited, 1,296,410; Greavette-Fox Pontiac Buick Cadillac Ltd., 42,476; Green Airways Limited, 30,754; Green Turf Lawn Care, 33,372; Griffin Bros. (Gananoque) Ltd., 56,976; Grundy's Nurseries, 359,432; Guillevin International Inc., 61,892; Gullwing Forestry, 259,399;
- Hakmet Ltd., 343,739; Hall Farms, 30,935; Hamilton Computer Sales & Rentals, 402,862; Hamilton/Avnet International (Canada) Ltd., 229,552; Harley's Supermarket (Ignace) Ltd., 33,793; Harrington Marketing Ltd., 33,059; Ross D. W. Hart, 34,008; Haveman Brothers Forestry Services Inc., 90,429; Healy Motor Sales (1985) Ltd., 37,515; The Hearst Farmers' Co-operative, 43,381; Hearst Forest Mgmt. Inc., 5,111,413; Heath & Sherwood (1964) Limited, 73,570; Heiketh Forest Access Ltd., 253,108; Helitac Ltd., 140,586; Helko Automated Products Inc., 36,448; Henry's, 52,868; Henson & Tregonning Logging Limited, 39,230; Hickerson-Langs Supply Company, 37,127; Hicks & Lawrence Ltd., 892,228; High-Line Aviation Ltd., 92,370; Highland Ford Sales Ltd., 87,212; Highland Helicopters Ltd., 146,815; Hike Metal Products Ltd., 51,775; George O. Hill Supply Ltd., 116,757; Hill's Greenhouses Ltd., 431,137; Hinterhoeller Yacht Sales Ltd., 60,298; Hiweld Ont. Inc., 99,594; Hodwitz Enterprises Ltd., 508,647; Hoey & McMillan Ltd., 41,907; Hogben Mayhew Hill, 80,659; Holiday Inns of Canada Ltd., 53,188; Holt Culvert & Metal Products Ltd., 37,163; Hoover Electric, 46,817; Robert & Susan Hopkins (Armstrong & Land in Trust), 39,855; Hotchkiss Forestry Enterprises, 118,060; Hotrum Motor Cars Ltd., 95,478; Houde's Confectionery, 34,872; Houser, Henry, Loudon & Syron, 569,875; Hovey Industries Ltd., 53,920; C. D. Howe Central Ltd., 145,813; Hub Equipment Ltd., 39,802; Wm. Huckell & Son Contracting Ltd., 36,264; The Bay, 59,459; Hughes-Owens Inc., 38,009; Huisson Aviation Ltd., 1,290,750; Hunter & Associates Ltd., 42,637; Huntsville Air Services, 36,144; The Huntsville Planing Mills Ltd., 84,013; Hutchinson Smiley Ltd., 41,390; Earl Hyatt, 87,300;
- I.C.G. Liquid Gas Ltd., 176,470; I.G.A. Food Stores, 132,797; IBM Canada Ltd., 131,405; Idon Corporation, 42,423; Inter City Papers Ltd., 126,585; Interactive Technology Inc., 112,551; Intercity Ford Sales Ltd., 171,555; Intercity Industrial Supply (1980) Ltd., 32,871; International Innovative Systems, 41,427; Intrans-Corp., 108,333; Islington Band #29, 89,692;
- J & J Sports, 76,758; J.A.P. Equipment Ltd., 72,191; James Bay Travel Ltd., 45,101; Jamieson Film Co., 39,651; Jeelick Incorporated, 49,711; Jellien Nurseries Armstrong Ltd., 271,436; Jerak Industries Limited, 55,224; Joy Plastics of Canada, 52,118;
- KBM Forestry Consultants Inc., 681,972; KD's Silviculture Contractors Inc., 68,109; K-W Food Services, 76,960; Kam Motors Ltd., 57,909; Kap Petroleum Service, 37,748; M. Kean Resources Inc., 126,104; Kelly Brothers Logging Contractors Ltd., 35,475; V. Kelner Airways Ltd., 35,122; Kenabeek Contractors Ltd., 51,663; Kenting Earth Sciences International Ltd., 121,713; J.A.C. Kernohan Construction Ltd., 118,529; Kimberly-Clark of Canada Ltd., 3,903,362; King Radio Corporation, 117,905; King West Communications, 84,570; Kingsway (KITL), 33,605; Kingsway Transport, 53,110; Klean Auto Leasing, 31,359; Klimack Construction Ltd., 30,376; Heinz Klinge, 176,392; Fred Klug, 39,199; Knowles Home & Building Centre, 79,941; Brad Knox, 36,794; Kodak Canada Inc., 266,142; Kom Inc., 50,416; M. Koostachin & Sons, 43,200; Koppers International Canada Limited, 48,778; Kresin Engineering & Planning Limited, 120,496; Kriska Transportation, 30,382; Kuipers Construction Ltd., 32,049; Kurz Home Centre, 44,468;
- L.J.B. Wood Fiber Ltd., 57,434; La Maison Verte, 298,704; G. Labelle, 42,714; M. J. Labelle Co. Ltd., 1,095,479; K. T. Lacarte Construction, 221,739; Lafleur Gardens Limited, 968,519; Daniel Lafond, 40,489; Theo Lafond, 139,021; Lajambe Forest Products Ltd., 53,950; Lake Erie Fish Packers & Processors Association, 44,150; Lauri Lake Timber, 85,000; Lakehead Freightways Limited, 42,516; Lakehead Motors Limited, 206,261; Land of Software, 47,638; Philip A. Lapp Limited, 111,300; Larchwood Greenhouses

Ltd., 42,256; Laser Innovations Inc., 42,142; Latos General Contracting Ltd., 74,347; Laurentian Business Products Centre Inc., 34,706; Laurentian Motors Sudbury Ltd., 56,460; Lava Mountain Ltd., 830,706; Laventhol & Horwath Ltd., 128,943; Lavis Contracting Co. Ltd., 44,202; Leavens Aviation Inc., 34,138; Bryan Lee, Linda Marie McCormack & Jane Marie McIntosh, 104,718; Lenbrook Industries Limited, 36,989; Frank Leonard, 46,587; Les Entreprises Chega Inc., 39,943; Levesque Lumber (Hearst) Ltd., 95,377; Levitt-Safety Limited, 51,184; Lew-Mar Leasing, 31,784; Liftair International Ltd., 463,439; Lightning Location and Protection Inc., 83,086; Liskeard Lumber Ltd., 173,054; Loews Westbury Hotel, 52,704; Longwood Forestry Services, 292,404; William J. Lougheed, 58,515; Lowerys Ltd., 46,074;

- MBB Helicopter Canada Ltd., 90,731; MCW Computers Ltd., 168,553; MD Business Systems, 41,684; MIT Flightexec Inc., 33,075; MMM Surveys & Consultants Ltd., 1,681,950; MPI Productions Ltd., 53,430; George Macdonald & Son, 47,237; Maclaren Engineers Inc., 66,683; Maclaren Plansearch Inc., 34,000; Maclin Enterprises, 32,532; Macpherson Chevrolet Oldsmobile Cadillac Inc., 143,925; D.E. Magee O.L.S., 34,400; Manitoulin Transportation, 40,336; Maple Grove (Kemptville) Ltd., 38,584; Maple Leaf Forestry & Ecological Services Limited, 79,789; Marcri Logging Inc., 39,070; Fred Marion General Trucking, 58,114; Markus Reforestation, 251,889; Marsh & McLennan Group Association Ltd., 66,296; Martech Systems Inc., 57,049; J. E. Martel & Sons Lumber Limited, 193,892; G. W. Martin Logging Limited, 186,702; Norm Martin Fuels Ltd., 43.613; Bill Mathews Motors Inc., 32,142; John E. Matuszek, 40,465; May & Baker Canada Inc., 208,767; McAinsh & Co. Ltd., 44,712; McBain Graphics, 46,542; McCutcheon Graphics Inc., 36,212; G.A. McDermott, 39,895; H.J. McFarland Construction Company Limited, 248,014; McGee Trucking & Contracting Ltd., 45,371; McKenzie Forest Products Inc., 1,982,160; McKim Advertising Ltd., 437,917; William McKinstry Limited, 60,139; A.B. McLean Ltd., 57,562; McManus & Associates Design Consultants Ltd., 60,138; McMunn Excavations Ltd., 35,578; Harold McQuaker Ent., Ltd., 145,903; McRae Lumber Co. Ltd., 36,744; Meti Telecommunication Installations Inc., 37,780; Michael Michalski Associates, 38,000; Roger Michaud Services Ltd., 54,000; Micro Mart Computers Ltd., 48,369; Microage Computer Stores, 45,418; Mid-nort Containers Ltd., 81,331; Midwest Helicopters Ltd., 789,902; Midwest Timber Contractors Inc., 31,484; Wm. Milburn & Sons Limited, 47,671; Miller Paving Ltd., 220,400; Miller Precast Ltd., 48,682; T & B Mills Trucking, 219,820; 524260 Ontario Ltd. o/a Millson Forestry Service, 393,900; William Milne & Sons Ltd., 78,997; Milton Equipment Co. Ltd., 30,960; Ministre des Finances du Quebec, 33,490; Ministries of: Agriculture & Food, 162,139; Attorney-General, 844,349; Correctional Services, 128,729; Government Services, 5,963,114; Health, 40,238; Transportation, 659,779; Moniteq Ltd., 37,129; Monsanto Canada Inc., 112,136; Moore Business Products, 33,042; Moose Creek Co., 61,306; W. S. Morgan Construction Ltd., 171,053; Motorola Limited, 290,286; Murray Bros. Lumber Company Limited, 73,353; Murray Shoemaker, 75,000; Muskoka Containerized Services Ltd., 81,864; Muskoka Ready Mix Ltd., 55,525;
- Nahanni Helicopters Ltd., 1,117,502; Nairn Centre Construction Company Limited, 135,095; Nasco Propane, 73,936; National Grocers Company Limited, 54,639; Nationwide Helicopters Ltd., 85,139; Nedco, 55,340; Nelson's Leisureland Ltd., 61,066; New Forest Contractors Inc., Acct. #766947, 749,836; New North Greenhouses Inc., 708,913; Niagara Relocatable Buildings, 55,533; Roy Nichols Motors Ltd., 81,822; Carl Nicholson, 32,370; Nighthawk Timber Co., 32,140; Nipissing Helicopters Inc., 476,688; Nipissing Resource Consultants Ltd., 161,911; Nor-Ont Supply Limited, 72,185; Norjohn Ltd., 56,491; North Gro Development Ltd., 504,194; North Shore Barge & Marine, 44,676; Northern Clonal Forestry Centre, 818,946; Northern Consolidated Equipment Sales & Services Inc., 37,233; Royal Bank of Canada and Northern Forest Service, 41,044; Northern Greenhouse Farms Ltd., 1402,686; Northern Mountain Helicopters Inc., 168,273; Northern Pressure Treated Wood Ltd., 67,000; Northern Telephone Limited, 556,320; Northern Wood Preservers Incorporated, 42,724; Northland Engineering Limited, 34,032; Northway Map Technology Ltd., 463,176; Northwest Marine Technology International Inc., 67,057; Northwest Petroleum Equipment Ltd., 63,492; Northwood Forestry 510831 Ltd., 195,510; Nutribec Ltee, 247,255;
- Oakville Hydro-Electric Commission, 56,134; Office Equipment Co. of Canada Ltd., 136,868; Ogivar Inc., 407,692; Okanagan Helicopters Ltd., 129,840; Olivetti Canada Ltd., 126,391; Ontario Battery Services Co. Ltd., 45,317; Ontario Centre for Farm Machinery and Food Processing Technology, 201,779; Ontario Chrysler (1977) Ltd., 184,773; Ontario Forestry Association, 31,805; Ontario Hydro, 1,075,458; Ontario North Engineering Corp., 94,242; Ontario Northland Transportation Commission, 104,157; Ontario Paper Company Ltd., 301,768; Ontario Trappers Association, 85,888; Ontario Tree Improvement Council, 45,000; Opeongo Forestry Service, 60,020; Frank Osolnik, 62,420; Ostock Construction, 41,862; Simon Oullette Contracting Co. Ltd., 61,216; Outboard Marine Corporation of Canada Ltd., 190,824; Outland Reforestation Inc., 457,451; Oxford Air Services, 73,413;

P.B. Leasing Division, 43,487; PDM National Helicopters Inc., 41,804; PHA Industries Ltd., 62,914; Pacific

Homes & Cottages & Bill Whitehead, 56,490; Wilfred Paiement Lumber, 158,139; Fred Palson Contracting Ltd., 42,649; Paragon Protection Ltd., 48,100; Paris Playground Equipment Ltd., 169,838; Parry Sound Marine Ltd., 39,253; Patlon Aircraft Industries Ltd., 35,499; C.D. Payette & Sons, 32,622; Pelican Lake Marina, 44,233; A. K. Penner & Sons Ltd., 1,220,755; Perfect Auto Center Ltd., 33,660; Perfect Printing Co. Ltd., 46,868; Petro-Canada Enterprises Ltd., 1,114,587; Pfizer Chemicals Inc., 191,811; Phillips Wilson and Milton Ltd., 67,000; Keith Philpott Consulting Ltd., 147,878; J.P. Pierman Construction Ltd., 2,089,835; Ken Pierman Contracting Ltd., 288,120; Edwin Pilgrim Construction, 57,635; Pineland Timber Company Ltd., 3,317,325; Pinewood Mercury Sales Ltd., 45,200; Harvey Pinkerton, 79,765; Pitney Bowes, 206,431; Planon Systems Inc., 53,953; Plant Products Co., 57,757; J.P. Poisson, 73,679; Polaris Computer Systems Ltd., 47,530; Pole Air Aviation Inc., 32,396; Alton Pollard Ltd., 436,543; Port Arthur Motors Ltd., 244,601; Gaston H. Poulin Contractor Ltd., 191,079; J. Henri Poulin Ltd., 102,934; Poulin Lumber Co. Ltd., (Poulin Enterprises), 139,295; Pratt & Whitney Canada Inc., 468,510; Prentice-Berry Ltd., 39,562; Prior & Prior Associates Ltd., 46,322; Pro-Can Consultants Inc., 34,114; The Proctor & Redfern Group, 52,148; Professional Computer Centre, 61,126; Project Truck Rentals Ltd., 92,544; Promo-Wear, 142,443; Franklin Prouse Motors (1962) Ltd., 120,518; Mike Prpich Logging, 155,615; Publishing Services, 150,287; Pulypuk & Wood In Trust, (Atkins & Dunbrow), 39,900; Purolator Courier Ltd., 194,773; Putman Farm Equipment Ltd., 41,637; Martti Puumala, 48,468;

- RMRS System, 277,636; R.S. Repairs, 31,430; Radio Shack, 47,312; Rainbow Reforestation, 127,165; Ramada Inn, 98,981; Ranger Helicopters Canada, 495,021; Steve Rauche, 44,843; Receiver General, 2,467,632; Recoskie Construction, 39,962; Red Oak Inn, 36,746; Red Rock Band, 40,425; H. R. Redding, 35,264; Reed Stenhouse Limited, 952,714; F.J. Reinders & Associates Canada Ltd., 38,045; Research & Productivity Council, 51,327; J.L. Richards & Associates Limited, 34,849; Rideau Travel, 33,966; Ridgehill Ford Sales (1980) Limited, 31,901; Ro-Von Steel Ltd., 59,997; Robin Hood Computer Center, 470,020; Dennis Robinson Ltd., 91,161; Robinson Merritt & Devries Limited, 158,810; Rocky Crest Resort, 50,427; T. E. Rody Ltd., 58,780; Rolling Lake Holdings Limited, 44,105; Ron's Welding, 76,331; Roots Reforestation (Ontario) Ltd., 369,927; Ropak Can-Am Ltd., 199,390; Murray Rose Drilling Inc., 78,921; Arthur Ross, 32,110; Gilles Rosseau Lumber Limited, 45,280; Royal Building Maintenance, 35,104; Ruddy Electric Wholesale Co. Ltd., 49,463; Rugby Lake Cedar Works, 143,233;
- Sabourin Lake Airways Ltd., 37,441; Paul Sadlon Motors Inc., 140,595; Safety Supply Canada, 109,920; Sainthill Levine, 36,834; Sandham Air Services Ltd., 86,745; Sandwell Swan Wooster Inc., 33,100; Morris Sanftenberg Construction, 79,237; Sar-Gin Developments (Sault) Ltd., 70,669; Saturn Systems Inc., 58,107; The Sault College of Applied Arts & Technology, 440,826; Sauze Forestry Services Ltd., 81,428; Savin Canada Inc., 46,347; Bob Scissons, 43,860; Seastar Instruments Ltd., 33,600; Nicol G. Seguin, 39,412; Selton Engineering & Construction Inc., 161,018; Senabex Peat Moss Inc., 93,760; Senator Motor Hotels, 42,051; Sensyst Inc., 66,051; Service Aerien Governmental, 172,000; 747 Developments Inc., 61,284; R. Shanks & J. Legros (Arnold Watson & Comiskey In Trust), 63,500; T & K Sharp Construction, 114,384; Shel/Don Reproduction Centre Ltd., 38,592; Shell Canada Products Ltd., 3,397,447; Sherwood Forestry, 57,051; B & F Shier, 43,415; The Robert Simpson Company Ltd., 37,709; Sinclair Radio Laboratories Ltd., 46,431; William Sinclair & Associates, 119,704; Harold Singbeil, 43,341; 640788 Ontario Ltd., 44,190; Skookum Reforestation, 97,521; Slate Falls Airways Ltd., 33,990; Robert Slessor Pontiac Buick Inc., 30,242; J. Slyford Trucking, 51,370; Smith-Root Inc., 52,221; Smiths Construction Co. Arnprior Ltd., 104,903; Snap-On Tools of Canada Ltd., 44,066; Snider Building Supply & Logging, 43,053; Solignum Inc., 37,386; Soma Office Systems Inc., 31,000; Sommerville Car & Truck Rental Ltd., 488,962; Soo Van & Storage, 73,420; Spencer-Lemaire Industries Ltd., 213,124; Spruce Falls Power & Paper Co. Ltd., 8,824,226; St. John Ambulance-Ontario Council, 48,820; St. Lawrence College, 35,505; St. Marys Paper Inc., 66,539; John Stam, 129,121; Standard AG Helicopter Inc., 37,114; Standard Auto Glass Canada Ltd., 32,500; Steel Electronics Ltd., 34,233; Stewart & Morrison Ltd., 134,141; George Stockfish Ford Sales (1987) Ltd., 33,902; H. C. Stone & Sons Ltd., 30,988; Stoney Kettle Management, 37,175; Stratton Equipment Sales & Service, 98,642; Sturgeon Falls Brush Spraying & Cutting Ltd., 251,869; Sunex Aero Engines Ltd., 162,970; Sunoco Inc., 106,400; Superior Dodge Chrysler (1978) Ltd., 62,016; Superior Forest Management Ltd., 3,583,031; Superior Net & Twine Co., 40,430; Superior Propane, 309,186; Superior Safety, 58,835; Sure-Way Aerial Applications Ltd., 34,941; Surgenor Pontiac Buick (1975) Ltd., 85,304; H. Sutcliffe Ltd., 76,543; Swish Maintenance Ltd., 153,092; Sylvan Arbour Reforestation Ltd., 125,285;
- T.J. Timber Ltd., 30,200; Merline Taillon c/o Toronto Dominion Bank, 291,710; Tamarac Nurseries Ltd., 256,411; Chas. Taylor & Sons Haulage, 52,622; Technologic Timber Ltd., 230,256; Tektronix Canada Inc., 178,758; Telecompute Integrated Systems Inc., 36,177; Robert/Oscar Temple & Sons Construction, 89,809; Terra Surveys Ltd., 1,432,271; Terreast Leasing, 83,412; Texaco Canada Inc., 329,083; B. Thomas Bulldozing Inc., 110,070; Thompson Marine Ltd., 101,999; Elva M. Thorne, 44,726; Thunder Bay Co-Op Transport, 202,579; Thunder Bay Tree Seedling Growers Association, 53,100; Tilden Rent-A-Car, 34,999;

Otto Timm Enterprises Ltd., 31,935; Timmins Automotive Ltd., 92,049; Timmins Garage Co. Ltd., 77,233; Timmins Stationery (1982) Ltd., 49,258; Tom-Boy Foods Ltd., 40,341; The Tomato Plant, 123,158; Toronto Helicopters Ltd., 285,703; P.H. Torrance Surveying Ltd., 52,313; Totem Air Ltd., 49,038; Totten Sims Hubicki Associates Ltd., 37,099; Track-Corp Equipment Ltd., 551,564; Train Trailer Rentals, 35,608; Trees For Tomorrow, 96,274; A. Tremblay Contracting Ltd., 147,136; Triple "G" Contracting, 340,859; Trojan Business Systems Inc., 778,383; Trow Ontario Ltd., 45,308; Trudeau Motors Ltd., 307,326; Trylon Manufacturing Company Ltd., 30,789; Tulloch Trucking Ltd., 64,792; Turbowest Helicopters Ltd., 384,330; Type Studio Ltd., 68,537;

- UMA Engineering Ltd., 93,167; Uniroyal Centres Brantford, 103,725; United Co-operatives of Ontario Owen Sound, 134,758; United Supply Limited, 42,777; United Van Lines (Canada) Ltd., 135,887; Unitized Manufacturing Ltd., 76,812; Universities of: Guelph, 927,814; Lakehead, 272,037; Laurentian, 47,826; Ottawa, 37,426; Queen's, 266,594; Toronto, 727,060; Waterloo, 20,453; Western Ontario, 37,441; York, 39,186; Upper Canada Forestry Consulting Ltd., 235,962; Uscan Aviation Sales Ltd., 182,984;
- Valhalla Inn, 45,484; Van Aqua Incorporated, 37,395; Vanden Busschie Irrigation & Equipment Limited, 66,737; Vaughan Hydro-Electric Commission, 114,692; DJ Venassa Construction Ltd., 38,832; Via Rail Canada, 85,114; Viking Air Limited, 30,609; Viking Helicopters Limited, 453,336; Claude Villeneuve Co. Ltd., 76,323; Visual Planning Corporation, 31,869;
- Norman Wade Company Limited, 110,338; Waferboard Corporation Limited, 2,565,003; Wajax Industries Limited, 737,052; Walsh Nursery Ltd., 59,612; PJ Ward Associates Limited, 35,605; John Warren Contracting, 37,204; Dr. Attallah M. Wassef, 30,986; Waterwood Productions Inc., 73,711; Wayda-Gro Forestry Services, 121,755; Webb's Greenhouse, 133,300; Weeks Construction Inc., 36,070; Weldwood of Canada Sales Limited, 158,934; Wellair Concepts Inc., 664,841; Wellington Bros. of Forest Construction Limited, 67,861; West End Motors (Fort Frances) Inc., 166,133; Weets Trucking, 55,969; West-Man Culvert & Metal Co. Ltd., 41,103; Westbrook Greenhouse Systems Ltd., 304,052; Westburne, 156,574; Western Propeller (Atlantic) Ltd., 32,309; Westside Honda, 35,821; Wielgoz Enterprises, 124,252; Wild Leitz Canada Ltd., 37,714; Wilderness Reforestation, 106,216; W. E. Wilkinson Limited, 34,488; John Williams, 38,579; Willie Wiggle Bait Farm, 37,780; Wills Transfer Limited, 203,735; Alex Wilson Coldstream Ltd., 42,934; Wilson Enterprises of Kenora Ltd., 246,504; Woodbridge Reed & Associates Ltd., 162,160; Woods Bag and Canvas Div. of Woods Canada Ltd., 30,740; Woods Gordon, 37,015; Woodstock Chrysler Sales (1970) Ltd., 42,145; Anchor Textiles, Div. of Work Wear Corporation of Canada Ltd., 153,885; John W. Wren Construction Ltd., 45,151; Marlow Wrolstad, 31,259;

Xerox Canada Inc., 897,395;

YMCA Geneva Park Conference Centre, 49,649; Yarzab Brothers Limited, 95,134; Yaskolski Construction Ltd., 32,163; Yorkton Flying Services Ltd., 111,010;

Zentronics, 131,144; Zurakowski Construction Ltd., 37,491;

Municipal Payments (\$1,810,647):

Cities — Barrie, 55,034; Cambridge, 99,149; Stoney Creek, 80,960; Thunder Bay, 93,377; Toronto, 101,500;

Counties - Leamington, 47,086;

- Towns Bancroft, 61,523; Bracebridge, 35,582; Dryden, 45,120; Fort Frances, 36,639; Grand Bend, 31,000; Huntsville, 44,729; Kingsville, 35,515; Mattawa, 51,830; Sault Ste. Marie, 353,362; Sturgeon Falls, 332,437;
- Townships Airy, 67,840; Amabel, 47,000; Bosanquet, 31,568; Machin, 40,011; Mountain, 30,000; Sandwich West, 89,385;

Accounts under \$30,000 - 56,498,448.

Less: Recoveries from other Ministries and Suppliers (\$39,316,425):

Energy, 93,192; Environment, 57,341; Government Services, 847,368; Northern Development and Mines, 10,961,600; Transportation, 86,923; Treasury and Economics, 25,629,822; Skills Development, 110,609; Solicitor General, 1,308,634; Accounts under \$30,000 - 220,936.

Grants, Subsidies, etc. (\$49,750,741):

MINISTRY OF NATURAL RESOURCES — Continued

Municipalities (\$2,089,884):

Counties — Frontenac, 394,567; Hastings, 65,177; Lanark, 257,520; Leeds & Grenville, 284,905; Lennox and Addington, 49,112; Northumberland, 214,327; Nine County, 43,903; Peterborough, 44,272; West Carleton, 49,883; Victoria, 40,685;

Towns — Bancroft, 33,736; Bracebridge, 61,523; Huntsville, 43,490; New Liskeard, 31,827; Parry Sound, 68,500;

Townships — Westmeath, 47,161; Accounts under \$30,000 — 359,296.

Conservation Authorities (\$45,828,246):

Ausable-Bayfield, 877,711; Cataraqui Region, 517,709; Catfish Creek, 439,725; Central Lake Ontario, 597,951;
Credit Valley, 1,909,125; Crowe Valley, 235,106; Essex Region, 1,071,890; Ganaraska Region, 356,390;
Grand River, 6,998,326; Grey Sauble, 866,366; Halton Region, 1,594,290; Hamilton Region, 1,275,717;
Kawartha Region, 304,474; Kettle Creek, 249,596; Lake Simcoe Region, 675,593; Lakehead Region, 608,786; Long Point Region, 511,178; Lower Thames Valley, 552,881; Lower Trent Region, 981,833;
Maitland Valley, 1,242,335; Mattagami Region, 341,407; Metro Toronto Region, 8,268,655; Mississippi Valley, 581,183; Moira River, 1,303,568; Napanee Region, 334,121; Niagara Peninsula, 887,221; Nickel District, 696,734; North Bay-Mattawa, 1,107,826; Nottawasaga Valley, 467,501; Otonabee Region, 700,583; Prince Edward Region, 273,166; Raisin Region, 508,911; Rideau Valley, 794,531; Saugeen Valley, 1,332,437; Sault Ste. Marie Region, 575,578; South Nation River, 772,628; St. Clair Region, 3,714,640; Upper Thames River, 1,300,574.

Other (\$4,203,098):

Annuities and Bonuses to Indians: Indian and Northern Affairs, 55,984.

Bruce Trail Association, 40,000.

Company Road Construction (\$447,139):

Algonquin Forestry Authority, 82,394; Field Lumber Ltd., 176,300; Great West Timber Ltd., 51,123; J. E. Martel & Sons Lumber Ltd., 89,559; Murray Bros. Lumber Company Limited, 47,763;

Conservation Council of Ontario, 30,000.

Freight Equalization Assistance to Commercial Fishermen, 106,168.

Fur Institute of Canada, 50,000.

Managed Forest Tax Reduction Program, 1,492,076.

Marina Development (\$1,042,243):

Gravelly Bay Marina Inc., 61,000; Maitland Valley Marina and Trailer Park, 51,243; Ontario Development Corp., 930,000;

Nature Conservancy of Canada, 75,000.

Ontario Forestry Association, 40,000.

Ontario Renewable Resources Research Program (\$650,110):

Universities of Guelph, 191,420; Lakehead, 92,160; Toronto, 202,651; Waterloo, 57,754; Accounts Under \$30,000 - 106,125;

Recreational Boating (\$57,000): Canadian Red Cross, 43,000; Accounts under \$30,000 - 14,000.

Grants under 30,000 — 117,378;

Less: Recoveries from other Ministries (\$2,370,487): Treasury and Economics, 1,377,141; Skills Development, 978,346; Accounts under \$30,000 - 15,000.

PUBLIC ACCOUNTS, 1987-88

MINISTRY OF NATURAL RESOURCES — Concluded

Statutory (\$1,652,313)

Ministers' Salary (\$28,743)

Hon. V. Kerrio
Parliamentary Assistant's Salary (\$8,880)
J. McGuigan
Algonquin Forestry Authority (\$150,000)
Advances to the Algonquin Forestry Authority
Special Purpose Accounts (\$1,464,690)
Contract Security Deposits 113,563 The Pits and Quarries Control Fund 1,351,127

Salaries and Wages	\$209,507,881 31,280,325	
Travelling Expenses	11,079,530	
Other Payments	300,519,798	
Statutory		552,387,534 1,652,313
Total Expenditure, Ministry of Natural Resources		\$554,039,847

MINISTRY OF NORTHERN DEVELOPMENT & MINES

Hon. R. Fontaine, Minister — Northern Development Hon. C. Conway, Minister — Mines

DETAILS OF EXPENDITURE

Voted

Salaries and Wages 25,682,452

Temporary Help Services (884,447):

Go-Temporary Services, 717,770; Office Automation, 88,851; Accounts under 30,000 - 77,826

Employee Benefits (\$3,163,671)

- Payments to the Treasurer of Ontario re: Canada Pension Plan, 329,330; Dental Plan, 144,963; Group Insurance, 46,253; Long Term Income Protection, 183,293; Ontario Health Insurance Plan, 292,723; Public Service Superannuation Fund, 908,520; Superannuation Adjustment Fund, 173,157; Supplementary Health and Hospital Plan, 181,716; Unemployment Insurance, 577,649.
- Other Benefits Attendance Gratuities, 46,923; Maternity Leave, 6,724; Voluntary Exit Option 1, 105,324; Voluntary Exit Option 2, 37,601; Severance Pay, 120,436.

Workers' Compensation Board, 9,059.

Travelling Expenses (\$2,139,110)

Hon. S. Conway, 3,880; Hon. R. Fontaine, 15,581; Hon. D. Peterson, 840; B.A. Smith, 8,214; G. Tough, 9,262; H. J. Aiken, 21,603; D. G. Ashbee, 7,018; P. G. Barber, 7,491; R. Barlow, 10,457; R. C. Beard, 23,309; E. A. Belfry, 9,839; G. Bennett, 7,331; L. M. Binette, 6,023; F. W. Breaks, 12,630; D. B. Cameron, 9,224; C. E. Carter, 12,448; A. C. Colvine, 6,644; M. S. Couse, 10,363; A. Currie, 6,078; D. M. Desjardins, 14,508; A. J. Dimatteo, 9,370; B. Dressler, 7,706; D. A. Edmondson, 7,462; S. C. Everett, 9,201; D. A. Feldbruegge, 6,304; B. L. Fenoulhet, 14,653; K. Fenwick, 10,825; J. A. Fortescue, 9,886; D. G. Frost, 6,786; G. Garant, 9,915; P. E. Giblin, 9,547; M. J. Gravelle, 11,610; V. K. Gupta, 6,075; M. O. Hall, 25,247; B. W. Hanley, 16,348; D. A. Head, 14,394; K. G. Heikkinen, 11,069; J. Kennedy, 7,806; E. H. Lane, 8,538; W. L. Lees, 34,837; R. J. Levesque, 15,934; D. C. Little, 13,089; A. A. Lupton, 22,138; J. Macdonald, 7,254; W. O. Mackasey, 25,704; D. S. Mann, 10,492; T. A. Marcolini, 11,609; J. Mason, 7,826; D. G. May, 13,600; D. Maynard, 6,942; W. H. McIlwaine, 22,140; J. A. McIntosh, 22,824; D. N. McLinden, 9,327; D. E. Mee, 7,917; R. D. Melville, 7,449; V. G. Milne, 7,934; T. P. Mohide, 6,123; D. J. Murphy, 8,128; D. A. Myles, 7,265; G. K. Ormerod, 17,876; P. L. Overton, 7,949; L. Owsiacki, 9,666; W. R. Parks, 11,392; A. E. Pitts, 6,375; D. Ramsay, 15,191; R. Raymond, 8,524; R. G. Reid, 7,749; R. F. Ribout, 17,522; R. J. Rice, 6,229; C. Riddle, 9,298; R. F. Rivard, 19,893; R. Rose, 6,238; R. Schienbein, 7,529; B. Schnieders, 6,126; K. O. Sharratt, 8,154; C. M. Smith, 7,125; J. A. Smith, 9,911; F. M. Snow, 11,068; K. G. Steele, 6,673; S. J. Stepinac, 6,795; G. M. Stott, 7,471; P. G. Telford, 6,465; W. T. Tieman, 29,214; P. C. Thurston, 14,136; J. A. Tomkinson, 7,659; D. Vallillee, 10,251; D. Villard, 6,800; H. Wallace, 7,393; D. G. Walters, 19,902; O. L. White, 18,384; S. N. Willis, 6,240; J. Wood, 21,599; Accounts under \$6,000 - \$1,102,296

Other Payments (\$207,719,781)

Materials, Supplies, etc. (\$125,784,086):

Abso Blue Prints, 61,174; ABT Associates of Canada, 44,378; Aerodat Ltd., 397,411; AES Data Inc., 30,613;
Alarie Leo Sons Ltd., 204,487; Amanda Graphics Ltd., 57,208; Babbco Office Services Ltd., 31,914; Bell Canada, 171,206; Bramview Ford Sales, 57,931; Cadcorp Inc., 51,238; Canada Post Corporation, 51,990; Canada Systems, 75,499; Chemex Labs Ltd., 55,029; CNCP, 205,007; Cognos Inc., 97,103; Computerland Ltd., 59,623; Confederation College of Applied Arts, 33,852; Corvus Canada Ltd., 117,260; CRESAP McCormick and Paget Barnard, 53,775; Dataline Inc., 77,665; Designers Typesetters and Printers, 31,478; Dighem Surveys, 465,341; Digital Equipment of Canada Ltd., 1,986,907; Display Services Co., 385,507; Eco-Tx Computers Inc., 254,918; Energy Mines Resources, 34,121; Esso Petroleum Canada, 43,319; Geoterrex Ltd., 952,085; Giles Chevrolet Olds, 121,467; Global Upholstery Co. Ltd., 39,898; Green Airways Ltd., 37,362; Hamilton Computer Sales & Rentals, 47,830; John W. Henderson & Associates, 70,237; Herron (1981) Ltd., 59,464; Hough Stansbury & Woodland Ltd., 90,490; Huisson Aviation Ltd., 40,625; IBI Group, 89,720; Intercontinental Map, 60,698; Kingson Dodge Chrysler, 35,692; Krotz Harvey Ltd., 98,457; Lakehead University, 250,753; Laurentian Publishing Ltd., 30,000; Lan Consulting, 65,200;

MINISTRY OF NORTHERN DEVELOPMENT & MINES - Continued

Laval Lab Inc., 60,208; Lehman Computer Group, 123,045; M. C. Reproductions, 34,542; Mandel Scientific, 36,505; Marshall Macklin Monaghan Ltd., 31,958; Matthews Canada Ltd., 62,012; McAinsh and Company Ltd., 37,145; McKim Advertising Ltd., 72,411; Midwest Drilling, 315,876; Mignot Informatique, 80,508; Ministries Attorney General, 168,077; Education, 1,000,307; Government Services, 1,965,842; Health, 3,827,946; Labour, 234,730; Management Board, 137,878; Natural Resources, 9,066,026; Solicitor General, 967,994; Transportation, 90,515,448; Mono Research Lab, 56,999; Northern College, 36,000; Northern Telephone, 57,375; Office Overflow, 94,646; Ontario Chrysler Ltd., 101,081; Ontario Northland Transportation Commission, 1,197,143; Ontario Place Corporation, 33,278; Overburden Drilling Ltd., 38,051; Paragon Industrial, 108,591; Perfect Auto Center, 100,396; Perkin-Elmer (Canada), 51,017; Phillips Electronics, 31,570; Plasticair Inc., 64,270; Prior & Prior Assoc. Ltd., 52,306; Project Truck Rental, 38,459; Quetico Centre, 64,779; Ranger Helicopters, 172,010; Rheal Leroux & Associates Inc., 40,300; Scintrex Ltd., 52,990; Soma Office Systems, 131,090; Sun Microsystems, 46,739; Tab Products of Canada, 43,511; Technical Marketing, 111,939; Teledyne Geotech, 38,645; Thermo Jarrell Ash, 102,166; Valhalla Inn, 34,516; Wade Norman Co., 48,437; Wild Leitz Canada, 88,685; X-Ray Assay Lab., 51,005; Xerox Canada Inc., 129,535; Accounts under \$30,000 — \$6,601,167

Grants, Subsidies, etc. (\$87,604,698):

Algoma Kinniwabi Travel Association, 57,250; Armstrong Local Services Board, 35,443; Township of Armstrong, 55,058; Armstrong Schiralli, 62,500; Township of Assiginack, 67,000; Township of Atikokan, 106,056; Village of Burks Falls, 150,523; Bush Pilot Corp. Inc., 40,618; CMP 1986 (Quebec), 84,450; CMP Funds Management, 356,785; Cambrian College, 34,794; Campbell W & G Buthe, 69,815; Canada Trust Co., 1,038,576; Canamax Resources I, 45,268; Caramat Local Services Board, 34,407; Chapleau RC Separate School Board, 49,648; Chevron Minerals Ltd., 71,855; Town of Cobalt, 580,112; Town of Cochrane, 48,265; Cogema Canada Ltd., 94,441; Chambers of Commerce Northwest Inc., 108,168; Collins Resources, 55,520; Compleat Capital Corp., 48,840; Confederation College, 163,075; Conwest Exploration, 349,427; Cumberland Resources, 37,713; Davis & Co. in Trust, 46,000; Deductible Opportunities, 182,975; Deendahgman Alcohol & Drug Abuse Centre, 100,000; John Dow, 39,062; Town of Dryden, 125,863; Township of Ear Falls, 275,013; N. E. Economic Development Advisory Commission, 50,250; Echo Bay Mines Ltd., 321,326; Town of Elliot Lake, 89,589; Township of Emo, 41,730; N. W. Enterprise Centre, 92,485; Exploration 87, 43,500; First Exploration, 89,112; Fleck Resources Ltd., 106,750; Foleyet Local Services Board, 42,026; Town of Fort Frances, 162,500; Four The Future Group, 46,290; Getty Cdn Metals Ltd., 243,100; Gogama Local Services Board, 68,964; Golden Tiger Mining, 32,712; Goldhunter Exploration, 35,650; Goldun Age Resource, 150,456; Greenstrike Gold, 31,574; Guaranty Trust, 264,750; Hearst The Township, 50,000; Town of Hearst, 174,500; Hilton Beach Incorp., 100,000; Township of Hornepayne, 129,538; Allen Howard, 218,500; Hudson Local Services Board, 45,707; Township of Ignace, 87,042; Interquest Resources, 74,001; Town of Iroquois Falls, 66,375; Town of Kapuskasing, 117,220; Kenora Association for Community Living, 50,000; Kenora Prospectors & Miners Ltd., 40,000; Town of Kenora, 1,237,500; Town of Kirkland Lake, 162,056; Lac Seul Indian Band, 38,006; Lacana Ex (1981) Inc., 68,208; Lakehead University, 225,000; Township of Larder Lake, 77,180; Laurentian University, 615,985; Lenora Explorations, 49,604; Levesque Lumber (Hearst) Ltd., 31,144; Lindeidt Peat Inc., 35,905; Town of Little Current, 48,604; Loki Resources Inc., 82,790; Town of Longlac, 168,793; Municipality of Machin, 59,950; Madsen Local Services Board, 71,740; Manitoulin East Municipal Airport Commission, 237,735; Township of Manitouwadge, 109,318; Township of Marathon, 113,542; Robert McClelland, 55,044; Greg McRay, 100,000; Metalore Resources, 128,005; Township of Michipicoten, 182,079; Ministries Agriculture & Food, 1,093,294; Cutlure & Communications, 769,212; Colleges & Universities, 460,282; Community & Social Services, 381,200; Education, 2,282,712; Environment, 4,743,290; Government Services, 131,881; Health, 8,215,025; Natural Resources, 3,314,530; Skills Development, 34,500; Tourism & Recreation, 6,661,282; Transportation, 5,259,703; Treasury & Economics, 1,500,000; Moose Factory Local Services Board, 277,077; Morcreebec Development Association, 136,922; Township of Nakina, 113,000; National Trust, 621,272; Nestor Falls Local Services Board, 37,870; Town of New Liskeard, 667,625; Newfields Minerals, 62,998; Nim & Co. Ltd. Partner, 430,495; Nipissing Transition House, 40,000; Nishnauabe-aski Nation, 113,800; Nishwabe-aski Development Fund, 110,000; Norman Resources Ltd., 41,296; City of North Bay, 73,917; Northern College of Applied Arts, 60,333; Northern Ontario Development Corporation, 5,937,006; Northern Ontario Teleconference Network Inc., 130,000; Northwestern Ontario Air Search and Rescue, 48,187; Novamin Resources Ltd., 211,725; Omaa Development Corp., 33,750; Ontario Northland Transportation Commission, 20,686,710; Orofino Resources Ltd., 122,016; Pacific Corp. Service, 104,969; Lawrence Page, 31,689; Parquet Resources, 48,068; Parry Sound Area Economic Development Comm., 50,000; Town of Parry Sound, 250,000; Pineal Lake Lumber, 30,018; Porcupine Health Unit, 47,588; Premier Trust Co., 296,955; Queens University, 102,264; Radio de l'Epinette Noir Inc., 60,000; Township of Red Lake, 55,068; Red Lake Dist. Economic Devel. Com., 43,000; Red Lake Ear Falls, 40,000; Roseval Silica Inc., 47,000; Royal Ontario Museum, 295,000; J. A. Rubenstein, 37,500; Township of Rutherford & George Island, 32,401; St. Joseph's Heritage, 65,000; City of Sault Ste. Marie,

MINISTRY OF NORTHERN DEVELOPMENT & MINES - Concluded

1,795,433; Town of Sioux Lookout, 211,320; Township of Sioux Narrows, 52,500; Skeena Resources Ltd., 42,342; Town of Smooth Rock Falls, 323,767; Steetley Industries, 212,000; City of Sudbury, 71,000; Sudbury Community Adjustment Corp., 998,974; Regional Municipality of Sudbury, 97,917; Syntactics Ltd., 82,222; Township of Temagami, 250,456; City of Thunder Bay, 292,312; City of Timmins, 50,000; Titan Titanium Int'l., 45,880; University of Toronto, 258,932; Tri-Municipal Economic Development Commission, 91,000; Wabigoon Local Services Board, 84,580; Wapises Development Corp., 50,000; University of Waterloo, 64,367; Wawatay Native Communications Society, 35,180; University of Western Ontario, 89,275; Windigo Tribal Council, 159,000; Workers Compensation Board, 66,526; Accounts under \$30,000 — \$4,161,930.

Less: Recoveries from Other Ministries and Agencies (\$5,669,003):

Voted

Environment 605,676; Skills Development, 250,223; Tourism and Recreation, 119,189; Transportation and Communications, 58,927; Treasury, 4,469,987; Womans Issues, 150,000; Other Recoveries, 15,001.

Statutory (\$42,377)

Ministers' Salary (\$29,057)

	September 29, 1987 to March 31, 1988 September 29, 1987 to March 31, 1988	· ·		
Parliamentary Assistant's Salary (\$13,320)				

Т. Коzyra	September 30, 1987 to March 31, 1988	4,464
S. Campbell	September 30, 1987 to March 31, 1988	4,464
D.J. Ramsay	April 1, 1987 to September 28, 1987	4,392

Total Expenditure, Ministry of Northern Development & Mines	\$238,747,391
Statutory	238,705,014 42,377
Other Payments	
Travelling Expenses 2,139,110	
Employee Benefits3,163,671	
Salaries and Wages 25,682,452	
Voted	

OFFICE OF THE OMBUDSMAN

Daniel G. Hill, Ombudsman

DETAILS OF EXPENDITURE

Voted

Salaries and Wages (\$4,450,855)

Temporary Help Services (\$90,237): Victor Temporary Services, 33,826; Accounts under \$30,000 - 56,411.

Less: Recoveries from the Ministry of Correctional Services (\$26,003)

Employee Benefits (\$659,997)

- Payments to the Treasurer of Ontario re: Group Insurance, 10,577; Long Term Income Protection, 20,789; Ontario Health Insurance Plan, 56,638; Supplementary Health and Hospital Plan, 27,282; Dental Plan, 27,604; Public Service Superannuation Fund, 187,908; Superannuation Adjustment Fund, 38,649; Legislative Assembly Retirement Allowance, 9,831.
- Other Payments Receiver General for Canada re: Canada Pension Plan, 58,017; Unemployment Insurance, 100,967.

Other Benefits — Maternity Leave Allowances, 21,420; Severance Pay, 81,749; Voluntary Exit Option-2, 20,834.

Workers' Compensation Board, 246.

Payments to the Ministry of Correctional Services, 1,386.

Less: Recoveries from the Ministry of Correctional Services, 3,900.

Travelling Expenses (\$130,497)

Daniel G. Hill, 11,009; E. Meslin, 7,253; H. S. Savage, 6,671; H. Shankowsky, 6,615; Accounts under \$6,000 - 98,949.


Other Payments (\$1,376,451)

Materials, Supplies, etc., (\$1,376,451):

Voted

Bell Canada, 149,108; C.A.N.S.Y.S. Office Automation Limited, 82,989; United Security, 47,781; Victoria University, 551,269; Wang Canada Limited, 46,169; Accounts under \$30,000 - 499,135.

Salaries and Wages	4,450,855
Employee Benefits	659,997
Travelling Expenses	130,497
Other Payments	1,376,451
Total Expenditure, Office of the Ombudsman	\$6,617,800



OFFICE OF THE PREMIER

Hon. David Peterson, Premier and President of the Council

DETAILS OF EXPENDITURE

Voted

Salaries and Wages (\$1,462,058)

Temporary Help Services (\$19,871): Accounts under \$30,000 - 19,871.

Employee Benefits (\$259,023)

Payments to the Treasurer of Ontario re: Canada Pension Plan, 17,744; Group Life Insurance, 3,275; Long Term Income Protection, 6,587; Ontario Health Insurance Plan, 17,125; Supplementary Health and Hospital Plan, 6,944; Dental Plan, 6,385; Public Service Superannuation Fund, 159,894; Superannuation Adjustment Fund, 8,453; Unemployment Insurance, 22,650.

Maternity Leave Allowance, 5,494; Severance Pay, 82.

Payments to other Ministries revarious benefits (\$11,623): Accounts under \$30,000 - 11,623.

Less: Recoveries from other Ministries re various benefits (\$7,233) Accounts under \$30,000 - 7,233

Travelling Expenses (\$89,229)

Hon. D. Peterson, 8,313; G. Ashworth, 10,697; H. Ezrin, 6,268; G. McCauley, 7,105; K. Stewart, 9,693; Accounts under \$6,000 - 47,153.

Other Payments (\$342,645):

Materials, Supplies, etc. (510,338): Ministry of Government Services, 279,559; Xerox Canada Inc., 32,465; Accounts under \$30,000 - 198,314.

Less: Recoveries from other Ministries (\$167,693); Cabinet Office, 125,232; Accounts under \$30,000 - 42,461.


Vatad

Statutory (\$40,957)

Minister's Salary (\$40,957)

	Hon. D. Peterson	April 1, 1987 to March 31, 1988	40,957
--	------------------	---------------------------------	--------

Employee Benefits 259,023 Travelling Expenses 89,229 Other Payments 342,645 2,152,955	Total Expenditure, Office of the Premier	\$2,193,912
Employee Benefits 259,023 Travelling Expenses 89,229	Statutory	2,152,955 40,957
Employee Benefits	Other Payments	
Salaries and Wages 1,462,058 Employee Benefits 259,023	Travelling Expenses89,229	
Salaries and Wages	Employee Benefits	
	Salaries and Wages 1,462,058	



OFFICE OF THE PROVINCIAL AUDITOR

D. F. Archer, Provincial Auditor

DETAILS OF EXPENDITURE

Voted

Salaries and Wages (\$4,273,474)

Employee Benefits (\$611,978)

Payments to the Treasurer of Ontario re: Canada Pension Plan, 51,397; Group Insurance, 10,104; Long Term Income Protection, 17,969; Ontario Health Insurance Plan, 50,486; Supplementary Health and Hospital Plan, 17,898; Dental Plan, 18,093; Public Service Superannuation Fund, 229,431; Superannuation Adjustment Fund, 33,900; Unemployment Insurance, 88,482.

Other Benefits — Attendance Gratuity, 24,977; Maternity Sub Allowance, 3,842; Severance Pay, 34,881; Voluntary Exit Opportunity Incentive Benefit, 31,249.

Payments to Ministry of Revenue re: Various Benefits (\$3,155) Accounts under \$30,000 - 3,155.

Less: Recoveries from other Ministries and Agencies re: Various Benefits (\$3,886); Accounts under \$30,000 - 3,886.

Travelling Expenses (\$185,078)

Archer, D. F., 2,510; A. H. Aufleger, 13,719; R. K. Geer, 7,015; K. M. Martin, 8,126; J. D. Tutt, 12,793; Accounts under \$6,000 - 140,915.

Other Payments (\$1,239,560)

Materials, Supplies, etc. (\$1,195,460):
Bay Street Atria Limited, 660,245; Computer Systems Centre, 96,626; Xerox Canada Inc., 57,495; Accounts under \$30,000 - 381,094.


Grants, Subsidies, etc. (\$44,100): Canadian Comprehensive Auditing Foundation, 44,100.

Statutory (\$96,511)

Provincial Auditor's Salary (\$96,511)

D. F. Archer					•••••			
--------------	--	--	--	--	-------	--	--	--

Voted		
Salaries and Wages	4,273,474	
Employee Benefits	611,978	
Travelling Expenses	185,078	
Other Payments	1,239,560	
Statutory		6,310,090 96,511
Total Expenditure, Office of the Provincial Auditor		\$6,406,601



MINISTRY OF REVENUE

Hon. Bernard Grandmaître, Minister Hon. Robert F. Nixon, Minister

DETAILS OF EXPENDITURE

Voted

Salaries and Wages (\$135,426,163)

Temporary Help Services (\$2,501,469):

Management Board of Cabinet, 2,294,333; Manpower Services Ltd., 47,670; P.D.Q. Personnel Ltd., 35,818; Accounts under \$30,000 - 123,648.

Employee Benefits (\$21,222,006)

Payments to the Treasurer of Ontario re: Canada Pension Plan, 1,765,006; Dental Plan, 860,641; Group Life Insurance, 293,152; Long Term Income Protection, 1,305,647; Miscellaneous Benefits, 208; Ontario Health Insurance Plan, 2,075,309; Public Service Superannuation Fund, 6,463,404; Superannuation Adjustment Fund, 1,319,829; Supplementary Health and Hospital Plan, 1,089,321; Unemployment Insurance Plan, 3,188,945.

Other Benefits — Maternity Leave Allowances, 366,527; Attendance Gratuities, 429,105; Death Benefits, 20,063; Severance Pay, 726,198; VEO Option 1, 603,934; VEO Option 2, 550,243.

Workers' Compensation Board, 222,529.

Less: Recoveries from other Ministries and Branches, 58,055.

Travelling Expenses (\$5,907,663)

Hon. Bernard Grandmaître, 4,612; H. Epp, 1,428; T. M. Russell, 7,688; N. Ali, 6,783; E. Anderson, 6,484; N. Anderson, 11,121; S. Armstrong, 8,449; S. Ashton, 14,739; P. Babic, 9,775; R. Baron, 11,210; J. Barretto, 9,317; R. H. Beach, 10,517; P. Bedard, 6,829; A. J. Belanger, 9,545; E. Benedict, 7,336; J. Booth, 7,154; C. A. Bott, 12,325; T. G. Boyd, 10,180; T. Boyd, 10,050; R. Brewe, 6,750; J. Brockman, 6,735; G. L. Brown, 6,169; P. Buffett, 6,025; M. E. Burrows, 10,020; R. W. Caines, 11,526; S. Callaghan, 7,780; O. Caltagirone, 6,129; G. R. Cameron, 10,789; B. Carmichael, 19,194; D. J. Carmichael, 8,852; R. Chin, 6,986; C. T. Christie, 8,490; D. Cianciusi, 12,502; J. Cipparrone, 8,402; H. S. Citron, 7,422; A. J. Claitman, 7,865; L. G. Clark, 6,941; E. L. Clarke, 6,526; J. Comartin, 10,917; R. Contant, 6,570; W. E. Covert, 6,349; G. A. Cox, 9,791; A. Cutrona, 7,401; M. C. D'Amour, 7,484; B. Dargel, 8,303; D. Dias, 6,743; J. D. Dias D'Souza, 6,782; S. Dominelli, 9,428; R. Dubis, 11,194; J. Dundas, 8,753; A. Durk, 7,995; B. Edwards, 12,265; G. Edwards, 10,409; N. Egerton-Jones, 8,660; P. Ellison, 10,396; E. Featherstone, 7,989; C. W. Ferguson, 9,025; T. Flindall, 6,198; B. W. Forsyth, 9,083; R. Francella, 7,854; D. Gabriel, 6,310; A. Gervais, 7,706; J. G. Giles, 6,335; S. M. Godfrey, 8,686; J. G. Goodaire, 7,917; D. E. Graham, 12,825; A. Grant, 9,555; G. Graves, 9,619; A. Gubenko, 8,878; P. Hadwen, 6,001; J. Hall, 7,289; L. Hall, 9,032; G. B. Harrison, 7,335; C. G. Harvey, 9,577; D. Hayashi, 8,950; K. Helget, 10,254; D. M. Henry, 6,434; R. Hipwell, 8,998; M. Y. Hirowatari, 10,341; C. Hoffmann, 6,068; B. Hoffmann, 9,458; L. S. Hollister, 6,094; I. Hubling, 11,231; T. H. Hyatt, 6,398; C. Isenburg, 9,062; S. J. Ivanoff, 8,416; G. J. Jackson, 6,643; T. R. Jasmins, 6,115; F. H. Jeffery, 6,212; K. E. Johnson, 6,027; J. Kareclas, 8,399; K. Kawall, 9,654; D. Kee, 7,882; I. Keller, 8,708; M. Kenny, 9,238; W. Kidd, 6,583; K. King, 6,676; S. D. Kirby, 8,820; J. Kocijowsky, 6,024; S. Kuo, 7,405; L. W. Ladouceur, 12,037; G. P. Laframboise, 6,643; B. J. Lake, 6,688; C. W. Lalonde, 15,793; J. Langaigne, 6,988; J. O. Langlois, 7,939; W. L. Lau, 8,818; N. Lavalle, 6,253; J. D. Lebrun, 8,424; R. F. Lefave, 8,210; W. J. Lettner, 10,319; J. G. Linley, 8,547; M. Longden, 6,033; F. Longe, 8,503; A. M. Lynch, 7,109; N. J. MacMillan, 7,475; D. Maguire, 12,716; D. Mah, 9,006; S. Mahajan, 7,423; J. Marley, 6,073; P. G. Masse, 11,536; J. D. McCauley, 9,276; R. McCormick, 11,772; M. McDonald, 6,470; D. McLeod, 14,671; G. H. Meredith, 6,080; A. J. Miranda, 7,486; R. F. Moffatt, 12,428; N. Morra, 6,417; I. Morris, 9,271; M. Morrison, 7,155; S. Musaji, 10,478; R. J. Muscat, 7,029; W. Narsingh, 8,073; P. Nasim, 6,479; D. Nichol, 6,389; A. Ogle, 16,713; S. Olszewski, 8,545; J. G. Oreskovich, 7,037; D. Pagett, 11,463; D. H. Paulin, 7,476; E. G. Pigeau, 6,032; M. Pilkington, 8,723; G. Porteous, 10,898; H. Potsep, 8,936; K. Prendergast, 6,080; P. Prendergast, 6,048; W. Prest, 6,874; K. Pumphrey, 12,143; A. Radbourne, 7,626; C. Rajkumar, 6,146; D. C. Ramalho, 15,071; S. S. Ramessar, 6,182; J. Randolph, 18,682; V. J. Richard, 15,379; C. Roach, 6,059; R. Robertson, 6,460; J. Rollins, 6,009; H. Rorison, 15,085; J. E. Ross, 11,998; L. K. Roy, 10,540; B. Saramak, 10,492; T. Schoeps, 6,331; C. L. Sealey, 11,009; P. Sears, 10,280; L. R. Serre, 12,001; K. Sharma, 7,130; F. R. Shippam, 7,198; H. S. Singh, 9,561; P. Smith, 6,948; D. R. Smith, 12,591; J. Smithyman, 6,610; R. Speroni, 18,991; J. W. Stewart, 8,254; K. Strong, 6,797; H. C. Thain, 6,360; R. D.

MINISTRY OF REVENUE — Continued

Thompson, 9,157; S. Toledano, 8,063; R. W. Tooke, 11,066; D. H. Van Rijt, 8,311; R. C. Vendette, 15,974; C. Verre, 6,648; G. Vetro, 10,951; J. S. Vilneff, 6,685; C. Wall, 7,569; S. Wall, 7,143; A. B. Walsh, 7,009; J. G. Walsh, 7,248; T. S. Wang, 15,069; S. Ward, 11,077; S. Warlow, 8,705; W. J. White, 11,456; A. B. Williams, 6,452; K. J. Wilson, 10,568; C. E. Winter, 6,742; W. C. Wood, 6,989; E. D. Woods, 6,237; W. Wu, 7,903; I. B. Wyse, 9,484; A. Yeung, 11,821; Accounts under \$6,000 — \$4,151,182.

Other Payments (\$613,158,338)

Materials, Supplies, etc. (\$41,881,561):

ABF Business Forms Ltd., 139,123; AES Data Inc., 31,533; Ahearn & Soper Inc., 133,358; Albian Computer Systems Ltd., 97,789; American Management Systems Inc., 701,621; Anixter Canada Inc., 41,834; Antares Electronics Inc., 107,855; Application Software Systems, 64,813; BDH Computer Systems Inc., 889,653; Barber-Ellis of Canada, 41,976; BASF Canada Inc., 289,367; Bell Canada, 1,478,874; Bell Information Systems, 247,530; BMC Software Inc., 56,246; Brock Graphics & Printing, 50,440; Bryker Data Systems Ltd., 75,174; Burgard Robinson, 32,194; By Town Corporation, 46,904; CCH Canadian Ltd., 45,090; CGI BST Division, 583,497; Canada Post Corporation, 2,399,514; Canadian Management Centre, 32,594; Champlain Graphics, 166,248; Chernos Conway & Hutchinson, 970,478; Chromatic Software Systems, 38,565; Compu-Redi, 42,592; Compumatic Technologies Inc., 85,672; Computerland, 249,523; Conpute, 679,843; Cossette Comminication, 198,130; Crowntek Communications Inc., 521,313; DGS Group, 103,814; DMR Group Inc., 247,662; Dale and Company Ltd., 35,135; Datafile Ltd., 55,810; David Thomas Printing Ltd., 37,465; Davis, Webb, Weir & Foulds, 248,581; Desmarais Keenan, 91,367; Di Associates Inc., 31,780; Digital Equipment of Canada Ltd., 41,453; Directory Advertising, 40,270; Diversified Business, 33,631; Entire Computer Centre, 58,348; Ethnic Ad Inc., 92,319; Flynn McNeil Raheb, 85,155; Four Aces Mailing Inc., 59,903; Francis Tan Consultant Co., 57,270; Frontier Technologies Inc., 35,816; GD Consultants, 47,368; Genamation Inc., 321,969; General Printers, 60,202; Global Upholstery Co. Ltd., 190,569; Gold Hill Computers Inc., 33,530; Grand & Toy Ltd., 31,649; Holmes & Brakel Ltd., 409,694; Honeywell Wotherspoon, 159,746; IBM Canada Ltd., 7,109;724; Ian Hamilton, 58,596; Imperial Oil Ltd., 41,468; Infobuild Inc., 33,742; Inter City Papers Ltd., 95,818; Jardine Enterprise, 115,685; Joyce Furniture Inc., 47,998; Keycontact Lettershop, 32,291; Kodak Canada Ltd., 153,909; Laser Direct, 75,085; Latimer Graphics, 38,705; LGS Data Processing Consultants, 325,583; Maracle Press Limited, 57,044; Martech Systems, Inc., 36,531; McKim Advertising Ltd., 529,367; Microcell Systems, 55,393; Ministries: Attorney General, 738,942; Consumer & Commercial Relations, 65,241; Government Services, 9,350,631; Municipal Affairs, 169,363; Transportation, 116,853; Treasury and Economics, 298,462; Minnesota Mining and Manufacturing Canada Inc., 39,019; Moore Business Forms Ltd., 206,297; Municipal Financial Leasing Cor., 54,573; National Paper Goods, 121,903; Newport Leasing Ltd., 197,510; Norman Wade Co. Ltd., 338,265; Northern Telephone Ltd., 36,670; Office Equipment Co., 33,792; Olivetti Canada Ltd., 758,696; Ontario Chrysler (1977) Ltd., 90,053; Ontario Municipal Board, 46,599; Pansophic Systems of Canada, 117,670; Paradyne Canada Ltd., 54,024; Petro Canada Products, 120,706; Philips Electronics Ltd., 119,930; Pitney Bowes of Canada, 101,558; Polaris Computer Systems Ltd., 34,547; Postalia Postage Meter Systems, 44,041; RL Crain Ltd., 144,709; Ranfeld Rapid Reproductions Inc., 64,470; Real Time Datapro Ltd., 71,651; Reed Stenhouse Ltd., 38,323; Reff Incorporated, 155,529; Regal Envelope, 137,421; SAS Institute Inc., 61,334; Savin Canada Inc., 121,066; Seromski's Mailing and Fulfillment Services, 246,952; Shell Canada Ltd., 129,968; TRS Food Service Ltd., 31,144; Telecompute Business Centre, 36,313; Tenex Data Corporation, 61,559; Texaco Canada Ltd., 58,706; City of Thunder Bay, 34,866; Time Software, 50,632; UCCEL Corporation (Canada) Ltd., 95,445; Unique Envelope Inc., 66,469; Unisys Canada Inc., 104,747; Wabash Datatech (Canada) Inc., 52,810; Walker Interactive Products, 153,530; Workers' Compensation Board, 39,582; Xerox of Canada Ltd., 140,752; Xycorp Inc., 46,896; Yates and Yates, 37,481; Accounts under \$30,000 - \$4,487,073.

Grants, Subsidies, etc. (\$571,380,940):

Small Business Development Corporations (\$10,767,976):

Bennett, J. R., 30,000; P. M. Bennett, 232,500; S. Blakeney, 67,500; D. M. Blum, 30,000; C. Braithwaite, 50,000; J. L. Braithwaite, 50,000; R. M. Browne, 35,000; D. M. Bruce, 64,286; J. D. Cadman, 41,700; S. Campagna, 30,000; M. Casarella, 30,000; B. L. Chee, 33,500; M. Y. H. Cheng, 53,550; Y. W. S. Cheung, 51,450; J. Cooper, 75,000; H. W. Crawford, 75,000; H. Dales, 64,286; D. Dalton, 68,571; J. Doherty, 30,000; J. D. Duguid, 46,500; P. Duncan, 30,000; F. Ellerby, 30,375; P. Falcitelli, 212,500; S. Falcitelli, 212,500; K. Field, 35,000; T. J. French, 30,000; J. H. Fursman, 31,610; D. Gagnbar, 37,500; M. Gajski, 55,000; J. Gottdenker, 35,000; T. D. Hill, 35,250; J. Howlett, 37,500; S. Hutcheson, 30,000; P. D. Krohnert, 63,500; R. Kronstein, 30,000; J. J. Laird, 37,750; R. W. Mackenzie, 37,500; J. J. Mackie, 42,857; D. Mills, 147,220; J. E. Moran, 32,700; M. T. O'Malley, 54,643; S. F. Ondercin, 30,000; D. Parsons, 64,286; J. S. Paul, 51,428; C. K. Paynter, 30,000; M. A.

MINISTRY OF REVENUE — Continued

Penhale, 140,000; A. Petrie, 65,250; D. Petrie, 65,250; R. Pihlainen, 30,000; K. H. E. Plumley, 75,000; Royal Canadian Legion, Slovak Br. 129, 30,000; R. A. Rubinoff, 51,198; R. Rumley, 50,000; G. Schupley, 30,000; J. A. Scott, 34,271; B. Sennik, 84,500; L. J. Shaw, 62,500; R. M. Shaw, 59,375; D. Shields, 35,000; S. Smilovic, 37,502; M. A. Solmes, 66,429; J. Spina, 79,269; M. Tomassetti, 32,143; L. L. Ward, 78,000; J. G. Westaway, 70,000; E. M. Williams, 105,000; G. J. Wood, 75,000; E. Yin, 33,500; Accounts under \$30,000 - \$6,608,327.

Guaranteed Annual Income Payments (\$119,446,717).

Institute of Municipal Assessors (\$25,000).

Property Tax Grants (\$388,889,063).

Sales Tax Grants (\$52,252,184).

Less: Recoveries from other Ministries (\$104,163).

Statutory (\$10,349,919)

Minister's Salary (\$14,529)

Hon. Bernard Grandmaître	September 29, 1987 to March 31, 1988	14,529
Hon. Robert F. Nixon	April 1, 1987 to September 28, 1987	

Parliamentary Assistant's Salary (\$6,669)

R. Van Horne	September 29,1987 to December 31, 1987	2,278
Н. Ерр	April 1, 1987 to September 28, 1987	4,391

Special Purpose Accounts (\$111,698)

Province of Ontario Savings Office (\$10,217,023)

Salaries and Wages (\$5,281,921)

Temporary Help Services (\$479,429): Management Board of Cabinet, 479,429.

Employee Benefits (\$744,598):

Payments to the Treasurer of Ontario re: Canada Pension Plan, 70,984; Dental Plan, 34,964; Group Life Insurance, 9,850; Long Term Income Protection, 46,365; Ontario Health Insurance Plan, 81,456; Public Service Superannuation Fund, 203,098; Superannuation Adjustment Fund, 44,128; Supplementary Health and Hospital Plan, 45,260; Unemployment Insurance Plan, 125,509.

Other Benefits — Maternity Leave Allowances, 40,392; Severance Pay, 9,909; VEO Incentive-Option 2, 8,483.

Workers' Compensation Board, 1,739.

Payments to other Branches, 22,461.

Travelling Expenses (\$73,074):

T. S. Lowes, 6,683; G. M. Martin, 9,045; Accounts under \$6,000 - 57,346.

Other Payments (\$4,117,430):

Materials, Supplies, etc. (\$4,117,430):

Canada Systems Group (EST) Ltd., 1,025,438; Colombo Manufacturing Inc., 36,905; Gelco Express, 36,792; I.B.M. Canada Ltd., 30,981; Ministry of Government Services, 2,038,707; Ministry of Municipal Affairs, 73,743; Accounts under \$30,000 - 874,864.

PUBLIC ACCOUNTS, 1987-88

MINISTRY OF REVENUE — Concluded

Summary of Expenditure

Voted		
Salaries and Wages	135,426,163	
Employee Benefits	21,222,006	
Travelling Expenses	5,907,663	
Other Payments	613,158,338	
Statutory		775,714,170 10,349,919
Total Expenditure, Ministry of Revenue		\$786,064,089

λ.

OFFICE RESPONSIBLE FOR SENIOR CITIZENS AFFAIRS

Hon. Mavis Wilson, Minister Hon. Ron Van Horne, Minister

DETAILS OF EXPENDITURE

Voted

Salaries and Wages (\$1,906,151)

Temporary Help Services (\$119,067): Management Board of Cabinet, 45,082; Shannon, 33,306; Accounts under \$30,000 --- 40,679.

Employee Benefits (\$188,025)

Payments to the Treasurer of Ontario re: Canada Pension Plan, 19,557; Group Dental Plan, 6,653; Group Life Insurance, 2,663; Long Term Income Protection, 5,715; Ontario Health Insurance Plan, 16,360; Public Service Superannuation Fund, 46,256; Superannuation Adjustment Fund, 9,259; Supplementary Health and Hospital Plan, 6,092; Unemployment Insurance, 34,858.

Other Benefits — Maternity Leave Allowances, 841; Severance Pay, 6,559.

Payments to other Ministries, Agencies and Employees re: Various Benefits, 33,212.

Travelling Expenses (\$54,370)

Hon. R. Van Horne, 2,994; Accounts under \$6,000 - 51,376.

Other Payments (\$2,491,534)

Materials, Supplies, etc. (\$2,133,393):

Bayweb Limited, 90,080; Canada Post Corporation, 286,992; Canadian Geriatrics Research Society, 35,000;
Computerland, 130,677; Eastern Ontario Health Unit, Central Office, 30,000; Gellman Hayward & Partners Ltd., 32,747; General Printers Ltd., 140,638; Multicolor Printing Ltd., 41,323; Muskoka Web Ltd., 87,971; Ontario Advisory Council Honoraria, 45,621; Price Waterhouse Associates, 247,601; Municipality of Metropolitan Toronto, 30,000; Webcom Ltd., 45,762; Ministry of Government Services, 320,967; Accounts under \$30,000 – 568,014.

Grants, Subsidies, etc. (\$358,141):

Voted


First Unitarian Congregation of Ottawa, 35,443; Accounts under \$30,000 - 322,698.

Statutory (\$14,433)

Minister's Salary (\$14,433)

Hon. Mavis Wilson	Sept. 29, 1987 to March 31, 1988	7,295
Hon. Ron Van Horne	April 1, 1987 to Sept. 28, 1987	7,138

Total Expenditure, Office Responsible for Senior Citizens Affairs	
Statutory	4,640,080 14,433
Other Payments	
Travelling Expenses 54,370	j –
Employee Benefits	
Salaries and Wages 1,906,151	



PUBLIC ACCOUNTS, 1987-88

MINISTRY OF SKILLS DEVELOPMENT

Hon. Alvin Curling, Minister Hon. Gregory Sorbara, Minister

DETAILS OF EXPENDITURE

Voted

Salaries and Wages (\$20,894,117)

Temporary Help Services (\$1,325,686):

Computer Training Centre, 59,125; Linda Kaye and Associates Inc., 174,001; Management Board of Cabinet, 479,487; Manpower Temporary Services Ltd., 140,345; Office Assistance (Canada) Ltd., 86,423; Office Automation, 91,705; Olsten Personnel, 36,683; TOSI, 118,540; Accounts under \$30,000 - 139,377.

Employee Benefits (\$3,125,101)

- Payments to the Treasurer of Ontario re: Canada Pension Plan, 264,537; Group Life Insurance, 39,033; Long Term Income Protection, 167,408; Ontario Health Insurance Plan, 275,960; Supplementary Health and Hospital Plan, 127,230; Dental Plan, 100,696; Public Service Superannuation Fund, 854,171; Superannuation Adjustment Fund, 167,756; Unemployment Insurance Plan, 461,951.
- Other Benefits Maternity Leave Allowances, 34,387; Attendance Gratuities, 88,333; Severance Pay, 253,791; Voluntary Exit Opportunities Option 1, 182,184; Voluntary Exit Opportunities Option 2, 90,155.

Workers' Compensation Board, 1,075.

Payments to Other Ministries re: Various Benefits - 38,233.

Less: Recoveries from other Ministries and Agencies - 21,799.

Travelling Expenses (\$990,874)

Hon. A. Curling, 13,664; Hon. G. Sorbara, 11,093; D. J. Henderson, 461; G. Carr, 9,064; D. B. Tully, 2,793; R. S. Arnett, 7,520; D. J. Baldock, 6,273; G. Barnartt, 6,772; A. Barron, 8,957; I. Chin-Yee, 6,552; E. W. Christiansen, 7,666; R. Connors, 7,302; A. Cupido, 12,520; L. Elsey, 6,478; T. Evans, 6,003; D. Fillmore, 10,438; R. G. Gagnon, 6,340; J. Gibson, 11,551; R. Grotsky, 7,433; R. Hardy, 6,003; T. L. Horswill, 6,590; R. Hue, 10,525; E. R. Johnston, 8,379; G. Kelebay, 6,126; J. L. King, 9,091; S. Kranyak, 7,761; J. Labrecque, 7,296; P. Lawler, 6,007; P. MacDonald, 8,824; J. McLaren, 6,795; R. C. Miller, 6,194; B. J. Moukperian, 7,788; D. W. Muncaster, 7,239; R. Perera, 8,274; R. A. Ranney, 6,401; L. Ready, 6,063; R. J. Reynard, 9,008; J. Rush, 15,783; L. Sauve, 12,327; M. Sincennes, 6,384; R. Somani, 8,865; K. J. Spencer, 6,442; W. S. Sutherland, 10,258; J. Tully, 7,693; Accounts under \$6,000 – 639,878.

Other Payments (\$360,349,895)

Materials, Supplies, etc. (\$26,971,184):

A.R.A. Consultants Ltd., 43,373; Allan W. Foster and Associates Ltd., 36,109; Amanda Graphics, 124,562; Antares Electronic Inc., 89,505; Arenburg Consultants Ltd., 33,250; Bell Canada, 484,048; Bowen and Binstock Advertising Ltd., 871,169; Canada Consulting Group Inc., 49,951; Canada Post Corp., 122,904; Centennial College, 41,211; Charlez Translations Ltd., 37,240; Command Graphic Communications Inc., 36,777; Computerland, 217,561; Consumer Graphics Inc., 130,882; Coopers and Lybrand Consulting Group, 41,864; Copy Pro, 45,642; Croydon Furniture Systems Inc., 248,900; Dale and Company Ltd., 41,383; DPA Group Inc., 65,458; Entre Computer Centre, 107,475; Gallup Canada Inc., 50,096; Geller, Shedletsky and Weiss Inc., 52,803; Genamation Inc., 111,183; George Brown College, 62,175; Geraul Graphics Inc., 31,788; Global Upholstery Company Ltd., 140,052; Globe Graphic Communications Inc., 160,045; Grant's Mailing Services Inc., 203,390; Hamilton Computer Sales and Rentals, 71,198; Harts Upholstered Products, 34,569; Hay Management Consultants Ltd., 45,000; Hill Sloan Associates Inc., 37,439; Humber College, 50,745; IBM Canada Ltd., 95,844; Interior Office Installations Inc., 35,853; J. Davidson-Palmer and Associates Inc., 58,755; James F. Hickling Management Consultants Ltd., 36,177; Johnstone/Adams Graphic, 202,799; Joyce Furniture Inc., 53,981; L. L. Schachter Research, 44,270; Leasametric Canada Inc., 33,620; Maracle Press Ltd., 40,140; Marbury Advertising Communications Inc., 512,094; Marsh and McLennan Group Associated Ltd., 63,840; McKim Advertising Ltd., 2,052,261; Mediacom Inc., 35,462; Ministries: Agriculture and Food, 1,242,978; Attorney General, 479,669;

MINISTRY OF SKILLS DEVELOPMENT — Continued

Citizenship and Culture, 315,887; Community and Social Services, 583,494; Correctional Services, 171,184; Education, 1,953,649; Environment, 304,572; Government Services, 1,859,662; Health, 537,616; Housing, 274,993; Labour, 566,899; Management Board, 149,723; Municipal Affairs, 164,641; Natural Resources, 2,493,216; Northern Development and Mines, 250,223; Ontario Women's Directorate, 46,290; Revenue, 104,163; Senior Citizens' Affairs, 64,329; Solicitor General, 179,575; Tourism and Recreation, 451,824; Transportation and Communications, 120,646; Treasury and Economics, 39,692; Mohawk College, 83,677; MTI 116,783; Office Equipment Company of Canada Ltd., 268,991; Olivetti Canada Ltd., 887,947; Ontario Chrysler (1977) Ltd., 32,684; Osgoode Technical Translations, 43,304; Perfect Printing, 31,614; Publishers Ltd., 46,226; Reff Inc., 711,506; Seneca College, 81,294; Stonehenge Filmworks, 52,448; Telecompute Integrated Business Systems Inc., 731,284; Thorn Press, 166,613; Thorne Ernst and Whinney, 55,000; Training Organizational Productivity System, 58,910; Touche Ross Management Consultants, 65,489; Unisys Canada Inc., 32,724; Woods Gordon Management Consultants, 136,750; Workers' Compensation Board, 60,672; World of Software, 31,322; Xerox Canada Inc., 174,727; Young's Data Centre Ltd., 83,498; Accounts under \$30,000 — 3,477,953.

Grants, Subsidies, etc. (\$333,378,711):

Adult and Apprentice Training (\$125,624,838):

Algonquin College, 9,474,903; Cambrian College, 2,296,210; Canadore College, 2,531,874; Centennial College, 7,082,641; Conestoga College, 7,897,136; Confederation College, 3,680,422; Durham College, 3,325,091; Fanshawe College, 8,592,326; George Brown College, 18,791,621; Georgian College, 3,791,176; Humber College, 8,103,745; Lambton College, 1,433,308; Loyalist College, 2,756,039; Ministry of Agriculture and Food, 362,443; Mohawk College, 10,509,306, Niagara College, 3,800,663; Northern College, 2,029,818; Ontario Hydro, 40,030; Quetico Conference and Training Centre, 1,171,436; St. Clair College, 6,239,272; St. Lawrence College, 4,156,737; Sault College, 3,185,044; Seneca College, 3,969,857; Sheridan College, 6,016,192; Sir Sanford Fleming College, 3,847,950; University of Toronto, 181,982; Workers' Compensation Board, 357,606.

Ontario's Training Strategy (\$86,960,080):

Training Consulting Services (\$14,643,752):

Algonquin College, 1,031,667; Cambrian College, 442,834; Canadore College, 370,499; Centennial College, 641,444; Conestoga College, 802,317; Confederation College, 574,463; Durham College, 685,277; Fanshawe College, 777,120; George Brown College, 956,311; Georgian College, 881,325; Humber College, 671,587; Lambton College, 473,385; Loyalist College, 229,104; Mohawk College, 766,087; Niagara College, 557,201; Northern College, 345,049; St. Clair College, 899,428; St. Lawrence College, 761,253; Sault College, 516,174; Seneca College, 1,010,152; Sheridan College, 973,163; Sir Sandford Fleming College, 270,062; Accounts under \$30,000 - 7,850.

Training Incentives (\$32,421,438):

Algonquin College, 2,698,992; Cambrian College, 760,032; Canadore College, 707,832; Centennial College, 2,305,343; Conestoga College, 1,728,205; Confederation College, 1,337,733; Durham College, 791,931; Fanshawe College, 1,345,422; George Brown College, 3,511,004; Georgian College, 861,387; Humber College, 1,159,131; Lambton College, 590,880; Loyalist College, 579,690; Mohawk College, 1,578,580; Niagara College, 994,279; Northern College, 553,981; St. Clair College, 1,931,093; St. Lawrence College, 1,465,173; Sault College, 372,458; Seneca College, 2,441,867; Sheridan College, 1,969,238; Sir Sandford Fleming College, 965,187; Accounts under \$30,000 - 1,772,000.

Community Resources (\$2,055,842):

Brant Industrial Training Advisory Committee, 44,806; Collingwood Industrial Training Committee, 38,508; East Algoma Community Industrial Training Corporation, 31,860; Grey/Bruce Industrial Training Committee, 35,966; Halton and Peel Industrial Training Advisory Committee, 89,682; Hamilton-Wentworth Community Industrial Training Committee, 49,254; Hearst Community Industrial Training Committee, 31,341; Humber Region Skills Directorate, 37,264; Kenora Committee for Skills Development, 31,527; Kent Industrial Training Advisory Committee, 34,672; Kingston Area Industrial Training Committee, 60,745; Kitchener-Waterloo Guelph Community Industrial Training Committee, 40,229; London Industrial Training Advisory Board, 64,832; Niagara Industrial Training Advisory Committee, 37,399; Nipissing District Industrial Training Committee, 38,030; North Algoma Industrial Training Organization, 42,057; Ottawa Carleton Industrial Training Council, 60,170; Prescott Industrial Training Corporation, 36,579; Rainy River District Committee for Skills Development, 42,647; Renfrew County Industrial Training Committee, 185,366; Sault Ste. Marie Community Industrial Training Committee, 36,900; St. Clair College, 269,201; Timmins Industrial Training Advisory Committee, 35,923; Toronto Advisory Committee on Employment Training, 65,494; Victoria County Industrial Training Committee, 37,744; Wallaceburg Skills Development Committee, 33,198; Windsor Essex

MINISTRY OF SKILLS DEVELOPMENT — Continued

Skills Training Advisory Committee, 81,270; Accounts under \$30,000 – 463,178. Trades Updating Program (\$1,315,127):

Cambrian College, 40,300; Centennial College, 45,300; Confederation College, 62,900; Durham College, 155,550; Fanshawe College, 117,280; Georgian College, 74,740; Humber College, 74,390; Mohawk College, 286,320; Niagara College, 54,000; Northern College, 37,540; St. Clair College, 94,950; St. Lawrence College, 63,600; Sir Sanford Fleming College, 97,750; Accounts under \$30,000 - 110,507.

Access Programs (\$33,193,853):

Algonquin College, 1,047,034; Association Canadienne Francaise, 47,700; Audio Tactile Network, 44,730; Black Secretariat, 50,194; Boilermakers Education and Training Trust Fund of Ontario, 81,804; Brantford and District Unemployed Service Centre, 63,666; Butler Metals Ontario Training Trust Fund, 50,000; Cambrian College, 2,167,463; Cambridge and District Unemployed Help Centre, 108,893; Canadian General Tower Ontario Training Trust Fund, 50,000; Canadore College 393,080; Cantel Ontario Training Trust Fund, 50,000; Carpenters Local Union 27 Joint Apprenticeship and Training Trust Fund Inc., 53,000; Centennial College, 398,546; Communication and Electrical Workers of Canada, 33,622; Conestoga College, 1,161,656; Confederation College, 683,473; Continental Can Plant 797 Vista Trust Fund, 100,000; Costi-Iias Immigrant Services (Toronto), 33,750; Downtown Employment Services 75,640; Durham College, 673,580; Entraide Budgetaire, 48,749; Fanshawe College, 1,058,493; Fonds Dofor, 95,000; George Brown College, 2,611,360; Georgian College, 1,729,773; Guelph Centre for Employable Workers, 60,030; Hamilton and District Labour Council, 91,834; Hamilton-Wentworth Help Centre, 75,000; Humber College, 1,167,683; Interior Finishing Systems Training Fund, 50,000; International Union of Operating Engineers Local 793 Training Fund, 694,401; Ironworkers' Trade Improvement Plan Trust, 106,475; Kitchener-Waterloo Working Centre for the Unemployed, 71,250; Labour Council of Metro Toronto, 312,023; Labourers' International Union of North America Local 183 Members' Training and Rehabilitation Fund, 543,610; Labourers' International Union of North America Local 506 Training Fund, 321,957; Labourer's International Union of North America Local 527 Training Fund, 113,344; Labourers' International Union of North America Local 597 Training and Rehabilitation Fund, 53,708; Labourers' International Union of North America Local 837 Training Fund, 49,673; Lambton College, 157,584; London Unemployment Help Centre, 74,859; Loyalist College, 176,818; Ministry of Citizenship and Culture, 4,456,135; Ministry of Industry and Trade, 1,955,896; Mohawk College, 1,098,424; Niagara College, 605,477; Niagara Falls Unemployment Help Centre, 74,900; Northern College, 843,069; Oakville Fifty-Plus Employment Help Centre, 40,960; Ontario Blue Cross Training Trust Fund, 97,500; Ontario Federation of Labour, 236,136; Ontario Public Health Association, 50,000; Ontario Social Development Council, 67,063; Ontario Trowel Trades Training Fund, 95,000; Oshawa and District Unemployed Help Centre, 67,959; Plumbing and Pipefitting Workers Training Fund Local 46, 126,783; Refrigeration Workers Local 787 O.R.A.C. Training Fund, 116,982; St. Catharines Unemployed Help Centre, 74,700; St. Clair College, 1,221,649; St. Lawrence College, 505,988; St. Stephen's Community Centre, 39,060; St. Thomas-Elgin Unemployed Help Centre, 61,135; Sault and District Unemployed Help Centre, 53,061; Sault College, 354,472; Seneca College, 757,143; Sheet Metal Workers' Local 30 Training Trust Fund, 58,623; Sheridan College, 1,115,273; Sir Sandford Fleming College, 946,750; Telecommunications Terminal Systems Training Trust Fund, 50,000; Uniroyal-Goodrich Employee Training Trust Fund, 50,000; University of Western Ontario, 47,250; Windsor Unemployed Help Centre, 75,000; Women's Workshop, 69,800; Workers' Educational Association of Canada, 42,302; York Help Centre, 80,000; York Region Help Centre, 82,500; Young Women's Christian Association, 43,961; Accounts under \$30,000 - 501,447.

Toyota Training Project (\$2,460,442):

Conestoga College, 2,460,442.

Transitions (\$284,154):

Anderkoch Institute of Data Processing, 30,350; Herzing Institute (Ottawa), 36,750; Merv Orr's Transport Driver Training School, 31,296; Accounts under \$30,000 - 185,758.

Technicians and Technologists Updating Program (\$585,472):

Conestoga College, 34,476; Durham College, 157,914; George Brown College, 279,380; Humber College, 36,484; Northern College, 38,993; Accounts under \$30,000 — 38,225.

Youth Training and Employment (\$120,791,706):

Action Consultation Emploi, 71,224; Algonquin College, 7,144,574; Belleville Youth Employment Centre, 59,677; Brampton Youth Employment Centre, 167,425; Brantford and Brant County Youth Employment Counselling Centre, 231,904; Burlington Family YMCA Youth Employment Service, 311,861; Cambrian College, 5,466,961; Cambridge Youth Employment Service, 90,128; Canadore College, 1,886,284; Cardinal Youth Employment Service, 205,068; Career House Youth Employment

MINISTRY OF SKILLS DEVELOPMENT — Continued

Service, 44,460; Centennial College, 1,129,971; Centre des Ressources pour Jeunes, 71,791; Centre for Advancement in Work and Living Youth Employment Counselling Centre, 77,729; Chatham-Kent Youth Employment Counselling Centre, 89,374; Conestoga College, 1,726,499; Confederation College, 2.147,497; Cornwall Youth Employment Counselling Centre, 598,888; Costi-Iias Immigrant Services (Concord), 424,990; Costi-Iias Immigrant Services (Toronto), 731,294; Direction Jeunesse, 75,615; Durham College, 1,703,358; Durham Youth Employment Services, 106,137; Elgin-St. Thomas Youth Employment Counselling Centre, 286,836; Employment Planning and Youth Counselling Centre (Peterborough), 506,806; Etobicoke Y.M.C.A. Youth Employment Services, 78,739; Fanshawe College, 3,594,275; First Step Youth Employment Service, 88,018; Forest Youth Employment Counselling Service, 45,331; Fort Frances Youth Employment Counselling Centre, 40,000; George Brown College, 2,475,476; Georgian College, 5,739,718; Grey-Bruce Youth Employment Counselling Service, 200,414; Hamilton-Wentworth Youth Employment Counselling Centre, 193,560; Hearst Centre de Consultation, 420,452; Humber College, 1,657,175; Job Opportunities For Youth, 123,702; John Howard Society Youth and Community Employment Centre (Toronto), 81,184; John Howard Society Youth Employment Counselling Centre (Oshawa), 461,722; Kingston Youth Employment Service, 233,201; Lambton College, 1,805,914; Loyalist College, 2,877,435; Lutherwood Youth Employment Counselling Centre (Kitchener), 149,926; Markdale Youth Employment Counselling Service, 118,155; Metro Toronto YMCA, 1,252,452; Ministries: Citizenship and Culture, 1,278,212; Colleges and Universities, 322,958; Community and Social Services, 3,062,905; Education, 574,152; Energy, 101,490; Labour, 58,658; Municipal Affairs, 29,149,611; Natural Resources, 962,188; Secretariat for Disabled Persons, 42,223; Tourism and Recreation, 1,073,573; Mississauga Area Youth Employment Service, 65,900; Mohawk College, 3,033,947; Nepean Youth Employment Service, 76,250; Niagara College, 4,116,432; Niagara Falls Youth Employment Counselling Centre, 83,579; Nipissing District Youth Employment Service, 336,951; Northern College, 1,646,247; North Halton Youth Employment Service, 70,463; North York YMCA Youth Employment Service, 100,970; Operation Springboard Inc., 238,843; Oxford Youth Employment Service, 165,535; Parachute Youth Employment Centre (Toronto), 170.644; Parry Sound Youth Employment Service, 85,641; Pembroke Youth Employment Centre, 127,624; Red Lake Youth Employment Counselling Centre, 79,565; Red Rock Employment Counselling Centre, 196,270; Royal Bank of Canada, 2,564,055; St. Catharines Youth and Community Employment Centre, 671,388; St. Christopher House (Toronto), 251,392; St. Clair College, 3,635,127; St. Lawrence College, 4,386,128; St. Stephen's Youth Employment Program, 343,139; Sault College, 2,772,253; Sault Ste. Marie YMCA Youth Employment Service, 78,381; Scarborough Area Youth Employment Counselling Service, 189,236; Second Chance Youth Employment Centre (Guelph), 122,244; Seneca College, 672,341; Sheridan College, 2,374,121; Simcoe Youth Employment Centre, 196,103; Sir Sandford Fleming College, 3,971,005; Six Nations Youth Employment Counselling Centre, 37,061; Sudbury Youth Employment Service, 607,629; Thunder Bay Youth Employment Service, 182,023; Tracks Youth Employment Counselling Centre, 86,261; Toronto Youth Employment Service, 606,176; Tri-County Youth Employment Service (Tillsonburg), 89,550; Welland Youth Employment Counselling Centre, 106,891; Windsor Community Career Counselling Centre, 30,403; Windsor Youth Employment Counselling Centre, 105,502; Woodgreen Employment Counselling Centre, 658,944; Workers' Compensation Board, 167,173; York Region Youth Employment Service, 80,396; Youth Action '87-Ottawa, 43,315; Youth Employment Assistance Headquarters (Brockville), 238,293; Youth Employment Assistance Program (Ottawa), 269,102; Youth Employment Teaming Centre (Burleigh Falls), 253,342; Youth Opportunities Unlimited (London), 542,221; Accounts under \$30,000 - 289,855.

Less: Recoveries from other Ministries (\$43,375):

Ministry of Nothern Development and Mines, 34,500; Accounts under \$30,000 - 8,875.

Other Grants, Subsidies, etc., (\$2,097).

Statutory (\$33,134)

Minister's Salary (\$28,743)

Hon. A. Curling	September 29, 1987 to March 31, 1988	14,529
Hon. G. Sorbara	April 1, 1987 to September 28, 1987	14,214

MINISTRY OF SKILLS DEVELOPMENT — Concluded

Parliamentary Assistant's Salary (\$4,391)

J. Henderson	April 1, 1987 to September 28, 1987	4,391
--------------	-------------------------------------	-------

Voted	
Salaries and Wages 20,894,117	
Employee Benefits 3,125,101	
Travelling Expenses 990,874	
Other Payments	
Statutory	385,359,987 33,134
Total Expenditure, Ministry of Skills Development	\$385,393,121



.

MINISTRY OF THE SOLICITOR GENERAL

Hon. Joan Smith, Minister Hon. Kenneth Keyes, Minister

DETAILS OF EXPENDITURE

Voted

Salaries & Wages (\$263,190,370)

Temporary Help Services (\$1,315,368):

DGS Group, 246,178; DJM Office Services, 35,460; Kelly Services Ltd., 58,700; Management Board Secretariat, 285,070; Quantum Management Services Ltd., 52,886; Tosi, 484,257; Accounts under \$30,000 - 152,817.

Less: Recoveries from other Ministries, (\$304,152).

Employee Benefits (\$47,753,639)

- Payments to Treasurer of Ontario re: Canada Pension Plan, 3,033,752; Group Life Insurance Plan, 583,739; Supplementary Health and Hospital Plan, 1,859,453; Long Term Income Protection, 2,312,740; Ontario Health Insurance Plan, 4,056,236; Public Service Superannuation Fund, 12,057,570; Superannuation Adjustment Fund, 5,924,873; Unemployment Insurance, 5,270,433; Unemployment Insurance Rebates, 208,610; Dental Plan, 1,816,097;
- Other Benefits Attendance Gratuities, 3,369,647; Severance Pay, 1,484,790; Death Benefits, 53,051; Maternity Leave Sub Allowance, 187,663; Voluntary Exit Option Incentive Payment Option I, 2,730,444; Voluntary Exit Option Incentive Payment Option II, 181,973; Inter-Ministry Charges, 4,790;

Workers' Compensation Board, 2,460,050; Accidental Death Insurance, 153,715; Miscellaneous Vendors, 32,234;

Less: Recoveries from other Ministries and Agencies, 28,221.

Travelling Expenses (\$6,700,702)

Hon. J. Smith, 254; Hon. K. Keyes, 1,860; R. Kanter, 30; S. K. Lal, 2,023; J. D. Takach, 1,388; R. R. Adams, 6,835; G. Alexander, 6,955; F. B. Ali, 10,866; W. I. Arbing, 16,370; P. Balog, 6,610; E. R. Barclay, 9,702; J. R. Bean, 9,179; I. L. Beaudry, 7,417; G. R. Beaugrand, 14,776; R. G. Beckett, 7,045; W. J. Bell, 7,119; R. C. Bennett, 6,818; G. D. Bihun, 8,922; D. G. Birrell, 7,833; J. F. Blazo, 12,940; W. A. Bowles, 6,945; W. J. Bowman, 7,810; H. J. Brachvogel, 6,000; J. Braney, 9,951; H. Breese, 9,293; C. F. Brennan, 9,698; W. A. Brocklehurst, 7,628; J. A. Brook, 7,284; D. G. Brown, 12,910; B. L. Browning, 7,183; W. J. Burke, 9,642; B. R. Burley, 7,364; M. A. Burns, 6,059; R. R. Burton, 37,531; A. R. Bush, 11,328; S. M. Byrd, 7,124; M. D. Caraher, 8,061; F. L. Carleton, 10,545; D. M. Carr, 8,796; R. Caskanette, 7,579; K. J. Cavanagh, 6,176; B. W. H. Chan, 8,274; R. Charlebois, 8,654; T. J. Charlebois, 11,038; P. D. Chayton, 12,683; R. K. Christianson, 11,988; R. Clements, 13,200; C. M. Collins, 10,366; L. Collins, 8,351; R. C. Connor, 10,566; T. J. Cooper, 12,800; P. S. Cox, 9,339; G. J. Crandell, 9,252; D. Croucher, 6,173; P. A. Culhand, 6,106; D. N. Darcy, 9,042; R. P. Deasy, 6,077; R. C. Deering, 7,137; J. A. De La Durantaye, 6,423; R. S. Dimma, 13,706; P. J. Donahoe, 6,072; M. Douglas, 7,076; R. D. Downer, 6,175; A. Dupuis, 10,360; K. A. Durno, 7,400; M. Eaton, 6,023; O. P. Eddy, 16,551; L. I. Edgar, 10,991; F. T. Elbers, 13,065; J. L. Ellard, 6,324; R. D. Evans, 6,217; D. H. Farrar, 7,585; D. T. Fields, 7,342; D. J. Fitzpatrick, 7,588; M. R. Forster, 13,108; R. G. Forsyth, 6,095; W. C. Frechette, 8,162; R. P. French, 9,454; R. T. Frolic, 15,759; J. H. Frosch, 6,596; P. E. George, 15,682; L. J. Germain, 6,280; P. A. Gingrich, 6,208; B. Grahlman, 14,562; T. L. Hall, 10,442; J. H. Haveron, 10,056; F. Haylow, 6,906; G. E. Hebblewaite, 8,165; J. S. Hogarth, 7,943; J. R. Howes, 6,213; L. R. Hudson, 9,210; H. L. Insley, 6,815; G. D. Irving, 7,897; K. D. Jakob, 7,201; A. W. James, 7,978; J. A. Jamieson, 6,313; C. M. Judson, 11,544; P. D. Junop, 7,037; J. Kajganich, 7,489; A. K. Kaknevicius, 14,353; L. B. Killens, 6,534; G. E. Kleinstieber, 6,458; C. E. Knapp, 26,919; D. Knox, 6,643; I. R. Knox, 10,462; W. Kolohon, 6,118; L. E. Lackey, 11,347; G. A. Langner, 9,362; J. D. Lapell, 12,160; J. D. Laverty, 7,384; C. D. Lewis, 12,663; S. C. Lloyd, 7,585; R. Lock, 7,100; J. A. Lovekin, 6,189; J. B. Lowe, 6,051; G. V. Lucas, 7,724; F. J. Lynch, 9,370; L. A. MacCharles, 9,123; I. MacDiarmid, 6,766; T. A. MacIntyre, 7,467; R. D. Mackinley, 6,344; P. J. Macvicar, 6,464; A. F. Maksymchuk, 12,270; W. C. Marks, 16,456; J. C. Maxwell, 12,731; W. J. McAlister, 9,444; J. T. McCabe, 6,737; P. J. McCaffrey, 9,355; J. E. McCormick, 16,485; S. McDonald, 8,150; R. McEwen, 14,795; M. T. McInerney, 8,313; P. J. McIsaac, 9,126; B. McKinnon, 6,015; J. E. McMaster, 9,295; N. W. McNaughton, 6,259; T. H. McNulty, 9,092; E. C. Menard, 13,815; D. J. Merkley, 8,474; D. G. Millette, 10,362; L. C. Mills, 8,411; J. C. Moffatt, 13,485; I. Moftah, 10,310; J. A. Motonok, 6,413; R. D. Mulligan, 6,747; P. J. O'Brien,

MINISTRY OF THE SOLICITOR GENERAL — Continued

23,876; J. D. O'Connor, 12,289; T. B. O'Grady, 9,107; D. J. Olinyk, 27,806; S. E. Oxenham, 14,385; K. W. Parsons, 10,094; R. E. Piers, 11,256; J. L. Potts, 8,744; S. J. Raybould, 14,085; K. I. W. Reeves, 7,935; S. R. Richmond, 11,110; J. D. Rioux, 10,384; D. A. Robbins, 7,954; A. R. Robinson, 11,927; D. W. Robinson, 9,792; V. Rochon, 7,004; E. W. Rowe, 9,582; P. L. Rumley, 8,925; R. E. Russell, 6,793; M. F. Ryder, 13,618; M. E. Scott, 14,122; G. P. Semple, 8,278; R. A. Shaw, 8,986; W. Sheldon, 6,462; T. E. Sibley, 12,454; W. F. Smith, 12,037; K. J. Starr, 6,532; A. G. Stewart, 12,331; G. A. Stover, 8,165; G. B. Sunstrum, 10,478; M. J. Thompson, 8,509; F. A. Thornton, 6,337; H. Tiernan, 9,415; G. E. Titley, 12,498; P. J. Valliere, 8,946; W. J. Vandermeer, 10,142; H. J. Vansickle, 6,097; M. R. Vanzant, 13,356; J. M. Vigeant, 11,902; J. C. Villemaire, 7,770; R. Viola, 6,302; R. D. Waldbrook, 7,980; G. E. Walker, 8,033; P. J. Walsh, 11,929; C. G. Wardley, 9,882; H. K. Wier, 13,656; J. R. Welsch, 12,606; F. W. Wessels, 6,566; R. R. White, 11,195; J. Wigmore, 8,243; J. Wikinson, 13,110; H. R. Williams, 12,736; F. C. Wilson, 6,559; J. R. Wilson, 8,276; J. M. Wolf, 7,422; J. D. Wright, 13,597; K. A. Wright, 14,758; B. S. Yen, 8,235; G. Yoshida, 9,014; Accounts under \$6,000 — 4,763,086.

Other Payments (\$86,568,009)

Materials, Supplies, etc. (\$87,345,716):

- Acklands Industrial Inc., 52,608; Aden Camera Ltd., 154,456; Aitken Motors (1971) Ltd., 362,868; Alcohol Countermeasure Systems Ltd., 66,356; Almonte Fire Trucks Ltd., 855,092; Alpine Graphic Productions Ltd., 77,415; American Hospital Supply Canada Inc., 41,250; American Sterilizer Canada Inc., 34,464; Amtelcom Inc., 63,228; B. F. Andrews Motors Ltd., 63,174; Applied Electronics Ltd., 610,715; Armstrong Van & Storage Ltd., 31,566; Arrowhead Motors, 100,981; A T Designs Insignia Ltd., 74,011; Ault Dairies, 51,553;
- Bancroft Motors Ltd., 65,561; Barber Ellis, 38,884; Barber-Ellis of Canada, Ltd., 71,186; Barrday, 134,441; City of Barrie, 32,184; B.D.H. Chemicals Ltd., 47,195; Dr. B. E. Bechard, 31,277; Bell Canada, 1,656,832; Bell Helicopter Textron, 88,708; Bell & Howell Ltd., 36,684; Boston's Ltd., 332,901; H L Boes & Son Ltd., 44,218; Dr. O. Boyce, 40,103; Bramview Ford Sales Ltd., 579,798; British Auto Supply Co. Ltd., 34,200; Grant Brown Motors Ltd., 31,669; Don Bumstead Motors Ltd., 219,749; Dr. D. G. Bunt, 54,589; Business Data Processing Ltd., 121,087;
- Cairns, Dr. J., 33,961; Cambrian Ford Sales (1975) Ltd., 222,162; Campbell Ford Sales Ltd., 1,065,454; Dr. J. Campbell, 33,383; Canaplan Ltd., 190,992; Canada Lock, 41,672; Canada Post Corporation, 111,494; The Carswell Company Ltd., 36,841; Canadian Corps of Commissionaires London, 74,417; Canadian Corps of Commissionaires, 35,922; Canadian General Electric Co. Ltd., 60,497; Canadian Pacific Express Ltd., 51,203; Canadian Tire Acceptance Ltd., 222,462; Dr. G. Carr, 38,039; Dr. E. Cass, 61,255; Century Int'l Arms Ltd., 34,415; Dr. T. C. Chen, 32,213; C-I-L Inc., 164,606; City Motors, 94,733; Cole Division Joyce Furniture Inc., 126,050; Town of Collingwood, 37,496; Colonial Chev-Olds Ltd., 97,426; Compugen Systems Ltd., 130,404; Compu-Redi, 36,837; Computer Book & Supply Centre, 34,514; Computerland, 569,672; Consensys Corporation, 58,828; Copal Systems of Canada, 66,000; Coventry Associates, 97,195; Crosstown Oldsmobile Chevrolet Ltd., 219,475; Croydon Furniture Systems Inc., 89,654; Bary Cullen Chevrolet Oldsmobile Ltd., 62,190; Custom Bullets & Ammunition, 46,121;
- Dale & Company Limited, 98,105; Danco Business Products, 65,558; Davies Auto Electric, 33,721; Dr. John H. N. Deck, 47,810; Deloitte Haskins & Sells, 34,970; Dr. F. Demanuelle, 44,166; A. B. Dick Company of Canada Ltd., 43,444; Dr. James Dickson, 66,773; Digg Canada Ltd., 33,596; Dixon Van Lines Ltd., 30,952; Dominion Automotive Industries Inc., 31,123; Dominion Motors (Thunder Bay) Ltd., 38,301; D & R Electronics Co. Ltd., 38,241; DX Oil Olco; 86,399; Dynatronix Ltd., 54,885;
- Edwards Ford Mercury Sales Ltd., 637,993; Electro Sonic Inc., 81,942; G. William Ennis Mfg., 32,978; Erin Dodge Chrysler Ltd., 141,414; Esso Petroleum Canada, 1,159,220; Euler Motors Ltd., 34,110;
- Federated Co-operatives Ltd., 31,055; Firestone Canada Inc., 70,588; Fisher Scientific, 51,334; Dr. K. Flynn, 36,118; John Forsyth Company, 198,002; Freeway Ford Sales Ltd., 352,367;
- Gabor Communication Inc., 197,311; G B Catering Service Limited, 276,954; General Electric Canada Inc., 35,080; Dr. J. D. Giddens, 31,156; Giles Chevrolet-Oldsmobile Ltd., 343,004; Glenayre Electronics Ltd., 95,625; Global Upholstery Company Ltd., 131,250; Golden Bay Sportswear Ltd., 193,363; Golden Gate Holdings, 42,456; Goodyear Canada Inc., 435,101; Gordon Motor Sales Muskoka Ltd., 99,031; Grand & Toy, 35,632; Grant Emblems, 47,679; Guelph Police Force, 46,816;
- Halton Regional Municipality of, 95,932; Hamilton Civic Hospital, 214,338; Regional Municipality of Hamilton-Wentworth, 84,585; Herron Chevrolet Oldsmobile (1981) Ltd., 220,823; Hewlett Packard, 284,204;

MINISTRY OF THE SOLICITOR GENERAL -- Continued

Hickeson-Langs Supply Co., 92,701; Highland Ford Sales Limited, 44,424; Hike Metal Products, 194,418; Hinterhoeler Yachts, 80,043; Holiday Ford Sales (1980) Ltd., 239,783; Holland Chevrolet Oldsmobile Inc., 425,332; Lynn Hoy Enterprises, 34,035; The Hudson's Bay Company, 36,301; Husky Oil Marketing Ltd., 237,389; Dr. R. Hutson, 61,067;

- I.B.M. Canada Ltd., 354,041; Indian Policing Commission, 70,000; Town of Ingersol, 47,947; Inter City Papers Ltd., 117,961; Intercity Ford Sales Ltd., 158,461; International Behavioural Consultants Ltd., 39,218; Dr. R. Isaac, 33,952; IVI Inc., 45,417;
- Jaffe, Dr. F. A., 55,970; Jake's Speed Shop Inc., 55,946; JB Marketing, 63,460; Jeelick Incorporated, 89,469; Johns Scientific, 41,504; Robert Johnston Office Equipment Ltd., 36,095; Dr. A. E. Jones, 51,259;
- Kallie, Dr. N. R., 46,451; Kam Motors Ltd., 253,611; Dan Kane Chevrolet-Oldsmobile-Cadillac Ltd., 33,694; Kaufman Footwear Inc., 84,286; Kennedy Ford, 141,169; City of Kingston, 47,529; Dr. S. Kopytek, 54,332; Kriland Marine Sales, 47,913; Harvey Krotz Ltd., 147,475;
- Lambton Motors, 256,867; Lancaster Business Forms Canada Ltd., 52,305; Laurentide Gloves Ltd., 34,789;
 Lawrence Flemming & Assoc. Ltd., 109,000; Ed Learn Ford Sales Ltd., 85,507; L & H Motors Ltd., 189,940; Lloyd Libke Police Sales, 152,323; Lisle-Kelco Ltd., 44,309; London Police Department, 78,493;
 Dr. D. I. Lorenzen, 35,220; Dr. J. D. Lovering, 40,726;
- MacDonald, Jim Motors Ltd., 197,039; MacEwen Fuels Ltd., 59,339; MacKinnon and Bowes Ltd., 80,488;
 MacLean Hunter Paging, 113,132; MacMicking Motors (1982) Ontario Ltd., 113,291; MacPherson Chevrolet Oldsmobile Cadillac Inc., 146,921; Maher Contract Sales, 251,756; Management Board Secretariat, 188,236; Bill Mathews Motors Inc., 92,702; Matsushita Electric of Canada Ltd., 51,081; Maxtower Company Ltd., 34,440; Mayhew & Peterson Inc., 60,163; McAinsh & Co. Ltd., 33,149; Dr. D. McAuliffe, 77,498; WM McCarthy GM Ltd., 50,582; Dr. R. G. McHarg, 31,145; M C W Computers Ltd., 241,023; McWilliams Cartage Ltd., 36,352; Mechron Energy Ltd., 1,014,092; William M. Mercer Ltd., 40,000; Mercury Marine Ltd., 81,690; Meti Telecommunication Installations Inc., 37,464; Metropolitan Toronto Police, 312,164; Dr. M. E. Milton, 83,118; Motive Parts & Equipment Ltd., 57,429; Motorola Ltd., 1,710,991; M S A Canada, 56,031; Muir Cap & Regalia Ltd., 68,360; Dr. M. B. Naiberg, 89,163; National Mobile Inc., 37,341; Ministries: Attorney General, 303,561; Government Services, 6,480,135; Health, 35,414; Natural Resources, 1,399,793; Transportation and Communications, 224,536;
- Niagara Regional Police, 54,068; Roy Nichols MTR.; Ltd., 301,328; R. Nicholls Distributors Inc., 250,972; Northern Arms & Munitions, 51,643; Northern Telephone Ltd., 97,479; Northern Communication Services Ltd., 30,891; Northern Miner Press Ltd., 55,921; Northtown Ford Sales, 396,805; City of North York, 58,512; North York Chev Olds Ltd., 147,932; Norwich Packers, 31,277;
- OE Inc., 136,862; Olivetti Canada Ltd., 907,876; Ontario Chrysler Ltd., 259,256; Ontario Hydro, 90,489; Ontario Indian Police Commission, 30,000; Dr. J. B. Osbaldeston, 31,508; City of Ottawa, 36,834; City of Owen Sound, 50,163;
- Pan, Dr. P. D., 51,903; Pantelecom Consortium Association, 1,838,791; Peat Marwick & Partners, 50,191;
 Pedsco (Canada) Ltd., 59,806; Regional Municipality of Peel, 55,491; Peninsula Ford Mercury, 243,793;
 Perfect Printing Co. Ltd., 314,315; Perth Motors (1955) Ltd., 166,915; Petro-Canada Products, 2,087,926;
 Pinkerton's of Canada Ltd., 90,602; Pioneer Petroleums, 173,309; Wayne Pitman Ford Sales Ltd, 158,905;
 Pitney Bowes, 70,996; Plaza Pontiac Buick Ltd., 108,876; PMS Services, 44,999; Port Arthur Motors Ltd., 158,667; Paul Price Ford Sales Inc., 62,488; Price Waterhouse Associates, 117,569; Public Utilities Commission of Scarboro, 42,884; Purolator Courier Ltd., 31,051;

Quinn, Ted Marine Limited, 141,516;

- Raceway Plymouth Chrysler Ltd., 103,899; R.A.A.K. Business Systems, 34,238; Receiver General of Canada Postage, 81,878; Receiver General for Canada Department of Communications, 162,466; The Receiver General for Canada Supply and Services, 100,334; Reed Stenhouse Ltd., 982,812; Resqtech Systems Inc., 33,208; Richmond Tower Ltd., 60,400; Ridgehill Ford Sales Ltd., 300,158; Dr. R. G. Ritchie, 36,531; Dr. C. C. Robson 37,282; Rose City Ford Sales Ltd., 144,031; Dr. D. E. Ryder, 33,675;
- Sadlon, Paul Motors Inc., 64,387; Safeco Mfg. Ltd., 42,811; Safety Supply Canada Ltd., 261,329; Safety House of Canada Ltd., 48,940; Sainthill Levine Uniforms of Canada Ltd., 945,893; Sasktel International, 52,220; Sault Ste. Marie Police Force, 33,305; Savin Canada Inc., 83,783; V E Scott Associates Ltd., 44,437; Dr. H.

MINISTRY OF THE SOLICITOR GENERAL -- Continued

Sepp, 78,173; Lloyd Shales Hobby & Diving Supplies, 30,631; Shanahan Ford Sales (Agincourt), 44,386; Shell Canada Ltd., 1,784,945; Sheridan Chev. Olds Ltd., 46,649; Shuriken Distributors Inc., 96,255; Sinclair Radio Laboratories Ltd., 65,241; Soo Van & Storage, 157,515; Standard Auto Glass Ltd., 54,557; St. John Ambulance (Ontario Council), 44,400; George Stockfish Ford Sales, 217,647; Storz Canada, 109,562; City of St. Thomas, 56,440; Regional Municipality of Sudbury, 44,398; Sunoco Inc., 596,170; Sunys Petroleum Inc., 54,916; Swish Maintenance Ltd., 57,541; Dr. Leslie Szabo, 30,663;

- Tandem Computers Canada Ltd., 529,870; Dr. M. Taylor, 51,384; Technical Marketing Associates Ltd., 109,571; Dr. P. B. Tepperman, 48,771; Texaco Canada Inc., 1,574,626; Thomas Electronic Security, 76,964; Jim Thompson Plymouth Chrysler, 74,409; John Thompson Moving & Storage, 55,429; Thorne Ernst & Whinney Associates, 141,526; Thorn Press Ltd., 51,201; City of Thunder Bay Police Force, 30,222; Timeplex Canada Inc., 42,760; Timmins Garage Co. Ltd., 118,259; Tollefson Lithographing Ltd., 45,752; Tomlinson Pontiac Buick, 70,759; Top Valu Gasmarts, 40,776; Toronto Central Services, 67,637; Total Office Systems Ltd., 41,561; Treck/Hall Photographics, 135,266; Tribar Industries of Radaresearch Inc., 131,063; Triform Business Systems Ltd., 43,330;
- Ultramar Canada Inc., 177,172; Uniform Tie Company, 51,155; Uniroyal Goodrich Canada Inc., 473,757; United Co-Operatives of Ontario, 43,253; United Van Lines (Canada) Ltd., 136,807;
- Varian Canada Inc., 68,781; V G Instruments Canada Inc., 60,938; Vistek Ltd., 62,004; Voyageur Ford Mercury Sales Ltd., 188,309; VPlus, 82,122;
- Walkerton Collision Centre, 119,758; Dr. M. J. Walsh and Associates, 41,595; Wills Transfer Ltd., 213,482; City of Windsor, 38,721; G H Wood & Co. Ltd., 149,303; World of Software, 43,713; Wrap Television Film Productions, 50,000;

Xerox of Canada Ltd., 304,386;

York Regional Police, 99,893;

Accounts under \$30,000 - 29,514,674.

Less: Recoveries from other Ministries (\$1,729,837):

Consumer and Commercial Relations, 6,351; Correctional Services, 405,376; Legislative Assembly of Ontario, 152,762; Natural Resources, 17,824; Northern Development and Mines, 967,913; Skills Development re: Experience 87, 179,611.

Grants, Subsidies, etc. (\$952,130):

Grants (\$952,130):

Canadian Red Cross Society, 36,175; Extrication Program, 249,993; Ontario Association of Chiefs of Police, 125,240; Rape Crisis Centres, 333,800; Regional and Municipal Police Forces, 33,954; Society for the Prevention of Cruelty to Animals, 125,000; Accounts under \$30,000 - 47,968.

Statutory (\$1,074,193)

Minister's Salary (\$28,743)

Hon. Joan Smith	September 29, 1987 to March 31, 1988	14,214
Hon. Ken Keyes	April 1, 1987 to September 28, 1987	14,529

Parliamentary Assistant's Salary (\$8,880)

R. Kanter, M.P.P.	September 29, 1987 to March 31, 1988	4,489
R. McKessock, M.P.P.	April 1, 1987 to September 28, 1987	4,391

The Ministry of Treasury and Economics Act (\$1,011,249)

Sundry Payments		1,011,249
-----------------	--	-----------

MINISTRY OF THE SOLICITOR GENERAL — Concluded

Hearings under the Police Act (\$1,535)

Sundry Payments	
	Payments under the Police Act (\$21,799)
Sundry Payments	
Trust and Special Purpose Accounts (\$1,987)	
Ontario Police Coll	ege Library Trust Fund

Summary of Expenditure

Voted 263,190,370 Employee Benefits 47,753,639 Travelling Expenses 6,700,702 Other Payments 86,568,009 Statutory 404,212,720 1,074,193 1,074,193 Statutory of the Solicitor General \$405,286,913

MINISTRY OF TOURISM AND RECREATION

Hon. H. O'Neil, Minister Hon. J. Eakins, Minister

DETAILS OF EXPENDITURE

Voted

Salaries and Wages (\$29,886,297)

Temporary Help Services (\$836,944):

Management Board of Cabinet, 491,192; Employees Overload Company, 37,128; Kelly Services Ltd., 53,639; Linda Kaye and Associates, 128,755; Accounts under \$30,000 - 126,230.

Less: Recoveries from Other Ministries (\$628,779):

Ministries of Northern Development and Mines, 126,276, Skills Development, 431,017, Treasury and Economics, 71,486.

Employee Benefits (\$4,091,930)

- Payments to the Treasurer of Ontario re: Canada Pension Plan, 423,988; Group Insurance, 50,182; Supplementary Health and Hospital Plan, 200,096; Long Term Income Protection, 187,463; Ontario Health Insurance Plan, 355,009; Public Service Superannuation Fund, 1,190,025; Superannuation Adjustment Fund, 221,656; Unemployment Insurance, 766,975; Dental Plan, 159,854.
- Other Benefits Attendance Gratuities, 68,642; Death Benefits, 2,200; Maternity Leave Allowances, 43,868; Miscellaneous Employee Benefits, 3,167; Severence Pay, 228,176; Voluntary Exit Opportunity Incentive Payments, 117,580.

Workers' Compensation Board, 96,592.

Less: Recoveries from Other Ministries (\$23,543):

Ministries of Northern Development and Mines, 4,118; Skills and Development, 18,124; Treasury and Economics, 1,301.

Travelling Expenses (\$1,868,972)

H. Pelissero, 2,388; R. Fontaine, 3,308; J. W. Keenan, 13,091; R. Antaya, 6,616; B. Antonsen, 9,798; L. Arnold, 7,086; J. C. Barrett-Hamilton, 7,436; M. Battistoni, 11,067; G. Bell, 11,797; B. Benn, 6,650; C. Bitton, 7,459; L. Blake, 13,916; K. Carter, 6,438; D. R. Clarke, 18,839; J. Cole, 11,998; B. Collins, 14,622; B. Couch, 10,215; S. C. Courtney, 26,789; J. A. Cronin, 6,899; J. M. Cruickshank, 17,567; P. Deault, 7,393; G. Dupas, 6,362; J. Essau, 7,078; B. Fallen, 15,647; J. Faurschou, 7,782; T. Fink, 6,046; D. A. Forbes, 18,775; M. Furlong, 15,726; L. Gadoury, 6,176; M. Gagnon, 10,515; F. Gibbons, 9,993; W. A. Gilbert, 12,101; J. Gordon, 7,313; N. Grenier, 8,844; H. Griesbach, 6,086; E. Halfpenny, 12,813; J. Halstead, 9,457; J. Hatton, 8,439; R. Henry, 23,859; B. Hladysh, 7,917; G. Holman, 11,354; S. Hreljac, 9,636; H. J. Hughes, 7,138; E. Jackson, 11,301; J. T. Johnston, 14,606; J. Johnstone, 7,592; V. Kameda, 14,059; S. A. Kell, 8,394; M. Lawley, 6,558; J. Legal, 11,579; J. Lynch, 6,045; J. MacDonnel, 6,072; G. Madore, 6,147; C. Malcolm 7,605; C. Maxwell, 9,224; A. E. McCall, 19,916; M. McLaughlin, 8,950; K. McMillan, 6,598; G. Michalak, 7,209; C. A. Miller, 8,535; D. Murphy, 15,888; B. Nielsen, 6,212; J. O'Neill, 9,632; B. Outschoorn, 8,569; D. Parthenais, 9,865; D. C. Paul, 10,006; T. Rankin, 14,397; D. Richard, 11,026; S. Rockel, 7,333; M. Ruby, 8,319; K. Scully, 10,239; R. E. Secord, 11,707; J. Shuttleworth, 9,041; J. Smith, 10,412; A. Sutton, 7,839; V. Telford, 6,975; M. Thomas, 9,142; R. Tindale, 12,360; D. Vanwagoner, 14,955; M. Walker, 6,508; K. Ward, 10,120; G. Warren, 10,245; G. Webber, 9,420; A. Weber, 11,477; P. Wilkinson, 6,689; R. Zizman, 34,545; Accounts under \$6,000 - 975,232.

Other Payments (\$144,147,797)

Materials, Supplies, etc. (\$40,979,313):

Aasha Computer Services Ltd., 47,185; Abbott Jenkins Design Group, 178,985; Accommodation Motel Ontario Association, 55,276; Advertisers Sales & Distribution Services Ltd., 195,153; Alan Clark Trophies Limited, 34,490; Ann Ames Design Association Incorporated, 85,868; Anthony Usher Planning Cons., 40,923; Arenburg Consultants Ltd., 76,010; Ashton-Potter Ltd., 52,192; Baker Gurney & McLaren Press Ltd., 103,592; Beaver Foods Ltd., 69,231; Bell Canada, 1,104,234; Bennett Trophies Ltd., 48,396; Bratton, Crews Cumming Group Inc., 71,754; Bri-Dun Consultants Inc., 47,125; Bryant Press Ltd., 93,561; Bullock

MINISTRY OF TOURISM AND RECREATION --- Continued

Real Estate Ltd., 50,000; Business Computer Centre Inc., 162,761; Canada Decal Inc., 37,605; Canada Post Corporation, 281,608; Canada's Capital Visitors & Convention Bureau, 52,886; Canadian Corps of Commissionaires, 70,942; Canadian Pacific Express & Transport Ltd., 70,775; Canadian Parcel Delivery, 372,384; Canadian Printco Ltd., 32,391; Clarkay Environmental Services Ltd., 52,574; Cliff & Walters Lithographing Co. Ltd., 76,783; Coaching Association of Canada, 101,138; Complete Computer Centre Inc., 115,383; Computerland, 126,041; Comterm Inc., 377,486; Concord Graphics Inc., 162,755; Conference Board of Canada, 125,782; Coopers & Lybrand, 308,978; Cresap, 39,500; Dale & Co. Ltd., 144.282; Del/Charters Litho Inc., 457,473; Dominion Press, 36,245; Econometric Research Ltd., 31,450; Economic Planning Group of Canada, 50,000; Edgerton-Baker Fuels, 134,693; Entre Computer Centre, 36,791; Espie Islington Printing Ltd., 34,239; Flexo Converters Inc., 32,314; Four Seasons Hotels Ltd., 152,500; Freda's Originals Inc., 149,914; Freeman Communications, 47,073; Gilmore & Associates Learning Systems Inc., 416,474; GJW Graphic Services Ltd., 122,819; Global Upholstery Co. Ltd., 39,811; Globe Graphic Communications Inc., 35,214; H.A.S. Novelties Ltd., 33,651; Healy Motor Sales (1985) Ltd., 35,074; Hough, Stansbury & Woodland Ltd., 43,635; Hutchenson-Reid Ltd., 175,000; Hyndman Foods Limited, 37,091; Impact Manufacturing Ltd., 72,022; Index Communications Ltd., 96,469; Informix, 37,004; Intercom Films Ltd., 42,983; J-R Business Equipment Ltd., 35,412; James F. Hickling Management Consultants Ltd., 49,525; John W. Henderson & Associates Marketing & Advertising Ltd., 171,758; Kent Consulting, 34,198; King West Communications, 296,404; Kodak Canada Ltd., 31,363; Lauron Productions Ltd., 75,711; Lawrence Finn & Associates Ltd., 87,023; Lome Merkur & Sister Inc., 45,349; Lynx Technical Services Ltd., 31,781; MacKinnon-Moncur Ltd., 56,544; McKim Advertising Ltd., 4,408,278; McLaren Morris & Todd Ltd., Lithographers, 581,077; MCW Computers Ltd., 319,661; Mediaplus Advertising, 171,813; Metropolitan Toronto-Convention & Visitors Association, 116,033; Ministry of Citizenship and Culture, 579,686; Ministry of Government Services, 1,113,203; Ministry of Management Board, 199,202; Ministry of Transportation 948,130; Mul-T-Mat & Supply Co., 32,482; Neucom Management Systems Inc., 42,847; Northern Ontario Tourist Outfitters Association, 127,381; Office Equipment Co. of Canada, 81,695; Olivetti Canada Ltd., 100,539; Omnimark Design Inc., 75,840; Ontario Hydro, 214,100; Ontario Private Campground Association, 76,562; Panacea Inc., 64,762; Pannell Kerr Forster Campbell Sharp Management Consultants, 39,582; Peel Truck & Trailer Equipment Ltd., 37,243; Pinkertons of Canada Ltd., 88,643; Polar Bear Sports Supplies Ltd., 73,667; Professional Practice Management Services Ltd., 47,295; Public & Industrial Relations Ltd., 917,214; Publishing Services, 249,586; Randt Systems Inc., 65,239; Receiver General for Canada, 135,034; Reff Incorporated, 279,804; Regional Municipality of Haldimand-Norfolk, 36,000; Reserve A Resort, 32,291; Resorts Ontario, 137,327; Ronalds Printing, 664,566; Ruston Tomany & Associates Ltd., 73,009; Saint Joseph Printing Ltd., 399,385; Sally Fourmy & Associates Ltd., 44,359; Scott Computer Leasing Inc., 196,609; SES (Computing) Inc., 30,347; Sheldon M Kasman Ltd., 30,080; Sheraton Centre, 101,184; Skyline Ottawa, 135,168; Southam Murray Printing, 929,031; SPR Associates Inc., 77,018; Tenet Computer Group Inc., 55,952; Thompson Ahern & Company Ltd., 75,132; Thompson Lightstone & Co. Ltd., 37,000; Thorn Press Ltd., 49,618; Thunder Bay Hydro, 60,132; Too Many Impressions Ltd., 111,521; University of Western Ontario, 35,139; Vickers & Benson Companies Ltd., 8,221,888; Village Treats, 50,306; Villager Screenprinting & Embroidery, 31,240; Wang Canada Ltd., 210,769; Warwick, Goodman & Associates Inc., 121,917; Worral, James Q.C., 65,000; Xerox Canada Inc., 178,037; Accounts under \$30,000 - 10,622,272.

Less: Operating Recoveries from Other Ministries (\$649,623):

Ministries of Energy, 25,062; Northern Development and Mines, 352,061; Skills and Development, 71,475; Treasury and Economics, 201,025.

Less: Capital Recovery from Other Ministries (\$700,995): Ministry of Northern Development and Mines, 700,995.

Grants, Subsidies, etc. (\$94,750,298):

Ontario Trillium Foundation (\$17,000,000)

Grant to District Municipality of Muskoka — R.M.S. Segwun (\$55,000): District Municipality of Muskoka, 55,000.

Grant for Experience '87 (\$1,004,781):

Central Ontario Travel Association, 41,333; Cochrane Timiskaming Travel Association, 31,139; Eastern Ontario Travel Association, 48,973; Georgian Lakelands Travel Association, 36,138; Metro Toronto Travel Association, 30,371; Niagara and Mid-Western Ontario Travel Association, 48,058; Northwest Ontario Travel Association, 33,446; Ontario Sports Centre, 41,400; Rainbow, Country Travel Association, 32,293; Thunder Bay Ski Jumps Ltd., 52,094; Accounts under \$30,000 - 609,536.

MINISTRY OF TOURISM AND RECREATION --- Continued

- Less: Recoveries from Other Ministries (\$1,004,781): Ministry of Skills and Development, 1,004,781.
- Tourism Redevelopment Incentive Program (\$3,632,025):
 - Eastern Ontario Development Corporation, 1,067,215; Northern Ontario Development Corporation, 835,146; Ontario Development Corporation, 1,729,664.
- Tourism Ontario (\$235,000):
 - Contribution to Tourism Ontario to finance its operations, 60,000; Grant for Accommodation Grading Program, 175,000
- Grading Assistance Program (\$191,241):
 - Eastern Ontario Development Corporation, 32,200; Northern Ontario Development Corporation, 48,415; Ontario Development Corporation, 110,626.
- Hamilton Waterfront Feasibility Study (\$100,000): City of Hamilton, 100,000.
- Ontario Place Corporation (\$7,090,700):
 - Contribution to Ontario Place Corporation to finance its operations, 4,765,700; Grant to cover development, 1,950,000; Grant for planning review, 375,000.
- Grants to Municipalities in Lieu of Taxes (\$21,911)
- St. Clair Parkway Commission (\$639,894): Contribution to St. Clair Parkway Commission to finance its operations, 339,211; Grant to cover development, 300,683.
- Thunder Bay Ski Jumps (\$1,053,000): Contribution to Thunder Bay Ski Jumps to finance its operations, 553,000; Grant to cover development, 500,000.
- Grant to Toronto/Ontario Olympic Council (\$400,000)
- Grant to City of Thunder Bay World Nordic Games (\$140,000): City of Thunder Bay, 140,000.
- Sports and Fitness Safety Grants (\$674,969):
 - Canadian Sports Spine and Head Injuries, 104,963; Hockey Development Centre of Ontario, 122,000; Ontario Sport Association, 85,000; Ontario Sports Centre, 95,000; Accounts under \$30,000 268,006.
- Grants for Municipal Programs of Recreation (\$5,207,605): Ministry of Northern Development and Mines, 119,189; Accounts under \$30,000 - 5,088,416.
- Grants to Ontario Sports Administration Centre (\$2,600,000): Ontario Sports Centre, 2,600,000.

- Boxing Ontario, 48,417; Canadian Amateur Swim Association, 198,150; Canadian Figure Skating Association, 129,260; Canoe Ontario, 118,750; Erieau and Rondeau Yacht Club, 35,000; Field Hockey Ontario, 83,800; Hockey Development Centre of Ontario, 68,800; Judo Ontario, 52,577; Ontario Amateur Basketball Association, 87,208; Ontario Amateur Wrestling Association, 99,000; Ontario Badminton Association, 46,100; Ontario Curling Federation, 43,876; Ontario Equestrian Federation, 85,704; Ontario Gynnastic Federation, 183,579; Ontario Rowing Association, 86,550; Ontario Sailing Association, 144,873; Ontario Ski Council, 321,972; Ontario Soccer Association, 105,200; Ontario Table Tennis Association, 30,017; Ontario Track and Field Association, 154,667; Ontario Tennis Association, 51,000; Ontario Volleyball Association, 85,500; Ontario Water Polo Association, 45,158; Accounts under \$30,000 731,579.
- Financial Assistance For Special Sports Activities and Fitness Programs (\$1,942,497): Local Government (\$389,343): Cities: Brampton, 50,528; Hamilton, 225,000; Nepean, 40,000; North York, 45,000; Accounts under \$30,000 - 28,815.

[&]quot;Best Ever" Grants (\$4,394,497):

MINISTRY OF TOURISM AND RECREATION - Continued

Others (\$1,553,154):

Canadian Amateur Swim Association, 34,000; Field Hockey Ontario, 36,100; Interdisciplinary Geratics, 30,000; North Bay Curling Athletic, 35,000; Northeastern Ontario Regional Sports Council, 59,000; NWO Regional Sports Advisory Council, 67,500; Older Adult Centres Association, 75,450; Ontario Francophone Advisory Council 35,000; Ontario Track and Field Association, 76,000; Ontario Amateur Wrestling Association, 44,000; Ontario Fitness Council, 40,000; Ontario Group Fitness Office, 253,000; Ontario Soccer Association, 42,000; Ontario Volleyball Association, 49,520; Ottawa YM-YWCA, 30,000; Sports for Disabled, 65,000; University of Ottawa, 30,000; York University, 104,995; YWCA of Metropolitan Toronto, 30,000; Accounts under \$30,000 – 416,589.

Grants for Regional Travel Associations (\$1,764,000):

Algoma Kinniwabi Travel Association, 145,000; Almaguin Nipissing Travel Association, 145,000; Central Ontario Travel Association, 145,000; Cochrane Timiskaming Travel Association, 145,000; Eastern Ontario Travel Association, 145,000; Georgian Lakelands Travel Association, 149,000; Metro Toronto Travel Association, 145,000; Niagara and Mid-Western Ontario Travel Association, 145,000; North of Superior Travel Association, 145,000; Northwest Ontario Travel Association, 145,000; Rainbow Country Travel Association, 165,000; Southwestern Ontario Travel Association, 145,000; Rainbow Country Travel Association, 165,000; Southwestern Ontario Travel Association, 145,000; North of Superior Travel Association, 165,000; Southwestern Ontario Travel Association, 145,000; Rainbow Country Travel Association, 165,000; Southwestern Ontario Travel Association, 145,000; North of Superior Travel Association, 165,000; Southwestern Ontario Travel Association, 145,000.

Northern Ontario Regional Development Program (\$1,339,048)

Less: Recoveries from Other Ministries (\$1,339,048) Ministry of Northern Development and Mines, 1,339,048.

Lottery Program Grants (\$11,317,102):

Local Government (\$2,941,703):

Cities: Kingston, 35,000; Kitchener, 92,688; North York, 42,525; Orillia, 120,000; Ottawa, 84,261; Peterborough, 43,868; Sarnia, 35,000; Thunder Bay, 150,984; Toronto, 343,606; Windsor, 76,562; Towns: Aurora, 48,074; Perth, 36,780
Township: Manitouwadge, 30,000.
Accounts under \$30,000 - 1,802,355.

Others (\$8,375,399):

American Express, 40,000; Canadian Amateur Diving Association, 30,832; Canadian Amateur Swim Association, 260,000; Canadian Association of Fest and Eve, 50,000; Canadian Figure Skating Associaton, 83,150; Canoe Ontario, 62,390; Council on Aging, 40,000; Donwood Institute, 40,000; Federation des Scouts de l'Ontario, 50,200; Federation of Broomball Associations, 38,175; Field Hockey Ontario, 52,385; Girl Guides of Canada, 92,500; Hockey Development Centre of Ontario, 84,525; Judo Ontario, 80,500; Laurentian University, 34,210; McMaster University, 37,802; Ontario Amateur Football Association, 59,500; Ontario Amateur Wrestling Association, 76,770; Ontario Association of Vol Bureaux, 32,000; Ontario Badminton Association, 33,206; Ontario Baseball Association, 61,420; Ontario Council of Shooters, 32,500; Ontario Curling Federation, 160,029; Ontario Cycling Association, 35,060; Ontario Equestrian Federation, 68,000; Ontario Federation of School Athletics, 110,000; Ontario Gymnastic Federation, 85,401; Ontario Lacrosse Association, 65,000; Ontario Ringette Association, 52,212; Ontario Rowing Association, 62,750; Ontario 5 Pin Bowlers Association, 93,243; Ontario Sailing Association, 93,865; Ontario Therapeutic Riding Association, 67,804; Ontario Track and Field Association, 82,935; Ontario Ski Council, 278,000; Ontario Soccer Association, 67,610; Ontario Special Olympics, 65,000; Ontario Speed Skating Association, 36,600; Ontario Sports Centre, 78,200; Ontario Synchronized Swimming, 77,000; Ontario Volleyball Association, 95,543; Ottawa Carleton Board of Trade, 100,000; Northern Telecom Canada Ltd., 54,627; Participaction, 50,000; Paudash Trailblazers Snowmobile Club, 36,208; Royal Life Saving Society, 32,466; Scadding Court Community Centre, 69,112; Softball Ontario, 101,579; The Toronto Curling Association, 42,400; Trustees Centennial Centre, 250,000; University of Ottawa, 33,703; Western Ontario University, 56,570; World Junior Championships in Athletics, 50,000; Accounts under \$30,000 - 4,452,417.

Convention Centres (\$892,000):

Contribution to cover operations for Metro Toronto Convention Centre, 493,000; Contribution to cover operations for Ottawa Congress Centre, 399,000.

Grants for Research (\$77,000):

Ontario Research Council, 76,500; Accounts under \$30,000 - 500.

MINISTRY OF TOURISM AND RECREATION - Continued

Grants to Non-Profit Camps (\$37,676)

Grants to Provincial Recreation Organizations (\$285,177):

Duke of Edinburgh Awards, 30,000; Geneva Park YMCA Conference Centre, 49,500; Society of Directors of Municipal Recreation, 56,739; Accounts under \$30,000 – 148,938.

Less: Recoveries from Other Ministries (\$20,000): Ministry of Northern Development and Mines, 20,000.

Grants for Recreational Development (\$270,909): Theatre Ontario, 44,795; Accounts under \$30,000 - 226,114.

Grants to Sports Governing Bodies (\$4,515,212)

Boxing Ontario, 72,000; Canadian Amateur Diving Association, 30,900; Canadian Amateur Swimming Association, 224,950; Canadian Figure Skating Association, 106,800; Canoe Ontario, 88,400; Federation of Broomball Associations, 80,000; Ontario Field Hockey Association, 87,469; Group Sport Office, 70,000; Hockey Development Centre of Ontario, 347,500; Judo Ontario, 69,128; Ontario Ringette Association, 81,771; Ontario Table Tennis Association, 41,000; Ontario Water Polo Association, 63,000; Ontario 5 Pin Bowlers Association, 83,500; Ontario Track and Field Association, 146,000; Ontario Amateur Basketball Association, 109,087; Ontario Amateur Football Association, 112,370; Ontario Amateur Wrestling Association, 88,000; Ontario Badminton Association, 102,100; Ontario Ball Hockey Association, 31,988; Ontario Cricket Association, 37,700; Ontario Curling Federation, 75,350; Ontario Cycling Association, 55,630; Ontario Equestrian Federation, 71,000; Ontario Gymnastic Federation, 256,000; Ontario Lacrosse Association, 96,150; Ontario Orienteering Association, 38,000; Ontario Rowing Association, 42,038; Ontario Rugby Union, 69,045; Ontario Sailing Association, 166,200; Ontario Ski Council, 352,915; Ontario Soccer Association, 118,600; Ontario Speed Skating Association, 32,650; Ontario Sports Centre, 114,000; Ontario Synchronized Swimming, 60,850; Ontario Tennis Association, 113,650; Ontario Underwater Council, 53,250; Ontario Volleyball Association, 95,480; Ontario Waterski Association, 53,000; Softball Ontario, 86,000; Squash Ontario, 95,597; Accounts under \$30,000 - 396,144.

Lottery Capital Grants (\$28,278,165):

Local Government (\$22,111,483):

- Cities: Barrie, 560,000; Brantford, 167,710; Brampton, 873,425; Brockville, 125,067; Cambridge, 210,305;
 Etobicoke, 86,029; Glouchester, 44,722; Guelph, 234,461; Kanata, 800,000; Kingston, 57,676;
 Kitchener, 177,701; Nepean, 263,067; Metro Toronto, 102,000; Mississauga, 117,877; Nanticoke, 31,133; Niagara Falls, 37,316; North York, 283,420; Orillia, 458,500; Oshawa, 311,667; Owen Sound, 38,047; Sault Ste. Marie, 302,253; Scarborough, 219,173; St. Catharines 95,201; Stratford, 44,955;
 Sudbury, 555,760; Thunder Bay, 428,965; Timmins, 211,825; Toronto, 466,918; Vanier, 39,900; Waterloo, 390,142; Welland, 100,000; Windsor, 439,133; York, 43,332.
- Indian Bands: Gull Bay, 45,000; Islington, 345,045; PIC 50 Heron Bay, 110,150; Rat Portage, 380,000; Wabigoon Metis, 32,457.
- Towns: Ajax, 76,500; Ancaster, 83,333; Caledon, 136,333; Carlton Place, 42,287; Clearwater, 679,500;
 Elliot Lake, 34,410; Fergus, 155,000; Fort Frances, 51,500; Grimsby, 55,506; Haileybury, 98,750;
 Iroquois Falls, 60,250; Kincardine, 57,250; Kirkland Lake, 30,250; Lindsay, 645,925; Listowel, 37,271;
 Longlac, 77,091; Markham 325,000; Mount Forrest, 30,428; New Liskeard, 291,000; Newcastle, 312,500; Niagara-on-the-Lake, 33,100; Parry Sound, 59,000; Perth, 540,000; Renfrew, 400,000;
 Richmond Hill, 398,000; Sioux Lookout, 360,250; Stayner, 542,100; Walden, 225,025; Whitechurch, 53,333.
- Townships: Archipelago, 272,050; Barrie, 33,000; Breadmore, 46,600; Bedford, 53,185; Chapleau, 168,500;
 Clarence, 150,000; Cornwall, 37,500; Cumberland, 75,500; Delhi, 577,388; Downie, 40,738; Ear Falls, 45,271; East Ferris, 66,958; East Zoro-Tavistock, 51,131; Goulbourn, 49,350; Hamilton, 125,000;
 Himsworth South, 63,250; Kingston, 56,600; London, 52,494; Monmouth, 44,866; Oro, 57,500;
 Russell, 60,000; Shuniah, 38,000; South Plantagenet, 109,160; Springer, 41,000; Stafford, 41,325; St. Edmunds, 50,202; Terrace Bay 30,375; West Carlton, 52,000; Wilmot, 151,000; Woolwich, 90,000.
- Villages: Beachburo, 48,000; Hastings, 47,848; Lucknow, 190,933; Pettawawa, 55,250; Sherbourne, McClintock & Irvings, 214,874.

Accounts under \$30,000 - 3,703,411.

Others (\$6,166,682):

Aurora Soccer Club, 50,225; Ausuable/Port Franks Optimist Club, 30,000; Benevolent and Protective Order, 170,000; Black Creek Community Association, 39,940; Boy Scouts of Canada, 65,900; Chatham Kent Family YMCA, 52,000; Club Sno-Devils De Mattice, 99,000; Commanda Community

MINISTRY OF TOURISM AND RECREATION - Continued

Centre, 45,555; Easter Seal Society, 100,000; Eastview Boys' and Girls' Club, 59,676; Fletcher's Fields Ltd., 53,333; Fort Erie Community YMCA, 381,665; Girl Guides of Canada, 255,920; Glengarry Curling Club, 208,750; Iron Bridge Lion Club Inc., 48,263; Jewish Community Centre, 658,955; Joan Carron Camp, 34,500; Kingston Rowing Club, 68,500; Kitchener - Waterloo Family YMCA, 49,585; Kiwanis Club, 37,550; Lively Golf and Country Club, 131,392; London PUC, 205,089; London YMCA-YWCA, 405,330; Meaford Curling Club Inc., 192,558; North Shore Golf Club, 30,616; Pass Lake Sports and Recreation, 78,778; Peterborough Naval Association, 248,490; Port Arthur Curling and Athletic Club, 64,675; Royal Canadian Legion, 31,578; Royal Ottawa Hospital, 748,650; Silver Queen Youth Group, 34,867; Spruce Needles Inc., 262,500; SRF Conservation Club, 30,000; St. Mary Lions Club, 36,230; Thunder Bay Nordic Trails Association, 31,159; Tri Town Ski Club, 50,000; Ukrainian Senior Citizen's Club, 32,000; Knights of Columbus, 44,572; Wabigoon Local Services Board, 33,490; Woodstock, YM-YWCA, 32,450; YMCA, 932,941.

Eastern Ontario Tourism Grant Program (\$1,767,218)

Local Government (\$293,872):

City of Brockville, 41,712; County of Hastings, 30,000; Village of Wellington, 37,500; Accounts under \$30,000 - 184,660.

Others (\$1,473,346):

Ambassador Hotel, 50,000; Auberge de Lasalle, 36,000; Brockville Rivervest Inc., 46,500; Buckhorn Wildlife Art Festival, 47,396; Canadian Dance Festival, 50,000; Canada's Capital Visitors and Convention Bureau, 50,000; Canadian Tulip Festival Association, 50,000; Council for the Arts in Ottawa, 39,300; Festival, Franco - Ontarien, 50,000; First Canada, 31,229; Governor General's Foot Guards, 50,000; Greater Kingston Area Cheese Fest., 50,000; Howard Johnson Confederation, 50,000; Kingfest, 30,000; Ontario Snowmobile Festivals, 31,028; Ottawa International Jazz Festival, 32,500; Pembroke Heritage Inn, 41,031; Rideau Waterway, 51,864; Royal Canadian Legion, 50,000; Winterlude Festival Association, 50,000; Accounts under \$30,000 – 586,498

Northern Ontario Tourist Information Centres Enhancement Program (\$1,154,664):

Dryden District Chamber of Commerce 61,702; Fort Vermilion Corridors, 32,911; Nestor Falls Vacationland Association, 37,226; Town of Kapuskasing, 121,160; Town of Little Current, 266,649; Town of Longlac, 124,500; Township of McGarry, 150,703; Township of Michipicoten, 359,813.

Less: Recoveries from Other Ministries (\$1,154,664): Ministry of Northern Development and Mines, 1,154,664.

Canada/Ontario Tourism Development Agreement (\$135,854): Horseshoe Valley Inn, 48,354; Tourism Ontario, 87,500.

Less: Recoveries from Other Ministries (\$135,854): Ministry of Treasury & Economics, 135,854.

Northern Ontario Large Scale Tourism Program (\$187,500). 703960 Ontario Inc., 187,500.

Loans, Advances and Investments (\$8,418,186): Large Scale Tourism Program (\$2,908,300): Northern Ontario Development Corporation, 2,908,300.

Less: Recoveries from Other Ministries (\$2,908,300) Ministry of Northern Development and Mines, 2,908,300.

Northern Ontario Capital Construction Assistance Program (\$5,942,873): Northern Ontario Development Corporation, 5,942,873.

Eastern Ontario Tourism Loan Program (\$2,475,313): Eastern Ontario Development Corporation, 2,475,313.

MINISTRY OF TOURISM AND RECREATION - Concluded

Statutory (\$48,673)

Minister's Salary (\$28,743)

	September 30, 1987 to March 31, 1988 April 1 to September 29, 1987	14,372 14,371
Parliamenta	ary Assistant's Salary (\$8,880)	
	September 30, 1987 to March 31, 1988 April 1, to September 29, 1987	4,440. 4,440
Special Purposes Account (\$11,050)		
Contract Security Deposits		

Summary of Expenditure

Voted

Employee Benefits 4,091,930 Travelling Expenses 1,868,972 Other Payments 144,147,797 179,994,9 179,994,9	Expenditure, Ministry of Tourism and Recreation		\$180,043,669
Employee Benefits 4,091,930 Travelling Expenses 1,868,972	ory		179,994,996 48,673
Employee Benefits 4,091,930	ther Payments	4,147,797	
Salaries and Wages 29,886,297 Employee Benefits 4,091,930	ravelling Expenses	1,868,972	
Salaries and Wages	mployee Benefits	4,091,930	
20.00(207	alaries and Wages	9,886,297	



MINISTRY OF TRANSPORTATION

Hon. E. Fulton, Minister

DETAILS OF EXPENDITURE

Voted

Salaries and Wages (\$302,646,347)

Temporary Help Services (\$1,119,750):

Go-Temporary Services, 64,788; Harrington Marketing, 37,715; Kelly Services Ltd., 35,290; Linda Kaywr & Associates, 36,200; Manpower Thunder Bay, 56,856; Norrell Temporary S., 60,716; North York Personnel, 34,748; Placement Plus, 580,191; Accounts under \$30,000 - 213,246.

Employee Benefits (\$58,688,965)

- Payments to the Treasurer of Ontario re: Canada Pension Plan, 4,371,748; Unemployment Insurance Commission, 7,830,771; Public Service Superannuation Fund, 15,226,599; Superannuation Fund Adjustment, 3,021,664; Ontario Health Insurance Plan, 5,649,750; Health Hospital Plan, 2,676,307; Long Term Income Protection, 2,690,995; Group Insurance, 638,731; Dental Plan, 2,094,908.
- Other Benefits Attendance Gratuities, 4,085,538; Death Benefits, 83,525; Maternity Leave, 269,089; Severance Pay, 2,173,863; Voluntary Exit Option I, 4,613,431; Voluntary Exit II, 564,349;

Workers' Compensation Board, 2,697,697.

Travelling Expenses (\$14,645,869)

- Hon. E. Fulton, 10,585; D. G. Hobbs, 7,239; R. C. Abbott, 7,654; F. M. Adams, 7,135; V. S. Adams, 7,661; G. Adoranti, 6,907; E. J. Aide, 7,272; J. R. Amond, 11,584; R. C. Aquin, 8,582; J. Archer, 18,246; J. S. Argo, 6,997; E. J. Armstrong, 12,305; R. D. Armstrong, 10,024; P. M. Arsenault, 6,261; P. S. Askie, 6,037; R. H. Avery, 16,624;
- Baldasaro, P. B., 8,205; D. L. Baldwin, 6,298; W. S. Baliski, 8,278; C. A. Barber, 6,963; J. M. Barber, 6,840; R. G. Barker, 8,613; D. F. Barnes, 6,465; R. W. Barnes, 9,789; D. E. Barr, 7,934; D. E. Barry, 6,496; D. H. Bartlett, 9,925; A. M. Batten, 6,721; G. A. Baun, 6,337; P. E. Beaucage, 8,194; W. C. Beavis, 11,944; E. M. Beemer, 8,819; G. E. Bellisle, 8,443; K. S. Bentley, 6,584; M. J. Bernhardt, 7,401; G. L. Berry, 6,326; V. A. Bertolo, 7,552; J. J. Bethune, 7,849; R. N. Black, 10,962; F. A. Blais, 7,284; E. M. Blake, 6,930; T. J. Bonaparte, 12,033; M. J. Bonnah, 9,097; A. R. Boomhour, 7,852; M. S. Boomhour, 6,574; M. C. Bosnick, 7,175; J. R. Boston, 6,072; E. S. Botting, 7,113; R. S. Boulanger, 10,806; P. J. Borome, 8,780; C. A. Brown, 7,253; D. R. Boyd, 21,180; R. A. Brannen, 7,963; R. J. Brazier, 8,361; R. D. Broome, 8,780; C. A. Brown, 17,154; D. A. Brown, 8,802; R. C. Brown, 8,524; T. A. Brown, 6,663; G. R. Browning, 7,897; R. Bryce, 7,076; G. A. Buck, 11,045; D. A. Budgeon, 13,063; W. E. Buffam, 9,279; B. Buffington, 8,034; M. V. Bulmer, 7,586; J. M. Bundza, 6,216; A. F. Burbidge, 8,038; G. C. Burkhardt, 7,470; R. G. Burlington, 7,620; D. R. Buttle, 8,581;
- Calderone, D. F., 6,284; D. J. Campbell, 7,560; M. G. Caldwell, 6,173; W. C. Caldwell, 9,777; C. W. Campbell, 6,814; W. H. Campbell, 6,597; D. F. Card, 7,621; N. J. Card, 11,087; R. F. Carney, 14,103; J. L. Carr, 6,931; R. G. Carr, 7,776; D. B. Carter, 9,960; K. C. Carter, 6,074; W. T. Carton, 8,185; A. J. Casey, 9,964; E. D. Cassidy, 6,319; W. G. Cassidy, 14,109; J. F. Castator, 6,956; M. P. Cautillo, 6,500; M. Chamberlain, 6,122; J. C. Chambers, 6,697; J. A. Chapman, 11,909; G. T. Chaput, 8,190; P. M. Charbonneau, 6,833; B. J. Chiasson, 7,315; J. W. Chisholm, 10,921; H. Chyc, 6,294; J. Clark, 6,777; A. Clements, 15,571; N. R. Close, 8,294; D. M. Clouthier, 6,275; C. J. Collins, 7,698; D. B. Collom, 6,656; J. B. Connell, 11,113; J. B. Connor, 6,111; G. G. Cook, 11,829; G. V. Cooke, 7,098; W. R. Cooke, 7,711; J. J. Cormier, 7,410; B. E. Cote, 6,714; J. B. Covey, 9,734; G. S. Crago, 12,898; M. W. Craig, 6,167; D. R. Crawford, 10,505; S. Cripps, 7,017; K. W. Crowder, 8,599; M. T. Curtin, 8,791;
- Dafoe, L. N., 7,687; J. S. Darnforth, 7,417; J. E. Dart, 6,017; J. A. Davidson, 6,604, K. R. Davidson, 10,828; W. G. Davidson, 9,053; A. L. De Vos; 7,310; G. R. Dean, 8,831; G. A. Delmo, 9,632; A. B. Delrosario, 9,941; N. E. Denis, 8,721; R. D. Denison, 19,937; M. H. Desjardins, 11,099; J. J. Desrochers, 10,611; F. Devisser, 6,514; K. T. Devooght, 13,454; H. H. Devos, 8,396; E. G. Dickson, 7,545; G. F. Dillon, 13,397; W. G. Doherty, 6,690; K. A. Donay, 10,573; M. J. Dorsay, 6,439; R. A. Dorton, 6,038; G. A. Dorval, 6,186; D. C. Drinkwalter, 8,627; J. E. Drope, 6,348; E. G. Druery, 10,405; R. R. Dubois, 6,762; R. Ducharme, 10,414; E. M. Duffy, 9,675; R. M. Dugal, 11,556; J. A. Dumond, 7,711; I. L. Dunkley, 6,631; C. C. Durand, 9,217; M. Dykalski, 12,004;

- Eamon, G. W., 6,030; G. J. Edwards, 6,556; R. H. Edwards, 10,292; R. J. Edwards, 6,788; J. B. Elliott, 7,039; C. P. Ellis, 10,920; F. A. Ellis, 13,364; N. W. Ellis, 7,418; N. Eluik, 12,225; M. C. English, 8,646; J. D. Engstrom, 9,050; J. R. Ervine, 8,159; R. J. Evans, 6,010;
- Favell, M. R., 10,105; J. H. Fawcett, 9,137; R. W. Faykes, 14,894; J. E. Fenelon, 6,531; R. J. Ferguson, 13,976;
 H. E. Fetterly, 7,175; R. M. Finner, 12,222; D. P. Flegel, 15,175; W. R. Flemming, 10,484; G. J. Fletcher, 6,494; B. J. Foltarz, 6,835; J. L. Forster, 6,353; R. G. Forster, 9,421; W. L. Fowler, 8,468; J. Freeman, 8,237;
 J. E. Freeman, 7,507; J. M. Freeman, 6,202; K. P. Fromager, 6,160; S. P. Furrow, 7,165;
- Gagne, P., 8,760; J. P. Gagnon, 7,484; M. D. Gallagher, 7,219; Y. D. Gallant-Tousaw, 20,912; J. W. Galloway, 12,578; D. T. Galvin, 6,345; W. J. Garrett, 6,889; P. M. Gartshore, 10,163; G. Gera, 21,015; A. E. Gerow, 6,328; M. G. Gibbens, 8,226; D. G. Gibbons, 8,107; R. A. Gibson, 8,741; R. A. Gignac, 9,149; R. J. Gillespie, 6,871; D. J. Gillis, 15,540; J. E. Gleason, 7,164; P. J. Godwin, 8,121; A. J. Golding, 7,665; L. C. Golding, 7,800; D. L. Golka, 9,876; G. R. Gombola, 7,110; P. F. Goodfellow, 7,250; D. M. Grace, 6,153; K. C. Graey, 6,225; G. A. Graham, 9,372; G. J. Graham, 15,250; K. D. Graham, 7,392; T. R. Graham, 8,618; G. E. Gregory, 6,886; D. G. Guibord, 6,647; G. A. Guy, 7,953;
- Hacquoil, J. P., 9,873; R. E. Hammond, 8,871; J. M. Hamood, 10,246; M. W. Hansen, 6,373; S. J. Harakal, 10,459;
 P. N. Harasemchuk, 6,863; G. R. Hare, 7,352; M. D. Harmelink, 6,277; D. I. Harnden, 7,004; D. E. Harrington, 13,433; J. Hazuda, 10,539; J. E. Heffernan, 11,805; H. W. Hesse, 6,233; R. F. Hibbert, 7,098; T. A. Hickey, 6,511; G. A. Hill, 8,506; M. F. Hillman, 6,085; C. A. Hinsperger, 7,167; J. R. Hogan, 6,451; J. M. Hogerland, 6,445; E. G. Hogg, 15,236; J. W. Hope, 9,360; D. J. Horan, 12,610; J. A. Houlahan, 6,527; W. G. Howe, 15,411; D. W. Hutton, 7,192; F. W. Hyatt, 6,919; P. L. Hyde, 17,892;

Inman, R. M., 9,378; N. E. Inwood, 7,769; E. K. Iwasa, 8,659;

- Jagger, J. R., 12,641; L. Janetos, 6,822; A. T. Jardine, 8,963; P. J. Jefford, 6,630; R. W. Jelly, 7,095; G. D. Jewell, 6,922; D. J. Johnson, 6,977; W. E. Johnson, 6,874; A. E. Johnston, 6,632; G. H. Johnston, 13,595; J. D. Johnston, 11,774; R. D. Johnston, 17,264; K. F. Jonasson, 14,071; J. C. Jones, 8,776; R. H. Jones, 6,368; J. J. Jubinville, 7,224; S. W. Judas, 8,579; P. F. Judson, 9,100; T. H. Julian, 6,644;
- Kalapaca, M. M., 7,415; T. P. Kaljumaa, 9,193; J. B. Kane, 6,823; B. H. Karel, 10,118; D. B. Karpowich, 8,425;
 E. J. Kaszuba, 8,192; T. J. Kazmierowski, 6,062; W. Keen, 6,544; F. Kehoe, 8,040; M. Kelch, 8,129; A. G. Kelly, 10,781; M. L. Kelly, 6,646; S. E. Keown, 6,635; J. D. Kett, 6,769; A. L. Killian, 6,113; D. J. Kimmett, 9,998; R. V. Kimmett, 12,655; J. S. Kinsey, 7,777; H. F. Kivi, 10,802; R. Z. Klodnicki, 8,939; B. G. Knight, 8,719; D. Ko, 7,549; J. Koosel, 7,182; P. Korgemagi, 10,051; C. Kovacs, 16,648; A. Kozy, 8,455; R. A. Kresack, 6,363; R. E. Krieg, 8,367; R. J. Krisciunas, 7,867; D. B. Kuiack, 6,589; E. Kuokkanen, 7,166; S. D. Kutschke, 6,668; R. B. Kyes, 20,401;
- Labron, G. M., 7,220; M. B. Lacroix, 6,002; H. D. Lafave, 6,824; R. C. Lamb, 6,815; D. D. Lambe, 9,413; L. A. Lamoureux, 7,415; J. R. Lancaster, 7,182; R. C. Lane, 6,638; G. Lascala, 7,546; W. Latta, 12,510; S. S. Lauricella, 8,213; R. M. Lauzon, 8,249; P. Y. Lecoarer, 15,719; M. R. Legue, 8,493; D. D. Levanto, 13,512; D. F. Lewis, 6,097; C. J. Leydier, 9,819; R. C. Lidstone, 6,902; A. A. Lindquist, 9,468; L. J. Litschko, 7,158; D. L. Locke, 7,167; A. E. Lodge, 9,314; D. V. Loney, 11,069; G. Low, 15,232; R. C. Lowe, 7,200; H. Lucius, 11,695; K. B. Ludlow, 6,097; G. Luyt, 15,259;
- MacDonald, D. I., 6,237; M. P. MacDonald, 18,690; D. W. Mackie, 7,867; N. A. MacKinnon, 6,520; R. D. MacLean, 6,328; B. L. Madden, 10,341; R. A. Madill, 9,501; G. J. Magee, 10,991; J. E. Magee, 7,640; E. R. Magni, 6,546; Y. Mah, 18,031; S. J. Maijala, 14,647; A. J. Mainland, 6,332; M. M. Major, 9,121; R. G. Mallory, 6,170; M. R. Maltais, 6,943; Y. R. Maltais, 9,098; M. J. Mann, 17,209; R. J. Mann, 6,310; D. G. Manning, 12,465; R. J. Mantha, 7,804; K. M. Martineau, 7,770; J. N. Massey, 7,301; N. H. Mathon, 12,771; W. J. Matyczuk, 9,001; V. R. Maw, 6,771; N. J. McCallum, 18,518; A. W. McClelland, 12,163; M. S. McCormick, 9,026; G. G. McCutcheon, 7,769; D. S. McDonald, 7,230; B. A. McGee, 8,083; D. J. McGillivray, 6,605; G. McGregor, 6,108; D. G. McKay, 7,016; M. H. McKay, 7,477; M. M. McKinlay, 6,849; D. H. McLay, 7,779; R. F. McLuckie, 8,640; J. S. McLuhan, 7,485; R. W. McLuhan, 7,122; D. E. McNeilage, 6,688; A. A. McPhail, 12,510; W. F. McQuaker, 6,345; V. J. McQueen, 7,177; B. J. McQuoid, 7,807; W. H. McShane, 6,977; N. E. Mealing, 7,584; C. J. Meney, 6,419; E. P. Merkley, 10,201; T. Meszaros, 7,208; J. Miedema, 7,253; J. W. Milak, 6,264; K. W. Millar, 13,425; E. G. Miller, 8,580; T. H. Mills, 11,787; D. J. Miln, 10,076; R. W. Mitchell, 8,591; A. J. Moll, 6,083; E. S. Moon, 10,329; R. Moore, 7,020; R. J. Moore, 8,236; H. Morel, 20,920; J. R. Morgenroth, 6,546; G. R. Morrison, 6,089; E. J. Mullin, 6,374; G. K. Mundt, 6,829; H. M. Munford, 9,153; M. M. Muscat, 11,474;

- Neil, I. G., 7,757; K. H. Neumann, 8,605; D. W. New, 6,508; F. L. Nice, 8,018; P. D. Noga, 7,264; J. A. Noonan, 8,004; G. E. Norman, 7,908; R. P. Northwood, 6,183;
- O'Brien, H. W., 6,212; J. J. O'Brien, 16,040; L. J. O'Grady, 10,998; K. O. O'Reilly, 9,445; P. O'Shaughnessy, 8,383;
 H. W. Obrien, 8,869; D. W. Odrowski, 6,025; K. S. Ogden, 18,880; J. C. Osmond, 6,395; M. P. Ouellette, 6,790; J. R. Ovenstone, 6,244; W. P. Owens, 14,837;
- Parker, R. E., 6,063; V. G. Parker, 7,628; F. A. Patterson, 6,721; T. A. Pearson, 7,546; D. E. Peebles, 7,510; L. A. Pennington, 7,638; C. G. Perry, 6,251; C. R. Pester, 7,516; J. K. Petrak, 11,033; J. W. Petrunka, 7,810; S. P. Philp, 6,659; T. J. Pierce, 8,213; N. L. Plante, 6,548; K. E. Polmateer, 10,359; B. A. Porter, 7,967; R. G. Pothier, 13,573; A. G. Price, 7,412; D. W. Prosak, 6,865; R. Puccini, 6,071; J. F. Pullen, 6,017; P. E. Pyne, 10,546;

Quinn, J. D., 9,664; M. R. Quinton, 7,178;

- Ramakko, O. E., 9,663; W. D. Ranney, 6,859; C. A. Rayman, 7,785; A. K. Raymond, 9,282; M. J. Reddick, 7,356;
 R. M. Reeks, 10,657; W. F. Reid, 11,827; C. H. Reinhardt, 6,020; F. Rendulic, 7,376; L. S. Richards, 7,998;
 G. J. Ricker, 6,569; H. J. Rickward, 8,069; P. S. Ridsdill, 9,352; V. E. Roach, 6,469; D. J. Robbins, 8,584; L. J. Robinson, 6,066; C. A. Rogers, 6,321; J. A. Rogerson, 7,299; W. E. Rosamond, 6,788; V. A. Rosien, 8,516;
 M. A. Roy, 8,508; M. I. Rubinstein, 8,022; J. W. Russell, 6,593; K. R. Russell, 11,077; A. L. Ryan, 10,129;
 G. P. Ryan, 15,385; G. T. Ryan, 15,376; J. E. Ryan, 7,255;
- Saarits, K., 7,109; P. J. Samis, 13,507; D. R. Savage, 10,501; V. J. Schaaf, 6,144; R. F. Schmid, 6,069; E. A. Schoenfeldt, 7,257; G. P. Scholar, 6,578; A. Shakyaver, 10,211; W. T. Sharbot, 8,134; M. L. Sharp, 12,963; B. D. Sharpe, 6,217; J. D. Shaw, 14,187; E. Shedler, 6,067; M. J. Sheedy, 10,329; H. A. Sheppard, 7,170; E. Sigus, 6,474; D. E. Simington, 7,109; H. Simpson, 6,801; H. F. Sinclair, 6,049; E. R. Skelcher, 7,516; J. C. Sloat, 6,335; P. Smith, 12,511; D. C. Smith, 8,480; J. D. Smith, 11,178; A. M. Snider, 6,016; J. A. Soock, 6,714; D. E. Sovereign, 6,705; T. E. Spinks, 6,610; D. B. Stapley, 6,332; J. D. Steele, 10,686; M. B. Steele, 10,525; K. S. Stein, 7,322; H. J. Stephenson, 9,725; W. R. Stephenson, 13,490; D. H. Stinson, 6,753; A. W. Stoddard, 7,499; D. B. Stone, 7,673; B. C. Stonehouse, 13,588; J. W. Stringer, 8,551; E. P. Strugal, 8,440; L. J. Sturgeon, 9,510; A. A. Sweeney, 6,483; S. O. Sweezey, 6,750; S. V. Sweezey, 9,510;
- Tassone, A., 6,074; R. Taylor, 12,133; B. C. Taylor, 10,595; J. E. Taylor, 15,672; R. A. Taylor, 7,350; R. B. Taylor, 9,373; R. T. Tedford, 11,631; G. F. Telford, 8,244; C. F. Thibeault, 9,363; T. Thomaes, 6,333; A. R. Thompson, 6,414; L. E. Thompson, 7,515; K. H. Tosberg, 17,811; G. A. Towill, 12,770; J. C. Tripp, 6,694; W. E. Triskle, 6,174; J. Tron, 7,453; G. L. Trudel, 12,686; A. C. Truman, 6,197; D. N. Tryon, 14,408;
- Valade, M. G., 8,038; F. Valela, 7,502; J. R. Vanderlip, 8,475; C. W. Vanvolkingburgh, 6,825; D. R. Varlow, 6,057; E. W. Veritsky, 7,424; D. C. Vye, 10,126;
- Wales, G. J., 6,885; D. E. Walker, 11,304; D. W. Walker, 6,751; J. W. Walker, 8,094; R. E. Walker, 6,442; H. Wanecki, 8,736; L. H. Wannamaker, 9,950; G. E. Ward, 6,614; J. F. Wark, 11,764; O. N. Warnock, 10,846; P. A. Waterman, 8,064; C. G. Watson, 7,688; C. R. Watson, 7,779; W. C. Wenstrom, 7,618; B. H. Westerberg, 7,279; D. W. Wheeldon, 6,629; G. White, 8,974; D. E. White, 6,532; A. A. Whitney, 7,256; D. G. Whyte, 7,132; W. T. Wickett, 8,444; E. E. Wicklam, 8,203; W. H. Wilcox, 9,424; R. T. Wilding, 7,352; D. W. Wilkes, 7,154; B. A. Williams, 8,715; C. T. Williams, 6,864; B. L. Wills, 9,039; W. H. Wilson, 7,297; G. A. Wiman, 6,274; A. Wing, 20,279; R. C. Wink, 7,887; T. H. Woischwill, 7,894; J. F. Wolff, 6,602; M. E. Wolkowicz, 11,326; G. R. Woollings, 8,465; K. D. Wright, 9,327; G. A. Wrong, 7,559; R. C. Wycliffe, 10,381;

Yeo, D. J., 6,919; S. W. Young, 6,463;

Zavitski, E. J., 6,624; N. Zawada, 8,320; W. G. Zimmerman, 6,080; G. P. Zubyk, 6,687;

Accounts under \$6,000 - \$9,504,418.

Other Payments (\$1,537,955,540)

Materials, Supplies, etc. (\$261,311,698):

A One Filter and Supply, 40,843; ABF Business Forms Ltd., 46,816; Abso Blue Prints Ltd., 130,798; ACDS Graphic Systems Ltd., 266,978; AES Data Inc., 56,861; ASAP Computer Products Ltd., 366,312; Abitibi-Price Inc., 177,745; Ace Auto Leasing Ltd., 41,102; Acklands Ltd., 260,164; Ackron Enterprises Ltd.,

81,760; Addison on Bay Ltd., 39,537; Ainley and Associates Ltd., 118,588; Air Ontario Inc., 458,721; Al's Welding, 40,425; Albian Computer Systems Ltd., 51,742; Alcan Aluminum Ltd., 159,615; Alcatel Courier Information Systems, 203,096; Algoma Central Railway, 42,648; G. Allan, 54,729; R.F. Almas Company Ltd., 40,475; Alpamor Enterprises Inc., 47,652; Altec Industries Ltd., 108,344; Altruck Transportation Services, 845,208; Aluminum Company of Canada Ltd., 31,303; Anachemia Chemicals Ltd., 40,527; Anchor Textiles, 90,030; And-Son Contracting & Gravel Enterprises Ltd., 108,552; J. R. Anderson, 42,814; Anderson & Ross Ltd., 38,151, R.V. Anderson Associates Ltd., 70,748; Andrews Agrichemicals, 221,532; C.H. Ange Management Inc., 76,478; Applied AI Systems, 40,223; Arc Industries, 83,722; Argie Aich Const., 43,416; Arkay Radio Ltd., 210,750; Armand Souriol Trucking Ltd., 40,421; Armco Westeel Inc., 64,569; Armitage (Ontario) Construction Company Ltd., 186,607; Armete Inc., 101,520; Neilson Arnold Construction Ltd., 181,741; Arrow Transportation Systems Inc., 2,809,625; Asphalt Engineering Co. Ltd., 167,572; Atkinson, Tremblay & Assoc. Inc., 191,296; Atkinsons Service Garage Dorian Ltd., 91,050; Atlas Polar Co. Ltd., 34,742; Atlas Supply Company of Canada Inc., 30,217; Atto Equipment Ltd., 36,653; Austin Airways Ltd., 134,539; Autoland Chrysler Ltd., 47,341; Awood Air Ltd., 93,721;

- B & J Equipment Rentals Ltd., 61,290; Babbco Office Services Ltd., 30,635; Baltimore Development & Services Inc., 179,010; Bangs Bros Ltd., 37,474; Bansley Investments Ltd., 42,500; Barber-Ellis Fine Papers, 80,950; H. Barker, 68,365; Barton Auto Parts Ltd., 40,269; Barwick Service, 110,845; B. Bates, 37,905; Bayview Chrysler Dodge Ltd., 38,607; Angelo Bazzoni, 47,853; U. Bazinet, 54,185; K.J. Beamish Construction Co. Ltd., 1,613,083; Bearskin Lake Air Service Ltd., 80,064; Bearskin Lake Indian Band, 37,185; Denise Beauparlant, 72,515; F. Beauparlant, 129,367; Fern Beauparlant, 40,954; Barry Beckett, 73,207; Bedrock Resources Inc., 81,221; R. Behm, 31,386; Bell & Howell Ltd., 79,826; Bell Canada, 3,119,486; Bell Technical Services, 110,852; Bempro Metal Products Inc., 39,365; J. Bennett, 120,546; John Bennett Trucking, 229,570; Berdan Paving Ltd., 63,862; R. Bernard, 75,184; Bernier's Welding 733457 Ontario Ltd., 42,219; Bertex Inc., 31,332; Berthiaume Fuels, 73,903; Bertoia Lathing Company Ltd., 38,825; E. Bertrand, 49,170; Bestway Truck Centre, 98,766; Big Trout Lake Band, 71,710; Biloski Contractors Ltd., 98,625; Bitumar Inc., 389,248; Black & McDonald Ltd., 50,378; Blackhall & Company, 97,665; Blackwood Hodge Equipment Ltd., 99,472; EDW Blane Trucking, 86,345; BMF Laval Inc., 35,408; Bob Cook W.K. Bogie, 95,432; Bolton Tool & Fabricating, 81,839; David Boothby, 69,533; Bot Construction Ltd., 185,723; R. Boucher, 34,844; Archie Boychoff, 30,608; Boyes Explosives Ltd., 178,374; A.J. Braun Manufacturing Ltd., 133,147; Bravo Cement Contracting Ltd., 48,973; Bre-Haul, 59,935; Bresnahan Contracting, 55,422; Brink's Canada Ltd., 59,788; Brockville Truck Centre, 30,186; C. Brohm, 30,347; H.J. Brooks Contracting Ltd., 510,981; A. Bros Towing, 72,180; Brousseau Contracting Ltd., 89,730; David Brown Construction, 116,877; H.E. Brown Supply Company Ltd., 98,359; Don Brown Trucking, 40,180; Bruman Leasing Ltd., 116,734; Herbert E Brumm Construction Ltd., 31,384; Buchanan Forest Products Ltd., 57,684; Buckhorn Sand & Gravel Ltd., 52,648; Buckley Creative Inc., 32,626; Bucyrus Blades of Canada Ltd., 86,865; Bulk-Store Structures Ltd., 860,833; P.V. Buratynski, 39,013; H.F. Burger & Sons Haulage, 68,158; David Bushell, 31,448; Edmond Bushell Construction, 34,904; N.L. Byers, 48,873; Byers Towing & Storage, 49,992;
- CB Non Distructive Testing Ltd., 117,473; CAD-FM Micro System, 98,549; Calcomp-Sanders Inc., 109,395; C.R.L. Campbell Bros Construction Ltd., 33,828; Campbell Ford Sales Ltd., 69,223; Camroy Construction Ltd., 107,697; Canada Culvert & Metal Products Ltd., 178,044;

Canada Lease Financing Ltd., 293,996;

Canada Post Corporation, 788,735; Canadian Alcohol Co., 32,383; Canadian General Electric Company Ltd., 850,838; Canadian Metal Rolling Mills, 95,399; Canadian National Railway, 1,012,051; Canadian Pacific Express, 51,538; Canadian Pacific Ltd., 449,016; Canadian Protective Products Inc., 35,830; Canadian Salt Co. Ltd., 7,570,972; Canadian Scale Co. L., 35,621; Canadian Tire Corporation, 98,536; Canadian Urban Transit Technology, 102,780; Canam Oil Services, 32,256; Canebsco Subscription, 84,884; Capital Water Supply Ltd., 30,011; Cardon Communications Inc., 98,986; Careen: Dandi-Lawn, 39,258; Carelift Equipment Ltd., 241,071; Carl Elliott Chevrolet Oldsmobile Ltd., 56,194; G. Carre, 54,783; H. Carsey Trucking, 33,315; W. Carsey Trucking Inc., 51,776; Cartier-MacNamara Corporation, 57,786; Robert Case Construction, 170,630; Case Associates Advertising Ltd., 398,196; Case Power & Equipment, 259,739; Cashway Building Centres, 94,038; Castrol Canada Inc., 78,177; Dennis Caswell, 30,260; Donald Caswell, 101,723; Cat Lake Indian Band, 67,188; Cavanagh Construction Ltd., 51,469; Centennial Construction Equipment Ltd., 55,690; Centennial Plymouth Ltd., 61,709; D. Chabot, 45,299; Gordon B. Chamney, 33,509; Champion Road Machinery Sales Ltd., 928,835; Champlain Air Surveys Ltd., 36,984; J. Chapleau, 34,348; Gordon Chapman, 149,047; J.G. Charette, 86,606; Charlebois Enterprises, 40,344; A. Chartrand, 102,280; J.M. Chayer, 35,149; Chenard Industrial Painting & Sandblasting Ltd., 56,680; Chester Boothby & Sons, 35,243; Chevron Chemical Co., 85,627; Christie Group Ltd., 65,143; Clements Radiators Service Ltd., 36,564; Clemmer Industries Ltd., 65,036; Clitar Groundskeeping Services, 138,468; CNCP, 230,938; C.A. Cochrane, 33,768; Cochrane Dunlop Ltd., 42,992; Cole Sherman Consulting Engineers, 1,109,288; K. Collins, 36,802; Leon Collins Trucking Ltd., 87,348; Lloyd Collins Construction, 31,148; Comairco

Equipment Ltd., 133,803; Commad Graphic Communications Inc., 30,406; Compu-Redi, 53,480; Compugen Systems Ltd., 2,047,752; Compusearch Market and Social Research Ltd., 41,185; Computer Action Inc., 80,347; Computer Aid Accessories, 180,472; Computerland, 248,751; Comterm Inc., 195,333; Concord Prefabricating Co. Ltd., 33,713; Colin Engineering & Planning Ltd., 47,384; Connon Nurseries, 81,865; Constant Temperature Control Ltd., 45,004; Construction Contrl Ltd., 156,845; Construction Equipment Co. (Manitoba) Ltd., 33,627; Consumer's Gas, 285,022; The Contracting Company, 38,383; Bob Look Haulage, 32,652; Coopers & Lybrand Consulting Group, 59,891; Cope Construction Company, 47,904; Corbett & Young Inc., 114,867; Cornwall Gravel Company Ltd., 78,751; Cornwall Regional Airport, 64,556; Cornwall Truck Centre Ltd., 838,607; Cosbys Trucking, 35,259; John Coutts, 70,279; L. Coutu, 37,695; Cox Construction Ltd., 132,537; Cox Excavating, 125,819; Cramaro Tarpaulin Systems Ltd., 91,902; Crea-Mac Contracting Ltd., 171,637; W.M. Creed, 54,330; Cresswell Inc., 135,770; Crowntek Inc., 67,925; Croydon Furniture Systems Inc., 124,434; Cummins Diesel, 36,756; Cummins Ontario Ltd., 91,962; Currico Enterprises, 31,288; CVL Inc., 161,788;

- D'Orazio Drain & Watermain Co. Ltd., 30,295; J.J. Daignault, 50,580; Dale & Company Ltd., 2,549,139; C. & G. Damours Logging, 35,709; Danruss Contracting Windsor Inc., 39,334; Datapoint Canada Inc., 393,125; Daves Trucking & Contracting, 129,569; Davis Pump Service, 45,450; Del Equipment Ltd., 48,256; Delcan Deleuw Cather Canada Ltd., 2,190,120; Dejon Construction Ltd., 256,549; Dennis Consultants, 32,895; Dennis Robinson Ltd., 48,824; H.J. Derouard, 40,949; L.F. Derouard, 64,271; R. Descoteaux, 54,499; Devgroup Ltd., 31,100; DGS Group, 72,669; Dibblee Construction Ltd., 44,625; James Dick Construction, 83,821; Dickey-John Canada Ltd., 99,361; N.W.D. Diesel Power Ltd., 34,327; Digital Equipment of Canada Ltd., 277,648; V. Dillon, 55,322; M.M. Dillon Ltd., 1,105,987; Dingwall Ford Sales Ltd., 53,229; Discovery Trust, 248,358; C. & S. Dixon, 38,474; Dolnet Computer Management Inc., 157,130; Dome Storage Buildings, 348,589; Dominion Automotive Industries Inc., 105,026; Dominion Bridge, 45,276; Dominion Motors Thunder Bay Ltd., 50,369; Dominion Soil Investigation Inc., 115,807; Domtar Chemicals Group/Sifto Salt Division, 10,426,224; Domtrec Ltd., 50,293; D.W. Donaldson, 31,529; Donald and Stafford Consulting Services Ltd., 230,568; C. Doney Construction, 143,009; Dow Chemical Canada Inc., 583,796; DS-Lea Associates Ltd., 205,859; DT&P, 32,060; Dudman Construction Ltd., 202,273; Dufferin Construction Company, 359,090; Duiker Systems Consulting Ltd., 70,253; G.C. Duke Equipment Ltd., 75,720; Dunnet Construction, 52,729; Dupont Canada Inc., 148,911; Lucien Dupuis Contracting, 39,333; Durisol Materials Ltd., 107,323;
- East Court Lincoln Mercury Sales Ltd., 158,844; Econolite Canada Inc., 70,727; E.B. Eddy Forest Products Ltd., 109,147; Edge Excavating Ltd., 36,573; Ed's Landscaping (Kenora) Ltd., 33,012; Edwards Ford Mercury Sales Kingston Ltd., 69,261; Elastometal Ltd., 1,047,314; Electro Sonic Inc., 45,069; D.F. Elliott Consulting Engineers Ltd., 86,616; Gordon Ellis Excavating, 41,656; The Elm Street Computer Terminal, 52,512; Emergi-Lite Landmark, 218,771; R.D. Emlyn Construction, 36,459; Engel & Townsend, 30,339; Entre Computer Centre, 77,356; Evironics Research Group Ltd., 101,842; Equipment Sales & Service Ltd., 361,914; Esso Petroleum Canada, 3,321,096; Ethier Sand & Gravel Ltd., 179,283; J. & B. Excavating Ltd., 42,980; Eyretechnics Ltd., 167,566;
- Facca Construction Inc., 41,000; Fahramet Steel Casting, 77,212; Falcon Communications Ltd., 38,722; Farris Vaughan Wills & Murphy, 60,151; Federal Technical Surveys Inc., 49,875; Fenco Engineers Inc., 1,823,265; J.M. Fetterley Haulage, 55,782; Fibramulch, 64,662; Fidale Farms Ltd., 62,700; Fisher Scientific Ltd., 32,581; Five Wheels Auto & Truck Service, 38,218; Flex O Lite of Canada Ltd., 921,868; Fodor Engineering Ltd., 43,825; T. Foisy, 35,172; Forbes Ford Sales Ltd., 32,259; Ford-Smith Machine Co. Ltd., 44,689; Rene Forget Trucking 36,836; Fort Garry Industries Ltd., 56,899; Fort Ignition Limited, 45,754; Fortran Traffic Systems Limited, 61,884; Forwell Limited, 32,964; W. Fountain, 34,612; Fowler Construction Co. Ltd., 292,755; C. Fox (Phil Fox Trucking & Rentals), 78,407; S. Franzese Trucking Ltd., 204,279; Fred Marion General Ltd., 106,621; Fred's Trucking, 38,462; Freda's Originals Inc., 31,377; Frink Canada Ltd., 1,607,541; R. Fryer Forest Products Ltd., 168,829; Fulcher Brothers Ltd., 56,320; Harvey Fulford, 89,212, B.R. Fulton Construction Ltd., 36,546;
- Pierre Gagne Contracting Ltd., 188,079; Gamble Bus and Construction Co. Ltd., 447,664; G.W. Gascho Const. Ltd., 64,150; Gateway Well Drilling Co. Ltd., 170,216; Wes Geauvreau, 36,476; Gellman Hayward & Partners Ltd., 79,570; General Chemicals Canada Ltd., 694,103; General Datacomm Ltd., 40,656; General Instrument of Canada Ltd., 138,103; General Mobile Radio Service Ltd., 35,952; General Motors of Canada, 83,085; General Tire and Rubber Co. of Canada Ltd., 429,152; Geocon Inc., 49,870; George Leng Chrysler Plymouth, 178,243; George Solomon & Sons Machine & Manufacturing Lt., 64,284; Georgian College of Applied Arts & Technology, 65,120; Gerrie Electric Wholesale Ltd., 32,870; T.E. Gheran, 53,317; Giffels Associates Ltd., 665,616; Norman Gigure, 39,813; Gil's Welding Ltd., 115,311; Gibertson Enterprises, 295,960; A. Girard, 32,244; Global Upholstery Co. Ltd., 297,633; Go Go Express, 72,402; Godfrey and Associates, 37,445; Golden Bay Sportswear Ltd., 85,217; Golden River Corporation, 37,554; Golder Associates, 110,220; M.H. Gonyou, 33,537; Goodfellow Inc., 43,440; Goodyear Canada Inc., 93,262; Gormley Aggregates Ltd., 31,939; R.B. Graham, 32,584; Graham Bros Construction Ltd., 153,830;

A.J. Graham Engineering Consultants Ltd., 92,682; Grand & Toy Ltd., 34,480; Grand National Trouser Inc., 42,277; Roy Grandy, 39,570; G.M. Grant, 33,989; J.M. Grant Contractors Ltd., 340,033; Graphic Controls Canada Ltd., 36,529; Graphic Papers, 41,636; N.D. Graphic Products, 44,807; Glen Gray Printing, 127,490; Graydex Ottawa Inc., 31,644; Great West Timber Ltd., 53,277; General Survival Landscaping Ltd., 78,176; Greer Galloway & Associates, 411,585; Gregg & Edens Ltd., 32,109; G.W. Grexton, 54,141; R. Guilbeault, 30,709; Guild Electric Ltd., 265,037; Guillevin International Inc., 122,331;

- H & H. Aggregates, 123,863; Hacquoil Construction Ltd., 470,773; A.C. Hall Motors Ltd., 34,042; Hamilton Computer Sales & Rentals, 213,870; Hamilton Street Railway Company, 49,755; L. Hansen, 50,662; Hard Rock Paving Co., 49,083; Hardy Road Builders Ltd., 97,205; Harden & King Construction (Ontario) Ltd., 466,479; G. Hart & Sons Well Drilling Ltd., 77,026; Hatch Associates Ltd., 116,024; E.D. Hazelwood, 50,944; Health Engineering Ltd., 30,700; Helmer Pederson Construction Ltd., 49,146; R. Hendrickson, 56,984; C. Herbert, 34,417; Hewitts Services, 35,800; Hewlett Packard (Canada) Ltd., 69,392; James Hickling Management Consultants, 92,092; G.O. Hill Supply Ltd., 142,979; Holophane, 103,914; Holt Culvert & Metal Products Ltd., 48,919; Hoskin Scientific Ltd., 187,060; J. Howard, 92,029; C.D. Howe Central Ltd., 45,968; Howe Richardson Inc., 100,502; E.S. Hubbell & Sons Ltd., 35,722; Huck Glove Company, 47,583; W.M. Huckell & Son Co., 70,056; Hudson's Bay Company, 58,673; Hugh Cole Construction Ltd., 66,281; Hughes-Owens Inc., 34,070; Human Factors North, 41,515; Humber College, 36,950; Huron Construction Co. Ltd., 142,912; Huronia Airport Commission, 120,480; Husky Oil Marketing Company, 90,494; Hutchinson Smiley Ltd., 187,443; Allan H. Hutchison Const. Ltd., 124,821; William G. Hutchinson, 67,295; Hydrotech Membrane Corporation, 102,530;
- IBI Group, 651,482; IBIS Products Ltd., 1,920,107; IBM Canada Ltd., 89,497; ICG Liquid Gas Ltd., 35,820; Ideal Supply Company Ltd., 45,570; Index Tabbing Sales, 32,529; Industrial Property Services, 66,100; Info 2000 Inc., 63,258; Infobuild Inc., 31,117; Information Systems Training, 51,016; Infrastructure Management Services Ltd., 43,150; Innovative Building Products, 34,123; Inter City Papers Ltd., 162,180; Intercity Ford Sale, 112,025; A.M. International, 36,093; International Road Federation, 44,033; Interprovincial Paving Ltd., 155,438; Iroquois Salt Products Ltd., 3,570,533;
- J.C. & D. Construction, 31,551; J. & S. Toth, 196,353; JSR Rentals, 149,131; Jackal Trades Inc., 99,197; H.D. Jacklin, 36,810; G. Jacksic, 44,639; JCJ Contracting, 45,051; Charles Jean, 108,648; E. Jessome, 33,191; Joe Lance, 50,227; Johnson Paterson Ltd., 30,840; Allan Johnston, 49,315; G.R. Johnston Cartage, 58,398; F.E. Johnston Drilling Co. Ltd., 63,094; Johnston Office Equipment Ltd., 30,862; Joy Plastics of Canada Ltd., 48,120; Joyce Furniture Inc., 75,253; M.L. Judson, 67,164; Juno Systems Inc., 43,870;
- K. & R. Power Sweeping, 102,944; Kare Mor Ent Co. Ltd., 35,479; C. Kargus, 41,748; E. Karockai, 52,952; Kelner Airways Ltd., 78,898; Kenabeek Contractors Ltd., 104,260; Kenair Communications Ltd., 30,072; Kenn Borek Air Ltd., 60,873; George Kennedy & Sons Cartage, 41,839; David Keown Haulage, 54,501; Kenting Earth Sciences International Ltd., 36,790; Kenworth East Truck Centre Inc., 41,543; R.K. Keown, 71,194; Joe Kerr Ltd., 35,970; Kimball Systems, 858,958; Kimberly Clark of Canada Ltd., 137,033; King Paving & Materials Ltd., 181,149; Kingfisher Lake Band, 122,215; Kingston Lee Watson Co. Ltd., 50,785; Kingsway, 39,638; Kirby International Trucks, 34,223; Kirdrill Drills Ltd., 35,525; Knight Communications, 42,694; Koch Materials Company Ltd., 476,217; Kodak Canada Inc., 254,145; Koppers International Canada Ltd., 131,083; Kostuch Engineering, 140,010; W. Kramp, 150,727; Kersin Engineering & Planning Ltd., 102,296; Kupper Contracting Ltd., 57,779;
- L&G Construction, 79,316; M.J. Labelle Co. Ltd., 226,237; H.J. Labrash, 96,328; K.T. Lacarte Construction, 238,435; Laemers Trucking Ltd., 44,156; M. Lafond, 150,997; Lafrentz Road Service, 293;352; L.J. Lahn, 32,396; Lajoie Bros Contracting Ltd., 40,817; Lakehead International Trucks, 94,572; Lakehead Motors Ltd., 74,932; Lakehead Roofing & Sheet Metal Co. (1983) Ltd., 40,822; Lakehead Truck Services Ltd., 75,954; Lakehead Trucking, 54,296; Lakeway Truck Centre, 247,232; D. Landry, 80,715; Lansdowne Rural Telephone Company Ltd., 41,853; Lanworks Inc., 45,563; Laurentian Motors Sudbury Ltd., 46,017; A. Lavallee, 90,477; Lawson & Jones Graphics, 122,495; Lazare Associates, 70,464; N.D. Lea & Associates Ltd., 51,922; Lecol Co. Ltd., 315,596; Glen Leeson Haulage, 78,176; C. Lefrancois, 43,300; Lennon Line Contractors, 56,911; Leo Alarie & Sons Ltd., 89,878; Leonard Trade Haulage, 69,649; C. Lepage & Sons, 41,499; Leroux & Freres Engineering Ltd., 52,028; Leroy Construction & Equipment Rentals, 112,358; Les Tabobondung Construction, 35,133; Letco Limited, 169,119; Leuschner's Landscaping Spraying, 50,203; Don Lipset Trucking, 75,532; G.B. Livingston, 35,198; Lloyd Bag Company Ltd., 30,560; A. Lockman, 36,513; Logical Design Inc., 49,616; London Industrial Door Services, 91,490; London Kenworth Ltd., 289,179; London Machinery Co. Ltd., 142,333; J.B. Longstreet & Sons, 40,812; Longyear Canada Inc., 42,118; E.F. Lott, 47,842; R.J. Lougheed Trucking Ltd., 44,063; Louis W. Bray Construction, 60,287; Lovas & Patterson Inc., 75,625; Lowe Case Associate, 90,483; Loyalle McDougall Construction Manitoulin Ltd., 111,616; A. Lubinsky, 42,897; E.J. Luhtanen, 35,414; Lunam Drillers Ltd., 78,116; Lynx Electric Ltd., 49,246;
- M. & J. Ditching Ltd., 150,062; M&L Testing Equipment, 101,305; M. & G. Fencing Inc., 54,481; MCW Computers Ltd., 213,949; MMM Surveys and Consultants Ltd., 35,420; Macbro Drilling & Blasting Ltd., 207,257; Jim MacPhail Computer Consultants, 85,666; M. Monty MacIntyre, 124,978; Macklaim

Construction Ltd., 195,800; D. MacMillan Excavating, 51,004; Madva Land Development, 57,596; Magnetawan Crushing Ltd., 72,106; R.F. Makinen, 83,734; L. Malherbe, 42,788; Malmberg Auto Service Ltd., 50,665 Malone's Soil Samples Co. Ltd., 44,401; Management Graphics, 133,879; Management Systems Ltd., 121,579; Manitoulin East Airport, 1,771,245; Manufacturers Hanover Bank of Canada, 385,856; Maple Ridge Aggregates Ltd., 30,868; Maples Structures Ltd., 187,091; Marathon Drilling Co., 84,030; Marathon Equipment Ltd., 325,259; Mark-All Services Inc., 43,328; Market Facts of Canada Ltd., 32,600; Marmac Hydraulics, 87,515; Marsh Engineering Ltd., 64,229; H. Marshall, 48,686; Marshall Macklin Monaghan, 535,642; Marten Manufacturing Ltd., 83,080; M.G. Lautaoja Construction, 141,160; R. Maslach Communications Ltd., 51,086; Maslack Supply Ltd., 35,246; Master Soil Investigations, 166.135: Masuko International Corporation, 75,677; Maxim Visual Aids Ltd., 58,500; E. Maybee, 38,473; Mazzarini Trucking, 42,194; John McAuley, 30,846; McAsphalt Industries Ltd., 9,579,626; MacCann Equipment Ltd., 52,719; McCleave International, 222,607; McCormick Rankin & Associates, 1,852,345; A. McDonald, 30,685; B. McDowell Equipment Ltd., 32,194; H.J. McFarland Construction Co. Ltd., 58,821; McGinn Construction, 50,585; McGrail Farm Equipment Ltd., 32,781; McIntosh Equipment Ltd., 69,386; McKean Quarries Ltd., 80,671; W. McKee, 85,309; William J. McKendry & Sons Ltd., 124,114; McKerlie-Millen (Ontario) Inc., 49,203; McKim Advertising Ltd., 216,799; R.A. McLaren, 37,186; McLaren Brothers Construction Co. Ltd., 47,821; R. McLeod, 47,651; McMaster University, 48,139; L. McMillen, 34,911; McNeely Engineering & Structures Ltd., 198,630; P. McQuaker, 38,615; G.B. Meiler Excavating Ltd., 64,013; Merlex Engineering Ltd., 37,966; Merv McKinnon Construction, 56,186; C. Methe, 80,049; Murray Meyers Ltd., 72,131; Michelin Commercial Division, 126,740; Microfilm Equipment, 34,733; Mientronics Corporation, 54,456; Mike Rainone Trucking Ltd., 231,248; A. Miller, 66,053; Harry Miller Construction, 134,260; Miller Paving Ltd., 452,400; Miller's Garage Owen Sound Ltd., 802,874; D. Mills Contracting Ltd., 44,501; T. & B. Mills Trucking, 36,900; Ministries: Attorney General, 766,750; Correctional Services, 1,571,554; Government Services, 25,655,718; Health, 294,462; Management Board, 338,340; Natural Resources, 78,632; Northern Development & Mines, 59,466; Solicitor General, 109,316; Transportation, 196,540; G.V. Mitchell Maintenance Ltd., 37,891; Mitchell Pound & Braddock Ltd., 43,121; Miwel Construction Ltd., 105,757; Mode Technologies, 126,671; Mohawk College of Applied Arts & Technology, 71,988; Mohawk Data Sciences — Canada Ltd., 2,213,207; G. Morris, 37,724; Morrison Construction Company, 54,405; Morrison Hershfield Ltd., 357,505; R. Morrow, 91,658; Motorola Ltd., 190,841; Multiseal (Ontario) Ltd., 53,706; H. Munro Construction Ltd., 434,295; James Murray Construction, 36,570; Murray Buckwalt, 40,996; Murrays Mobile Service Ltd., 53,063; Muskoka Auto Parts Ltd., 43,466; Mutch Contracting, 216,820;

- N. & R. Fournier Trucking, 40,926; NBI Canada Inc., 57,216; NDE Service Group Inc., 36,372; Nakogee Service, 96,720; Nancy Smith & Associates, 66,384; National Capital Commission, 115,578; U M Neadow, 33,675; Nedco, 151,389; J. Neniska, 64,716; Niagara Paint & Chemical Company Ltd., 1,532,944; N.K. Nicholson, 91,053; R. Nicholson Construction Ltd., 31,920; H. & R. Noble Construction, 324,011; Norcast Inc., 115,468; North Bay Chrysler Ltd., 203,115; North Land Enterprises, 209,692; North York Chevrolet Oldsmobile Ltd., 72,321; Northern Consolidated Equipment Sales & Service, 31,549; Northland Engineering Ltd., 394,454; Northland Enterprises, 47,854; Northland Petroleum Ltd., 221,111; Northway Map Technology Ltd., 46,911; Novax Industries Co., 605,958; Joseph Nychuk Trucking Ltd., 82,592;
- Oak Supply Inc., 309,565; Oakville Transit, 208,730; Harold O'Brien & Sons Ltd., 93,920; K. Obrien, 42,562; J. Odenback, 45,214; Office Supply Solutions Inc., 52,150; R. Oleksuk, 45,002; Olivetti Canada Ltd., 241,949; D. Olmstead, 36,241; Olson & Robinson, 42,186; Omnispan Manufacturing Ltd., 336,590; Ontario Chrysler (1977) Ltd., 261,912; Ontario Northland Telecommunications, 352,605; Ontario Research Foundation, 251,944; Ontario Safety League, 52,173; Ontario Urban Transit Association, 126,160; Oracle Corporation, 31,456; Orangeville Water Refiners Inc., 58,196; Osler Hoskin & Harcourt, 39,510; Ottawa Truck Centre, 52,149; H. Otto, 58,306; Otto Pick & Sons Seeds Ltd., 73,559; Overhead Door Co. of Canada, 107,712; Owl-Lite Signs Inc., 67,220; A. Ozinga Cartage Ltd., 50,669;
- Wildrid Paiment & Sons, 141,235; Fred Palson Contracting, 145,012; S. Palson, 69,314; Pansophic Systems of Canada Ltd., 174,236; C.C. Parker Consultants Ltd., 577,342; Pat Measuring Systems Ltd., 489,365; Paterson Planning & Research Ltd., 80,840; Patterson Planning & Research Ltd., 32,500; Pavex Canada Ltd., 96,155; Pawlech Excavating, 65,137; J. Paylor, 42,118; C.H. Pearson, 38,733; Peat Marwick Consultants, 215,131; L.J. Pecarski Ltd., 42,393; Pecarski Paving Ltd., 56,118; R. Pelissier, 72,859; Pembroke Airport Commission, 236,306; Petro Canada Inc., 10,198,416; Petwin Industries Ltd., 46,848; Pfizer C & G Inc., 338,055; Philip Edwards Systems Consultants, 114,907; Philips Information Systems Ltd., 47,932; Philips Planning & Engineering Ltd., 64,523; Harold Phillips Trucking, 150,055; Phoenix Information Systems Ltd., 117,827; Photomap Air Surveys Ltd., 48,770; Ken Pierman Contracting Inc., 89,427; E. Pilgrim, 36,702; Pinewood Mercury Sales Ltd., 34,404; Pioneer Construction Ltd., 42,081; W. Pitfield, 30,704; Pitney Bowes, 89,027; Planmac Consultants, 91,487; Polaris Computer Systems Ltd., 287,257; Polaroid Canada Inc., 2,703,420; Polefab Inc., 242,822; Port Weller Dry Docks, 59,506; Porta-Mini, 34,757; A.J. Positano, 70,806; Possamai Construction, 42,445; G.H. Poulin Contractor Ltd., 248,250;

Pounder Emulsions Ltd., 42,733; Powell (Richmond Hill) Contracting Ltd., 105,143; Power Consulting, 31,643; Ivan Preston Contracting, 47,264; William Priest, 30,607; Fred Prior & Sons Ltd., 147,652; Procomp Services, 242,423; Proctor & Redfern Group, 1,066,323; Professional Computer Consultants Group, 138,661; Provincial Traffic, 77,337; Public Works Canada, 1,211,925; N.A. Puckalo, 237,345; The Pump House, 70,159; Purolator Courier Ltd., 274,699; Jim Pyette Chev Olds Ltd., 76,023; E. Pyhtila, 42,088;

- Quantum Inspection & Testing Ltd., 72,539; Queen's University, 98,774; F.R. Quinn Ltd., 37,340; Quinte Alternator & Starter Ltd., 30,182;
- Ralph Tire Shop Ltd., 72,762; RAM Forest Products Inc., 67,874; Ramada Inns, 83,502; Ray Derouard Trucking, 43,940; Ray Gordon Equipment Ltd., 39,860; Ray Stanley, 55,031; Ray's General Repair Shop, 47,852; Ray's Septic Service Ltd., 126,349; RCA Inc., 107,948; RCG Professional Se., 45,202; Read Voorhees & Associates, 69,354; Receiver General for Canada, 573,971; H. Recoskie, 59,771; Reed Stenhouse International Ltd., 728,714; Reff Incorporated, 159,850; C.E. Reid & Sons Ltd., 37,071; E.M. Reid Equip. Rent, 42,835; G. Renaud, 67,864; Ron Renaud, 40,918; Syl Resmer, 67,690; W. Resmer, 45,690; L. Ricci, 33,984; Ricci Trucking, 50,960; J.L. Richards & Associates Ltd., 81,496; Rick's Haulage Inc., 94,236; M. Ringuette, 51,903; Rintala Trucking, 34,842; RMRS Data Centre, 220,000; Road Savers Ontario Ltd., 41,038; Roadmaster Road Construction and Sealing Ltd., 42,359; Road & Transportation Association of Canada, 90,936; Roberts Float Service Ltd., 74,249; Ellwood Robinson Ltd., 58,576; L. Robinson, 33,090; Robinson Haulage, 185,875; Rochefort Aggregate Supplies Ltd., 305,596; E.R. Rocheleau, 30,117; D.G. Rochon, 35,442; Rollercraft Ltd., 45,133; Roma Fence Ltd., 145,456; K.B. Rosin, 37,196; Route Canada, 46,923; Reginald Roy, 96,964; Royel Paving Limited, 123,787; Roys Hydraulic Service, 30,930; R. Rubino, 43,881; Ruddy Electric, 40,746; E.J. Rumford, 30,406; Wes Rydall, 32,254;
- J. Sabourin, 44,074; Safety House of Canada Ltd., 41,433; Safety Supply Canada, 170,622; Sainthill Levine, 96,700; M. Santorelli, 43,868; Sartell Instrumentation Ltd., 31,287; E. Saunders General Contracting, 125,418; E. Savels & Son Contracting Inc., 152,545; Scaletta Sand & Gravel Ltd., 72,599; William L. Sears & Associates Ltd., 88.307; E. & E. Seegmiller Ltd., 49.793; R. Selle, 42.737; Seneca College of Applied Arts and Technology, 220,126; Sentinel Paving & Construction Ltd., 318,565; Sentinel Pole & Traffic Equipment Ltd., 35,611; Nick Serduletz Construction, 96,382; D. Severin & Moore Ltd., 60,222; R. Sharp, 50,000; Shell Canada Ltd., 2,100,020; Sheridan Equipment Ltd., 124,971; Sherway Ford Truck Sales, 53,145; B. & F. Shier General Contractors, 432,242; Dave Siddall Trucking, 57,218; H. Singbell, 56,587; T.B. Skidmore Forest Products Ltd., 36,828; J. Skipper Truck & Custom Work, 50,157; F.R. Smith Seeds Ltd., 33,247; Keith Smith Contracting Ltd., 52,659; Smiths Construction Company Arnprior Ltd., 268,452; Smitty's Blackhoe Service Keenaten Ltd., 39,288; Glenn Snell, 64,713; Solar Data Services, 34,690; M. Souriol, 59,633; South Ward Automotive Service, 38,902; Southwestern Truck Service Ltd., 32,519; Spectrum Security Services Inc., 51,385; Speedy Auto Glass, 94,438; Spina's Steel Workers Company Ltd., 40,901; H. St. Amant & Sons, 78,937; Angus St. Jean Estate, 61,218; St. John Ambulance, 44,603; Stacey Electric Company Ltd., 451,093; Standard Aggregates Inc., 77,202; Standard Auto Glass, 40,033; Standard Paving Co., 122,840; Standish Bros. Ltd., 36,828; G. Steele, 61,411; Stevenson Kellogg Ernst & Whinney, 38,031; Gordon Stewart Trucking, 43,683; Stinson Equipment Ltd., 197,600; Stratton Equipment Sale & Service, 57,732; W. Strok & Associates Ltd., 66,939; R.C. Stuart, 80,309; Sunoco Inc., 136,589; Super City Truck Centre Ltd., 410,857; Superb Keypunch Service, 84,501; Superior Propane Ltd., 54,281; Superior Sewer Services Ltd., 39,798; Harold D Sutherland Construction, 46,139; Swansea Computer Specialists, 94,932; Robert Symes, 44,824;
- 3M Canada Inc., 1,067,884; T. & K. Sharp Construction Co. Ltd., 77,243; Tacel Ltd., 32,591; G. Tackaberry & Sons, 123,595; TCG Materials Ltd., 147,438; E.A. Teeple, 60,411; Tekmet Limited, 39,443; Tele Compute Business Centre, 82,817; Telefix Canada (Precision Survey Systems) Inc., 51,722; Telex Tulsa Computer Products Ltd., 85,843; Texaco Canada Inc., 481,960; R. Therrien, 84,850; I. Thiessen, 33,655; B. Thomas Bulldozing, 43,301; Thompson Ahern & Co. Ltd., 39,033; K.R. Thompson Ltd., 104,089; John Thompson Moving, 30,832; Thompson Plymouth Chrysler, 87,445; J.A. Thomson, 52,548; Thor Group, 97,317; Thunder Bay Harbour Improvements Ltd., 61,048; G.R. Tilson, 117,712; Fred Timms, 31,823; Timmins Garage Co. Ltd., 79,150; Tippet-Richardson Ltd., 39,218; Todgham and Case Associates Inc., 34,531; Toledo Scale, 303,014; P.J. Toohey, 77,208; Topping Electronics Ltd., 278,538; Tops Backhoe Service, 56,417; Toro Steel Tube Inc., 116,005; Toronto Harbour Commissioners, 468,985; Toronto Transit Commission, 742,697; Toronto University, 45,764; Totten Sims Hubicki Associates, 778,275; Towland-Hewitson Const. Ltd., 666,190; Trade & Transportation Group, 78,172; Tranplan Associates, 85,506; Transcanada Pipelines Ltd., 220,296; Travelite Trailers Inc., 111,297; Donat Tremblay, 177,335; Tremco Limited, 58,401; Trenton Gravel Products Ltd., 106,443; Tri Town Parts & Service, 31,200; Tricil Ltd., 46,789; Trilake Timber Co. Ltd., 52,340; Triton Engineering Service Ltd., 45,707; Trow Inc., 260,790; Truckline Parts, 59,588; P.E. Turcotte, 49,893; Turner's Garage, 106,757; Tykes Road Preservers, 68,690; G. Tysoski, 46,518; K. Tysoski, 62,021; R. Tysoski & Sons Ltd., 148,484;
- UMA Engineering Ltd., 348,179; United Van Lines Canada Ltd., 33,812; Unitized Manufacturing Ltd., 137,926; Upper Canada Equipment Ltd., 38,037; Upward Door Systems Ltd., 93,609; UTDC Inc.,

1,031,288; Utlas International Canada, 56,477;

- R. Vaillancourt, 35,568; Valerie Rice Design Associates Inc., 45,750; Vallance Brown & Company Ltd., 34,993; Valley Blades Limited, 246,783; Vander Weyden Lands, 37,000; Varicolor Chemical Ltd., 54,422; Jan Vanclik, 34,949; Venture Ford Sales Ltd., 170,000; Jean Marc Viau, 31,646; L.V. Vickery Ltd., 144,875; C. Villeneuve Co. Ltd., 166,678; Vineland Quarries & Crushed Stone Ltd., 37,897; Vroom Corporation Ltd., 169,079; Vulcan Machinery & Equipment Ltd., 99,575;
- W. & B. Advertising, 119,585; WSM Contracting Ltd., 42,681; Norman Wade Co. Ltd., 81,302; Wade D. Cook & Assoc., 55,484; L. Wadge, 52,597; Wajax Industries Lt., 100,838; W.V. Wallans Contracting Ltd., 36,295; Walmsley Bros. Ltd. 199,612; Wang Canada Ltd., 146,981; Wanson Lumber Company, 36,917; Wapekeka Band, 40,064; Wardrop Engineering Consultants, 76,138; Warnock Hersey Professional Services, 63,407; J. Warren, 43,011; Warren Bitulithic Ltd., 256,941; Waterloo University, 622,305; Waterloo-Guelph Regional Airport, 101,527; J. Watson, 44,175; Waycon International Trucks Ltd., 46,041; Wayne Safety Inc., 57,788; Weenusk Band, 62,886; Welland-Port Colborne Airport Commission, 127,654; Welland Farquhar Trucking Ltd., 42,780; Wercholoz Canada Inc., 119,914; West End Motors (Fort Frances) Ltd., 105,906; West Trucking, 70,820; West-End Equipment, 51,288; Westburne Electric Supply Ltd., 147,171; Westeel Agricultural Products, 39,791; Western Engineering Service Ltd., 120,543; Western Signs and Line Painting Ltd., 78,689; J. White, 126,821; White and Knott Trucking, 60,826; White's Trucking, 62,991; Whitefish River Development Corp., 33,030; Thomas Whitehead, 31,270; Whitmell's, 174,616; Wild Leitz Canada Ltd., 118,943; Thed. Willems Excavating Ltd., 57,687; Ray William Trucking, 32,057; Ian Wilson, 35,576; S.W. Wilson, 32,350; M. Wilson Equipment Inc., 46,919; Wiltsie Truck Bodies Ltd., 56,525; Windsor Paving Co. Ltd., 109,893; Winkler Filion & Wakely, 115,594; Winkler Lighting Co., 52,431; Winslow-Gerolamy Motors Ltd., 77,451; R.E. Winter & Associates Ltd., 306,129; Winter Summer Maintenance Ltd., 60,012; John Wlad & Sons Construction Ltd., 160,177; Wong's Camera Wholesale, 30,111; Woodbine Truck Centre Ltd., 46,086; Woods Gordon, 254,392; Don Woods Fuels Ltd., 79,195; Work Wear Corporation of Canada, 44,092; World of Software, 60,222; World Weatherwatch, 193,647; Wraymar Construction & Rental, 48,942; Wright Line, 39,057; Wunnumin Lake Band, 53,483; Wyllie & Ufnal Consultants Ltd., 566,342;

Xerox Canada Inc., 695,667;

Yarzab Brothers Ltd., 32,895; D.D. Young, 54,365; Young Landscaping & Snowplowing Inc., 36,997; Dave Zeppa, 37,181;

558530 Ontario Ltd., 42,832; Accounts under \$30,000 - \$37,431,665.

Materials and Supplies — Municipal Payments (\$39,738,058):

Town of Alliston, 42,386; Town of Almonte, 43,338; Town of Amherstburg, 540,768; Townships of Anson, Hindon & Minden, 403,486; Township of Atikokan, 37,786; Town of Aurora, 141,814; Town of Aylmer, 32,887; Township of Baldwin, 139,012; Village of Bancroft, 870,042; United Townships of Bangor, Wicklow and McClure, 651,542; City of Barrie, 409,410; Town of Belle River, 182,288; Town of Blenheim, 76,749; Town of Blind River, 203,592; Town of Bradford, 210,246; City of Brampton, 620,435; City of Brantford, 274,032; Township of Brantford, 90,424; Town of Brighton, 63,481; City of Brockville, 43,126; City of Burlington, 212,427; Township of Calvin, 487,755; Town of Carleton Place, 537,936; City of St. Catherines, 52,223; City of Chatham, 784,022; Town of Cobalt, 746,473; Town of Cobourg, 330,812; Town of Cochrane, 189,521; Village of Coldwater, 79,328; Town of Collingwood, 87,595; City of Cornwall, 90,438; Township of Delhi, 55,260; Town of Dryden, 118,441; Town of Dunnville, 516,682; Regional Municipality of Durham, 194,923; Township of Dymond, 326,700; Municipality of Dysart et al., 672,234; Township of East Zorra-Tavistock, 328,275; Village of Eaganville, 86,582; Town of Elliot Lake, 42,150; Town of Espanola, 58,660; Town of Fergus, 194,618; Town of Fort Frances, 431,666; Gananoque Town of, 50,405; Town of Geraldton, 108,852; Town of Goderich, 327,275; City of Guelph, 373,095; Town of Haileybury, 386,305; Town of Haldimand, 101,487; Town of Halton Hills, 40,698; Regional Municipality of Hamilton-Wentworth, 101,043; Town of Hanover, 109,380; Township of Harris, 631,127; Town of Hawkesbury, 216,146; Town of Hearst, 206,778; Township of Himsworth South, 201,159; Township of Hornepayne, 69,296; Township of Ignace, 148,011; Town of Ingersoll, 574,427; Town of Iroquois Falls, 30,885; Town of Kapuskasing, 1,277,297; Town of Kenora, 113,034; Town of Kincardine, 358,464; City of Kingston, 858,851; Town of Kirkland Lake, 100,066; City of Kitchener, 193,485; Town of Learnington, 467,368; Town of Lindsay, 446,982; Town of Listowel, 213,424; City of London, 200,845; Village of Lucknow, 39,812; Manitoulin East Air, 312,772; Township of Manitouwadge, 63,741; Township of Marathon, 30,359; Town of Markham, 222,860; Village of Marmora, 134,280; Township of McDougall, 440,419; Town of Milton, 903,700; City of Mississauga, 275,932; Town of Mitchell, 205,735; Town of Mount Forest, 95,968; City of Nanticoke, 62,018; Town of Napanee, 541,841; Town of New Liskeard, 160,812; Regional Municipality of Niagara, 90,969; Township of Niarn, 167,089; City of North Bay, 34,916; Township of North Dorchester, 39,315; City of North York, 94,325; Town of Oakville, 312,168; Village of Omemee, 47,911; Town of Orangeville, 48,328; City of Orillia, 303,483; City of Ottawa, 482,178; Regional Municipality of Ottawa-Carleton, 617,250; City of Owen Sound, 39,411; Town of Parry Sound, 141,931; Regional Municipality of

Peel, 398,585; Town of Pelham, 30,844; Town of Perth, 91,592; City of Peterborough, 400,856; Town of Petrolia, 41,391; Town of Picton, 55,256; Town of Port Hope, 998,226; Village of Port Stanley, 332,712; Town of Powassan, 96,784; Town of Prescott, 48,674; County of Renfrew, 68,424; Town of Renfrew, 446,894; Town of Richmond Hill, 207,625; Town of Ridgetown, 93,520; Township of Russell, 50,248; Township of Sandwich West, 35,858; City of Sault Ste Marie, 559,277; City of Scarborough, 97,478; Town of Seaforth, 153,154; Town of Simcoe, 268,925; Town of Sioux Lookout, 109,670; Town of Smith Falls, 422,400; Town of Smooth Rock Falls, 447,938; Village of South River, 417,616; City of Stratford, 971;926; Town of Strathroy, 48,614; Regional Municipality of Sudbury, 65,971; Village of Thamesville, 52,165; Village of Thedford, 729,062; City of St. Thomas, 31,150; Town of Thornbury, 90,422; City of Thunder Bay, 233,153; Town of Tillsonburg, 41,441; City of Timmins, 163,476; Municipality of Metropolitan Toronto, 333,850; City of Trenton, 249,927; Township of Uxbridge, 241,904; Town of Vaughan, 50,984; County of Victoria, 53,072; Town of Wallaceburg, 807,876; Town of Wasaga Beach, 122,459; Regional Municipality of Sudary, 1829,830; Town of Wingham, 93,725; Village of Woodville, 70,534; Regional Municipality of York, 44,861; Accounts under \$30,000 — \$1,621,146.

Materials and Supplies — Utilities (\$7,923,310):

Brampton Hydro, 431,788; Brantford P.U.C., 31,897; Burlington Hydro Electric Commission, 81,595; Canadian Niagara Power Co. Ltd., 37,758; Cochrane P.U.C., 30,256; Consumers Gas, 117,333; Esso Petroleum Canada, 141,603; Etobicoke Hydro, 285,071; Gloucester Hydro, 156,085; Great Lakes Power Ltd., 42,872; Hamilton Hydro; 84,587; ICG Liquid Gas Ltd., 69,537; ICG Utilities Ltd., 361,584; Kingston P.U.C., 63,641; Kitchener-Wilmot Hydro, 78,380; Leuenberger Air Service Ltd., 33,432; MGS Propane, 43,775; Markham Hydro, 31,962; Mississauga Hydro, 288,307; Niagara Falls Hydro, 71,908; North Bay Hydro, 87,984; North York Hydro, 249,338; Northland Petroleum Ltd., 181,574; Oakville Hydro, 61,315; Ontario Hydro, 2,532,306; Ontario Northland, 74,468; Ottawa Hydro, 141,929; Petro Canada Products Inc., 265,661; Pickering Hydro, 37,716; Richmond Hill Hydro, 31,020; St. Catherines Hydro, 59,315; Scarborough P.U.C., 163,877; Shell Canada Ltd., 53,108; Stoney Creek Hydro, 46,405; Stratford P.U.C., 35,725; Superior Propane Inc., 80,958; Thorold Hydro Elect., 190,522; Union Gas, 182,161; Vaughan Hydro, 78,666; Welland Hydro, 42,866; Windsor P.U.C., 93,214; Accounts under \$30,000 - \$749,810.

Contracts (\$262,676,577):

Ambro Materials & Construction Ltd., 21,933,039; G.A. Armstrong Company Ltd., 1,156,670; Arnott Construction Ltd., 143,435; Atlas Construction Ltd., 210,329; S. Bates Construction Ltd., 1,622,161; K.J. Beamish Construction Company Ltd., 5,451,965; Bot Construction Ltd., 25,285,978; Louis W. Bray Construction Ltd., 1,094,226; Bridgecon Construction Ltd., 659,870; Bruell Contracting Limited, 137,383; Bruno's Contracting Ltd., 2,256,549; Camaro Enterprises Ltd., 870,719; Capital Paving Ltd., 1,192,664; Carman Contracting Inc., 542,464; Cayuga Materials & Construction Ltd., 1,553,175; Cecchetto & Sons Ltd., 3,003,513; Clara Industrial Contracting, 857,389; Hugh Cole Construction Ltd., 215,958; Conrad Painting Ltd., 153,471; A.G. Cook Ltd., 3,890,426; Cornell Construction Ltd., 243,620; Countryside Farms Ltd., 578,700; Cox Construction Ltd., 3,597,652; G.E. Crandell Construction Ltd., 2,127,819; Cruickshank Construction Ltd., 3,222,477; Dagmar Construction Ltd., 2,953,055; William Day Construction Ltd., 121,533; Denjoin Construction Ltd., 4,881;350; Dibblee Construction Ltd., 4,412,689; James Dick Construction Ltd., 999,515; Dilsa Construction, 35,551; Dufferin Construction Company Ltd., 14,150,844; M.R. Dunn Contractor Ltd., 5,096,353; Evans Contracting Ltd., 351,331; Facca Construction Company Ltd., 652,285; Fowler Construction Ltd., 6,119,383; O.J. Gaffney Ltd., 2,227,391; Gazzola Paving Ltd., 739,336; General Chemical Canada Ltd., 824,585; George Campbell Co. Ltd., 450,000; George Radford Construction Ltd., 179,184; Gerald Finaly Construction Ltd., 134,973; G.N.X. Inc. Gest Network Xpertise Ltd., 3,333,252; Bent Gilbertson Enterprises Ltd., 203,570; Graham Bros Construction Ltd., 6,492,285; J.M. Grant Construction Ltd., 3,376,512; Archy Greco Paving Ltd., 130,241; O.E. Hamlyn Drillers Ltd., 60,297; Hard Rock Paving Co. Ltd., 96,824; Harnden & King Construction Co. Ltd., 4,639,512; Harrison Muir Ltd., 716,968; C.H. Heist Ltd., 2,385,548; B. Hendricksen Construction Ltd., 798,397; Hoey and McMillan Ltd., 416,299; Huntington Aggregates, 152,646; Huron Construction Ltd., 4,532,528; Janco Engineering Ltd., 164,823; King Paving & Materials Ltd., 8,497,281; J.F. Kitching & Son Ltd., 242,951; M.J. Labelle Co. Ltd., 2,538,342; W.D. LaFlamme Ltd., 5,603,631; Lakh Construction Corp., 246,102;' Ledcor Industries Ltd., 7,092,888; T.E. Leroux Contracting Ltd., 712,826; J. & P. Leveque Brothers Ltd., 872,156; Looby Construction Ltd., 3,372,069; Macklaim Construction Ltd., 867,819; Magnetawan Crushing Ltd., 151,258; Man-Co Construction Ltd., 961,767; H.J. McFarland Construction Co. Ltd., 706,426; McKean Quarries Ltd., 769,562; McLean Taylor Construction Ltd., 611,662; Miller Paving Ltd., 4,020,139; MSO Construction Ltd., 1,554,826; H. Munro Construction Ltd., 1,099,860; James Murry Construction Ltd., 174,468; A. Newbigging Aggregates Ltd., 165,837; Norjohn Contracting Ltd., 383,305; Owen King Limited, 377,790; Guido Padovani Painting Contractors Ltd., 78,839; Pave Al Limited and Orlando Corporation, 4,787,920; Pavex Canada Limited, 332,745; Pitts Engineering Construction Ltd., 1,853,303;

G.H. Poulin Contracting Ltd., 4,234,094; Powell (Richmond) Hill Contracting Ltd., 1,309,188; M. Rainone Trucking & Construction Ltd., 184,361; R.O. — Von Construction Ltd., 1,344,283; Robert J. Bourgon & Associates Ltd., 499,808; Royel Paving Ltd., 1,411,563; Russell H. Stewart Construction Company Ltd., 400,210; Saugeen Road Spraying Company Ltd., 126,585; Seal-Top Paving & Construction Ltd., 816,933; E & E Seegmiller Ltd., 9,139,607; Selton Engineering Construction Inc., 1,041,084; Smiths Construction Co. Ltd., 4,083,102; Sonterlan Construction Corporation, 83,093; Stacey Electric Company Limited, 3,619,649; Steed & Evans Ltd., 236,546; Towland-Hewitson Construction Ltd., 4,683;557; D.J. Venasse Construction Ltd., 459,774; VTC Industrial Coating Ltd., 58,951; Warren Bitulithic Ltd., 6,020,673; Wholesale Forest Products Ltd., 194,425; George Wimpey Canada Ltd., 5,244,291; 255328 Ontario Limited, 1,106,823; 383941 Ontario Ltd., 188,714; 558530 Ontario Ltd., 317,399; 640788 Ontario Limited, 646,513; Accounts under \$30,000 — \$156,071.

Property Payments (\$6,854,833):

Alset Construction Ltd., 210,580; Arnost Wagner & Olga Wagher, 63,832; Atlin Goldenberg, 30,414; Barnes Sammon Naftel, 124,572; Borden & Elliot, 170,976; Leslie Boyd & Margaret Elizabeth Boyd, 39,825; Jeanne Brisebois, 510,288; Canadian Imperial Bank, 636,250; Chadbourn William & Dora, 55,956; CIBC Mortgage Corporation, 76,594; Assunta Dispagnale, 107,150; Eat'n Putt Limited, 666,183; Fag Bearings Ltd., 200,000; Mary Gertrude Fenwick, 270,964; City of Hamilton, 31,826; Cliffton Glen Jones, 70,718; JNS Developments, 172,313; Kathleen Mary Gouett, 41,400; Melbourne Ray Morton, 75,544; Money Merchant Inc., 30,500; Theo Nibourg, 62,500; Ontario Hydro, 31,940; Orland Corporation, 49,934; Partition Holdings Ltd., 42,136; Pollidor Holdings Ltd., 142,198; Margaret Mary Price, 756,500; Stone & Wellington Inc., 120,000; Texaco Canada Inc., 112,084; Aileen Adella Wagar, 56,130; Weir & Foulds, 86,112; City of Windsor, 86,606; Accounts under \$30,000 — \$1,570,455.

Grants, Subsidies, etc., (\$916,263,442):

Toronto Area Transit Operating Authority, \$154,307,500.

- Susidies Counties (\$90,598,200):
 - Brant, 1,529,300; Bruce, 2,962,000; Dufferin, 1,254,600; Elgin, 5,570,800; Essex, 2,756,200; Frontenac, 2,660,500; Grey, 4,727,800; Haliburton, 2,598,800; Hastings, 3,733,400; Huron, 4,402,700; Kent, 2,852,600; Lambton, 2,236,000; Lanark, 2,847,000; Leeds & Grenville, 3,806,400; Lennox & Addington, 2,012,600; Middlesex, 4,132,000; Northumberland, 2,239,400; Oxford, 2,995,800; Perth, 2,297,600; Peterborough, 3,421,200; Prescott & Russell, 3,585,500; Prince Edward, 1,800,800; Renfrew, 3,296,100; Simcoe, 2,952,600; Stormont Dundas & Glengarry, 5,500,900; Victoria, 4,053,300; Wellington, 5,158,800; York, 3,213,500;
 - Subsidies Township Roads and Indian Reserves (\$147,353,104):
 - Adelaide, 145,700; Adjala, 317,400; Admaston, 324,900; Adolphustown, 42,200; Airy, 52,600; Albemarle, 298,700; Alberton, 39,400; Aldborough, 374,000; Alfred, 333,400; Alice & Fraser, 600,100; Alnwick, 98,700; Amabel, 788,800; Amaranth, 423,300; Ameliasburgh, 215,600; Amherst Island, 934,046; Anderdon, 221,800; Anson Hinden & Minden, 226,000; Archipelago, 250,000; Armour, 263,900; Armstrong, 103,000; Arran, 407,000; Artemesia, 427,100; Arthur, 301,700; Ashfield, 395,000; Asphodel, 241,000; Assiginack, 151,400; Athol, 75,100; Atikokan, 438,400; Atwood, 183,700; Augusta, 351,200;
 - Bagot & Blythfield, 326,000; Baldwin, 95,400; Bangor Wicklow & McLure, 363,700; Barclay, 48,800;
 Barrie, 123,800; Barrie Island, 33,000; Bastard & Burgess, 272,500; Bathurst, 368,200; Bayham, 300,000; Beckwith, 255,600; Bedford, 289,400; Belmont & Methuen, 262,200; Bentinck, 360,500;
 Bexley, 84,200; Biddulph, 208,800; Billings, 93,500; Black River Matheson, 1,046,100; Blandford-Blenheim, 728,600; Blanshard, 149,100; Blue, 53,400; Bonfield, 274,100; Bosanquet, 301,600; Brant, 1,061,700; Brantford, 417,900; Brethour, 90,200; Brighton, 244,800; Brock, 982,600; Bromley, 287,500; Brooke, 349,000; Brougham, 97,600; Bruce, 544,900; Brudenell & Lyndoch, 192,100; Burford, 444,100; Burleigh & Anstruther, 115,100; Burpee, 36,000;
 - Caldwell, 717,300; Caledonia, 327,500; Calvin, 131,600; Cambridge, 389,000; Camden, 259,800; Camden East, 513,700; Cape Croker Indian Reserve, 118,500; Caradoc, 391,800; Caradoc Indian Reserve, 87,500; Carden, 142,800; Cardiff, 124,400; Carling, 140,800; Carlow, 181,200; Carnarvon, 183,700; Carrick, 485,200; Casey, 228,300; Casimir Jennings & Appleby, 133,900; Cavan, 368,300; Chamberlain, 215,700; Chandos, 167,600; Chapleau, 142,000; Chapman, 106,900; Chapple, 454,700; Charlottenburgh, 756,700; Chatham, 321,000; Chisholm, 231,400; Christian Island Indian Reserve, 54,600; Christie, 86,800; Clarence, 593,700; Claredon & Miller, 160,300; Colborne, 156,000; Colchester North, 184,200; Colchester South, 246,100; Coleman, 110,950; Collingwood, 388,400; Conmee, 163,900; Cornwall Island Indian Reserve, 300,000; Cornwall, 243,407, Cosby Mason &

Martland, 122,300; Cramahe, 519,200; Culross, 298,500; Cumberland, 1,258,400;

- Dack, 99,800; Dalton, 94,400; Darling, 178,900; Dawn, 357,600; Day & Bright, 77,000; Deep River, 61,100; Delaware, 168,700; Delhi, 824,900; Denbigh Abinger & Ashby, 164,600; Derby, 221,400; Dokis Indian Reserve, 151,300; Dorion, 127,600; Douro, 190,800; Dover, 409,800; Downie, 327,300; Drummond, 239,000; Dummer, 175,700; Dungannon, 177,800; Dunwich, 316,300; Dymond, 172,785; Dysart et al., 938,800;
- East Ferris, 281,200; East Garafraxa, 462,800; East Hawkesbury, 632,000; East Luther, 389,100; East Wawanosh, 191,900; East Williams, 142,500; East York, 1,291,800; East Zorra-Tavistock, 528,900; Eastnor, 334,000; Edwardsburgh, 273,000; Egremont, 506,400; Ekfrid, 296,300; Elderslie, 431,700; Eldon, 487,100; Elizabethtown, 515,800; Ellice, 259,400; Elma, 447,000; Elzevir & Grimsthorpe, 197,400; Emily, 353,800; Emo, 220,500; Enniskillen, 449,200; Ennismore, 239,500; Eramosa, 243,100; Erin, 455,800; Ernestown, 387,809; Essa, 434,600; Euphemia, 326,000; Euphrasia, 439,600; Evanturel, 78,300;
- Faraday, 184,200; Fauquier-Strickland, 192,600; Fenelon, 363,700; Field, 120,300; Finch, 278,600; Flos, 434,800; Foley, 134,700; Front of Escott, 99,300; Front of Leeds & Lansdowne, 203,800; Front of Yonge, 141,400; Fullarton, 193,900;
- Galway & Cavendish, 209,900; Garden River Indian Reserve, 60,000; Georgian Bay, 162,700; Gillies, 172,400; Glackmeyer, 210,900; Glamorgan, 144,900; Glanbrook, 389,000; Glenelg, 424,200; Goderich, 236,200; Golden, 179,500; Gordon & Allan West, 36,600; Gordon, 39,300; Gosfield North, 213,600; Gosfield South, 188,900; Goulbourn, 519,500; Grattan, 232,400; Greenock, 320,500; Grey, 410,400; Griffith & Matawatchan, 140,700; Gros Cap Indian Reserve, 59,300; Guelph, 95,900;
- Hagar, 466,200; Hagarty & Richards, 367,800; Hagerman, 56,800; Haldimand, 650,700; Hallowell, 136,500;
 Hamilton, 585,600; Harley, 175,700; Harris, 51,100; Harvey, 251,200; Harwich, 489,200; Hay, 220,000; Head Clara & Maria, 50,300; Herschel, 364,000; Hibbert, 214,100; Hilliard, 149,100; Hillier, 126,900; Hilton, 53,000; Hinchinbrooke, 290,600; Holland, 550,800; Hope, 403,000; Hornepayne, 119,100; Horton, 223,300; Howard, 231,800; Howe Island, 180,100; Howick, 491,000; Howland, 469,400; Hudson, 117,600; Hullett, 263,600; Humphrey, 127,400; Hungerford, 592,000; Huntingdon, 271,600; Huron, 461,700;
- Ignace, 58,100; Innisfil, 640,000;
- Jaffray & Melick, 405, 367; Jocelyn, 75, 800; Johnson, 173, 800; Joly, 50, 400;
- Kaladar Anglesea and Effingham, 193,400; Kearney, 196,000; Kennebec, 246,500; Kenyon, 471,400;
 Keppel, 472,200; Kerns, 1,103,800; Kettle Point Indian Reserve, 169,000; Kincardine, 481,300; King, 637,000; Kingston, 809,970; Kinloss, 347,500; Kitley, 205,300;
- Laird, 223,500; Lake of Bays, 350,700; Lanark, 308,200; Lancaster, 280,500; Larder Lake, 113,700; La Vallee, 432,800; Lavant et al., 565,900; Laxton Digby & Longford, 73,100; Limerick, 63,000; Lindsay, 213,200; Lobo, 405,100; Lochiel, 404,400; Logan, 221,000; London, 507,000; Longueuil, 51,500; Loughborough, 262,300; Lutterworth, 94,800;
- MacDonald Meredith et al., 143,900; Machar, 168,700; Machin, 201,200; Madoc, 353,700; Maidstone, 290,400; Malahide, 380,700; Malden, 208,600; Manitouwadge, 107,600; Manvers, 357,300; Mara, 531,700; Marathon, 429,800; Mariposa, 524,900; Marmora & Lake, 290,600; Maryborough, 238,000; Matachewan, 41,900; Matchedash, 100,500; Matilda, 501,400; Mattice Val Cote, 342,000; Mayo, 129,900; McCrosson & Tovell, 78,800; McDougall, 163,300; McGarry, 121,800; McGillivray, 252,400; McKellar, 110,000; McKillop, 311,800; McMurrich, 172,500; McNab, 391,000; Medonte, 486,200; Melancthon, 399,300; Mersea, 256,200; Metcalfe, 110,700; Michipicoten, 206,000; Minto, 351,300; Mosissauga Indian Reserve, 55,200; Monmouth, 126,600; Mono, 351,000; Montague, 296,100; Montragle, 262,000; Morson, 30,500; Mosa, 201,000; Mourtain, 389,300; Mulmur, 530,000; Murray, 440,200; Muskoka Lakes, 714,000;
- Nairn, 83,900; Neebing, 315,000; New Credit Indian Reserve, 114,400; Nichol, 164,300; Nipigon, 170,000; Nipissing, 334,200; Nipissing Indian Reserve, 52,500; Norfolk, 1,052,500; Normanby, 726,800; North Algona, 57,700; North Burgess, 139,800; North Crosby, 153,300; North Dorchester, 400,200; North Dumfries, 257,600; North Easthope, 178,700; North Elmsley, 161,200; North Fredericksburgh, 96,700; North Himsworth, 214,300; North Marysburgh, 48,500; North Monaghan, 95,900; North Plantagenet, 432,800; Norwich, 510,300; Nottawasaga, 611,000;
- O'Connor, 221,400; Oakland, 59,600; Olden, 297,400; Oliver, 320,500; Oneida Indian Reserve, 148,500;
 Onondaga, 138,100; Opasatika, 91,000; Ops, 288,100; Orford, 181,100; Orillia, 718,500; Oro, 586,100;
 Osgoode, 995,300; Osnabruck, 340,000; Oso, 325,700; Osprey, 421,700; Otonabee, 403,900; Oxford-on-Rideau, 319,300;
- Paipoonge, 225,600; Pakenham, 243,400; Palmerston et al., 138,900; Papineau, 153,400; Parry Island Indian Reserve, 87,500; Parry Sound, 94,700; Peel, 280,200; Pelee, 973,000; Pembroke, 39,800; Penetanguishene, 104,100; Percy, 396,500; Perry, 572,800; Petawawa, 141,700; Pilkington, 139,800; Pittsburgh, 251,100; Plummer Additional, 309,300; Plympton, 496,300; Portland, 338,100; Prince,

44,000; Proton, 497,000; Puslinch, 237,700;

- Radcliffe, 175,200; Raglan, 156,100; Raleigh, 374,700; Rama 181,100; Ramsay, 624,400; Ratter & Dunnet, 152,900; Rawdon, 492,600; Rear of Leeds & Landsdowne, 210,900; Rear of Yonge & Escott, 128,800; Red Lake, 588,100; Redrock, 80,100; Remney, 61,000; Richmond, 267,800; Rideau, 490,500; Rochester, 152,000; Rolph Buchanan et al., 118,300; Romney, 104,700; Ross, 271,800; Roxborough, 343,100; Russell, 543,800; Ryerson, 149,000;
- St. Vincent, 498,700; St. Joseph, 128,900; Sandfield, 47,400; Sandwich South, 208,500; Sandwich East, 613,714; Sarawak, 316,600; Sarnia, 389,000; Saugeen, 649,800; Schreiber, 63,100; Scugog, 907,680; Sebastopol, 166,500; Seymour, 424,600; Shedden, 137,600; Sheffield, 203,100; Sherborne et al., 68,800; Sherwood Jones & Burns, 221,400; Shuniah, 261,900; Sidney, 515,500; Sioux Narrows, 39,800; Six Nations Indian Reserve, 430,400; Smith, 348,000; Snowdon, 81,100; Sombra, 665,600; Somerville, 148,100; Sophiasburgh, 226,500; South Algona, 152,700; South Crosby, 132,800; South Dorchester, 202,100; South Dumfries, 255,200; South Easthope, 181,900; South Elmsley, 109,800; South Frederickburgh, 66,300; South Gower, 74,900; South Himsworth, 778,900; South Marysburgh, 104,000; South Monaghan, 75,200; South Plantagenet, 596,800; South Sherbrooke, 107,500; South West Oxford, 752,500; Southey, 206,000; Stephen, 264,700; Storrington, 248,100; Strong, 218,600; Sullivan, 510,400; Sunnidale, 398,000; Sydenham, 615,300;
- Tarbutt & Tarbutt Additional, 157,000; Tay, 562,000; Tecumseth, 441,600; Tehkummah, 223,300; Temagami, 66,800; Terrace Bay, 79,400; Thessalon, 252,200; Thompson, 54,000; Thurlow, 121,400; Tilbury East, 383,500; Tilbury North, 210,100; Tilbury West, 104,600; Tiny, 563,100; Tosorontio, 236,900; Tuckersmith, 361,600; Tudor & Cashel, 177,500; Turnberry, 177,300; Tyendinaga Indian Reserve, 586,500;

Usborne, 225,500; Uxbridge, 818,700;

- Val Rita-Harty, 261,800; Verulam, 350,300; Vespra, 363,900;
- Wainfleet, 431,800; Wallace, 188,400; Walpole Island Indian Reserve, 339,900; Warwick, 255,000;
 Wellesley, 387,300; West Bay Indian Reserve, 61,500; West Carleton, 885,300; West Garafraxa, 325,100; West Gwillimbury, 406,900; West Hawkesbury, 288,900; West Lincoln, 1,151,900; West Luther, 214,800; West Nissouri, 213,900; West Wawanosh, 260,600; West Williams, 128,000; West-Carleton, 602,000; Westmeath, 745,700; Whitefish River Indian Reserve, 49,500; Wikwemikong Indian Reserve, 161,000; Wilberforce, 309,500; Williamsburg, 267,800; Wilmot, 453,000; Winchester, 284,400; Wolfe Island, 265,900; Wolford, 171,900; Wallaston, 176,100; Woolwich, 758,000; Worthington, 30,700;

Yarmouth, 359,000;

Zone, 75,500; Zorra, 787,700; Accounts under \$30,000 — \$524,076.

- Subsidies Regional Government (\$177,647,556):
 - Durham, 8,734,300; Haldimand Norfolk, 4,865,700; Halton, 2,891,400; Hamilton-Wentworth, 29,876,812;
 Muskoka, 4,394,900; Niagara, 9,861,300; Ottawa-Carleton, 88,876,966; Peel, 6,414,278; Sudbury, 7,579,700; Waterloo, 8,718,500; York, 5,433,700;
- Subsidies Cities, Towns, Boroughs, etc. (\$500,664,582):

Metropolitan Toronto, 222,437,784;

- Ajax, 1,162,832; Alexandria, 140,500; Alfred, 39,800; Alliston, 152,000; Almonte, 292,600; Alvinston, 42,600; Amherstburgh, 267,200; Ancaster, 627,000; Arnprior, 372,200; Arthur, 57,800; Aurora, 733,615; Aylmer, 142,300;
- Bancroft, 114,000; Barrie, 2,812,783; Barry's Bay, 80,800; Bath, 34,800; Bayfield, 115,200; Beeton, 81,000;
 Belle River, 152,300; Belleville, 2,229,757; Blenheim, 126,500; Blind River, 152,400; Blyth, 36,100;
 Bobcaygeon, 92,000; Bothwell, 46,300; Bracebridge, 698,500; Bradford, 341,200; Brampton, 6,707,763;
 Brantford, 3,468,051; Brighton, 121,400; Brockville, 894,316; Brussels, 38,300; Burk's Falls, 57,800;
 Burlington, 6,099,156;
- Cache Bay, 40,700; Caledon, 2,045,700; Cambridge, 2,551,504; Campbellford, 260,900; Capreol, 149,500;
 Cardinal, 126,500; Carleton Place, 292,400; Casselman, 66,400; Chalk River, 117,300; Chatham, 1,714,061;
 Chesley, 94,000; Chesterville, 87,200; Clearwater, 76,426; Clinton, 145,400; Cobalt, 61,634; Cobourg, 495,510; Cochrane, 199,200; Colborne, 187,300; Coldwater, 52,000; Collingwood, 600,257; Cookstown, 120,000; Cornwall, 2,751,495; Creemore, 59,100;
- Deep River, 79,400; Deseronto, 91,900; Dresden, 85,000; Dryden, 597,866; Dundalk, 52,800; Dundas, 724,000; Dunnville, 485,500; Durham, 115,900; Dutton, 34,800;

East Gwillimbury, 727,000; East York, 998,700; Eaganville, 69,400; Elliot Lake, 709,812; Elora, 132,500; Englehart, 67,800; Erin, 62,800; Espanola, 414,611; Essex, 330,300; Etobicoke, 7,968,000; Exeter, 134,500; Fenelon Falls, 48,200; Fergus, 241,100; Flamborough, 922,700; Flesherton, 32,500; Forest, 108,300; Fort Erie,

1,317,990; Fort Frances, 463,640; Frankford, 75,800;

- Gananoque, 290,500; Georgina, 1,180,900; Geraldton, 164,500; Glencoe, 69,400; Gloucester, 1,890,200; Goderich, 388,100; Gore Bay, 53,100; Grand Bend, 40,800; Grand Valley, 37,200; Gravenhurst, 589,600; Grimsby, 671,500; Guelph, 3,390,652;
- Haileybury, 483,454; Haldimand, 972,200; Halton Hills, 1,418,014; Hamilton, 5,720,000; Hanover, 269,144; Harriston, 58,300; Harrow, 71,600; Hastings, 78,800; Hawkesbury, 369,400; Hearst, 485,100; Hensall, 34,800; Huntsville, 1,186,000;

Ingersoll, 609,200; Iron Bridge, 93,300; Iroquois, 94,100; Iroquois Falls, 368,600;

- Kanata, 748,800; Kapuskasing, 1,045,000; Keewatin, 138,400; Kemptville, 85,700; Kenora, 512,572; Kincardine, 359,000; Kingston, 3,147,694; Kingsville, 394,800; Kirkland Lake, 819,700; Kitchener, 5,752,327;
- L'orignal, 124,300; Lakefield, 70,300; Lanark, 73,100; Lancaster, 34,200; Leamington, 429,083; Lincoln, 705,200; Lindsay, 654,150; Lion's Head, 42,500; Listowel, 172,500; Little Current, 75,000; London, 14,962,392; Longlac, 35,700; Lucan, 63,400; Lucknow, 78,200;
- Madoc, 50,800; Markdale, 53,300; Markham, 3,871,568; Marmora, 45,800; Massey, 154,800; Mattawa, 103,400;
 Maxville, 30,300; Meaford, 171,800; Merrickville, 39,700; Midland, 563,010; Mildmay, 54,000; Millbrook, 39,000; Milton, 1,616,932; Milverton, 53,400; Mississauga, 18,250,601; Mitchell, 131,300; Morrisburg, 134,600; Mount Forest, 215,400;
- Nanticoke, 1,077,900; Napanee, 196,800; Nepean, 2,415,900; Neustadt, 33,800; New Liskeard, 392,340;
 Newcastle, 2,057,445; Newmarket, 990,177; Niagara Falls, 3,300,776; Niagara on The Lake, 648,900;
 Nickel Centre, 657,450; North Bay, 3,418,125; North York, 10,894,000; Norwood, 35,700;
- Oakville, 5,821,022; Onaping Falls, 257,000; Orangeville, 598,400; Orillia, 961,767; Oshawa, 4,548,271; Ottawa, 8,064,600; Owen Sound, 1,191,204;
- Paisley, 72,500; Palmerston, 62,800; Paris, 464,018; Parkhill, 105,400; Parry Sound, 187,700; Pelham, 494,000;
 Pembroke, 578,595; Penetanguishene, 242,900; Perth, 264,100; Petawawa, 123,700; Peterborough, 4,884,929; Petrolia, 282,400; Pickering, 2,185,473; Picton Town, 108,900; Plantagenet, 32,700; Point Edward, 173,045; Port Burwell, 36,000; Port Colborne, 878,300; Port Elgin, 236,500; Port Hope, 486,523; Port McNicoll, 105,000; Port Stanley, 77,000; Powassan, 38,700; Prescott, 157,200;
- Rainy River, 74,100; Rayside Balfour, 664,000; Renfrew, 278,244; Richmond Hill, 2,139,280; Ridgetown, 113,000; Rockcliffe Park, 115,800; Rockland Town, 196,800;
- St. Catherines, 5,252,786; St. Clair Beach, 81,000; St. Isidore de Prescott, 31,700; St. Marys, 359,400; St. Thomas, 1,600,984; Sarnia, 2,230,186; Sault Ste Marie, 5,229,706; Scarborough, 12,559,000; Seaforth, 116,900; Shelburne, 92,700; Simcoe, 618,400; Sioux Lookout, 241,800; Smiths Falls, 408,900; Smooth Rock Falls, 132,000; South River, 54,400; Southampton, 235,000; Stayner, 127,600; Stirling, 43,100; Stoney Creek, 739,200; Stratford, 1,629,342; Strathroy, 295,800; Sturgeon Falls, 290,900; Sudbury, 5,334,731; Sundridge, 56,000;
- Tecumseh, 413,700; Teeswater, 36,800; Thamesville, 90,500; Thedford, 35,000; Thessalon, 80,400; Thornbury, 97,500; Thorold, 546,279; Thunder Bay, 6,049,294; Tilbury, 233,000; Tillsonburg, 498,600; Timmins, 3,541,588; Tiverton, 50,100; Tottenham, 322,200; Trenton, 478,000; Tweed, 93,200;
- Valley East, 1,064,975; Vanier, 412,200; Vankleek Hill, 82,500; Vaughan, 2,786,385; Victoria Harbour, 67,300;

Walden, 1,084,566; Walkerton, 188,400; Wallaceburg, 369,000; Wasaga Beach, 326,500; Waterloo, 2,114,768;
Watford, 46,900; Welland, 1,660,440; Wheatley, 42,900; Whitby, 2,452,538; Whitchurch-Stouffville, 472,200; Wiarton, 72,600; Winchester, 222,700; Windsor, 10,533,769; Wingham, 70,100; Woodstock, 1,688,924; Wyoming, 77,500;

York, 2,735,000;

Accounts under \$30,000 - \$771,185.

Less: Recoveries from other Ministries and Agencies (\$111,119,878):

Agriculture & Food, 33,306; Citizenship & Culture, 44,675; Community & Social Services, 114,866; Consumer & Commercial Relations, 82,953; Education, 38,297; Energy, 560,151; Environment, 269,089; Government Services, 157,510; Health, 79,931; Industry & Trade, 60,008; Management Board of Cabinet, 69,154; Municipal Affairs, 62,971; Natural Resources, 703,420; Northern Development & Mines, 95,380,603; Skills Development, 131,890; Solicitor General, 238,345; Tourism & Recreation, 926,413; Treasury & Economics, 36,604; Other Recoveries, 12,129,692.

Statutory (\$36,972)

Minister's Salary (\$28,743)

Hon. E. Fulton		. 28,743
Parliamentary Assistant's Salary (\$8,229)		
	April 1, 1987 to September 9, 1987 September 30, 1987 to March 31, 1988	3,765 4,464

Summary of Expenditure

Voted		
Salaries and Wages	302,646,347	
Employee Benefits	58,688,965	
Travelling Expenses	14,645,869	
	1,537,955,540	
Statutory		1,913,936,721 36,972
Total Expenditure, Ministry of Transportation		\$1,913,973,693



MINISTRY OF TREASURY AND ECONOMICS

Hon. R. Nixon, Minister

DETAILS OF EXPENDITURE

Voted

Salaries and Wages (\$17,609,176)

Temporary Help Services (\$392,305):

Management Board of Cabinet, 140,773; Albian Computer Services, 53,218; Tosi Office Service Inc., 58,962; Accounts under \$30,000 - 139,352;

Employee Benefits (\$2,783,717)

Payment to the Treasurer of Ontario re: Canada Pension Plan, 204,427; Dental Plan, 92,670; Group Insurance, 41,708; Long Term Income Protection, 121,480; Ontario Health Insurance Plan, 239,825; Public Service Superannuation Fund, 901,991; Superannuation Adjustment Fund, 157,629; Supplementary Health and Hospital Fund, 99,569; Unemployment Insurance, 333,717;

Other Benefits — Attendance Gratuity, 101,813; Maternity Leave Allowance, 44,280; Severance Pay, 259,247; Voluntary Exit Opportunities, 206,382; V.D.T. Eye Examination, 465;

Workers' Compensation Board, 11,810;

Payment to other Ministries, Accounts under \$30,000 - 45,129.

Less: Recoveries from other Ministries, Accounts under \$30,000 - 78,425.

Travelling Expenses (\$285,690)

Hon. R. Nixon, 8,872; M. Mogford, 1,197; B. Smith, 4,868; L. Leonard, 7,175; L. Roozen, 9,165; G. Smyth, 6,129; Accounts under \$6,000 - 248,284

Other Payements (\$75,479,365)

Materials, Supplies, etc. (\$46,784,394):

Anderson Jacobson Canada Ltd., 94,686; Barber-Ellis, 33,739; Canada Post Corporation, 239,000; Canadian Corps of Commissionaires, 32,297; Computer System Centre, 97,359; D.P.A. Group Inc., 39,370; Data Resources Inc., 55,655; Dataline Inc., 67,628; Digital Equipment of Canada Ltd., 94,927; Entre Computer Centre, 37,829; Gemesys Limited, 35,535; Glen Jones, 49,080, Goldfarb Consultant, 115,000; GRW & Associates Ltd., 33,034; IBM Canada Ltd., 210,548; Intercity Papers Ltd., 102,315; McMillan Binch, 75,274; MCW Computers Ltd., 100,427; Ministries: Attorney General, 315,108; Culture and Communication, 36,033; Government Services, 1,866,534; Management Board of Cabinet, 111,771; Natural Resources, 39,266,911; Solicitor General, 49,608; Tourism & Recreation, 256,840; Nagol Business Enterprises, 35,800; Price Waterhouse Associates, 102,532, PSW Management Services Inc., 52,744; Receiver General for Canada, 306,616; Reff Products Ltd., 199,383; Serials Management Systems Canada Ltd., 77,855; Sidus Systems Inc., 169,440; Superior Printery, 53,938; Telecompute Integrated Systems Inc., 139,885; University of Toronto, 62,413; University of Waterloo, 71,581; Utlas International Canada Ltd., 69,636; Wharton Econometrics, 37,284; William M. Mercer Ltd., 32,712; Xerox Canada, 411,648; Accounts under \$30,000 - 2,174,925

Less: Recoveries (\$630,506):

Management Board of Cabinet, 411,001; Energy, 47,546; Government Services, 42,271; Skills Development, 39,693; Accounts Under \$30,000 - 89,995

Grants, subsidies, etc. (\$25,634,895):

Technology Fund (\$20,099,961):

University Research Incentive Fund (\$6,247,029): Ministry of Colleges and Universities, 6,247,029.

MINISTRY OF TREASURY AND ECONOMICS — Continued

 Centres of Excellence (\$13,627,932): Information Technology Research Centre, 1,360,500; Institute for Space and Terrestrial Science, 2,330,477; Manufacturing Research Corporation of Ontario, 1,715,011; Ontario Centre for Materials Research, 3,274,804; Ontario Laser and Lightwave Research Centre, 2,350,058; Telecommunications Research Institute of Ontario, 2,185,000; Waterloo Centre for Groundwater Research, 412,082. 		
Centres for Entrepreneurship (\$225,000): Ministry of Colleges and Universities, 225,000.		
Other (\$5,534,934): City of Sault Ste. Marie, 1,500,000; Conference Board of Canada, 130, Chatham, 588,000; Corporation for the Town of Parry Sound, 300,(50,000; Ministry of Culture and Communications, 437,000; Ministry Ministry of Tourism and Recreation, 159,030; Ontario Development Dunville, 33,577; Town of New Liskeard, 89,832; Town of Port Elgi 580,242; Accounts under \$30,000 - 41,000.	00; Institute for F of Natural Resour Corporation, 1,50	Policy Analysis, rces, 1,559,999; 0,000; Town of
Less: recoveries from Other Ministries, (\$1,500,000): Ministry of Northern Development and Mines, 1,500,000.		
Loans, Advances and Investments (\$3,060,076): Ontario Development Corporation, 3,060,076		
Total Other Payments		\$75,479,365
Statutory (\$4,132,989,044)		
Minister's Salary (\$28,743)		
Hon. R. Nixon		28,743
Parliamentary Assistant's Salary (\$4,488)		
C. Polsinell	1988	4,488
Interest on Debt for Provincial Purposes (\$3,771,269,7	36)	
Interest on Ontario Securities		
Public Issues	94 (00 907	
Provincial Issues to Public Discount on Treasury Bills	84,609,807 54,949,500	139,559,307
Non-Public Issues		
Canada Pension Plan Investment Fund	1,527,556,722	
Teachers' Superannuation Fund	1,151,405,340	
Ontario Municipal Employees Retirement Fund	117,250,592	
Canada Mortgage and Housing Corporation	27,252,102	
Federal-Provincial Winter Capital Works	2,575,294	
The Municipal Works Assistance Act	731,046	
Federal-Provincial Employment Loans	600,463	
Federal-Provincial Special Development Loans	86,958	
Shoreline Property Assistance Program	9,424	2,827,467,941
Interest on Public Service Superannuation Fund	515,668,033	
Interest on Superannuation Adjustment Fund	187,833,689	
Interest on Province of Ontario Savings Deposits		
	78 387 987	
Other Interest, exchange Discouth and Commission	78,382,982	
Other Interest, Exchange Discount and Commission: Ministry of the Environment Sinking Fund for Recovery of Cost of	78,382,982	
Ministry of the Environment Sinking Fund for Recovery of Cost of Capital Assets	4,009,150	

MINISTRY OF TREASURY AND ECONOMICS - Continued

	\$3,771,269,736
Premium on Purchase of U.S. Funds	9 22,357,784
Deputy Ministers Benefit Act	55
Provincial Judges Benefit Act	03
Ontario Provincial Police Fund	32
Property Deposit Trust Fund	0
Ontario Agricultural Museum Trust Fund 4,22	24
Bank commission	28
Banking service charges	06
General Administration expenses	4
Foreign Exchange	3)
Interest on bank overdrafts	.9
Interest on the Legislative Assembly Retirement Allowances Account 3,997,69	3
Ontario Heritage Foundation	5
Waste Disposal Sites Trust Fund	17
Ontario Police College Library Trust Fund	5
Land Titles Assurance Fund	0
Waste Well Disposal Security Fund	4
Queen Elizabeth II Ontario Scholarship Fund	.7
Bequests and Scholarships 155,42	28
The Fund for Milk and Cream Producers 142,28	57
Terry Fox Research Fund	
Personal Property Security Assurance Fund	
and Contingencies	2
Ministry of the Environment Reserve Fund for Renewal, Replacements,	1
Motor Vehicle Accident Claims Fund	
The Pits and Quarries Control Act	15

\$3,771,269,736

Pension and Related Adjustment Funds (\$334,470,812) **Public Service Superannuation Fund** Allowances, Lump Sum Payments, Refunds, etc. (\$206,313,682)

Allowances: Superannuates, Beneficiaries and Annuitants Less: Recoveries from Ministry of Government Services	241,210,590 57,044,465	184,166,125	
Refunds of Contributions to former contributors			
(P.S.S.A., Section 17)	17,261,615		
Transfers to other Superannuation Funds			
(P.S.S.A., Section 29)	2,880,476		
Retirement/disability/death payments for former contributors			
(P.S.S.A., Section 18)	1,635,782		
Transfers to Teachers' Superannuation Fund			
(P.S.S.A., Section 27(5))	0		
Residual death refunds to personal representatives of			
superannuates (P.S.S.A., Section 19)	235,506		
Death refunds to personal representatives/survivors			
(P.S.S.A., Section 20)	71,201		
Residual death refunds to personal representatives of	,		
annuitants (P.S.S.A., Section 15)	62,977	22,147,557	206,313,682

Superannuation Adjustment Fund Allowances, Refunds, etc. (\$118,617,592)

Teachers' Superannuation Plan	65,878,474		
Public Service Superannuation Plan	52,513,316		
Retirement Pension Plan of Ryerson Polytechnical Institute	225,802	118,617,592	118,617,592

PUBLIC ACCOUNTS, 1987-88

MINISTRY OF TREASURY AND ECONOMICS Conclud	ed	
Legislative Assembly Retirement Allowances Account Allowances, Refunds (\$2,384,294)		
Sundry Pensions		2,384,294
Provincial Judges Benefits Fund Allowances (\$1,849,244)		
Payments from Provinical Judges Benefits Fund, the Courts of Justice Act		1,849,244
Ontario Provincial Police Supplementary Benefit Account Allowances (\$5,306,000)	
Payments form Ontario Provincial Police Supplementary Benefits Account		5,306,000
Special Purposes Accounts (\$27,215,265)		
Reserve for oustanding cheques Deputy Minister's Benefit Account Reserve for unclaimed debenture principal and interest McMichael Canadian Collection of Art The Fund for Milk and Cream Producers Sundry Payroll deductions (net)	637,142 24,322 63,205 0 2,020 165 	726,854 26,488,411 27,215,265

Summary of Expenditure

Statutory		
		96,157,948
Other Payments	75,479,365	
Travelling Expenses	285,690	
Employee Benefits	2,783,717	
Salaries and Wages	17,609,176	

OFFICE RESPONSIBLE FOR WOMEN'S ISSUES

Hon. Gregory Sorbara, Minister Hon. Ian G. Scott, Minister

DETAILS OF EXPENDITURE

Voted

Salaries and Wages (\$4,786,783)

Temporary Help Services (\$590,966):

Linda Kaye & Associates Inc., 77,495; Management Board of Cabinet, 58,975; P. D. Bureau (England), 44,760; The People Bank, 75,377; Tosi Temporary Office Service, 180,960; Victor Temporary Services, 35,373; Accounts under \$30,000 - 118,026.

Employee Benefits (\$389,457)

Payments to the Treasurer of Ontario re: Canada Pension Plan, 38,640; Group Dental Plan, 9,856; Group Life Insurance, 4,484; Long Term Income Protection, 14,277; Ontario Health Insurance Plan, 26,989; Public Service Superannuation Fund, 88,800; Superannuation Adjustment Fund, 18,595; Supplementary Health and Hospital Plan, 10,970; Unemployment Insurance, 63,704.

Other Benefits — Maternity Leave Allowances, 3,249; Severance Pay, 29,490.

Payments to other Ministries, Agencies and Employees re: Various Benefits, 80,403.

Travelling Expenses (\$124,295)

N. Alboim, 6,346; D. Hackett, 6,812; Accounts under \$6,000 - 111,137.

Other Payments (\$11,795,618)

Materials, Supplies, etc. (\$6,774,110):

Camp Associates Advertising Ltd., 462,813; Charlez Translations Ltd., 44,805; Compu-Consultants of Canada Ltd., 50,773; Creative Advantage Inc., 242,715; Creative Affairs, 77,234; Design Concepts, 62,089; Gabor Communications, 45,317; Glen-Warren Productions Limited, 132,000; Hickman & Kerr Public Affairs Ltd., 32,786; Infinity Graphics Ltd., 146,497; Infocentre Network, 61,647; Informa A Research Company, 34,936; Interaction Video Design Ltd., 140,000; Lauron Productions Ltd., 246,745; MacKinnon-Moncur Ltd., 30,290; Matthews Ingham and Lake Inc., 35,733; McKim Advertising Ltd., 103,851; M.C.W. Computers Ltd., 234,525; Middleton & Double Inc., 68,114; Ministries: Attorney General, 832,257; Citizenship & Culture, 317,029; Correctional Services, 267,298; Education, 87,150; Northern Development and Mines, 150,000; Solicitor General, 186,600; Multicolor Printing Ltd., 36,271; Print Three Inc., 40,200; Queen St. Mental Health Centre, 36,228; Laser Kuleba Shyllit, 42,500; Skyworks, 68,874; Strohn Systems Inc., 44,908; M. D. Ursacki & Associates Inc., 46,397; Xerox Canada Inc., 59,339; Ministry of Government Services, 421,989; Accounts under \$30,000 – 1,884,200.

Grants, Subsidies, etc. (\$5,111,401):

Ministries: Attorney General, 135,000; Citizenship and Culture, 300,000; Colleges and Universities, 810,985; Education, 931,886; Health, 1,647,419; Municipal Affairs, 166,554; Accounts under \$30,000 - 1,119,557.

Less: Recoveries from Ministries (\$89,893):

The Management Board, 38,197; Ministry of Skills Development, 51,696.

 Total Other Payments
 .11,795,618

PUBLIC ACCOUNTS, 1987-88

OFFICE RESPONSIBLE FOR WOMEN'S ISSUES - Concluded

Summary of Expenditure

Total Expenditure, Office Responsible for Women's Issues	\$17,096,153
Other Payments	11,795,618
Travelling Expenses	124,295
Employee Benefits	389,457
Salaries and Wages	4,786,783
roted	

Voted